
Weatherfech

No---Drill MudFlap

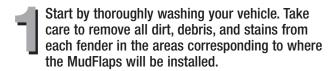
Installation Instructions


Thank you for purchasing the WeatherTech® No-Drill MudFlap. Please read this installation guide to thoroughly familiarize yourself with the steps to install the MudFlap on your vehicle. When properly installed, the WeatherTech® No-Drill MudFlap will provide you with years of protection.



Hardware Included

Your MudFlap kit includes an Allen Wrench and the plastic push rivets pictured here.





Identify the driver's side MudFlap by locating the "LH" mark located centrally in the recessed cavity on the tire side of the MudFlap. Ensure that the QuickTurn™ fasteners are in the fully unlocked position using the Allen wrench provided.

WARNING!

The MudFlap is designed to fit vehicles with standard size wheels and tires. Installation of mud flaps on vehicles with aftermarket wheels or oversize tires may interfere with the MudFlap and will void the warranty and may damage the MudFlap or the vehicle.

Begin driver's side MudFlap installation by parking the vehicle on level ground. Begin with the left side.



Position the smooth surfaced portion of the MudFlap so that it contours firmly against the fender as shown.

IMPORTANT - Ensure that the QuickTurn[™] fasteners remains in the fully unlocked position during this step.






First ensure that the QuickTurn™ fasteners are positioned properly by pressing in the direction indicated by arrow 1. Then, hand tighten the bottom QuickTurn™ fastener (arrow 2). Verify that this QuickTurn™ fastener is in the fully locked position.



Repeat this process with the top QuickTurn™ fastener.



Prepare the plastic rivet for installation by removing the pin from the base. Insert the base fully into the top hole of the MudFlap and through the existing hole in the vehicle. Insert the pin into the base and press firmly to secure the rivet.





Begin passenger side installation by parking the vehicle on a level surface. Repeat steps 3-7.

Congratulations!Your new WeatherTech® No-Drill MudFlaps

have been installed!

Your WeatherTech® No-Drill MudFlap carries a Lifetime Warranty against defects in materials and workmanship when installed correctly.

