





# **Bedroom Training Guide**

Danette Foshee Ashley Furniture Industries dfoshee@sales.ashleyfurniture.com

## DOMESTIC BEDROOMS

#### B104 – Constellations

- Deep glossy black finish with glossy faux marble tops
- Detailed scroll/leaf appliqués tipped with satin nickel color
- Striking detailed molding above the drawers on all case pieces
- Traditionally detailed satin nickel handles
- Beds available: King Poster Bed (66/68/99)
- Queen Poster Bed (64/67/98) Queen Sleigh Bed (74/77/96) Queen Panel HB (57/B100-31) Full Panel HB (57/B100-21)

#### **B105 – Fairbrooks Estates**

- Glossy cherry finish over replicated cherry grain
- Curving friezes with deeply carved scroll motifs and large scaled swinging bail with rosettes in an antique gold color finish
- Ornate inserts in the mirror and bed crown
- Traditional base rail cut out details
- Beds available: King Poster Bed (66/68/99)
  - Queen Poster Bed (64/67/98) Queen Sleigh Bed (74/77/96) Queen Panel HB (57/B100-31) Full Panel HB (57/B100-21)

-60 Under Bed Storage can be added to one or both sides of queen or king poster beds

#### B117 – X-cess

<ul> <li>Lifestyle case design in a replicated merlot finish</li> <li>X-motif design on headboard and mirror</li> <li>Satin nickel color swoop shaped hardware</li> <li>Beds available: Queen Panel Bed (54/57/96)         <ul> <li>Queen Panel HB (57/B100-31)</li> <li>Full Panel HB (57/B100-21)</li> </ul> </li> </ul>	

#### **B128 – Huey Vineyard**



- Louis Philippe styling in a black finish
- Shapely base rails and top moldings on case pieces
- Curvaceous footboard panel and shapely base moldings
- Antiqued pewter colored metal hardware
- Twin and full beds also available (see youth section)
- Beds available: King Sleigh Bed (76/78/97)

1

King Sleigh HB (78/B100-66) Queen Sleigh Bed (74/77/98)

Queen Sleigh HB (77/B100-31)



#### B136 – Aimwell

- Vintage casual design in a two-tone warm brown finish over replicated cherry grain and black with a golden rub-through look
- Large wood knobs are painted black
- Versatile platform side rails can be used on the panel bed to convert to a platform bed
- Twin and full beds also available (see youth section)
  - Beds available: Queen Panel Bed (54/57/96) Queen Panel HB (57/B100-31)

#### B138 – Maribel

 Casual cottage design in a solid black finish
 Drawers accented with dark pewter color knobs for a more urban look
 Scalloped top and base moldings add dimensional flare to case pieces
 Twin and full beds also available (see youth section)
 Beds available: King Panel Bed (56/58/97) King Panel HB (58/B100-66) Queen Storage Bed (54S/57/95/B100-13) No box spring Queen Panel Bed (54/57/96) Queen Panel HB (57/B100-31)

#### B139 – Bostwick Shoals

- Casual cottage design in a solid white finish
- Drawers accented with dark pewter color knobs for a more urban look
- Scalloped top and base moldings add dimensional flare to case pieces
  - Twin and full beds also available (see youth section)
- Beds available: King Panel Bed (56/58/97)
  - King HB (58/B100-66) Queen Storage (54S/57/95/B100-13) No box spring Queen Panel Bed (54/57/96) Queen HB (57/B100-31)

#### B142 – Wellatown



- Trendy two-tone gray finish over replicated oak grain
- Satin nickel colored hardware on drawer fronts create a more look
- Headboard legs have 4 height options for optimal bedding height
- Slim profile dual USB charger located on back of night stand tops
- Beds available: King Panel Bed (56/58/97) King Panel HB (58/B100-66) Queen Panel Bed (54/57/96) Queen Panel HB (57/B100-31) Full Panel HB (57/B100-21)

#### B146 – Tadlyn



- Contemporary group in a rich dark brown finish over replicated oak grain
- 3D Press vertical reed design on drawers, mirror, and headboard
- Headboard features upholstered pad with clean lines and stitching detail
- Long sleek hardware handles add style to drawers
- Slim profile dual USB charger on back of night stand tops
- Headboard legs have 4 height options for optimal bedding height
- Beds available: Queen Panel Bed (54/57/96) Queen Panel HB (57/B100-31) Full Panel HB (57/B100-21)

#### B164 – Naralyn



- Traditional design in a reddish brown replicated cherry grain
- Features broken pediment style mirror and headboard design
- Antique gold metalized trim on edges of drawers, mirror, and bed crowns
- Glossy faux marble tops and large decorative hardware
- Slim profile dual USB charger on back of night stand tops
- Headboard legs have 4 height options for optimal bedding height
- Beds available: Queen Panel Bed (54/57/96)

Queen Panel HB (57/B100-31) Full Panel HB (57/B100-21)

#### B165 – Aleydis

- Clean, modern look with large scale pieces in warm brown finish
- Wide moldings frame the case pieces, beds, and mirrors
  - Sculpted large handles are in a satin nickel color finish
  - Button-less tufted upholstered headboard features jumbo stitching
- Two-drawer platform footboard utilizes under bed space for storage
- Beds available: King Storage Bed (56S/58/95/B100-14) No box spring

King Panel HB (58/B100-66) Queen Storage Bed (54S/57/95/B100-13) No box spring Queen Panel Bed (54/57/96) Queen Panel HB (57/B100-31)

For HS Proprietary Bed, replace -57 with -77 slotted headboard in queen.

#### B175 – Coal Creek

<ul> <li>Replicated rich dark brown finish with replicated subtle brush marks</li> <li>Mansion bed with upholstered faux leather panels and jumbo stitching</li> <li>Deeply carved egg and dart moldings and thick faux marble tops</li> <li>Ornate appliqués and corbels with leaf and scroll details</li> <li>Accenting antiqued gold color edges frame many pieces</li> <li>Beds available: King Mansion Bed (56/58/62/99) Queen Mansion Bed (54/57/61/98)</li> </ul>

-60 Under Bed Storage can be added to one or both sides of queen or king mansion beds



#### B178 – Wilmington



- Rich dark red/brown finish with replicated cherry grain
- Deeply shaped Louis Philippe style molding
- Traditional swinging bail hardware in antique brass color finish
- Curvaceous sleigh bed with large shaped panels
- Twin and full beds also available in this group (see youth section)
- Beds available: Queen Sleigh Bed (74/77/96) Queen Sleigh HB (77/B100-31)

#### B179 – Esmarelda

٠	Replicated mahogany grain in a dark merlot finish
•	Sloigh had and storage footboard had available in

- Sleigh bed and storage footboard bed available in this group
- Deeply shaped Louis Philippe style moldings
- High gloss thick faux marble tops
- Traditional bail hardware with rosettes in a nickel color finish
- 3D Press technology provides an extremely durable finish
- Beds available: King Sleigh Bed (76/78/97)

King Sleigh HB (78/B100-66) Queen Sleigh Bed (74/77/96) Queen Sleigh HB (77/B100-31) Queen Storage Bed (54S/57/95/B100-13) No box spring Queen Panel HB (57/B100-31)

#### B183 – Gennaguire

<ul> <li>Transitional modern group in a luminous dark brown cherry finish</li> <li>Bowed drawer fronts add a pop of detail with sophistication and class</li> <li>Sculpted satin nickel handles accent the drawers</li> <li>Headboard legs have 4 height options for optimal bedding height</li> <li>Slim profile dual USB charger located on back of night stand tops</li> <li>Beds available: King Bed (56/58) King HB (58/B100-66)</li> </ul>
Queen Bed (54/57)
Queen HB (57/B100-31)
Full HB (57/B100-21)

#### B196 – Catalina

DIUU	Outunit	
		<ul> <li>Replicated light opulent Grand Chestnut grain</li> <li>Curving friezes with deeply carved scroll motifs in a champagne color tipping</li> <li>Large scaled swinging bail with rosettes in a dark champagne color finish</li> <li>Ornate inserts in the mirror and bed crown</li> <li>Traditional base rail cut out details</li> <li>Beds available: King Poster Bed (66/68/99)         <ul> <li>Queen Poster Bed (64/67/98)</li> <li>Queen Sleigh Bed (74/77/96)</li> <li>Queen Panel HB (57/B100-31)</li> <li>Full Panel HB (57/B100-21)</li> </ul> </li> </ul>

#### B208 – Harmony



- Deep black finish with subtle golden brown undertones
- Tall eight drawer dresser with two curved top drawers
- Post framed side construction and wide swooping base rails
- Upholstered black faux leather panels with welt detail on bed & mirror
- Beds available: King Bed (76/78)
  - King HB (78/B100-66) Queen Bed (74/77) Queen HB (77/B100-31) Full HB (77/B100-21)

#### **B213 – Cottage Retreat**



- Cream cottage painted-look finish
- Bun feet on cases and beds, bead board panels on HB and FB
- Graphic leaf design pattern on horizontal rails
- Many youth beds also available in this group (see youth section)
- Beds Available: Queen Poster Bed (54N/57N/98N)

-70 Under Bed Storage can be added to one or both sides of queen poster bed

#### B216 – Allymore

- Vintage aged brown rough sawn finish over replicated oak grain
- Decorative vine inserts in a warm bronze finish on HB and mirror
  - Bronze color finished drawer handles
  - Beds available: King Poster Bed (71/84/87/99)



Queen Poster Bed (71/74/77/96) Queen Sleigh Bed (63/65/86) Queen Panel Bed (51/55/98) Queen Panel HB (55/B100-31) Full Panel HB (55/B100-21)

#### B217 – Zanbury

- Merlot finish over a replicated mahogany grain
- Modern asymmetrical dresser offers varied drawer sizes
- Dramatic satin nickel swoop shaped hardware
- Slim profile dual USB charger located on back of night stand top
- Headboard legs have 4 height options to accommodate various mattresses
- Beds available: King Panel Bed (56/58) King Panel HB (58/B100-66) Queen Storage Bed (54S/57/95/B100-13) No box spring Queen Panel Bed (54/57) Queen Panel HB (57/B100-31) Full Panel HB (57/B100-21)

#### **B219 – Bittersweet**



- Replicated rustic pine grain with metal accents
- Decorative vine inserts on HB and mirror
- Beds available: King Poster Bed (71/84/87/99)
  - King Sleigh Bed (76/78/97) Queen Poster Bed (71/74/77/96) Queen Sleigh Bed (63/65/86) Queen Panel Bed (51/55/98) Queen Panel HB (55/B100-31) Full Panel HB (55/B100-21)

-50 Under Bed Storage can be added to one or both sides of queen or king poster beds and king or queen sleigh beds

#### B220 – Maxington

Queen Storage Bed (64S/67/95/B100-13) No box spring Queen Panel Bed (54/67/95/B100-13)) Queen Panel HB (67/B100-31) Full Panel HB (67/B100-21)	<ul> <li>Slim profile dual USB charger located on back of night stand top</li> <li>Beds available: King Storage Bed (66S/68/95/B100-14) No box spring King Panel Bed (56/68/95/B100-14) King Panel HB (58/B100-66)</li> </ul>	<ul> <li>Vintage casual two-tone farmhouse group features dark brown replicated worn through paint and a vibrant replicated dry cherry with authentic touch</li> <li>Storage footboard offers wide top that can serve as a bench</li> <li>Bed can be ordered with or without footboard storage</li> <li>Other profile dual UOD shores heads of pickt stored top</li> </ul>
---	---	--

#### B223 – Delianna



- Traditional bedroom in a rich dark reddish brown finish with replicated cherry grain frames and faux burl fronts
- Headboard and mirror offer optional antique gold color ornamental inserts
- Serpentine shaped panel in sleigh footboard
- Large decorative hardware features fluting and acanthus leaf detail
- Slim profile dual USB charger on back of night stand top
- Beds available: King Bed (76/78/97)

King HB (78/B100-66)
Queen Bed (74/77/96)
Queen HB (77/B100-31)

#### B233 – Stages

-
IVAN /

- Replicated medium distressed country pine grain
- Arched drawers and top rails and matching wood knobs
- Bun feet on cases and beds
- Plank patterns on headboard and footboard
- Youth beds also available in this group (see youth section)
- Beds available: Queen Poster Bed (64/67/98)

#### B246 – Quinden

<ul> <li>Warm dark brown finish over replicated oak grain with an authentic we Large scaled rustic pieces feature case pilasters and thick bed posts</li> <li>Slim profile dual USB charger located on back of night stand top</li> <li>Headboard legs have 4 height options to accommodate various mattre</li> <li>Media chest has shelf that can be replaced with LED fireplace insert</li> <li>Poster bed offers optional storage in footboard</li> <li>Beds available: King Poster Bed (61/66/68/99) King Poster Bed w/Storage (61/66S/68/99) King Panel Bed (56/58/99) King Panel HB (58/B100-66) Queen Poster Bed w/Storage (61/64S/67/98) Queen Poster Bed w/Storage (61/64S/67/98) Queen Panel Bed (54/57/98) Queen Panel Bed (54/57/98)</li> </ul>	
---	--

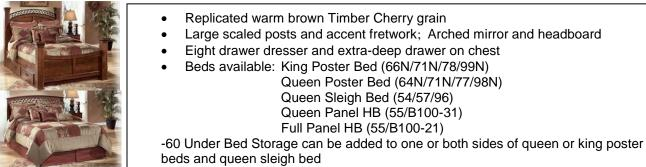
#### B248 – Zelen

<ul> <li>Replicated vintage oak grain in a warm gray finish with white wax effect</li> <li>Contemporary and chunky group with a clean look</li> <li>Tall generously scaled case pieces with wide pilasters</li> <li>Modern styled deep panel bed enhanced with horizontal pocket details</li> <li>Large dark pewter color handles with an aged appearance accent cases</li> <li>Beds available: King Bed (66/68/99) King HB (68/B100-66) Queen Bed (64/67/98) Queen HB (67/B100-31) Full HB (67/B100-21)</li> </ul>

#### B251 – Juararo

<ul> <li>Vintage casual group in an aged brown rough sawn finish over replicated oak grain that gives it a reclaimed wood look</li> <li>Large scaled pieces feature case pilasters and thick bed posts</li> <li>43" tall dresser features door and drawer storage</li> <li>Media chest has shelf that can be replaced with LED fireplace insert</li> <li>Substantial sized warm pewter color drawer handles</li> <li>Youth beds also available (see youth section)</li> <li>Beds available: King Poster Bed (66/68/99)         <ul> <li>King Poster Bed w/Storage (66S/68/70/99)</li> <li>King Panel Bed (56/58/99)</li> <li>King Panel HB (58/B100-66)</li> <li>Cal King Poster Bed (66/68/94)</li> <li>Cal King Poster Bed (64/67/98)</li> <li>Queen Poster Bed w/Storage (50/64S/67/98)</li> <li>Queen Panel HB (57/B100-31)</li> </ul> </li> </ul>

#### **B258 – Timberline**



#### B261 – Annilynn

- Vintage cream finish with replicated oak grain and authentic touch
- Headboard features upholstered panel
- Storage footboard includes upholstered bench
- Slim profile dual USB charger located on back of night stand top
- Media chest has shelf that can be replaced with LED fireplace insert
- Beds available: King Storage Bed (66/168/95/B100-14) No box spring
   Queen Storage Bed (64/167/95/B100-13) No box spring

#### B264 – Vachel

<ul> <li>Classic traditional group in a dark brown finish over replicated oak grain</li> <li>Curved faux marble rope crowns and molding use 3D Press technology for a durable infinity edge</li> <li>Glossy faux marble tops and pilasters accented with satin nickel color flutes</li> <li>Dark finish is complimented by nickel foiled fluting on mirror and bed</li> <li>Satin nickel color bail handles feature rope twist details</li> <li>Beds available: King Poster Bed (61/66/68/99)         <ul> <li>Queen Poster Bed (61/64/67/98)</li> <li>Queen Panel HB (57/B100-31)</li> <li>Full Panel HB (57/B100-21)</li> </ul> </li> </ul>

#### B265 – Brittberg

<ul> <li>Contemporary craftsman style group in a warm brown finish over replicated cherry grain</li> <li>Blocky details throughout this generously scaled collection</li> <li>Wide segmented frame around HB, FB, and landscape mirror</li> <li>Contemporary antique gold colored knobs</li> <li>Slim profile dual USB charger located on back of night stand tops</li> <li>Beds available: King Poster Bed (61/66/68/99)         <ul> <li>Queen Poster Bed (61/64/67/98)</li> <li>Queen Panel HB (57/B100-31)</li> <li>Full Panel HB (57/B100-21)</li> </ul> </li> </ul>			
-50 Under Bed Storage can be added to one or both sides of queen or king poster			
beds			

#### B267 – Willowton

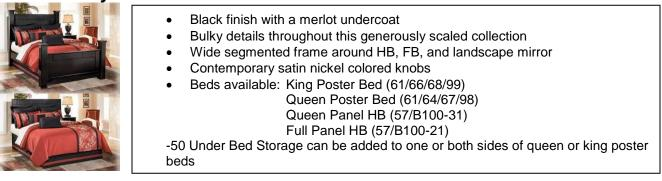
<ul> <li>Vintage Casual group in a two-tone finish – replicated white wash worn through paint with replicated wood grained block pattern tops</li> <li>Large ring pull hardware in an antique brass color</li> <li>Slim profile dual USB charger located on back of night stand tops</li> <li>Beds available: King Sleigh Bed (76/78/97) King Panel Bed (56/58/99) King Sleigh HB (78/B100-66) King Panel HB (58/B100-66) Queen Sleigh Bed (74/77/96) Queen Panel Bed (54/57/98) Queen Panel Bed (54/57/98) Queen Panel HB (57/B100-31) Full Panel HB (57/B100-21)</li> </ul>

#### B270 – Weeki

- Contemporary group in a modern white finish
- Bulky details throughout this generously scaled collection
- Wide segmented frame around HB, FB, and landscape mirror
- Contemporary satin nickel colored knobs
- Beds available: King Poster Bed (61/66/68/99)
  - Queen Poster Bed (61/64/67/98) Queen Panel HB (57/B100-31)
    - Full Panel HB (57/B100-21)

-50 Under Bed Storage can be added to one or both sides of queen or king poster beds

#### **B271 – Shay**



#### B272 – Shylyn



- Vintage charcoal finish with replicated oak grain
- Warm gray upholstered pad provides comfortable back rest on headboard
- Modern oval knobs in a nickel color finish
- Slim profile dual USB charger located on back of night stand top
- Headboard legs have 4 height options to accommodate various mattresses
- Beds available: Queen Storage Bed (54S/57/95/B100-13) No box spring Queen Panel Bed (54/57/96) Queen Panel HB (57/B100-31) Full Panel HB (57/B100-21)

#### B291 – Cavallino



- Black finish with a subtle decorative vine pattern accenting select panels
- Pilaster case construction with bracket foot base cut-outs
- Large scaled footboard posts with massive detailed caps
- Shapely moldings with dentil detail
- Optional storage available in the footboard
- Beds available: King Mansion Bed (158/166/99) King Mansion Bed w/Storage (158/166S/70/99) Cal King Mansion Bed (158/166/95) Cal King Mansion Bed w/Storage (158/166S/70/95) Queen Mansion Bed (157/164/98) Queen Mansion Bed w/Storage (50/157/164S/98)

#### B298 – Dexifield



- Vintage industrial group in a dry brown rustic finish with replicated elm grain
- Finish is complimented by dark bronze color metal accents
- Slim profile dual USB charger located on back of night stand top
- Extra wide chest for ample storage
- Youth beds also available (see youth section)
- Beds available: Queen Panel Bed (54/57/96)
  - Queen Panel HB (57/B100-31)

#### B301 – Navoni



- Traditional design in a replicated black finish
- Features broken pediment style mirror and headboard design
- Antique silver metalized trim on edges of drawers, mirror, and bed crowns
- Glossy black faux marble tops and large decorative hardware
- Slim profile dual USB charger on back of night stand tops
- Headboard legs have 4 height options for optimal bedding height
- Beds available: Queen Panel Bed (54/57/96) Queen Panel HB (57/B100-31) Full Panel HB (57/B100-21)

#### B325 – Harlinton

- Sophisticated two-tone modern group with a chunky look
- Warm gray vintage finish with white wax effect mixed with charcoal finish over replicated oak grain
- Large matte black hardware
- Slim profile dual USB charger located on back of night stand top
- Headboard legs have 4 height options to accommodate various mattresses
- Beds available: King Panel Bed (56/58/97)
  - King Panel HB (58/B100-66) Queen Panel Bed (54/57/96)
    - Queen Panel HB (57/B100-31) Full Panel HB (57/B100-21)
      - 10

#### B346 – Saveaha



- Crisp parchment opulent finish over replicated maple and burl grains
- Metallic champagne tipped beads, carvings and rope details
- Enormous poster bed with optional footboard storage
- Faux marble case tops and post tops
- Cases have fluted bun feet and detailed champagne metallic hardware
- Beds available: King Poster Bed (66/68/99) King Poster Bed w/Storage (66S/68/70/99) Queen Poster Bed (64/67/98) Queen Poster Bed w/Storage (50/64S/67/98)

#### B347 – Gabriela



- Deep red finish with replicated mahogany grain
- Richly finished beads, carvings, and rope details throughout the collection
- Enormous poster bed with optional footboard storage
- Fluted bun style feet support the case pieces
- Dresser includes 12 drawers and stepped out middle section
- Beds available: King Poster Bed (66/68/99)
  - King Poster Bed w/Storage (66S/68/70/99) Queen Poster Bed (64/67/98) Queen Poster Bed w/Storage (50/64S/67/98)

#### B348 – Fancee

- Glitzy contemporary group in a contrasting light and dark finish
- Solid black cases with 3D Press faux leather diamond pattern top drawers
- Champagne pearl stipple texture 3D Press HB panel with faux crystal buttons
- Dazzling faux crystal accented handles and knobs
- Slim profile dual USB charger located on back of night stand tops
- Beds available: King Panel Bed (56/58)

King Panel HB (58/B100-66) Queen Bed (54/57) Queen HB (57/B100-31)

#### B351 – Dreamur

	<ul> <li>Glitzy contemporary group in a light champagne finish</li> <li>Diamond pattern top drawers in a stipple finish using 3D press technology</li> <li>Champagne pearl stipple texture 3D press HB panel with faux crystal buttons</li> <li>Dazzling faux crystal accented handles and knobs</li> <li>Slim profile dual USB charger located on back of night stand tops</li> <li>Beds available: King Panel Bed (56/58) King Panel HB (58/B100-66) Queen Bed (54/57) Queen HB (57/B100-31)</li> </ul>
--	---

#### B364 – Alamadyre

And a state of the	
	<ul> <li>Glamorous high-fashion bedroom features a mixture of materials including faux gator, chrome nail heads, faux crystal buttons, and mirror accents</li> <li>Raised faux gator drawer inserts use 3D press technology for an infinity edge</li> <li>Shatterproof acrylic mirror inserts used in drawers for safety and durability</li> <li>Frames gilded with beads accent drawers and panels</li> <li>Fashionable hardware features chrome and faux crystal knobs</li> <li>Beds available: King Poster Bed (61/66/68/99)         <ul> <li>Queen Poster Bed (61/64/67/98)</li> <li>Queen Panel Bed (54/57/96)</li> <li>Queen Panel HB (57/B100-31)</li> <li>Full Panel HB (57/B100-21)</li> </ul> </li> </ul>

#### B369 – Cinrey



- Vintage casual group in an aged reclaimed wood look of replicated oak grain
- Modern style bed features large mitered horizontal post rails in headboard
- Tall generously scaled case pieces with wide pilasters
- Substantial aged bronze color hardware with golden undertones
- Media chest will accommodate optional W100-01 or -02 fireplace insert
- Slim profile dual USB charger located on back of night stand top
- Beds available: King Bed (56/58/97)

King Panel HB (58/B100-66) Queen Panel Bed (54/57/96) Queen Panel HB (57/B100-31)

#### B428 – Corraya

Contemporary lifestyle group in a luminous dark brown cherry finis	sh
--	----

- Bowed drawer fronts add a pop of detail with sophistication and class
- Arched headboard features upholstered panel for comfort and style
  - Headboard legs have 4 height options for optimal bedding height
  - Slim profile dual USB charger located on back of night stand tops
  - Beds available: King Bed (56/58) King HB (58/B100-66) Queen Bed (54/57) Queen HB (57/B100-31)

#### B446 – Trinell



- Vintage casual group in warm rustic plank finish over replicated oak grain
- Authentic touch technology adds to the authenticity of the rustic appearance
- Features faux metal bands with nail head bracket accents
- Double doors on -32 dresser can be removed to allow for fireplace insert
  - Slim profile dual USB charger located on back of night stand top
- Twin and full beds and youth dresser also available (see youth section)
- Beds available: King Panel Bed (56/58/97)

King Panel HB (58/B100-66) Queen Panel Bed (54/57/96) Queen Panel HB (57/B100-31)

### IMPORT BEDROOMS

#### B280 – Metal Beds (Signature Design)



- All beds feature welded steel construction with cast ornamentation
- 153/181/182 has a garden arch design with an aged bronze color powder coat finish for a more vintage casual feel
- 481 and 482 are finished in a black powder coat finish and are available as complete bed only
- Beds available: Queen Metal HB (153) Queen Metal Bed (181)
  - King Metal Bed (182)
  - Queen Metal Bed (481)
  - King Metal Bed (482)

### B376 – Alisdair (Signature Design)



- Made with select hardwood solids and veneers
- Warm dark brown finish
- Louis Philippe styling with sleigh shaped headboard and footboard
- Antique bronze color hardware and center metal drawer glides
- Twin and full beds also available (see youth section)
- Beds available: King Sleigh Bed (82/97) Queen Sleigh Bed (81/96)



- Hardwood solids and veneers with metal accents
- Medium brown cherry stained finish
- Dresser features nine overlay drawers with profiled edges
- Picture frame mirror is accented with a scrolling metal crown
- Day Bed (80) also available in this group (see youth section)
- Beds available: King Poster Bed (151/72/99) Queen Poster Bed (150/71/98)

#### B465 – Stanwick (Signature Design - BED ONLY)



- Fully upholstered faux brown leather panel bed
- Button tufted accents
- Can be used with many domestic and import bedroom groups
- Beds available: King Bed (82/97)
  - Queen Bed (81/96)

#### B470 – Dirmack (Signature Design)



- Metro modern styling made with Okoume veneers and hardwood solids
- Finished in a medium chestnut brown
- Headboard and footboard feature broad channel-tufted upholstered panels
- Oval knob hardware in a brush nickel color finish
- Drawers have dovetailing, clear finish, and center mounted glides
- Beds available: King Sleigh Bed (82/97) Queen Sleigh Bed (81/96)

#### B473 – Kira (Ashley)



- Hardwood solids and veneers in almost black finish
- Shaped overlay drawer fronts
- Aged bronze colored hardware and beveled mirror
- Youth beds also available in this group (see youth section)
- Beds available: King Panel Bed (56/58/97)

King Storage Bed (66/69/99) No box spring King Panel HB (58/B100-66) Queen Panel Bed (54/57/96) Queen Storage Bed (64/65/98) No box spring Queen Panel HB (57/B100-31)

#### B502 – Kaslyn (Signature Design)

•	Cottage style group made with poplar hardwood solids and engineered wood

- Bright white finish features a durable UV base coat for long lasting beauty
- Half round pilasters are set on stylish turned bun feet
- Clear sealed drawer boxes have ball bearing side guides and dovetailing
- Styling is earmarked by the use of overlay "X" motifs
- Single drawer night stand has open "X" back design
- Twin and full beds also available (see youth section)
  - Beds available: Queen Bed (54/57/96)
    - Queen HB (57/B100-31)

#### **B508 – Timbol (Signature Design)**



- Vintage casual group made with Mindi veneers and hardwood solids
  - Casual rustic look in a relaxed deep rich brown finish
- Features a unique double bead frieze along the top with a framed effect around the drawers
- Bar pull hardware has refined pipe fitting styled look with a silver toned finish
- Drawer boxes are paper wrapped with metal center guides
- Beds available: King Panel Bed (82/97) Queen Panel Bed (81/96)

#### B520 – Ridgley (Signature Design)



- Select hardwood solids and veneers in a dark brown finish
- Satin nickel color knob and back plate compliment each drawer
- Drawers feature dovetail construction and felt drawer bottoms on select drawers
- Beds available: King Sleigh Bed (76/78/99)
   Queen Sleigh Bed (74/77/98)

#### B525 – Colestead (Signature Design)



- Casual lifestyle bedroom made with Okoume veneers and hardwood solids in a transitional cherry finish
- Cases feature arched crown details
- Vinyl wrapped drawer boxes with center glides and dovetail construction
- Hardware is a contemporary tapered nickel knob
- Beds available: Queen Panel Bed (81/96)

#### B526 – Leahlyn (Signature Design)



- Old World bedroom made with select birch veneers and hardwood solids
- Glazed cherry finish has dry brushed edges
- Dramatic panel bed features replicated pierced metalwork
- Fluted pilasters have leaf form corbels
- Drawers have ornate bail or knobs in an antique brass color finish
- Beds available: King Panel Bed (56/58/97)

#### Queen Panel Bed (54/57/96)

#### **B535 – Debeaux (Signature Design)**



- Contemporary bedroom made with white oak veneers and hardwood solids in a casual woody brown finish
- Cases feature alternating shaped scallop blocks
- Legs have canted mid-century style for a contemporary look
- Sanded and sealed drawer boxes feature ball-bearing side guides
- Beds available: King Panel Bed (56/58/97)

King Panel HB (58/B100-66) Queen Panel Bed (54/57/96) Queen Panel HB (57/B100-31)

#### B553 – North Shore (Ashley - Millennium)



- Rich traditional design in opulent brown color
- Serpentine shaped design and diamond pattern inlay stone veneer tops
- Cedar veneer or felt line drawer bottoms
- Matching bench available
- Concealed drawer in night stand
- Center metal-on-metal drawer glides
- Beds available: King Poster Bed (150/151/162/172/199)

King Sleigh Bed (76/78/79) King Panel Bed (256/158/197) Queen Sleigh Bed (74/75/77) Queen Panel Bed (254/157/196)

#### **B554 – Brulind (Signature Design)**



- Casual traditional bedroom made with Mindi veneers and hardwood solids in a deep cherry finish
- Offers trendy bed-side door cabinet instead of typical night stand
- Dovetailed drawers have sanded/sealed interiors and metal center guides
  - Beds available: King Panel Bed (56/58/97) King Panel HB (58/B100-66) Queen Panel Bed (54/57/96)

Queen Panel HB (57/B100-31)

#### B559 – Birstrom (Signature Design)

<ul> <li>Urban casual lifestyle group in a rubbed black finish</li> <li>Made with select Okoume veneers and hardwood solids</li> <li>Vinyl wrapped drawers with metal center glides and English dovetailing</li> <li>Cast bin pull hardware has bronze color finish</li> <li>Bed features upholstered linen-look cushion on headboard and footboard</li> <li>Beds available: Queen Bed (81/96)</li> </ul>
• Deus available. Queen Deu (01/30)

#### **B568 – Strenton (Signature Design)**

<ul> <li>Classic craftsman style group in a warm brown oak finish</li> <li>Vintage casual styling made with select oak veneers and hardwood solids</li> <li>Sturdy case pieces offer ample storage</li> <li>Sanded sealed drawers with metal center glides and French dovetailing</li> <li>Mission style bail with back plate in dark oil-rubbed bronze color finish</li> <li>Youth beds also available in this group (see youth section)</li> <li>Beds available: Queen Bed (81/96)</li> </ul>

#### B575 – Molanna (Ashley – HS Exclusive)



- Metro modern design made with Okoume veneers and hardwood solids
- Contemporary brown sable finish
- Drawers feature minimalist hardware attached to top edge of drawer and finished in a dark tone nickel color
- Drawers are dovetailed and paper wrapped with ball bearing side guides
- Beds available: King Bed (82/97)
  - Queen Bed (81/96)

#### B582 – Chanella (Ashley - HS Exclusive)



- Transitional contemporary styling in a brown finish with gray undertones
  - Features select walnut veneers and hardwood solids
- Curved overlay panels set in alternating directions along the upper row of drawers and headboard for a dimensional element
- Vinyl wrapped drawer boxes have English dovetail construction and ball bearing side guides
- Satin nickel contemporary knob accents the case pieces
  - Beds available: King Panel Bed (56/58/97)

King Panel HB (58/B100-66) Queen Panel Bed (54/57/96) Queen Panel HB (57/B100-31)

#### B589 – Marinday (Ashley - HS Exclusive)

- Metro modern group in dark espresso color finish
- Made with select birch veneers and hardwood solids
- Contemporary styled saber legs on cases for an off-the-floor look
- Blanket rail effect on footboard and open design on night stand
- Drawers feature ball bearing side guides, clear finished interiors, dovetail drawer boxes, and bright nickel finished metal knobs
- Beds available: King Bed (82/97) Queen Bed (81/96)

#### **B591 – Brafflin (Signature Design)**

- Casual black bedroom made with hardwood solids and paint grade MDF
- Basic panel footboard or step up storage footboard available
- Vinyl wrapped drawer boxes with ball bearing side guides and dovetailing
- Bin pull hardware and knobs in a bright brushed nickel finish
  - Beds available: King Storage Bed (56S/58/97S) No box spring King Panel Bed (56/58) King Panel HB (58/B100-66) Queen Storage Bed (54S/57/96S) No box spring Queen Panel Bed (54/57) Queen Panel HB (57/B100-31)



#### **B592 – Langlor (Signature Design)**

<ul> <li>Crisp white bedroom made with hardwood solids and paint grade MDF</li> <li>Basic panel footboard or step up storage footboard available</li> <li>Vinyl wrapped drawer boxes with ball bearing side guides and dovetailing</li> <li>Bin pull hardware and knobs in a bright brushed nickel finish</li> <li>Beds available: King Storage Bed (56S/58/97S) No box spring King Panel Bed (56/58)</li> <li>King Panel HB (58/B100-66)</li> <li>Queen Storage Bed (54S/57/96S) No box spring Queen Panel Bed (54/57)</li> </ul>
Queen Panel HB (57/B100-31)

#### B595 – Birnalla (Signature Design)

111111111	•	Made
	•	Sleigh
	•	Cases
		Clear

- Made with select Mindi veneers and hardwood solids in a light brown finish
- Sleigh shaped bed features wide open slat design
- Cases have block posts with cut through design that highlights the end grain
- Clear sealed drawer boxes have ball bearing side guides and dovetailing
- Drawer fronts have veneer wrapped profiles with bronze color hardware
- Twin and full beds also available (see youth section)
- Beds available: Queen Bed (81/96)

#### B600 – Upholstered Beds (Signature Design)

- Wood framed beds are fully upholstered in woven fabrics
- Low profile footboard design
- Beds work well with a variety of bedroom groups
- Beds available: King Nail Head Brown (356/358) Queen Nail Head Brown (354/357)

King Arched Gray (456/458/497) Queen Arched Gray (454/457/496)

King Tufted Gray (556/558/597) Queen Tufted Gray (554/557/596)

King Light Gray Mansion (876/878) Queen Light Gray Mansion (874/877)

Note: All headboards can be used alone with bolt-on bed frames (B100-31 for queen and B100-66 for king).

#### B603 – Sorinella (Ashley - HS Exclusive)



- Fully upholstered mansion wing bed with luxurious tufting
- Low profile footboard
- Fabric has a woven texture in a warm gray brown color
- Beds available: King Bed (76/78)
  - Queen Bed (74/77)

#### B605 – Barnella (Ashley - HS Exclusive)



- Fully upholstered shelter wing bed with generously radiused corners
- Wood frame is upholstered in a dark brown woven fabric
- Bed coordinates with a wide variety of bedroom groups
  - Beds available: King Bed (76/78)
    - Queen Bed (74/77)

#### B616 – Moriann (Ashley - HS Exclusive)



- Metal canopy bed finished in a dark brushed glazed finish over a silver colored base
- Headboard and footboard panels upholstered in a brown twill fabric
- Matching bench (-09) and night table (-91) available
- Beds available: King Bed (82/97) Queen Bed (81/96)

#### B635 – Sharlowe (Signature Design)

	0	0 0	-
	AS	0	R
-		-	
57		-	

- Solid pine wood group in a vintage casual design
- All case pieces and bed are set on stylish turned bun feet
- Distressed finish in a worn dark charcoal color
- Storage footboard allows for extra drawer space
- Drawers feature English/English dovetailing, fully finished drawer interiors and full extension ball-bearing side glides
  - Beds available: King Bed (56S/58/97S)

Queen Bed (54S/57/96S)

Solid Wood

#### B640 – Jazzlyn (Ashley - HS Exclusive)

<ul> <li>Contemporary styling in a dark chestnut finish with a metallic glaze</li> <li>Made with select Acacia veneers and hardwood solids</li> <li>Moderate scaled case pieces feature a unique off-the-floor design</li> <li>Drawer boxes have dovetail construction and ball bearing side guides</li> <li>Night stand has power port on back mounted on an angle for easy access</li> <li>Beds available: King Panel Bed (56/58/97) King Panel HB (58/B100-66) Queen Panel Bed (54/57/96)</li> </ul>

Queen Panel HB (57/B100-31)

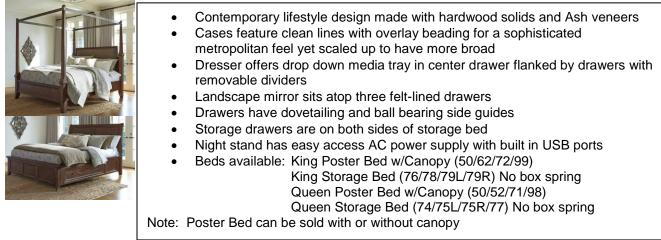
#### B645 – Dawlyn (Signature Design)

Comments and the second	
I CM	-

- Casual traditional design made with select Mango veneers and hardwood solids with sophisticated Mapa burl veneer inlay accents
- Traditionally inspired cherry color provides for an antique feel
- Sturdy panel bed design with low platform-look footboard
- Round metal drawer knobs are finished with a trendy antique pewter color
- Fully finished drawer boxes have ball bearing side guides
- Beds available: King Panel Bed (56/58/97)

King Panel HB (58/B100-66) Queen Panel Bed (54/57/96) Queen Panel HB (57/B100-31)

#### B646 – Mardinny (Ashley – Millennium – HS Exclusive)



#### B648 – Chaddinfield (Signature Design)

- Casual vintage design made with select Mango veneers and hardwood solids
- Finished in deep cherry color to bring out natural characteristics of the grain
- Sleigh bed panels are made of laminated slats with varying thicknesses to emulate the look and feel of reclaimed lumber
- Case piece tops feature thick solid wood edges
- Fully finished drawer boxes have full extension ball bearing side glides
- Beds available: King Sleigh Bed (76/78/97) Queen Sleigh Bed (74/77/96)

#### B650 – Coralayne (Signature Design)



- Glamorous silver sheen bedroom made with hardwood solids and paint grade materials featuring a stipple look
- Bed features sleigh headboard with a dark gray button tufted cushion
- Case pieces offer large radiuses, silvery textured drawer fronts, decorative mirror panel, and round turned bun feet
- Matching vanity available with cabriole legs and felt-lined drawers
- Fully finished drawer boxes have ball bearing side guides and dovetailing
- Beds available: HS Proprietary Beds
  - King Panel Bed (56/58/97) Queen Panel Bed (54/57/96) **Non-Proprietary Beds** King Panel Bed (56/158/97) Queen Panel Bed (54/157/96)

#### B653 – Emerfield (Signature Design)



- Urbanology group in a two-tone finish of rubbed black and distressed reclaimed-looking wood
- Case pieces feature farmhouse styling with wide framed moldings used to create a simple yet sturdy silhouette
- Wide planked sleigh bed design has a modern flare
- Drawers feature ball bearing side guides, dovetail construction, solid rubber wood drawer fronts and metal knobs finished in an oil rubbed bronze color
- Beds available: King Sleigh Bed (82/97)

King Panel Bed (56/58/99) King Panel HB (58/B100-66) Queen Sleigh Bed (81/96) Queen Panel Bed (54/57/98) Queen Panel HB (57/B100-31)

#### B655 – Tamburg (Ashley – Millennium – HS Exclusive)



- Traditional classic design with a vintage casual feel
- Made with birch veneers and select hardwoods in a gray-wheat finish
- Bed features upholstered headboard and footboard panels in a heatherbrown fabric with nail head trim
- Warm bronze color satin-finished knobs accent the case pieces
- Fully-finished drawers have metal ball bearing side guides
- Beds available: King Bed (56/58/97) Queen Bed (54/57/96)

#### B658 – Trudell (Signature Design)

1000	<ul> <li>Solid pine wood group in a vintage casual design</li> <li>Finished in a weathered brown hue with subtle wire brushing a</li> </ul>
	Bed offers tongue and grove style planking
	Case pieces feature framed inset drawers and framed sides
	Drawer boxes are dovetailed and have wood on wood guides
	<ul> <li>Beds available: King Bed (56/58/97)</li> </ul>

ie: King Bed (56/58/97) Queen Bed (54/57/96)

#### B663 – Dondie (Signature Design)

- Urban industrial design made of primarily solid wood
- Warm brown finish with varied natural distressing marks
- Low platform look bed is anchored by an open slat headboard
  - Steel bases are brushed in an aged bronze finish
  - Drawers are English dovetailed and fully finished with wood center glides
    - Beds available: King Panel Bed (56/58)

Queen Panel Bed (54/57)

Solid Wood

with subtle wire brushing and distressing

#### B668 - Keytown (Ashley - Millennium)



- Traditional design in dark brown finish that flows over ash swirl accents
- Gentle distressing complements the dark bronze color hardware and embossed recycled leather accents
- Secret compartments include hidden jewelry drawer in dresser and false bottom in night stand
- Drawers feature ball bearing side glides and felt or clear finish bottoms
- Beds available: King Poster Bed w/Canopy (50/62/72/99) King Panel Bed (56/58/97) King Mansion Bed (156/158/97) Queen Poster Bed w/Canopy (50/52/71/98) Queen Panel Bed (54/57/96) Queen Mansion Bed (154/157/96)

Note: Poster bed can be sold with or without canopy.

#### B669 – Lavidor (Ashley – Millennium – HS Exclusive)

- Traditional classic bedroom in a beautiful chocolate brown finish
- Constructed with birch veneers and poplar solids
- The 87" high poster bed features a camel-back headboard with deep beveled profile panel and round turned bun feet
- Cases feature inset drawers and glazed nickel plated knobs
- Drawers are dovetailed and fully finished with metal ball bearing side guides
- Bed can be set up with or without canopy
- Beds available: King Canopy Bed (50/62/72/99) Queen Canopy Bed (50/52/71/98)

#### B670 – Zenfield (Ashley – Millennium – HS Exclusive)



- Industrial urban design couples metal accents with warm textural wood tones
- Made with Mindi veneers and hardwood solids with a wire-brushed finish in a deep rich brown color
- Low-profile bed features panels covered in black hued menswear look fabric
- Unique stacked chest has look and feel of a repurposed tool shed cabinet
- Group uses rustic metal accents which match stylish textured metal knobs
- Drawers are dovetailed and fully finished with metal ball bearing side guides
  - Matching storage bench (-09) available with this group
- Beds available: King Panel Bed (56/58/97) Queen Panel Bed (54/57/96)

#### B671 – Greensburg (Signature Design - Millennium)



- Relaxed contemporary design in a clean black satin finish
- Inset drawer fronts and beautifully sculpted block feet
- Satin nickel color oval shaped ring pulls accent the clean design
- Drawers feature ball bearing side glides, English/English dovetail construction, and finished drawer interiors
  - Beds available: **HS Proprietary Beds** King Panel Bed (56/58/97) Queen Panel Bed (54/57/96) **Non-Proprietary Beds** King Storage Bed (76/78/99) No box spring Queen Storage Bed (74/77/98) No box spring

#### B672 – Prentice (Ashley - Millennium)

- Fresh classic style in a clean white finish
  - Picture frame panels add unique style elements
- Satin nickel color hardware is perfectly scaled to accent the clean design
- Drawers feature ball bearing side glides, dovetail construction, finished interiors, and felt or cedar bottoms
  - Beds available: HS Proprietary Beds King Panel Bed (56/58/97) Queen Panel Bed (54/57/96) Non-Proprietary Beds King Storage Bed (76/78/99) No box spring Queen Storage Bed (74/77/98) No box spring

#### B673 – Wesling (Ashley - Millennium - HS Exclusive)

- Urbanology look of reclaimed lumber in a two-tone bedroom group
- Combines rustic rubbed black finish with distressed reclaimed lumber finish
- Made with Acacia veneers and hardwood solids
- Poster bed features panels with planking and saw kerf distressing
- Panel bed has contrasting dimensional overlay panel
- Fully finished drawer boxes feature ball bearing side guides
- Antique bronze color knobs
  - Beds available: King Poster Bed (50/72/99)
    - King Panel Bed (56/58/97) Queen Poster Bed (50/71/98)

Queen Panel Bed (54/57/96)

#### B679 – Haddigan (Signature Design - Millennium)



- Industrial chic design of a casual farmhouse look made with select oak veneers and hardwood solids
- Features a dry smoky dark brown finish accented with antique pewter colored metal brackets and sturdy metal drawer pulls
- Bed offers two large storage drawers for added function
- Fully finished drawer boxes and ball bearing side guides
- Beds available: King Storage Bed (56S/58/97S) No box spring
   Queen Storage Bed (54S/57/96S) No box spring

#### B688 – Tanshire (Ashley - Millennium - HS Exclusive)



- Vintage casual design in an aged looking grayish brown finish
- Made with select Mindi veneers and hardwood solids
- Planked paneled headboard has serpentine framed detail that continues around the bottom of the wide bed rails and footboard
- Curved case fronts have paneled sides and large scale bun feet
  - Optional -92 night stand has contrasting vintage black finish
  - Solid metal knobs and ring pulls are in a rich patina color
  - Features fully finished drawer boxes and ball bearing side guides
    - Beds available: King Panel Bed (56/58/97) Queen Panel Bed (54/57/96)

#### B690 – Larrenton (Ashley – Millennium – HS Exclusive)



- Traditional classic bedroom made of Ash veneers and hardwood solids
  - Vintage charcoal finish adds a casual feel to the group
- Case pieces have egg-and-dart moldings and square turned bun feet.
- Wing bed features textured weave oatmeal toned fabric
- Sleigh bed has robust serpentine posts and tall 35" footboard
- Drawers offer ball bearing side glides, French dovetail construction, finished drawer interiors, and antique brass knobs
- Beds available: King Uph Wing Bed (56/58/97)

King Sleigh Bed (76/78/99) Queen Uph Wing Bed (54/57/96) Queen Sleigh Bed (74/77/98)

#### B691 – Fanzere (Ashley - Millennium - HS Exclusive)

- Urbanology group made with heavily distressed Acacia veneers and hardwood solids with a natural finish and antique white glaze
- Metal bases offer an industrial chic element
- Scalloped framed mirror has metal band accent
- Hardware is a bail and back plate with an industrial feel
- Drawers have finished interiors and ball bearing side guides
- Beds available: King Panel Bed (82/97) Queen Panel Bed (81/96)

#### B693 – Demarlos (Signature Design - Millennium)



- Traditional bedroom finished with antique white parchment color with the natural beauty of oak veneers allowed to show through
- Stylish microfiber headboard cover is set with a chic nail head trim
- Cases feature canted pilasters set on shaped square tapered legs
- Traditional metal knobs with a dark aged bronze finish
- Drawers feature full extension metal ball bearing side glides
- Matching 46"x76" floor mirror available
  - Beds available: **HS Proprietary Beds** King Uph Panel Bed (56/58/97) Queen Uph Panel Bed (54/57/96) **Non-Proprietary Beds** King Panel Bed (76/78/97) Queen Panel Bed (74/77/96)

#### B695 – Hindell Park (Ashley - Millennium)



- Vintage Casual group in a warm brown rustic finish
- Made with Mango veneers and hardwood solids
- Cases pieces feature large sturdy frames with bead frame drawers
- Night stands offer pull-out tray
- Drawers feature ball bearing side glides, English/English dovetail construction, finished drawer interiors, and dark antique brass color knobs
- Beds available: HS Proprietary Beds

King Uph Sleigh Bed (76/78/97) Queen Uph Sleigh Bed (74/77/96) **Non-Proprietary Beds** King Poster Bed (50/72/97) Queen Poster Bed (50/71/96)

#### B697 – Porter (Ashley - Millennium - HS Proprietary)



- Classic traditional design features raised panels with burnished edges and picture frame effects
- Drawers feature metal ball bearing side glides, French/English dovetail construction, felt or cedar linings, and dark bronze color hardware
- Sleigh bed provides two drawers at foot of bed for extra storage
  - Beds available: King Panel Bed (56/58/97) King Storage Bed (76/78/99) No box spring Queen Panel Bed (54/57/96) Queen Storage Bed (74/77/98) No box spring

#### B701 – Roddinton (Ashley - Millennium - HS Exclusive)

The state	20	明武	125	T
		1	181	REAL PROPERTY
TE				

- Vintage Casual group grounded in traditional lines
- Made with select poplar veneers and hardwood solids in a rich dark wood color enhanced with a waxy top coat that offers a more aged patina look
- Bed features thick upholstered panel with nail head detailing
- Drawers have finished interiors and ball bearing side guides
- Beds available: King Panel Bed (56/58/97) Queen Panel Bed (54/57//96)

#### B702 – Masterton (Signature Design – BED ONLY)



 Beds available: King Upholstered Bed (76/78) No box spring Queen Upholstered Bed (74/77) No box spring

#### B705 – Ledelle (Ashley - Millennium)

	<ul> <li>Old World grand traditional group in a dark cherry stain finish</li> <li>Ash swirl and birch veneers with Asian hardwoods</li> <li>Serpentine shaped dresser design with natural marble parquetry top</li> <li>Group has elaborately molded ornamentation throughout</li> <li>Drawers feature ball bearing side glides, English/English dovetail construction, and finished drawer interiors</li> <li>Beds available: HS Proprietary Beds</li> </ul>
	Non-Proprietary Beds King Poster Bed (51/72/99) Queen Poster Bed (51/71/98)

#### B708 – Balinder (Signature Design - Millennium)

٠	Vintage Casual group made with select birch veneers and hardwood solids in
	a rich naturally looking finish that emphasizes the strong grain qualities

- Case pieces feature serpentine shaped fronts and flared legs
- Dresser and night stand have natural bluestone tops finished with a matte surface to suggest a time worn appearance
- Luxurious carving with depth and detail adorn the headboard and mirror
- Drawer pulls have pierced back plate with look of a worn antique
- Drawers have finished interiors and ball bearing side guides
- Beds available: King Panel Bed (56/58/97)
  - King Upholstered Bed (76/78/99)

Queen Panel Bed (54/57//96)

Queen Upholstered Bed (74/77/98)

#### **B709 – Maeleen (Signature Design – Millennium)**

<ul> <li>Traditional lodge design made with hardwood solids and white oak veneers</li> <li>Wire brushed finish in a medium brown color with grayed effect</li> <li>Panel and sleigh headboards can be used with panel or storage footboards</li> <li>Dresser features seven drawers with jewelry tray in top drawer</li> <li>Night stand has easy access AC power supply with built in USB ports</li> <li>Drawers feature ball bearing side guides and finished drawer interiors</li> <li>Beds available: King Panel Bed (56/58/97) King Panel Bed w/Storage (56S/58/97S) No box spring King Sleigh Bed (56/78/97) King Sleigh Bed (54/57/96)</li> <li>Queen Panel Bed w/Storage (54S/57/96S) No box spring Queen Sleigh Bed (54/77/96)</li> <li>Queen Sleigh Bed w/Storage (54S/77/96S) No box spring</li> </ul>



#### B712 – Marsilona (Ashley - Millennium - HS Exclusive)



- Vintage farmhouse styling in an antique white finish
- Acacia veneers and hardwood solids in a heavily wire brushed vintage casual white finish
- Turned bun feet give the group a cottage look
- Highly functional bachelor's chest features tall and medium sized doors
- The -91 leg night stand has woven basket custom sized for the top opening
- Drawers have finished interiors and ball bearing side guides
- Beds available: King Panel Bed (56/58/97) Queen Panel Bed (54/57//96)

#### B713 – Hadelyn (Ashley – Millennium – HS Exclusive)



- Traditional group made more vintage casual through the use of relaxed finishes and time worn accents
- Mindi veneers and poplar solids with a deep aged brown color enhanced with added texture for a faux patina finish
- Cases feature double serpentine shaping, thick tops, and wide pilasters
- Night stand has easy access AC power supply with built in USB ports
- Drawers feature ball bearing side guides and finished drawer interiors
- Beds available: King Panel Bed (56/58/97)

King Sleigh Bed (76/78/99) Queen Panel Bed (54/57/96) Queen Sleigh Bed (74/77/98)

#### B714 – Tamilo (Signature Design - Millennium)

- Vintage casual look made of pine solids and veneers in a light tone with significant distressing and aged detailing
- Over-scaled pieces feature X-motif on sides of dresser, chest, and night stand
- Planking effect on tops and bed panels constructed in multiple thickness veneers for a handmade effect
- Industrial styled bar pull and round knob in textural vintage bronze color
- Fully finished drawer boxes feature ball bearing side guides and dovetailing
  - Beds available: King Poster Bed (66/68/99)
     King Panel Bed (56/58/97)
     Queen Poster Bed (64/67/98)
     Queen Panel Bed (54/57/96)

#### B717 – Laddenfield (Signature Design - Millennium)



- Old World group with elegant detailing and grand proportions
- Traditional dark brown cherry finish on select birch veneers, hardwood solids, and furniture grade resin parts
- Thick built up tops with scalloped shaping add to Old World appeal
- Antique mirror accents featured on headboards and mirror
- Dresser and night stand feature natural marble parquetry tops
- Group has elaborately molded ornamentation throughout
- Drawers feature ball bearing side guides and finished drawer interiors
- Beds available: King Poster Bed (50/51/62/72/99)
   King Sleigh Bed (56/58/97)

### **Domestic Youth Bedrooms**

#### B041/B045 - Metal Headboards



Headboards made of tubular metal in durable powder coat finish Designed to bolt to a standard metal bed frame Coordinate well with many youth bedroom case pieces

- White Twin Metal HB (B041-153)
- White Full Metal HB (B041-187)
- Blue Twin Metal HB (B045-153)
- Blue Full Metal HB (B045-187)

#### B044 – Bronett



Replicated pink paint with white trim and accents Fun asymmetrical dresser format offers deep storage drawers Large white wood knobs Slim profile dual USB charger located on back of night stand top Headboard legs have 4 height options to accommodate various mattresses • Twin Panel HB (53/B100-21)

- Twin Panel Bed (52/53/82)
- Twin Panel Bed w/Trundle Storage (52/53/60/82/B100-11) No box spring
- Full Panel HB (87/B100-21)
- Full Panel Bed (84/86/87)
- Full Panel Bed w/Trundle Storage (60/84/86/87/B100-12) No box spring

#### B045 – Bronilly



Replicated blue paint with white trim and accents

Fun asymmetrical dresser format offers deep storage drawers Large white wood knobs

Slim profile dual USB charger located on back of night stand top

Headboard legs have 4 height options to accommodate various mattresses

- Twin Panel HB (53/B100-21)
- Twin Panel Bed (52/53/82)
- Twin Panel Bed w/Trundle Storage (52/53/60/82/B100-11) No box spring
- Full Panel HB (87/B100-21)
- Full Panel Bed (84/86/87)
- Full Panel Bed w/Trundle Storage (60/84/86/87/B100-12) No box spring

#### B102 – Lulu



Bedroom group in a white finish with a variety of bed options Rolling trundle storage box enables the option of storage or bed Grooved panels and embossed bead framing featured on drawers

- Twin Panel Bed (51/52/82)
- Twin Bed w/Trundle Storage Box (51/52/60/82/B100-11) No box spring
- Twin Panel HB (52/B100-21)
- Full Panel Bed (84/86/87)
- Full Panel Bed w/Trundle Storage Box (60/84/86/87/B100-12) No box spring
- Full Panel HB (87/B100-21)
- Twin Bed w/Trundle and Drawers (50D/50T/53/83) No box spring
- Twin/Twin Wood Bunk Bed (59P/59R/59S)

• Twin Loft Bed w/Drawer Storage & Bin Storage (16/17/19/68T/B100-11)\* \*Note – Loft Bed can also be configured with (2)-16 Bin Storage Units or (2)-19 Drawer Storage Units.

#### B103 – Leo



Bedroom group in a dark slate blue finish with a variety of bed options Rolling trundle storage box enables the option of storage or bed Space saving corner media unit offers desk function and upholstered storage stool Grooved panels and embossed bead framing featured on drawers

- Twin Panel Bed (51/52/82)
- Twin Bed w/Trundle Storage Box (51/52/60/82/B100-11) No box spring
- Twin Panel HB (52/B100-21)
- Full Panel Bed (84/86/87)
- Full Panel Bed w/Trundle Storage Box (60/84/86/87/B100-12) No box spring
- Full Panel HB (87/B100-21)
- Twin Bed w/Trundle and Drawers (50D/50T/53/83) No box spring
- Twin/Twin Wood Bunk Bed (59P/59/R/59S)

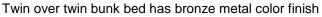
#### B106 – Dinsmore



Bunk beds made of tubular metal in durable powder coat finishes Design combines black and silver for a contemporary look These beds coordinate well with black case pieces including the B128

- Twin/Full Bunk Bed (56)
- Twin/Desk Loft Bed (60)

#### B127 – Benjamin



• Twin/Twin Metal Bunk Bed (59)

#### **B128 – Huey Vineyard**



Louis Philippe styling in a black finish with antiqued pewter colored metal hardware Curvaceous footboard panel and shapely base rails and top moldings on case pieces King and queen beds also available (see adult section)

- Twin Bed (62/63/82)
- Twin HB (63/B100-21)
- Full Bed (84/87/88)
- Full HB (87/B100-21)

#### B131 – Zayley



Replicated white paint finish with 8 interchangeable color panels and one clear panel Customer can customize the set with photos or other materials Decorative lattice overlays accent panels on top drawers, beds, and mirror Bedside bookcase is a modernized day bed with lots of storage capacity

- Twin Panel HB (53/B100-21)
- Twin Panel Bed (52/53/83)
- Twin Panel Bed w/Trundle Storage (52/53/60/83/B100-11) No box spring
- Twin Sideways Storage Bed (51/82/85) No box spring
- Full HB (87/B100-21)
- Full Panel Bed (84/86/87)
- Full Panel Bed w/Trundle Storage (60/84/86/87/B100-12) No box spring
- Full Sideways Storage Bed (51/85/88) No box spring

#### B136 – Aimwell



Vintage casual design in a two-tone warm brown finish over replicated cherry grain and black with a golden rub-through look Large wood knobs are painted black

Queen beds also available (see adult section)

- Twin Panel HB (53/B100-21)
- Twin Panel Bed (52/53/83)
- Full HB (87/B100-21)
- Full Panel Bed (84/86/87)

#### B138 – Maribel



Casual cottage design in a solid black finish Drawers accented with dark pewter color knobs for a more urban look Scalloped top and base moldings add dimensional flare to case pieces King and queen beds also available (see adult section)

- Twin Panel Bed (52/53/83)
- Twin Panel HB (53/B100-21)
- Full Panel Bed (84/86/87)
- Full Panel HB (87/B100-21)

#### **B139 – Bostwick Shoals**



Casual cottage design in a solid white finish Drawers accented with dark pewter color knobs for a more urban look Scalloped top and base moldings add dimensional flare to case pieces King and queen beds also available (see adult section)

- Twin Panel Bed (52/53/83)
- Twin Panel (53/B100-21)
- Full Panel Bed (84/86/87)
- Full Panel HB (87/B100-21)

#### B150 – Jaidyn



Cottage styling in black finish with versatility of being an adult or youth bedroom Bun feet on case pieces and pickle fork groove detail on case sides and bed panels Large turned wood knobs with decorative pewter finished metal rosette inserts

- Twin Poster Bed (52/53/83)
- Twin Poster Bed w/Storage (52/53/60/83/B100-11) No box spring
- Twin Poster Bed w/Trundle (51/52/53/83/B100-11/B100-82) No box spring
- Full Poster Bed (84/87/88)
- Full Poster Bed w/Storage (60/84/87/88/B100-12) No box spring
- Full Poster Bed w/Trundle (51/84/87/88/B100-12/B100-82) No box spring
- Day Bed (80/B100-81)
- Day Bed w/Trundle (51/80/B100-81/B100-82)
- Twin Sideways Storage Bed (05/82/85) No box spring
- Full Sideways Storage Bed (05/85/86) No box spring

#### B178 – Wilmington



Rich dark red/brown finish with replicated cherry grain Deeply shaped Louis Philippe style molding Traditional swinging bail hardware in antique brass color finish Curvaceous sleigh bed with large shaped panels Queen bed also available in this group (see adult section)

- Twin Sleigh Bed (62/63/82)
- Twin HB (63/B100-21)
- Full Sleigh Bed (84/87/88)
- Full HB (87/B100-21)

#### B182 – Zarollina



Glamorous youth group in a silver pearl finish Case pieces have faux gator 3D Press material for soft durable edges Tufted curvaceous upholstered bed has faux crystal buttons Drawer handles include dazzling faux crystal accents Tri-fold vanity mirror features LED lighting

- Twin Upholstered Bed (62/63)
- Twin HB (63/B100-21)
- Full Upholstered Bed (74/77)
- Full HB (77/B100-21)

#### B188 – Exquisite



French styled youth collection in luminous white finish Drawers are framed with a decorative emboss. Appliqués and rosettes add detail Acrylic and satin nickel color hardware Use matching -37 mirror with princess bed

• Twin Sleigh HB (63N/B100-21)

- Twin Sleigh Bed (62N/63N/82N)
- Twin Sleigh Bed w/Storage (60/62N/63N/82N/B100-11) No box spring
- Twin Sleigh w/Trundle (50/62N/63N/82N/B100-11/B100-82) No box spring
- Full Sleigh HB (87N/B100-21)
- Full Sleigh Bed (84N/87N/88N)
- Full Sleigh Bed w/Storage (60/84N/87N/88N/B100-12) No box spring
- Full Sleigh w/Trundle (50/84N/87N/88N/B100-12/B100-82) No box spring
- Twin Princess Bed (71/82N)
- Twin Princess Bed w/Storage (60/71/82N/B100-11) No box spring
- Twin Princess Bed w/Trundle (50/71/82N/B100-11/B100-82) No box spring
- Full Princess Bed (72/89)
- Full Princess Bed w/Storage (60/72/88N/B100-12) No box spring
- Full Princess Bed w/Trundle (50/72/88N/B100-12/B100-82) No box spring
- Metal Day Bed (80)

#### **B213 – Cottage Retreat**



Cream cottage painted-look finish Graphic leaf design pattern on horizontal rails Bead board panels on HB and FB, bun feet on cases and beds Queen bed also available (see adult section)

- Twin Poster Bed (51N/52N/83N)
- Twin Poster Bed w/Storage (51N/52N/70/83N/B100-11) No box spring
- Twin Poster w/Trundle (50/51N/52N/83N/B100-11/B100-82) No box spring
- Full Poster Bed (54N/57N/89N)
- Full Poster Bed w/Storage (54N/57N/70/89N/B100-12) No box spring
- Full Poster w/Trundle (50/54N/57N/89N/B100-12/B100-82) No box spring
- Twin Sleigh Bed (62/63/82)
- Full Sleigh Bed (84/87/88)
- Day Bed (80/B100-81)
- Day Bed w/Storage (70/80/B100-81)
- Day Bed w/Trundle (50/80/B100-81/B100-82)
- Twin Bedside Storage Bed (05/85/90) No box spring
- Full Bedside Storage Bed (05/85/86) No box spring

#### B228 – Barchan



Rustic youth group in replicated warm brown Timber Cherry grain Bookcase or panel headboards available with trundle or storage beds Decorative half round beads frame each drawer front Vintage aged copper color finished drawer pulls

- Twin Panel HB (53/B100-21)
- Twin Panel Bed (52/53/82)
- Twin Panel Bed w/Trundle (52/53/60/82/B100-11) No box spring
- Twin Panel Bed w/ 1 Storage Unit (50/52/53/B100-11)\* No box spring
- Twin Bookcase HB (63/B100-21)
- Twin Bookcase Bed (52/63/82)
- Twin Bookcase Bed w/Trundle (52/60/63/82/B100-11) No box spring
- Twin Bookcase Bed w/ 1 Storage Unit (50/52/63/B100-11)\* No box spring
- Full Panel HB (87/B100-21)
- Full Panel Bed (84/86/87)
- Full Panel Bed w/Trundle (60/84/86/87/B100-12) No box spring
- Full Panel Bed w/ 1 Storage Unit (50/84/87/B100-12)\* No box spring
- Full Bookcase HB (65/B100-21)
- Full Bookcase Bed (65/84/86)
- Full Bookcase Bed w/Trundle (60/65/84/86/B100-12) No box spring
- Full Bookcase Bed w/ 1 Storage Unit (50/65/84/B100-12)\* No box spring
- \*Two -50 underbed storage units can be used with these beds to increase storage.

#### B233 – Stages



Replicated medium distressed country pine grain Bun feet on cases and beds, plank pattern on HB and FB Arched top moldings, drawers, and top rails Queen bed also available (see adult section)

- Twin Poster Bed (51/52/83)
- Full Poster Bed (64/67/89)
- Twin Poster HB (52/B100-21)
- Full Poster HB (67/B100-21)
- Loft Bed w/Caster Bed (13LorR/68B/68T)
- Loft Bed w/2 Open Bookcases (13LorR/17/17/68T)
- Loft Bed w/2 Drawer Units (13LorR/19/19/68T)
- Loft Bed w/1 Open Bookcase & 1 Drawer Unit (13LorR/17/19/68T)

#### B239 – Embrace



Casual contemporary style in dark merlot finish Curved cut out base rails and valances Sophisticated round satin nickel color knobs with bead framing

- Loft Bed w/Caster Bed (13LorR/68B/68T)
- Loft Bed w/2 Open Bookcases (13LorR/17/17/68T)
- Loft Bed w/2 Drawer Units (13LorR/19/19/68T)
- Loft Bed w/1 Open Bookcase & 1 Drawer Unit (13LorR/17/19/68T)

#### B251 – Juararo



Vintage casual group in an aged brown rough sawn finish over replicated oak grain that gives it a reclaimed wood look Substantial sized warm pewter color drawer handles King and queen beds also available (see adult section)

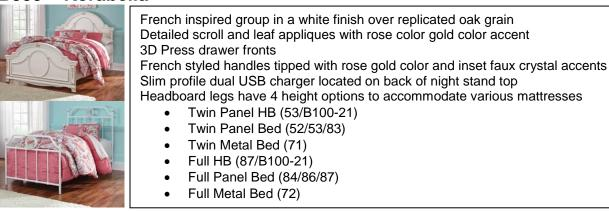
- Twin Panel HB (53/B100-21)
- Twin Panel Bed (52/53/83)
- Twin Bed w/Trundle Storage (52/53/60/83/B100-11) No box spring
- Full Panel HB (87/B100-21)
- Full Panel Bed (84/86/87)
- Full Bed w/Trundle Storage (60/84/86/87/B100-12) No box spring
- Loft Bed w/Caster Bed (13L/68B/68T/B100-11/B100-11)
- Loft Bed w/2 Open Bookcases (13L/17/17/68T/B100-11)
- Loft Bed w/2 Drawer Units (13/19/19/68T/B100-11)
- Loft Bed w/1 Open Bookcase & 1 Drawer Unit (13L/17/19/68T/B100-11)

#### **B298 – Dexifield**

Construction of the second sec	
	Vintage industrial group in a dry brown rustic finish with replicated elm grain Finish is complimented by dark bronze color metal accents Dressing chest features slider door over open storage and 5-drawer storage Slim profile dual USB charger located on the back of the night stand top Queen bed also available (see adult section)
	<ul> <li>Twin Panel HB (53/B100-21)</li> </ul>
	Twin Panel Bed (52/53/83)
	<ul> <li>Twin Bed w/Trundle Storage (52/53/60/83/B100-11) No box spring</li> </ul>
	<ul> <li>Full Panel HB (87/B100-21)</li> </ul>
	<ul> <li>Full Panel Bed (84/86/87)</li> </ul>
	<ul> <li>Full Bed w/Trundle Storage (60/84/86/87/B100-12) No box spring</li> </ul>

- Full Bed w/Trundle Storage (60/84/86/87/B100-12) No box spring
  Twin Sideways Storage Bed (05/82/85) No box spring
- Full Sideways Storage Bed (05/85/88) No box spring

#### B355 – Korabella



#### B446 – Trinell



Vintage casual group in a warm rustic plank finish over replicated oak grain Authentic touch technology adds to the authenticity of the rustic appearance Features rough sawn plank look and faux metal bands with nail head bracket accents Rolling trundle storage box can be used for storage or twin mattress Slim profile dual USB charger located on back of night stand top Headboard legs have 4 height options to accommodate various mattresses King and queen beds also available (see adult section)

- Twin Panel HB (53/B100-21)
- Twin Panel Bed (52/53/83)
- Twin Panel Bed w/Trundle Storage (52/53/60/83/B100-11) No box spring
- Twin Panel Bed w/1 Storage Unit (50/52/53/B100-11) No box spring
- Twin Bookcase HB (63/B100-21)
- Twin Bookcase Bed (52/63/83)
- Twin Bookcase Bed w/Trundle Storage (52/60/63/83/B100-11) No box spring
- Twin Bookcase Bed w/1 Storage Unit (50/52/63/B100-11) No box spring
- Twin Metal Bed (71)
- Full Panel HB (87/B100-21)
- Full Panel Bed (84/86/87)
- Full Panel Bed w/Trundle Storage (60/84/86/87/B100-12) No box spring
- Full Panel Bed w/1 Storage Unit (50/84/87/B100-12) No box spring
- Full Bookcase HB (65/B100-21)
- Full Bookcase Bed (65/84/86)
- Full Bookcase Bed w/Trundle Storage (60/65/84/86/B100-12) No box spring
- Full Bookcase Bed w/1 Storage Unit (50/65/84/b100-12) No box spring
- Full Metal Bed (72)

### **IMPORT YOUTH BEDROOMS**

#### B362 – Delburne (Signature Design)



Rustic group in pine veneers and hardwood solids Faux metal brackets provide rugged decorative accents Bookcase studio bed offers under bed storage Multi-functional dresser design can double as a TV stand Drawers feature dovetail construction and ball bearing full extension side guides • Twin Panel Bed (63/83)

- Twin Panel Bed w/Storage (50/63/70)
- Twin Bookcase Storage Bed (51/82/85) No box spring
- Full Panel Bed (86/87)
- Full Panel Bed w/Storage (50/71/87)
- Full Bookcase Storage Bed (51/85/88) No box spring

#### B376 – Alisdair (Signature Design)



Made with select hardwood solids and veneers in a warm dark brown finish Louis Philippe styling with sleigh shaped headboard and footboard Antique bronze color hardware King and queen beds also available (see adult section)

- Twin Bed (53/83)
- Full Bed (55/86)

#### B429 – Wyatt (Signature Design)



Metal and wood in a warm cherry stained finish

- Matching case pieces and queen and king beds available (see adult section)
  - Day Bed (80/B100-81)

#### B473 – Kira (Ashley)



Hardwood solids and veneers in almost black finish Beveled mirror and aged bronze color hardware Shaped overlay drawer fronts and felt drawer bottom on select drawers Storage bed features 8 drawers King and queen beds also available (see adult section)

- Full Storage Bed (74/77/88) No box spring
- Full Bookcase HB (77/B100-21)
- Full Panel Bed (84/86/87)
- Full Panel HB (87/B100-21)

#### B502 – Kaslyn (Signature Design)



Cottage style group made with poplar hardwood solids and engineered wood Bright white finish features a durable UV base coat for long lasting beauty Half round pilasters are set on stylish turned bun feet Clear sealed drawer boxes have ball bearing side guides and dovetailing Styling is earmarked by the use of overlay "X" motifs Single drawer night stand has open "X" back design Queen bed also available (see adult section)

- Twin Panel Bed (52/53/83)
- Twin Panel HB (53/B100-21)
- Full Panel Bed (84/86/87)
- Full Panel HB (87/B100-21)

#### **HS Exclusive Beds**

- Twin Sideways Storage Bed (51/82/85) No box spring
- Full Sideways Storage Bed (51/85/88) No box spring

#### B567 – Ladiville (Signature Design)



Okoume veneers and hardwood solids in a vintage casual brown finish Saw distress effect detail on pilasters Planked and chisel distress effect on case tops and panels Framed doors on dresser and chest Craftsman styled hardware pulls with an age worn burnish finish Sanded and sealed drawer boxes with ball bearing side guides

- Twin Panel Bed (53/83)
- Full Panel Bed (55/86)
- Twin/Twin Bunk Bed (59P/59R/59S)

#### **B568 – Strenton (Signature Design)**



Classic craftsman style group in a warm brown oak finish Vintage casual styling made with select oak veneers and hardwood solids Sturdy case pieces offer ample storage Sanded sealed drawers with metal center glides and French dovetailing Mission style bail with back plate in dark oil-rubbed bronze color Queen bed also available (see adult section) • Twin Panel Bed (53/83)

- Twin Panel Bed (53/83)
- Full Panel Bed (55/86)
- Twin Bunk with Desk (57D/57P/57R)

#### B583 – Abrielle (Ashley - HS Exclusive)



Traditional bedroom group in a washed gray finish Made with hardwood solids and ash veneers Drawers feature ball bearing side guides and ornate bail pulls Bed panels feature traditional shaping and ornate overlay moldings Day Bed offers optional three drawer storage unit Matching vanity, mirror, and bench available

- Twin Panel Bed (53/83)
- Full Panel Bed (86/87)
- Day Bed (80)
- Day Bed with Storage (60/80)

#### B595 – Birnalla (Signature Design)



Made with select Mindi veneers and hardwood solids in a light brown finish Sleigh shaped bed features wide open slat design Cases have block posts with cut through design that highlights the end grain Clear sealed drawer boxes have ball bearing side guides and dovetailing Drawer fronts have veneer wrapped profiles with bronze color hardware Queen bed also available (see adult section)

- Twin Bed (53/83)
- Full Bed (86/87)