



7	LETTER FROM THE CHAIRMAN	
11	LETTER FROM THE COO	
15	COMPANY HISTORY	
21	REFINED BOAT BUILDING SKILLS	
24	MAJESTY YACHTS	
	27 Majesty 101 45 Majesty 105 61 Majesty 121 81 Majesty 125 101 Majesty 135 119 Majesty 155	
137	SEMI-CUSTOMIZATION	
147	AFTER-SALES SERVICE	
150	GULF CRAFT PRODUCT RANGE	
154	CONTACT DETAILS	





CHAIRMAN'S NOTE

CUSTOMERS



Mohammed Hussain Alshaali Chairman

Gulf Craft was born in 1982 out of a love for the sea, a passion for building and a firm belief that the success of the UAE should be based around productive industry – three key pillars that still support what the company does three decades since we first began.

30 years is a long time, and as the UAE has undergone a sea change in terms of progress, prosperity and prominence on a global stage, we are privileged to have been both a witness to this transformation and a fellow traveler – growing from a humble UAE-based boat builder to a globally respected shipyard with a presence in more than 40 countries worldwide.

Over the years we have measured our success on the continued confidence and loyalty of our customers and business partners and our ability to maintain a 100% delivery track record – successfully delivering more than 9,000 craft since we first began, across a spectrum that ranges from family fishing boats to the most luxurious superyachts.

The Majesty Yachts brand is in many ways Gulf Craft's flagship brand – representing the epitome of our engineering and design sophistication, our ability to translate our clients' vision into luxurious reality and our ambitions to build bigger and better yachts in the years to come.



LOOKING AHEAD

GULF CRAFT FINDS ITSELFINAVERY POSITIONS INTIME AND SPACE



Erwin BampsChief Operating Officer

As a company, Gulf Craft finds itself in a very fortuitous position – both in time and space.

The 30th anniversary year is a good time to acknowledge the company's growth and success over the past three decades but it is also the perfect time to look ahead to what is to come.

Geographically, Gulf Craft is positioned in a very strategic location – close enough to the traditional yacht markets of Europe and poised on the very edge of fast-growing Asia.

With the launch of the Majesty 135, Gulf Craft has proven its capabilities – in terms of innovation and ability to both anticipate and deliver what the global market wants in size and sophistication.

Gulf Craft continues to invest in equipment capable of handling larger and more technically challenging builds and skilled workmanship capable of meeting more demanding requests, proving Gulf Craft's long-term confidence in the global superyacht market and our own position within it.

Bringing an Unrivaled Inrivaled LUXURY to your boating experience





COMPANY HISTORY

In 1982 Mohammed Hussein Alshaali along with his brothers Abdullah and Jamal, and Dr. Mohammed Hamdan, their long-standing friend, established Gulf Craft in the United Arab Emirates – driven by an entrepreneurial spirit, a love for the sea and a firm belief that the long-term success of the nation lay in the manufacturing industry.

Under Alshaali's guidance, Gulf Craft has grown from being a manufacturer of small pleasure craft in 1982, to a yacht manufacturer in 1991 and a globally respected builder of superyachts since 2000.

Today Gulf Craft is one of only a few boat builders worldwide with the capability to produce a range of marine craft from 27 ft runabouts and sport cruisers up to 155 ft luxury motor yachts. With an annual production capacity of about 500 craft and a 100% delivery track record over three decades, we are the Middle East's and Asia's leading fiberglass luxury yacht and leisure boat manufacturer. Gulf Craft currently exports more than 70% of its production to 40 countries through its Majesty Yachts brand of Fly-bridge luxury yachts and superyachts; the Oryx brand of high performance sport yachts & cruisers and the Silvercraft brand of family and sport fishing boats.

Gulf Craft is recognized in the marine manufacturing industry for its reliability, innovative design layouts, contemporary and elegant exterior styling – favored in both regional and international markets. An extensive network of international dealers represents the company in diversified markets – from Europe to Australia. Exhibiting at leading international boat shows keeps Gulf Craft's brands and superior product range at the forefront of market attention.









1982

With a modest 218,000 square foot facility in Ajman, UAE, Gulf Craft starts producing 14 foot runabouts for the local market.



1992

The Adora 53, the first complex yacht to be built by Gulf Craft is launched. This craft would remain one of the most desirable and popular yacht models in the Middle East for years to come.

1997

Launch of the Majesty 86.



2001

• Gulf Craft's largest manufacturing facility opens in Umm Al Quwain in the Middle East, complete with 150 ton travel lift and launching bay.

Launch of the Millenium 118, Gulf Craft's first superyacht over 30m.



2006

Gulf Craft introduces the Oryx product line to fill an existing gap between large yachts and small pleasure craft. Specializing in sport yachts and open cruisers, it gains recognition among a younger target market.

2011

Gulf Craft launches the Gulf 95 Exp at the Dubai International Boat Show – presenting a new approach to explorer yacht design that maximizes onboard living space and comfort.

2000

A new 100,000 square foot facility producing topquality yachts, pleasure boats, and rapid transport vessels is launched in the Maldives.



Born from the 27 years boat building experience, the Silvercraft range is established to represent Gulf Craft's wide and diverse range of smaller family and fishing boats.



2012

2003



Building on the success of milestone projects like the Majesty 86 and Millenium 118, Gulf Craft launched the brand and product range Majesty Yachts in an ambitious drive to develop the region's first full line-up of luxury yachts.



Gulf Craft launches its largest superyacht ever built – the Majesty 135 – further solidifying the company's position as a major player in the prestigious global superyacht market.









REFINED BOAT BUILDING SKILLS

PERFECTED OVER 30 YEARS

At Gulf Craft we believe each yacht we build is unique – an individual and complex exercise in engineering, design and craftsmanship; which is why we prefer the term yacht builders rather than yacht producers. Our shipyard does not resemble a production line – each yacht is an individual project, finished uniquely to match the desires of its owner.

Our yachts are developed using detailed computer modeling and using the latest technologies such as vacuum infusion processes, but the human hand still lends the final touches and it is the human eye that grants the final seal of approval after the industrial tests and standards are stamped. We value craftsmanship and it is a skill we have nurtured for three decades.

Today Gulf Craft employs more than 1400 employees across its shipyards and manufacturing facilities in Ajman, Umm Al Ouwain and Sharjah in the UAE and the Maldives.

Gulf Craft produces yachts to strict international maritime and industrial standards, such as ABS, RINA, MCA and others and is CE and BVOA certified. Our manufacturing facilities have an annual production capacity of around 500 craft, and possess launching bay and travel lift capabilities to build superyachts up to 50 m.

Our employees are experts in their field – from the naval engineers who determine how well our yachts perform in the high seas to the carpenters who minutely match the grain of the glossy veneer used in onboard cabinetry. We invest in training our staff and upgrading their skills continuously, so that our employees build a long career within the company and the company benefits by retaining their expertise. And consequently every yacht we build is a better version of the one before.













MAJESTY YACHTS

PROUDLY REFLECTING BACK ON 30 YEARS EXPERIENCE OF FIBERGLASS BOAT AND YACHT BUILDING, GULF CRAFT'S MAJESTY YACHTS RANGE OF LUXURY FLY-BRIDGE MOTOR YACHTS ARE ELEGANT THOROUGHBREDS OF THE SEA — SPARING NO EFFORT IN SETTING THE DEFINITIVE STANDARD FOR OCEAN-GOING LUXURY.

SINCE ITS LAUNCH IN 2003, MAJESTY YACHTS HAVE BEEN DELIVERED TO CLIENTS AROUND THE GLOBE SEEKING EXCLUSIVITY AND AN EXCEPTIONAL DEGREE OF COMFORT AT EXCELLENT VALUE. MAJESTY YACHTS RELIES ON A STRONG IN-HOUSE DESIGN TEAM, AS WELL AS ON RENOWNED DUTCH, ITALIAN, BRITISH AND AUSTRALIAN DESIGNERS TO CREATE LUXURIOUS SEMI-CUSTOMISED CRAFT THAT DELIVER A TRULY ROYAL CRUISING EXPERIENCE.

FROM THE LAUNCH OF THE MAJESTY 101 IN 2007 TO THE DELIVERY OF THE LARGEST LUXURY MOTOR YACHT BUILT BY GULF CRAFT — THE MAJESTY 135 — IN 2013, THE MAJESTY YACHTS MARQUE HAS GROWN ITS REPUTATION WITHIN THE HIGHLY SOPHISTICATED SUPERYACHT CATEGORY, WITH BIGGER AND MORE AMBITIOUS PROJECTS CROWNING THE HORIZON IN YEARS TO COME.














OPPOSITE MAJESTY 105 Profile. **ABOVE CLOCKWISE** Raised Wheelhouse.

Gunnel Area. Bow Seating Area.









OPPOSITE Main Saloon. **ABOVE** Dining Area.









OPPOSITE Owner's Stateroom. **ABOVE CLOCKWISE** Owner's Office.

Owner's En Suite. VIP Guest Stateroom.





CLOCKWISE Crew Galley. Engine Room. Crew Cabin.

TECHNICAL SPECIFICATIONS

TYPE OF YACHT

Luxury Motor Yacht

HULL AND SUPERSTRUCTURE

LOA

107 ft (32.68 m)

BEAM OVERALL

23 ft 3 in (7.13 m)

DRAFT

5 ft 10 in (1.78 m)

FUEL CAPACITY

15,140 l (4,000 US gal)

FRESH WATER CAPACITY

3,020 l (800 US gal)

RECOMMENDED POWER OPTIONS

2 x 2,000 HP - 2 x 1,825 HP - 2 x 1,800 HP

GENERATORS

2 x 50 kW

RANGE

1,450 NM @ 12 kn

ACCOMODATION

OWNER'S STATEROOM

Large owner's stateroom with en suite bathroom

GUEST STATEROOMS

4 guest staterooms accommodating 8 guests

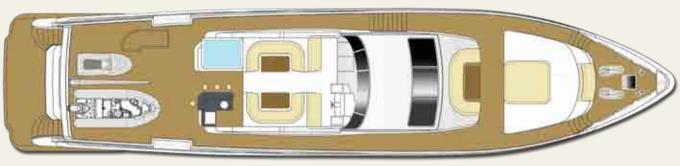
CREW CABINS

2 crew cabins + 1 captain's cabin

CLASS NOTATION

C ★ HULL ● MACH Y

Please note this is the technical specifications of Majesty 105. Gulf Craft reserves the right to add, modify or delete specifications and features at any time as part of our continuous product improvement programme.



FLY-BRIDGE



MAIN DECK



LOWER DECK

The layouts shown are some of the possible options and do not necessarily correspond to the standard version.





Please note this is the technical specifications of Majesty 105. Gulf Craft reserves the right to add, modify or delete specifications and features at any time as part of our continuous product improvement programme.

DECK FITTINGS

- platform and aft Cockpit. Side pantograph door on Main deck Port side gunwale to and Crew Flliptical side windows (10) and stainless steel framed openable elliptical Port holes (11)
- Sea side view Port hole cum windows (2) Port and Starboard side bulwark doors at aft and mid ship. · Side windows (12mm thickness
- toughened glass). · Pilot house wind screen with stainless steel trims (12mm thickness
- Stainless steel framed sliding door to
- Water tight side deck doors on port and starboard side.
- Deck hatch access to chain locker. Forward deck hatch access for Owner's stateroom.
- · Engine room Water/Gas tight door. Lockable water tight door from aft cockpit to crew lounge.
- Flybridge wind deflector screen. Stainless steel Port and Starboard side anchor pockets
- Stainless steel Hauser pipes (6) · Stainless steel deck cleats (6). • Stainless steel hand rails (AISI 316L,
- Stainless steel tube/pipe) • Stainless Steel Stanchions.
- · Stainless steel Transom doors with signage 105. • Wind screen wipers with fresh water
- connection. • LED deck lighting and Flood lights.
- Fuel, Water fillers and Black tank overboard discharge on side deck Storage within aft seat moulding.
- Ceiling lights (at aft cockpit). Locker with Fire damper pull-pin cables, Emergency fuel shutoff valve
- pull-pin cable, Engine room fire cylinder pull cable. Scupper drains will be provided as per
- drawing plan. Forward area fiber glass sofa seats
- with upholstered seats.

AFT COCKPIT

面

- Stainless steel framed sliding door to main saloon.
- · Teak table with stainless steel bases Upholstered sofa seats.
- · Stainless steel stanchions. Integral stairway to Fly-bridge.
- Lockable water tight door to crew
- · Stainless steel transom doors. Steps down to bathing platform. · Hot and cold water transom shower.

- Deck wash 380220/V 3-Phase 50 Hz Shore
- Main deck Side Gunnel Area Swim Locker with port and starboard side fire dampers pull-out pins, engine

- toughened glass).
- - Bar stools (3). · Speakers linked with Saloon entertainment system (2).

and cold water supply.

Refrigerator.

- Upholstered sofa seating on port and starboard side. · Storage under sofa seats
- · Upholstered helm seat. FRP hard top.
- · Lighting on underside of hard top. • Stainless steel stanchions to hard top.
- Stainless steel railings. • Self draining.

FLY-BRIDGE HELM

- · Steering wheel. Port and Starboard engines displays. Trim tab gauge and switches.
- Rudder angle gauge.
- · Winch control panel Forward and aft search light switch.
- Bow thruster control Navigation displays.
- · Port and Stbd engines diagnostic shutdown and ignition keys. Engine Throttle.
- Auto pilot display.
- Auto pilot control head. VHF hand set.
- Magnetic Compass.
- · Switches of Flood light, Fly-bridge ceiling lights, Gauge lights, Deck lights, Horn.

SALOON

- Home Theater system (Life style 48
 - Satellite Receive
 - · Stainless steel framed sliding door to

- power inlet cable and cable storage room fire extinguisher pull-out pin and fuel shutoff valve pull-out pin
- LED lighting to Elv-bridge staircase. Ceiling speakers linked with Saloon
- Veneer/Leather/Fabric wall panels. entertainment system (2). Self draining. Fitted carpet.

FLY-BRIDGE Stainless steel framed sliding door to

- · Stairway from aft cockpit. · Wind deflector screen.
- Crockery shelves. Fully fitted wet bar with corian top. Side windows with curtains. Stainless steel sink and tap with hot Architectural lighting.
 - Lighting switches and AC sockets. • Air conditioning with control switch.

MAIN DINING

Dining table.

· Dining chairs.

• Veneer/Leather/Fabric wall panels. · Wooden flooring.

Port and starboard side sofas.

Curtains to main entrance door.

Air conditioning with control switch.

Architectural and LED decorative

Lighting switches and AC sockets.

Port and starboard side counters.

Sofa side tables

Display shelves.

Windows with curtains.

Coffee table

GALLEY

- Corian counter top. S.S.Sink with hot and cold water
- Storage lockers with shelves. Fridge. Freezer.
- · Dish washer. Oven.
- Induction hub. Teppan yaki. Deep fryer.
- · Vinyl flooring. · Stair case to lower deck forward
- Side window with pleated blinds. Architectural lighting.
- Lighting switches and AC sockets. · Air conditioning with control switch.

WHEELHOUSE HELM

- Steering wheel. Engine room exhaust fan control
- Bilge alarm switch panel.
- Navigation displays. Port and Starboard engine displays. Trim tab gauge and switch.
- Magnetic Compass. · Rudder angle gauge. · Wind shield wiper controls Bow thruster control switch. Auto pilot display. Engine throttle.

• Port and Starboard engine warning,

ignition, diagnostic, shutdown

- Extractor fan. Mirror Sanitary accessories. Architectural lighting · Lighting switches and AC sockets. OWNER'S STATEROOM LED TV 46 in.
 - Home Theater system (Life style 35)

Bilge pump switches.

lights and gauge light.

Search light switches

VHF Radio hand set.

door to side deck.

· Bottle cooler.

MAIN LOBBY

door to side deck.

Luggage cabin.

· Architectural lighting.

DAY HEAD TOILET

water supply.

Flectric toilet.

Coffee machine.

Entrance door to Galley.

Staircase to wheelhouse

Architectural lighting.

• Access door to electrical cabin.

• Veneer/Leather/Fabric wall panels.

· Lockable water tight side pantograph

Entrance door to day head toilet

Entrance door to owner's cabin.

Staircase to lower deck cabins.

Veneer/Leather/Fabric wall panels

Wash basin and tap with hot and cold

PANTRY

Navigation switches of horn, anchor

light, navigation light, pilot house

light, dash board light, under water

Forward and aft Search light selector

Lockable water tight side pantograph

switches and control switches.

Hydraulic steering switch panel.

- Satellite Receiver · Large double bed with drawers & mattress, pillows and bedspreads Bed side tables.
- Wardrobes. · Desk with Drawers Counter table. Sofa seats. Sofa seat side table. • Side windows with curtains. • Air conditioning with control switch. · Architectural lighting.

· Lighting switches and AC sockets.

· Veneer/Fabric/Leather wall panels

- Fitted carpet. . Entrance door to bath cabin
- water supply (2). Mirror. Cabinet.
- Bidet and Electric toilet. Hot and cold water shower mixer. Jacuzzi.
- Architectural lighting.
- Sanitary accessories. · Open shelves. Lighting switches and AC sockets.

GUEST LOBBY

- Stairs from main lobby. · Architectural lighting. Lighting switches. • Veneer/Fabric/Leather wall panels. · LED lighting to steps. Entrance door to port double guest cabin. guest cabin.
- Entrance door to port twin guest cabin. Entrance door to starboard twin g uest cabin.

DOUBLE GUEST STATEROOMS

- (STARBOARD & PORT SIDE) • LED TV 32 in Satellite Receiver · Large double bed with drawers (4) & mattresses, pillows and bedspreads Bed side tables. · Storm shutter storage. Open shelves.
- lighting.
- Veneer/Fabric/Leather wall panels. Fitted carpet. · Entrance doors to en Suite. **EN SUITE** Wash basin and tap with hot and cold water supply. Storage. Open shelves. Mirror.

· Glass doors to shower cabin.

· Hot and cold water shower mixer

- Sky shower. Architectural lighting.
- EN SUITE
- Wash basin and tap with hot and cold TWIN GUEST STATEROOMS
- Extractor fan. Frosted glass door to shower cabin.

- Entrance door to starboard double

• Storage locker.

- Wardrobe. Side window with curtain. Air conditioning with control switch. Architectural and LED decorative Lighting switches and AC sockets.
- Port hole with pleated blinds. Extractor fan. · Electric toilet.

- Sanitary accessories (tooth brush
- holder, soap holder, brush holder. towel hook and towel rail). · Lighting switches and AC sockets.

(STARBOARD & PORT SIDE)

- LED TV 26 in. Satellite Receiver.
- 2 x Single beds with drawers & mattresses, pillows and bedspreads. · Bed side table.
- Wardrobe. Storage. Port hole with curtain.
- · Air conditioning with control switch Architectural lighting. Architectural & LED decorative
- Lighting switches and AC sockets. · Veneer/Fabric/Leather wall panels.
- Fitted carpet. · Entrance door to en suite
- **EN SUITE** • Wash basin and tap with hot and cold water supply. Mirror.
- · Open shelves. Flectric toilet.
- · Hot and cold water shower mixer. Sky shower. · Extractor fan.
- · Glass door to shower cabin. · Porthole with pleated blinds Sanitary accessories. Architectural lighting

• Lighting switches and AC sockets.

CAPTAIN'S CABIN

Porthole with pleated blinds

Air conditioning with control switch

· Lighting switches and AC sockets.

· Veneer/Fabric/Leather wall panels.

Wash basin and tap with hot and cold

• Hot and cold water shower mixer.

· Sanitary accessories (tooth brush

holder, soap holder, brush holder,

Storage under the bed.

· Entrance door to en suite.

Architectural lighting.

bedspreads.

Bed side table.

· Vinyl flooring.

water supply.

• Electric toilet.

Extractor fan.

EN SUITE

Mirror.

Wardrobe.

 Bed with mattress, pillows and · Boat hooks (2) • Life rings (2).

• Electrical system of the boat is 3-phase, 380220/V, 50Hz. Main power supplied by two Generator 40Kw, 50Hz (2).

· Battery isolation switches.

protections and short circuit protections.

- side engine (2). 12V. 200Ah Batteries for Service (2). 12V. 200Ah Batteries for Emergency
- 12V 100Ah Batteries for Port Generator (2) 12V 100Ah Batteries for Starboard Generator (2) Batteries are charged by two battery

Main panels are placed in engine

• 12V. 200Ah Batteries for Port side

12V 200Ah Batteries for Starboard

engine (2).

- 80Ah 24V Battery charger for Engine Washing machine Overhead storage lockers. • 100Ah, 24V Battery charger for Sofa seat and table. Port holes with pleated blinds Service and Emergency batteries
- · Lockable water tight door leading to 380220/V AC Main distribution panel. swim platform. Lockable water/gas tight door to 220V AC Sub distribution panel. 24V DC distribution panel. engine room.
- Air conditioning with control switch. Secondary distribution panels. Architectural lighting. Main deck 220VAC distribution panel. Lower deck 220VAC distribution panel. · Lighting switches and AC sockets.
- 12&24VDC Navigation panel. · Veneer wall panels. • Entrance door to captain cabin. • Tank sentry monitoring panels located
- Entrance door to store cabin. in engine room. Vinyl flooring. Fuel tanks. Fresh water tank.

Black water tank. FORWARD CREW CABINS (1 & 2) Grev water tank. 220V AC Power outlets in all cabins.

 2 x Single bunk beds Open shelves. Wardrobe. · Port hole with curtains • Air conditioning with control switch.

towel hook, and towel rail).

• Lighting switches and AC sockets.

Stainless steel sink and tap with hot

· Architectural lighting.

CREW LOUNGE

Refrigerator.

Microwave

Hob

Hood

Corian counter top.

and cold water supply.

Stair case to aft cockpit.

- Architectural lighting. · Lighting switches and AC sockets. · Veneer/Fabric/Leather wall panels. · Vinyl flooring.
- · Entrance door to en suite. FN SUITES Wash basin and tap with hot and cold water supply. Flectric toilet
- · Medicine cabinet. Rudders (2) Niche P-brackets (2) · Hot and cold water shower mixer. Extractor fan Foldable glass door to shower cabin
- Sanitary accessories (tooth brush holder, soap holder, brush holder, towel hook and towel rail). Vinyl flooring.

Lighting switches and AC sockets.

MISCELLANEOUS • Fenders (6) • First Aid kit (1). • Fire blanket (1). • Tool kit (1) · Mooring ropes.

· Architectural lighting.

ELECTRICAL SYSTEM

• 3-phase dockside connection (100A) with cable and cable master system Main switch board system equipped with magnetic contactors, overload

POWER AND DRIVE SYSTEMS

• Port and Starboard engines isolation

switches and interconnections panel.

Cathodic protection provided by cross

Port and Starboard Generators

isolation battery switches and

bonded zinc anodes.

interconnection panel.

- Power assisted electro hydraulic steering system. Direct shaft drive through tunnel. Propellers, 5-blade, AB2 material (2)
 - Dunlex steel tail shafts (2) Hydraulic trim tabs (2) Trim tabs switches and gauges at
 - lower helm and main helm position Engine Throttle. Seawater strainers for main

Navigation lights, Lightening arrester

NAVIGATION SYSTEM

engines (2).

• 14" Multi display monitors (2). Raymarine (G Series) o GPS (2). o 72 NM Radars (2). o Depth sounder (2). o Speed logs and wind speed (dual stations). o Auto pilot (dual stations). o VHF Radio (dual stations)

(Navigation system upgrade is available on request as optional) • Mast Area— equipped with Radars, Satellite antenna. Wind speed.

- Search light (fwd and aft) and Horn Alarm Monitoring System for all tanks, water maker, smoke detectors and bilge alarm. Camera monitoring system
- Outgoing circuits protected by circuit
- **FUEL SYSTEM** • Fuel capacity 4,000 US gal (15,140 liters). Port side fuel tank capacity

1,840 US gal (6,960 l).

- Star board side fuel tank capacity 1.840 US gal (6.960 l). Fuel day tank 320 US gallons (1,220 l). Integrated FRP fuel tanks in engine room. · Port and Star board side fuel tanks
- interconnection with Fuel day tank Fuel fillers on port and starboard
- side decks Manual fuel shutoff valve pull-out pin cable fitted at aft cocknit
- · Fuel filters for engines/generators. All tanks provided with manhole covers, ventilation pines and
 - connection pipes to manifold Isolation valves to fuel manifold Interconnection fuel lines are made of
 - stainless pipes. Electric tank senders for all fuel tanks.
 Solas Life jackets (15).
 - FRESH WATER SYSTEM Water tank capacity 800 US gal.
 - Pressurized hot and cold water system. • 24VDC Fresh water pump (1). 220VAC Fresh water pump (1)
 - Water heaters capacity 60Lt (2) Water level monitoring panel located in the engine room. Water maker capacity 140L/h for
 - fresh water (1). Water filler on side deck. · Electric tank sender. • 26mm Mepla piping throughout
 - supplying all outlets • 32mm Mepla piping from tank to manifold. · Dock connection for shore water
 - supply on aft swimming platform with pressure regulator. Fresh water deck wash connection at aft swim platform and forward area.

FIRE EXTINGUISHING SYSTEM

- Fixed fire extinguisher in engine room connected with null cable to cocknit Fire alarm and Fire bell at wheelhouse
- and engine room. Smoke detectors in all cabins Hand operated portable fire
- extinguishers (12) installed for immediate use in all cabins. Mechanical pump with bypass valves for fire and bilge purpose (1).
- Fresh water line connection to fire & bilge manifold for priming and cleaning. Plumbing are made of CuNiFer/

Stainless steel pipes.

- Bilge water high level alarm system.
- Forward crew cabins. Guest lobby. · Port &Starboard double guest cabin.
- · Crew lounge. • Rudder compartment. · Bilge suction lines are connected to manual bilge pump and mechanical pump with bypass valves for suction


- Chilled water air conditioning system with capacity 260 000 BTU.
- All compressors on 380 VAC. 3- phase. All air handlers on 220VAC
- · All cabins Air handlers are connected
- with Chillers system. Chiller water pumps (2).
- Sea water pumps (2). Air conditioning control switches in
- all cabins Plumbing lines are made of
- Pine lines are well insulated


PVC nines

SAFETY EQUIPMENTS

- 24" Life rings (2).
- Life rafts 2 x 8 persons capacity
- each side- (4). • First Aid kit (1) Fire blanket (1)
- Fire dampers safety on Port and Starboard side vent shaft.
 - Portable fire extinguishers as per plan.
- OPTIONALS
- Hydraulic Swim platform transforme Jacuzzi system
- Stern thruster 25HP. · Crane capacity 800 Kg. TRAC 370 Stabilizer system
- Spare Propellers. · Spare Shafts.
- · Teak decking at Fly-bridge. · Intercom telephone system
- THURAYA Satellite Phone/Fax. • 12 x Under water lights. Marble flooring and counter top in
- kitchen, bath cabins and bar Multi zone Audio/visual + Automation
- Dinghy and Jetski. • Upgraded Navigation system (customer request) Night vision camera monitoring

- BILGE SYSTEM
- · Electric submersible bilge pumps 2000 GPH with float switches fitted in each water tight compartment at beneath the following areas:
- Engine room.
- of the bilge water from engine room and rudder compartment
- AIR CONDITIONING SYSTEM





SEMI-CUSTOMIZATION

Yachts made the way you want them

At Gulf Craft we understand that a yacht is as much a statement as it is a state-of-theart creation. Which is why, each and every one of our superyachts has the capacity to be semi-customised in interior and exterior design, styling and finishings enabling us to deliver a true work of art to its owner.

The fact that we possess full in-house engineering and design capability, with more than 1,000,000 square feet of building yards, design studios and workshops allows us to carry out major production and finishing processes in-house – ensuring tighter quality control and cost efficiency... and the ability to be fairly flexible with client requirements.

With a critical eye for detail, we raise the standards for comfort, interior finishing, fittings and amenities with every yacht we build. And constructing yachts under class supervision means that performance, safety and naval architecture meet no compromise. Our yachts combine innovative spatial design, aesthetically striking interiors and high performance and maneuverability to match exactly what our clients are looking for.


As the largest boat builder in the Middle East and Asia and with a very significant presence in markets such as Europe and the Americas – we understand the markets we deliver to and the features desired and valued in each. Whether its larger-than-average crew capacities in yachts meant for the Middle East, extensive sundeck space in Europe or spacious and impressive entertaining areas in Asia, our yachts are designed in understanding of various client requirements.






































Owning a boat or yacht is a long-term commitment

MAJESTY TO YACHIS



Owning a boat or yacht is a long-term commitment. Which is why it is important to make sure it is always in the best of hands, especially when it needs servicing or refurbishment. Reputation and experience are usually the first things that come to mind when your boat needs work and that's where Gulf Craft makes a difference.


At Gulf Craft, our after-sales centers follow the same standards and commitment to quality that our manufacturing facilities adhere to. We draw on our 30 years of experience in boat building, ownership and refit to understand the after-sales needs of our customers and take care of them so that your craft retains its aesthetic, performance and resale value.











GULF CRAFT PRODUCT RANGE



YACHT RANGE **56 - 88**

Gulf Craft launched its range of luxury Fly-bridge yachts under the name of Majesty Yachts in 2004, and today features an innovative and extensive yachts range from 56 feet to 88 feet, in addition to the superyachts range.

Majesty Yachts relies on a in-house design team, as well as on Dutch, Italian, British and Australian designers, catering to diverse global tastes in exterior styling and interior design. The Majesty Yachts team combines technical know-how, practical experience, and decades of steady investment to deliver personalized luxury without the price premium.



ABOVE Majesty 56 - Thailand.







CLOCKWISE Majesty 63. Majesty 70. Majesty 88.





SILVER CRAFT

Year after year, we're striving to exceed our customers' expectations. That's why we created the new Silvercraft sport fishing and family boats. Continuing the Gulf Craft reputation for constant innovation and superior standard of quality, the Silvercraft range combines advanced hull designs, superior performance and evolving styles.

With the company founders being seasoned seafarers themselves, every new boat type is carefully designed and rigorously tested before introduction to the market. The strive for application of the latest technologies and to meet the design requirements of our customers spread all over the globe, is forcing a constant rejuvenation and rethinking of the production process, our products and services, manifesting itself in our ever-improving product quality, trying to redefine powerboating every single day.



ABOVE Silvercraft 36 HT



In 2006 Gulf Craft introduced the Oryx sport cruiser – the sea-borne equivalent of an elite sports car – that became an instant hit within weeks of its launch. Now the Oryx has evolved into a range of high-performance sport yachts and cruisers of different sizes that are exported worldwide.

Always innovative, the Oryx range continues to offer outstanding value-for-money and uncompromising on water performance for the growing sports cruiser market.



ABOVE Oryx 42







P.O. Box 666 Sheikh Khalifa Bin Zayed Street, Ajman, United Arab Emirates
T. +971 6 7406060, F. +971 6 7406062, Email: gci@gulfcraftinc.com

www.gulfcraftinc.com

www.majesty-yachts.com

Printed in Dubai, UAE - 2013 V 03.2013

Pictures in this catalogue may be taken from different vessels of the same type for example purpose only. Performance estimates are given in good faith, but are in no way guaranteed. Dirt on the hull, damage to the propellers, external water and air temperatures and added weight, fuel and water carried can all adversely affect performance. For these and other reasons we can give no performance guarantees. Data and characteristics are not binding: details, colors, descriptions and illustrations are for information purpose only. The drawings and pictures may include specific equipment or modifications which are not part of the standard specifications of the vessel. Standard specifications may be defined differently in different sales territories. Gulf Craft Inc. reserves the right to make any changes in specifications or equipment without prior notice. In case on any inconsistencies between specification sheet, product catalogue and price list, the price list prevails. Customers are recommended to contact one of our sales representatives to reconfirm standard and optional features on the vessels.

