




Create a Pioneer.com Account

Welcome to pioneer.com. To get the most out of your pioneer.com experience, you will want to create an account. Creating an account is quick and easy. We have provided the steps in this document.

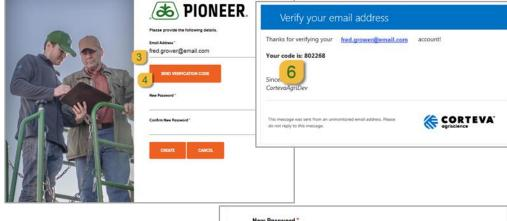
Enter and verify your email address



3. Type in Email Address

2. Click SIGN UP NOW

- 4. Click **SEND VERIFICATION CODE**
- 5. Check email (step not shown)
- 6. Copy Code in email



- 7. Paste or type in Verification Code
- 8. Click VERIFY CODE



Create an account

NEW USER

- 1. Select **No** for the **Existing User** question
- 2. Type in Personal Information

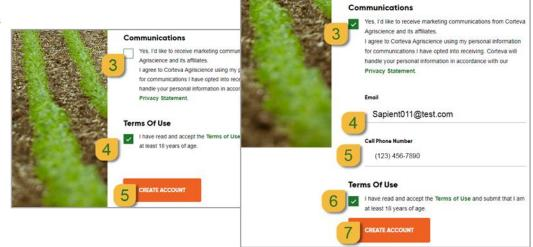


Communications Preferences Unchecked = No (left image)

- 3. Leave unchecked
- 4.Check Terms of Use
- 5. Click VERIFY ACCOUNT

Communications Preferences Checked = Yes (right image)

- 3. Check box
- 4. Enter your Email Address
- 5. Enter Cell Phone Number
- 6. Check Terms of Use
- 7. Click VERIFY ACCOUNT



EXISTING PIONEER.COM USER (THE PREVIOUS WEBSITE)

- 1. Select **Yes** for the **Existing User** question
- 2. Type in **Email** used for the old Pioneer.com



Create a Pioneer.com Account

Communications Preferences Unchecked = No (left image)

- 3. Leave unchecked
- 4.Check Terms of Use
- 5. Click VERIFY ACCOUNT

Communications Preferences Checked = Yes (right image)

- 3. Check box
- 4. Enter your Email Address
- 5. Enter Cell Phone Number
- 6. Check Terms of Use
- 7. Click VERIFY ACCOUNT
- 8. Answer Security Questions

