

January 13, 2021

The Manager, Listing Department, BSE Limited,

Phiroze Jeejeebhoy Tower, Dalal Street,

Mumbai 400 001 Tel No.: 22721233

BSE Scrip Code: 540776

The Manager,
Listing Department,

The National Stock Exchange of India Ltd., Exchange Plaza, 5 Floor, Plot C/1, G Block,

Bandra - Kurla Complex, Bandra (E),

Mumbai 400 051 Tel No.: 2659 8235 NSE Symbol: 5PAISA

Dear Sir/Madam,

### Sub: Investor Presentation on the Unaudited Financial Results for the quarter and nine months ended December 31, 2020

We enclose herewith the Investor Presentation for the guarter and nine months ended December 31, 2020.

Kindly take the above on records and oblige.

Thanking You,

Yours faithfully,

For 5paisa Capital Limited

Namita Godbole PS

Email ID: csteam@5paisa.com

Encl: as above



### **Investor Presentation**

Quarter ended December 2020 (Q3FY21)

#### Disclaimer

This presentation (the "presentation") contains selected information about the activities of 5paisa Capital Limited (the "Company") and its subsidiaries and affiliates (the "Group") as at the date of the presentation. It does not purport to present a comprehensive overview of the Group or contain all the information necessary to evaluate an investment in the Company. This presentation is for information purposes only and is not a prospectus, disclosure document or other offering document under any law, nor does it form part of any present or future invitation, recommendation or offer to purchase or sell securities of the Group in any jurisdiction. No part of this presentation, nor the fact of its distribution, should form the basis of, or be relied on in connection with any contract or commitment or investment decision whatsoever. If there is any subsequent offering of any security of the Company, it will be made pursuant to separate and distinct offering documentation, and in such case the information in this presentation will be superseded in its entirety by any such offering documentation in final form. In addition, as this presentation only contains general, summary and selected information about the Group, it may omit material information about the Group and is not a complete description of the Group's business and the risks relating to it. Therefore, this presentation should not form the basis of any investment decision to purchase or sell the Group's securities in the context of an offering of securities (if any) should be made solely on the basis of information contained in the offering documentation published in relation to such offering.

This presentation is being communicated to selected persons who have professional experience in matters relating to investments for information purposes only and does not constitute a recommendation regarding any securities of the Company. Other persons should not rely or act upon this presentation or any of its contents.

The contents of this presentation are strictly confidential. This presentation is being provided solely for the information of the attendees and may not be copied, reproduced or redistributed, in whole or in part, to any other person in any manner without the Company's written consent The distribution of this presentation in certain jurisdictions may be restricted by law and recipients should inform themselves about and observe any such restrictions. In particular, this presentation may not be transmitted or distributed, directly or indirectly, in the United States, Canada or Japan.

This document does not constitute or form part of, and should not be construed as, an offer to sell or issue or the solicitation of an offer to purchase securities of the Company or any member of the Group or an inducement to enter into investment activity, in any jurisdiction In particular, this document and the information contained herein do not constitute or form part of any offer of securities for sale in the United States and are not for publication or distribution in the United States. No securities of the Company have been or will be registered under the U.S. Securities Act of 1933 as amended, and may not be offered or sold in the United States, except pursuant to registration or an exemption from the registration requirements of the U.S. Securities Act of 1933 as amended.

This presentation has been prepared by the Company based on information and data which the Company considers reliable, but the Company makes no representation or warranty, express or implied, as to and no reliance should be placed on, the fairness, accuracy, completeness or correctness of the information contained herein or any statement made in this presentation. The presentation has not been independently verified. The Company, each member of the Group and their respective directors, advisers and representatives do not accept any liability for any facts made in or omitted from this presentation. To the maximum extent permitted by law, the Company, each member of the Group and their respective directors, advisers and representatives disclaim all liability and responsibility (including without limitation any liability arising from negligence or otherwise) for any direct or indirect loss or damage, howsoever arising, which may be suffered by any recipient through use of or reliance on anything contained in or omitted from or otherwise arising in connection with this presentation.

The information contained in and the statements made in this presentation should be considered in the context of the circumstances prevailing at the time. There is no obligation to update, modify or amend such information or statements or to otherwise notify any recipient if any information or statement set forth herein, changes or subsequently becomes inaccurate or outdated. The information contained in this document is provided as at the date of this document and is subject to change without notice.

Any investor that intends to deal in any existing or prospective securities of the Company is required to make its own independent investigation and appraisal of the business and financial condition of the Group and the nature of the securities at the time of such dealing. No one has been authorised to give any information or to make any representations other than those contained in this presentation, and if given or made, such information or representations must not be relied upon as having been authorised by the Company or its affiliates.

The information in this presentation does not constitute financial advice (nor investment, tax, accounting or legal advice) and does not take into account an investor's individual investment objectives, including the merits and risks involved in an investment in the Company or its securities, or an investor's financial situation, tax position or particular needs. No recommendation is made as to how investors should exercise any investment decision. Past performance information in this presentation should not be relied upon as an indication of (and is not an indicator of) future performance.

This presentation contains "forward looking statements" Such forward looking statements involve known and unknown risks, uncertainties and other important factors beyond the Company's control that could cause the actual results, performance or achievements of any member of the Group to be materially different from future results, performance or achievements expressed or implied by such forward looking statements Similarly, statements about market and industry trends are based on interpretations of current market conditions which are also subject to change These statements may also assume the success of the Group's business strategies. The success of any of these strategies is subject to uncertainties and contingencies beyond the Group's control, and no assurance can be given that any of the strategies will be effective or that the anticipated benefits from the strategies will be realised in the period for which the forward looking statements may have been prepared or otherwise. No representation, warranty or assurance (express or implied) is given that the occurrence of the events expressed or implied in any forward looking statements in this presentation will actually occur.

This document contains data sourced from and the views of independent third parties. In replicating such data in this document, the Company makes no representation, whether express or implied, as to the accuracy of such data. The replication of any third party views in this document should not necessarily be treated as an indication that the Company agrees with or concurs with such views.

By attending this Presentation and/or accepting a copy of this document, you agree to be bound by the foregoing limitations and conditions and, in particular, will be taken to have represented, warranted and undertaken that (i) you have read and agree to comply with the contents of this notice including, without limitation, the obligation to keep this document and its contents confidential; (ii) you will not at any time have any discussion, correspondence or contact concerning the information in this document with any of the directors or employees of the Company or its subsidiaries nor with any of their customers or suppliers, or any governmental or regulatory body without the prior written consent of the Company; and (ii) you agree not to remove or copy this document, or any materials provided in connection herewith.

**5paisa: An overview** 

### 5Paisa Capital: India's fastest growing online broker



Mobile-first online broking platform



**6th largest** broker as on Dec 2020\*



**6 Mn+** app downloads with a sustained 4.2 Star rating



5.6 % Retail Cash ADTO Market Share in Q3FY21



### Reliable investment platform servicing the young and first-time investors

**FY18** 

42%

Investors less than 30 years

61K

**Total Customers** 

59%

**Active investors** 

Dec-20

64%

**Investors less than 30 years** 

1,147K

**Total Customers** 

**69%** 

**Active investors** 

Among them...

84%

First-time investors

&

88%

Total customers from Tier II/III cities

### Offers a wide bouquet of investment and lending solutions...

#### **Online Trading**

- ✓ Stock, F&O, Commodity & Currency trading
- ✓ INR 20 flat fee per order

#### **Mutual Funds**

- ✓ Instant & lifetime free Demat account
- ✓ Access to Direct Plans
- ✓ Customised portfolio of schemes

#### **Insurance**

- ✓ Compare & Buy from leading Insurers
- ✓ Launch in 2021\*

#### **P2P Lending**

- ✓ Paperless & Instant disbursal
- ✓ Loans at attractive interest rate with low processing fee and no pre-closure penalty

#### **International Investing**

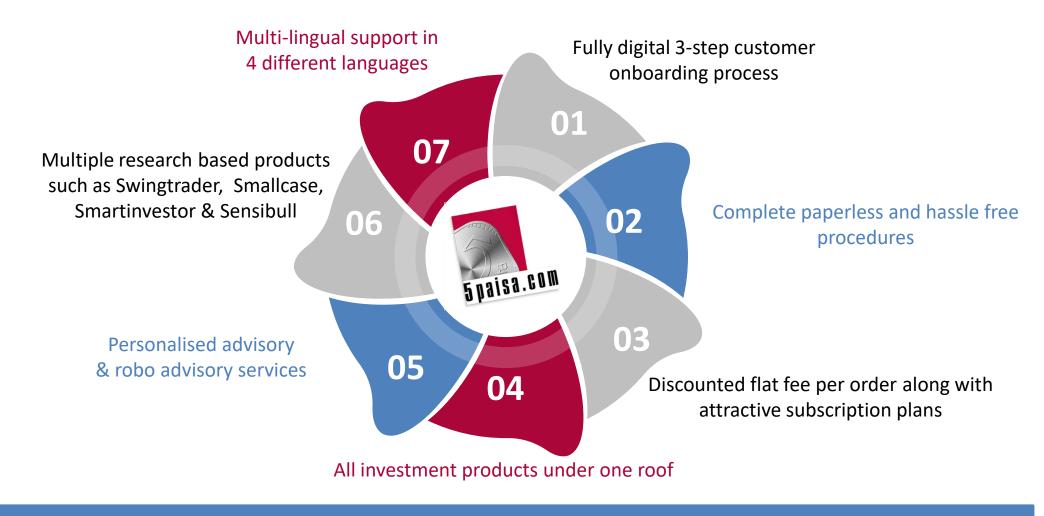
- ✓ Easy way to invest in global brands
- Free Investments in US stock with no brokerage charges

# Digital Gold, PMS, Sensibull & Others

✓ Unique Research based products assist investors

<sup>\*</sup> Subject to IRDA approval

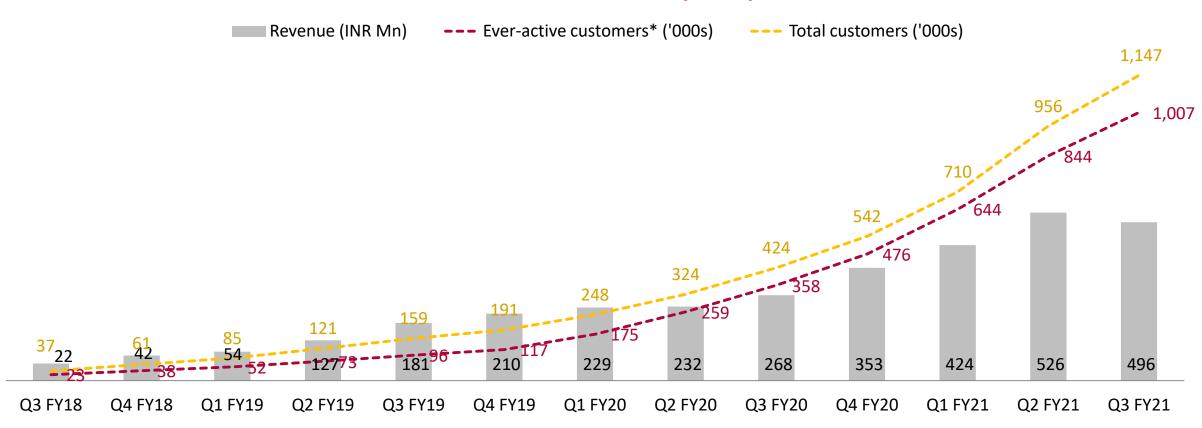
### ...with service offering focussed on ease of trading



All services offered via customer friendly app

### Rapid and consistent growth in customers and revenue

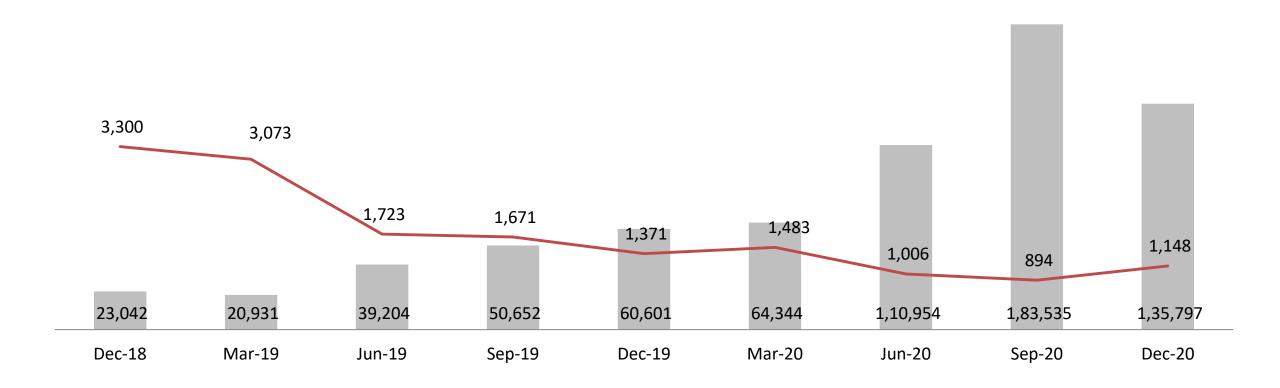
#### "Revenues crossed INR 1 Bn in first 4 years"



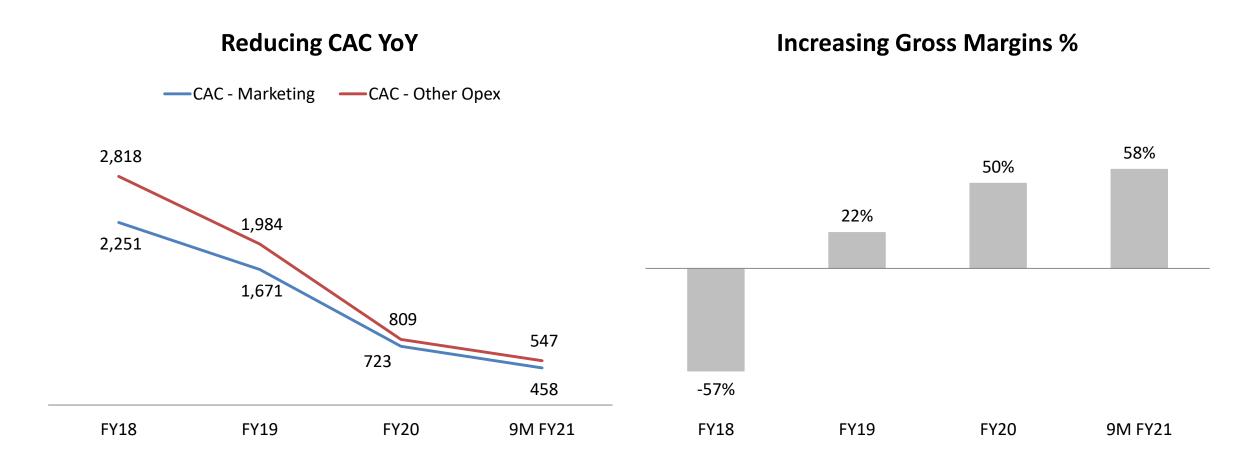
<sup>\*</sup> Ever-active customers are those who have transacted atleast once on the platform

### Increasing organic investors leading to consistent reduction in CAC

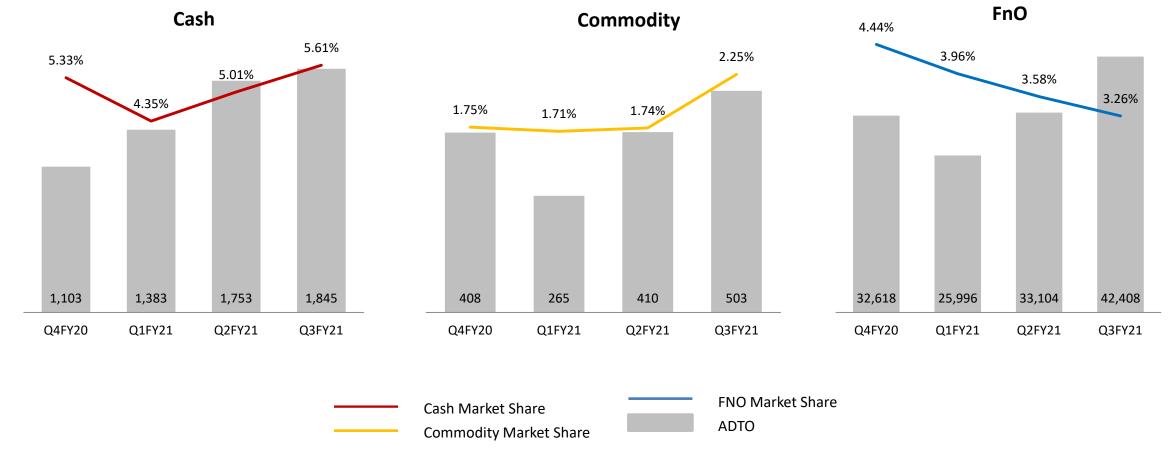




### ...with improving unit economics



### **Our ADTO & Retail Market Share**



**ADTO in CR** 

### Subscription model to provide recurring revenues

#### Monthly subscription revenues has grown ~24x since launch

#### **Subscription Revenues**



#### Wide range of research based products to aid customers reach their investment goals



#### **Swing Trader**

An equity tool that combines fundamental and technical analysis for short term trading



#### **Smart Investor**

Build your portfolio with stock handpicked by 5paisa's expert research team



#### **Portfolio Analyser**

Advance analytical tools to track portfolio performance and analyse decisions



#### **Screeners**

Track and trade stocks on Fundamental, Technical, Price/Volume, Shareholding and multiple rules based on indicators to gain edge in market



#### smallcase

Modern way to invest in portfolios of stocks or ETFs



#### Sensibull

One step solution for all option trading

### Active presence in social media for customer engagement



**LEARNATHON** 













50 comments 3 shares

○○ \$ 5.4K



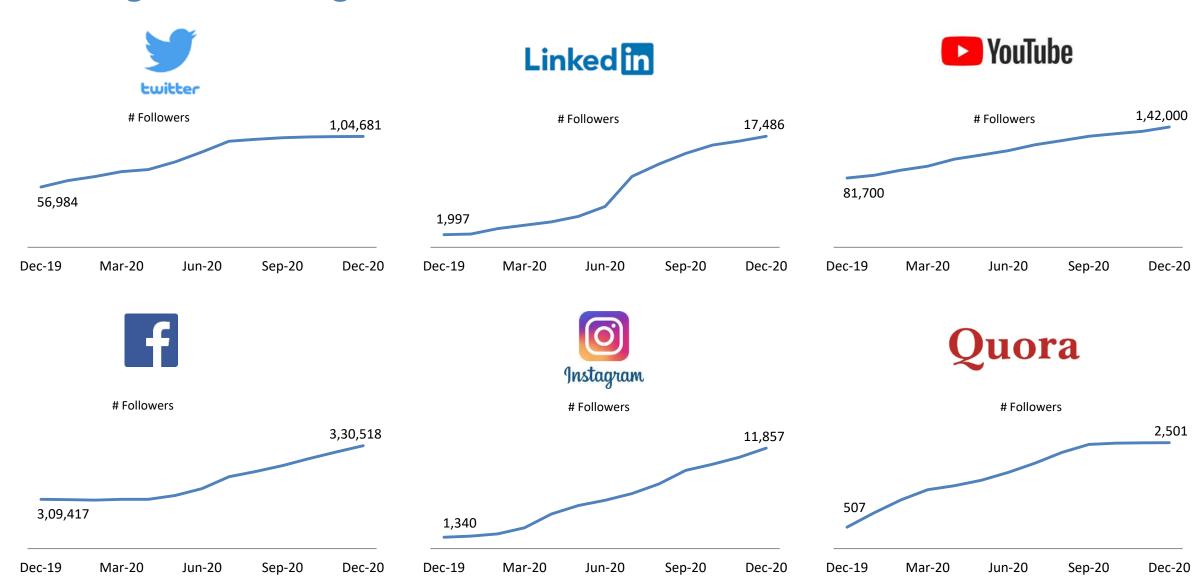








### ...leading to increasing brand awareness



### Our growth is supported by a fast, reliable and scalable digital platform

#### Scalable & Reliable

- Handled maximum of 1.2Mn orders in a single trading day
- Trading platform capable of Auto scaling (Both up and down) to handle sudden spurts in market activity
- Infrastructure is hosted on public cloud with 99.9% uptime
- Just 1 downtime in 1,020 trading days

#### Secure

- We are ISO/IEC 27001 :2013 certified company
- Next gen security tools like Akamai for cloud firewalls and Zscaler for cloud VPN
- Continuous monitoring processes for vulnerability, domain & reputation and access management
- Robust Risk Management with multiple tools to alert market fluctuations

### **Advanced Technology**

- Multi Cloud approach to leverage best of world
- Micro service architecture for resilience
- ✓ Agile with collaborative tools
- 100% transactions processed online including trading, funds transfer and cross sales

### **5paisa advantage**

### **Traditional Broker**



Higher people involvement



Small and less active customers hardly get any service



Physical branch requirement constraint in pace of growth and expanding deeper



Higher transaction cost

### **5paisa**



End-to-end digital process



Democratized customer service



Ability to grow faster and penetrate markets deeper



Low transaction costs

### **Customer growth drivers**

01 Increasing investor awareness and growing young population 02 Rising popularity of mobile trading along with smartphone penetration and cheaper data 03 Convenience for investors in tier 2/3 cities due to 100% digital process 04 Discount brokers attracting first time investors more than ever due to a stable and cheaper product

### 5Paisa has multiple growth levers in play to create a digital platform



# **4111**





# Platform geared with full suite of products

International investing, PMS & other cross sales

**P2P Lending** 

Insurance

**Mutual Fund** 

Retail Broking

#### **PREMISE**

- ✓ Crossed 1 million customers in Q3FY21
- ✓ Recorded highest quarterly customer growth in Q2 FY21

**Customer Franchise** 

#### **PROFITABILITY**

- Recorded 1<sup>st</sup> ever profit in Q1 FY21
- ✓ Shifting mix towards high value active customers

Customer Mix

#### **PREMIUMIZATION**

- ✓ Mutual Funds
- ✓ Insurance Products
- ✓ Research tools
- ✓ Portofolio analytics

Cross sales

#### PLATFORM PLAY

- ✓ Premier fintech platform
- ✓ P2P Lending
- ✓ Market place for credit

Multiproduct offering

### Strategy going ahead



#### Focus on market share and assets

✓ Customer acquisition, strategic partnerships and organic channels focussed on growing market share, assets as foundation for long term profitable growth

### Improving unit economics

01

02

03

04

✓ Increase ARPUs through cross sales with new lines of businesses – P2P lending, Insurance, International investing, etc.

### **Customer engagement & retention**

- ✓ Focus on research products, service for superior customer experience
- ✓ Continue to grow social media presence to increase brand awareness

### Build a quality tech platform for financial products distribution

✓ Improved data analytics and machine learning capability to drive better customer engagement, growth and cross sales

Financial Information – Consolidated

### **Consolidated Profit & Loss quarter ended December 2020**

	Quarter Ended			Quarterly Variances	
INR Mn	Q3FY21	Q2FY21	Q3FY20	Q-o-Q	Y-o-Y
A. Income From Operations					
Brokerage Income	196	215	122	-8%	61%
Allied Broking Income	160	201	80	-20%	101%
Cross Sales Income	76	52	28	45%	175%
P2P Loan Commission	2	3	-	-21%	-
Other Operating Income	62	55	39	13%	59%
Total Income from operations (A)	496	526	269	-6%	84%
Employee Cost	94	100	68	-6%	38%
Advertising and Marketing expenses	121	121	92	0%	31%
Others Expense	185	187	96	-1%	93%
Total Expenses (B)	400	408	256	-2%	56%
EBITDA (A-B)	96	118	13	-19%	618%
EBITDA margin %	19%	23%	5%		
Depreciation, amortisation & impairment	11	13	12	-15%	-10%
Finance cost	40	67	30	-41%	34%
PBT	45	38	-29	16%	255%
Tax expense	13	10	-7	30%	280%
PAT	32	28	-22	11%	240%
PAT margin %	6%	5%	-8%		

### **Consolidated Profit & Loss for 9 months ended December 2020**

	Nine Mon	Nine months ended variances	Year Ended	
INR Mn	Dec 31, 2020	Dec 31,2019	Y-o-Y	Mar 31,2020
A. Income From Operations				
Brokerage Income	615	327	88%	478
Allied Broking Income	492	267	84%	352
Cross Sales Income	173	88	97%	133
P2P Loan Commission	5	-	-	-
Other Operating Income	162	49	232%	120
Total Income from operations (A)	1,447	731	98%	1,083
Employee Cost	281	219	28%	292
Advertising and Marketing expenses	341	221	54%	339
Others Expense	510	232	120%	359
Total Expenses (B)	1,132	672	68%	990
EBITDA (A-B)	315	59	430%	93
EBITDA margin %	22%	8%		9%
Depreciation,amortisation & impairment	35	34	4%	39
Finance cost	159	99	60%	151
РВТ	121	-74	264%	-97
Tax expense	33	-12	380%	-18
PAT	88	-62	242%	-79
PAT margin %	6%	-8%		-7%

### **Consolidated Balance Sheet**

INR Mn	FY19	FY20	As on Sep 30,2020
Assets			
<u>Financial assets</u>			
Cash and cash equivalents	622	201	802
Bank Fixed deposit balance (other than above)	532	2,505	4,272
Loans/Client funding book	998	916	1,929
Other financial assets	416	2,260	207
Sub-total	2,568	5,882	7,210
Deferred tax assets	213	232	213
Non-financial assets	40	163	147
Sub-total	253	395	360
Total Assets	2,821	6,277	7,570
Liabilities and Equity			
<u>Financial liabilities</u>			
Borrowings	920	2,192	2,124
Other financial liabilities	1,414	2,639	3,970
Sub-total	2,334	4,831	6,094
Non-financial liabilities	38	63	30
Equity & Reserves			
Equity share capital	127	255	255
Other equity	322	1,128	1,191
Sub-total	449	1,383	1,446
Total Liabilities & Equity	2,821	6,277	7,570

## Thank You

#### **5paisa Capital Limited**

CIN: L67190MH2007PLC289249
Corporate Office / Registered Office:
IIFL House, Sun Infotech Park, Road No. 16,
Plot no. B-23, MIDC,
Thane Industrial Estate, Wagle Estate,
Thane – 400604

E-mail: ir@5paisa.com | csteam@5paisa

Website: www.5paisa.com