

CENTURY

M

CETTURY

422.00






STYLING THAT'S AHEAD OF THE CURVE!





Standard Features:

- Fixed Front Window
- Side Windows: SUV Style with Twist-out Vents and Screens
- Rear Door: Frameless Curved Glass
- Rear Door Hardware: Teardrop Twist Handle with Rotary Latch
- Dark Tint on All Glass Excluding Front Window
- Insulated Roof
- Interior 12V Dome Light
- Recessed LED Third Brake Light -Red Lens
- Automotive Paint
- Skirted Sides
- Custom Fit Design
- Fiberglass Base Rails
- Installation Bulb Seal
- J-Clamp Installation
- Limited Lifetime Warranty (Refer to Owner's Manual)







The Ultra Sport offers

sleek, custom-fit styling with two of the features customers look for the most: 1/3 side sliding windows with screens for generous air flow and an all glass rear door with a rotary latch.

Standard Features:

- Fixed Front Window
- Side Windows: Recessed 1/3 Sliders with Screens (Most models*)
- Rear Door: Frameless Curved Glass
- Rear Door Hardware: Teardrop Twist Handle with Rotary Latch
- Dark Tint on All Glass Excluding Front Window
- Insulated Roof
- Interior 12V Dome Light
- Recessed LED Third Brake Light -Red Lens
- Automotive Paint
- Skirted Sides
- Custom Fit Design
- Fiberglass Base Rails
- Installation Bulb Seal
- J-Clamp Installation
- Limited Lifetime Warranty (Refer to Owner's Manual)

*Select older model truck caps may feature 1/2 sliders.



3

STANDING OUT COMES NATURALLY



TRADITIONAL DESIGN MEETS UNSURPASSED VALUE

The Ultra offers a

classic, yet stylish design with 1/3 sliding side windows and a dependable recessed frame rear door. Sturdy double T-Handles provide secure access to the truck bed. Many options are available to customize your Ultra to fit your specific needs.

Standard Features:


- Fixed Front Window
- Side Windows: Recessed 1/3 Sliders with Screens
- Rear Door: Recessed Framed
- Rear Door Hardware: Double T-Handles
- Dark Tint on All Glass Excluding Front Window
- Insulated Roof
- Interior 12V Dome Light
 Recessed LED Third Brake
- Light Red Lens
- Automotive Paint
- Custom Fit Design
- Fiberglass Base Rails
- Installation Bulb Seal
- J-Clamp Installation
- Limited Lifetime Warranty (Refer to Owner's Manual)





ENGINEERED FOR BIG CHALLENGES





The High C This mid-rise cap offers a continuous height approximately 3-4" above the cab height and maintains it for most of the bed length. It's available for most compact and full-sized trucks, it features 1/3 side sliding windows and double T-Handles on the framed recessed rear door. The added height and larger door opening allow for more usable interior space for cargo.

Standard Features:

- Fixed Front Window
- Side Windows: 1/3 Sliders with Screens
- Rear Door: Recessed Framed with Double T-Handles
- Dark Tint on All Glass Excluding Front Window
- Insulated Roof
- Interior 12V Dome Light
- Recessed LED Third Brake Light Red Lens
- Automotive Paint
- Skirted Sides
- Custom Fit Design
- Fiberglass Base Rails
- Installation Bulb Seal
- J-Clamp Installation
- Limited Lifetime Warranty
- (Refer to Owner's Manual)



MAXIMUM CAPACITY STYLING

T-Class One of Century's most recognizable caps, the T-Class high-rise design starts out at cab level in front then angles up toward the back providing an over-sized rear door and plenty of interior storage space for larger cargo. Standard features include a 1/2 side sliding window and rear bay picture window. Optional items include windoors, windoor sliders, or larger side sliders with no rear bay window. With so many side window choices, there's sure to be a configuration that fits your lifestyle.

Standard Features:

- Fixed Front Window
- Side Windows: 1/2 Sliders with Screens
- Side Windows: Bay Windows
- Rear Door: Full Height Framed
- with Double T-Handles

- Dark Tint on All Glass Excluding Front Window
- Insulated Roof
- Interior 12V Dome Light
- Recessed LED Third Brake Light -
- Red Lens
- Automotive Paint

- Skirted Sides
- Custom Fit Design • Fiberglass Base Rails
- Installation Bulb Seal
- J-Clamp Installation
- Limited Lifetime Warranty

 - (Refer to Owner's Manual)



EXTEND THE CONVENIENCE OF YOUR TRUCK



BEDSLIDE is the ultimate CENTURY Cap and Tonneau accessory for heavy-duty work or serious play. CENTURY with the BEDSLIDE option turns your truck bed into an easy access, sliding drawer, making loading and unloading cargo simple, safe and secure.



DECKED is an innovative full-sized truck bed storage system that incorporates two weatherproof, bed-length drawers which roll out to provide easy access to tools, equipment and additional gear. Drawers can hold up to 200 lbs. each and are available with optional locking cores.

BEDSLIDE CLASSIC



Is a ceiling mounted overhead sliding drawer storage system that's ready

to use anytime you need it and out of sight when you don't. If you're an avid outdoorsman and love to hunt, fish, hike, or bike, the CAP-PACK can stow all your gear safely out of the way, locked up tight. On-the-go families will love the convenience of the adjustable storage dividers; great for travel, sports equipment, beach essentials and camping supplies.





DESIGNED FOR ACTIVE LIFESTYLES

The CargoLid

CargoLid combines aerodynamic styling and fit. It's easy to open and close, thanks to a powerful lift system, a reliable rear-mounted handle and a nylon pull-down strap. Century CargoLid is designed to maximize security and storage capacity, while increasing your pickup truck's utility.

CENTURY

TONNEAUS Standard Features & Options

	Silhouette	CargoLid		
Low-Profile Styling	n/a	std		
Dimensional Styling	std	n/a		
CENTURY SuperLift System	std	std		
Easy No-Drill Installation	std	std		
CENTURY 4-Bar Articulating Hinge	std	std		
FlexSeal Front Rail Bed Protection	std	std		
Automotive Style Rotary Latches	std	std		
Twist Lock	n/a	std		
Teardrop Twist Lock	std	n/a		
Custom Fit Design	std	std		
Trimless, Finished Edges	std	std		
Inside Release	std	std		
Interior Headliner (choice of color)	opt	opt		
Pull-Down Strap	std	std		
Automotive Paint	std	std		
Keyless Remote	opt	opt		
Battery Dome Light	opt	opt		
Painted Rear Wing (lighted or unlighted)	opt	opt		
Limited Lifetime Warranty (Refer to Owner's Manual)	std	std		
*Not available on all models				











8 4-Bar Hinge

FlexSeal

CENTURY SuperLift System

Twist Handle

Pull Strap

CENTURY HAS YOU COVERED FOR THE LONG HAUL

The Silhouette

is Century's premium tonneau. Each Silhouette is designed to incorporate design elements and dimensional features captured from the OEM truck model it fits. Easy to operate and built for years of carefree service, the Silhouette is the truck lover's choice for security and style.

Real Provention

SILHOUET







High C T-Class

opt

opt

opt opt

opt

opt

opt

opt

opt opt

opt

opt

opt

opt

opt

opt

opt

opt

opt

opt

opt

opt

opt

n/a

n/a

opt

opt

n/a

opt

opt

opt

opt

opt

opt

opt opt

opt

opt

opt

opt

opt

opt

opt

opt

opt

opt

opt

opt

opt

opt

opt

opt

opt

n/a

n/a

opt

opt

opt*

opt

opt

TRUCK CAPS Standard Features & Options

CAP FEATURES	Royal	Ultra Sport	Ultra	High C	T-Class	CAP FEATURES	Royal	Ultra Sport	Ultra
Fixed Front Window	std	std	std	std	std	Blank Sides (No windows)	n/a	n/a	opt
Frameless Curved Rear Door	std	std	n/a	n/a	n/a	Three-Outlet 12V Powerblock	opt	opt	opt
Recessed Framed Door with Double T-Handle Locks	n/a	n/a	std	std	n/a 🚦	Overhead Gear Net (Requires roof rack)	opt	opt	opt
Framed Door with Double T-Handle Locks	n/a	n/a	n/a	n/a	std	Overhead Storage Bin (1 or 2, requires headliner)	opt	opt	opt
Dark Tint Glass	std	std	std	std	std	Thule® Tracker II Roof Rack System (Includes locks)	opt	opt	opt
Teardrop Twist Lock	std	std	n/a	n/a	n/a	Thule® Tracker II Roof Rack System w/Fairing and Locks	opt	opt	opt
Automotive Style Rotary Latches	std	std	n/a	n/a	n/a	Thule [®] AeroBlade Roof Rack System (Includes locks)	opt	opt	opt
Side Windows with Twist-Out Vents and Screens	std	n/a	n/a	n/a	n/a	Thule [®] Tracks Only - Pair Installed	opt	opt	opt
1/3 Sliding Windows with Screens	n/a	std	std	std	n/a	Thule® Artificial Rain Gutter Brackets (Set of four installed)	opt	opt	opt
Side Bay Windows	n/a	n/a	n/a	n/a	std	Tracker II Load Stops 503 - Set of Four	opt	opt	opt
Interior Headliner (Black or charcoal grey)	opt	opt	opt	opt	opt 🚪	Thule [®] AeroBlade Load Stops 502 (Set of four)	opt	opt	opt
Interior LED Dome Light	std	std	std	std	std	Thule [®] Load Straps 15' - Set of Two	opt	opt	opt
Custom Fit Design	std	std	std	std	std	Thule [®] Quickdraw Ratchet System (2 - 13' HD rope lines and 4 steel hooks)	opt	opt	opt
Automotive Paint	std	std	std	std	std	Thule [®] Big Mouth Bike Carrier	opt	opt	opt
Insulated Roof	std	std	std	std	std	Thule [®] NEW Side Arm Bike Carrier	opt	opt	opt
Recessed LED Third Brake Light	std	std	std	std	std	Thule [®] Top Deck Kayak Carrier	opt	opt	opt
Fiberglass Base Rails	std	std	std	std	std 🔮	Thule [®] NEW Portage Canoe Carrier	opt	opt	opt
Skirted Rails (Varies by model)	std	std	std	std	std	Thule [®] Flat Top Ski/Snowboard Carrier	opt	opt	opt
Installation Bulb Seal	std	std	std	std	std	Thule [®] NEW Pull Top Telescoping Ski/Snowboard Carrier	opt	opt	opt
J-Bolt Installation Clamps	std	std	std	std	std	Thule® Outbound Cargo Bag (Rack mount cargo bag)	opt	opt	opt
Limited Lifetime Warranty (Refer to Owner's Manual)	std	std	std	std	std	Thule® NEW Board Shuttle Paddle/Surf Board Carrier	opt	opt	opt
Front Slider Window	opt	opt	opt	opt	opt	Thule [®] Canyon Cargo Basket	opt	opt	opt
Removable Front Picture Window	opt	opt	opt	opt	opt	American Outdoorsman Package	opt	opt	opt
Removable Front Slider Window	opt	opt	opt	opt	opt	Signature Series Package	opt	n/a	n/a
Radius Side Windoors	n/a	opt	opt	opt	opt	Convenience Package	n/a	opt	n/a
Radius Side Windoor Sliders	n/a	opt	opt	opt	opt	Screen Protectors	n/a	opt	opt
Keyless Remote	opt	opt	n/a	n/a	n/a	Cargo Hooks	opt	opt	opt
Additional Battery or 12V Dome Light	opt	opt	opt	opt	opt	Cap-Pack Sport	opt	opt	opt
12V Gas Prop Switch for 12V LED Dome Light	opt	opt	opt	opt	opt	BEDSLIDE	opt	opt	opt
Interior Clothes Hanger (Single or double)	opt	opt	opt	opt	opt	DECKED Organizer	opt	opt	opt
std = Standard Equipment \bullet opt = Optional \bullet n/a = Not available on this n	nodel	2.6	34		ET EN	*Cap-Pack Sport is available on most High-C models.		24-3	The second









10



Front Slider



Radius Side Windoor





Side Windoor Slider



Removable Front Slider



Fold-down Clothes Hanger



Keyless Remote - Select Models



Cargo Hooks



CENTURY Cap-Pack Sport



BEDSLIDE



DECKED Organizer



Thule® Big Mouth Thule® Flat Top Thule® Fairing Thule® Portage Canoe Carrier with Tie-Downs and Quick Draw Thule® Top Deck with Straps and Bow/Stern Tie-downs

SPECIAL EDITION PACKAGES

These combination packages of popular options gear up any truck for action, and are available for virtually any CENTURY fiberglass cap.

Dutdoorsman

Interior headliner -(Black or charcoal grey) Fishing rod holder Overhead storage box Folding clothes hanger Dual 12V dome lights

(ROYAL only)

- Interior headliner -(Black or charcoal grey)
- (DIACK OF CHAICOAL Y
- Removable front
- picture window
- Keyless remote

Double clothes hanger

(ULTRA SPORT only)

- Interior headliner -
- (Black or charcoal grey)
- Keyless remote
- All CENTURY Special Edition Packages can be upgraded to include the Thule AeroBlade roof rack system.



Screen Protectors



3-Outlet 12V Powerblock



Interior Headliner



Gear Net



Thule® Tracker II Roof Rack with Locks



Locking Overhead Storage Box



Thule[®] AeroBlade





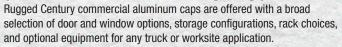
Thule[®] Canyon Cargo Basket

11



DCU





BOLT

Century Ultra CF (Commercial Fiberglass)

This cab-high cap has the sleek look of a standard model, but it's structurally reinforced for commercial use. Solid sides provide a secure workshop; optional 1/3 sliders or a radius side Windoor allow you to customize to meet the needs of your business.

The Century High C CF Series

This Century commercial mid-rise cap is reinforced for commercial roof racks, offers optional fiberglass side doors, toolbox options and more.





Authorized CENTURY Dealer

www.centurycaps.com

All illustrations and specifications contained in this literature are based on the latest product information at the time of publication. Check with your local CENTURY Dealer for complete product information. CENTURY reserves the right to make changes in prices, colors, materials, equipment, specifications, and models at any time without notice or prior obligation. ©2015 CENTURY®, A Member Company of TAG Truck Accessories Group, LLC. 6/15 Form #137991