


Macro-Highlight



NDTC. Consulting

NDTC Consulting places direct importance on empirical researches in order to afford you with the strategies that meet your objectives most effectively in oftenchallenging circumstances.

We work closely with our clients to create precise strategy tailored to your specific issues in order to achieve optimal returns.



Nguyen Do Tung Cuong Chairman

Our Core Areas of Expertise

FOREIGN DIRECT INVESTMENT (FDI)

The ever-increasing demand attracting foreign projects with investment traditional approach is no longer enough. Moreover, the key to success begins with accurately defining your positioning and unique strengths, and requires a sophisticated and highly targeted approach. Consulting offers you with personalized services, tailored to your needs and budget.

MERGERS AND ACQUISITIONS (M&A)

Our team of M&A advisory experts with our experience expertise A&M strategy, helps customers industries across and geographies. Whether given deal is intended to expand scale, acquire new capabilities, promising adjacencies, or facilitate a transformation, we will help our customers to optimize the opportunities.

BUSINESS CONSULTING

Our specialist consultancy offers team unparalleled consulting services and methodologies. We consult clients on all aspects of a business demand. This specialist professional consultancy service, coupled with our profound knowledge and expertise in our local business environment, makes NDTC Consulting the ideal trustee for both foreign and domestic investors.

Disclaimer:

The contents of this Snapshot do not necessarily reflect the opinions of our firm or any of our financial advisors and investment consultants. This Snapshot provides general information. Although we have made every reasonable effort to ensure the accuracy of the contents of this Snapshot, it does not guarantee accuracy or completeness of the information and materials contained in this Snapshot in any respect, which may or may not be correct, complete or current at the time of reading. The content of this Snapshot is general information that the content is not intended to be used as a substitute for specific business advice or opinions. Please seek appropriate business advice or other professional counselling for any specific issues you may have. We, NDTC Consulting, expressly disclaim all liabilities relating to actions taken or not taken based on any or all contents of the Snapshot.

Vietnam Macroeconomic Performance

Although production and business activities have not yet recovered, the economic picture gradually brightened with the number of newly established enterprises reaching more than 8,000, an increase of 111.2% in quantity compared to September; trade surplus of 1.1 billion USD; FDI attraction reached 23.74 billion USD...

In following section, **NDTC Consulting** would briefly describe herewith some highlights regarding most significant variations of **macroeconomic** indicators during **October and first 10 months of 2021.**



FDI FLOW DURING FIRST 10 MONTHS OF 2021



Source: Foreign Investment Agency, MPI

Accumulative registered FDI inflow during the first 10 months of this year recorded an increase of 1.1 % y-o-y, whereas accumulated disbursed capital also witnessed a plummet of 4.1% increase y-o-y.

INDUSTRIAL PRODUCTION INDEX FIRST 10 MONTHS OF 2021 (%Y-O-Y TO 2020'S)

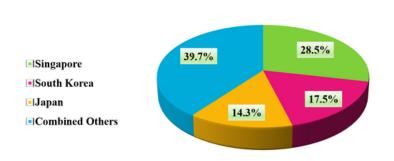
Coal & lignite	3%	Rubber & plastic products	(2.4) %
Crude oil & natural gas	(13.3) %	Non-metal mineral products	0.5%
Food products	1 %	Metals	25.1 %
Beverages	(5.8)%	Prefabricated metal products	2.9 %
Tobacco	(2.8) %	Electronic, computing & optical products	6.4 %
Textile	7.8 %	Electric equipment	2.3 %
Clothes	5.1 %	Motor vehicles	12.5%
Leather & related products	4.3 %	Furniture	2.6 %
Paper & paper products	2.4 %	Power generation & supply	4.1 %
Chemical & chemical products	(1.6) %	Water extraction, treatment & supply	3.2%
Medicine, pharmaceutical chemistry	(19.2) %	Waste collection, treatment & destruct; waste cycling	5.1 %

Source: Source: Government Statistics Office, MPI

Industrial Production Index (IPI) recorded a growth of 3.3 % y-o-y during the first 10 months of 2021, with manufacturing sector in general still being the main growth driver, albeit confronting deceleration trend, following by power generation and distribution sector.

In brief, macroeconomic growth has been still majorly driven by the FDI groups while domestic counterparts remained unenergetic.

WEIGHT OF TOTAL ACCUMULATED FDI INFLOW FIRST 10 MONTHS OF 2021 BY COUNTRIES

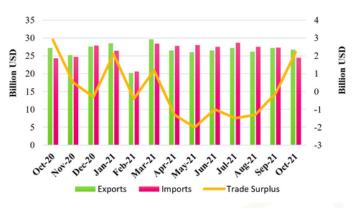


Source: Government Statistics Office, MPI

Unlike the previous period, Singapore and Korea stay at leading positions of accumulated FDI inflow during the first 10 months of this year of combined weight of 46% total **accumulated FDI inflow**, combining and leveling at an accumulative value of around 10.92 billion USD.

Manufacturing and electricity production and distribution keep being the most interested sectors for foreign investors during the first 10 months of the year, accounting for almost 77% of total accumulated FDI inflow, leveling at 12.74 billion USD and 5.54 billion USD, respectively.

EXPORT-IMPORT AND TRADE BALANCE, OCTOBER 2021



Source: Government Statistics Office, MPI

Trade balance of each month has been fluctuating since last May, reaching a trough in last December and this February and peak last August and last October.

Aggregate Export turnover for the first 10 months of 2021 is estimated at USD 229.27 billion (+4.7% y-o-y to 2020's) whilst aggregate import turnover leveled at USD 210.55 billion (+0.4% y-o-y to 2020's). The slight trade surplus during the period mainly came from export acceleration of FDI corporates at a lower rate than import acceleration of domestic businesses.

WEIGHTED AGGREGATE INFLATION AND CORE INFLATION BY OCTOBER 2021, % Y-O-Y CHANGE TO 2020'S



Source: NFSC

Weighted aggregate Inflation rate has continuously decelerated since 2020's June (at 4.19% CPI) until last Feb (at 0.14% CPI – the lowest point since 2016), then slightly accelerated in the next five months.

Core inflation has remained under 2% since January, aggregately reached 2.52% in this October (% y-o-y change to 2020's).

Disclaimer:

The contents of this Macro-Highlight do not necessarily reflect the opinions of our firm or any of our financial advisors and investment consultants. This Macro-Highlight provides general information. Although we have made every reasonable effort to ensure the accuracy of the contents of this Macro-Highlight, it does not guarantee accuracy or completeness of the information and materials contained in this Macro-Highlight in any respect, which may or may not be correct, complete or current at the time of reading. The content of this Macro-Highlight is general information that the content is not intended to be used as a substitute for specific business advice or opinions. Please seek appropriate business advice or other professional counselling for any specific issues you may have. We, NDTC Consulting, expressly disclaim all liabilities relating to actions taken or not taken based on any or all contents of the Macro-Highlight.

Contact us:

NDTC Consulting - A company of NDTC 12th Floor, Hanoi Tower, No. 49 Hai Ba Trung, Hoan Kiem District, Hanoi, Vietnam www.ndtcconsulting.com.vn

Mr. Dinh Duc Dzung - Deputy Director T: (+84.24) 3938 8628 - 3938 8629 Email: dungdinh@ndtcgroup.com.vn

You can scan QR code here:

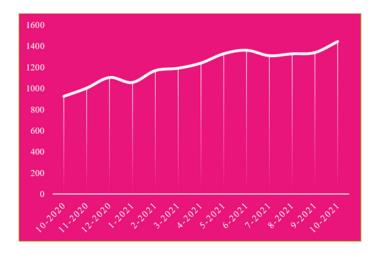
Website



LinkedIn



VN-INDEX MOVEMENTS BY OCTOBER 2021



Source: trade.vndirect.com.vn

The exciting and positive movement last week was marked by the successful event that **VN-Index** surpassed the historical peak. This has created considerable excitement in the view of market assessment.

Commenting on the unexpected growth momentum last week, experts said that there is a positive reaction in the market about the information that the economic stimulus package can be deployed. Cash flow waiting outside - fear of "missing the ship" poured into the market, creating a very liquid week.

With a pivotal move, experts expect the market to continue to grow higher, although there will still be alternating corrections in the uptrend line. The short-term milestones are expected to be 1470-1480 points and the final destination of 1,500 points is of interest.

However, experts also pointed out that the market needs to have a better consensus on blue-chips, especially stocks like banks, instead of just relying on a few large stocks. In addition, cash flow must also remain high - about 28 trillion Vietnamese dong/session - and focus more on blue-chips. Currently, capital flows are still mainly interested in speculative stocks, small and medium stocks.