ZOOM-ZOOM

MAZDA CX-30



- 03 Introduction
- 04 Size
- 05 Exterior Design
- 06 Interior Design
- 07 Technology
- 08 Safety
- 09 i-Activsense Safety
- 10 Performance
- 12 Paint & Trim

CONTENTS

- 13 GSX
- 14 GTX
- 15 Limited
- 16 Takami
- 17 Specifications
- 26 Mazdacare
- 27 Contact






A NEW DIMENSION OF LUXURY

It's the newest member of the Mazda family a perfectly sized small SUV, surprisingly spacious and unique in every way. First-Ever Mazda CX-30 challenges everything you expect a small SUV to be.

Sleek and bold in its design, faultlessly crafted and totally luxurious. Drivers will love the exciting performance, while all passengers will appreciate the ambience of the whisper quiet cabin.



Mode

Overa

Overa

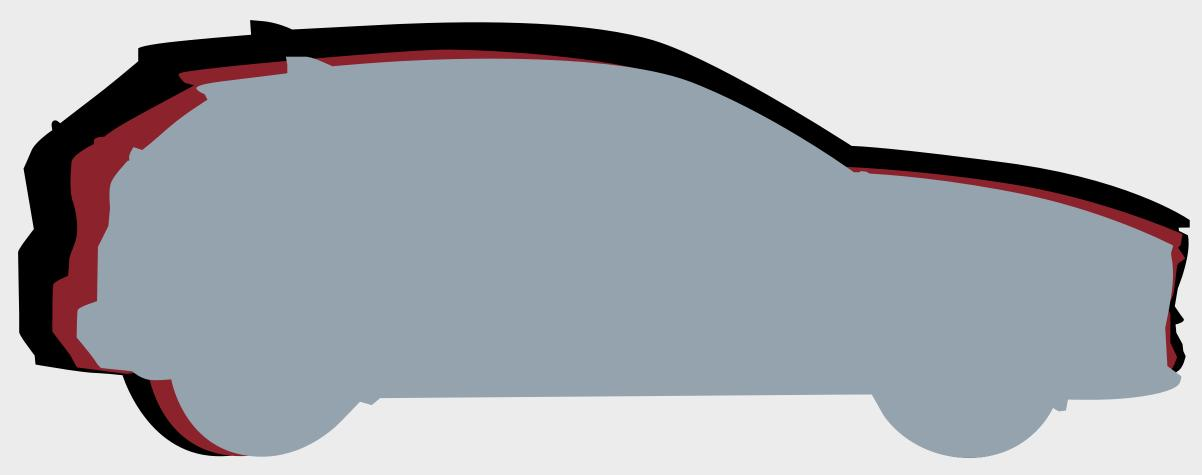
Overa

Cargo


* With underfloor storage/422L on the Limited model due to Bose® system.

YOUR PERFECT SIZE

Sitting perfectly between the small Mazda CX-3 and the medium Mazda CX-5, First-Ever Mazda CX-30 offers new dimensions perfectly suited to drivers looking for an agile SUV with a comfortable amount of space.




del	СХ-З	CX-30	CX-5
erall Length (mm)	4,275	4,395	4,550
erall Height (mm)	1,535	1,540	1,675
erall Width (mm)	1,765	1,795	1,840
go Space (VDA) Litres	264	317/430*	455





DESIGN IN A CLASS OF ITS OWN

Sleek, beautiful proportions that deliver a sense of vitality and movement, First-Ever Mazda CX-30 represents a design aesthetic reminiscent of a work of art. The bold stance of an SUV is coupled with a flowing beauty that reflects light and shadow in a stunning and unique way, evolving and changing the exterior appearance depending on the time, the seasons and its movement.
















LUXURY WITH ROOM TO MOVE

The perfect use of space is no more evident than in the cabin. A sense of oneness envelops the driver with everything close at hand. In contrast, there is a sense of clean open space.

Interior details, beautiful finishes and quality materials greet you at every turn. From the perfect seating position to the angles of the screen and air vents, the human-centric design of the cabin leaves nothing to chance. There's ample luggage space too, with a generous 430L^{*} of space in the boot.

* When the under floor storage is used, 422L on the Limited model due to Bose® Stereo system and 430L on GSX and GTX models. Without underfloor storage used all grades – 317L.



TECHNOLOGY ON POINT

Every piece of technology within First-Ever Mazda CX-30 has been designed to provide drivers with confidence and ease of operation, while helping them enjoy their drive. The brilliant full-colour Active Driving Display relays only the most relevant information in a simple fashion, allowing for a more effortless driving experience. The latest in connectivity, including the new Mazda Connect system, is displayed in stunning clarity via the 8.8-inch widescreen display, with Apple CarPlay[™] and Android Auto[™] as standard[§].

[§] Please check the compatibility of your device (particularly your mobile phone) with your Mazda Dealer as not all devices support connectivity or use all available features.



[#]Leather interior includes some Maztex material on selected high-impact surfaces.






SAFETY WITHOUT COMPROMISE

True peace of mind is built into every First-Ever Mazda CX-30 with a number of key safety features as standard across the range. A high concentration of ultra-high tensile steel helps reinforce the chassis, while a newly developed knee airbag for the driver, designed to suppress forward motion, also comes as standard. Paired with the latest in safety technology, like Smart Brake Support (SBS)[†], Lane-keep Assist System (LAS)[†], Blind Spot Monitoring (BSM)[†] and Mazda Radar Cruise Control (MRCC)[†] with Stop and Go function, every grade takes safety to another level.





[†] Driver assist technology only. It should not be used in place of skilled and safe driving practices. It is the driver's sole responsibility to monitor vehicle surroundings and conditions and comply with all applicable laws at all times.

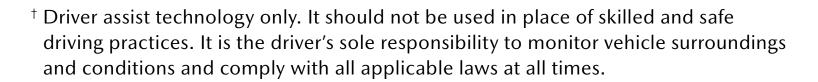






AN INTUITIVE EXPERIENCE

The latest i-Activsense technologies transform your drive into a truly effortless one. Consisting of intuitive features including Cruising and Traffic Support (CTS)[†], which assists with accelerating, braking and steering functions while stuck in traffic. Driver Monitoring[†], which uses infrared cameras to detect driver drowsiness and deliver an alert when needed. Front Cross Traffic Alert (FCTA)[†], which checks for approaching vehicles in blind spots at T-intersections, and Front Parking Sensors to help you handle parking with ease.





PERFORMANCE THAT EXCITES

First-Ever Mazda CX-30 has been developed with strict adherence to the Japanese philosophy of 'Jinba-ittai', the sense of car and driver as one. The result is an innate sense of responsiveness and a driving experience like no other. The newly developed G-Vectoring Control Plus (GVC Plus)[†] offers unprecedented levels of confidence-inspiring controllability in various situations, such as high-speed lane changes and on slippery roads. Your choice of 2.0L or 2.5L Skyactiv-G petrol engines, or Mazda's revolutionary Skyactiv-X petrol engine, deliver dynamic performance and impressive fuel economy.



[†] Driver assist technology only. It should not be used in place of skilled and safe driving practices. It is the driver's sole responsibility to monitor vehicle surroundings and conditions and comply with all applicable laws at all times.

WORLD-FIRST SKYACTIV-X ENGINE

With its stunning design, exciting performance and fine craftsmanship, First-Ever Mazda CX-30 is the small SUV that gets everything just right. With the option of a revolutionary Skyactiv-X engine with M Hybrid system, it will be a drive that's cleaner and more efficient than ever.

Skyactiv-X M Hybrid utilises Mazda's world-first Spark Controlled Compression Ignition (SPCCI) which combines the fuel-efficiency of a diesel with the power and driveability of a petrol engine. This engine switches seamlessly between conventional spark ignition and a compression ignition mode where a lean fuel-air mix is compressed so it combusts more efficiently – releasing fewer emissions than a conventional engine.

It also employs new electric technology, replacing the alternator and starter motor with an Integrated Starter Generator (ISG), which captures energy that would normally be wasted during braking. This electrified energy is stored in a lithium-ion battery and then used to power electrical systems and assist the engine under acceleration. The result is improved efficiency and a smoother driving experience.

The combination of these two systems takes First-Ever Mazda CX-30^{*} to a new level of efficiency without compromising the Zoom-Zoom driving experience.

*The Skyactiv-X engine with M Hybrid system is available on the Takami grade.











BODY COLOURS




Snowflake White Pearl Mica



Sonic Silver Metallic



Polymetal Grey Metallic



Soul Red Crystal Metallic[^]

INTERIOR TRIMS



Black / Grey Cloth (GSX, GTX)



Black Leather[#] (Limited, Takami)



Pure White Leather[#] (Takami)

- ^ Surcharge applies
- [#] Leather interior includes some Maztex material on selected high-impact surfaces.

INTRODUCING POLYMETAL GREY METALLIC

Fusing the hard appearance of metal with a glossy smoothness, the newly developed Polymetal Grey changes colour depending on the light, accentuating beautiful lines of the bodywork.

Machine Grey Metallic^

Titanium Flash Mica

Deep Crystal Blue Mica

Jet Black Mica





CX-30 GSX FEATURES - STANDARD ACROSS EVERY GRADE

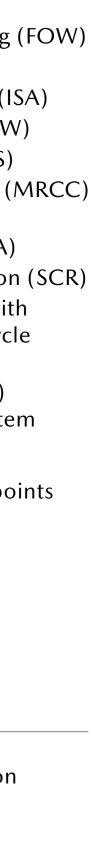
- » 16-inch all
- Headlamp function
- Tail-lamps >>
- Daytime r >>>
- Exterior mi adjustmen
- Wipers (fro sensing fur
- Wiper (rea >>
- Rear spoil
- 7-inch TFT informatio
- Active Driv windscree
- Electric par >>
- Apple Carl
- 8.8-inch w (Mazda Co
- Multi-func
- Advanced **»**

POWER

- Skyactiv-G 2.0L in-line 4-cylinder 6-speed automatic transmission 114kw @ 6,000rpm (max. power) 16 valve DOHC S-VT petrol with i-stop (Skyactiv-Drive) 200Nm @ 4,000rpm (max. torque) Drive Selection (sport mode) Drivetrain: FWD >> Fuel consumption (combined): 6.5I/100km* G-Vectoring Control Plus (GVS Plus) **»**

[†] Driver assist technology only and should not be used in place of skilled and safe driving practices. It is the driver's sole responsibility to monitor vehicle surroundings and conditions and comply with all applicable laws at all times. * Fuel consumption figures are based on ADR 81/02 test results. They are useful in comparing the fuel consumption of different vehicles. They may not be the fuel consumption achieved in practice. This will depend on traffic and road conditions and how the vehicle is driven. [§]Please check the compatibility of your device (particularly your mobile phone) with your Mazda Dealer as not all devices support connectivity or use all available items.

loy wheels (Grey Metallic)	»	Bluetooth [®] (hands-free compatible) [§]	»	Emergency Stop Signal (ESS)
os (LED) with auto on/off	»	Mazda Harmonic Acoustics audio system with: AM/FM tuner,	»	Hill Launch Assist (HLA)
(LED)		Bluetooth [®] audio (MP3 compatible) [§] , USB inputs x2 (iPod compatible [®]) and	*	i-Activsense active safety technologies [†] :
unning lights (halogen)		8 speakers		 Blind Spot Monitoring (BSM) Driver Attention Alert (DAA)
irrors with power	»	Satellite navigation		- Forward Obstruction Warning
it and auto folding function	»	Air conditioning		- High Beam Control (HBC)
ont) 2-speed with rain- nction	»	Leather wrapped: gear shift knob and steering wheel		 Intelligent Speed Assistance (I Lane Departure Warning (LDV Lane keep Assist System (LAS)
ar) with intermittent function	»	Power windows with auto up/down (all windows)		 Lane-keep Assist System (LAS) Mazda Radar Cruise Control (with Stop & Go
LCD customisable multi-	»	Seat trim: Black / Grey Cloth		 Rear Cross Traffic Alert (RCTA) Secondary Collision Reduction
on meter display ving Display (ADD) -	»	Seats (front) with: height, rake and slide adjustment		 Smart Brake Support (SBS) wit night-time pedestrian and cyc
n projected	»	Seats (rear) with: 60/40 split-fold backrest with centre fold down armrest		detection - Traffic Sign Recognition (TSR)
rking brake with Auto Hold				- Tyre Pressure Monitoring Syste
Play™ and Android Auto™	»	Steering wheel mounted audio controls with voice activation		
videscreen colour display onnect)	»	Tilt and telescopic adjustable steering	»	ISOFIX child restraint anchor po and top tethers
ction commander control		wheel	»	Parking sensors (rear) [†]
(proximity) keyless entry	»	Airbags SRS: front (driver and passenger), side (front), knee (driver) and curtain (front and rear)	»	Reversing camera [†]
TRAIN				
2.2.01 in line 4 cylinder		114kw @ 6.000rpm (max, power)		6 speed automatic transmission





CX-30 GTX FEATURES – ADDITIONAL TO GSX

»

- 18-inch alloy wheels (Silver Metallic)
- Exterior mirrors with heating function
- Auto dimming interior rear-view mirror
- Air conditioning (dual-zone climate control) with rear vents

POWERTRAIN

- Skyactiv-G 2.5 litre in-line 4 cylinder 16 valve DOHC S-VT petrol with i-stop and cylinder deactivation
- Drivetrain: i-Activ AWD



EYES FORWARD

[†] Driver assist technology only and should not be used in place of skilled and safe driving practices. It is the driver's sole responsibility to monitor vehicle surroundings and conditions and comply with all applicable laws at all times.

- Vanity mirror (front) with illumination
- i-Activsense active safety technologies[†]
 - Smart Brake Support [Rear] (SBS-R)
- Smart Brake Support [Rear Crossing] (SBS-RC)

- Off-Road Traction Assist
- Reversing camera[†] **»**
- Parking sensors (front)⁺

- 139kw @ 6,000rpm (max. power)
- 252Nm @ 4,000rpm (max. torque)
- Fuel consumption (combined): 6.8I/100km*
- 6-speed automatic transmission (Skyactiv-Drive)
- Drive Selection (sport mode)
- G-Vectoring Control Plus (GVS Plus) **»**

Traffic Sign Recognition (TSR) detects speed limit, no entry and stop signs and which gives you all the important information you need.

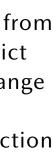
ENJOY THE EXTRA POWER

The updated Skyactiv-G 2.5L petrol engine with i-stop and cylinder deactivation, is projected on the Active Driving Display, delivers superior performance.

CONNECT TO THE ROAD


The i-Activ AWD uses real-time data from 27 different sensors to monitor, predict and respond to even the slightest change in driving conditions. This improves traction and grip, giving you a connection to the road that's unbeatable.

* Fuel consumption figures are based on ADR 81/02 test results. They are useful in comparing the fuel consumption of different vehicles. They may not be the fuel consumption achieved in practice. This will depend on traffic and road conditions and how the vehicle is driven.









- [#] Leather interior includes some Maztex material on selected high-impact surfaces.
- applicable laws at all times.

CX-30 LIMITED FEATURES - ADDITIONAL TO GTX

- Headlamps / Tail-lamps (LED) with lighting signature
- Daytime running lights (LED) >>
- function
- memory
- Exterior mirrors with reverse tiltdown function

POWERTRAIN

- Skyactiv-G 2.5 litre in-line 4 cylinder 16 valve DOHC S-VT petrol with i-stop and cylinder deactivation
- Drivetrain: i-Activ AWD



LIGHT THE WAY at highway speeds.

- Exterior mirror with auto dimming
- Exterior mirrors with position

- Power tilt/slide sunroof
- Privacy glass (rear, side and back window)
- Seat trim: Black Leather[#]
- Heated front seats
- Seat (driver) with: 10-way power adjustment, including lumbar adjustment and 2-position memory
- Steering wheel paddle shift controls

- Premium Bose[®] amplifier (with AudioPilot[®]/Centerpoint) and 12 speakers
- i-Activsense active safety technologies[†]:
 - Adaptive LED Headlamps (ALH)
 - Front Cross Traffic Alert (FCTA)
 - Cruising and Traffic Support (CTS)
 - Driver Monitoring (DM)

- 139kw @ 6,000rpm (max. power)
- 252Nm @ 4,000rpm (max. torque)
- Fuel consumption (combined): 6.8I/100km*
- 6-speed automatic transmission (Skyactiv-Drive)
- Drive Selection (sport mode)
- G-Vectoring Control Plus (GVS Plus)

Adaptive LED Headlights (ALH) broaden visibility at low speeds, avoids dazzling others on high beam, and extends vision tilt function.

LET THE LIGHT IN

Enjoy the elements with a power operated sliding glass sunroof including

SOUNDS EXTRAORDINARY

Enjoy powerful performance with amazing clarity through the Bose amplifier and 12 speakers, placed strategically throughout the cabin.

[†] i-Activsense, other safety technologies and driver-assistance features do not replace the driver's judgement, and should not be used in place of skilled and safe driving practices. It is the driver's sole responsibility to monitor vehicle surroundings and conditions and comply with all

* Combined fuel consumption figures are based on ADR 81/02 test results. They are useful in comparing the fuel consumption of different vehicles. They may not be the fuel consumption achieved in practice. This will depend on traffic, road conditions and how the vehicle is driven.









CX-30 TAKAMI FEATURES - ADDITIONAL TO LIMITED

- Skyactiv-X engine with M Hybrid system
- 18-inch alloy wheels (high-gloss finish)
- Remote-operated power tailgate (open/close)

POWERTRAIN

2.0 litre in-line 4 cylinder 16-valve DOHC SPCCI petrol engine with i-stop and mild hybrid



CARGO CONVENIENCE

[#] Leather interior includes some Maztex material on selected high-impact surfaces.

- Seat trim: Black Leather or Pure White leather[#]
- Frameless rear-view mirror with auto-dimming function
- Heated steering wheel

- Reversing camera with dynamic guidelines
- 360° View Monitor[†]

- 6-speed automatic transmission (Skyactiv-Drive)
- i-Activ AWD **»**

- 132kw @ 6,000rpm **»**
- 224Nm @ 3,000rpm **»**
- 6.0I/100km* (combined fuel consumption)

Access your rear cargo space at the push of a button, thanks to the easy to use remote operated power lift tailgate.

REGENERATIVE-FRICTION BRAKE COORDINATION SYSTEM

The system converts kinetic energy into electricity as the car decelerates and stores it to power headlights, climate control, audio system and any other electrical equipment.

SPARK CONTROLLED COMPRESSION **IGNITION**

Using a process similar to a diesel, petrol is burned more quickly and more completely so you get better performance and fewer emissions than a conventional engine.

[†] i-Activsense, other safety technologies and driver-assistance features do not replace the driver's judgement, and should not be used in place of skilled and safe driving practices. It is the driver's sole responsibility to monitor vehicle surroundings and conditions and comply with all

* Combined fuel consumption figures are based on ADR 81/02 test results. They are useful in comparing the fuel consumption of different vehicles. They may not be the fuel consumption achieved in practice. This will depend on traffic, road conditions and how the vehicle is driven.



applicable laws at all times.

Powertrain		2.0L I4 Petrol FWD	2.5L I4 Petrol AWD	2.0X I4 Petrol AWD
Bore and stroke (mm)		83.5 x 91.2	89.0 x 100.0	83.5 x 91.2
Compression ratio		13.0 : 1	13.0 : 1	15.0 : 1
Drivetrain		FWD	i-Activ AWD	i-Activ AWD
Emissions standard			Euro stage 5	
Engine capacity (cc)		1,998	2,488	1,998
Engine type		2.0 litre in-line 4 cylinder 16 valve DOHC S-VT petrol (Skyactiv-G) with i-stop	2.5 litre in-line 4 cylinder 16 valve DOHC S-VT petrol (Skyactiv-G) with i-stop and cylinder deactivation	2.0 litre in-line 4 cylinder 16 valv DOHC SPCCI petrol (Skyactiv-X with M Hybrid and i-stop
Fuel consumption (I/100km) [*] :	Combined	6.5	6.8	6.0
	Extra-urban	5.6	5.7	5.4
	Urban	8.0	8.7	7.0
Fuel system			Electronic direct injection	
Fuel tank capacity (litres)		51	48	48
Gear ratio – Auto:	1st	3.552	3.552	3.552
	2nd	2.022	2.022	2.022
	3rd	1.347	1.347	1.347
	4th	1.000	1.000	1.000
	5th	0.745	0.745	0.745
	6th	0.599	0.599	0.599
	Reverse	3.052	3.052	3.052
	Final drive	4.095	4.095	4.669
Maximum power (kW @ rpm)		114kW @ 6,000rpm	139kW @ 6,000rpm	132kW @ 6,000rpm
Maximum torque (Nm @ rpm)		200Nm @ 4,000rpm	252Nm @ 4,000rpm	224Nm @ 4,000rpm
Recommended fuel		Unleaded or E10 (91 RON or higher) Premium Unleaded (9		
Throttle control			Electronic (drive-by-wire)	
Transmission:	Automatic		6-speed Skyactiv-Drive	

* Fuel consumption figures are based on ADR 81/02 test results. They are useful in comparing the fuel consumption of different vehicles. They may not be the fuel consumption achieved in practice. This will depend on traffic and road conditions and how the vehicle is driven.



Model Availability		GSX	GTX	Limited	Takami
2.0L I4 Skyactiv-G Petrol 6-speed Automat	ic FWD		_	_	_
2.5L I4 Skyactiv-G Petrol 6-speed Automat	ic AWD	_	۲	۲	—
2.0L I4 Skyactiv-X Petrol 6-speed Automati	c AWD	—	—	—	
Dimensions		GSX	GTX	Limited	Takami
Ground clearance laden (mm)			17	75	
Overall length (mm)				395	
Overall width (mm)				795	
Overall height (mm)			1,	540	
Track (mm):	Front		1,5	565	
	Rear		1,	565	
Wheelbase (mm)				655	
Chassis		GSX	GTX	Limited	Takami
Active Air Shutter		—	۲	۲	•
Automatic transmission drive selection					
Automatic transmission kickdown switch					
Electric Parking Brake with Auto Hold					\bullet
Electric power assist steering			۲		
Hill Launch Assist (HLA)		۲	۲	۲	۲
i-stop			۲	۲	٠
M Hybrid System (mild hybrid)			—	_	٠
Cylinder Deactivation			۲	٠	٠
Skyactiv-Body		۲	۲	٠	•
Skyactiv-Chassis		۲	۲	٠	•
Skyactiv-Vehicle Dynamics G-Vectoring Control Plus (GVC-Plus)		٠	٠	•	•
Paddle shift gear control			—		

• = Standard, - = Not available.

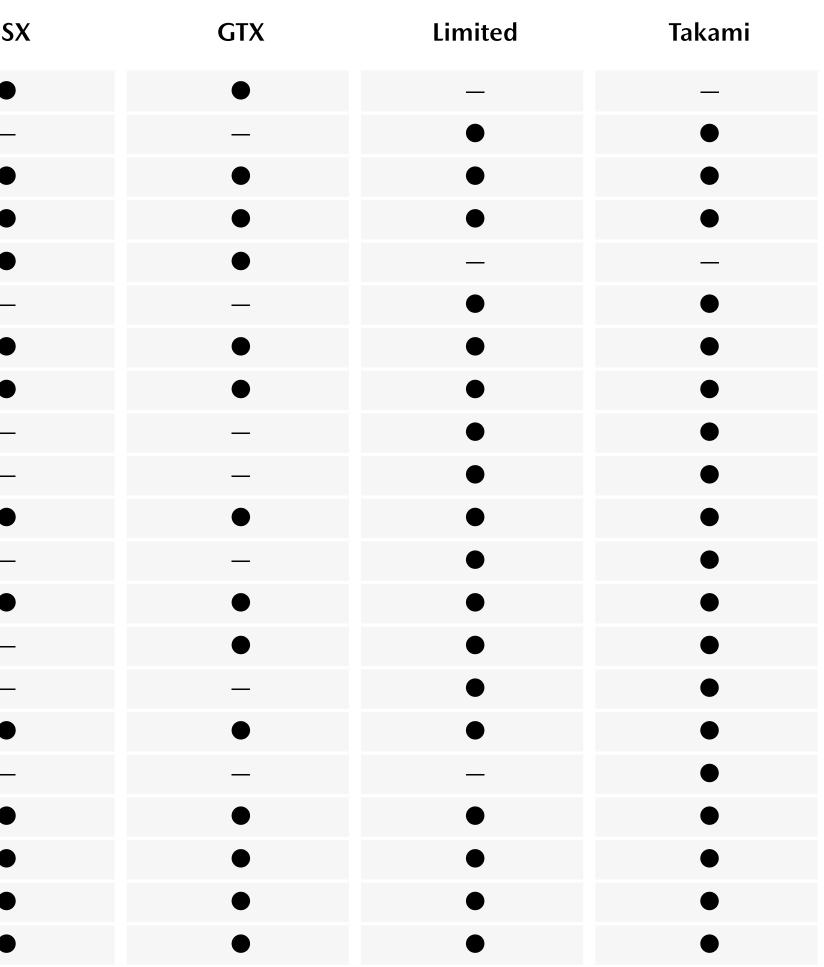
Chassis		GSX	GTX	Limited	Takami		
		FWD	AWD	AWD	AWD		
Brake diameter (mm):	Front		29	95			
	Rear	265	303	303	303		
Brake type:	Front		Ventila	nted disc			
	Rear		Solic	disc			
Steering type		Electric power assist steering					
Suspension:	Front	MacPherson strut					
	Rear		Torsion beam				
Turning circle kerb to kerb (m)			10).6			
Tyre size		215/65 R16	215/55 R18	215/55 R18	215/55 R18		
Tyre index		98H	95H	95H	95H		
Wheel size		16x6.5J	18x7J	18x7J	18x7J		
Wheel type	Vheel type						
Tyre size (spare)	Tyre size (spare) T135/80D17						
Wheel type (spare)	pe (spare) Temporary (steel)						

Weights and Capacities			GSX	GTX	Limited	Takami
			FWD	AWD	AWD	AWD
Cargo room volume VDA (litres)*		430	430	422	422	
Kerb weight (kg):	Auto		1,438	1,529	1,540	1,591
Towing capacity [¶] (kg):	Braked			1,	200kg	
	Unbraked				00kg	
Tow-ball download maximum (kg)			8	0kg		

* Measured up to parcel shelf and includes underfloor storage.
 ¬ Kerb weight is the maximum unladen weight of the vehicle, including all fluids and 90% fuel filled. Based on core powertrain/drivetrain combination.
 ¹ When fitted with a Mazda Genuine Towing kit.

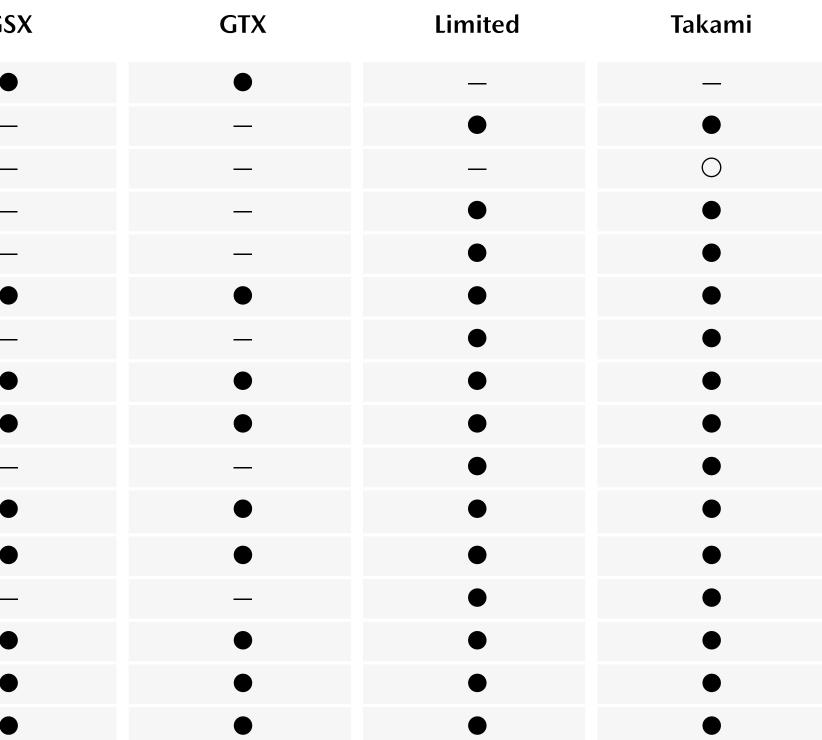
Exterior	GS>
Daytime running lights (Halogen)	•
Daytime running lights (LED)	-
Door handles (body coloured)	•
Exhaust extension (chrome)	•
Glass: green-tinted (UV cutting) windscreen, side and rear windows	•
Glass: privacy-tinted rear side and back window	—
Headlamps (LED)	•
Headlamps auto on/off function	•
Exterior mirror (driver side) with auto dimming function	—
Exterior mirrors with reverse tilt down function	—
Exterior mirrors with power adjustment	•
Exterior mirrors with position memory function	—
Exterior mirrors with auto folding function	•
Exterior mirrors with heating function	—
Power sliding and tilt glass sunroof	—
Rear spoiler	•
Remote-operated power liftgate (open/close)	—
Tail-lamps (LED)	•
Window demister (rear)	•
Wipers (front) 2-speed with rain-sensing function	•
Wiper (rear) with intermittent function	۲

• = Standard, - = Not available.



Seats		GSX
Seat trim:	Black / Grey Cloth	•
	Black Leather [#]	_
	Pure White Leather [#]	_
Front seats with:	2-position memory function	_
	10-way power adjustment (driver)	_
	Adjustable head restraints	•
	Heating function	—
	Height adjustment (driver)	•
	Height adjustment (passenger)	•
	Lumbar adjustment (driver)	-
	Rake and slide adjustment	•
	Seat back pocket (passenger)	•
	Tilt adjustment (driver's seat cushion)	_
Rear seats with:	60/40 split fold backrest	•
	Adjustable head restraints	•
	Centre fold down armrest	•

• = Standard, \bigcirc = Optional — = Not available. *** Leather interior includes some Maztex material on selected high impact surfaces.

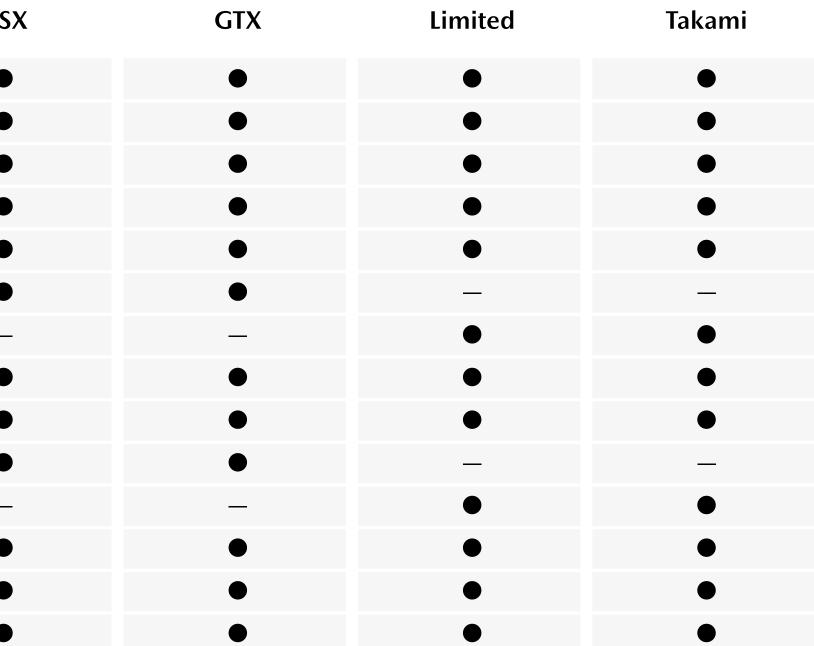


Interior		GSX	GTX	Limited	Takami
7-inch LCD multi-inform	ation meter display		•		•
Air-conditioning			—	_	—
Air-conditioning (dual-zo	one climate control) with rear vents	—	•	•	\bullet
Ambient temperature dis	splay		•	•	•
Centre armrest console w	with tray		•	•	•
Critical function warning	, lights/chimes		•	•	•
Cruise control		•	•	•	•
Cupholders			•	•	•
Door bottle holders (from	nt and rear)		•	•	•
Electric Parking Brake wit	th Auto Hold		•	٠	•
Glove box			•	•	\bullet
Heated steering wheel fu	inction	—	—	_	\bullet
Instrument panel light di	mmer		•	•	\bullet
Interior illumination:	Cargo room lamp		•	•	•
	Entry system with delayed fade		•	•	•
	Map reading spot lamps	•	•	•	•
Interior release for fuel fi	ller door	•	•	•	•
Leather-wrapped:	Gear shift knob		•	•	•
	Steering wheel		•	•	\bullet
Overhead sunglass storage	ge box		•	•	\bullet
Paddle shift gear control		—	—	•	\bullet
Power windows with aut	to up/down (all windows)		•	•	\bullet
Rear-view mirror with auto dimming function		—	•	•	—
Rear-view mirror (frameless) with auto dimming function		—	_	_	•
Tachometer and electronic odometer/ tripmeter			•	٠	•
Tilt and telescopic adjustable steering wheel			•	•	\bullet
Trip Computer			•	•	•
Vanity mirrors (front)				_	—
Vanity mirrors (front) wit	h illumination	—	•		\bullet

• = Standard, - = Not available.

Infotainment	GSX
8.8-inch widescreen colour display (Mazda Connect)	•
AM/FM tuner	•
Apple CarPlay [™] and Android Auto ^{™ §}	•
Bluetooth [®] hands-free phone and audio capability [§]	•
Multi-function commander control	•
Mazda Harmonic Acoustics audio system and speakers	•
Premium Bose [®] amplifier and speakers	-
Radio Data System (RDS) programme information	•
Satellite navigation	•
Speakers (8)	•
Speakers (12)	_
Steering wheel-mounted audio controls	•
USB-audio input port (iPod [®] compatible)	•
Voice activation and control	•
\bullet = Standard. — = Not available. § Please check the compatibility of your device (particularly your mob	oile phone) with v

• = Standard, - = Not available. § Please check the compatibility of your device (particularly your mobile phone) with your Mazda Dealer as not all devices support connectivity or use all available items.



Safety and Security	GSX	GTX	Limited	Takami
360° View Monitor [†]	_	—	—	
Active Driving Display (ADD) [†] - windscreen projected	•	•		\bullet
Adapative LED Headlamps (ALH) [†]	_	—		•
Advanced (proximity) keyless entry	•	•		•
Advanced keyless push-button engine start	•	•		•
Airbags SRS: Front (driver and passenger)	•	•		•
Side (front)	•	•		•
Curtain (front and rear)	•			•
Knee (driver)	•	•		•
Anti-lock Braking System (ABS) [†]	•	•	٠	•
Blind Spot Monitoring (BSM) [†]	•	•		•
Childproof rear door locks	•			\bullet
Cruising & Traffic Support (CTS) [†]	_	_		•
Driver Attention Alert (DAA) [†]	•			•
Driver Monitoring [†]	_	_		•
Dynamic Stability Control (DSC) ⁺				\bullet
Electronic Brake-force Distribution (EBD) ⁺	•			•
Emergency Brake Assist (EBA) [†]	•			\bullet
Emergency Stop Signal (ESS) [†]	•	•		•
Engine immobiliser	•			\bullet
Forward Obstruction Warning (FOW) [†]		•		\bullet
Front Cross Traffic Alert (FCTA) [†]	_	_		\bullet
G-Vectoring Control Plus (GVC-Plus) [†]		•		\bullet
High Beam Control (HBC) [†]			—	_
High mount stop lamp		•		•
Hill Launch Assist (HLA) [†]				•
Intelligent Speed Assistance (ISA) [†]				•

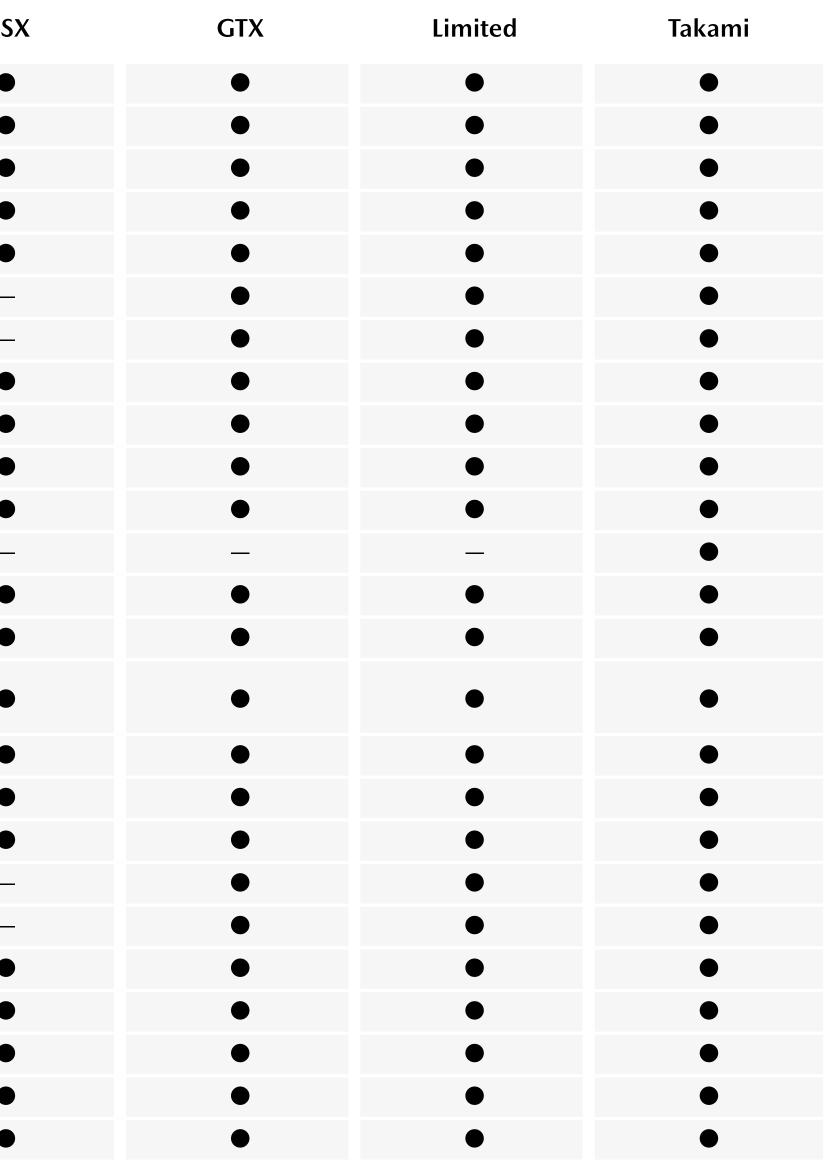
surroundings and conditions and comply with all applicable laws at all times.

[†] Driver assist technology only. It should not be used in place of skilled and safe driving practices. It is the driver's sole responsibility to monitor vehicle

Safety and Security	GSX
ISOFIX child restraint anchor points and top tethers	•
Lane Departure Warning (LDW) [†]	•
Lane-keep Assist System (LAS) [†]	•
Left-hand-side convex (wide angle) exterior mirror	•
Mazda Radar Cruise Control (MRCC) with Stop & Go^{\dagger}	•
Off-Road Traction Assist [†]	_
Parking sensors (front) [†]	_
Parking sensors (rear) [†]	•
Rear Cross Traffic Alert (RCTA) [†]	۲
Remote central locking (2 transmitters)	•
Reversing camera [†]	•
Reversing camera with dynamic guidelines [†]	_
Seat-belt warning (front and rear)	•
Seat-belts 3-point lap-sash (all seats)	•
Seat-belts (front) with pretensioners, load-limiters and height adjustable shoulder anchorages	•
Secondary Collision Reduction (SCR) [†]	•
Side impact door beams	•
Smart Brake Support (SBS) with front night-time pedestrian and cycle detection †	•
Smart Brake Support - [Rear] (SBS-R) [†]	_
Smart Brake Support - [Rear Crossing] (SBS-RC) [†]	_
Traction Control System (TCS) [†]	•
Traffic Sign Recognition (TSR) [†]	•
'Triple H' safety construction with front and rear crumple zones	٠
Tyre Pressure Monitoring System (TPMS) ⁺	•
Whiplash-minimising front seats	•

• = Standard, - = Not available.

[†] Driver assist technology only and should not be used in place of skilled and safe driving practices. It is the driver's sole responsibility to monitor vehicle surroundings and conditions and comply with all applicable laws at all times.



GENUINE SCHEDULED YEAR SERVICING



MAZDA ON-CALL ROADSIDE YEAR ASSISTANCE

MAZDACARE

Mazdacare^{*} is a comprehensive programme designed to make owning your new CX-30 as worry-free as possible.

5 YEAR/100,000 KILOMETRE SERVICING AT NO EXTRA COST^

Your new CX-30 includes 5 years or 100,000km (whichever occurs first) of Mazdacare Genuine Mazda Scheduled Servicing at no extra cost. Each service is carried out by a Mazda factory-trained Service Specialist using the latest in vehicle diagnostic equipment, to help maintain optimum driving performance and protect your investment.

5 YEAR/UNLIMITED KILOMETRE NEW VEHICLE WARRANTY[†]

The quality built into your new CX-30 is backed by a 5 year, unlimited kilometre manufacturer's warranty.

5 YEAR/UNLIMITED KILOMETRE MAZDA **ON-CALL** ROADSIDE ASSISTANCE

Included in your Mazdacare cover is the back-up and motoring support offered through Mazda On Call. Whether it's a flat battery, keys locked in vehicle, accident support or a flat tyre, we've got you covered, anywhere, day or night, any time of the year. Our support centres are ready to help with any advice you may need. Call 0800 800 626.

For more information on Mazdacare, go to mazda.co.nz/services/mazdacare

• 3 year/unlimited kilometre Comprehensive New Vehicle Warranty (Years 1 - 3).


• 2 year/unlimited kilometre Major Component and Safety System Warranty (Years 4 & 5).

• 5 year/unlimited kilometre Corrosion and Anti-Perforation Warranty.

^{*} Your Mazdacare support programme is effective from the first day of vehicle registration.

[^] Mazda New Zealand covers all routine service maintenance costs including parts, lubricants and labour for the duration of the programme when service is performed by an authorised Mazda Dealer.

[†] Visit mazda.co.nz/passenger-vehicle-warranty to see full disclosure of items covered by the 5 year/unlimited km New Passenger Vehicle Warranty.



Published September 2020. MZ4900626

For further information visit mazda.co.nz/cars/CX-30

All care is taken to ensure the accuracy of this brochure at the time of publication. Specifications, features and model availability may vary from Dealer to Dealer and may change without notice. Please refer to mazda.co.nz or consult your Mazda Dealer prior to placing an order to ascertain current information on model availability, specification, options, features and prices. Mazda Motors of New Zealand Limited will not be liable for any loss arising from the information in this brochure, whether in negligence or otherwise. Mazda Motors of New Zealand Limited, PO Box 132057, Sylvia Park, Auckland 1644.

