

ZOOM-ZOOM





03 – Colours, Wheels and Trim 04 – Specifications

CONTENTS

13 – Mazdacare 14 – Contact



COLOURS, WHEELS AND TRIMS

Mazda CX-3 is available with a choice of eight body colours, three interior trims and three alloy wheel designs.

INTERIOR TRIMS



Black Cloth (GLX)



Black Deluxe Leatherette/ Black Cloth (GSX)



Black Leather[#] (GSX Leather, Limited)

WHEELS



16-inch Alloy Wheel (GLX)



18-inch Machined Alloy Wheel (GSX, GSX Leather)



18-inch High-Gloss Alloy Wheel (Limited)



BODY COLOURS






Snowflake White Pearl Mica

Ceramic Metallic

Deep Crystal Blue Mica

Eternal Blue Mica



- # Leather interior includes some Maztex material on selected high impact surfaces.
- ^ Surcharge applies

Machine Grey Metallic^

Jet Black Mica

Polymetal Grey Metallic



Powertrain

Bore and stroke (mm)		
Compression ratio		
Drivetrain		
Emissions standard		
Engine capacity (CC)		
Engine type		2.0
Fuel consumption (1/100km)*:	Combined	
	Extra urban	
	Urban	
Fuel system		
Fuel tank capacity (litres)		
Gear radio - Auto	1st	
	2nd	
	3rd	
	4th	
	5th	
	6th	
	Reverse	
	Final drive	
Maximum power (kW @ rpm)		
Maximum torque (Nm @ rpm)		
Recommended fuel		
Throttle control		
Transmission:	Automatic	

Model Availability

2.0L I4 Petrol FWD / 6-speed Automatic 5-seat SUV:

• = Standard, - = Not available.



GL

2.0L I4 Petrol FWD

	83.5	5 x 91.2	
	13	3.0 : 1	
	I	WD	
	Euro	stage V	
	1	,998	
0 litre in-li	ine 4 cylinder 16 valve l	DOHC S-VT petrol (SKYA	CTIV-G) engine
		6.3	
		5.5	
		7.7	
	Electronic	direct injection	
		48	
		.552	
	2	.022	
	1	.452	
	1	.000	
	0	.708	
	O	.599	
	3	.893	
	4	.325	
	110 (@ 6,000	
	195	@ 2,800	
	Unleaded (91RC	N or higher) or E10	
		drive-by-wire)	
		(YACTIV-Drive)	
		,	
LX	GSX	GSX Leather	Limited

*Fuel consumption figures are based on ADR 81/02 test results. They are useful in comparing the fuel consumption of different vehicles. They may not be the fuel consumption achieved in practice. This will depend on traffic, road conditions and how the vehicle is driven.

Chassis and Powertrain	n Technologies	GLX	GSX	GSX Leather	Limited
Automatic transmission drive selection		•	\bullet	۲	\bullet
Automatic transmission	n kickdown switch	•	•	۲	\bullet
Electric parking brake w	vith auto-hold function	•		۲	٠
Electric power assist ste	eering	•	•	۲	•
Hill Launch Assist (HLA)	•	•	۲	\bullet
i-STOP		•	•	۲	\bullet
SKYACTIV-BODY		•	•	۲	\bullet
SKYACTIV-CHASSIS		•	•	۲	\bullet
SKYACTIV-VEHICLE DY	NAMICS G-Vectoring Control (GVC)	•	\bullet		•
Chassis		GLX	GSX	GSX Leather	Limited
Brake diameter (mm):	Front	280	280	280	280
	Rear	265	265	265	265
Brake type:	Front		Ven	tilated disc	
	Rear		Sc	olid disc	
Steering type			Electric pow	er assist steering	
Suspension:	Front		MacP	herson strut	
	Rear		Tors	ion beam	
Turning circle kerb to ke	erb (m)	10.6 10.6 10.6			10.6
Tyre size		215/60 R16 215/50 R18 215/50 R18 215/50 R18			215/50 R18
Tyre index		95V	92V	92V	92V
Wheel size		16 X 6.5 J	18 X 7.0 J	18 X 7.0 J	18 X 7.0 J
Wheel type		Alloy (Machined) Alloy (Machined) Alloy (High			Alloy (High Gloss)
Tyre size (spare)		T125/90 D16 T125/90 D16 T125/90 D16 T125/90 D16 T125/90 D16			T125/90 D16
Wheel size (spare)		16 x 4.0 T 16 x 4.0 T 16 x 4.0 T 16 x 4.0 T			16 x 4.0 T
Wheel type (spare)		Temporary (Steel)			

• = Standard, - = Not available.

Weights and Capacities		GLX	GSX	GSX Leather	Limited
Cargo room volume VDA (litres)	Rear seats up and to tonneau cover	264	264	264	231
Cargo room volume VDA (litres)	Rear seats folded down and up to roof	1,174	1,174	1,174	1,141
Kerb weight [^] (kg):	2.0L I4 Petrol FWD / 6-speed automatic	1,294	1,294	1,294	1,306
Towing capacity [*] (kg):	Braked	1,200	1,200	1,200	1,200
	Unbraked	655	655	655	675
Tow ball download maximum (kg		50	50	50	50
Dimensions		GLX	GSX	GSX Leather	Limited
Ground clearance (mm):	aden	155	155	155	155
L	nladen	160	160	160	160
Overall length (mm)		4,275	4,275	4,275	4,275
Overall width (mm)		1,765	1,765	1,765	1,765
Overall height (mm)		1,535	1,535	1,535	1,535
Track (mm): F	ront	1,525	1,525	1,525	1,525
R	ear	1,520	1,520	1,520	1,520
Wheelbase (mm)		2,570	2,570	2,570	2,570

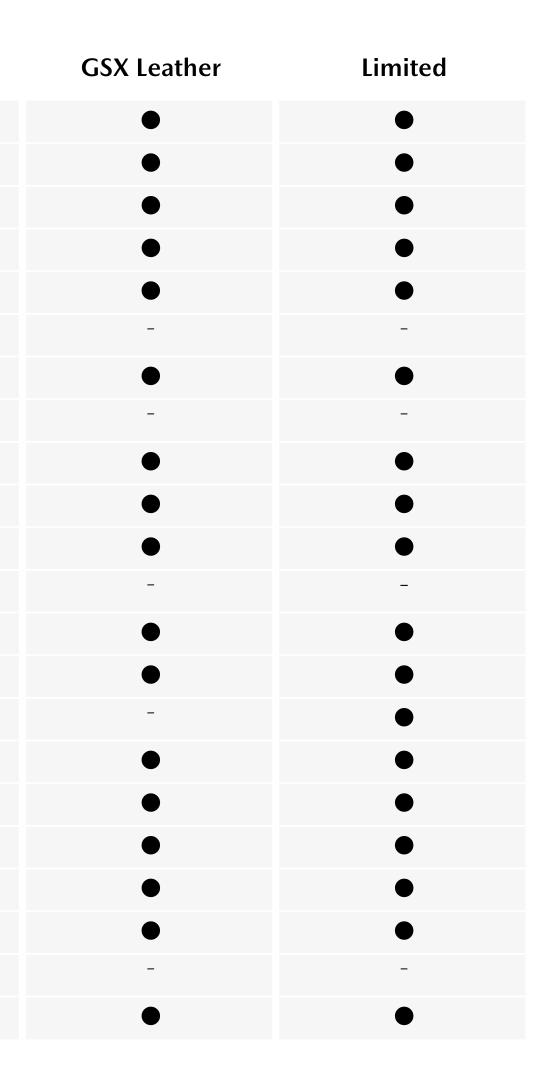
^ Kerb weight is the maximum unladen weight of the vehicle, including all fluids and 90% fuel filled. Based on core powertrain/drivetrain combination.

* When fitted with a Mazda Genuine Towing kit.

K Leather	Limited
264	231
1,174	1,141
1,294	1,306
1,200	1,200
655	675
50	50
	1,174 1,294 1,200 655

Exterior	GLX	GSX
Daytime running lights (LED)	-	•
Door handles (body coloured)		•
Exhaust extensions (chrome)		•
Front and rear bumpers (body coloured)	•	•
Front fog-lamps (LED)	-	•
Glass: Green-tinted (all windows)	•	•
Glass: Privacy-tinted (rear, side and back windows)	_	-
Headlamps (Halogen)	\bullet	-
Headlamps (LED)	-	•
Headlamps auto on/off function	-	\bullet
Power mirrors (body coloured)	\bullet	•
Power mirrors (electric folding)	\bullet	-
Power mirrors (auto folding)	-	\bullet
Power mirrors (heated)	-	-
Power sliding and tilt glass sunroof	_	-
Power windows	\bullet	•
Rear spoiler	\bullet	•
Tail-lamps (LED)	-	•
Window demister (rear)	\bullet	•
Wipers (front) 2-speed with rain-sensing function	-	\bullet
Wipers (front) 2-speed with variable intermittent function	•	_
Wiper (rear) with intermittent function		•

• = Standard, - = Not available.




Seats

Front seats with: 2-position memory function (driver) 10-way power adjustment (driver) Adjustable head restraints Heating function Height adjustment Lumbar support adjustment (driver) Rake and slide adjustment Seat back pocket (passenger) Rear seats with: 60/40 split fold backrest Adjustable head restraints Centre fold down armrest with cup holder Seat trim: Black Cloth Black Deluxe Leatherette/Black Cloth Black Leather[#]

• = Standard, - = Not available.

GLX



Leather interior includes some Maztex material on selected high impact surfaces.

Interior		GLX
Air-conditioning		•
Air-conditioning (clin	nate control)	-
Ambient temperature	e display	•
Critical function warr	ning lights/chimes	\bullet
Cruise control		\bullet
Mazda Radar Cruise	Control (MRCC) with Stop & Go function	-
Cupholders		\bullet
Door bottle holders (front and rear)	\bullet
Glove box		\bullet
Instrument panel ligh	t dimmer	\bullet
Interior	Cargo room lamp	\bullet
illumination:	Entry system with delayed fade	\bullet
	Map reading spot lamps	\bullet
	Power window switch (driver)	\bullet
Interior release for fue	el filler door	\bullet
Leather-wrapped:	Gear shift knob	-
	Steering wheel	-
One touch (up and d	own) power window (driver)	\bullet
Overhead sunglass sto	-	
Rear-view mirror with	-	
Tachometer and elect	\bullet	
Tilt and telescopic ad	\bullet	
Trip computer		
Vanity mirrors (front)		

• = Standard, - = Not available.

GSX	GSX Leather	Limited
-	-	-
•	\bullet	۲
•	\bullet	\bullet
•	\bullet	\bullet
-	-	-
•	\bullet	\bullet
•	\bullet	\bullet
•	\bullet	\bullet
•	\bullet	•
•	\bullet	\bullet
•	\bullet	\bullet
•	\bullet	•
•	\bullet	\bullet
•	\bullet	•
•	\bullet	•
•	\bullet	
•	\bullet	\bullet
•	\bullet	•
•	\bullet	\bullet
-	-	\bullet
•	\bullet	•
•	\bullet	\bullet
•	\bullet	
•	\bullet	

Infotainment	GLX	GSX	GSX Leather	Limited
7-inch full colour touchscreen display (MZD Connect)	•		•	\bullet
AM/FM tuner	۲	۲	•	\bullet
Apple CarPlay [™] and Android Auto ^{™§}			•	\bullet
Auxiliary-audio input jack (3.5mm mini-stereo)§		\bullet	•	\bullet
Bluetooth [®] hands-free phone and audio capability [§]			•	\bullet
CD Player, single disc (MP3 compatible)			•	\bullet
Internet radio integration (Stitcher [™] and Aha [™])	•		•	\bullet
Multi-function commander control			•	\bullet
Premium Bose [®] 236 watt amplifier and speakers	-	-	-	\bullet
Radio Data System (RDS) program information		\bullet	•	\bullet
Satellite navigation	۲	۲	•	\bullet
Speakers (6)	۲	۲	•	-
Speakers (7)	-	-	-	\bullet
Steering wheel-mounted audio controls	•	۲	•	•
USB-audio input port (iPod compatible)	٠	۲	•	•
Voice activation and control				


• = Standard, - = Not available.

§ Please check the compatibility of your device (particularly your mobile phone) with your Mazda Dealer as not all devices support connectivity or use all available items.
Visit www.mazdahandsfree.co.nz or consult your Mazda Dealer for further information.

Safety and Security		GLX
Active Driving Display	(ADD) [†] with flip-up screen	-
Adaptive LED Headla	mps (ALH) [†]	-
High Beam Control (H	HBC) [†]	-
Airbags SRS:	Front (driver and passenger)	\bullet
	Side (front)	\bullet
	Curtain (front and rear)	•
Anti-lock Braking Syst	em (ABS) [†]	\bullet
Blind Spot Monitoring	g (BSM) [†]	-
Brake Override System	n (BOS)†	\bullet
Childproof rear door	locks	\bullet
Driver Attention Alert	c (DAA) [†]	_
Dynamic Stability Control (DSC) [†]		\bullet
Electronic Brake-force Distribution (EBD) ⁺		\bullet
Emergency Brake Assist (EBA) [†]		\bullet
Emergency Stop Signal (ESS) [†]		\bullet
Engine immobiliser		\bullet
Forward Obstruction Warning (FOW) ⁺		\bullet
High mount stop lam	р	\bullet
Hill Launch Assist (HLA) [†]		\bullet
Intrusion-minimising brake pedal		\bullet
ISOFIX child restraint anchor points and top tethers		\bullet
Keyless entry		\bullet
Keyless entry (advanced proximity)		_
Keyless push-button engine start		

• = Standard, - = Not available.

† i-Activsense, other safety technologies and driver-assistance features do not replace the driver's judgement, and should not be used in place of skilled and safe driving practices. It is the driver's sole responsibility to monitor vehicle surroundings and conditions and comply with all applicable laws at all times.






Safety and Security	GLX
Rear Cross Traffic Alert (RCTA) [†]	-
Remote central locking (2 transmitters)	
Reversing camera	\bullet
Seat-belt warning (front and rear)	
Seat-belts 3-point lap-sash (all seats)	
Seat-belts (front) with pretensioners, load-limiters and height adjustable shoulder anchorages	
Secondary Collision Reduction (SCR) ⁺	-
Side impact door beams	\bullet
Smart Brake Support (SBS) [†]	-
Advanced Smart City Brake Support - Forward (ASCBS-F) [†] with night-time pedestrian detection	
Smart City Brake Support - Reverse (SCBS-R) [†]	-
Traction Control System (TCS) ⁺	\bullet
Traffic Sign Recognition (TSR) [†]	-
'Triple H' safety construction with front and rear crumple zones	
Whiplash-minimising front seats	

• = Standard, - = Not available.

† i-Activsense, other safety technologies and driver-assistance features do not replace the driver's judgement, and should not be used in place of skilled and safe driving practices. It is the driver's sole responsibility to monitor vehicle surroundings and conditions and comply with all applicable laws at all times.







MAZDA ON CALL ROADSIDE ASSISTANCE YEAR

MAZDACARE

Mazdacare^{*} is a comprehensive programme designed to make owning your new CX-3 as worry-free as possible.

3 YEAR/100,000 KILOMETRE SERVICING AT NO EXTRA COST[^]

Your new CX-3 includes 3 years or 100,000km (whichever occurs first) of Mazdacare Genuine Mazda Scheduled Servicing at no extra cost. Each service is carried out by a Mazda factory-trained Service Specialist using the latest in vehicle diagnostic equipment, to help maintain optimum driving performance and protect your investment.

5 YEAR/UNLIMITED KILOMETRE NEW VEHICLE WARRANTY[†]

The quality built into your new CX-3 is backed by a 5 year, unlimited kilometre manufacturer's warranty.

5 YEAR/UNLIMITED KILOMETRE MAZDA ON CALL ROADSIDE ASSISTANCE

Included in your Mazdacare cover is the back-up and motoring support offered through Mazda On Call. Whether it's a flat battery, keys locked in vehicle, accident support or a flat tyre, we've got you covered, anywhere, day or night, any time of the year. Our support centres are ready to help with any advice you may need. Call 0800 800 626.

For more information on Mazdacare, go to mazda.co.nz/services/mazdacare

• 3 year/unlimited kilometre Comprehensive New Vehicle Warranty (Years 1 - 3).

• 2 year/unlimited kilometre Major Component and Safety System Warranty (Years 4 & 5).


• 5 year/unlimited kilometre Corrosion and Anti-Perforation Warranty.



^{*} Your Mazdacare support programme is effective from the date of first registration.

[^] Mazda New Zealand covers all routine service maintenance costs including parts, lubricants and labour for the duration of the programme when service is performed by an authorised Mazda Dealer.

⁺ Visit mazda.co.nz/passenger-vehicle-warranty to see full disclosure of items covered by the 5 year/unlimited km New Passenger Vehicle Warranty.









For further information visit www.mazda.co.nz/cars/cx-3

All care is taken to ensure the accuracy of this brochure at the time of publication. Specifications, features and model availability may vary from Dealer to Dealer and may change without notice. Please refer to mazda.co.nz or consult your Mazda Dealer prior to placing an order to ascertain current information on model availability, specification, options, features and prices. Mazda Motors of New Zealand Limited will not be liable for any loss arising from the information in this brochure, whether in negligence or otherwise. Mazda Motors of New Zealand Limited, PO Box 132057, Sylvia Park, Auckland 1644. Published January 2021. MZ4900632