



























### Features

- · Constant Voltage PWM style output with user changeable frequency up to 4KHz compliant IEEE1789-2015 and EU Ecodesign SVM requirement
- Min. dimming level 0.01%
- · Plastic housing with class II design
- Standby power consumption<0.5W</li>
- · Support KNX Data Secure
- No need KNX-DALI gateway
- · Typical lifetime>50000 hours
- · 5 years warranty

# Description

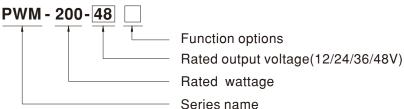
## Applications

- · LED strip lighting
- · Indoor LED lighting
- · LED decorative lighting
- · LED architecture lighting
- Type "HL" for use in class I, division 2 hazardous (classified) location.
- · Cove lighting
- · Industrial lighting

### GTIN CODE

MW Search: https://www.meanwell.com/serviceGTIN.aspx

# Model Encoding



Type	Function	Note
KN	KNX control technology	In stock

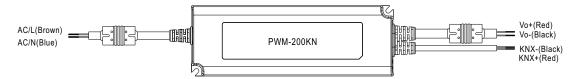


### **SPECIFICATION**

MODEL		PWM-200-12	PWM-200-24	PWM-200-36	PWM-200-48		
	DC VOLTAGE	12V	24V	36V	48V		
	RATED CURRENT	15A	8.3A	5.55A	4.17A		
	RATED POWER	180W	199.2W	199.8W	200.1W		
	DIMMING RANGE	0 ~ 100%					
OUTPUT	PWM FREQUENCY (Typ.)	200~4000Hz user changable via ETS					
	SETUP, RISE TIME Note.2	•					
	HOLD UP TIME (Typ.)	10ms/230VAC or 115VAC					
	VOLTAGE RANGE Note.3	100 ~ 305VAC 142 ~ 431VDC (Please refer to "STATIC CHARACTERISTIC" section)					
	FREQUENCY RANGE	47 ~ 63Hz					
	POWER FACTOR (Typ.)	PF>0.97/115VAC, PF>0.96/230VAC, PF>0.94/277VAC @ full load (Please refer to "POWER FACTOR (PF) CHARACTERISTIC" section)					
	TOTAL HARMONIC DISTORTION	THD<20%(@load≧60%/115VAC, 230VAC; @load≧75%/277VAC) (Please refer to "TOTAL HARMONIC DISTORTION" section)					
INPUT	EFFICIENCY (Typ.)	92%	93%	94%	94%		
01	AC CURRENT (Typ.)	2.2A / 115VAC 1.1A / 2	30VAC 0.9A / 277VAC				
	INRUSH CURRENT (Typ.)	COLD START 65A(twidth=550µs measured at 50% lpeak) at 230VAC; Per NEMA 410					
	MAX. NO. of PSUs on 16A CIRCUIT BREAKER	3 units (circuit breaker of type B) / 5 units (circuit breaker of type C) at 230VAC					
	LEAKAGE CURRENT	<0.75mA/277VAC					
	STANDBY POWER CONSUMPTION	standby power consumption<0.5W when dimming off					
	OVERLOAD	108 ~ 135% rated output power					
	CHORT CIRCUIT	Hiccup mode or Constant current limiting, recovers automatically after fault condition is removed  Shut down o/p voltage, re-power on to recover					
PROTECTION	SHORT CIRCUIT	13 ~ 18V	27 ~ 34V	41 ~ 49V	53 ~ 65V		
PROTECTION	OVER VOLTAGE				33 ~ 63 V		
		Shut down o/p voltage, re-power on to recover after fault condition is removed					
	OVER TEMPERATURE	Shut down o/p voltage, re-power on to recover after fault condition is removed					
	WORKING TEMP.	Tcase=-40 ~ +85°C (Please refer to "OUTPUT LOAD vs TEMPERATURE" section)					
	MAX. CASE TEMP.	Tcase=+85℃					
FNI///DONMENT	WORKING HUMIDITY	20 ~ 95% RH non-condensing					
ENVIRONMENT	STORAGE TEMP., HUMIDITY	-40 ~ +80°C, 10 ~ 95% RH					
	TEMP. COEFFICIENT	±0.03%/°C (0 ~ 50°C)					
	VIBRATION	10 ~ 500Hz, 5G 12min./1cyc	10 ~ 500Hz, 5G 12min./1cycle, period for 72min. each along X, Y, Z axes				
	SAFETY STANDARDS Note.5	UL8750(type "HL"), CSA C22.2 No. 250.13-12; ENEC BS EN/EN61347-1, BS EN/EN61347-2-13,BS EN/EN62384 independent, EAC TP TC 004,GB19510.1,GB19510.14 approved; Design refer to BS EN/EN60335-1, According to BS EN/EN61347-2-13 appendix J suitable for emergency installations.					
	KNX STANDARDS	Certified protocol					
	WITHSTAND VOLTAGE	I/P-O/P: 3.75KVAC					
SAFETY &	ISOLATION RESISTANCE	I/P-O/P: 100M Ohms / 500VDC / 25°C / 70% RH					
EMC	EMC EMISSION Note.6	Compliance to BS EN/EN55015, BS EN/EN61000-3-2 Class C (@load≧60%); BS EN/EN61000-3-3, GB17743 and GB17625.1,EAC TP TC 020					
	EMC IMMUNITY	Compliance to BS EN/EN61000-4-2,3,4,5,6,8,11; BS EN/EN61547, light industry level (surge immunity, Line-Line 2KV),EAC TP TC 020					
		1658.9 K hrs min. Telcordia SR-332 (Bellcore); 170 .0K hrs min. MIL-HDBK-217F (25°C)					
	MTBF				,		
OTHERS							
OTHERS	DIMENSION PACKING	195*68*39.5mm (L*W*H) 1.03Kg; 12pcs/13.4Kg/0.710	CUFT				

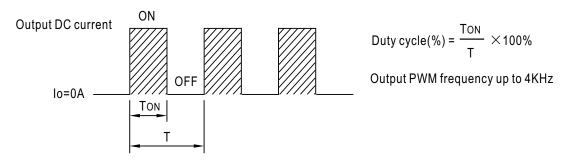
- 3. De-rating may be needed under low input voltages. Please refer to "STATIC CHARACTERISTIC" sections for details.
- 4. The driver is considered as a component that will be operated in combination with final equipment. Since EMC performance will be affected by the complete installation, the final equipment manufacturers must re-qualify EMC Directive on the complete installation again.
- 5. This series meets the typical life expectancy of >50,000 hours of operation when Tcase, particularly (tc) point (or TMP, per DLC), is about 75 °C or less.
- 6. Please refer to the warranty statement on MEAN WELL's website at http://www.meanwell.com
- 7. The ambient temperature derating of 3.5°C/1000m with fanless models and of 5°C/1000m with fan models for operating altitude higher than 2000m(6500ft).
- 8. For any application note and IP water proof function installation caution, please refer our user manual before using.
- https://www.meanwell.com/Upload/PDF/LED\_EN.pdf 9. It is not recommended to connect to capacitive loads
- 10. To fulfill requirements of the latest ErP regulation for lighting fixtures, this LED power supply can only be used behind a switch without permanently connected to the mains.
- X Product Liability Disclaimer: For detailed information, please refer to https://www.meanwell.com/serviceDisclaimer.aspx

### **■ DIMMING OPERATION**



### imes Dimming principle for PWM style output

• Dimming is achieved by varying the duty cycle of the output current.



#### **X KNXInterface**

· Apply KNX signal between KNX+ and KNX-.

The application program(database) can be downloaded via Online Catalogs from ETS or via http://www.meanwell.com/productCatalog.aspx

Parametrization options	Description			
Switch functions	Turn on brightness Dimming speed for turn on/off Switch telegram and status Switch on/off delay			
Dimming	Dimming speed for 0~100% Allow switch on via relative dimming			
Brightness value	Dimming speed for transition brightness values Permit set switch on and off brightness via value Brightness value and status			

More parameters can be found in the ETS application databass and instruction manual

The device is equipped with KNX Data Secure. KNX Data Secure offers protection against manipulation in building automation and can be configured in the ETS project. Detailed specialist knowledge is required. A device certificate, which is attached to the device, is required for the first configuration. After configuration and ready for runtime (daily) operation, it is recommended to remove the certificate from the device and to store it securely. For details, please refer to the instruction manual.

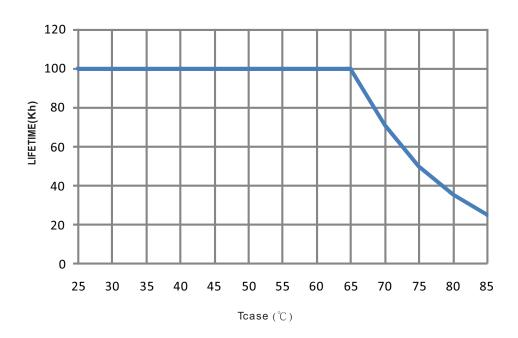




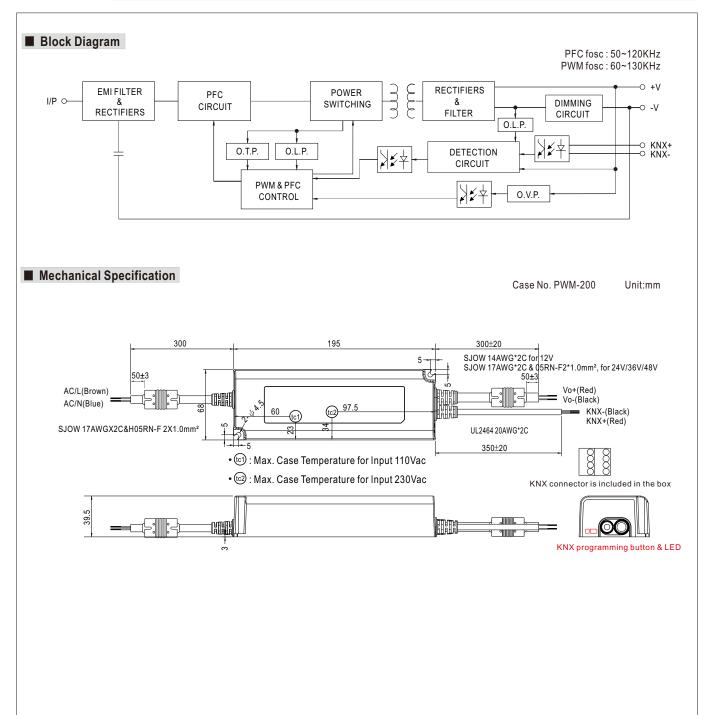
#### ■ OUTPUT LOAD vs TEMPERATURE 230VAC 100 100 80 80 230VAC 230VAC Input only 110VAC Input only 60 60 50 LOAD (%) LOAD (%) 40 40 20 20 40 45 50 85 (HORIZONTAL) 70 (HORIZONTAL) -40 -40 20 45 65 75 80 AMBIENT TEMPERATURE, Ta (□) Tcase (□) ■ STATIC CHARACTERISTIC ■ POWER FACTOR (PF) CHARACTERISTIC ※ Tcase at 75° C 100 0.95 93 0.8 0.75 80 0.7 0.65 **→**230VAC 0.6 0.55 0.5 -115VAC LOAD (%) 60 <u></u>277VAC 0.45 0.4 0.35 50 0.3 40 10% 20% 30% 40% 50% 60% 70% 80% 90% 100% 150 180 200 220 240 260 280 305 LOAD INPUT VOLTAGE (V) 60Hz ■ TOTAL HARMONIC DISTORTION (THD) **■** EFFICIENCY vs LOAD PWM-200KN series possess superior working efficiency that up to 94% can be reached in field applications. ※ 48V Model, Tcase at 75° C imes 48V Model, Tcase at 75 $^{\circ}$ C 96 95 94 93 92 91 90 88 87 86 85 84 83 82 81 80 18% 17% 16% **EFFICIENCY(%)** 욷 15% 14% ----230VAC 13% 12% 11% 115VAC **──**115VAC <u></u>277VAC 10% 9% 8% 50% 60% 70% 80% 90% 100% 10% 20% 30% 40% 50% 60% 70% 80% 90% 100% LOAD LOAD

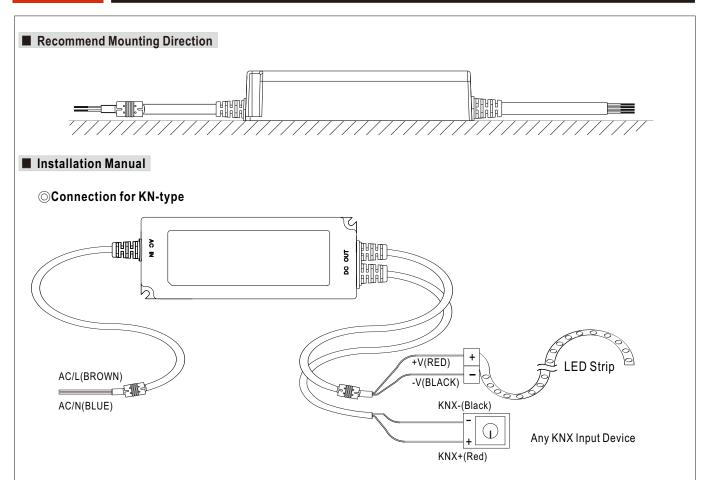
200W PWM Output KNX LED Driver

## ■ LIFE TIME









#### **○Cautions**

- Before commencing any installation or maintenance work, please disconnect the power supply from the utility. Ensure that it cannot be re-connected inadvertently!
- Keep proper ventilation around the unit and do not stack any object on it. Also a 10-15 cm clearance must be kept when the adjacent device is a heat source.
- Mounting orientations other than standard orientation or operate under high ambient temperature may increase the internal component temperature and will require a de-rating in output current.
- Current rating of an approved primary /secondary cable should be greater than or equal to that of the unit. Please refer to its specification.
- For LED drivers with waterproof connectors, verify that the linkage between the unit and the lighting fixture is tight so that water cannot intrude into the system.
- Tc max. is identified on the product label. Please make sure that temperature of Tc point will not exceed limit.
- DO NOT connect "KNX- to -V".
- The power supply is considered as a component that will be operated in combination with final equipment. Since EMC performance will be affected by the complete installation, the final equipment manufacturers must re-qualify EMC Directive on the complete installation again.