





- · Bluetooth wireless LED driver
- Constant voltage PWM style output with frequency up to 4kHz compliant IEEE1789-2015
- · Plastic housing with class II design
- Built-in active PFC function
- Fully encapsulated with IP67 level(except SVA-type)
- Typical lifetime >50000 hrs and 5 years warranty

Applications

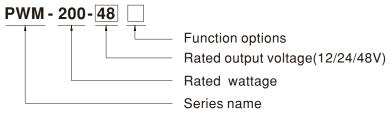
- LED strip lighting
- Indoor LED lighting
- · LED decorative lighting
- · LED architecture lighting
- Cove lighting
- Type "HL" for use in class I, division 2 hazardous (classified) location.

■ GTIN CODE

MW Search: https://www.meanwell.com/serviceGTIN.aspx

Description

Model Encoding



IoT wireless lighting brand and solution

Туре	Solution	Wireless standard	Note
BLE	Casambi	Bluetooth Mesh low energy 2.4GHz protocol	By request
TY1	Tuya	Bluetooth Mesh low energy 2.4GHz protocol	By request
SVA	Silvair	Bluetooth Mesh low energy 2.4GHz protocol	By request
WZ1	WiZ	Bluetooth Mesh low energy+Wifi 2.4GHz protocol	By request



200W Wireless Lighting Constant Voltage LED Driver Solution PWM-200 IoT Series


SPECIFIC	ATION						
MODEL			PWM-200-12	PWM-200-24	PWM-200-48		
	DC VOLTAGE		12V	24V	48V		
ОИТРИТ	RATED CURR	ENT	15A	8.3A	4.17A		
	RATED POWE	:R	180W	199.2W	200.2W		
	DIMMING RANGE		0~100%				
	PWM FREQUENCY (Typ.)		4kHz for BLE, 2.5kHz for TY1, 1kHz for SVA, 200Hz for WZ1				
	SETUP, RISE TIME Note.2		1000ms, 80ms/115VAC or 230VAC for BLE, WZ1 and TY1; 2000ms, 80ms/115VAC or 230VAC for SVA				
	HOLD UP TIME (Typ.)		10ms/230VAC or 115VAC				
		- (· J F·)	100 ~ 305VAC 142 ~ 431VDC				
	VOLTAGE RANGE Note.3		(Please refer to "STATIC CHARACTERISTIC" section)				
	FREQUENCY RANGE		47 ~ 63Hz	, 			
	POWER FACTOR (Typ.)		PF>0.97/115VAC, PF>0.96/230VAC, PF>0.94/277VAC @ full load (Please refer to "POWER FACTOR (PF) CHARACTERISTIC" section)				
	TOTAL HARMONIC DISTORTION		THD<20%(@load≧60%/115VAC, 230VAC; @load≧75%/277VAC) (Please refer to "TOTAL HARMONIC DISTORTION" section)				
INPUT	EFFICIENCY	WZ1 Type	91.5%	92.5%	93.5%		
• 1	(Typ.)	Other Type	92%	93%	94%		
	AC CURRENT	(Тур.)	2.2A / 115VAC 1.1A / 230VAC	0.9A / 277VAC			
	INRUSH CURF	RENT (Typ.)	COLD START 65A(twidth=550µs measured at 50% lpeak) at 230VAC; Per NEMA 410				
	MAX. NO. of P		3 units (circuit breaker of type B) / 6 units (circuit breaker of type C) at 230VAC		OVAC		
	LEAKAGE CU	RRENT	<0.75mA / 277VAC				
	STANDBY POWER CONS	SUMPTION	Standby power consumption<2.5W when dimming off 108 ~ 135% rated output power				
	OVERLOAD		Hiccup mode or Constant current limiting, recovers automatically after fault condition is removed				
PROTECTION	SHORT CIRCL	JIT	Shut down o/p voltage, re-power on to recover				
	OVER VOLTAG	GE	13 ~ 18V 27 ~ 34V 53 ~ 65V Shut down o/p voltage, re-power on to recover after fault condition is removed				
	OVER TEMPE			e-power on to recover after fault condition is removed			
	WORKING TE	-	Tcase=-20 ~ +85°C (Please refer to "OUTPUT LOAD vs TEMPERATURE" section)				
ENVIRONMENT	MAX. CASE TI		Tcase=+85°C				
			20 ~ 95% RH non-condensing				
	WORKING HU		-				
	STORAGE TEM						
	TEMP. COEFF	ICIENT	±0.03%/°C (0~50°C)				
	VIBRATION		10 ~ 500Hz, 5G 12min./1cycle, period for 72min. each along X, Y, Z axes				
	WIERLESS PR		Bluetooth low energy 2.4GHz protocol				
FUNCTION	WIERLESS DI	STANCE	Up to 20m				
	DIMMING N	lote.10	Please refer to "DIMMING OPERATION" section				
SAFETY & EMC	SAFETY STAND	OARDS Note.5	UL8750(type "HL"), CSA C22.2 No. 250.13-12; ENEC BS EN/EN61347-1, BS EN/EN61347-2-13, BS EN/EN62384 independent, IP67(except SVA-type), EAC TP TC 004,GB19510.1,GB19510.14 approved; Design refer to BS EN/EN60335-1, BIS				
	WITHSTAND \	/OLTAGE	I/P-O/P: 3.75KVAC				
	ISOLATION RI	ESISTANCE	I/P-O/P: 100M Ohms / 500VDC / 25 C / 70% RH				
	EMC EMISSIO	N Note.6	Compliance to BS EN/EN55015, BS EN/EN61000-3-2 Class C (@load≧60%) ; BS EN/EN61000-3-3, GB17743 and GB17625.1,EAC TP TC 020				
	EMC IMMUNIT	гү	Compliance to BS EN/EN61000-4-2,3,4,5,6,8,11; BS EN/EN61547, light industry level (surge immunity, Line-Line 2KV),EAC TP TC 020				
-	MTBF		2413.4 K hrs min. Telcordia SR-332 (Bellcore); 211.1 K hrs min. MIL-HDBK-217F (25°C)				
	DIMENSION		195*68*39.5mm (L*W*H)				
	PACKING		1.03Kg; 12pcs/13.4Kg/0.71CUFT				
NOTE	1. All parameters NOT specially mentioned are measured at 230VAC input, rated current and 25°C of ambient temperature. 2. Length of set up time is measured at first cold start. Turning ON/OFF the driver may lead to increase of the set up time. 3. De-rating may be needed under low input voltages. Please refer to "STATIC CHARACTERISTIC" sections for details. 4. The driver is considered as a component that will be operated in combination with final equipment. Since EMC performance will be affected by the complete installation, the final equipment manufacturers must re-qualify EMC Directive on the complete installation again. 5. This series meets the typical life expectancy of >50,000 hours of operation when Tcase, particularly (a) point (or TMP, per DLC), is about 75°C or less. 6. Please refer to the warranty statement on MEAN WELL's website at http://www.meanwel.com 7. The ambient temperature derating of 3.5°C/1000m with fanless models and of 5°C/1000m with fan models for operating altitude higher than 2000m(6500ft). 8. For any application note and IP water proof function installation caution, please refer our user manual before using. https://www.meanwell.com/Upload/PDF/LED_EN.pdf 9. It is not recommended to connect to capacitive loads. 10. The dimming memory function of TY1 type needs at least 5 seconds to complete. 11. The matching mode of TY1 type is on-off-on-off-on by AC or DC power. 12. To fulfill requirements of the latest ErP regulation for lighting fixtures, this LED power supply can only be used behind a switch without permanently connected to the mains.						

File Name:PWM-200IoT-SPEC 2022-03-28

 $\begin{tabular}{ll} \hline \times Product Liability Disclaimer: For detailed information, please refer to $https://www.meanwell.com/serviceDisclaimer.aspx.} \\ \hline \end{tabular}$

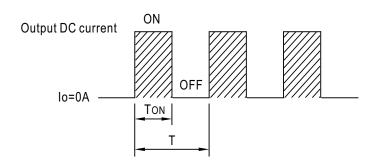


■ DIMMING OPERATION



※ Dimming principle for PWM style output

• Dimming is achieved by varying the duty cycle of the output current.



Duty cycle(%) =
$$\frac{\text{ToN}}{\text{T}} \times 100\%$$

Output PWM frequency: up to 4KHz

※Bluetooth control

• To be used through APP available on Apple Store and Google Play Store for iOS and Android. Search: BLE with Casambi/TY1 with Smart Life/SVA with Silvair/WZ1 with WiZ Example:





The APP for BLE type is "Casambi" The APP for TY1 type is "Smart Life" The APP for SVA type is "Silvair"











200W Wireless Lighting Constant Voltage LED Driver Solution PWM-200 loT series

■ OFFICIAL WEBSITE AND ECOSYSTEM INFORMATION

CASAMBI

The real time Bluetooth IC temperature is shown in the APP. In case it reaches above 76 °C (equivalent to Tc 80°C), the driver will be turn off to provide a protection. In case the units is cooled down, it can be manually turn ON and back to normal operation again.

- NOTE: 1. This software temperature protection is an extra independent function from driver its own hardware over temperature protection(when it is enabled, it needs re-AC power on to recover).
 - 2.In general the software temperature protection is triggered before the hardware one when in over temperature.
 - 3.Website: https://www.casambi.com



Adding new device:

1. Install the app on the mobile device. Please go to the App Store for iOS or Google Play for Android, and search for "Smart Life" to download.



- 2. Turn on the phone's Bluetooth and open the "Smart Life" app.
- 3. Register an account. Register an account to be able to use the dedicated application. If you have already registered an account, please enter your country/region, account and password to login.



4. Click "Add Device" and select "Light Source(BLE)" from the lighting type.





200W Wireless Lighting Constant Voltage LED Driver Solution PWM-200 IoT series

5.Reset the device. Please follow the 3 steps in the diagram to complete the setup.









6. Wait for the system to search for the device and connect it. When the steps are finished, click "Done" to connect successfully.









NOTE: 1.Website: https://www.tuya.com

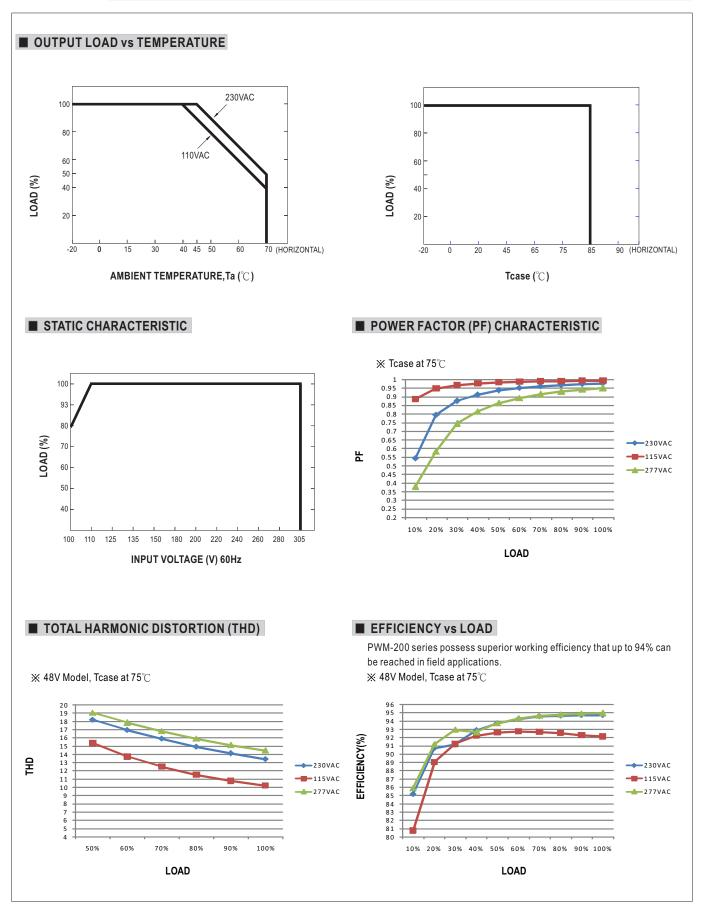
SILVAIR

NOTE: 1.Website: https://www.silvair.com



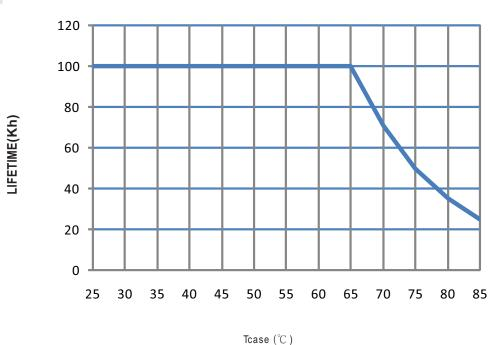
NOTE: 1.Website:https://www.wizconnected.com









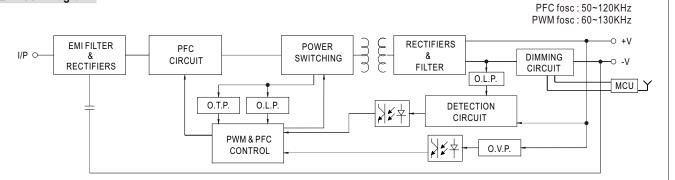


■ Bluetooth mesh LED driver for intelligent lighting Application



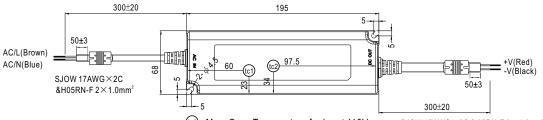






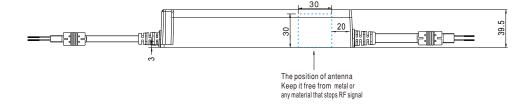
■ Mechanical Specification

Case No. PWM-200 Unit:mm



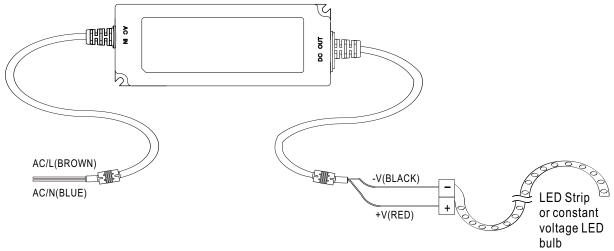
- (c1) : Max. Case Temperature for Input 110Vac
- (c2) : Max. Case Temperature for Input 230Vac

SJOW 17AWG×2C & 05RN-F 2×1.0mm² for 24V/48V; SJOW14AWG×2C for 12V





■ Recommend Mounting Direction ■ Installation Manual



○Cautions

- · Before commencing any installation or maintenance work, please disconnect the power supply from the utility. Ensure that it cannot be re-connected inadvertently!
- Keep proper ventilation around the unit and do not stack any object on it. Also a 10-15 cm clearance must be kept when the adjacent device is a heat source.
- · Mounting orientations other than standard orientation or operate under high ambient temperature may increase the internal component temperature and will require a de-rating in output current.
- Current rating of an approved primary /secondary cable should be greater than or equal to that of the unit. Please refer to its specification.
- · For LED drivers with waterproof connectors, verify that the linkage between the unit and the lighting fixture is tight so that water cannot intrude into the system.
- Tc max. is identified on the product label. Please make sure that temperature of Tc point will not exceed limit.
- Suitable for indoor use or outdoor use without direct sunlight exposure. Please avoid immerse in the water over 30 minutes.
- The power supply is considered as a component that will be operated in combination with final equipment. Since EMC performance will be affected by the complete installation, the final equipment manufacturers must re-qualify EMC Directive on the complete installation again.