

YCL150 SERIES



Input: 100-240VAC/ 220-240VAC 50/60Hz Output Voltage: 12V /24V/36V/48V DC

Rated Power: 200W max

Features

- Universal Input: 100-240VAC/ 220-240VAC 50/60Hz
- RoHS Compliance
- EMI Standard EN55015:2019+A11
- Safety Standard: EN61347-1:2015, EN61347-2-13:2014+A1:2017, UL8750
- Inrush current<65A AC230V/50Hz
- High efficiency & low power consumption
- Short Circuit, Over Current and Over **Voltage Protection**
- Over temperature protection
- 100% full load burn-in test
- Dimming available







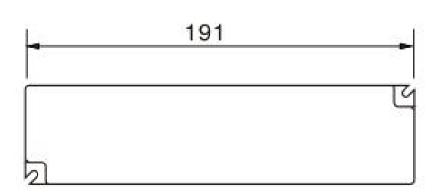


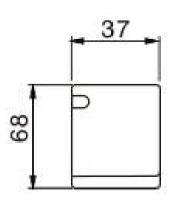


Application

LED lights bring LED indoor lighting LED decorative lighting LED building lighting

Dimensions and Installation







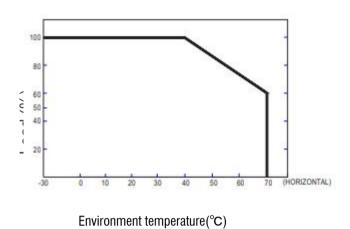
YCL150 SERIES

| MODEL DETAIL SPEC. | | YCL150-1201660 | YCL150-2408330 | YCL150-3605550 | YCL150-4804160 |
|--------------------|----------------------------|---|--------------------------|----------------|----------------|
| | Input Voltage: | 100-240VAC/ 220-240VAC | | | |
| INPUT | Input Frequency: | 50/60Hz | | | |
| | Inrush Current: | 65A/230VAC at full load | | | |
| | AC Current: | 1.14A/230VAC | | | |
| | Leakage Current: | < 0.25mA/240VAC | | | |
| | Efficiency: | 90% | 90% | 90% | 90% |
| OUTPUT | DC Voltage: | 12V | 24V | 36V | 48V |
| | Rated Current: | 16600mA | 8330mA | 5550mA | 4160mA |
| | Rated Power: | 200W | 200W | 200W | 200W |
| | Voltage Tolerance: | ±5.0% | ±5.0% | ±5.0% | ±5.0% |
| | Ripple and Noise: | 120mVp-p | 240mVp-p | 360mVp-p | 480mVp-p |
| | Line Regulation: | ±3% | | | |
| | Load Regulation: | ±5% | | | |
| | Setup, Rise, Hold Up time: | 1s, 10ms/60ms 230VAC 1000ms, 1ms/25ms 115VAC at full load | | | |
| ENVIRONMENTAL | Operating Temperature: | -20 ~ +50 (Refer to "Derating Curve") | | | |
| | Storage Temp: | -40°C ~ 85°C | | | |
| | Storage Humidity: | 20 ~ 95% RH | | | |
| | Working Humidity: | 20 ~ 95% RH non-condensing | | | |
| PROTECTION | Over Load: | Above 130% rated output power | | | |
| | | Protection type: Hiccup mode, recovers automatically after fault condition is removed | | | |
| | Over Voltage: | 12V:13.8 ~ 16.2V 24V:27.6 ~ 32.4V 36V:41~48.6V 48V:55.2V~64.8V | | | |
| | | Protection type: Shut down o/p voltage, re-power on to recover | | | |
| | Over Temperature: | Shut down o/p voltage, re-power on to recover | | | |
| SAFETY & EMC | Safety Regulations: | EN61347-2-13:2014+A1:2017,EN61347-1:2015;EN62493:2015 | | | |
| | Withstand Voltage: | I/P-O/P:3750KVAC | | | |
| | Harmonic | EN61000-3-2 Class C EN61000-3-3 | | | |
| | EMI: | Compliance to EN55015 | | | |
| | EMS: | Compliance to 615 | Compliance to 61547:2009 | | |
| OTHER | MTBF: | 200,000 Hours Minimum at Full Load at 25°C Ambient | | | |
| | Size: | 191*68*37mm | | | |
| | Weight: | 820g / pcs | | | |
| | Packaging: | 20PCS/CTN | | | |

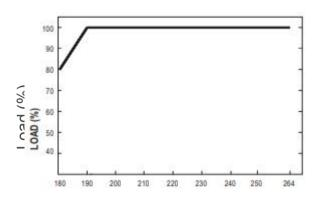


YCL150 SERIES

Deduction curve and temperature



Minus output and input voltage curves



Input voltage(VAC)

Functional Diagram

