



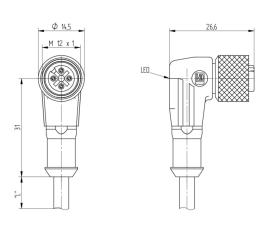
Product: RKWT/LED A 4-3-06 ☑

M12 Standard Sensor/Actuator Single-Ended Cordset: Female, angled, 4-pin, A-coded, translucent body, 10-30 V DC, 4 A, with 2xLEDs (PNP); PVC orange cable, 3-wires, 0.34 mm²

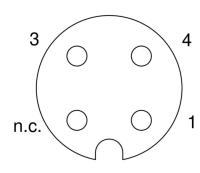
Product Description

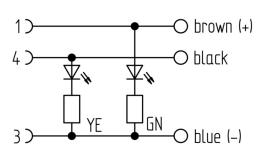
M12 Standard Sensor/Actuator Single-Ended Cordset: Female, angled, 4-pin, A-coded, translucent body, 10-30 V DC, 4 A, with 2xLEDs (PNP); PVC orange cable, 3-wires, 0.34 mm²

Technical Drawing



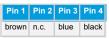
Female





Technical Specifications

Face View



Technical Data

Connector Type: Cordset, single ended Type of Contact / Gender: Female Connector Design: Angled Number of Pins: 4 Coding: A Shielding: Unshielded Attachment Type: Coupling Nut Rated Voltage: 30 V Rated Voltage: 10-30 V DC Rated Impulse Voltage: 0.8 kV Operating Voltage: 10-30 V DC Rated Current*: 4 A Rated Current (UL)*: 4 A Contact Resistance: \$ 10 mOhm Insulation Resistance: \$ 100 Ambient Temperature (Operation)*: -40 °C - +90 °C Protection Degree / IP Rating**: IP65, IP67 Design Standard: IEC 61076-2-101 Pollution Degree: 3 acc. to DIN EN 60664-1 (VDE 0110-1)	Product Sub Family:	M12 Standard	
Type of Contact / Gender: Female Connector Design: Angled Number of Pins: 4 Coding: A Shielding: Unshielded Attachment Type: Coupling Nut Rated Voltage: 30 V Rated Voltage (UL): 10-30 V DC Rated Impulse Voltage: 0.8 kV Operating Voltage: 10-30 V DC Rated Current*: 4 A Rated Current (UL)*: 4 A Contact Resistance: ≤ 10 mOhm Insulation Resistance: > 10-9 Ohm Mating Cycles: ≤ 100 Ambient Temperature (Operation)*: -40 °C -+90 °C Operating Temperature (UL): max. +50 °C Protection Degree / IP Rating**: IP65, IP67 Design Standard: IEC 61076-2-101 Pollution Degree: 3 acc. to DIN EN 60664-1 (VDE 0110-1)	Brand:	Lumberg Automation	
Connector Design: Angled Number of Pins: 4 Coding: A Shielding: Unshielded Attachment Type: Coupling Nut Rated Voltage: 30 V Rated Voltage (UL): 10-30 V DC Rated Impulse Voltage: 0.8 kV Operating Voltage: 10-30 V DC Rated Current*: 4 A Rated Current (UL)*: 4 A Contact Resistance: ≤ 10 mOhm Insulation Resistance: > 10*9 Ohm Mating Cycles: ≤ 100 Ambient Temperature (Operation)*: -40 °C - + 90 °C Operating Temperature (UL): max. + 50 °C Protection Degree / IP Rating**: IP65, IP67 Design Standard: IEC 61076-2-101 Pollution Degree: 3 acc. to DIN EN 60664-1 (VDE 0110-1)	Connector Type:	Cordset, single ended	
Number of Pins: 4 Coding: A Shielding: Unshielded Attachment Type: Coupling Nut Rated Voltage: 30 V Rated Voltage (UL): 10-30 V DC Rated Impulse Voltage: 0.8 kV Operating Voltage: 10-30 V DC Rated Current*: 4 A Rated Current (UL)*: 4 A Contact Resistance: ≤ 10 mOhm Insulation Resistance: > 10^9 Ohm Mating Cycles: ≤ 100 Ambient Temperature (Operation)*: -40 °C - + 90 °C Operating Temperature (UL): max. + 50 °C Protection Degree / IP Rating**: IP65, IP67 Design Standard: IEC 61076-2-101 Pollution Degree: 3 acc. to DIN EN 60664-1 (VDE 0110-1)	Type of Contact / Gender:	Female	
Coding: A Shielding: Unshielded Attachment Type: Coupling Nut Rated Voltage: 30 V Rated Voltage (UL): 10-30 V DC Rated Impulse Voltage: 0.8 kV Operating Voltage: 10-30 V DC Rated Current*: 4 A Rated Current (UL)*: 4 A Contact Resistance: ≤ 10 mOhm Insulation Resistance: > 10*9 Ohm Mating Cycles: ≤ 100 Ambient Temperature (Operation)*: -40 °C - +90 °C Operating Temperature (UL): max. + 50 °C Protection Degree / IP Rating**: IP65, IP67 Design Standard: IEC 61076-2-101 Pollution Degree: 3 acc. to DIN EN 60664-1 (VDE 0110-1)	Connector Design:	Angled	
Shielding: Unshielded Attachment Type: Coupling Nut Rated Voltage: 30 V Rated Voltage (UL): 10-30 V DC Rated Impulse Voltage: 0.8 kV Operating Voltage: 10-30 V DC Rated Current*: 4 A Rated Current (UL)*: 4 A Contact Resistance: ≤ 10 mOhm Insulation Resistance: > 10^9 Ohm Mating Cycles: ≤ 100 Ambient Temperature (Operation)*: -40 °C - +90 °C Operating Temperature (UL): max. + 50 °C Protection Degree / IP Rating**: IP65, IP67 Design Standard: IEC 61076-2-101 Pollution Degree: 3 acc. to DIN EN 60664-1 (VDE 0110-1)	Number of Pins:	4	
Attachment Type: Coupling Nut Rated Voltage: 30 V Rated Voltage (UL): 10-30 V DC Rated Impulse Voltage: 0.8 kV Operating Voltage: 10-30 V DC Rated Current*: 4 A Rated Current (UL)*: 4 A Contact Resistance: ≤ 10 mOhm Insulation Resistance: > 10^9 Ohm Mating Cycles: ≤ 100 Ambient Temperature (Operation)*: -40 °C - +90 °C Operating Temperature (UL): max. +50 °C Protection Degree / IP Rating**: IP65, IP67 Design Standard: IEC 61076-2-101 Pollution Degree: 3 acc. to DIN EN 60664-1 (VDE 0110-1)	Coding:	A	
Rated Voltage: 30 V Rated Voltage (UL): 10-30 V DC Rated Impulse Voltage: 0.8 kV Operating Voltage: 10-30 V DC Rated Current*: 4 A Rated Current (UL)*: 4 A Contact Resistance: ≤ 10 mOhm Insulation Resistance: > 10^9 Ohm Mating Cycles: ≤ 100 Ambient Temperature (Operation)*: -40 °C - + 90 °C Operating Temperature (UL): max. + 50 °C Protection Degree / IP Rating**: IP65, IP67 Design Standard: IEC 61076-2-101 Pollution Degree: 3 acc. to DIN EN 60664-1 (VDE 0110-1)	Shielding:	Unshielded	
Rated Voltage (UL): 10-30 V DC Rated Impulse Voltage: 0.8 kV Operating Voltage: 10-30 V DC Rated Current*: 4 A Rated Current (UL)*: 4 A Contact Resistance: ≤ 10 mOhm Insulation Resistance: > 10^9 Ohm Mating Cycles: ≤ 100 Ambient Temperature (Operation)*: -40 °C - + 90 °C Operating Temperature (UL): max. + 50 °C Protection Degree / IP Rating**: IP65, IP67 Design Standard: IEC 61076-2-101 Pollution Degree: 3 acc. to DIN EN 60664-1 (VDE 0110-1)	Attachment Type:	Coupling Nut	
Rated Impulse Voltage: 0.8 kV Operating Voltage: 10-30 V DC Rated Current*: 4 A Rated Current (UL)*: 4 A Contact Resistance: ≤ 10 mOhm Insulation Resistance: > 10^9 Ohm Mating Cycles: ≤ 100 Ambient Temperature (Operation)*: -40 °C - + 90 °C Operating Temperature (UL): max. + 50 °C Protection Degree / IP Rating**: IP65, IP67 Design Standard: IEC 61076-2-101 Pollution Degree: 3 acc. to DIN EN 60664-1 (VDE 0110-1)	Rated Voltage:	30 V	
Operating Voltage: 10-30 V DC Rated Current*: 4 A Rated Current (UL)*: 4 A Contact Resistance: ≤ 10 mOhm Insulation Resistance: > 10^9 Ohm Mating Cycles: ≤ 100 Ambient Temperature (Operation)*: - 40 °C - + 90 °C Operating Temperature (UL): max. + 50 °C Protection Degree / IP Rating**: IP65, IP67 Design Standard: IEC 61076-2-101 Pollution Degree: 3 acc. to DIN EN 60664-1 (VDE 0110-1)	Rated Voltage (UL):	10-30 V DC	
Rated Current*: 4 A Rated Current (UL)*: 4 A Contact Resistance: ≤ 10 mOhm Insulation Resistance: > 10^9 Ohm Mating Cycles: ≤ 100 Ambient Temperature (Operation)*: -40 °C - + 90 °C Operating Temperature (UL): max. + 50 °C Protection Degree / IP Rating**: IP65, IP67 Design Standard: IEC 61076-2-101 Pollution Degree: 3 acc. to DIN EN 60664-1 (VDE 0110-1)	Rated Impulse Voltage:	0.8 kV	
Rated Current (UL)*: 4 A Contact Resistance: ≤ 10 mOhm Insulation Resistance: > 10^9 Ohm Mating Cycles: ≤ 100 Ambient Temperature (Operation)*: -40 °C - + 90 °C Operating Temperature (UL): max. + 50 °C Protection Degree / IP Rating**: IP65, IP67 Design Standard: IEC 61076-2-101 Pollution Degree: 3 acc. to DIN EN 60664-1 (VDE 0110-1)	Operating Voltage:	10-30 V DC	
Contact Resistance: ≤ 10 mOhm Insulation Resistance: > 10^9 Ohm Mating Cycles: ≤ 100 Ambient Temperature (Operation)*: -40 °C - +90 °C Operating Temperature (UL): max. +50 °C Protection Degree / IP Rating**: IP65, IP67 Design Standard: IEC 61076-2-101 Pollution Degree: 3 acc. to DIN EN 60664-1 (VDE 0110-1)	Rated Current*:	4 A	
Insulation Resistance: > 10^9 Ohm Mating Cycles: ≤ 100 Ambient Temperature (Operation)*: -40 °C - +90 °C Operating Temperature (UL): max. +50 °C Protection Degree / IP Rating**: IP65, IP67 Design Standard: IEC 61076-2-101 Pollution Degree: 3 acc. to DIN EN 60664-1 (VDE 0110-1)	Rated Current (UL)*:	4 A	
Mating Cycles: ≤ 100 Ambient Temperature (Operation)*: -40 °C - +90 °C Operating Temperature (UL): max. +50 °C Protection Degree / IP Rating**: IP65, IP67 Design Standard: IEC 61076-2-101 Pollution Degree: 3 acc. to DIN EN 60664-1 (VDE 0110-1)	Contact Resistance:	≤ 10 mOhm	
Ambient Temperature (Operation)*: -40 °C - +90 °C Operating Temperature (UL): max. +50 °C Protection Degree / IP Rating**: IP65, IP67 Design Standard: IEC 61076-2-101 Pollution Degree: 3 acc. to DIN EN 60664-1 (VDE 0110-1)	Insulation Resistance:	> 10^9 Ohm	
Operating Temperature (UL): max. + 50 °C Protection Degree / IP Rating**: IP65, IP67 Design Standard: IEC 61076-2-101 Pollution Degree: 3 acc. to DIN EN 60664-1 (VDE 0110-1)	Mating Cycles:	≤ 100	
Protection Degree / IP Rating**: IP65, IP67 Design Standard: IEC 61076-2-101 Pollution Degree: 3 acc. to DIN EN 60664-1 (VDE 0110-1)	Ambient Temperature (Operation)*:	- 40 °C - + 90 °C	
Design Standard: IEC 61076-2-101 Pollution Degree: 3 acc. to DIN EN 60664-1 (VDE 0110-1)	Operating Temperature (UL):	max. + 50 °C	
Pollution Degree: 3 acc. to DIN EN 60664-1 (VDE 0110-1)	Protection Degree / IP Rating**:	IP65, IP67	
	Design Standard:	IEC 61076-2-101	
Overvoltage Category: III acc. to DIN EN 60664-1 (VDE 0110-1)	Pollution Degree:	3 acc. to DIN EN 60664-1 (VDE 0110-1)	
	Overvoltage Category:	III acc. to DIN EN 60664-1 (VDE 0110-1)	

Materials

Contact Base Material:	CuSn
Contact Plating:	Cu/Au
Contact Bearer Material:	TPU
Contact Bearer Color:	Orange
Flammability Class (Contact Bearer):	UL 94 HB
Molded Body Material:	TPU
Molded Body Color:	Translucent
Flammability Class (Molded Body):	UL 94 HB
Attachment Material:	CuZn
Attachment Plating:	Nickel-plated
O-Ring Material:	FKM, green

Protection Circuitry

Function Indicator: 2xLEDs (PNP)	
----------------------------------	--

Additional Technical Data

Fastening Torque (Attachment): M 12x1: (50-60) Ncm, hand-tight	
--	--

Cable Data

Cable Number:	006
Conductor Size:	0.34 mm ²
Number of Wires:	3
Minimal Bending Radius (Fixed Inst):	>5 x D
Minimal Bending Radius (Flexible Inst):	> 10 x D
Cycles (Bending):	>1 M
Conductor material:	Cu
Cable Jacket Material:	PVC
Cable Jacket Color:	orange
Cable Diameter D:	ø 5.0 ± 0.2 mm
Wire Insulation Material:	PVC
Insulated Wire Diameter:	ø 1.50 mm

Ambient Temperature (Fixed Installation):	- 40 °C - + 90 °C (UL: + 80 °C)
Ambient Temperature (Flex Installation):	+ 5 °C - + 90 °C (UL: + 80 °C)
Ambient Temperature (Drag Chain Inst):	+ 5 °C - + 60 °C
UL Cable Type:	AWM: 2464
Flammability Class (Cable Jacket):	DIN EN 60332-1-2, VDE 0482-332-1-2, IEC 60332-1-2, UL VW-1
Cable Characteristics:	Free of lacquer wetting disturbing substances; Exclusion of silicone

Approvals

UL-File:	E315587	
UL:	UL 2238; cURus	

Safety & Environmental Compliance

RoHS Com	pliant:	yes	

Resistances

Oil Resistance:	Good chemical and oil resistance

Notes

Note Derating:	Notice derating
Protection Degree / IP Rating Note:	** only if mounted and locked in combination with Hirschmann / Lumberg Automation connector.
Note:	Do not connect or disconnect under load.

Variants

Item #	Item Description	Cable Length	Rated Current
11470	RKWT/LED A 4-3-06/10 M	10 m	4 A
11471	RKWT/LED A 4-3-06/2 M	2 m	4 A
11472	RKWT/LED A 4-3-06/5 M	5 m	4 A
13861	RKWT/LED A 4-3-06/3 M	3 m	4 A
13870	RKWT/LED A 4-3-06/15 M	15 m	4 A
13871	RKWT/LED A 4-3-06/6 M	6 m	4 A
14132	RKWT/LED A 4-3-06/20 M	20 m	4 A

© 2023 Belden, Inc

All Rights Reserved.

Although Belden makes every reasonable effort to ensure their accuracy at the time of this publication, information and specifications described here in are subject to error or omission and to change without notice, and the listing of such information and specifications does not ensure product availability.

Belden provides the information and specifications herein on an "ASIS" basis, with no representations or warranties, whether express, statutory or implied. In no event will Belden be liable for any damages (including consequential, indirect, incidental, special, punitive, or exemplary damages) whatsoever, even if Belden has been advised of the possibility of such damages, whether in an action under contract, negligence or any other theory, arising out of or in connection with the use, or inability to use, the information or specifications described herein.

All sales of Belden products are subject to Belden's standard terms and conditions of sale.

Belden believes this product to be in compliance with all applicable environmental programs as listed in the data sheet. The information provided is correct to the best of Belden's knowledge, information and belief at the date of its publication. This information is designed only as a general guide for the safe handling, storage, and any other operation of the product itself or the one that it becomes a part of. The Product Disclosure is not to be considered a warranty or quality specification. Regulatory information is for guidance purposes only. Product users are responsible for determining the applicability of legislation and regulations based on their individual usage of the product.