ADL-40 series

36W Enclosed Type Switching Power Supply





■ Features:

- Constant voltage design
- Universal AC input / Full range
- Protections: Short circuit / Overload / Over voltage
- Cooling by free air convection
- Compact size
- Low price



ELECTRICAL SPECIFICATION

MODEL	ADL-40-12		
OUTPUT			
Rated Voltage	12V		
Rated Current	3A		
Rated Power	36W		
Voltage Adjustment – potentiometer VR1	11.5 ÷ 13V		
Line Regulation	± 1%		
Load Regulation	± 2%		
Tolerance [3]	± 5%		
Ripple & Noise (max.) [2]	320mV _{P-P}		
Setup, Rise Time [4]	500ms, 30ms / 230VAC at full load		
Hold up Time	30ms / 230VAC at full load		
INPUT			
Voltage Range	100 ÷ 264VAC		
Frequency Range	47 ÷ 63Hz		
Efficiency (typ.)	82%		
AC Current (typ.)	0.7A / 115VAC, 0.4A / 230VAC		
PROTECTIONS			
Overload	Range: 105 ÷ 150% rated current		
	Type: hiccup mode, auto-recovery.		
Short Circuit	Type: hiccup mode, auto-recovery.		
Over voltage	13.5 ÷ 18.5V		
	Type: hiccup mode, auto-recovery.		

ADL-40-spec-EN-R3 28.01.2019 1/2

ADL-40 series

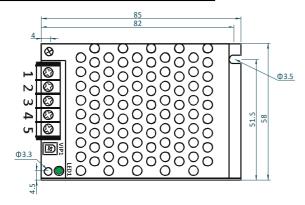
36W Enclosed Type Switching Power Supply

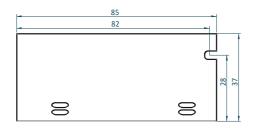


WORKING ENVIRONMENT				
Working Temperature	-20°C ÷ 50°C			
Working Humidity	20 ÷ 90% RH non-condensing			
Storage Temperature and Humidity	-40°C ÷ 80°C, 10 ÷ 95% RH non-condensing			
SAFETY AND EMC REGULATIONS				
Safety Standards	Compliance to EN61347-1, EN61347-2-13, IP67			
Withstand Voltage	I-P/O-P: 1.5kVAC; I-P/GND: 1.5kVAC; O-P/GND: 0.5kVAC			
EMC Emission	Compliance to EN55015			
EMC Immunity	Compliance to EN61547			
Harmonic Current	Compliance to EN61000-3-3; EN61000-3-2			
OTHERS				
Lifetime	12 000Hrs for input 230VAC, 20°C ambient temperature, full load			
Dimensions	85 x 58 x 37mm (L x W x H)			
Weight and Packing	0.13kg; 100pcs./ctn; ctn weight and dimensions: 15kg; 46 x 39.3 x 27cm			

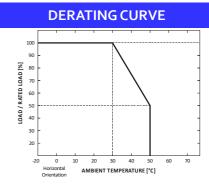
- All parameters NOT specially mentioned are measured at 230VAC input, rated load and 25°C of ambient temperature.
 Ripple & noise are measured at 20MHz of bandwidth by using a 12" twisted pair-wire terminated with a 0.1μF i 47μF parallel capacitor.
- 3. Tolerance includes set up tolerance, line regulation and load regulation.
- 4. Setup and rise time is measured from 0 to 90% rated output voltage.
- 5. Power supply is considered as component not indented to apply by end-user. Power supply meets safety and EMC standards however the final equipment with power supply must be re-quality to comply with EMC Directives.

MECHANICAL SPECIFICATION





TERMINAL PIN NO. ASSIGNMENT				
PIN No.	Assignment	PIN No.	Assignment	
1	Input: AC/L	4	Output: -V	
2	Input: AC/N	5	Output: +V	
3	Frame Ground: GND	VR1	Output voltage adjustment	
		LED1	Power On indication	



ADL-40-spec-EN-R3 28.01.2019 2/2