POS12100A series

12V / 1A Wall mounted type AC/DC adaptor



■ Features:

- Universal AC input / Full range
- ErP step II / CEC level VI compliance
- No load power consumption P < 0.075W
- Protections: Overload / Short circuit / Over Voltage











ELECTRICAL SPECIFICATION

LEECTRICAL ST ECHTICATION	CONSTANT VOLTAGE
MODEL	POS 12100A
OUTPUT	
Rated Voltage	12V
Rated Current	1A
Current Range	0 ÷ 1A
Rated Power	12W
Line Regulation	± 1%
Load Regulation	± 5%
Tolerance [3]	± 8%
Ripple & Noise (max.) [2]	150mV _{P-P}
Setup, Rise Time [4]	5000ms, 30ms / 230VAC at full load
Hold up Time (typ.)	4ms / 230VAC at full load

INPUT	
Voltage Range	90 ÷ 264VAC
Frequency Range	47 ÷ 63Hz
Efiiciency (typ.)	84.28 %
AC Current (typ.)	0.5A / 230VAC
No load Power Consumption (max.)	0.075W

PROTECTIONS	
Overload	Range: 105-200%
	Auto-recovery.
Short Circuit	Type: hiccup mode, auto-recovery.
Over Voltage	Type: auto-recovery.

POS12100A series

12V / 1A Wall mounted type AC/DC adaptor

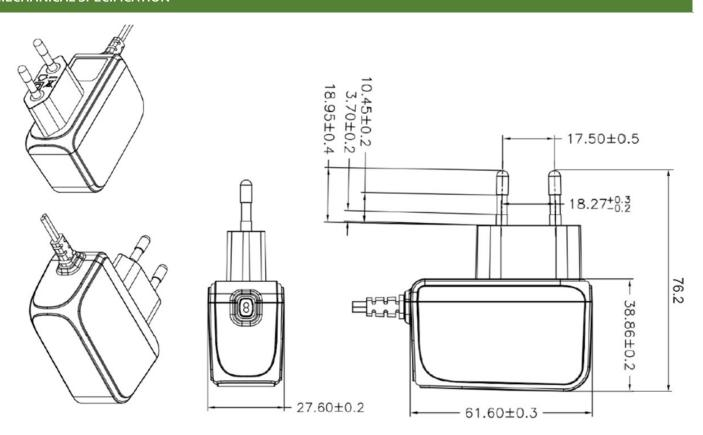


WORKING ENVIRONMENT	
Working Temperature	0°C ÷ 40°C
Working Humidity	10 ÷ 90% RH non-condensing
Storage Temperature and Humidity	-20°C ÷ 85°C, 5 ÷ 90% RH non-condensing

SAFETY and EMC REGULATIONS	
Safety Standards	Compliance to EN 62368
Withstand Voltage	IN/OUT: 3.6kVAC
Isolation Resistance	IN/OUT: 10MΩ/500VDC/25°C/70%
EMC Emission	Compliance to EN55032
EMC Immunity	Compliance to EN61000-4-2, -3, -4, -5
Harmonic Current	Compliance to EN61000-3-3; EN61000-3-2

OTHERS		
DC wire and plug	Wire: 24AWG*2C, length = 1500mm	DC Plug: 2.1/5.5 mm, positive inside
Net Weight	124.6g	

MECHANICAL SPECIFICATION

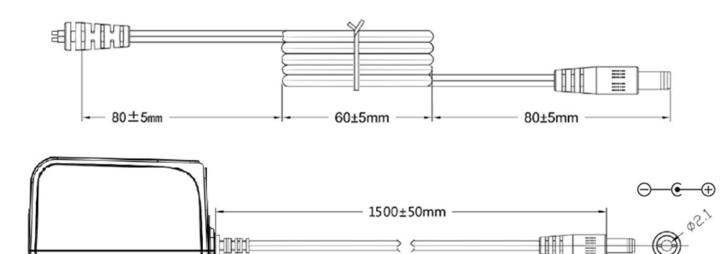


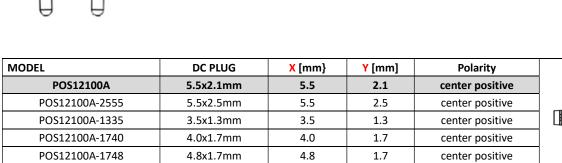
POS12100A series

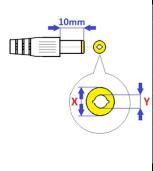




MECHANICAL SPECIFICATION: DC wire and plug







11±0.2mm

POS12100A-2555	5.5x2.5mm	5.5	2.5	center positive
POS12100A-1335	3.5x1.3mm	3.5	1.3	center positive
POS12100A-1740	4.0x1.7mm	4.0	1.7	center positive
POS12100A-1748	4.8x1.7mm	4.8	1.7	center positive
POS12100A-CN	5.5x2.1mm	5.5	2.1	center negative
POS12100A-2555-CN	5.5x2.5mm	5.5	2.5	center negative
POS12100A-1335-CN	3.5x1.3mm	3.5	1.3	center negative
POS12100A-1740-CN	4.0x1.7mm	4.0	1.7	center negative
POS12100A-1748-CN	4.8x1.7mm	4.8	1.7	center negative

- 1. All parameters NOT specially mentioned are measured at 230VAC input, rated load and 25°C of ambient temperature.
- 2. Ripple & noise are measured at 20MHz of bandwidth by using a 12^n twisted pair-wire terminated with a $0.1\mu F$ i $47\mu F$ parallel capacitor.
- ${\it 3. Tolerance includes set up tolerance, line \ regulation \ and \ load \ regulation.}$
- 4. Setup and rise time is measured from 0 to 90% rated output voltage.
- 5. Power supply is considered as component not indented to apply by end-user. Power supply meets safety and EMC standards however the final equipment with power supply must be re-quality to comply with EMC Directives.