POSB05200A-2555 series

5V / 2A Wall mounted type AC/DC adaptor



■ Features:

- Universal AC input / Full range
- ErP step II / CEC level VI compliance
- No load power consumption P < 0.075W

• Protections: Overload / Short circuit / Over Voltage











MODEL	POSB 05200A-2555		
OUTPUT			
Rated Voltage	5V		
Rated Current	2A		
Current Range	0 ÷ 2A		
Rated Power	10W		
Line Regulation	± 1%		
Load Regulation	± 5%		
Tolerance	± 8%		
Ripple & Noise (max.)	100mV _{P-P}		
Setup, Rise Time	5000ms, 30ms / 230VAC at full load		
Hold up Time (typ.)	4ms / 230VAC at full load		

INPUT	
Voltage Range	90 ÷ 264VAC
Frequency Range	47 ÷ 63Hz
Efiiciency (typ.)	81.27%
AC Current (typ.)	0.3A / 230VAC
No load Power Consumption (max.)	0.075W

PROTECTIONS		
Overload	Range: 105-200%	
	Auto-recovery.	
Short Circuit	Type: hiccup mode, auto-recovery.	
Over Voltage	Type: auto-recovery.	

POSB05200A-2555 series



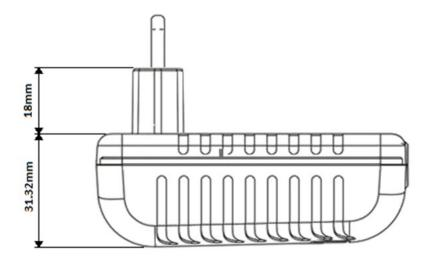
5V / 2A Wall mounted type AC/DC adaptor

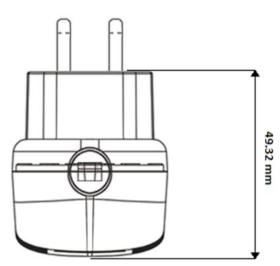
WORKING ENVIRONMENT		
Working Temperature	0°C ÷ 45°C	
Working Humidity	5 ÷ 90% RH non-condensing	
Storage Temperature and Humidity	-20°C ÷ 85°C, 5 ÷ 90% RH non-condensing	

SAFETY and EMC REGULATIONS			
Safety Standards	Compliance to EN 62368		
Withstand Voltage	IN/OUT: 3.6kVAC		
Isolation Resistance	IN/OUT: 50MΩ/500VDC/25°C/70%		
EMC Emission	Compliance to EN55032		
EMC Immunity	Compliance to EN61000-4-2, -3, -4, -5		
Harmonic Current	Compliance to EN61000-3-3; EN61000-3-2		

OTHERS				
DC wire and plug	Wire: 22AWG*2C, length = 1200mm	Plug: 5.5x2.5 mm		
Net Weight / Dimensions	91g / 67 x 38 x 74mm (L x W x H)			

MECHANICAL SPECIFICATION



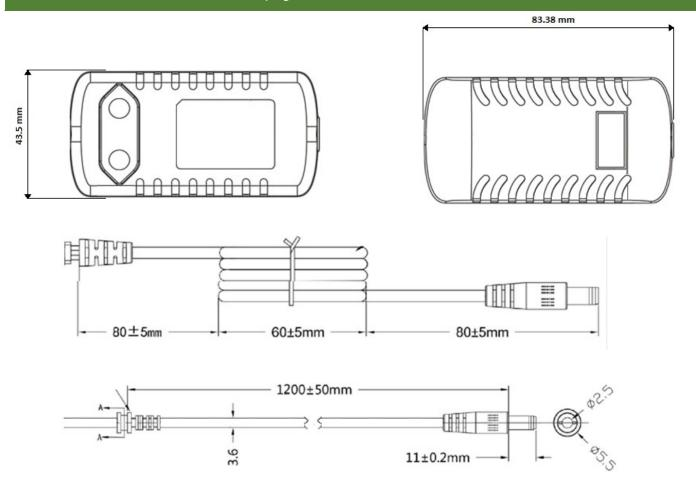


POSB05200A-2555 series



5V / 2A Wall mounted type AC/DC adaptor

MECHANICAL SPECIFICATION: DC wire and plug



*MODEL	DC PLUG	X [mm}	Y [mm]	Polarity	
POSB05200A	5.5x2.1mm	5.5	2.1	center positive	, 10mm
POSB05200A-2555	5.5x2.5mm	5.5	2.5	center positive	
POSB05200A-1345	3.5x1.3mm	3.5	1.3	center positive	
POSB05200A-1740	4.0x1.7mm	4.0	1.7	center positive	
POSB05200A-1748	4.8x1.7mm	4.8	1.7	center positive	
POSB05200A-CN	5.5x2.1mm	5.5	2.1	center negative	(X) (Y)
POSB05200A-2555-CN	5.5x2.5mm	5.5	2.5	center negative	1
POSB05200A-1345-CN	3.5x1.3mm	3.5	1.3	center negative	
POSB05200A-1740-CN	4.0x1.7mm	4.0	1.7	center negative	
POSB05200A-1748-CN	4.8x1.7mm	4.8	1.7	center negative	

- $1. \ \textit{All parameters NOT specially mentioned are measured at 230VAC input, rated load and 25 ^{\circ} C \ of ambient temperature.}$
- 2. Ripple & noise are measured at 20MHz of bandwidth by using a 12" twisted pair-wire terminated with a $0.1\mu F$ i $47\mu F$ parallel capacitor.
- 3. Tolerance includes set up tolerance, line regulation and load regulation.
- 4. Setup and rise time is measured from 0 to 90% rated output voltage.
- 5. Power supply is considered as component not indented to apply by end-user. Power supply meets safety and EMC standards however the final equipment with power supply must be re-quality to comply with EMC Directives.