Kit JUBPE - AB

3EBasorCABLE TRAY SPECIALIST

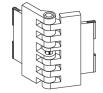
WWW. basor.com

REV.04/05/2020

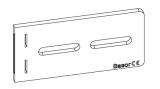
Kit JUBPE-AB













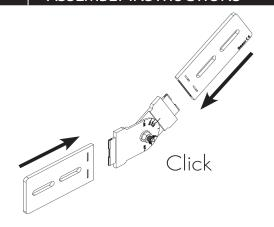
Models (H): 60; 100

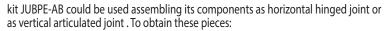
Material: PVC "UVM1 7035"

Characteristics:

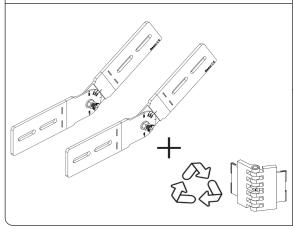
- Non metallic component
- Non-flame propagating component
- Without electrical continuity
- Electrical insulating component
- Minimum temperature -20 °C
- Maximum temperature 60 °C
- Fire behavior M1, UNE 23727
- Self-extinguishing glow-wire test at 960 °C, UNE-EN 60695-2-11
- UL 94-VO, ANSI/UL 94-1995
- Low Oxygen Index LOI>50%, UNE EN ISO 4589
- RoHS compliant, 2011/65/UE

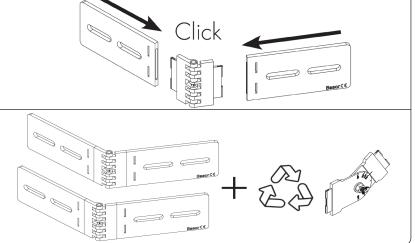
ASSEMBLY INSTRUCTIONS





- Select the hinge or the vertical knee depending on your needs.
- Introduce the clipping flanges into the union plates.
- Use two unions, one on each side of the tray.
- Support the tray line near to the jointed union at less than 400 mm.
- All the components of the kit are reciclable. Keep this in mind when disposing of the components you are not using.





This technical data sheet issued accordingly to the fulfillment of the product Standard, is itself a necessary analyses of the electric risks according to the low tension Directive 2014/35/UE of February 26th 2014, in effect from May 20th 2016.