2021 High Speed Treadmills			4000	5000	
Prices Aug 2021			USD 84,756	USD 89,452	
Operating principle			High speed	High speed	
Installation Measures	Length Length Maxim Thickne Height	y Surface mounting Pit mounted (not recommended)  ngth without ramps ngth with ramps eximum height ( ceiling height) ickness of the belt eight of the running surface Height of the fety rails		Surface mounting 19.7 x 12.1 x 1.3 feet 177.2 in 244.1 in 135.8 in 0.4 in 15.0 in 43.3 in 100.4 in	Surface mounting 23.0 x 13.1 x 1.3 feet 216.5 in 283.5 in 140.0 in 0.4 in 15.0 in 43.3 in 100.4 in
	Safety Runnin	g surface	oelt	Adjustable width between 45.3 x 161.4in 4850.2 lbs	38.2 to 46.1 in 45.3 x 200.8in 5732.0 lbs
Performance Weight					
Running surface Motor 3-phase 400 V IE3 Speed range Tilt Cooling			Low friction rubber / teflon s 18.5 kW 0-16.0 m/sec 0-8.5 deg cooling fan inside the frame	22 kW 0-16.0 m/sec 0- <b>Sepa</b> rate	
Control System				cooling lair inside the frame	
10 inch colour touchscreen Control unit				Speed, tilt, distance, time, load, heart rate Compact with display and manual steering	
Safe & Comfort  Cleaning  Noise  Shaking  Service				Dung is hurled automatically away from back Soundproof structure Totally isolated from floor by a rubber pad No oiling points	
Surface Coating Installation & package Installation way Installation work				Paint With 8 anchor bolts on concrete half a day	
Extra Equipn				10. 45. 4	
Automatic air blower system Test program Heart rate monitoring system Working platform Remote control Mobile stand for the control unit Transport wheels Pulling load unit, programmable Ramps for both ends Safety harness		Contrary wind 0 to 15 m/sec Basic test/ individual programs Complete unit Base / table Wireless controlling for speed and tilt 100 mm wheels For the installation work Stepless load from 0 to 1842. lbs Rubber padded, quick engage Leather		USD 9,254.86 standard USD 2,971.42 USD 1,526.82 USD 1,644.26 USD 1,010.05 USD 845.62 USD 4,181.13 USD 857.37 USD 939.58	



Equine Equipment
Scientifically Researched Running Surface

#### For Beginners

- 1. Installation wheels help pull the treadmill into the permanent location (2-3 men can easily push over this treadmill to the installation place.
- 2. Let horse smell treadmill. Do not push the horse onto the treadmill.
- 3. When the horse is on the treadmill of its own free will, let them be and cool down, then smoothly connect the safety harness. After a few minutes, loosen the harness and lead the horse away from the belt.
- 4. Make a round and start the same process again if need (3-5 times). Continue until they feel comfortable standing on the belt. Once they feel comfortable, you can start the belt by using a walking speed.
- 5. As the horse becomes more comfortable, the trainer can increase the running speed and time, which could take half an hour or longer.







NOTE: These instructions are directive and the manufacturer cannot take responsibility about the training needs of an individual horse. The responsibility falls on the person who is training the horse on the treadmill.



Equine Equipment
Scientifically Researched Running Surface

Pulling Belts are connected to the safety harness and the pulling force can be adjusted between 0 to 187 lbs. manually or automatically via the test programs.

At the same time with traction load can be selected uphill between 0 to 8 degrees manually or automatically via the test programs



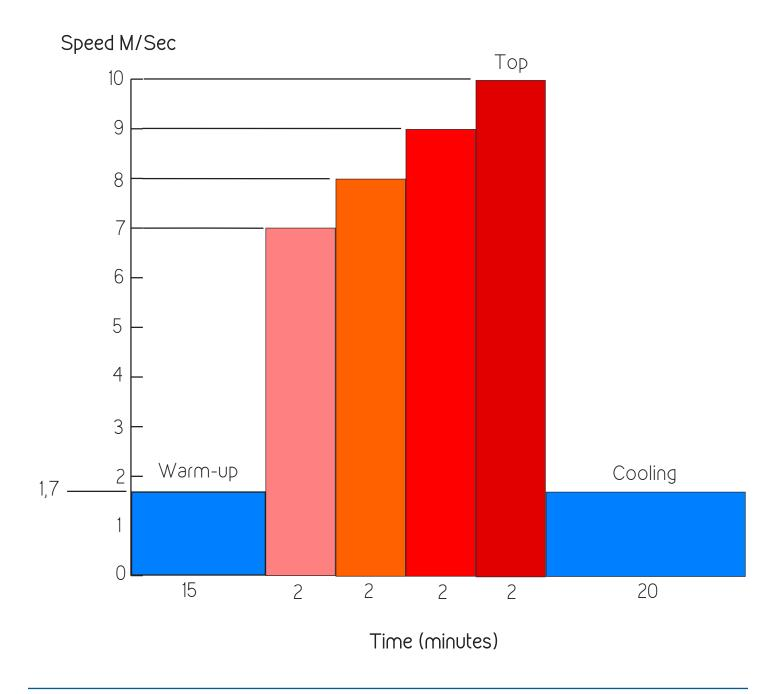
The rear of the treadmill has designed so that dung is guided handled away from the belt. This makes it easier for daily cleaning inside and out.



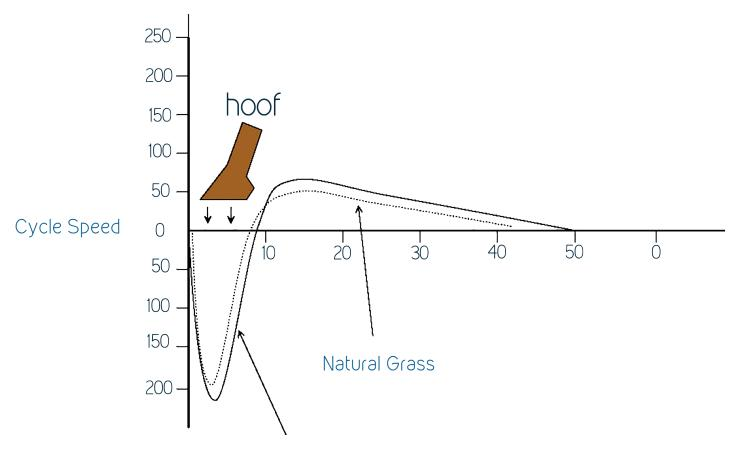
Equine Equipment
Scientifically Researched Running Surface

Haico SH Standard Test Total Test Time: 43 Minutes

2.5% Tilt Used



Equine Equipment
Scientifically Researched Running Surface

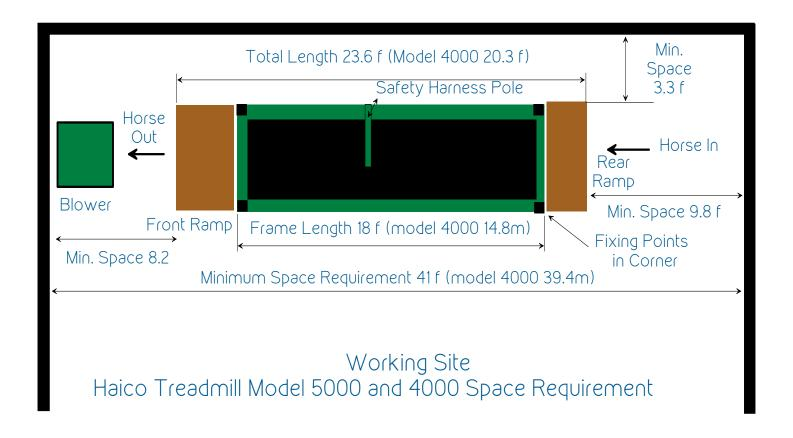


The Haico Running Surface



Research has established that a very high similarity exists between the surfaces found in natural grass and that of a Haico treadmill.

The natural surface doesn't strain the horses legs even in stertorous training. Over 6,000 test runs without any problems with horses legs shows the similarity between Haico running surface and natural grass.







Haico Controlling



Manual Run Display



Automatic Run Display







Working Platform





Pulling Belts





Transportation Wheels

Safety Harness & Lock

