

1st August 2024

BSE LimitedP J Towers,
Dalal Street,
Mumbai – 400001.

National Stock Exchange of India Limited Exchange plaza, Bandra-Kurla Complex, Bandra (E), Mumbai – 400051.

Scrip Code: 512599 Scrip Code: ADANIENT

Sub: Submission of Media Release and Investor Presentation on Unaudited Financial Results (Standalone and Consolidated) for the quarter ended 30th June 2024

Dear Sir/Madam,

In continuation to Outcome of Board Meeting dated 1st August 2024, we hereby submit:

- 1. Media Release dated 1st August 2024 on the Unaudited Financial Results (Standalone and Consolidated) for the quarter ended 30th June 2024, as **Annexure "A"**.
- 2. Presentation on performance highlights of the Company for the Unaudited Financial Results (Standalone and Consolidated) of the Company for the quarter ended 30th June 2024 as **Annexure "B"**. The same is being uploaded on the Company's website at www.adanienterprises.com.

Kindly take the above on your records.

Thanking you,

Yours faithfully, For **Adani Enterprises Limited**

Jatin Jalundhwala Company Secretary & Joint President (Legal) Membership No. F3064

Encl: As above

Adani Enterprises Limited
"Adani Corporate House",
Shantigram, Near Vaishno Devi Circle,
S. G. Highway, Khodiyar
Ahmedabad 382 421
Gujarat, India
CIN: L51100GJ1993PLC019067

Tel + 91 79 2656 5555 Fax + 91 79 2555 5500 investor.ael@adani.com www.adanienterprises.com



Media Release Adani Enterprises Ltd announces Consolidated Results for the quarter ending June 30, 2024

Consolidated EBIDTA increased by 48% to Rs. 4,300 cr Consolidated PBT increased by 107% to Rs. 2,236 cr Incubating Businesses contributed 62% to Total EBIDTA

Editor's Synopsis

Consolidated financial highlights Q1 FY25 (YoY)

- Revenue increased by 13% to Rs. 26,067 or primarily driven by strong operational performance by ANIL Ecosystem and Airports
- EBIDTA increased by 48% to Rs. 4,300 cr
- PBT increased by 107% to Rs. 2,236 cr

Business highlights

- Solar module exports up by 109% to 808 MW
- ANIL WTG crosses 200th blade production milestone during this quarter
- ANIL WTG received final type certificate for 3 MW wind turbine
- In Airports, pax movement crossed 90 mn for the first time on TTM basis

TTM: Trailing Twelve Months

Ahmedabad, August 1, 2024: Adani Enterprises Ltd (AEL), the flagship company of the Adani Group, announced its results today for the quarter ended June 30, 2024

The emerging core infra businesses comprising of ANIL Ecosystem, Airports and Roads are consistently making significant strides in their operational performance. The contribution of these businesses to the overall EBIDTA has now increased to 62% in Q1 FY25 compared to 45% in Q1 FY24. ANIL Ecosystem solar manufacturing and wind turbine businesses has recorded highest ever EBIDTA of Rs. 1,642 cr with an increase of 3.6x on Y-o-Y basis and now contributes 38% to total EBIDTA on back of its robust operational performance.

"Adani Enterprises Ltd (AEL) is further expanding its position as India's leading business incubator and a global model in infrastructure development," said **Mr Gautam Adani, Chairman of the Adani Group**. "The substantial growth in our EBIDTA, driven by the exceptional performance of the ANIL ecosystem, our airport operations and our road construction business, underscores our commitment to operational excellence and sustainable value creation. The combination of best-in-class management practices, state-of-the-art technologies, high ratings and fully-funded growth strategies, ensures that AEL continues to set new national and international benchmarks."



Consolidated Financial Highlights

(Rs. in Crore)

| Particulars | Q1 FY24 | Q1 FY25 | % change Y-o-Y | FY24 |
|-------------------------------|------------|------------|-------------------|--------|
| Total Income | 23,016 | 26,067 | 13% | 98,282 |
| EBIDTA | 2,897 | 4,300 | 48% | 13,237 |
| Profit Before Tax | 1,080 | 2,236 | 107% | 5,640 |
| Profit After Tax ¹ | 675 | 1,458 | 116% | 3,240 |
| Cash Accruals ² | 1,493 | 2,704 | 81% | 7,076 |

Note: 1. PAT attributable to owners 2. Cash Accruals is equal to Profit Before Tax + Depreciation - Current Taxes

Incubating Businesses Financial Highlights

(Rs. in Crore)

| Particulars | Q1 FY24 | Q1 FY25 | % change Y-o-Y | FY24 |
|----------------|------------|------------|-------------------|-------|
| ANIL Ecosystem | | | | |
| Total Income | 1,898 | 4,519 | 1.4x | 8,741 |
| EBIDTA | 355 | 1,642 | 3.6x | 2,296 |
| PBT | 276 | 1,425 | 4.1x | 1,884 |
| Airports | | | | |
| Total Income | 1,711 | 2,177 | 27% | 8,062 |
| EBIDTA | 511 | 682 | 33% | 2,437 |
| PBT | (98) | (89) | | (68) |

Operational Highlights

| Volume | Q1 FY24 | Q1 FY25 | % change Y-o-Y | FY24 | |
|---------------------|-----------------|---------|-------------------|-------|--|
| ANIL Ecosystem | | | | | |
| Module Sales (MW) | 614 | 1379 | 125% | 2679 | |
| WTG (Sets) | - | 41 | #1 | 54 | |
| Airports | | | | | |
| Pax movement (Mn) | 21.3 | 22.8 | 7% | 88.6 | |
| ATMs ('000) | 141.6 | 152.1 | 7% | 593.8 | |
| Cargo (Lacs MT) | 2.3 | 2.7 | 17% | 8.1 | |
| Roads | Roads | | | | |
| Construction (L-KM) | 79.8 | 730.0 | 8.1x | 514.8 | |
| Mining Services | Mining Services | | | | |
| Dispatch (MMT) | 6.4 | 9.3 | 47% | 30.9 | |
| IRM | | | | | |
| Volume (MMT) | 17.8 | 15.4 | (13%) | 82.1 | |

^{#1}Commercial production and supply of WTG sets started from Q3 FY24



Business Updates

Adani New Industries Ecosystem

Solar manufacturing

- Module sales increased by 125% on year-on-year basis at 1379 MW; export increased by 109% and domestic sale increased by 151%
- EBITDA margins improved on account of lower cost from TopCon cell line which became operational on 31st March 2024, and lower raw material costs.
- Successfully operated at full capacity of 4 GW for both cell and module line

Wind Turbine manufacturing

- Application to RLMM listing made for 5.2 MW prototype 2 using ANIL blades
- Final type certificate received for **3 MW WTG** and applied for RLMM listing
- 200th Blade production milestone crossed during this quarter

RLMM: Revised List of Models & Manufacturers

AdaniConnex Pvt Ltd (ACX - Data Center)

Noida Data Center

• Construction Completion ~89% of 50MW core & shell + 10 MW MEP

Hyderabad Data Center

• Construction Completion ~94% for Phase I - 9.6 MW

Pune Data Center

• Pune I ~20% and Pune II ~38% for Phase I - 9.6 MW

MEP: Mechanical, Electrical & Plumbing

Adani Airports Holdings Ltd (AAHL - Airports)

- Air passenger movement crossed 90mn for the first time on TTM basis
- **25 new brands** added at Lucknow airport in the first quarter after terminal 3 inauguration
- During the quarter 8 new routes, 6 new airlines and 13 new flights added

Adani Road Transport Ltd (ARTL - Roads)

- Highest ever 730 lane-km construction done during this quarter
- Ganga Expressway construction crosses half-way mark
- Three out of ten under construction projects are more than 80% complete

Scheme of Arrangement for Food FMCG business

Adani Enterprises as an incubator continues to incubate new businesses and create sustainable and long-term value for its stakeholders. Over the years, we have a track record of successfully incubating businesses across various sectors which are currently leading players in their respective sectors and delivering substantial returns to their shareholders.

In line with above, the Board of Director of AEL have approved demerger of the food FMCG business of AEL to Adani Wilmar Limited along with AEL's strategic investment in Adani Commodities LLP. The food FMCG business has become self-sustained, performing well and poised for further growth under AWL. For AEL, this arrangement will not only unlock the value for shareholders but also allow focused strategy for sustainable growth in its incubating businesses.

Adani Enterprises Ltd (CIN No : L51100GJ1993PLC019067)

Registered Office:

"Adani Corporate House", Shantigram, Near Vaishno Devi Circle, S.G. Highway, Khodiyar, Ahmedabad 382 421, Phone: 079-26565555; Fax: 079-26565500; Email: info@adani.com; Website: www.adanienterprises.com



About Adani Enterprises Ltd

Adani Enterprises Limited (AEL) is the flagship company of Adani Group, one of India's largest business organisations. Over the years, Adani Enterprises has focused on building emerging infrastructure businesses, contributing to nation-building and divesting them into separate listed entities. Having successfully built sizeable and scalable businesses like Adani Ports & SEZ, Adani Energy Solutions, Adani Power, Adani Green Energy, Adani Total Gas and Adani Wilmar, the company has contributed to make India self-reliant with our robust businesses. This has also led to significant returns to our shareholders for three decades.

The next generation of its strategic business investments are centered around green hydrogen ecosystem, airport management, data center, roads and primary industries like copper and petrochem - all of which have significant scope for value unlocking.

For more information, please visit www.adanienterprises.com

For more information please contact:

| <u> </u> | minorimotroni piccoc ociiccoci |
|----------|--------------------------------|
| Roy P | aul |
| Adani | Group, |
| Corpo | rate Communication |
| Tel: + | 91-79-25556628 |
| roy.pa | aul@adani.com |

Investor Relations Connect:

| Saurabh Shah | Manan Vakharia |
|-------------------------|---------------------------|
| Adani Enterprises Ltd | Adani Enterprises Ltd |
| Tel: +91-79-25555266 | Tel: +91-79-25556140 |
| saurabh.shah1@adani.com | mananj.vakharia@adani.com |



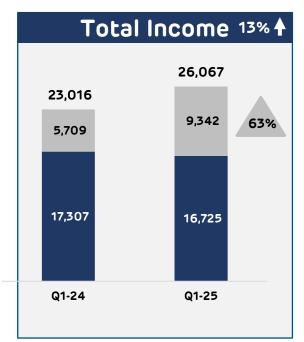
Adani Enterprises Ltd

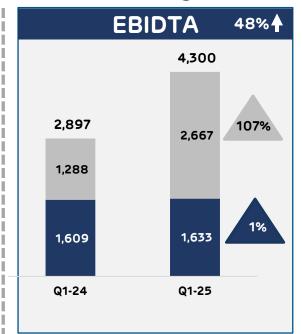
Earnings Presentation Q1 FY25

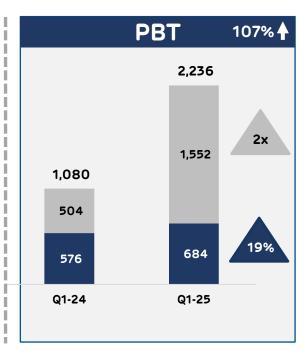




Results at glance







Established Businesses 📗 Incubating Businesses (core infra)

AEL: Incubating Business Growth





ANIL
Green Hydrogen Ecosystem

Total Income

4,519 Cr +138%

EBIDTA

1,642 Cr +3.6x

Airports

Total Income

2,177 Cr +27%

EBIDTA

682 Cr +33%

Roads

Total Income

2,646 Cr +26%

EBIDTA

343 Cr

Emerging Core Infra Businesses contribution to growth journey from

← 45% of Total EBIDTA In Q1 FY24



€ 62% of Total EBIDTA
In Q1 FY25

Content

01

Adani Group Overview 02

Company Profile

03

Business Highlights



04

Operational Performance

05

Financial Highlights

06

ESG Highlights



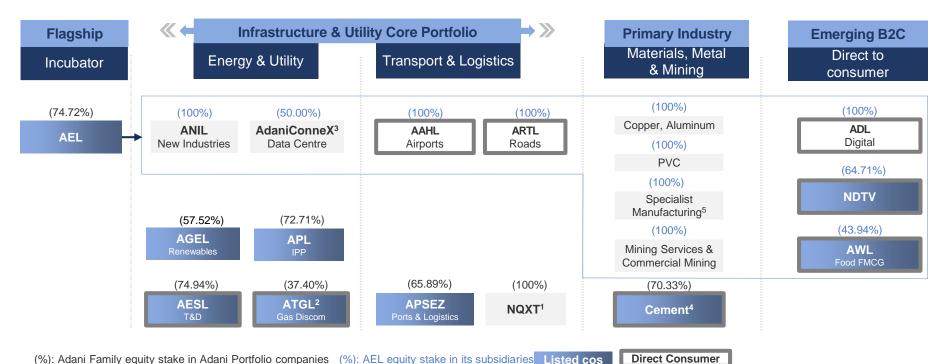
Appendix

Adani Group Overview

Adani Portfolio: A World class Infrastructure & Utility portfolio



adani



A multi-decade story of high growth centered around infrastructure & utility core

1. NQXT: North Queensland Export Terminal | 2. ATGL: Adani Total Gas Ltd, JV with Total Energies | 3. Data center, JV with EdgeConnex, | 4. Adani Cement includes 70.33% stake in Ambuja Cements as on 30th June, 2024 which in turn owns 50.05% in ACC Limited, Adani directly owns 6.64% stake in ACC Limited, Ambuja Cements Ltd., holds 58.08% stake in Sanghi Industries Ltd., 5, Includes the manufacturing of Defense and Aerospace Equipment | AEL; Adani Enterprises Limited; APSEZ: Adani Ports and Special Economic Zone Limited; AESL: Adani Energy Solutions Limited; T&D: Transmission & Distribution; APL: Adani Power Limited; AGEL: Adani Green Energy Limited; AAHL: Adani Airport Holdings Limited; ARTL: Adani Roads Transport Limited: ANIL: Adani New Industries Limited: AWL: Adani Wilmar Limited: ADL: Adani Digital Labs Pyt Ltd: IPP: Independent Power Producer | NDTV: New Delhi Television Ltd | PVC: Polyvinyl Chloride | Promoters holding are as on 30th June, 2024.



Adani Portfolio: Decades long track record of industry best growth with national footprint



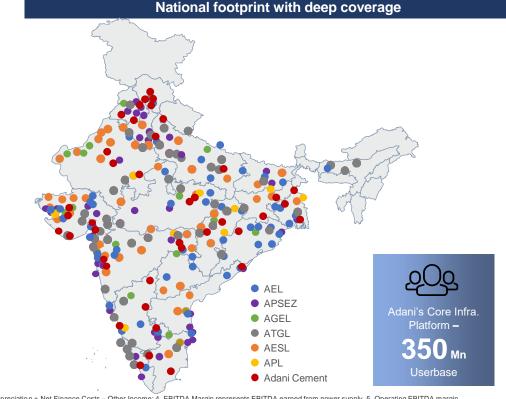
Secular growth with world leading efficiency











Note: 1. Data for FY24; 2. Margin for Indian ports business only I Excludes forex gains/losses; 3. EBITDA: PBT + Depreciation + Net Finance Costs – Other Income; 4. EBITDA Margin represents EBITDA earned from power supply 5. Operating EBITDA margin of transmission business only, does not include distribution business 16. Growth pertains to expansion and development aligned with market growth. Growth of respective Adani portfolio company vs. Industry growth is as follows: APSEZ's cargo volume surged from 113 MMT to 408 MMT (14%) between 2014 and 2024, outpacing the industry's growth from 972 MMT to 1539 MMT (5%). AGEL's operational capacity expanded from 0.3 GW to 10.9 GW (57%) between 2016 and 2024, surpassing the industry's growth from 3.41,551 ckm to 4.85,544 ckm (4%). ATGL expanded its geographical areas from 6 to 52 (27%) between 2015 and 2024, outperforming the industry's growth from 62 to 307 (19%). PBT: Profit before tax I ATGL:Adani Total Gas Limited I AEL: Adani Enterprises Limited I APSEZ: Adani Ports and Special Economic Zone Limited I AESL: Adani Energy Solutions Limited I APL: Adani Power Limited I AGEL: Adani Green Energy Limited I Growth represents the comparison with respective industry segment.

Industry source: APSEZ (domestic cargo volume): https://silingini.gov.jn/division/transport-research I Renewable (operational capacity): Installed Capacity Report - Central Electricity Authority (cea.nic.in) I AESL (ckms): National Power Portal

Adani Portfolio: Repeatable, robust & proven transformative model of investment



DEVELOPMENT

Adani Infra (India) Limited (AIIL)

OPERATIONS Operations (AIMSL)

CONSUMERS

New C.E.O. Consumer | Employees | Other Stakeholders

Inspired Purpose & Value Creation

- · Delivering exceptional products & services for elevated engagement
- · Differentiated and many P&Ls

Origination

- · Analysis & market intelligence
- · Viability analysis

Site Development

- Site acquisition
- · Concessions & regulatory agreements

Construction

- · Engineering & design
- Sourcing & quality

Operation

- Life cycle O&M planning
- Asset Management plan



India's Largest Commercial Port (at Mundra)



Longest Private HVDC Line in Asia (Mundra - Mohindergarh)

Investment Case

Development



Growth Capital - Platform

Infrastructure Financing

World's largest Renewable Cluster (at Khavda)



Energy Network Operation Center (ENOC)



Adani's Core Infra Platform -

Userbase

Strategic value Mapping

Policy. Strategy & Risk Framework

Duration Risk Matching Risk Management - Rate & Currency

Governance & Assurance Diversified Source of Capital



March 2016

31% March 2024 2% 28%

Long Term Debt

- PSU Banks
- Pvt. Banks
- Bonds NBFCs & FIs
- DII
- Global Int. Banks
- Capex LC

Continued Focus &



Human Capital Development

· Leadership Development Initiatives

Framework

· Investment in Human Capital

Al enabled Digital Transformation

- · Power Utility Business ENOC
- · City Gas Distribution SOUL
- · Transportation Business AOCC

Investment





Company Profile

AEL: A successful incubator



Development

Attractive Incubation Record

Proven incubation success record

Year 2015 > APSEZ, APL & AESL Year 2018 > AGEL & ATGL

Green Hydrogen Ecosystem

Integrated manufacturing for generating low-cost green hydrogen

Ingots, wafers, cells, modules, wind turbines & electrolysers

Business Model

B2B Model

ANIL Ecosystem, Data Center, Roads **B2C Model**

Airports & Digital

Operations

Global Recognition

Rigorous Testing & Certification backed operations to meet global standards

e.g. Largest WTG of 5.2 MW received type certification from WINDGUARD

Technology backed operations

Consistent upgradation in technology for business efficiencies

e.g. TopCon technology in Modules, OMCCC in Roads.

Capacity Enhancement

Scaling size in Top Line & Asset Base

ANIL Ecosystem Module & Cell - 4 GW ANIL Ecosystem Ingot & Wafer - 2 GW ANIL Ecosystem WTG - 1.5 GW Roads Project @ 5000+ L-Kms

Sustainable value creation

Value to shareholders

Significant value creation for shareholders

- CAGR @ 33.5% over 29 Years
- Market Cap @ USD 46.7 Bn#

Efficient Capital Management

Capital management plan

in line with underlying business philosophy

Net Debt / Equity ratio at 0.7x in FY24

ESG Governance

Scored 49/ 100 in S&P/DJSI assessment

which is significantly better than average industry score of 20/100

AGEL: Adani Green Energy Ltd; AESL: Adani Energy Solutions Ltd; ATGL: Adani Total Gas Ltd; B2C: Business to Consumer; APSEZ: Adani Ports and Special Economic Zone Ltd; FMCG: Fast-moving consumer goods; ESG: Environmental, Social, and Governance; CAGR: Compounded Annual Growth Rate; I WTG – Wind Turbine Generator I CRC: Corporate Responsibility Committee I FMCG: Fast-moving consumer goods OMCCC: Operations & Maintenance Command & Control Center

10

AEL: Portfolio of businesses with long term growth potential



AEL Business Portfolio Infrastructure & Utility Core Portfolio **Emerging B2C Primary Industry** Direct to Services Metals **Energy & Utility Transport & Logistics** consumer New Industries Food FMCG **Mining Services** Copper **Airports** (End to end Green H₂ chain) **Integrated Resource PVC Data Center** Roads Digital Management Industrials Mining Water **Commercial Mining Specialized Manufacturing Direct Consumer Businesses**

A multi-decade story of high growth centered around infrastructure & utility core

^{1.} Food FMCG business (Adani Wilmar Limited)

Business Highlights

AEL: Business Highlights



ANIL Ecosystem

- ☐ ANIL crosses 200th blade production milestone during this quarter
- ☐ Final Type Certificate for 3 MW WTG received and applied for RLMM listing



Data Center

☐ Hyderabad Phase I Data Center crosses 90% completion



Airports

- During the quarter 8 new routes, 6 new airlines and 13 new flights added
- **25 New Brands added at Lucknow Airport** in first quarter after T3 inauguration
- ☐ Pax movement crossed 90 mn for the first time on TTM basis



Roads

- ☐ **Highest ever 730 lane-km construction** done in one quarter
- ☐ Ganga Expressway construction **crosses half-way mark**



Business Updates

AEL: Energy & Utility – Adani New Industries Ltd (ANIL)



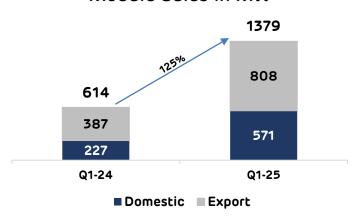
Integrated Manufacturing Solar



| Plant | Capacity | Status |
|-----------------------------|----------|--|
| Cell & Module (TopCon) | 2.0 GW | Module line operational Cell line operational from Mar-24 |
| Cell & Module (MonoPerc) | 2.0 GW | ■ Module & Cell line operational |
| Ingot & Wafer | 2.0 GW | Operational from Mar-24 |



Module Sales in MW



GW: Giga Watt I MW: Mega Watt

AEL: Energy & Utility – Adani New Industries Ltd (ANIL)



Integrated Manufacturing Wind

Capacity

Certification

1.5 GW

ISO 9001:2015 (Nacelle Plant)

IECRE-IEC (for global WTG supply)



India's largest capacity WTG 5.2 MW

Order Book at 254 sets

Q1 FY25 41 sets supplied

Working Prototype 2 using ANIL blades

Applied for RLMM Listing

Milestone Achieved

• 200th Blade production milestone crossed



WTG 3.0 MW

• Final type certificate received and applied for RLMM listing

WTG 3.3 MW

Agreement for WTG technology license signed

AEL: Energy & Utility - Adani New Industries Ltd (ANIL)



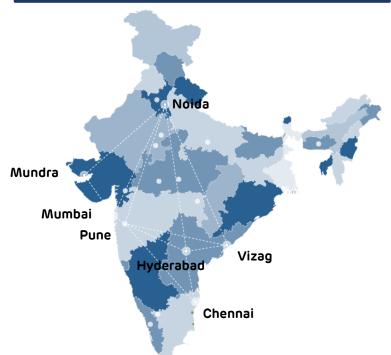
Integrated Manufacturing Electrolysers

| Activity | Status |
|------------------------------|--|
| Manufacturing PLI scheme | ■ Received LoA to set up manufacturing capacity of 198.5 MW |
| Technology Development | 25 kW prototype based on CRT design Stack performance test initiated 10 kW AEM prototype based on CRT design Stack performance test completed 85kW prototype based on Hydep design Stack fabrication in process |
| Test Laboratory | ■ Commissioned in Q1-25 |
| Pilot Manufacturing Facility | Layout and engineering completed |

AEL: Energy & Utility – ACX (Data Center)



Empowering Digital India with a Platform of Data Center Solutions with Strong Partnership



Status

Chennai

Phase I 17 MW Operational

33 ww

Noida

Completion ~89% > 50 MW Core & Shell + 10 MW MEP

50 ww

Hyderabad

Completion ~94% > Phase I of 9.6 MW

48 mw

Pune

- Pune I Completion ~20% > Phase I of 9.6 MW
- Pune II Completion ~38% > Phase I of 9.6 MW

96 mw

Navi Mumbai

Power infrastructure and Pre-Construction works in process

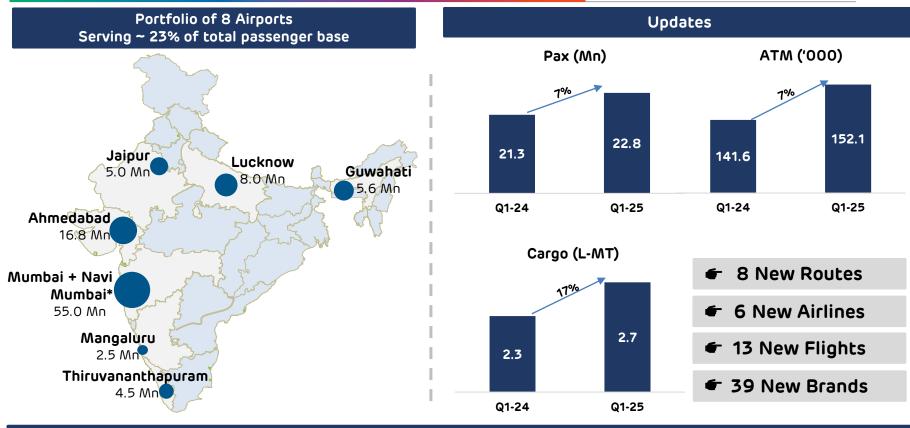
Other Updates

- Order Book 210+ MW
- Chennai Data Center uptime 100%

Goal is to have a 1GW Data Center Platform in a Decade that empowers Digital India

AEL: Transport & Logistics – AAHL (Airports)

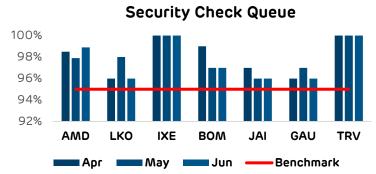


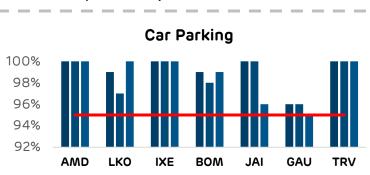


AAHL powered with 300 Mn+ consumer base leveraging network effect and consumer mindset

AEL: Transport & Logistics – AAHL (Airports)





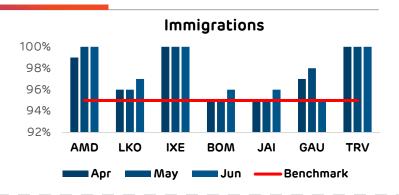


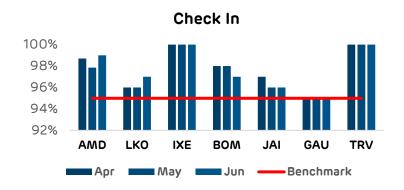
May

| Particular | KPI Benchmark as per Guidelines |
|----------------------|---|
| Security Check Queue | 95% of peak pax < 5 mins |
| Immigrations | 95% of peak pax wait less than 10 minutes- Arrivals/Dep |
| Car Park | 95% of drivers take less than 5 minutes |
| Check In | 95% of peak pax < 5 mins |

Jun

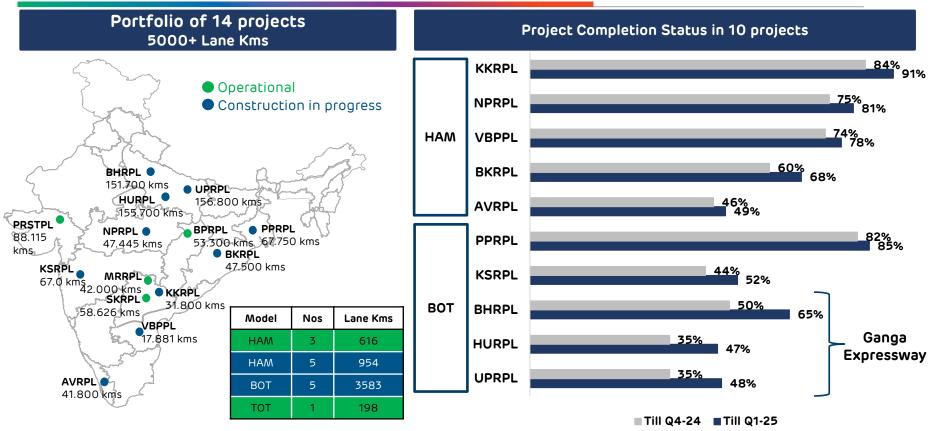
----Benchmark





AEL: Transport & Logistics – ARTL (Roads)





BPRPL - Bilaspur Pathrapali Road Pvt Ltd | MRRPL - Mancherial Repallewada Road Pvt Ltd | SKRPL - Suryapet Khammam Road Pvt Ltd | VBPPL - Vijayawada Bypass Project Pvt Ltd | NPRPL - Nanasa Pidgaon Road Pvt Ltd | BKRPL - Budaon Hardoi Road Pvt Ltd | Road Pvt Ltd | PRFPL - PRS Tolls Pvt Ltd | PRPL - PRS Tolls Pvt Ltd | PRPL - Panagarh Palsit Road Pvt Ltd | BHRPL - Budaon Hardoi Road Pvt Ltd | HURPL - Hardoi Unnao Road Pvt Ltd | UPRPL - Unnao Prayagraj Roads Pvt Ltd | KSRPL - Kagal Satara Road Pvt Ltd

Operational Performance

AEL: Operational Performance





| Parameters | Q1-24 | Q1-25 | % Change |
|-------------------|-------|-------|-----------------------|
| Module Sales (MW) | 614 | 1379 | 125% |
| WTG Supply (Sets) | - | 41 | # ¹ |



| Parameters | Q1-24 | Q1-25 | % Change |
|------------------|-------|-------|-------------|
| Production (MMT) | 6.3 | 9.4 | 49% |
| Dispatch (MMT) | 6.4 | 9.3 | 47% |



| Parameters | Q1-24 | Q1-25 | % Change |
|-------------------|-------|-------|-------------|
| Pax movement (Mn) | 21.3 | 22.8 | 7% |
| ATM ('000) | 141.6 | 152.1 | 7% |
| Cargo (Lacs MT) | 2.3 | 2.7 | 17% |



| Parameters | Q1-24 | Q1-25 | % Change |
|------------------|-------|-------|-------------|
| Production (MMT) | 2.6 | 3.2 | 21% |
| Dispatch (MMT) | 2.4 | 2.8 | 16% |



| Parameters | Q1-24 | Q1-25 | % Change | |
|----------------------------------|-------|-------|-------------|--|
| Construction of Roads (L-KMs) | 79.8 | 730.0 | 8.1x | |



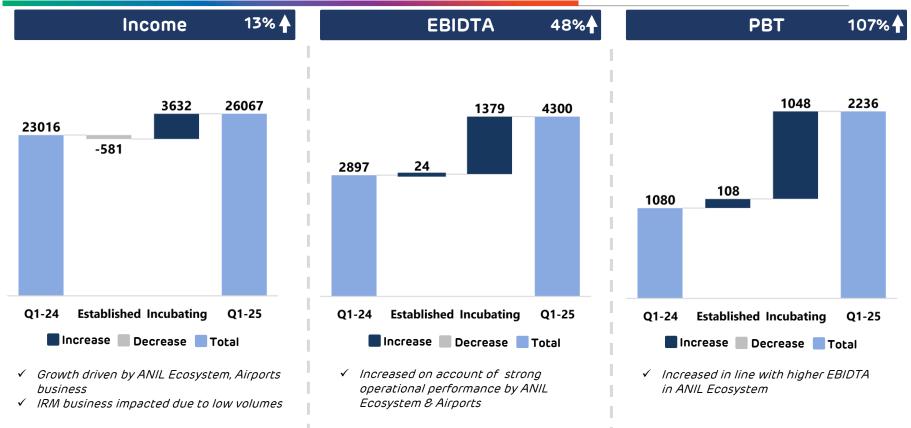
 Parameters
 Q1-24
 Q1-25
 % Change

 Sales volume
 17.8
 15.4
 (13)%

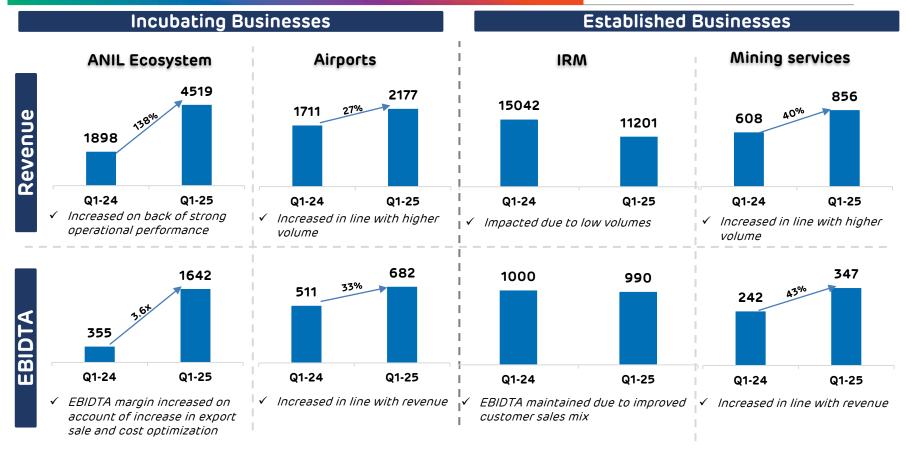
Financial Highlights

AEL: Consolidated Financials Highlights - Q1 FY25









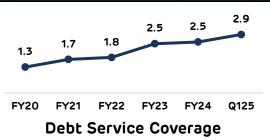
AEL: Consolidated Debt Profile



₹ In Crores

| | As at March-24 | | | As at Jun-24 | | | | |
|-----------------------|------------------|--------------|-----------|--------------|-------------|--------------|-----------|--------|
| Segment | Non-Current Debt | Current Debt | | | Non-Current | Current Debt | | |
| | | Working | Short | Total | Debt | Working | Short | Total |
| | | Capital | Term Loan | | | Capital | Term Loan | |
| ANIL Ecosystem | 3,394 | 616 | - | 4,010 | 3,386 | 641 | - | 4,027 |
| Airport | 19,101 | 102 | 2 | 19,206 | 21,586 | 89 | 2 | 21,677 |
| Road | 8,038 | - | - | 8,038 | 10,677 | - | - | 10,677 |
| Copper | 2,526 | - | 1,052 | 3,578 | 4,411 | - | 590 | 5,001 |
| IRM | 142 | 1,067 | 39 | 1,249 | 141 | 1,432 | 26 | 1,598 |
| Mining Services | 895 | 73 | 10 | 978 | 900 | 360 | 105 | 1,365 |
| Australia Mining | 6,845 | - | 37 | 6,882 | 6,922 | - | - | 6,922 |
| Corporate & Others | 4,281 | 358 | 1,547 | 6,185 | 4,331 | 438 | 626 | 5,395 |
| Total | 45,222 | 2,216 | 2,687 | 50,124 | 52,355 | 2,960 | 1,350 | 56,664 |
| Gross Debt | 45,222 | 22 4,903 50, | | 50,124 | 52,355 | 55 4,309 | | 56,664 |
| Less : Founder's Debt | 12,051 | | 9 | 12,090 | 13,872 | | 9 | 13,911 |
| Net External Debt | 33,171 | 4,8 | 363 | 38,035 | 38,483 | 4,2 | 270 | 42,753 |







ESG Highlights

AEL: ESG – Ratings



Ratings

S&P Dow Jones Indices A Division of S&P Global

DJSI CSA (2023)

49

Due to controversies surrounding the group, the base score of 61/100 was adjusted to 49/100 which is significantly better than average industry average score of 20/100



CDP - CC (2023)

В

Denotes "Management level" which means company is taking coordinated action on climate issues



Sustainalytics

32.9

Denotes "High Risk". Improvement from previous rating of 34.3



CRISIL

48

Denotes "Adequate". Increase from previous score of 44



Transition Pathway Initiative

TPI

Level 3

Denotes 'Integrating into Operational Decision Makina'



LSEG

58

Denotes good relative ESG performance and above average degree of transparency in reporting material ESG data publicly. Increase from previous score of 57



Consensus **ESG**

75

Consistent ranking above the industry average. Increase from previous score of 65



MSCI

CCC







AEL: ESG Performance Highlights Q1 FY25

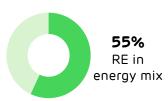


Incubating Businesses

ANIL Ecosystem



Data Center

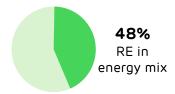


Airports





Increase¹ in uptake of Renewable Energy



3,123

Trees planted in Q1 FY 2024-25

Primary Industries

Mining Services



Reduction¹ in Scope 1 emission intensity³



Reduction¹ in Water consumption intensity³



Reduction¹ in Scope 2 emission intensity³



99%

of waste generated is Reused and Recycled

84,417

Trees planted in Q1 FY 2024-25

Thank You

Appendix

AEL: Energy & Utility – Water



| Project Model | Project / Location | Capacity | Capacity Project Status | |
|---------------|---|-------------|--|--------|
| НАМ | Prayagraj Water Pvt Ltd (PWPL) / Uttar Pradesh | 326 MLD | Project Status - COD Achieved | 2 + 15 |
| ПА/М | Bhagalpur Waste Water Ltd(BWWL)/ Bihar | 45 MLD | • Project Status - ~79.9%; | 2 + 15 |
| EPC | Shakkar Pench Micro Lift Irrigation Project / MP | 95000 Ha | Project Status - Forest Approval is under progress, Geotech work & basic design approval completed | 6+5 |

AEL: Transport & Logistics – AAHL (Airports)



Volume Details

| Airports | Passengers (In Mn) | | ATM (In '000) | | Cargo (In Lacs MT) | |
|--------------------|--------------------|-------|---------------|-------|--------------------|-------|
| All ports | Q1-24 | Q1-25 | Q1-24 | Q1-25 | Q1-24 | Q1-25 |
| Ahmedabad | 2.9 | 3.1 | 21.1 | 23.8 | 0.2 | 0.3 |
| Lucknow | 1.5 | 1.5 | 11.0 | 12.8 | 0.0 | 0.1 |
| Mangaluru | 0.5 | 0.6 | 3.3 | 3.9 | 0.0 | 0.0 |
| Mumbai | 12.5 | 13.5 | 77.1 | 81.3 | 2.0 | 2.2 |
| Jaipur | 1.3 | 1.4 | 10.7 | 11.2 | 0.0 | 0.0 |
| Guwahati | 1.5 | 1.5 | 11.5 | 11.1 | 0.1 | 0.1 |
| Thiruvananthapuram | 1.0 | 1.3 | 7.0 | 8.0 | 0.0 | 0.1 |
| Total | 21.3 | 22.8 | 141.6 | 152.1 | 2.3 | 2.7 |

ATM - Air Traffic Movement

AEL: Transport & Logistics – ARTL (Roads)



| Project Model | Project SPV / Location | Length (KMs) | Project Completion Status | Concession Period (in Yrs) (Const. + O&M) |
|---------------|--|-----------------|------------------------------|---|
| | Bilaspur Pathrapali Road Pvt Ltd (BPRPL) / Chhattisgarh | 53.3 | Operational | 2 + 15 |
| | Suryapet Khammam Road Pvt Ltd (SKRPL) / Telangana | 58.6 | Operational | 2.5 + 15 |
| | Mancherial Repallewada Road Pvt Ltd (MRRPL) / Telangana | 42.0 | Operational | 2 + 15 |
| | Vijayawada Bypass Project Pvt Ltd (VBPPL) / Andhra Pradesh | 17.9 | 78% | 2.5 + 15 |
| HAM | Nanasa Pidgaon Road Pvt Ltd (NPRPL) / Madhya Pradesh | 47.4 | 81% | 2 + 15 |
| | Azhiyur Vengalam Road Pvt Ltd (AVRPL) / Kerala | 40.8 | 49% | 2.5 + 15 |
| | Kodad Khammam Road Pvt Ltd (KKRPL) / Telangana | 31.8 | 91% | 2 + 15 |
| | Badakumari Karki Road Pvt Ltd (BKRPL) / Odisha | 47.5 | 68% | 2.5 + 15 |
| тот | PRS Tolls Pvt Ltd / Gujarat | 49.5 | Operational | 0 + 20 |
| 507 | Panagarh Palsit Road Pvt Ltd (PPRPL) / West Bengal | 67.8 | 85% | 2.5 + 18 |
| ВОТ | Kagal Satara Road Pvt Ltd (KSRPL) / Maharashtra | 65.1 | 52% | 2 + 18 |





| Project Model | Project SPV / Location | Length (KMs) | Project Completion Status | Concession Period (in Yrs) (Const. + O&M) |
|--|--|-----------------|---|---|
| | Maharashtra Border Check Post Network Ltd (MBCPNL) / Maharashtra | 24 BCPs | 21 BCPs Operation; 2 COD Achieved | 1.5 + 23 |
| | Ganga Expressway, Uttar Pradesh | 464.2 | | |
| BOT Budaun Hardoi Road Pvt Ltd (BHRPL) | | 151.7 | 65% | 3 + 27 |
| | Hardoi Unnao Road Pvt Ltd (HURPL) | 155.7 | 47% | 3 + 27 |
| | Unnao Prayagraj Road Pvt Ltd (UPRPL) | 156.8 | 48% | 3 + 27 |





Volume Details in MMT

| Mine | State | Customer | Q1-24 | | Q1-25 | |
|-------------------|----------------|----------|-------|-----|-------|-----|
| Mille | State | (Owner) | Р | D | Р | D |
| PEKB | Chhattisgarh | RRVUNL | 2.7 | 2.5 | 3.5 | 2.7 |
| Gare Pelma III | Chhattisgarh | CSPGCL | 0.5 | 0.9 | 0.4 | 1.0 |
| Talabira II & III | Odisha | NLCIL | 2.1 | 2.1 | 2.8 | 2.8 |
| Suliyari | Madhya Pradesh | APMDC | 0.9 | 0.9 | 1.5 | 1.4 |
| Kurmitar | Odisha | OMC | 0.1 | 0.1 | 1.2 | 1.3 |
| | Total | | | 6.4 | 9.4 | 9.3 |

AEL: Primary Industries – Mining Services



| Type of Project | Mine | Capacity | State | Customer (Owner) | SPV Name |
|-------------------------------|------------------------|----------|----------------|------------------|------------------------------------|
| | Parsa East Kente Basen | 15.0 MMT | Chhattisgarh | RRVUNL | Parsa Kente Collieries Ltd |
| | Gare Pelma III | 5.0 MMT | Chhattisgarh | CSPGCL | Gare Pelma III Collieries Pvt. Ltd |
| | Talabira II & III | 20.0 MMT | Odisha | NLCIL | Talabira (Odisha) Mining Pvt Ltd |
| Mining Service | Suliyari | 5.0 MMT | Madhya Pradesh | APMDC | Adani Enterprises Ltd |
| Contracts | Parsa | 5.0 MMT | Chhattisgarh | RRVUNL | Rajasthan Collieries Ltd |
| | Kente Extension | 9.0 MMT | Chhattisgarh | RRUVNL | Rajasthan Collieries Ltd |
| | Gare Pelma II | 23.6 MMT | Chhattisgarh | MAHAGENCO | Gare Pelma II Collieries Pvt. Ltd |
| | Pelma | 15.0 MMT | Chhattisgarh | SECL | Pelma Collieries Ltd |
| Iron Ore Service Contracts | Kurmitar | 6.0 MMT | Odisha | OMC | Kurmitar Iron Ore Mining Pvt Ltd |





| Type of Project | Mine | Capacity | State | SPV Name |
|--------------------------------|------------------------|----------|----------------|-------------------------------------|
| | Gondulpura | 4.0 MMT | Jharkhand | Adani Enterprises Ltd |
| | Bijahan | 5.3 MMT | Odisha | Mahanadi Mines and Minerals Pvt Ltd |
| Commercial Mining Contracts | Madheri (Northwest) | TBD | Maharashtra | MH Natural Resources Pvt Ltd |
| | Purunga | TBD | Chhattisgarh | CG Natural Resources Pvt Ltd |
| | Gondbahera Ujheni | 4.1 MMT | Madhya Pradesh | MP Natural Resources Pvt Ltd |

ESG Framework

AEL: ESG backed by Assurance





Vision

To be a world class leader in businesses that enrich lives and contribute to nations in building infrastructure through sustainable value creation.

Our Key ESG Commitments

- No net loss to biodiversity and 100% alignment with IBBI
- Becoming a net water positive company
- Become a signatory to UN Global Compact (UNGC)
- Airport and data center businesses to become operational **net zero by 2030**
- **Creating shared value** for communities through integrated and sustainable development
- Achieve 'zero harm' through institutionalizing systems, controls and standards

Guiding principles

| UNGC | SDG | SBTi |
|--------------|------|------|
| GRI Standard | BRSR | DJSI |
| TCFD | IBBI | CDP |

Policy Structure

- Environment Policy
 Factory and Emission
 - Energy and Emission Policy
 - Water Stewardship Policy
 - Biodiversity Policy
- Human Rights
 - Corporate Social Responsibility Policy
 - Occupational Health and Safety Policy
- Board Diversity
 - Anti-corruption and anti-bribery
 - Related Party Transaction Policy

Focus Area

- Climate Action
- Affordable and clean energy
- Clean water and sanitation
- Responsible consumption
- Biodiversity conservation
- No poverty
- Zero hunger
- Good health and well being
- Quality education
- Decent work and economic growth
- Industry, innovation & infrastructure

Policy and ESG Alignment framework backed by robust assurance program

AEL: Adopted UN Sustainable Development Goals



United Nations Sustainable Development Goals 2030







































Our Key Social Initiatives mapped to UNSDG

Women's Education 1. No Poverty

2. Zero Hunger

Multiple Locations

- · Own schools, digitalization and up gradation of Govt, school to provide cost free education to the needv.

 Project Suposhan undertaken by Adani Wilmar is successfully continuing its operation.

· Partnered with self help group to educate and

4. Quality Education Women's Health

3. Good Health & Well Being

- Sarquia
- provide sanitary pads for safe menstrual hygiene to ensure better health.

Women's **Empowerment**

Sarguja & Tamnar

 Various projects undertaken by Gauri Self help groups for collection and marketing of Non-Timber Forest Produce

- 2. Zero Hunger
- 5. Gender Equality
- 8. Decent Work & Economic Growth

Ecology

Mundra

· Conservation of mangroves in coordination with **GUIDE**

- 7. Affordable and Clean Energy
- 13. Climate Action
- 14. Life Below Water
- 15. Life on Land

Local & Rural infra Development

Sarquia

 Organic Farming and Integrated Multi purpose business model

- 9. Industry, Innovation & Infra Structure
- 11. Sustainable Cities & Communities

Water Secure Nation

Multiple Locations · Deepening of ponds and tanks, Rooftop Rainwater Harvesting, Recharging Bore wells

6. Clean Water and Sanitation

Social philosophy drives initiatives that are aligned with UN Sustainable Development Goals

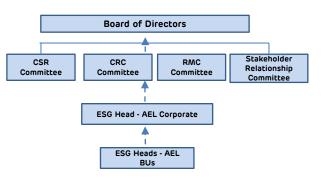
UNSDG - United Nations Sustainable Development Goals

AEL: Strong Governance Framework



| Key Governance Areas | Key Highlights |
|---|--|
| Board Independence | ✓ 50% Independent Directors |
| & Diversity | ✓ 12.5% Women Directors |
| Corporate | ✓ Corporate Responsibility Committee in place with 100% Independent Directors to provide assurance on ESG aspects |
| Responsibility, CSR & Nomination & Remuneration | ✓ Corporate Social Responsibility Committee in place with 67% Independent Directors ✓ Nomination and Remuneration Committee with 100% Independent Directors |
| Audit Oversight | ✓ Audit Committee consisting of 100% Independent Directors (100% non- promoter/ non-executive) |
| | ✓ Statutory Auditors : M/s. Shah Dhandharia & Co. LLP |
| | ✓ Risk Management Committee in place with 50% Independent Directors ✓ Sub-Committees of Risk Management Committee with 67% independent directors: |
| Risk Management | Mergers & Acquisitions Committee |
| | Legal, Regulatory & Tax Committee Commodity Price Risk Committee |
| | Reputation Risk Committee |
| | Detailed Policy in place for Related Party Transactions (RPT) to ensure all RPTs are on 'arm's length' basis |
| Related Party Transactions | ✓ All RPTs are reviewed by the Audit Committee and are duly disclosed in the annual report |
| | ✓ All RPTs beyond statutory thresholds require shareholder approval by way of ordinary resolution. |
| Stakeholders Relationship | Stakeholders Relationship Committee in place with 75% Independent Directors |
| Anti Corruption and | ✓ Anti Corruption and Anti Bribery policy in place with Zero tolerance of Bribery and Corruption. |
| Anti Bribery & Code of Conduct | ✓ Code Of Conduct For Board Of Directors And Senior Management in place. |
| | ✓ Insider Trading Code in Place |

ESG Governance Structure



Roles & Responsibilities of AEL Corp ESG Function

- ✓ Defining and setting ESG priorities for AEL.
- ✓ Development of ESG related policies, and procedures
- ✓ Support AEL BUs for developing transition plan to become operational net zero
- ✓ Capacity Building on ESG for businesses including training.
- ✓ Submit response to key ESG rating agencies such as DJSI and CDP and develop ESG & BRSR Report.
 - ESG target setting and monitoring performance

Roles & Responsibilities of BU ESG Team

- ✓ Create business-level ESG strategy, implementation and monitoring plan.
- ✓ Develop decarbonization strategy with an objective to become a Net Zero business
- ✓ Manage ESG related compliance obligations.
- Business specific ESG disclosures

Disclaimer



Certain statements made in this presentation may not be based on historical information or facts and may be "forward-looking statements," including those relating to general business plans and strategy of Adani Enterprises Limited ("AEL"), the future outlook and growth prospects, and future developments of the business and the competitive and regulatory environment, and statements which contain words or phrases such as 'will', 'expected to', etc., or similar expressions or variations of such expressions. Actual results may differ materially from these forward-looking statements due to number of factors, including future changes or developments in their business, their competitive environment, their ability to implement their strategies and initiatives and respond to technological changes and political, economic, regulatory and social conditions in India. This presentation does not constitute a prospectus, offering circular or offering memorandum or an offer, or a solicitation of any offer, to purchase or sell, any shares and should not be considered as a recommendation that any investor should subscribe for or purchase any of AEL's shares. Neither this presentation nor any other documentation or information (or any part thereof) delivered or supplied under or in relation to the shares shall be deemed to constitute an offer of or an invitation by or on behalf of AEL.

AEL, as such, makes no representation or warranty, express or implied, as to, and does not accept any responsibility or liability with respect to, the fairness, accuracy, completeness or correctness of any information or opinions contained herein. The information contained in this presentation, unless otherwise specified is only current as of the date of this presentation. AEL assumes no responsibility to publicly amend, modify or revise any forward-looking statements, based on any subsequent development, information or events, or otherwise. Unless otherwise stated in this document, the information contained herein is based on management information and estimates. The information contained herein is subject to change without notice and past performance is not indicative of future results. AEL may alter, modify or otherwise change in any manner the content of this presentation, without obligation to notify any person of such revision or changes.

No person is authorised to give any information or to make any representation not contained in and not consistent with this presentation and, if given or made, such information or representation must not be relied upon as having been authorised by or on behalf of AEL.

This presentation does not constitute an offer or invitation to purchase or subscribe for any securities in any jurisdiction, including the United States. No part of this presentation should form the basis of or be relied upon in connection with any investment decision or any contract or commitment to purchase or subscribe for any securities. None of our securities may be offered or sold in the United States, without registration under the U.S. Securities Act of 1933, as amended, or pursuant to an exemption from registration therefrom.

For Further info please contact:

MR. SAURABH SHAH

Deputy CFO – Adani Enterprises Ltd saurabh.shah1@adani.com +91 79 2555 5266

MR. MANAN VAKHARIA

Investor Relations
mananj.vakharia@adani.com
+91 79 2555 6140

Thank You