



10th February, 2020

The National Stock Exchange of India Limited Exchange Plaza, 5th Floor Plot No. C/1, G Block Bandra Kurla Complex Bandra (E)

Mumbai- 400 051

NSE Symbol: HAVELLS

BSE Limited
Phiroze Jeejeebhoy Towers
Dalal Street
Mumbai- 400 001

Scrip Code: 517354

Sub: Intimation of Schedule of Analyst Meet

Dear Sir,

In terms of Regulation 30 and other applicable provisions of the SEBI (Listing Obligations and Disclosure Requirements) Regulations, 2015 read with corresponding circulars and notifications issued thereunder, it is hereby informed that the management of the Company, Havells India Limited, shall be participating in the Investor Conferences, scheduled as follows:-

1. Name of the Organizer: IIFL Institutional Equities

Place: Mumbai

Date: 11th February, 2020

2. Name of the Organizer: Edelweiss Securities Limited

Place: Mumbai

Date: 12th February, 2020

3. Name of the Organizer: Kotak Securities Limited

Place: Mumbai

Date: 17th February, 2020

Also enclosed is a copy of the Investor Presentation which would be used in the above conferences.

This is for your information and records.

Thanking you.

Yours faithfully,

for Havells India Limited

(Sanjay Kumar Gupta) Company Secretary

Encl: as above







HAVELLS INDIA LTD.

GSTIN: 09AAACH0351E1Z3

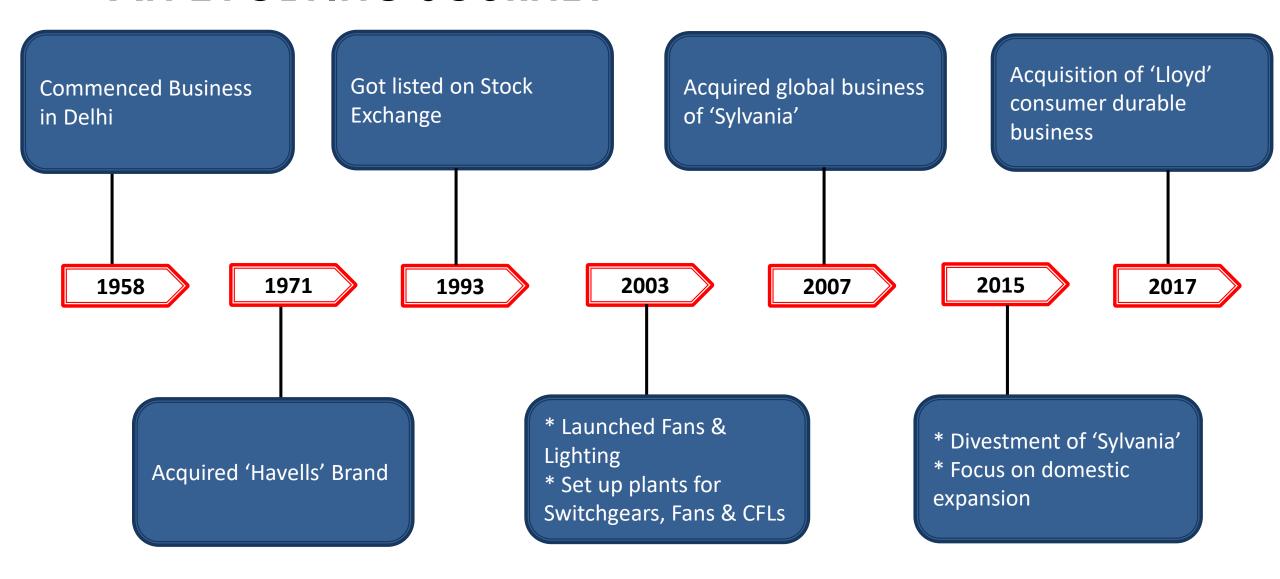
Corporate Office: QRG Towers, 2D, Sector 126, Expressway, Noida - 201304, U.P (INDIA)
Tel: +91-120-3331000, Fax: +91-120-3332000
E-mail: marketing@havells.com, www.havells.com
Registered Office: 904, 9th Floor, Surya Kiran Building,
K.G. Marg, Connaught Place, New Delhi - 110001. (INDIA)
Consumer Care No.:
1800 103 1313, 1800 11 0303 (All Connections), 011-4166 0303 (Landline)
CIN: L31900DL1983PLC016304





HAVELLS INDIA LIMITED February 2020

AN EVOLVING JOURNEY





KEY MILESTONES

- > Leverage channel by expanding product portfolio
 - ✓ Industrial to a consumer company
- Manufacturing
 - ✓ Large scale manufacturing with high standards of quality assurance
 - ✓ ~90% in-house
- National Advertising and uniform discounting
 - ✓ Disproportionate ad spend on 'non-consumer' products
- Mass to 'mass premium'
 - ✓ Steady premiumisation
- Acquisition of Sylvania and pragmatic exit
 - ✓ Changing industry dynamics and capital allocation
- Lloyd Acquisition
 - ✓ Entry into high potential Large Consumer Durables
 - ✓ Aligned with 'Deeper into Homes'





















CONSISTENT DELIVERY



Market capitalization





GROWTH WITH RESPONSIBILTY

Havells Mid-Day Meals Program



Serving 60,000+ students daily

Sanitation



Built over 4,400 biotoilets in 450+ schools

DOW JONES SUSTAINABILITY INDEX-2019

Overall Ranking								
Rank	Company							
1	Signify NV							
2	Prysmian SpA							
3	Schneider Electric SE							
4	Osram Licht AG							
5	Legrand SA							
6	Havells India Limited							

Ranked 6th globally in the **Electrical Components & Equipment** Industry



Tree plantation: 6.5 lacs tree of area

SUSTAINABILITY



planted covering ~260 hectares 10 of 13 manufacturing plants from FY16 to FY19 are zero water discharge



Energy intensity reduced by 41%



94% of waste recycled / reused



GHG emission intensity reduced by **40% from FY16 to**

BENCHMARKING WITH THE BEST CORPORATE AND SHAREHOLDERS GOVERNANCE

Committed to high standards of corporate governance, rated
CGR 2+ by CARE

> Well experienced and diversified professional Board

> Promoters- single business focus

> Transparent and detailed communication to shareholders



PRUDENT FINANCIAL MANAGEMENT

Capital allocation strategy:

- > Investing in organic growth
- Open to value-creating acquisition with brand and distribution focus
- > Return to shareholder
 - Consistent dividend payout of ~43%
 - Returned Rs. 16 billion to shareholders in last 5 years as dividend

Maintaining investment grade Balance Sheet:

- Lean balance sheet accommodating growth and acquisition
- Net cash positive
- Rated AAA for long-term facilities and A1+ for short-term facilities by CARE



MOVING AHEAD



DEEPER INTO HOMES




WIDEST CONSUMER OFFERING

Electricals


Industry size: ~ Rs. 45,000 cr. CAGR (2019-25): ~12%

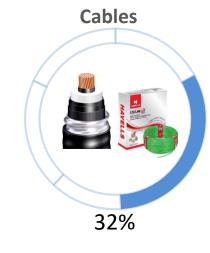
Home Appliances
Industry size: ~ Rs. 70,000 cr.
CAGR (2019-25): ~15%



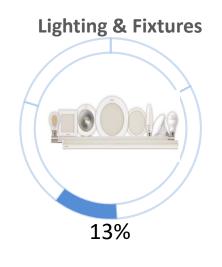
SEGMENTS

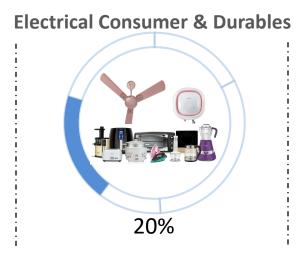
Revenue Mix (FY19)

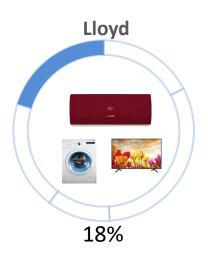




Cables





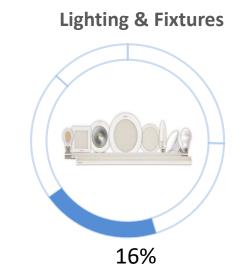


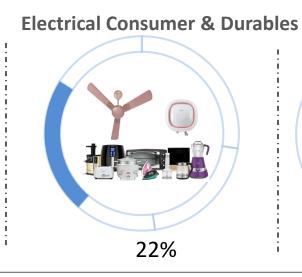
Contribution Margin Mix (FY19)

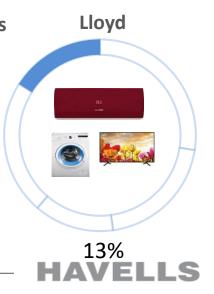
Switchgears

27%









MARKET SHARE: TOP 3 ACROSS CATEGORIES

		Product		Indicative Market Size (Rs. in crores)	Indicative Market Share	Indicative Rank	Organized Penetration Level	Peers
	tchgears	MCB Switches*		2,900	~18%	# 1-2	High	Legrand, Schneider
	Swir	Switches*		4,500	~12-13%	#3	Medium	Panasonic (Anchor), Legrand
	Cable	Domestic	to land	10,000	~16%	#3	Low	Finolex, Polycab
		Industrial		15,000	~10-11%	#3	Medium	Polycab, KEI
-	Lighting	Lighting & Fixtures		10,000	~12-15%	# 2-4	Medium	Philips, Wipro, Crompton
	9	Fans		7,500	~19%	# 2	High	Crompton, Usha, Orient
		Water Heaters		1,700	~19%	#1	Medium	Racold, AO Smith
		Other Appliances		5,000	~6%	#3-4	Medium	Philips, Bajaj
	* Mo	odular plate switches						- HAVELLS

RECENT TRENDS AND OUR RESPONSE

EXTERNAL HEADWINDS

- > Economic activities remained soft
- Multi-year low GDP growth rate
- Persistent Liquidity issues faced by trade
- Weakness in investment and consumption sentiment
- Sluggish activity in construction and capital goods sector

INTERNAL INITIATIVES

- > Aggressive channel expansion
- > Cost rationalisation
- Venturing in semi-urban and rural markets
- Exploring export opportunities- new markets and products
- Continued investment in Research & Development and production capacities



KEY LEVERS

Distribution

Product extension and expansion


Digitization

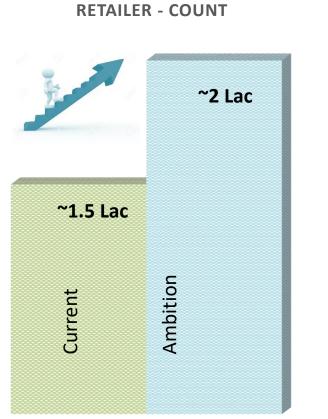
Research & Development

DISTRIBUTION: DEEPER PENETRATION

Proximity to Consumer

TOWN PENETRATION – 25K ABOVE POPULATION





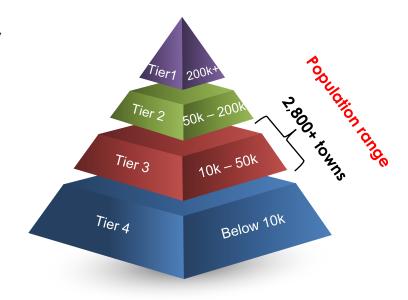
~9,500
Direct Dealers

~150,000 Retailers


~250,000 Electricians

DISTRIBUTION: RURAL- UNTAPPED OPPORTUNITY

- > Opportunity to tap demand created by improved electricity penetration in semi-urban territories
- ➤ Identified 2,800+ towns with population range of 10K-50K, covered 1,800 towns by now
- Catering through basic products like switches, MCBs, Lighting and Wires
- > Plan to expand product offering



Present portfolio for semi-urban / rural markets







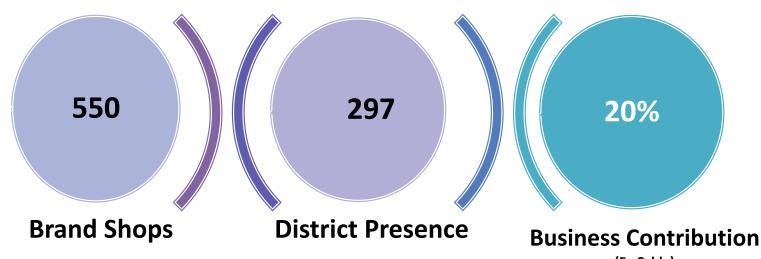


DISTRIBUTION: MULTI CHANNEL

- > Grow inclusively:
 - ✓ MBOs
 - ✓ Brand stores
 - ✓ Organized retail chains
 - ✓ Canteen Stores
 - ✓ Projects & Enterprise Business
 - ✓ E-commerce



Largest Brand Shop channel in electrical industry





HAVELLS

CONSISTENT NEW PRODUCT INTRODUCTIONS

2012: Water Heaters





2016: Air Coolers





2017: Water Purification and Personal Grooming







SERVED WITH REGULAR FRESH LAUNCHES



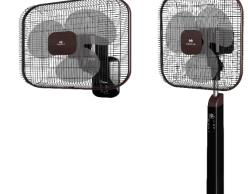
Stealth Underlight Ceiling Fan: Silent and Dust Free



Mixer Grinder Sonido I: Low noise with digital display



Oil Filled Radiator



Aindrila: India's first pedestal and wall fan with square guard and embedded LED Lighting



Digiplus Alkaline: 100% RO & UV



Lloyd Grande': Heavy-Duty AC



DIGITIZATION: SALES PROCESS

Distribution Management System (DMS)

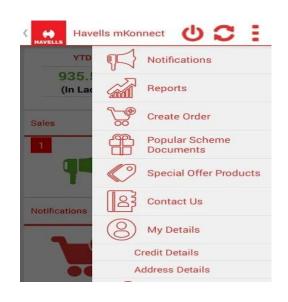
- Mini ERP solution for dealers
- ➤ Helps real-time monitoring of payables, settlement of schemes, better inventory management, ensuring 'Peace of Mind' to channel partners



- Mobile-based two-way communication platform
- ➤ Enabling dealers and distributors to place orders from the ease of their shops, this has ben effective in creating 80% of revenue being booked through this portal



- Digital platform for retailers, 150K+ retailers registered with Company
- > Features includes instant redemption of points, DBT, real-time infoundates etc.







DIGITIZATION: SALES PROCESS

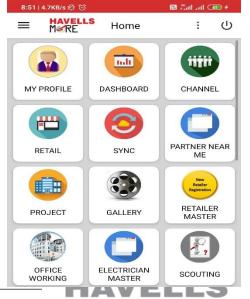


- Mobile-app based electrician loyalty program, 80K+ registered electricians
- Incentivizing through direct bank transfer with access to pricelist, transaction history and details of applicable schemes



- In-house developed mobile application making sales force more informed and effective
- Facilitates geo-tagging of sales team and retailer registration enabling 360-degree channel visibility





RESEARCH AND DEVELOPMENT

IOT Smart Homes

Trend Setter

(2015 onwards)



Develop solutions



First Mover

Self development from ground zero (2000-2015)

Fast Follower

JVs and alliances (upto 1990s)

- > Fast catcher to thought leadership
- > R&D spend to increase from 1% to 3% of net revenue
- > Intelligent hardware, embedded software
- > Products to solution

Maturity



Time

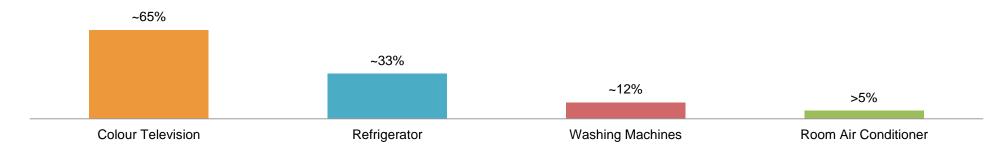
LLOYD

A full stack consumer appliances play



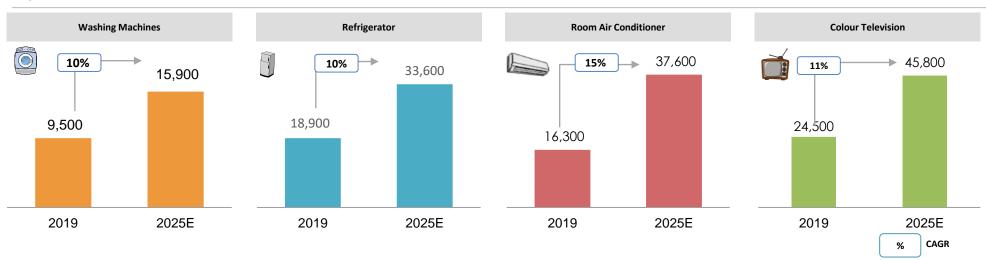
HIGH GROWTH POTENTIAL INDUSTRY

Low Penetration



• Each Product Group Expected To Grow At Double Digit

INR Cr

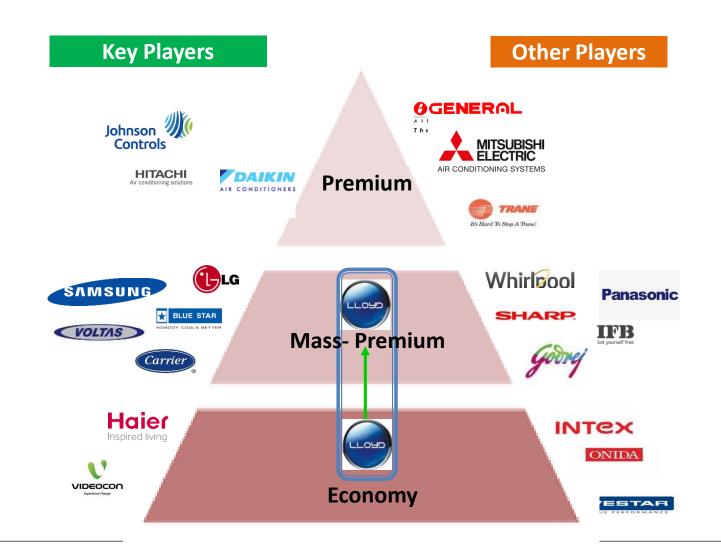


Source: CEAMA and Frost and Sullivan



MASS PREMIUM POSITIONING

Air Conditioner Market in India





LLOYD WELL PLACED IN CONSUMER DURABLES MARKET



FY19 Gross sales of c.INR 2,000 Cr



Comprehensive product portfolio



600+

Service centers pan India



Gained 10% share in AC segment of India in ~ 7 years



Innovative and aggressive in brand building initiatives, created a strong connect



6 decades

of brand vintage in AC segment



Among top three AC players in the country



10,000+ Display points pan India



Presence across 450+ cities



LLOYD: JOURNEY SO FAR

- ➤ Since Lloyd acquisition in 2017, there have been structural improvements in business amidst significant industry disruptions
- > The industry turned fiercely competitive, led by price erosion by leading players in the market
- ➤ Lloyd, in midst of transition, was adversely impacted by increase in costs higher import duty, adverse forex fluctuations and higher marketing & advertising costs
- > The resultant price increase by Lloyd, led to moderation in volumes
- ➤ Lloyd has, however, managed to improve brand imagery, expanded distribution network, reduced forex exposure through AC plant commissioning, and is proliferating product range with washing machines and refrigerators

Lloyd AC Plant



1,000+ retailers visited AC plant in Dec-19





LLOYD: GOING FORWARD

- > Continue the journey of taking the brand from Mass to Mass Premium positioning
- Leverage own AC production to strengthen offering, improved quality with better cost management
- Reinforce presence through leading MFR and RR chains and leveraging Havells' association
- Nurture newer categories like Washing Machines and Refrigerators to become a comprehensive consumer durable brand
- > Focus on improving margins, to build a growing, sustainable and profitable business



FINANCIALS

STANDALONE FINANCIALS

Financial highlights in millions of Rupee

	EV17	FY18	EV10	OAA EVOO
	FY17	FIIO	FY19	9M FY20
Net Revenue	61,353	81,385	100,576	72,122
Growth %	14%	33%**	24%**	(1%)
EBIDTA %	13.4%	12.9%	11.9%	10.8%
PBT % before exceptions	13.5%	12.3%	11.5%	9.7%
PAT% before exceptions*	9.7%	8.6%	7.9%	7.7%
CAPEX (incl. intangibles)	2,386	15,888	5,009	3,336
ROCE %	27%	30%	30%	26%
Net Worth	32,736	37,392	42,425	44,789
Net Working Capital	5,274	3,131	7,625	8,814
Cash & Bank	19,375	15,262	12,848	11,524

^{*} PAT for FY18 and FY17 was 8.8% in both years including exceptional items



^{**} Ex-Lloyd excise adjusted growth in FY18, FY19 and 9M FY20 was 13%, 23% and 2% respectively

AWARDS AND ACCOLADES

RECENT RECOGNITIONS



Dun & Bradstreet's 'Best Corporate in the Electrical Sector' Award



Forbes 'Entrepreneur of the Year Award' 2019



PHD Chamber: Good Corporate Citizen
Award for Social Welfare 2019



Business Today: Best CEO Award in 'Consumer Durables Category'

SUMMARY

- India represents large untapped opportunity with lower penetration, higher unorganized sector & growing electrification
- Havells preparing for future with constant products expansion, deepening market reach
 & brand reinforcement
- > Organic leverage with opportunistic acquisition to drive growth
- > Strengthening management bandwidth to lead ambitious growth plan
- > Native business acumen, market connect and ethics remain core values



