

Corporate Presentation
March 2024

Contents

- **Global Tile Industry**
- **Indian Tile Industry**
- Kajaria Ceramics overview
- **Financials**
- **Shareholding Pattern**

Global Tile Industry in CY22: Energy crisis impacts global trade

- CY22 saw a steep increase in global energy prices following Russia's invasion of Ukraine which impacted the global tile trade.
- Global tile production fell by 9.7% to 16,762 MSM with China's production falling by 17.5% (accounting for majority of the global production fall).
- Global tile consumption dropped by 10.9% to 16,377 MSM with China and Brazil witnessing an 18%+ decline.
- Global tile exports declined by 8.1% to 2,770 MSM with Turkey and Poland witnessing higher fall in exports.

India however maintained its position as the world's second largest tile producer and consumer, and third largest exporter in CY22.

India becoming an inevitable production hub for global exports

- India has already become the lowest cost producer in the world.
- India's export pricing is the cheapest among the top exporting countries in the world.
- India exports grew 25% to approx. Rs 16,000 crore in FY23 as compared to Rs 12,750 crore in FY22.
- India exports accounted for 15%+ of the world's total tile exports.

If the current trend of India's tile exports continues, India may inch towards becoming the world's largest tile exporter in volume terms by FY25.

Indian Domestic Tile Industry – Branded players taking market share

- Size of Indian Tile Industry (including exports) stood at Rs 58,500 crore in FY23.
- Domestic tile industry grew by 5-6% in FY23, reaching a size of Rs 42,500 crore.
- The single mid-digit industry growth was largely driven by higher prices emanating from sharp increase in gas prices and high inflationary environment.
- While domestic tile volume remained flat in FY23, branded players continued to gain market share from unbranded players.

The increasing outperformance by branded players is largely driven by GST resulting in trade increasingly moving towards the formalcy route.



Kajaria Ceramics - Overview

'Kajaria' is the largest manufacturer of ceramic/vitrified tiles in India and the 8th largest in the world. It has an annual manufacturing capacity of 86.47 MSM presently, distributed across seven tile plants - one at Sikandrabad (UP), one at Gailpur (Rajasthan), one at Malootana (Rajasthan), two at Morbi (Gujarat), one at Srikalahasti (Andhra Pradesh) and one at Balanagar (Telangana).

Our Journey - No 1 Tile Company in India and 8th Largest in World

- > Started production in Aug 1988 at **Sikandrabad (UP)** with 1 MSM p.a of ceramic floor tiles.
- Current Capacity: 11.40 MSM p.a. of glazed vitrified tiles.
- Commissioned 2nd plant in March 1998 at **Gailpur (Rajasthan)** with a capacity of 6 MSM p.a.
- > Current total capacity is 40.42 MSM p.a. out of which ceramic wall and floor tiles is 31.32 MSM and glazed vitrified tiles is 9.10 MSM.
- Commissioned 3rd plant in Jan 2016 at **Malootana (Rajasthan)** with a capacity of 6.50 MSM p.a. of polished vitrified tiles.
- ➤ Commissioned 4th Plant in Sep 2019 at **Srikalahasti (Andhra Pradesh)** with capacity of 5 MSM p.a. of glazed vitrified tiles.
- ➤ Commissioned another unit at Srikalahasti with a capacity of 3.80 MSM p.a. of value added glazed vitrified tiles in May 2022.
- Current total capacity: 8.80 MSM p.a. of glazed vitrified tiles

Subsidiaries - Tiles:

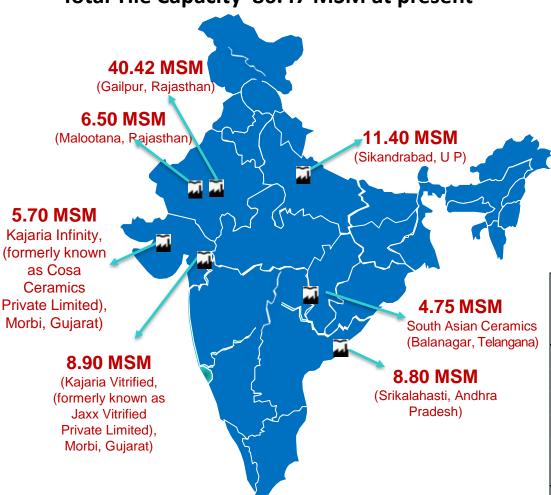
- ➤ 2012: **Kajaria Vitrified** (formerly known as Jaxx Vatified Pvt Ltd) (95% stake), Morbi (Gujarat) : Current Capacity : 8.90 MSM p.a. polished vitrified tiles
- > 2012: **Kajaria Infinity** (formerly known as Cosa Ceramics Pvt Ltd) (77% stake), Morbi (Gujarat) Current Capacity: 5.70 MSM p.a. of glazed vitrified tiles
- ➤ 2022: **South Asian Ceramics** (51% stake), Balanagar, (Telangana) Current Capacity: 4.75 MSM p.a. ceramic wall & floor tiles



Geographical Spread of the Production Capacity

ASSET OVERVIEW

Total Tile Capacity 86.47 MSM at present



	Production Capacity (MSM)							
Plant	Ceramic Wall & Floor Tiles	Polished Vitrified Tiles	Glazed Vitrified Tiles	Total				
1. Sikandrabad (UP)	1		11.40	11.40				
2. Gailpur (Rajasthan)	31.32	-	9.10	40.42				
3. Malootana (Rajasthan)	-	6.50	-	6.50				
4. Morbi (Gujarat)		8.90	5.70	14.60				
5. Srikalahasti (AP)			8.80	8.80				
6. Balanagrar (Telangana)	4.75			4.75				
Total	36.07	15.40	35.00	86.47				



Tile Manufacturing Facilities – Own Plants



Gailpur, Rajasthan



Sikandrabad, UP



Malootana, Rajasthan



Srikalahasti, AP



Tile Manufacturing Facilities - Subsidiaries Plants



Kajaria Vitrified, Gujarat (formerly known as Jaxx Vatified Pvt Ltd)



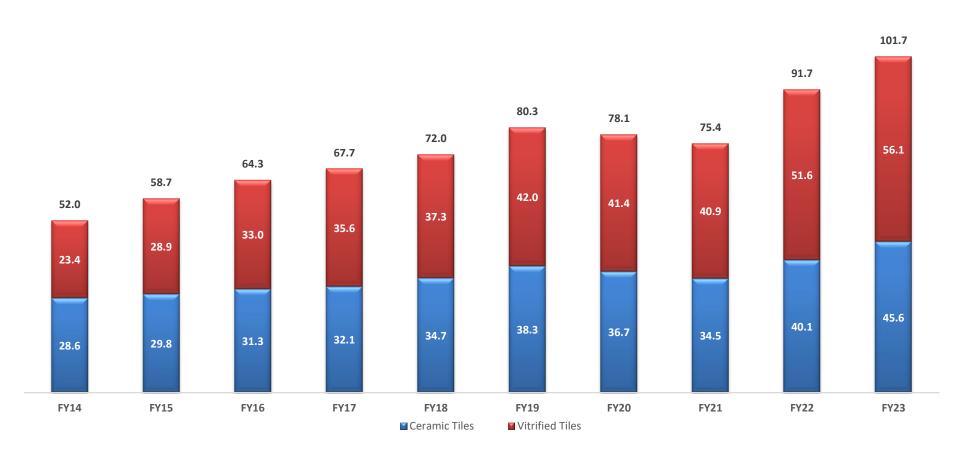
South Asian Ceramics, Telangana



Kajaria Infinity, Gujarat (formerly known as Cosa Ceramics Pvt Ltd)



Tile sales growth (msm per annum)





Expansions on card

Kerrovit Global Pvt. Ltd. (Gujarat) Α.

The Board in its meeting held on 21st January 2022, had considered that Kajaria Bathware Pvt Ltd (KBPL) to invest upto ₹80 crores in Kerovit Global Pvt Ltd (KGPL) to make it a WoS and to set up a sanitaryware manufacturing facility having production capacity of 6 lacs pcs p.a. in the state of Gujarat. This expansion is expected to be completed by March 2024.

В. **Investment in Nepal.**

The Board in its meeting held on 25th March, 2023, had approved putting up a 5.1 MSM capacity plant at a project cost of ₹ 181.49 crore in Nepal, on 50:50 joint venture basis between the Company and various individuals affiliated with Ramesh Corp, Nepal.



AT YOUR NEAREST:

Our Brand Ambassadors

Akshay Kumar and Ranveer Singh

Advertisement - Focused and Strategic





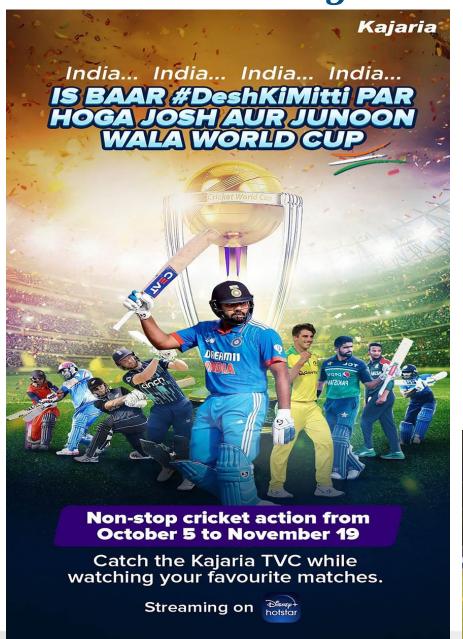
Airport Branding More than 30 Airports Pan India

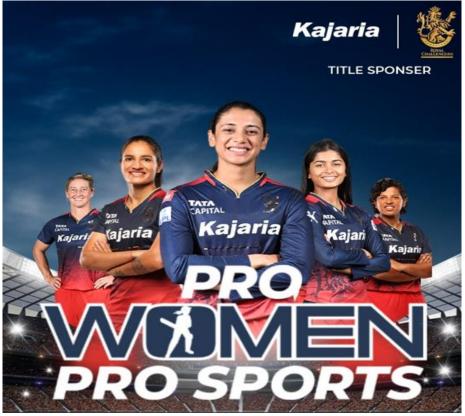






Branding In Cricket Tournaments







Distribution Network

Strong and loyal dealers all over the country







1,840 Operative Dealers







Kajaria

Tiles display at dealers' showrooms













Diversification - Bathware

Kajaria Bathware is a subsidiary of Kajaria Ceramics Ltd with 85% stake, and remaining i 15% stake owned by Aravali Investment Holdings, Mauritius, a wholly-owned subsidiary of WestBridge Crossover Fund, LLC.



'Kerovit' Brand Ambassador **Ranveer Singh**

Sanitaryware : The plant is situated at Morbi (Gujarat) with production capacity of 7.50 lakh pieces p.a.



Faucet: This plant is situated at Gailpur (Rajasthan) with production capacity of 1.00 million pieces p.a. Capacity has been Increased to 1.60 million pieces w.e.f. March 23.

Manufacturing Facilities - Bathware Plants



Sanitaryware, Gujarat



Faucet Plant, Rajasthan

Diversification - Plywood & Laminates

Kajaria Plywood Pvt. Ltd. - a wholly owned subsidiary of Kajaria Ceramics Limited offering wood panel products under the brand of KajariaPLY.



PLYWOOD: This product is manufactured using selective hardwood species (incl. Gurjan) along with Glued Core Protection technology in both BWP & MR grades.



BLOCKBOARD: This product comes with pinewood construction and hardwood veneers along with Glued Core Protection technology in both BWP & MR grades.

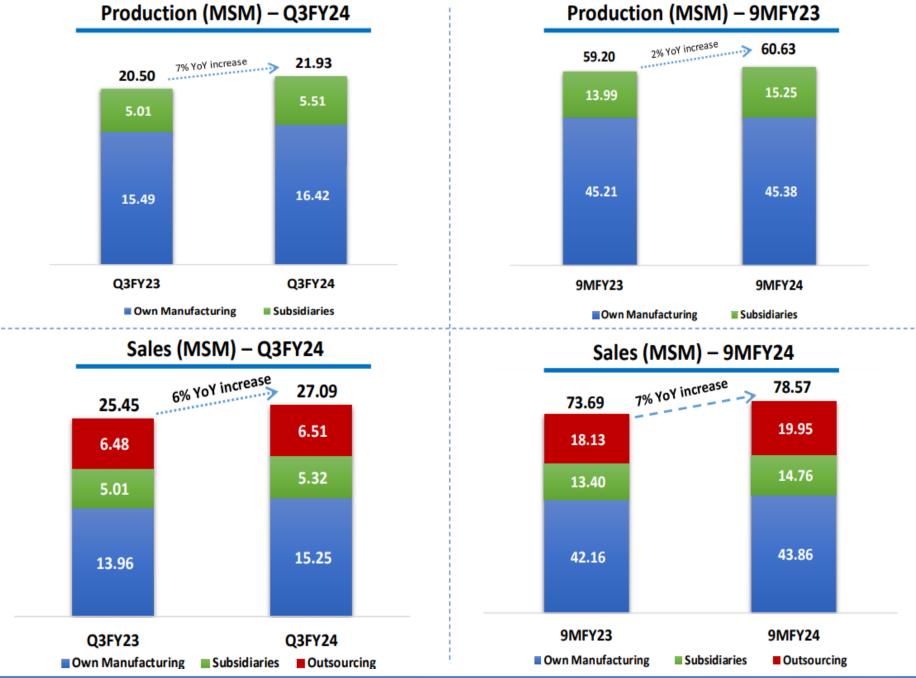


FLUSH DOOR: This product is available in both Pinewood & Hardwood construction and comes with unmatchable industry-first warranty coverage.

'Kajaria Ply' Brand Ambassador Ranveer Singh







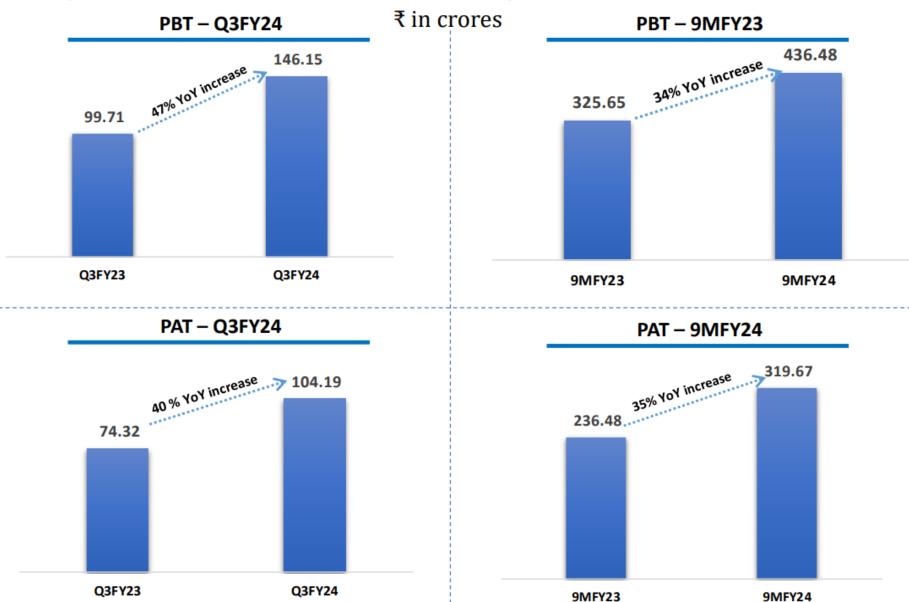


₹ in crores



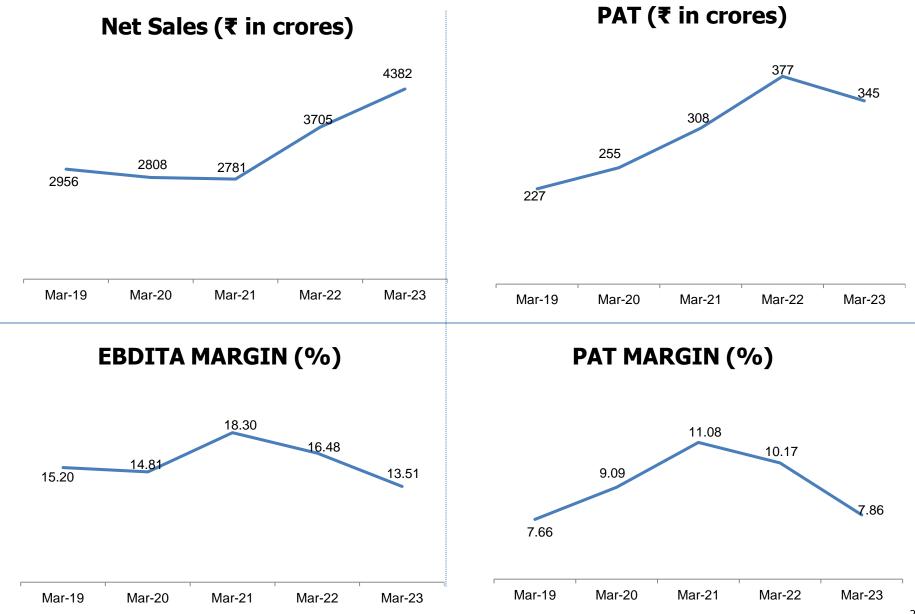


Profitability - Quarterly and Half-yearly (Consolidated)



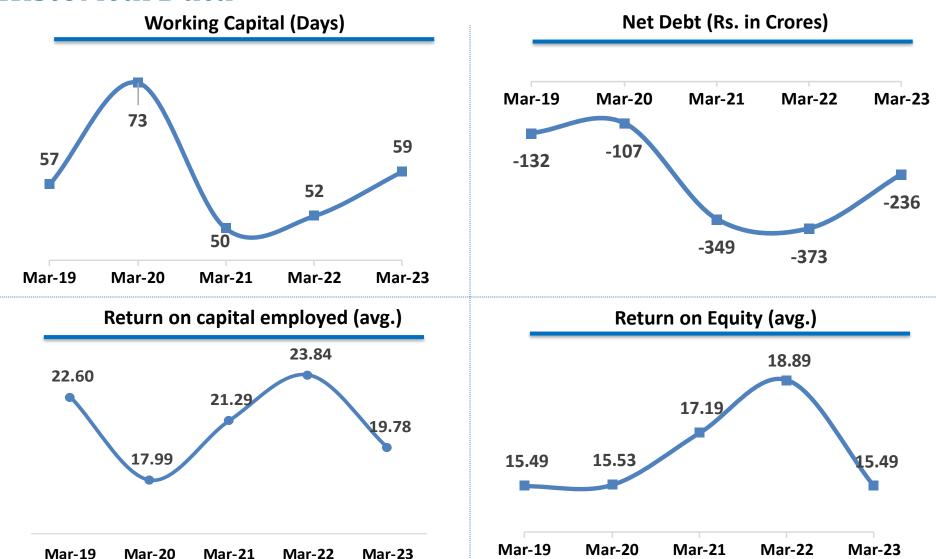


Historical Data





Historical Data



- Working capital days excludes capex creditors, capital advances and cash, cash equivalent & bank balance.
- For calculation of Mar-21 working capital days, only Q2, Q3 and Q4 FY21 sale has been considered



Financial Highlights

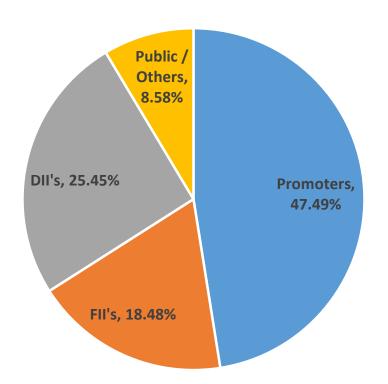
₹ in crores

	Q3 FY24		Q3 FY23		Growth		9M FY24		9M FY23		Growth	
	Standalone	Consolidated										
Net Sales	1,024.27	1,151.75	986.47	1,091.13	4%	6%	2,998.91	3,337.60	2,880.05	3,177.11	4%	5%
EBITDA	143.61	178.77	116.84	133.07	23%	34%	426.21	527.69	371.82	416.07	15%	27%
EBITDA MARGIN	14.02%	15.52%	11.84%	12.20%			14.21%	15.81%	12.91%	13.10%		
Other Income	16.50	11.27	12.69	7.48	30%	51%	44.29	28.80	37.25	23.20	19%	24%
Depreciation	29.68	38.91	23.39	32.53	27%	20%	78.75	105.50	67.88	98.54	16%	7%
Finance costs	2.22	4.98	4.45	8.31	-50%	-40%	6.17	14.51	7.36	15.08	-16%	-4%
Profit before Share of loss from JV, exceptional items, and Tax	128.21	146.15	101.69	99.71	26%	47%	385.58	436.48	333.83	325.65	16%	34%
Share of loss from Joint Venture	-	(0.30)	-	-			-	(0.50)	-	-		
PBT before Exceptional	128.21	145.85	101.69	99.71	26%	46%	385.58	435.98	333.83	325.65	16%	34%
Exceptional Items - loss (gain)	-	-	-	-			-	-	-	(3.66)		
PBT	128.21	145.85	101.69	99.71	26%	46%	385.58	435.98	333.83	321.99	16%	35%
Tax Expense	33.25	37.89	26.05	26.05	28%	45%	99.36	108.09	85.68	86.48	16%	25%
PAT before Minority	94.96	107.96	75.64	73.66	26%	47%	286.22	327.89	248.15	235.51	15%	39%
Minority Interest	-	3.77	-	(0.66)			-	8.22	-	(0.97)		
PAT after Minority	94.96	104.19	75.64	74.32	26%	40%	286.22	319.67	248.15	236.48	15%	35%
Cash Profit	124.64	143.10	99.03	106.85	26%	34%	364.97	425.17	316.03	335.02	15%	27%
Equity Share Capital	15.93	15.93	15.92	15.92			15.93	15.93	15.92	15.92		
EPS (Basic) (Rs.)	5.96	6.54	4.75	4.67	26%	40%	17.97	20.07	15.58	14.85	15%	35%



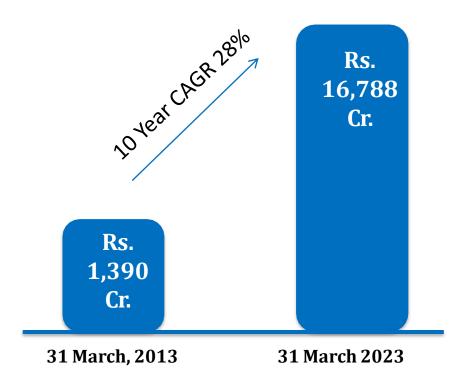
Shareholding Pattern

Equity Shares Outstanding – 159.25 millions
As on September 30, 2023



Value Creation

Market capitalization



About US

Kajaria Ceramics is the largest manufacturer of ceramic/vitrified tiles in India and the 8th* largest in the world. It has annual capacity of 86.47 mn. sq. meters presently, distributed across seven plants - one at Sikandrabad in Uttar Pradesh, one at Gailpur, one at Malootana in Rajasthan, two at Morbi in Gujarat, one at Srikalahasti in Andhra Pradesh and one at Balanagar in Telangana.

For further information, please visit www.kajariaceramics.com or contact:

Mr. Sanjeev Agarwal, CFO

+91 11 26946409 (Board),

+91 11 41064110 (Direct)

Email: sanjeev@kajariaceramics.com

Mr. Nehal Shah, DVP Strategy & Investor Relation

+91 11 26946409 (Board),

+91 11 40946553 (Direct)

Email: nehalshah@kajariaceramics.com

Disclaimer: Certain Statements in this document may be forward-looking within the meaning of applicable laws and regulations. And actual results might differ substantially from those expressed or implied. Such statements are subject to certain risks and uncertainties like regulatory changes, local political or economic developments, technological risks, and many other factors could cause our actual results to differ. Kajaria Ceramics Limited will not be in any way responsible for any action taken based on such statements.

* As per Ceramic World Review

