

Schaeffler India Limited · Pune · Maharashtra

BSE Limited

Phiroze Jeejeebhoy Towers,
Dalal Street,
Mumbai-400001

Company Code: 505790

National Stock Exchange of India Limited

Exchange Plaza, C – 1, Block G,
Bandra-Kurla Complex, Bandra (E),
Mumbai-400051

Company Code: SCHAEFFLER

Sub: Investor Presentation

29/10/2021

Dear Sirs,

Phone: +91 8669613701

Pursuant to Regulation 30 of the Securities and Exchange Board of India (Listing Obligations and Disclosure Requirements) Regulations, 2015, we enclose herewith Investor Presentation on Financial Results of the Company for the quarter ended September 30, 2021.

Kindly take the same on your record.

Thanking you.

Yours faithfully,

For **Schaeffler India Limited**



Ashish Tiwari,

VP - Legal & Company Secretary

Encl.: As above



If you see red, or once in a while yellow, blue or black: think of green. Green makes the difference. We pioneer motion

Schaeffler India Limited Investor Presentation - Q3/9M 2021

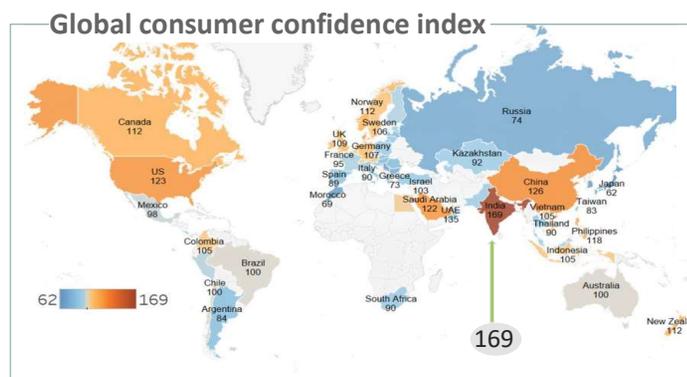
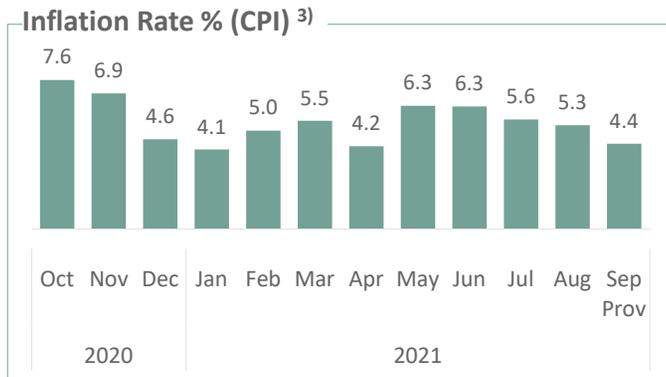
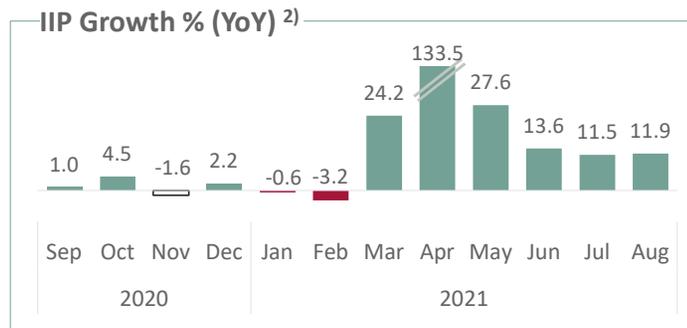
October 29, 2021

We pioneer motion

Agenda

- 1 Industry & economy**
- 2 Q3 / 9M 2021 Highlights
- 3 Value creation for shareholders

Economy | Poised for growth



Key comments

- 1 GDP growth in YTD Jun-2021 is recorded at 9.3% and Q3 is projected at 7.2%.
- 2 IIP growth in FY22 Apr-Aug is registered at 25.1% compared to degrowth of 18% same period last year.
- 3 Softening of consumer food price index has compensated increase in fuel prices and thereby inflation is moderating.
- 4 Core industry growth in FY22 Apr-Aug is registered at 19.3% compared to degrowth of 17.3% same period last year.
- 5 India Lifts Global Consumer Confidence to a Record high of 115 in Q3 2021.

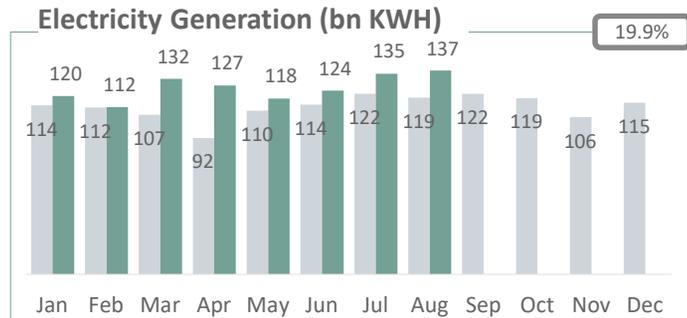
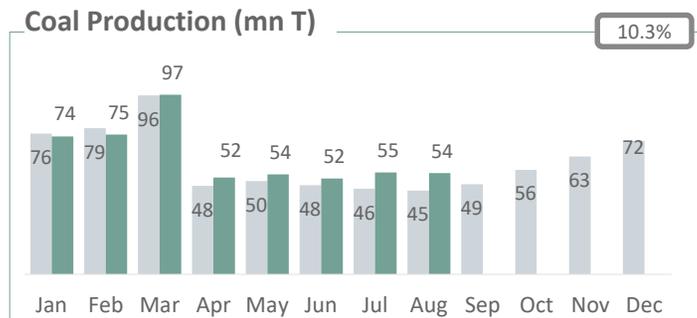
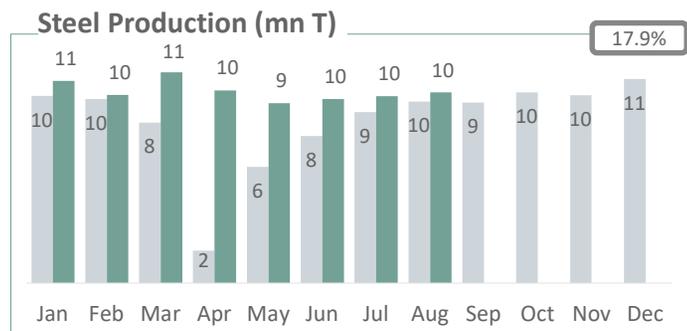
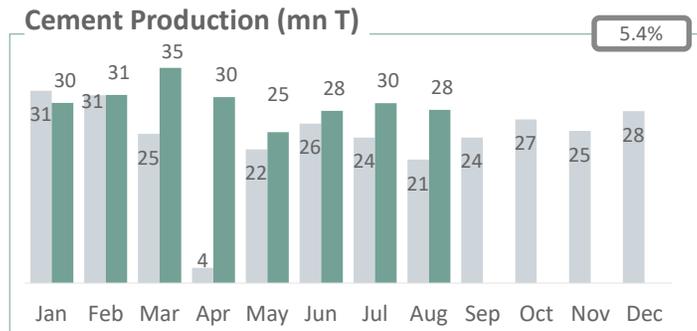
Note : Data is reinstated every quarter as per final reports released by authorities

Source of data :

- 1) Ministry of statistics GDP at constant prices 2011-12 series – data representation as per calendar year in above chart
- 2) Ministry of statistics IIP 2011-12 series
- 3) Reserve Bank of India – 2012 indexed to 100
- 4) Office of Economic advisor
- 5) The Conference Board – Global Consumer Confidence Survey. Oct 2021

Core sector performance | Growth momentum continues

2020 2021 Weight of sector within eight core sectors



Key comments

Overall core sector performance in Apr-Aug period is 19.3% compared to degrowth 17.3% same period last year

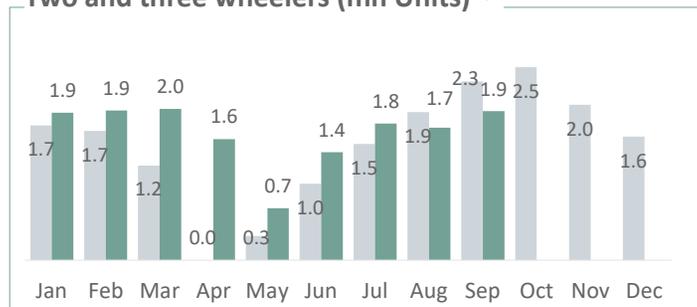
- 1 Cement : YTD production was 22.6% higher than the corresponding period of 2020
- 2 Steel : YTD production was 18.6% higher than 2020 average
- 3 Coal : YTD production was 5.7% higher than 2020 average
- 4 Electricity : YTD production was 11.6% higher than 2020 average.

Source of core sectors data: Office of Economic advisor

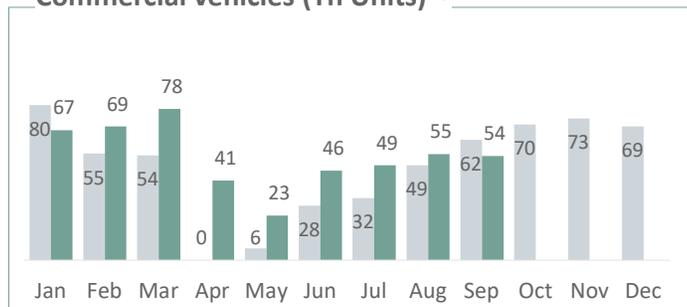
Automotive production | PV and Tractors well above pre-covid levels

2020 2021

Two and three wheelers (mn Units) ¹⁾



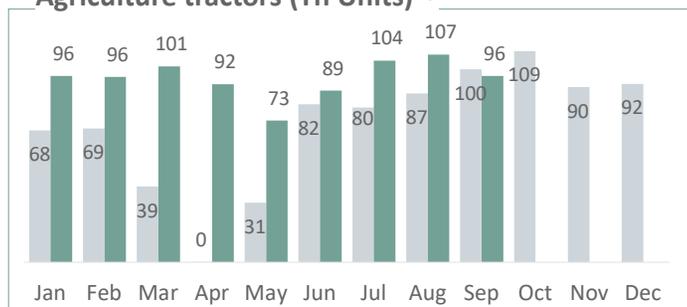
Commercial vehicles (Th Units) ¹⁾



Passenger vehicles (Th Units) ¹⁾



Agriculture tractors (Th Units) ²⁾



Key Comments

- PV and Tractors fairing better than 2019
- Semiconductor shortage has started impacting output
- PLI scheme to boost domestic manufacturing and attract large scale investment

Average monthly production

Th Units	2020	2021
TW	1476	1643
CV	48	53
PV	223	302
Trac	71	95

Source of data :
 1) SIAM : Society of Indian Automobile Manufacturers
 2) TMA : Tractor Manufacturers Association

Agenda

- 1 Industry & economy
- 2 **Q3 / 9M 2021 Highlights**
- 3 Value creation for shareholders

Q3 2021 | Continued growth momentum

Key Messages



Record revenue & profitability growth in Q3. Strong performance across all segments.



Sustained strong performance for four quarters in a row



Significant business wins in automotive and industrial space to consolidate on leadership position



Continued input cost pressure. Some headwinds due to chip shortages and supply chain challenges

Sales in Q3

32.7% vs Q3'20

20.7% vs Q2'21

14,876 mn INR

EBIT in Q3

56.5% vs Q3'20

38.2% vs Q2'21

2,216 mn INR

PAT in Q3

50.5% vs Q3'20

33.3% vs Q2'21

1,708 mn INR

FCF in Q3

-48.0% vs Q3'20

172.5% vs Q2'21

1,089 mn INR

Business developments Q3 | Key business wins

Automotive Technologies



Reliability and emission reduction

- 1 Key wins in CV and PV for DCT dampers and clutches for transmission solutions
- 2 Business win for Gen 3 wheel bearings for PV segment
- 3 Long term business win in engine segment for hydraulic rocker arms

Automotive Aftermarket



Increased market coverage

- 1 Increased penetration of FAG Universal Joint Cross
- 2 Introduction of high performance Lithium complex grease
- 3 Introduction of anti – freeze coolant for sub-zero temperature markets

Industrial

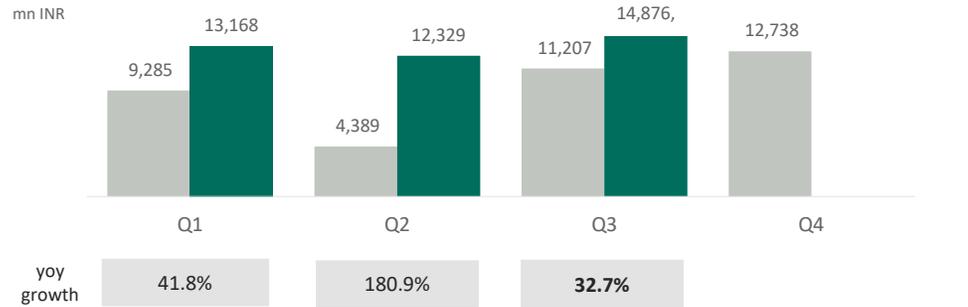


Precision and Efficiency

- 1 Breakthrough order for tractor segment for transmission application
- 2 Business win for high performance spindle bearings made with special alloy
- 3 Won orders for linear motion guides for a large machine tool manufacturer

Revenue from operations | Strong performance

Total revenue



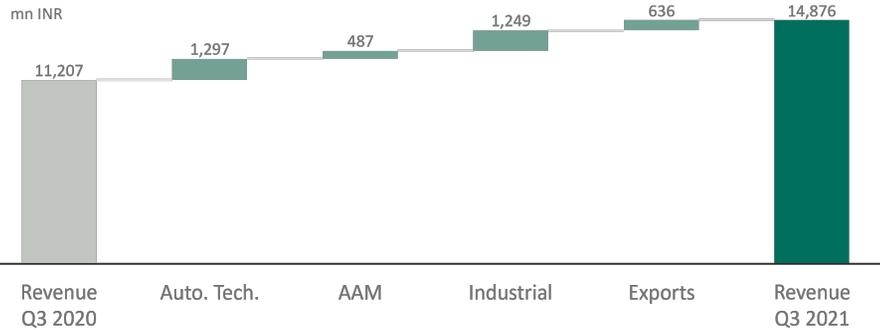
Key aspects

- Q3 sales out-performed the market in all business areas

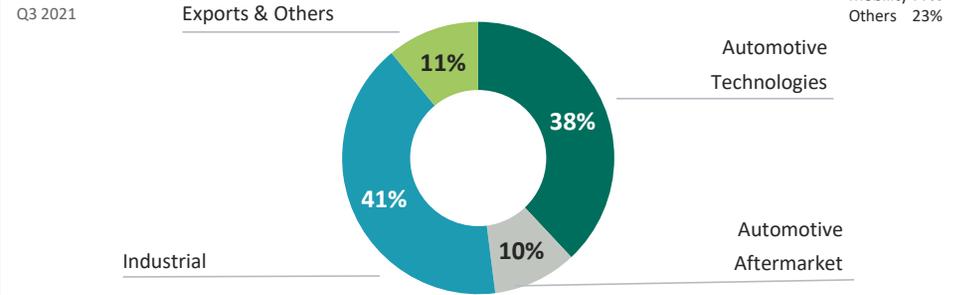
Growth	Q3 2021 vs Q2 2021	9M 2021 vs 9M 2020
Automotive Technologies	15.6%	74.7%
Automotive Aftermarket	50.1%	57.9%
Industrial	26.7%	48.9%
Exports & others	1.8%	75.9%

- Balanced business portfolio helped sustain the growth momentum
- All plants performing at normal capacity level

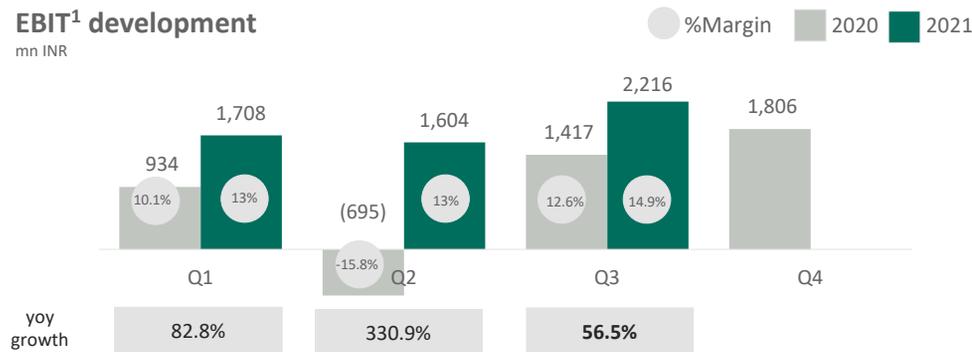
Revenue Bridge



Sales mix

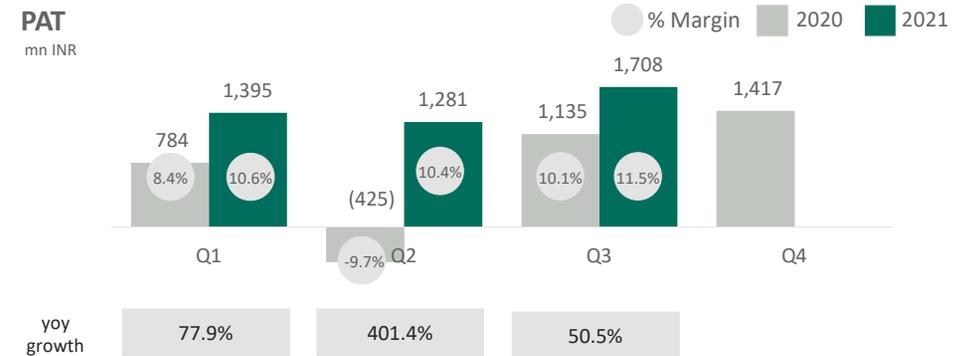
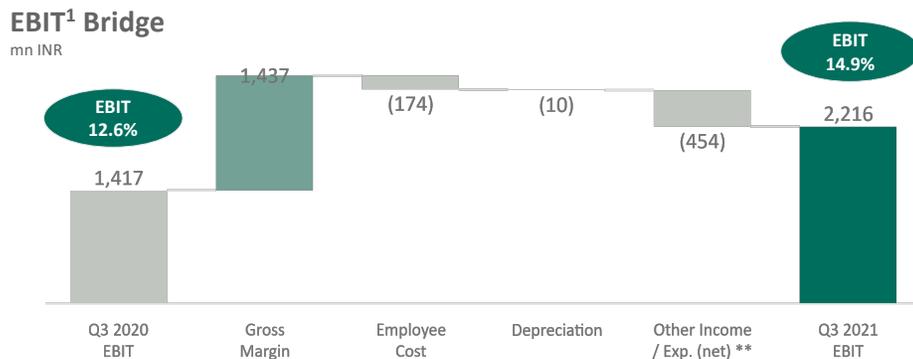


Earnings Quality | Significant improvement



Key aspects

- Strong revenue performance across segments, improved mix and countermeasures led to robust EBIT margin in Q3 2021
- Record PAT margin in Q3 2021



Gross margin : (Revenue from operations – Total Material cost)

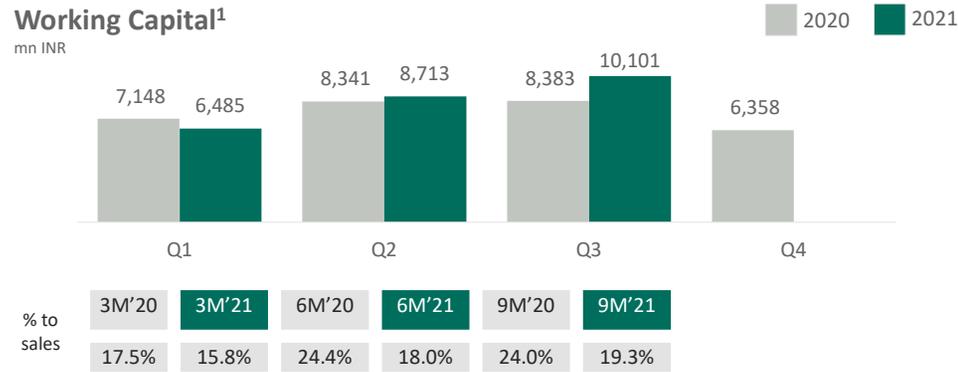
** Other Income/expenses does not include interest

¹ EBIT is before interest income (net) 79.9 mn INR (110.8 mn INR Q3/2020)

Working Capital, Capex | Continued focus

Working Capital¹

mn INR

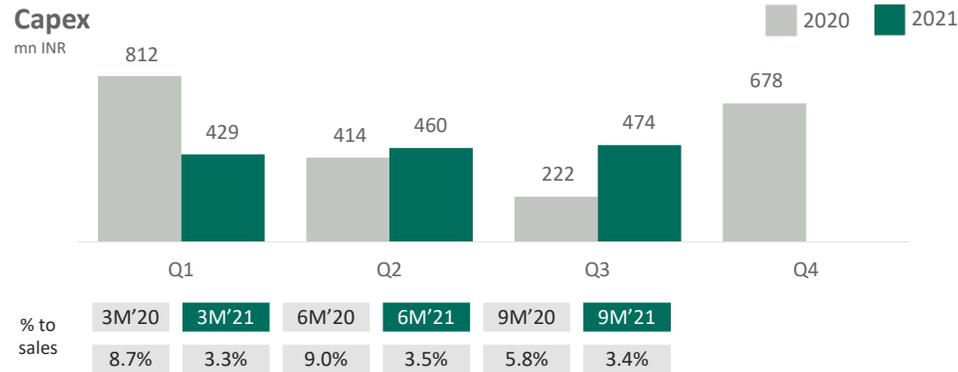


Key aspects

- Focused working capital management
- Judicious capex spending
- Improvement in Free Cash Flow

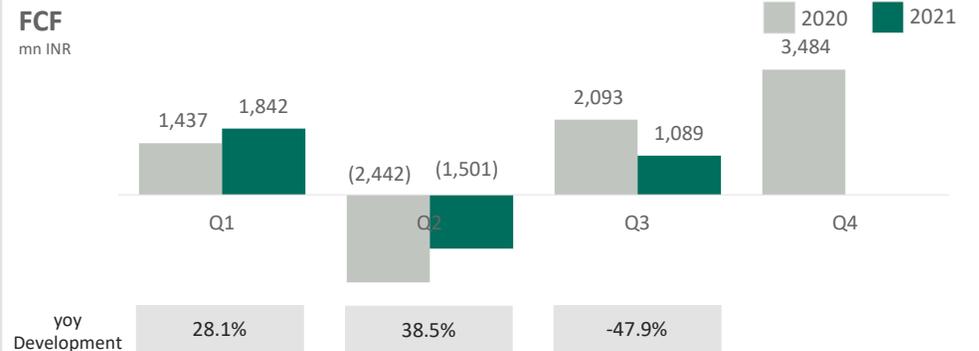
Capex

mn INR



FCF

mn INR



¹WC% to sales : Basis last twelve months sales

Performance Indicators

	Unit	Q3 2021	Q2 2021	Q3 2020	9M 2021	9M 2020	12M 2020	12M 2019
Revenue	mn INR	14,876	12,329	11,207	40,373	24,881	37,619	43,606
Revenue growth (YoY)	%	32.7%	180.9%	8.3%	62.3%	-25.2%	-13.7%	-4.4%
Revenue growth (QoQ)	%	20.7%	-6.4%	155.3%				
EBITDA	mn INR	2,712	2,089	1,902	6,987	3,084	5,402	6,461
EBITDA Margin	%	18.2%	16.9%	17.0%	17.3%	12.4%	14.4%	14.8%
EBIT ¹	mn INR	2,216	1,604	1,417	5,528	1,656	3,462	4,874
EBIT Margin	%	14.9%	13.0%	12.6%	13.7%	6.7%	9.2%	11.2%
EBT	mn INR	2,296	1,707	1,527	5,863	2,062	3,972	5,346
EBT Margin	%	15.4%	13.8%	13.6%	14.5%	8.3%	10.6%	12.3%
PAT	mn INR	1,708	1,281	1,135	4,385	1,494	2,910	3,676
PAT Margin	%	11.5%	10.4%	10.1%	10.9%	6.0%	7.7%	8.4%
Capex	mn INR	474	460	222	1,363	1,448	2,126	3,326
FCF	mn INR	1,089	(1,501)	2,093	1,430	1,088	4,572	2,474

Focus on customer centricity, innovation and agility with deployed countermeasures enabled strong performance

¹ EBIT Q3 2021 is before interest income (net) 79.9 mn INR (110.8 mn INR Q3/2020)

Agenda

- 1 Industry & economy
- 2 Q3 / 9M 2021 Highlights
- 3 **Value creation for shareholders**

3 Value creation for shareholders

COVID 19 | Continue to exercise utmost caution



> 82 % employees vaccinated
All plants and warehouses working as per local government regulations

Prevent

- Stringent Covid19 safety protocols continued at all locations
- Entry only for fully vaccinated visitors

Support

- Vaccination camps in factories and offices continued
- COVID-19 insurance support

Motivate

- Effective encouragement for all staff to get vaccinated

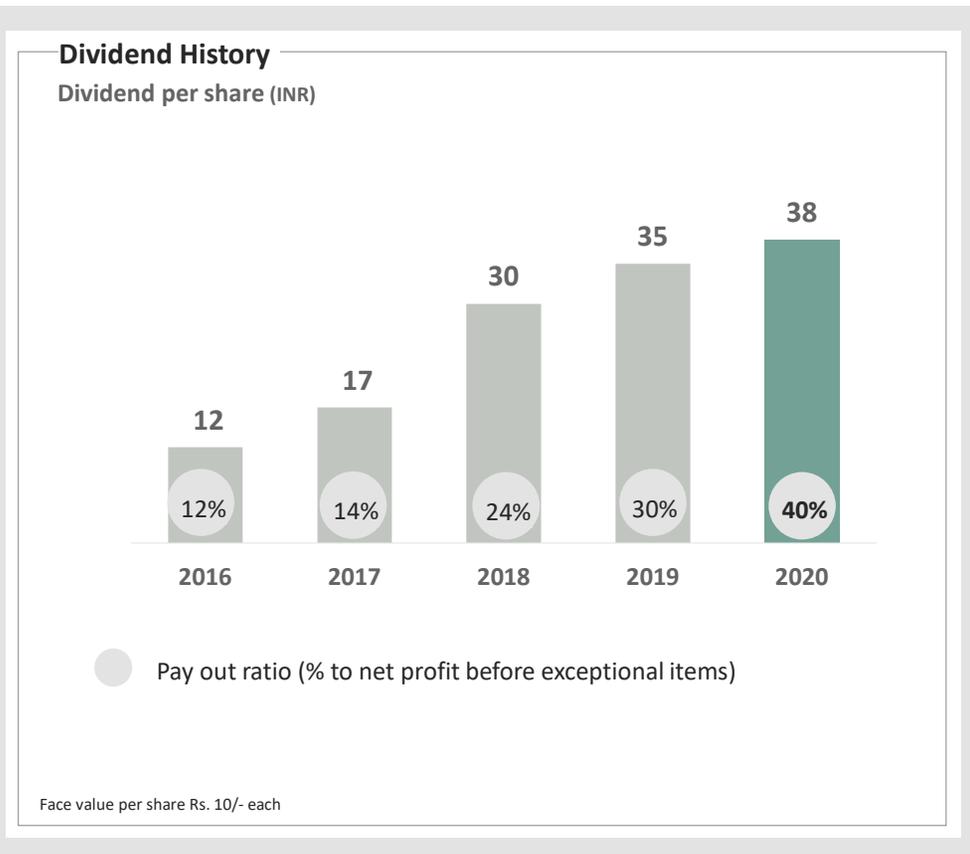
Stock split announced | Shareholder value creation



5 for 1 stock split announced

- The Board of Directors approved a subdivision of each equity share of face value of Rs 10 per share into five equity shares of face value of Rs 2 per share, subject to approval of the shareholders.
- The 5 for 1 stock split will see existing shareholders issued with five new shares in lieu of every one share they currently own.
- The rationale behind the stock split is to encourage wider participation of investors and to improve the liquidity of the equity shares in the stock market.

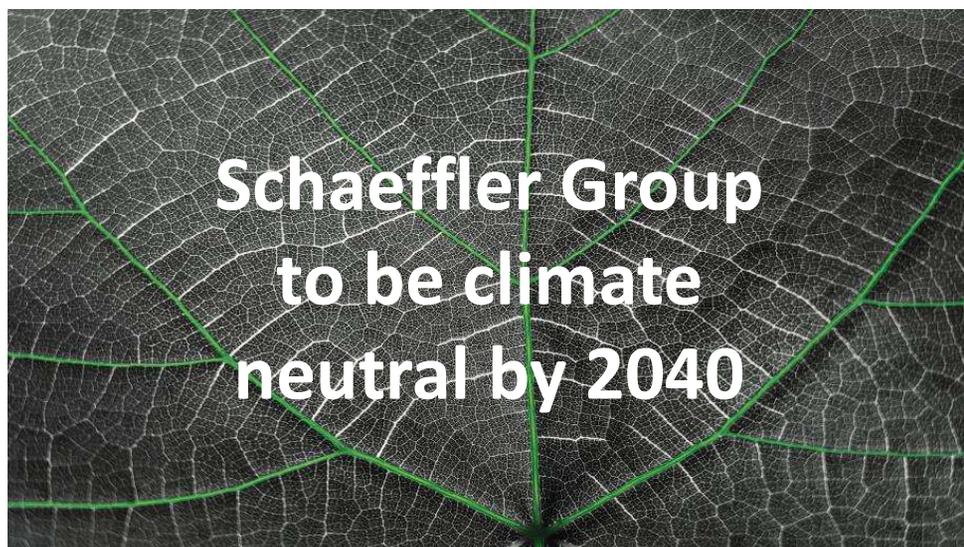
Dividend payout | Shareholder value creation



Target dividend payout ratio 30% to 50% of net income announced

- The Board of Directors approved the target dividend payout ratio of 30% to 50% of the annual standalone profits after tax (PAT)
- The dividend payout to be announced by the company from time to time, subject to the applicable rules and regulations.
- The company has adopted a progressive dividend policy, intending to sustain or raise the dividend each year, in conjunction with the financial performance and free cashflow generation each year.

Sustainability focus | Schaeffler Group Roadmap for Sustainability and Engagement



Own production facilities (Scope 1 and 2) planned to be climate neutral from 2030

By 2024, all Schaeffler sites worldwide will purchase electricity generated from 100 percent renewable sources

The emissions from intermediates and raw materials occurring in the supply chain (Scope 3 upstream) will be reduced by 25 percent by 2030

Base year 2019 for all calculations

ESG | Shareholder value creation



- Carbon neutrality
- Water neutrality
- Energy consumption



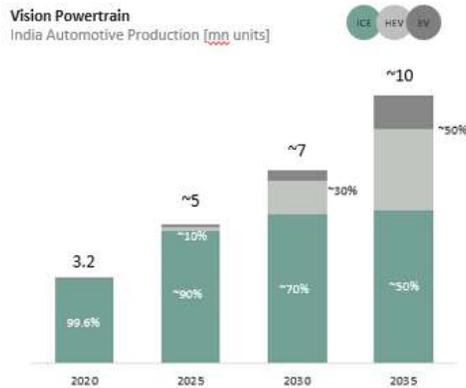
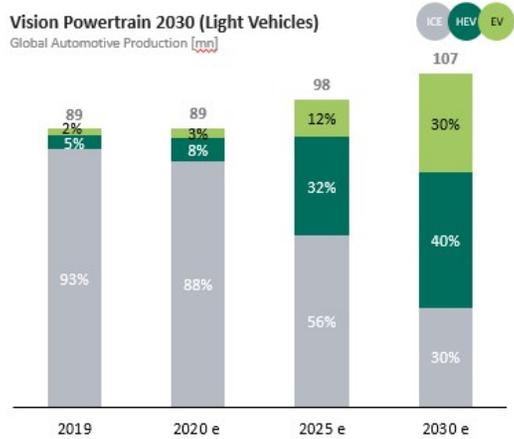
- Human capital development
- Supplier capability development
- Social and Community development



- Leadership in governance
- Robust risk management
- Processes and systems

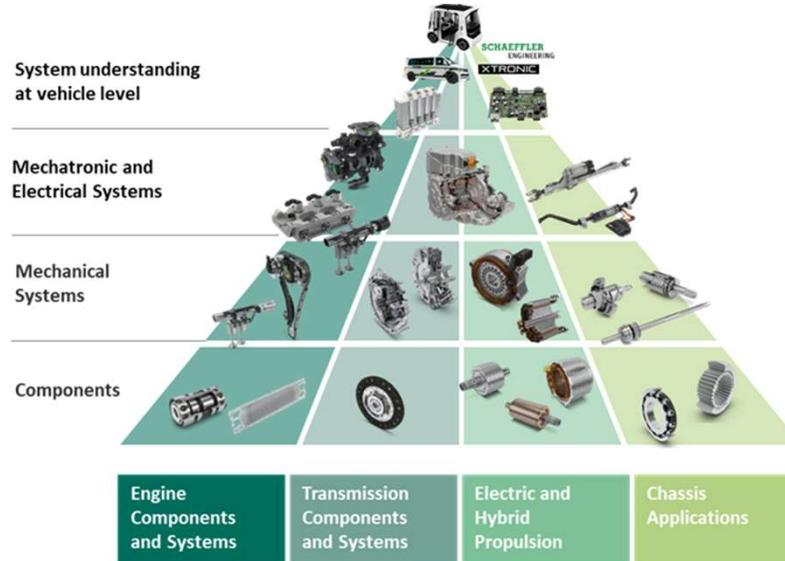
3 Value creation for shareholders

Future mobility | E-mobility focus




Source: Schaeffler market projections

From component to system solutions



- 1 Close R&D and application engineering collaboration with competency development
- 2 Active collaboration with Compact Dynamics and Elmotec Statomet Germany for customer engagement
- 3 Regulatory environment and schemes such as PLI and FAME II to create a conducive environment

Registered office relocation | Change of registered office



Registered and Corporate Office

Schaeffler India Limited

15th Floor, ASTP (Amar Sadanand Tech Park)

Baner, Pune – 411045

2 floors – 20,000+ sq ft.



Located within city limits



Well connected to all travel hubs



Multi department synergy



200 employees



LEED Platinum facility



Modern open office culture

Conclusion & Outlook

- 1 Consistent growth momentum for four quarters in a row
- 2 Record revenue and profitability growth in Q3 2021
- 3 Corporate actions announced - shareholder value creation
- 4 Monitoring external headwinds with cautious optimism



- Strong performance driven by focused customer outreach.
- Value creation

Disclaimer

The information contained in this presentation is provided by Schaeffler India Limited (“**the Company**”), to you solely for your reference. This document is being given solely for your information and for your use and may not be retained by you and neither this presentation nor any part thereof may be (i) used or relied upon by any other party or for any other purpose; (ii) copied, photocopied, duplicated or otherwise reproduced in any form or by any means; or (iii) re-circulated, redistributed, passed on, published in any media, website or otherwise disseminated, to any other person, in any form or manner, in part or as a whole, without the prior written consent of the Company. This presentation does not purport to be a complete description of the market conditions or developments referred to in the material.


This presentation contains forward-looking statements. The words “anticipate”, “assume”, “believe”, “estimate”, “expect”, “intend”, “may”, “plan”, “project”, “should” and similar expressions are used to identify forward-looking statements. Forward-looking statements are statements that are not historical facts; they include statements about Schaeffler Group’s beliefs and expectations and the assumptions underlying them. These statements are based on plans, estimates and projections as they are currently available to the management of Schaeffler AG. Forward-looking statements therefore speak only as of the date they are made, and Schaeffler Group undertakes no obligation to update any of them in light of new information or future events.

By their very nature, forward-looking statements involve risks and uncertainties. These statements are based on Schaeffler AG management’s current expectations and are subject to a number of factors and uncertainties that could cause actual results to differ materially from those described in the forward-looking statements. Actual results may differ from those set forth in the forward-looking statements as a result of various factors (including, but not limited to, future global economic conditions, changed market conditions affecting the automotive industry, intense competition in the markets in which we operate and costs of compliance with applicable laws, regulations and standards, diverse political, legal, economic and other conditions affecting our markets, and other factors beyond our control).

This presentation is intended to provide a general overview of Schaeffler Group’s business and does not purport to deal with all aspects and details regarding Schaeffler Group. Accordingly, neither Schaeffler Group nor any of its directors, officers, employees or advisers nor any other person makes any representation or warranty, express or implied, as to, and accordingly no reliance should be placed on, the accuracy or completeness of the information contained in the presentation or of the views given or implied. Neither Schaeffler Group nor any of its directors, officers, employees or advisers nor any other person shall have any liability whatsoever for any errors or omissions or any loss howsoever arising, directly or indirectly, from any use of this information or its contents or otherwise arising in connection therewith.

The material contained in this presentation reflects current legislation and the business and financial affairs of Schaeffler Group which are subject to change

Thank you
for your
attention



What has made us strong in the analog world, makes us even stronger in the digital world.