

E-212, Kitchlu Nagar Ludhiana – 141001 Punjab, India Talk: +91 161 5039999 Fax: +91 161 5038800 Visit: tridentindia.com

TRIDENT/CS/2021 August 12, 2021

The Manager Listing Department National Stock Exchange of India Limited Exchange Plaza, Plot No. C/1, G Block BandraKurla Complex, Bandra (E) Mumbai - 400 051	The Manager Listing Department BSE Limited Phiroze Jeejeebhoy Towers Dalal Street Mumbai - 400 001
Scrip Code:- TRIDENT	Scrip Code:- 521064
TRIDENT TRIDEN	NT TRIDENT TRI

Dear Sir/ Madam,

#### Sub: Investors' Presentation

In terms of Regulation 30 and other applicable provisions of SEBI (Listing Obligations and Disclosure Requirements) Regulations, 2015, please find attached herewith the Investors' Presentation with respect to the performance of the Company for the Quarter ended June 30, 2021, for analysts and institutional investors.

We request you to kindly place the same on the website of stock exchange(s), for the information of shareholders.

The same is also available on the website of the Company i.e. <u>www.tridentindia.com</u>.

Thanking you
Yours faithfully
For **Trident Limited** 

(Ramandeep Kaur)
Company Secretary
ICSI Membership No.: F9160

Encl: As above

12/08/2021 TL/2021/012580



ENT



**Investor Presentation- June 2021** 

**Trident Limited** 

**Home Textile | Paper** 





## **Safe Harbour**

This presentation has been prepared by Trident Limited (the "Company") for general information purposes only, without regard to any specific objectives, suitability, financial situations and needs of any particular person and does not constitute any recommendation or form part of any offer or invitation, directly or indirectly, in any manner, or inducement to sell or issue, or any solicitation of any offer to purchase or subscribe for, any securities of the Company, nor shall it or any part of it or the fact of its distribution form the basis of, or be relied on in connection with, any contract or commitment therefor. This presentation does not solicit any action based on the material contained herein. Nothing in this presentation is intended by the Company to be construed as legal, accounting or tax advice.

This presentation has been prepared by the Company based upon information available in the public domain. This presentation has not been approved and will not or may not be reviewed or approved by any statutory or regulatory authority in India or by any Stock Exchange in India. This presentation may include statements which may constitute forward-looking statements. The actual results could differ materially from those projected in any such forward-looking statements because of various factors. The Company assumes no responsibility to publicly amend, modify or revise any forward-looking statements, on the basis of any subsequent developments, information or events, or otherwise.

This presentation contains certain forward-looking statements relating to the business, financial performance, strategy and results of the Company and/ or the industry in which it operates. Forward-looking statements are statements concerning future circumstances and results, and any other statements that are not historical facts, sometimes identified by the words including, without limitation "believes", "expects", "predicts", "projects", "projects", "plans", "estimates", "amins", "foresees", "anticipates", "and similar expressions. The forward-looking statements, including those cited from third party sources, contained in this presentation are based on numerous assumptions and are uncertain and subject to risks. A multitude of factors including, but not limited to, changes in demand, competition and technology, can cause actual events, performance or results to differ significantly from any anticipated development. Neither the Company nor its affiliates or advisors or representatives nor any of its or their parent or subsidiary undertakings or any such person's officers or employees guarantees that the assumptions underlying such forward-looking statements are free from errors nor does either accept any responsibility for the future accuracy of the forward-looking statements contained in this presentation or the actual occurrence of the forecasted developments. Forward-looking statements speak only as of the date of this presentation and are not guarantees of future performance. As a result, the Company expressly disclaims any obligation or undertaking to release any update or revisions to any forward-looking statements in this presentation are cautioned not to place undue reliance on these forward-looking statements.

The information contained in these materials has not been independently verified. None of the Company, its directors, promoter or affiliates, nor any of its or their respective employees, advisers or representatives or any other person accepts any responsibility or liability whatsoever, whether arising in tort, contract or otherwise, for any errors, omissions or inaccuracies in such information or opinions or for any loss, cost or damage suffered or incurred howsoever arising, directly or indirectly, from any use of this presentation or its contents or otherwise in connection with this presentation, and makes no representation or warranty, express or implied, for the contents of this presentation including its accuracy, fairness, completeness or verification or for any other statement made or purported to be made by any of them, or on behalf of them, and nothing in this presentation or this presentation shall be relied upon as a promise or representation in this respect, whether as to the past or the future. Past performance is not a guide for future performance. The information contained in this presentation is current, and if not stated otherwise, made as of the date of this presentation. The Company undertakes no obligation to update or revise any information in this presentation as a result of new information, future events or otherwise. Any person/ party intending to provide finance/ invest in the shares/ businesses of the Company shall do so after seeking their own professional advice and after carrying out their own due diligence procedure to ensure that they are making an informed decision.

This presentation is not a prospectus, a statement in lieu of a prospectus, an offering circular, an advertisement or an offer document under the Companies Act, 2013, as amended, the Securities and Exchange Board of India (Issue of Capital and Disclosure Requirements) Regulations, 2009, as amended, or any other applicable law in India.

This presentation is strictly confidential and may not be copied or disseminated, in whole or in part, and in any manner or for any purpose. No person is authorized to give any information or to make any representation not contained in or inconsistent with this presentation and if given or made, such information or representation must not be relied upon as having been authorized by any person. Failure to comply with this restriction may constitute a violation of the applicable securities laws. Neither this document nor any part or copy of it may be distributed, directly or indirectly, in the United States. The distribution of this document in crement in restrictions may be restricted by law and persons in to whose possession this presentation comes should inform themselves about and observe any such restrictions. By reviewing this presentation, you agree to be bound by the foregoing limitations. You further represent and agree that you are located outside the United States and you are permitted under the laws of your jurisdiction to receive this presentation.

This presentation is not an offer to sell or a solicitation of any offer to buy the securities of the Company in the United States or in any other jurisdiction where such offer or sale would be unlawful. Securities may not be offered, sold, resold, pledged, delivered, distributed or transferred, directly or indirectly, in to or within the United States absent registration under the Securities Act, except pursuant to an exemption from, or in a transaction not subject to, the registration requirements of the Securities Act and in compliance with any applicable securities laws of any state or other jurisdiction of the United States. The Company's securities have not been and will not be registered under the United States Securities Act of 1933, as amended.



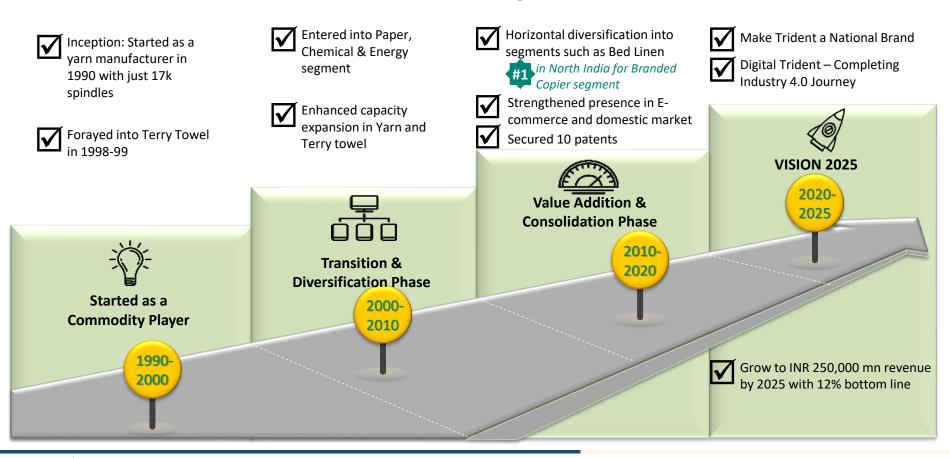




# **Trident at a Glance**



## **Trident's Transformation Journey**



## Trident's – A distinctive Entity

USD1bn+
Business group

150+ countries Leading Integrated home textile manufacturers

16,000+ employees 46+ E-com website presence World's Largest Wheat Straw Based Paper Manufacturer

73%
Revenue from exports in Q1 FY22

100Mn+ Market Cap

- **✓** World-class Infrastructure
- **✓** Best-in-class technology

## Recipient of Corporate & Customer Partner Awards











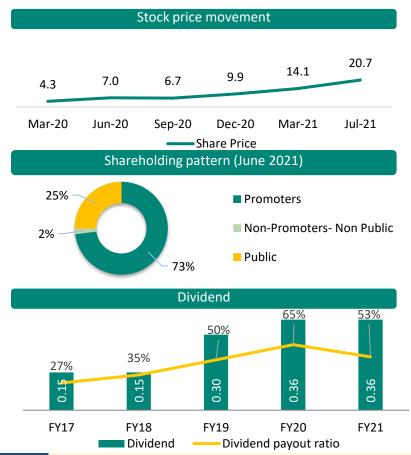






## **Shareholding and Dividend Payout**

Key Market Statistics (12 <sup>th</sup> August 2021) (INR)	
BSE Ticker	521064
NSE Ticker	Trident
Bloomberg code	TRID:IN
Reuters	TRIE.NS
Market Price	20.5
Market Cap (in million)	1,04,468
Outstanding shares (in million)	5096
Face value per share	1
52 week low/high	6.25/22.65
Presence in India	
Corporate office	Ludhiana, Punjab
Manufacturing facilities	Sanghera & Dhaula, Punjab Budhni, Madhya Pradesh
Marketing offices	Mumbai, Gurgaon



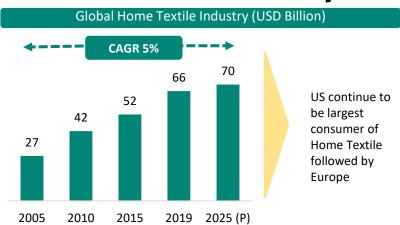


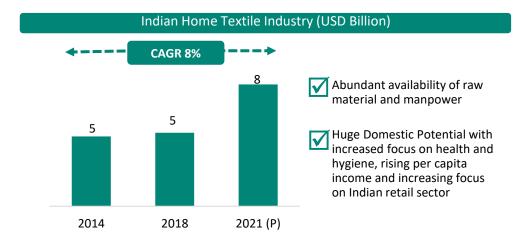


# **Industry Dynamics**

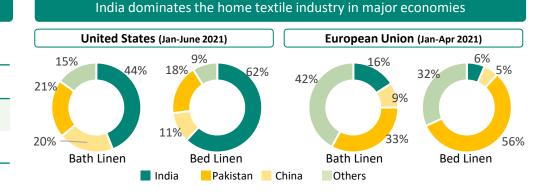


## **Home Textile Industry**





# Major home textile exporters ✓ India dominates the home textile industry in major economies Home Textiles Export Value (USD bn) 19 6 4 Market share 37% 11% 8%

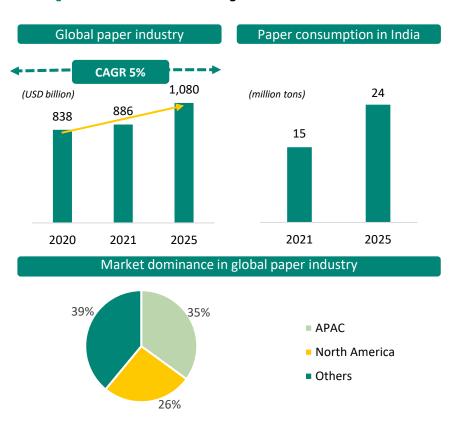


Source: IBEF, Indian Textile and Apparel, May 2021





## **Paper Industry**



#### **Growth Drivers in Indian Paper Industry**



Greater emphasis on education by the government



Robust growth in organized retail as well as e-commerce



Growing demand for better quality paper in writing and printing segment



Complete ban or linked use of plastic in carry bags and packaging



Rising healthcare spends, over the counter medicines



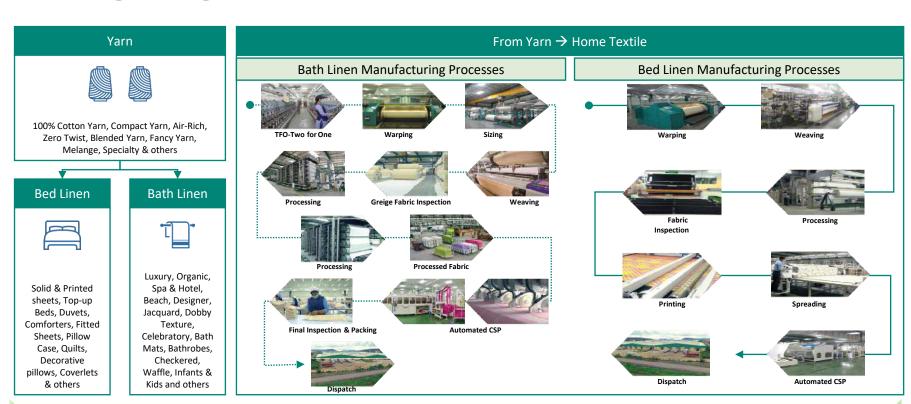
Increasing preference for ready-to-eat foods and better packaging of FMCG products



# **Business Moats**



## Leading Integrated Home textile Manufacturer



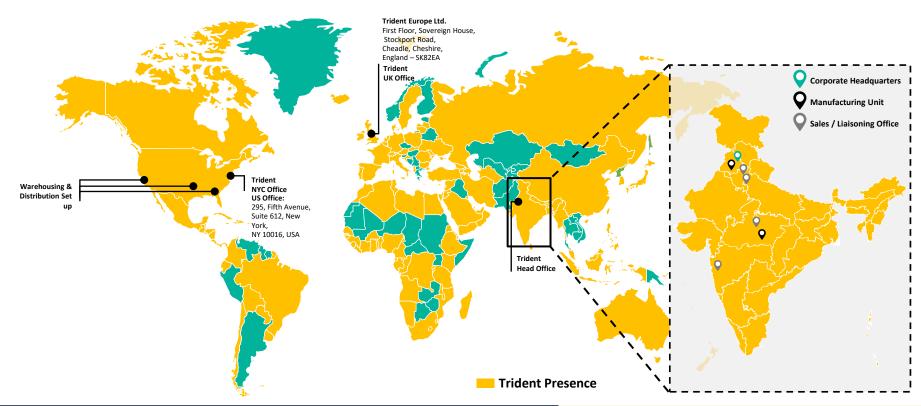
Fully integrated processes provide control over the production value chain





## **Our Global Presence**

## Global footprint across 6 continents and 150 countries





## **Creating differentiation across brands & products**







Trident's home textile brands are across a range of luxury, premium, essentials, exclusive and gifting products



## World's largest wheat straw-based paper manufacturer\_

### 12%

Market share in Indian copier segment

## 30%

Market share in NCR and North India

With antibacterial paper,

My Choice Notebooks help you stay protected from unwanted bacteria

and ensure good hygiene.

our Notebooks promise good hygiene.

175,000 MT Annual capacity

**85%**Capacity utilization in Q1 FY22



Marquee Customers





Uses wheat straw, a by-product of wheat - an eco-friendly raw material



Lowest raw material to sales ratio among peers



Easy procurement at attractive pricing as Punjab is the highest wheat-producing state



Best of Technology to ensure lower operating expenses



Venturing into Value Added Products such as Antibacterial notebooks. Stiffener Board and Kraft paper



Double digit contribution in FY21 from value added products segment





# **Financial Performance**



## **Balance Sheet**

Doubles (IND william)	As at	As at	As at
Particulars (INR million)	March 31, 2019	March 31, 2020	March 31, 2021
CAPITAL AND LIABILITIES			
Capital	5096	5096	5096
Reserves and surplus	24216	24573	28070
Borrowings	24358	19518	15355
Deferred tax liabilities	4083	3367	3208
Other liabilities and provisions	3279	4630	5813
TOTAL	61032	57184	57542
ASSETS			
Cash and cash equivalents	95	3183	984
Balances with bank	156	190	139
Inventory	10010	9120	10083
Trade receivables	6620	2785	4545
Property, plant & equipment	36725	35734	36979
Other assets	7426	6172	4812
TOTAL	61032	57184	57542

#### Recent performance

- Net Debt reduced from INR 16,145 million in FY20 to INR 14,232 million in FY21
- Total Repayment of INR 10,343 million in FY21 including prepayment of term loans amounting more than INR 6500 million
- Commercial production of yarn project with 61,440 spindles and 480 rotors has begun recently.



## **P&L** Statement

Particulars (INR million)	FY19	FY20	FY21	Q1 FY21	Q1 FY22
Total Income	52,653	47,240	45,353	7134	14,799
EBITDA	10,231	8653	8270	1187	3825
Depreciation	3639	3333	3365	824	874
EBIT	6592	5320	4905	363	2950
Finance cost	1123	1108	720	231	250
Exceptional Items	0	0	-266	0	0
Profit before tax	5469	4212	4451	132	2700
Тах	1760	794	994	31	665
Profit after tax	3709	3418	3457	101	2035
EPS (Actuals)	0.73	0.67	0.68	0.02	0.41
Cash Profit	7348	6751	6822	925	2909

#### Recent performance and growth

- Total Revenue for the FY 21 stood at INR 45353 Mn, slightly less than FY 20 owing to primarily the low sales in Q1 FY20 in which the operations of the Company were hampered by lockdown
- 35% reduction in Finance Cost in FY21 reduced to INR 720 Mn, as compared to INR 1108 Mn in FY20
- EBITDA Margin stood at 18.23% in FY21

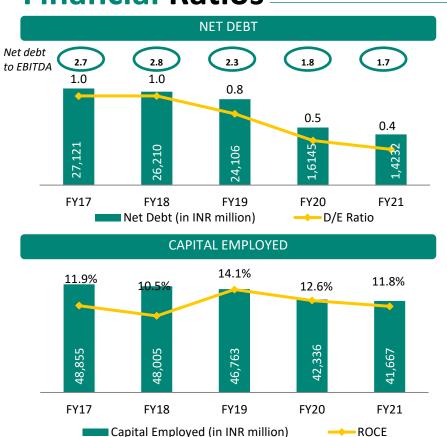
## Margin improvement initiatives

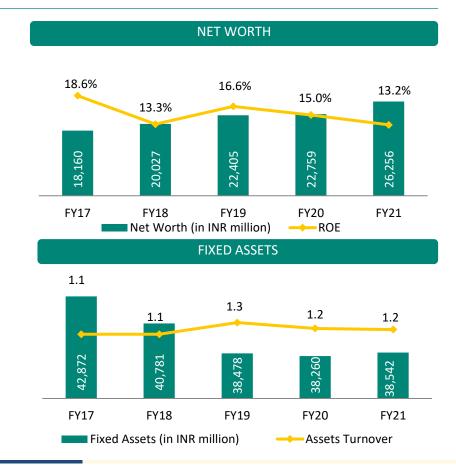
- ✓ Move to higher retail price points products, focusing on higher thread count sheets and higher GSM Towels
- ✓ Develop new and innovative products leveraging consumer sentiments and behavior to earn premium
- ✓ Catering to luxury, fashion accents, & sports segments
- Increasing capacity utilization of plants through digitization of processes and adopting lean practices





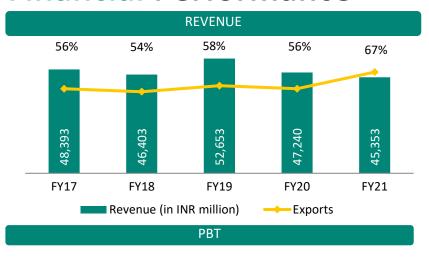
## **Financial Ratios**

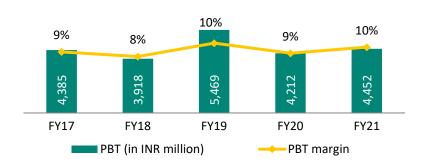


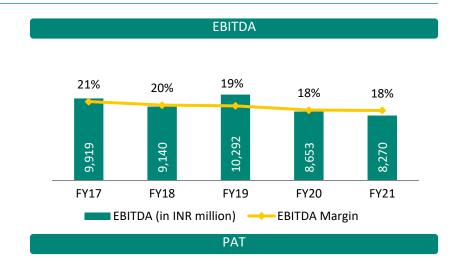


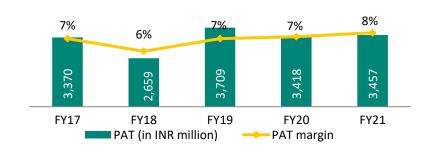


## **Financial Performance**



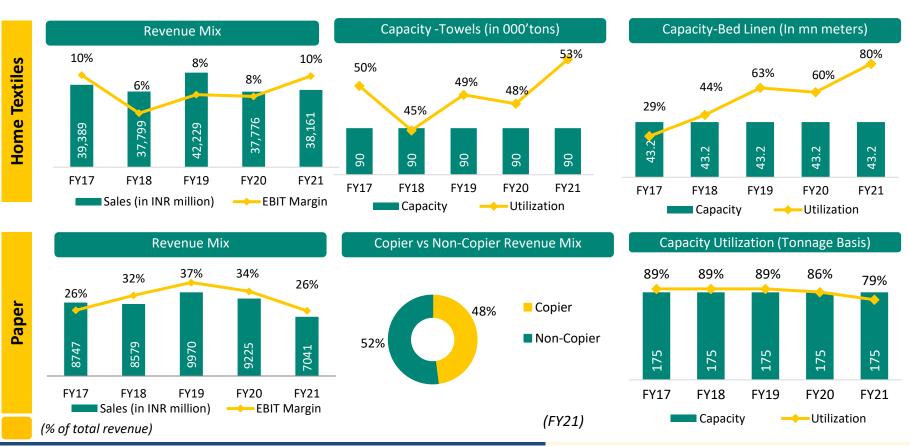






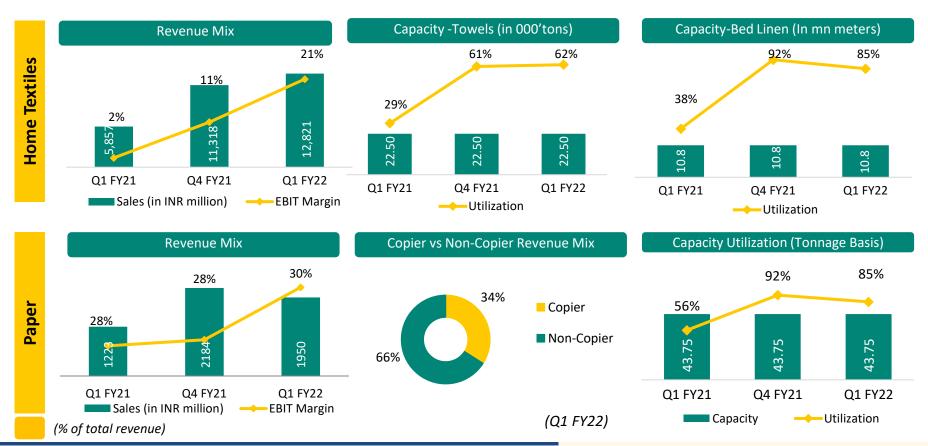


## **Segmental Performance Annual**





## **Segmental Performance Quarterly**





## Q1 FY22 performance P&L

TOTAL INCOME (INR Mn)

**14799** 107%

Q1 FY21: 7134

PBT (INR Mn)

2700 1946%

Q1 FY21:132

EBIDTA (INR Mn)

3825 222%

Q1 FY21: 1187

PAT (INR Mn)

2035 1915%

Q1 FY21:101

EBIT (INR Mn)

**2950** 713%

Q1 FY21:363

EPS (INR)

0.41 0.39

Q1 FY21: 0.02

#### Recent performance and growth

- Q1 have seen robust growth of 107% on Y-o-Y basis driven by Home Textile segment with Bath and Bed Linen Segment registering revenue growth of 134% and 80% on Y-o-Y basis respectively
- Sheeting segment registered 85% capacity utilization during the quarter
- 73% of total revenue in Q1 from Exports
- Paper business in Q1 saw growth of 59% on Y-o-Y basis
- EBITDA Margin stood at 25.8% for Q1 FY 22 as compared to 16.6% for Q1 FY21.
- With government extending RoSCTL benefits, export incentives of 1190.5 million has been recognized during the Q1 FY22 out of which 579.3 million relates to eligible export sales of Q4 FY21.
- Adjustment for RoSCTL impact: Adjusted EBITDA for Q1 FY22 stands as Rs. 3245.21 million an Adjusted EBITDA Margin is 22.82% for the Q1 FY22

## Q1 FY22 performance B/S

GROSS DEBT (INR Mn)

FY21: 15355

**NET DEBT (INR Mn)** 

14422 -933Mn 12320 -1912Mn

FY21: 14232

LT DEBT (INR Mn)

3773

FY21:3019

**NET DEBT/EQUITY** 

0.35

FY21: 0.42

**CASH & EQUIVALENTS** (INR Mn)

979Mn

FY21:1123

**NET DEBT/EBIDTA\*** 

0.95

FY21: 1.72

#### Recent performance and growth

- Liquidity position has improved as cash and cash equivalents amount for Rs. 2102 million as on 30th June 2021, against Rs. 1123 million as on 31st March 2021
- Net Debt reduced by Rs. 1912 million to Rs. 12319.8 million as on 30<sup>th</sup> June 2021 against Rs. 14231.9 million as on 31<sup>st</sup> March 2021

#### **Debt Composition**

Particulars (in INR million)	30-Jun-21	31-Mar-21
Gross Debt	14421.5	15355.1
-Term Loans	3773.0	3019.0
Existing Loans	6.4	19.0
Fresh Capex Loans	2516.6	<i>1750.0</i>
NCD	1250.0	1250.0
-Working Capital	10648.5	12336.1
Net Debt	12319.8	14231.9

\*Net Debt/EBITDA is calculated after adjusting RoSCTL amount of INR 579.3 million pertaining to Q4 FY21



# Committed to the ESG and Women Empowerment



## **Environmental, Social and Governance**

25% Less water consumption<sup>1</sup>

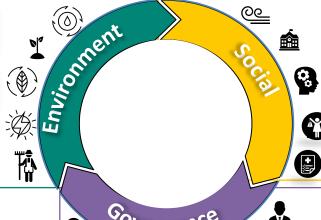
600,000+

Green belt of trees

5,000+ Trees saved/day

17,000+ Partnership with farmers

- Less than half CO2 emission with use of wheat straw paper vs wood pulp
- ✓ Conversion of waste to energy in Budni plant



- ✓ Sewing machines and handicrafts-making training under Hastakala initiative for women
- ✓ Vending machines to obtain free sanitary napkins

basic facilities to schools and anganwadis

✓ Nirmal Narmada Abhiyaan every quarter to keep river

Revamp existing facilities, provide infrastructure and

✓ Free consultations and medication for more than 100,000 people in rural areas

- ✓ 3 times National Recognition for Good Corporate
  Governance
- ✓ 1 National Award for Excellence in Corporate
  Governance
- ✓ 2 times stood among the Top 25 Indian Corporates adopting Good Corporate Governance

#### **India Rating**

AA (Stable Outlook): Non Convertible Debentures

Narmada clean

#### **CRISIL**

AA- (Positive Outlook): Long Term Borrowings A1+: Short Term Borrowings

#### CARE

AA (Stable Outlook): Long term Borrowings A1+: Short Term Borrowings

#### D&B

5A1: Business Rating



*Initiatives towards women empowerment* 

Note: 1. Based on global benchmark





## **Led by Eminent Board**

#### **Eminent board of directors**



**Rajiv Dewan** Chairman and Independent Director



Rajinder Gupta Co-Chairman and Non-Executive Non-Independent Director (Earlier – MD from 1992 till 2012)



**Dinesh Kumar Mittal** Independent Director (Former Indian administrative services officer)



Independent Chairman



83% Non-Executive



2 Woman Directors



50% Independent Directors





Pooja Luthra
Non-Executive & NonIndependent Director



**Deepak Nanda** *Managing Director* 

## Commenting on the performance, Mr. Rajinder Gupta, Chairman at Trident Group said:

"The quarterly performance has been remarkable despite uncertainties due to Covid-19 and we shall continue to drive with focused and futuristic initiatives to build an organisation more dynamic and distinctive than ever before, creating value for stakeholders".



# **Future strategy and outlook**



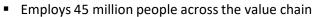
## **Advantage of Home Textile**

#### Competitive cost of production



- Competitive labor, power and raw material cost
- Access to advanced technology under textile upgradation fund

#### Textiles: A dominant industry







#### **Favorable Government Policies**



- Focus on 'Make in India'
- Export enhancement
- Scheme of setup of Mega Textile Parks

#### Cotton quality and availability

- Largest producer of cotton
- Surplus available for export



India geography of choice for Home Textiles

#### Backward Integration with yarn

- Lower variance in profitability
- Hedge against raw material price fluctuations
- Maintenance of high-quality standards
- Traceability of origin
- Consistent delivery of products



#### Qualified and skilled manpower

- Large, young and talented workforce
- Competitive though increasing cost of labor



#### Global friendly environment

- Stable democracy and comfort with global languages
- Evolving practices in line with MNCs







## **Future prospects**

#### Vision 2025 3 BHAGs (BIG, HAIRY, AUDACIOUS GOALS)

#### **OBJECTIVES**

Grow to Rs 250,000 Mn by 2025 with 12% bottom line

Making Trident a National Brand

Digital Trident-Manoeuvring through Industry 4.0 Journey

#### **IMPERATIVES**

- 1 Grow core business
  - Capitalize on recent growing retail trends Online & Offline Brands
- Develop robust processes & organisation

  Boost efficiency, simplify & automate processes
- Build new businesses

  Diversify, build and grow new businesses through organic and inorganic growth
- Digital & industry 4.0
  IOT, Blockchain & Digitalization

## E-commerce – The way forward

### 46+

Online presence on e-commerce websites

17+

Expansion to countries in last 12 months

50+

Dedicated members to e-commerce team 237%

Q1 FY22 YoY growth e-commerce own brand revenue

#### Unlock long term shareholder value

- Improve return ratios through capital allocation strategies
- Expansion of existing businesses through organic and inorganic growth
- Creation of focused business groups to generate synergies and explore business alliances
- Optimization of leveraging capacity to create value
- Penetration into new markets
- Product development
- E-commerce
- Brand building





**Thank You** 



For more information about us, please visit <a href="https://www.tridentindia.com">www.tridentindia.com</a>

Abhinav Gupta/ Ajay Singla Investor Relations, Trident Limited

Tel: +91 161 5039 999 Fax: +91 161 5039 900

Email: corp.relations@tridentindia.com

