

AUBURN ATHLETICS COMMUNICATIONS: 392 SOUTH DONAHUE DRIVE || AUBURN, AL 36830 || AUBURNTIGERS.COM || @AUBURNWBB

2018-19 SCHEDULE/RESULTS 15-3, 3-2 SEC

DATE		TIN AF /T	
DATE			V/RESULT
Nov. 6	GRAMBLING STATE	W	97-48
Nov. 9	1-NICHOLLS STATE	W	80-59
<u>Nov. 11</u>	1-at New Mexico	W	79-76
<u>Nov. 13</u>	1-at Iowa State	L	64-67
Nov. 25	LOUISIANA-LAFAYETTE		71-59
<u>Nov. 28</u>	at Xavier (La.)	W	77-58
Dec. 2	2-OKLAHOMA	W	95-79
<u>Dec. 6</u>	at St. Joseph's	W	81-70
Dec. 16	SAMFORD	W	73-46
<u>Dec. 18</u>	3-vs. Coastal Carolina	W	84-78
Dec. 20	3-vs. North Carolina	W	<u>(от)</u> 86-81
Dec. 22	at Elon	W	96-44
Dec. 29	ALABAMA STATE	W	83-50
Jan. 3	*#10 TENNESSEE	L	69-78
Jan. 6	*at Florida	W	64-56
Jan. 10	*at Alabama	W	66-56
Jan. 14	*#7 MISSISSIPPI STATE	L	59-85
Jan. 17	*at Vanderbilt	W	72-70
Jan. 24	*#24 TEXAS A&M	SECN	7:30 pm
Jan. 27	*at #25 Missouri	+	2 pm
Jan. 31	*at Ole Miss	+	7 pm
Feb. 3	*GEORGIA	SECN	2 pm
Feb. 7	*KENTUCKY	+	6 pm
Feb. 10	*at Arkansas	SECN	1 pm
Feb. 14	*at Tennessee	+	6 pm
Feb. 17	*ALABAMA	SECN	3 pm
Feb. 24	*MISSOURI	+	2 pm
Feb. 28	*SOUTH CAROLINA	+	6 pm
Mar. 3	*at LSU	+	2 pm
<u>Mar. 6-10</u>	SEC Tournament		Greenville
Mar. 22-2	5NCAA First Round		TBD
M29-A1	NCAA Regionals		TBD
Apr. 5-7	Women's Final Four		Tampa

All times Central. Home Games in BOLD CAPS.

- 1 Preseason WNIT (Campus sites)
- 2 SEC/Big 12 Challenge
- 3 Carolinas Challenge (Myrtle Beach, S.C.)
- + = SEC Network+ / ESPN3.com

AUBURN ATHLETICS COMMUNICATIONS

KIRK SAMPSON	Associate AD
	kirk@auburn.edu
	Assistant Director/WBB Contact
	wlt0006@auburn.edu
	C: 334-750-5682
Twitter Facebook Instagram	AuburnTigers.com @AuburnWBB /AuburnWBB @AuburnWBB





#24 Texas A&M (14-4, 3-2 SEC)

Thursday, Jan. 24, 2019 • 7:30 p.m. CT We Back Pat Week



	Auburn, Ala. Auburn Arena (9,121)
TV	SEC Network (Paul Sunderland, Debbie Antonelli)
Radio	WTGZ 93.9 FM (Andy Burcham, Larry DiChiara, Brit Bowen)
Audio Webcast	AuburnTigers.com
Live Stats	auburn.statbroadcast.com
Twitter	@AuburnWBB
Series Record	Texas A&M leads 11-0
at Auburn	Texas A&M leads 4-0
Last Meeting	#14 Texas A&M 78, Auburn 59 (Feb. 4, 2018, in College Station)

GAMEDAY BREAKDOWN

AUBURN TIGERS

RankingsAP: NR Coaches: NR RPI: 47
2018-19 Record 15-3
SEC
Home6-2
Away 7-1
Neutral2-0
StreakW1
Head Coach Terri Williams-Flournoy
Record at AU (Yrs.)117-94 (7th)
Overall Record (Yrs.)
Record vs. Texas A&M0-9

TEXAS A&M AGGIES

AUBURN PROJECTED STARTERS

<u>`</u>)) <u>}</u>	DAISA ALEXANDER G • JR • 5-7 Decatur, Ga.		UNIQ THOMP F • SO Theodor	• 6-3	CRYST PRIM G • R-JR West Palm B	• 5-11	ERIN HOWA G/F • FR Madison,	RD • 6-1	۷ ۵۰ Gain	ANIAH CKAY SR • 5-6 esville, Fla.	
	PPG:		12.8	PPG:	12.7	PPG:	11.6	PPG:	3.2	PPG:	14.1
	RPG: APG:		3.3 2.0	RPG: APG:	10.7 1.1	RPG: APG:	3.9 1.6	RPG: APG:	2.5 1.2	RPG: APG:	2.7 4.6
	Al G.		2.0			-	-	AI G.	1.2		-1.0
						OFF THE				-	-
	No.	Pos.	Name		Ht.	Year	PPG			-	Hometown
	1	G	Robyn I		5-9	Fr.	6.7	1.3			onyers, Ga.
	2	G	Brooke		5-7	Fr.	7.4	1.3		McDonough,	
	3	G	Erica Sa	anders	5-10	Sr.	1.6	1.6	5	ian Anto	onio, Texas
	4	F	Abigayl	e Jackson	6-3	So.	2.3	1.7		Little	Rock, Ark.
	5	G	Emari J	ones*	6-2	Sr.	9.8	4.5		Ĺ	Chicago, III.
	10	F	Kiyae' \	Nhite	6-2	R-Fr.	1.4	1.6		Ma	cungie, Pa.
	35	F	Natalie	Kelly	6-3	Fr.	0.6	1.0		l l	Albany, La.
	*injı	ured/o	ut for se	ason							

Head Coach: Terri Williams-Flournoy Assistants: Ty Evans, Adrian Walters, Clarisse Garcia

#WarEagle #TeamOfExcelle		Tigers.co	m 🈏 🧕	@AuburnWBB @AUCoachFlo	@AuburnTiger	ſS	/Aubur /Aubur	
TEAM SCHEDU	LE AND MEDIA AVAIL	ABILITY	» JANUARY	20-26 (times Centr	al unless noted o	otherwis	ie)	
SUNDAY January 20	MONDAY January 21	TUESDA January 22		EDNESDAY	THURSDAY January 24		FRIDAY January 25	SATURDAY January 26
PRACTICE 12:30-3 p.m. Auburn Arena PRACTICE 1-3 p.m. Auburn Arena COACH FLO SHOW 6 p.m. Victory Grille		OFF DAY	3:3	RACTICE 30-6 p.m. Iburn Arena	GAME 7:30 Auburn v Texas A&		PRACTICE 2:30-5 p.m. Auburn Arena	PRACTICE 10 a.mNoon Auburn Arena
			Me	Media Availability TBD Interviews Postgame		me		TRAVEL to Columbia, Mo.
	AUBURN ATH	ILETICS	COMMUNICA	TIONS			QU	ICK FACTS
latest information gameday activities INTERVIEW POLIC Coach Williams-I and selected athle personal interview athletic communic Following home and selected playe room following a 11 Visiting coaches ar available first. Interviews follow conducted in accor media policies.	notes, statistics and all the on Auburn basketball and s, go to AuburnTigers.com. CIES Flournoy, assistant coaches tes are available for phone a s by contacting Wes Todd in	and 1 the ch Flo nedia be	prior to the game halftime and afte available in the A VIDEO SERVICES FTP feeds of sele are available for t satellite services media by calling V 4345. PHOTO SERVICES For photos of Aut anything pertaini	ams and flip cards w . Stats will be distrib er the game. Wireless rena. cted Auburn baskett the media. A number may be arranged for War Eagle Production 5 burn women's baske ng to Auburn Athlett 334-750-6907 or via	uted at internet is all highlights of studio and electronic as at 334-750- tball or cs, contact	Locat Found Enroll Nickn Colors Facilit Presic Direct Sr. As WOM First V All-Ti All-Ti All-Ti at A NCAA	ded ment ame ty (Capacity) dent tor of Athletics soc. AD/SWA EN'S BASKETBALL Year of Women's B me Record (Years). me SEC Record (sir me Home Record uburn Arena (since . Tournament Appe	Auburn, Ala
media may cover p CREDENTIALS Anyone wishing to basketball should	cover Auburn women's contact Wes Todd in the ffice at least one day in adv	e.	COMMUNICATION Wes Todd cell: email: Grant Keith email:	Women's Baske 334-750-5682 wlt0006@aubu Student assista	n.edu nt/WBB	SEC R SEC T 	egular-Season Cha ournament Champ	Impionships 1981, 1987, 1988, 1989, 200 ionships 1981, 1987, 1990, 199
in order to make th	ne proper arrangements. Ga held at media will call, locat	me	Kirk Sampson cell:	Associate AD 334-750-1385	medu	Head	Coach	Terri Williams-Flourno

sampska@auburn.edu

email:

Creuenicials will be held at media will call, located
inside the scholarship entrance at Auburn Arena.
Parking passes are not needed, except for men's/
women's doubleheaders.

GAMEDAY EXPERIENCE: AUBURN ARENA

» Auburn Arena is in its ninth season as home of Auburn Basketball. The Tigers are 83-44 since moving to the Arena in 2010-11. The facility seats 9,121 for basketball and also hosts Auburn volleyball and gymnastics.



Strength & Conditioning CoachClaus Souza Director of Basketball Operations Bianca Webb Director of Basketball Services Justin Peak Athletic Trainer..... Catherine Gordon Grad. Student Mgrs Anthony Evans, Rebecca Walthall

Auburn Record117-94 (.555) / 7th year

Associate Head Coach (Year at Auburn) Ty Evans (7th)

Alma Mater, Year Wisconsin-Whitewater (1995) Assistant Coach (Year at Auburn)Adrian Walters (7th)

Alma Mater, Year St. Francis (Pa.) (1987)

Assistant Coach (Year at Auburn)Clarisse Garcia (3rd)

Alma Mater, Year Villanova (2007)

TEAM INFORMATION

2017-18 Record	14-15
2017-18 SEC Record	5-11
SEC Finish	10th
Starters Returning/Lost	4/1
Letterwinners Returning/Lost	6/6
Squad Members Returning	2
Newcomers	

AUBURN TIGERS SPEED CHART

Daisa Alexander - DAY-zha Emari Jones - e-MAR-ee Janiah McKay - jah-NYE-uh Kiyae' White - kye-YAY Terri Williams-Flournoy - Fluh-NOY

lead Coach: Terri	Williams-Flournoy (7th Season)	···
0	DAISA ALEXANDER G•5-8•Jr.•Decatur, Ga.•Southwest DeKalb HS	Pts Reb Stl Ast Blk • 2018 SEC All-Defensive Team Season High 22 8 5 8 1 • Back-to-back 22-point games at UF, Alaba <u>Career High</u> 25 8 7 8 2 • GW jumper/FT w/ :17 left at New Mexico PPG PPG APG FG 3FG FT • Led SEC in steals in '18 (2.8/game) 18-19 12.8 3.3 2.0 .424 .345 .683 • Career-high 25 pts at Indiana (12/3/17)
1	ROBYN BENTON G•5-9•Fr.•Conyers, Ga.•Greater Atlanta Christian	Pts Reb Stl Ast Blk • SEC Freshman of the Week (1/22) Season High 16 5 3 1 • GW jumper/FT w/ :8.6 left at Vandy (1/17 Career High 16 5 3 1 • GW jumper/FT w/ :8.6 left at Vandy (1/17 PPG RPG APG FG 3FG FT • 15 pts; 5-5 on 3-pt FG at Elon (12/22) • 16 pts in Auburn debut vs. Grambling (11 18-19 6.7 1.3 0.7 .400 .429 .684 • Sister of fmr. UT football player Inky John
2	BROOKE MOORE G • 5-7 • Fr. • McDonough, Ga. • Henry County HS	Pts Reb Stl Ast Blk • SEC Freshman of the Week (12/31) Season High 23 4 1 3 1 • Career-high 23 points; 5 3FG vs Ala. St. (1 Career High 23 4 1 3 1 • Career-high 23 points; 5 3FG vs Ala. St. (1 PPG RPG APG FG 3FG FT • Made four 3-pointers vs. Elon, Miss. State 18-19 7.4 1.3 0.8 .353 .348 1.000 • No. 42 national overall prospect; No. 11 g
3	ERICA SANDERS G • 5-10 • Sr. • San Antonio, Texas • Johnson HS	Pts Reb Stl Ast Blk • 1st career 3-pt FG to beat 3Q buzzer at Va Season High 6 6 3 3 1 • 6 rebs, 3 stls vs. Alabama St. (12/29) Career High 9 7 6 5 1 PPG RPG APG FG 3FG FT 18-19 1.6 0.8 .556 1.000 1.000 • Career-high 6 steals vs. LA Tech (11/19/17)
4	ABIGAYLE JACKSON F • 6-3 • So. • Little Rock, Ark. • Little Rock Central HS	Pts Reb Stl Ast Blk - 6 pts, 6 reb off bench vs. Nicholls Season High 6 6 1 1 3 - Played 28 games in '18, started 12 Career High 13 7 3 1 3 - Led AU with 22 blocks in '18 PPG RPG APG FG 3FG FT - 2.0 ppg, 1.7 rpg as a freshman 18-19 2.3 1.7 0.2 .529 .333 1.000
5	EMARIJONES G•6-0•Sr.•Chicago, Ill.•Shawnee CC	Pts Reb Stl Ast Blk • Out for season (knee); injured vs. Alaban Season High 15 10 2 3 1 • AU's leading 3-point shooter; 26 made in Career High 18 10 3 2 • AU's leading 3-point shooter; 26 made in PPG RPG APG FG 3FG FT • NJCAA All-American, national leading sco 18-19 • J.5 .390 .351 .833 Shawnee CC in '16 (742 pts.)
10	KIYAE' WHITE F • 6-2 • R-Fr. • Macungie, Pa. • Emmaus HS	Pts Reb Stl Ast Blk • 4 pts, 4 rebs, key steal/score at St. Josephi Season High 5 4 1 2 - Redshirted '17-18 while rehabbing knee i Career High 5 4 1 2 - Redshirted '17-18 while rehabbing knee i PPG RPG APG FG 3FG FT + 20 forward, 3-star by ESPN HoopGurlz 18-19 1.4 1.6 0.4 .360 - .667
20	UNIQUE THOMPSON F • 6-3 • So. • Theodore, Ala. • Faith Academy	Pts Reb Stl Ast Blk • Preseason All-SEC Second Team Season High 21 19 4 4 3 • 21 pts, 18 rebs vs. North Carolina (12/20) Career High 29 19 4 4 6 • 19 pts, career-hi 19 rebs at new Mexico PPG RPG APG FG 3FG FT • 7 double-doubles in 2018-19; 14 career 18-19 12.7 10.7 1.1 .590 574 • Career-high 29 pts at ULL (12/8/17)
23	CRYSTAL PRIMM G • 5-11 • R-Jr. • West Palm Beach, Fla. • Duke	Pts Reb Stl Ast Blk • Career-high 18 points vs. UNC (12/20) Season High 18 7 7 4 1 • 15 pts, 4 rebs in Auburn debut vs. Gramble Career High 18 7 7 4 1 • Career-high 18 points vs. UNC (12/20) PPG RPG APG FG 3FG FT • Career-high 7 steals vs. Miss. State (1/14) PBG RPG APG FG 3FG FT • Redshirted '17-18 after transfer from Duk 18-19 11.6 3.9 1.6 .537 .000 .735 • Played 33 gms as soph at Duke in '16-17
24	ERIN HOWARD F/G • 6-1 • Fr. • Madison, Wis. • Madison East HS	Pts Reb Stl Ast Blk - 1st start vs. Tenn.; career-high 11 points (Season High 11 7 3 5 2 - Career High 11 7 3 5 2 - Had 5 assists, 3 steals at Alabama (1/10) - Ranked No. 21 forward nationally out of F 18-19 3.2 2.5 1.2 .284 .216 1.000 - Statup from state of Wisconsin
33	JANIAH McKAY G•5-6•Sr.•Gainesville, Fla.•Gainesville HS	Pts Reb Stl Ast Blk • SEC Player of the Week (12/23) Season High 21 6 4 10 2 • 16 pts, 6 reb, 6 ast, 3 stl at Florida (1/6) Career High 29 8 6 13 2 • 6 th in SEC in assists (4.5/game) PPG RPG APG FG 3FG FT • 20+ points in four games this year 18-19 14.1 2.7 4.6 .426 .273 .821 • 2nd career D-D (16p/10a) vs. Grambling
35	NATALIE KELLY F • 6-3 • Fr. • Albany, La. • Albany HS	Pts Reb Stl Ast Blk • Ranked as No. 38 post player nationally Season High 2 3 1 - 1 Career High 2 3 1 - 1 PPG RPG APG FG 3FG FT 18-19 0.6 1.0 0.0 .250 - .375

Series History	Auburn Women's Basketball Quick Hitters				
	 This is the 12th meeting between Auburn and Texas A&M in women's basketball 				
Auburn vs. Texas A&M 0-11 (.000)	Texas A&M has won each of the prevous 11 meetings				
In Auburn: 0-4	 The teams played twice last season; A&M won 83-72 in Auburn and 78-59 in College Station 				
At Auburn Arena: 0-3	This is Auburn's third straight home game against a top-25 opponent				
In College Station: 0-5	Auburn seeks its first win against a ranked opponent since defeating No. 16 Florida 80-58 on Feb. 14, 2016				
Neutral Sites: 0-2 Trend: Texas A&M has won all 11 meetings	Auburn leads the SEC and ranks 6th in the NCAA in steals per game (12.7)				
	Auburn has forced 20 or more turnovers in 15 of 18 games this season, including the last 10 in a row The Times are surged as 25.0 acients are some aff an around the manual set.				
Dec. 15, 2007 L 60-62 College Station	The Tigers are averaging 25.8 points per game off opponent turnovers				
Nov. 22, 2009 L 59-79 Auburn	 Auburn rallied from a 20-point, third-quarter deficit at Vanderbilt on Jan. 17 to win 72-70; it's the largest comeback in an SEC game since 2003 and believed to be the biggest in Auburn history 				
Jan. 13, 2013 L 56-78 College Station Jan. 30, 2014 L 54-71 Auburn	 Freshman Robyn Benton hit the game-winning shot + free throw at Vanderbilt and was named SEC Freshman of the 				
March 7, 2014 L 54-86 Duluth, Ga.*	Week				
Feb. 1, 2015 L 45-78 College Station	Sophomore Unique Thompson has recorded eight double-doubles in 18 games, including three straight against New				
March 5, 2015 L 47-57 N. Little Rock, Ark.* Feb. 25, 2016 L 49-57 Auburn	Mexico, Iowa State and UL-Lafayette; she now has 15 in her career, tied for 8th in Auburn history				
Feb. 25, 2016 L 49-57 Auburn Feb. 5, 2017 L 61-66 College Station	 Junior Crystal Primm had a career-high 7 steals vs. Mississippi State, tied for the most by an SEC player this season 				
Jan. 7, 2018 L 72-83 Auburn	and the most in a conference game so far in 2019				
Feb. 4, 2018 L 59-78 College Station	Senior Janiah McKay passed Lori Monroe for 13th all-time in scoring at Auburn with 16 points at Florida; she now has				
*CEC Tournament	1,452 points				
*SEC Tournament	• At 15-3, Auburn is off to its best start since the 2008-09 season, when the Tigers won their first 20 games en route to				
	an SEC Championship; all three Auburn losses have come to teams currently ranked in the AP Top 20				
	The Tigers went undefeated in December for the second straight season				
	• Auburn shot 63.3% (38-of-60) from the field in a 96-44 win at Elon on Dec. 22; it was Auburn's best shooting day				
	since hitting 64.2% (34-of-53) in a 91-62 win at UAB on Nov. 26, 2008				
	• Auburn broke the school record for 3-pointers for the second time in 20 days on Dec. 22, hitting 14 treys in a 96-44 win				
	at Elon; 11 of the 14 Auburn 3-pointers were made by freshmen				
	Auburn's 96 points at Elon on Dec. 22 were its most in a true road game since a 96-71 win at UAB on Dec. 14, 1999				
	Under Coach Flo, Auburn is 6-0 when scoring at least 90 points and 31-1 when scoring at least 80 points				
	• Auburn topped the 80-point mark eight times in its first 13 games this season; the Tigers had scored 80+ points eight				
	 times in the previous 83 games dating back to the 2015-16 season Auburn's win over North Carolina on Dec. 20 was the Tigers' first overtime game since 2017 and improves Auburn's 				
	all-time overtime record to 20-20				
	The Tigers scored 38 points off turnovers in a win over North Carolina on Dec. 20, the most since scoring 40 points off				
	turnovers vs. George Mason on Dec. 23, 2015				
	The Tigers forced a season-high 29 turnovers in a 73-46 win over Samford on Dec. 16				
	Moving On Up (Auburn Career Milestone Watch)				
	• Janiah McKay is 13th in career points scored with 1,452; needs 23 to tie for 12th (Le'Coe Willingham, 1,475)				
	• Janiah McKay is 10th in career assists with 397; needs 17 to tie for 8th (Tiffany Krantz, 414)				
	• Janiah McKay is 3rd in career free throws made with 378; needs 60 to tie for 2nd (Carolyn Jones, 438)				
	Janiah McKay is 7th in career free-throw percentage (.771)				
	• Janiah McKay has 199 career steals; needs 3 to enter the Auburn top 10 (10th: Natasha Brackett, 202)				
	• Unique Thompson is tied for 8th in career double-doubles (15); needs 4 to tie for 7th (Becky Jackson, 19)				
	Unique Thompson needs 71 rebounds to enter the Auburn all-time top 30 (Ruthie Bolton, 490)				
	Coach Terri Williams-Flournoy won her 250th game as a head coach vs. Xavier (La.) on Nov. 28				
	INDIVIDUAL CATEGORY LEADERS				
	Auburn Texas A&M				
	Janiah McKay - 14.1Chennedy Carter - 21.2				
	Unique Thompson - 10.7 N'dea Jones - 11.3				
	Janiah McKay - 4.6Chennedy Carter - 3.7				
	Alexander/McKay - 2.5 Chennedy Carter - 1.7				
	Unique Thompson - 0.9Elocks				
	Janiah McKay - 30.6				
	Unique Thompson590Ciera Johnson482				

OPENING TIP

» The Auburn Tigers face their third straight home game against a ranked opponent as No. 24 Texas A&M visits Auburn Arena Thursday night.

Auburn is 15-3 (3-2 SEC) on the season; the Tigers overcame a 20-point, third-quarter deficit to earn a 72-70 win at Vanderbilt last Thursday in their last game.
 Texas A&M is 14-4 (3-2) for the year; the Aggies won 76-66 at Georgia on Sunday in their last outing.

LAST TIME OUT

 Auburn completed one of the biggest comebacks in school history Thursday night, rallying from a 20-point third-quarter deficit to earn a 72-70 win over Vanderbilt at Memorial Gym.

» Freshman Robyn Benton hit a jumper in the paint and drew a foul with 8.6 seconds to play to give Auburn the lead for just the second time in the game at 71-70. She sank the free throw to push the lead to two points, and Vandy's baseline jumper at the buzzer fell short.

>> Auburn (15-3, 3-2 SEC) fought back from a huge deficit for the second straight trip to Memorial Gym. In 2017, the Tigers trailed by 17 midway through the third quarter before rallying for a 64-59 win.

» Janiah McKay led the Tigers with 19 points and six assists. Unique Thompson picked up her eighth doubledouble of the season with 16 points and 13 rebounds, and Daisa Alexander overcame a slow start to post a 14-point night; 12 of those came in the second half.

UP NEXT

>> The Tigers face a second straight top-25 opponent Sunday when Auburn travels to Columbia, Mo., to face the Missouri Tigers. Game time is 2 p.m. CT at Mizzou Arena.

AN AUBURN WIN WOULD...

>> Be Auburn's first-ever victory over Texas A&M.

» Give Auburn a third RPI top-50 win this season.

>> Improve Auburn to 4-2 in SEC play.

>> Snap an 18-game skid against ranked opponents that dates back to the 2015-16 season.

AUBURN VS. TEXAS A&M

» Texas A&M is 11-0 all-time against Auburn in a series that dates back to 2007. The Aggies are 9-0 against Auburn since joining the SEC in 2012-13 and 3-0 at Auburn Arena.

LAST MEETING (Feb. 4, 2018 in College Station): #14 Texas A&M 78, Auburn 59

» Freshman Abigayle Jackson scored a career-high 13 points, but Auburn could not overcome a hot-shooting Texas A&M team as the 14th-ranked Aggies earned a 78-59 victory at Reed Arena.

>> The Tigers (11-11, 2-8 SEC) ran into a buzzsaw of an offense from Texas A&M (18-6, 7-3), who shot 56.0 percent for the game.

» Janiah McKay led the Tigers with 16 points and five assists, and Jackson scored 13 and shared the team lead with four rebounds. Emari Jones added nine points with three 3-pointers, and Jazmine Jones had eight points and four rebounds.

» Texas A&M was on fire from the floor in the early going, shooting 62.1 percent in the first half – 81.8 percent in the second quarter alone – to pull ahead to a 43-25 halftime lead. Auburn was unable to force turnovers early – just two in the first quarter – as the Aggies could hardly miss in the first 20 minutes.

SCOUTING THE AGGIES

» Texas A&M has won three straight in SEC play after dropping its first two games. The Aggies have wins over Vanderbilt, Alabama and Georgia in their last three outings.

>>> The Aggies average 69.8 points per game and have the SEC's second-best scoring defense, giving up just 56.0 per game. Texas A&M is the SEC's third-best rebounding team with 42.5 per game, outrebounding opponents by 9.3 boards per game.

» Sophomore guard Chennedy Carter is the SEC's leading scorer with 21.2 points per game. N'dea Jones averages 11.3 rebounds per game to rank second in the SEC. Carter had 31 points and Jones had 21 rebounds in the Aggies' 76-66 win at Georgia Sunday.

SCOUTING AUBURN

>> Auburn is 15-3 on the season and 3-2 in the SEC. All three Auburn losses have come to teams that are currently or were at the time of the game ranked in the AP Top 25.

>> The Tigers have the third-most potent offense in the SEC (28th NCAA), averaging 77.6 points/game. Auburn also forces an average of 21.9 opponent turnovers, which also ranks second in the SEC and 16th nationally.

» Senior point guard Janiah McKay averages a teamleading 14.1 points/game and has topped 20 points four times. She is also fifth in the SEC with 4.6 assists/ game.

» Sophomore forward Unique Thompson is a force under the basket and has been key to Auburn's success this year. She has eight double-doubles in 18 games and averages 12.7 points and 10.7 rebounds (3rd in SEC). She has 15 career double-doubles, tied for 8th in Auburn history and 5th among active SEC players.

>> Redshirt junior Crystal Primm has given Auburn consistent minutes in her first season on The Plains, averaging 11.6 points and 3.9 rebounds. A transfer from Duke after the 2016-17 season, Primm scored a careerhigh 18 points against her former school's archrival, North Carolina, on Dec. 20. She also had a career-high 7 steals vs. Mississippi State.

>>> Junior Daisa Alexander is averaging 12.8 points/ game and has been Auburn's leading scorer in three of five SEC games (22 vs. Florida & Alabama; 18 vs. Mississippi State).

>>> The Tigers' incoming freshman class was ranked No. 13 by ESPN HoopGurlz and included two top-50 prospects in Robyn Benton (#17 overall; #6 guard) and Brooke Moore (#42 overall; #11 guard). Benton and Moore have both been named SEC Freshman of the Week this year.

OFFENSIVE EXPLOSION

 With 97 points in the season-opening win over Grambling, Auburn hit the 90-point plateau for the fourth time in the Coach Flo era and the first since scoring 92 on Nov. 17, 2014 - also against Grambling.
 Auburn's 95-point effort against Oklahoma on Dec. 2 gave the Tigers two 90-point games in the same season for the first time since the 2008-09 season, when Auburn topped the 90-point mark six times.

The Tigers' 95 points against Oklahoma were the most scored by Auburn against a Power-5 conference opponent (SEC, ACC, Big Ten, Big 12, Pac-12) since 1990, when the Tigers beat Vanderbilt 96-93 in 2 OT.

N Auburn scored 96 points in a 52-point victory at Elon on Dec. 22. It marked Auburn's highest point total in a true road game since a 96-71 win at UAB on Dec. 14, 1999.

>> The Tigers have scored at least 80 points in eight games this season; Auburn scored 80+ in six games combined over the previous two seasons.

>> Under Coach Flo, Auburn is 6-0 when scoring at least 90 points and 31-1 when scoring at least 80 points.

SEC Standings & Schedule

(thru games of Jan. 21)								
	SEC	Ga	mes	All	All Games			
	W	L	Pct.	W	L	Pct.		
Mississippi St.	5	0	1.000	17	1	.944		
South Carolina	5	1	.833	13	5	.833		
Missouri	4	2	.667	15	5	.750		
Arkansas	3	2	.600	14	5	.737		
AUBURN	3	2	.600	15	3	.833		
Kentucky	3	2	.600	16	3	.889		
Texas A&M	3	2	.600	14	4	.778		
Georgia	3	3	.500	12	7	.632		
LSU	2	3	.400	12	6	.667		
Ole Miss	2	4	.333	8	11	.421		
Alabama	2	4	.333	10	9	.526		
Florida	1	4	.200	5	13	.278		
Tennessee	1	5	.167	12	6	.667		
Vanderbilt	0	5	.000	5	13	.278		

Sunday, Jan. 20

*LSU 62, Alabama 56 *Texas A&M 76, Georgia 66 *Ole Miss 76, Florida 66

Monday, Jan. 21

*Arkansas 80, Tennessee 79 *South Carolina 79, Missouri 65

Thursday, Jan. 24

*Missouri at Kentucky	5:30 p.m.	SECN
Notre Dame at Tennessee	6 p.m.	ESPN
*Mississippi State at Florida	6 p.m.	SEC+
*Alabama at Arkansas	7 p.m.	SEC+
*Ole Miss at Vanderbilt	7 p.m.	SEC+
*Texas A&M at Auburn	7:30 p.m.	SECN
Sunday, Jan. 27		
*LSU at Tennessee	Noon	SECN
*Alabama at Georgia	1 p.m.	ESPNU
*Arkansas at Florida	1 p.m.	SEC+
*Auburn at Missouri	2 p.m.	SEC+
*Ole Miss at Mississippi State	2 p.m.	SECN
*Kentucky at Texas A&M	4 p.m.	SECN
Monday, Jan. 28		
*Vanderbilt at South Carolina	6 p.m.	SEC

Inside the Numbers

	A	A M
CATEGORY	AUBURN	TEXAS A&M
Points Per Game	77.6	69.8
Scoring Margin	+13.1	+13.8
Field Goal %	44.4%	42.8%
Opp. Field Goal %	41.0%	35.7%
3 pt Field Goal %	33.1%	33.7%
Opp. 3FG %	34.8%	24.2%
Rebounds	36.3	42.5
Opp. Rebounds	35.1	33.2
Rebound Margin	+1.2	+9.3
Turnovers	14.1	14.9
Opp. Turnovers	21.8	15.6
Steals	12.7	6.9
Opp. Steals	7.7	6.6
Blocks	2.9	3.6
Opp. Blocks	1.8	3.3

20 NCAA Tournaments • 3 Final Fours • 5 SEC Titles • 4 SEC Tournament Titles

Associated Press Top 25

	(Week 12: Jan. 21)					
Rk	Team	Record	Prev			
1	Notre Dame (22)	18-1	1			
2t	Baylor (7)	15-1	2			
2t	Connecticut (1)	16-1	3			
4	Louisville	17-1	4			
5	Oregon	17-1	5			
6	Stanford	16-1	6			
7	Mississippi State	17-1	7			
8	NC State	18-0	8			
9	Oregon State	15-3	10			
10	Marquette	16-3	14			
11	Maryland	16-2	9			
12	Texas	15-3	11			
13	Syracuse	15-3	12			
14	Rutgers	15-3	20			
15	Kentucky	16-3	16			
16	Arizona State	13-5	19			
17	lowa	14-4	22			
18	Gonzaga	17-2	13			
19	South Carolina	12-5	15			
20	lowa State	14-4	18			
21	Utah	16-1	NR			
22	Florida State	16-2	NR			
23	Michigan State	13-5	17			
24	Texas A&M	14-4	NR			
25	Missouri	15-4	NR			

Also receiving votes: BYU, **Tennessee**, Minnesota, Central Florida, Drake, Clemson, South Dakota, California, DePaul, Miami, Boise State, Indiana.

USA TODAY Coaches' Top 25

	(Week 12: Jan. 22)				
Rk	Team	Record	Prev		
1	Notre Dame (26)	18-1	1		
2	Connecticut (4)	16-1	2		
3	Baylor (2)	15-1	3		
4	Louisville	17-1	4		
5	Oregon	17-1	5		
6	Mississippi State	17-1	6		
7	Stanford	16-1	7		
8	NC State	18-0	8		
9	Marquette	16-3	13		
10	Maryland	16-2	9		
11	Oregon State	15-3	10		
12	Kentucky	16-3	15		
13	Texas	15-3	11		
14	Syracuse	15-3	12		
15	lowa	14-4	18		
16	Arizona State	13-5	16		
17	Gonzaga	17-2	14		
18	Rutgers	15-3	23		
19	Florida State	16-2	21		
20	South Carolina	13-5	20		
21	Michigan State	13-5	22		
22	lowa State	14-4	19		
23	Miami	16-4	NR		
24	Utah	16-1	NR		
25	Texas A&M	14-4	NR		

Also receiving votes: Drake, California, Central Florida, Missouri, Tennessee, DePaul, New Mexico, UAB, South Dakota, Purdue, Minnesota, Central Michigan, Troy, Butler, Alabama, Clemson, Boise State.

COMEBACK KIDS

Auburn completed what is believed to be the biggest comeback in program history on Jan. 17 when the Tigers overcame a 20-point, third-quarter deficit to pull off a 72-70 win at Vanderbilt. Auburn trailed 49-29 with less than 8 minutes to play in the third quarter and outscored the Commodores 43-21 the rest of the way.
 The previous biggest comeback (with records dating to the mid-1990s) came Feb. 8, 1995, when Auburn overcame a 19-point deficit to earn a 66-64 win at Western Kentucky.

» Under Coach Flo, the Tigers have overcome deficits of 15 points or more on nine occasions, including five deficits of exactly 17 points.

LARGEST DEFICITS OVERCOME - COACH FLO ERA

Deficit	Time	Opponent	Final Score	Date
20	3Q, 7:56	at Vanderbilt	72-70	1/17/19
17	1Q, 0:24	Tennessee	79-61	1/19/17
17	3Q, 5:27	at Vanderbilt	64-59	1/12/17
17	4Q, 9:49	Indiana	71-67	11/27/16
17	2Q, 3:51	Kentucky	66-61	1/3/16
17	2H, 17:35	Alabama	70-65 (2OT)	2/27/14
16	1Q, 3:19	Florida	84-55	12/31/17
16	1H, 0:19	at Tulane	70-65	11/28/13
15	1H, 7:10	Missouri	67-59	2/24/13

BALANCED SCORING RETURNS

Through the first 18 games, Auburn has four players averaging double-digit scoring. Janiah McKay, Unique Thompson, Daisa Alexander, and Crystal Primm - four of Auburn's starting five - all average at least 11 points per game.

>> For the first time since 2008, Auburn had six players finish in double-figures in the Tigers' 97-48 win over Grambling on Nov. 6.

» Junior Janiah McKay and freshman Robyn Benton led the way with 16 points, followed by junior Crystal Primm (15), sophomore Unique Thompson (14), and junior Daisa Alexander and senior Emari Jones (13).

The last time Auburn had at least six players score 10+ points, seven players did it against Sam Houston State on Dec. 5, 2008, when the Tigers set a school record with 119 points. That night, it was KeKe Carrier (19), DeWanna Bonner (18), Alli Smalley (16), Whitney Boddie (13), Reneisha Hobbs (13), Chantel Hilliard (13) and Sherell Hobbs (13).

>> The Tigers have had at least five players score in double figures in five games this season.

SEEING DOUBLE

» Auburn players have recorded nine double-doubles through 18 games with eight coming from sophomore Unique Thompson.

Thompson picked up her first SEC double-double of the year with 19 points and 12 rebounds against No.
 Tennessee on Jan. 3. She added a second conference double-double with 16 points and 13 rebounds at Vanderbilt on Jan. 17.

>> Thompson played a career-high 43 minutes and scored 21 points with 18 rebounds in an 86-81 OT win over North Carolina on Dec. 20.

>> Thompson earned her fifth double-double with 14 points and 17 rebounds in a 95-79 win over Oklahoma on Dec. 2.

>> Thompson had 16 points and 13 rebounds for her third straight double-double and fifth of the season vs. Louisiana-Lafayette (11/25). She has now had 3 straight double-doubles in back-to-back seasons.

» With her 19-point, 14-rebound effort at Iowa State, Thompson recorded her 10th career double-double. She had reached the milestone by halftime with 16 points and 10 rebounds in the opening 20 minutes; it was the second time in her career she had a double-double by

Game 19 | Auburn vs. Texas A&M | Jan. 24, 2019

halftime.

» Thompson's 19-point, 19-rebound double-double at New Mexico was her second of the season and marked a career-high in rebounding for the Auburn sophomore.

>> Thompson picked up where she left off in 2017-18 with her eighth career double-double, notching 14 points and 13 rebounds in the season-opener against Grambling. And Janiah McKay earned the second of her career with 16 points and 10 assists.

>> The last time two Auburn players had a doubledouble in the same game was Dec. 13, 2015, at Marquette, when Tra'Cee Tanner (13 pts/12 rebs) and Brandy Montgomery (24 pts/12 rebs) did so.

TURNING UP THE PRESSURE

 Auburn has forced at least 20 turnovers in 10 straight games and 15 of 18 this season. The Tigers are averaging 25.8 points off opponent turnovers.
 The Tigers are 5-0 this season and 49-8 under

Coach Flo when forcing at least 25 turnovers.

>> The Tigers scored 38 points off 27 North Carolina turnovers in an 86-81 OT win on Dec. 20 in Myrtle Beach, the most points off turnovers since scoring 41 vs. George Mason on Dec. 23, 2015.

» Auburn forced a season-high of 29 turnovers against Samford on Dec. 16, turning those into 30 points. The Tigers then forced 23 turnovers by Coastal Carolina two days later, scoring another 30 points.

>> As of Jan. 22, Auburn ranks No. 4 in the nation in turnover margin (+7.7), No. 6 in steals per game (12.7) and No. 16 in turnovers forced (21.8).

>> Last season, the Tigers forced at least 20 turnovers in 23 of 29 games, including 10 games with at least 25 opponent turnovers. Auburn was 8-2 last year when forcing at least 25 turnovers. Auburn ranked No. 2 in the nation in steals (13.2/game) and No. 3 in turnovers forced (22.9) for the 2017-18 season.

RAINTHREE COUNTY

» Auburn has broken the school record for singlegame 3-pointers twice so far this year. The most recent setting of the record game Dec. 22 at Elon when Auburn made 14 3-pointers; 11 of those came from freshmen - 5 from Robyn Benton, 4 from Brooke Moore, 2 from Erin Howard. Daisa Alexander, Emari Jones and Janiah McKay had one apiece.

>> 20 days earlier, Auburn set a new school record with 13 made 3-pointers in a 95-79 win over Oklahoma on Dec. 2. The Tigers got four apiece from Jones and Benton, three from Alexander and two from Moore.

>> The previous record for a single game had been 12, set on Dec. 5, 2007, in a 99-47 win over Colgate. Since 2000, the Tigers have made at least 10 treys in a game 10 times; the most recent was an 82-75 win at Florida on New Year's Day in 2017 when Auburn hit 11 from long range.

>> Auburn is averaging 7.1 made 3-pointers per game this season with 127 makes through 18 games. The program record for 3-pointers in a season is 181 (5.7/ game), set during the 2016-17 season.

WORKING OVERTIME

N Auburn played its first overtime game since 2017 on Dec. 20, defeating North Carolina 86-81 in the Carolinas Challenge in Myrtle Beach, S.C. It was Auburn's first OT win since defeating Arkansas 71-60 on Jan. 24, 2016.

CROSS-COUNTRY TREK

» From Nov. 10-14 as part of the Preseason WNIT that featured road games at New Mexico and Iowa State, the Tigers traveled 3,741 miles and visited six states in five days:

--Auburn to Atlanta Airport: 100 miles --Atlanta to Albuquerque: 1,271 miles --Albuquerque to Phoenix: 330 miles --Phoenix to Des Moines: 1,155 miles --Des Moines to Ames (and back): 80 miles --Des Moines to St. Louis: 237 miles --Des Moines to St. Louis: 237 miles --St. Louis to Atlanta: 468 miles --Atlanta to Auburn: 100 miles >> Auburn also made treks to New Orleans, Philadelphia, Myrtle Beach and Elon, N.C., as part of their non-conference schedule. The Tigers traveled a total of 7,427 miles during their non-conference season.

JONES OUT FOR SEASON

 Senior Emari Jones will miss the rest of the 2018-19 season after suffering a knee injury vs. Alabama State on Dec. 29. The Chicago, III., native was averaging 10.7 points and 4.8 rebounds and was Auburn's leading 3-point shooter before her injury.

AUBURN HONOR ROLL

Robyn Benton
 SEC Freshman of the Week (1/22)
 Janiah McKay
 SEC Player of the Week (12/23)
 WNIT All-Tournament Team
 Preseason All-SEC Second Team
 Brooke Moore
 SEC Freshman of the Week (12/31)

Vnique Thompson

--Preseason All-SEC Second Team

ON THIS DATE

Auburn is 7-5 all-time on Jan. 24. The Tigers' last game on this date was a 71-60 OT win over Arkansas in 2016.

NEW FACES

Auburn welcomes four newcomers to the roster for 2018-19, all freshmen. Joining the Tigers this season are Robyn Benton (G, 5-9, Conyers, Ga.); Brooke Moore (G, 5-7, McDonough, Ga.); Erin Howard (G/F, 6-1, Madison, Wis.); and Natalie Kelly (F, 6-3, Albany, La.).

 The Tigers' 2018-19 freshman class was rated the No. 13 signing class in the country by ESPN HoopGurlz.
 Redshirt junior G Crystal Primm (West Palm Beach, Fla.) is eligible this season after sitting out last year under NCAA transfer rules. She transferred to Auburn from Duke in the summer of 2017 and has two years of eligibility.

» Redshirt freshman Kiyae' White (Macungie, Pa.) will be in action this season after sitting out last year while rehabbing an injury.

WELCOME TO THE FAMILY

Auburn signed five players to NLIs during the early signing period in November.

The Tigers will welcome Lauren Hansen (5-8, G, Setauket, N.Y.); Annie Hughes (5-9, G, Pisgah, Ala.); Maliya Perry (6-0, G/F, Pickerington, Ohio); Morgan Robinson-Nwagwu (5-8, G, Norcross, Ga.); and Sania Wells (5-7, G, Hurley, Miss.) to The Plains beginning in the fall of 2019.

TIGERS IN THE PROS

DeWanna Bonner completed her ninth season in the WNBA in 2018, all with the Phoenix Mercury, after taking the 2017 season off for the birth of her twins. Bonner had one of her best pro seasons, averaging 17.3 points, 7.2 rebounds and 3.2 assists while starting all 34 games. She was a beast in the 2018 playoffs, averaging 24.0 points and 11.1 rebounds in seven postseason games. Bonner was named the Associated Press' WNBA Comeback Player of the Year. » Brandy Montgomery is playing in Europe for her second season, currently on the roster of Luxembourg side Etzella Ettelbruck. Last year, she played for Visby in Sweden, averaging 16.3 points, 5.1 rebounds and 1.8 assists while helping her team to the league semifinals.

NCAA RPI Report (AU & Opponents)

(thru games of 1/21/19)

Record

17-1

14-4

13-5

12-6

14-4

15-5

15-2

10-9

16-3

15-3

12-6

14-5

12-7

10-9

5-11

8-10

5-13

7-9

8-11

8-8

10-8

5-13

4-12

6-12

5-11

6-12

AU Result

L 59-85

L 64-67

L 69-78

W 79-76

--

--

W 66-56

W 95-79

W 97-48

W 72-70

W 96-44

W 84-78

W 80-59

W 64-56

W 83-50

W 73-46

W 71-59

W 81-70

W 86-81 OT

Rk

9

13

18

30

31

34

41

44

45

47

48

50

119

120

137

160

172

189

193

205

212

213

225

228

263

278

Team

Mississippi State

South Carolina

Iowa State

Tennessee

Texas A&M

New Mexico

North Carolina

Missouri

Kentucky

AUBURN

Arkansas

Georgia

Alabama

Oklahoma

Grambling

Vanderbilt

Ole Miss

Florida

Samford

St. Joseph's

Coastal Carolina

Nicholls State

Alabama State

Louisiana-Lafayette

Flon

LSU

20 NCAA Tournaments • 3 Final Fours • 5 SEC Titles • 4 SEC Tournament Titles

Auburn	in the	SEC	8	Ν	C/	AA S	Sta
			-	-	-		

its

Category Scoring Offense	u asmoc of 1/2	1/10)	
Scoring Offonso	<i>u games of 1/2</i> Value	SEC	NC
Sconing onense	77.6	3rd	2
Scoring Defense	64.4	8th	19
Scoring Margin	+13.1	4th	3
Field Goal Pct.	.444	2nd	З
Field Goal Pct. Def.	.410	12th	24
3-pt FG Pct.	.331	6th	104
3-pt FG Pct. Def.	.348	13th	31
Free Throw Pct.	.720	5th	9
Rebounds	36.3	12th	24
Rebound Margin	+1.2	8th	162
Off. Rebounds	13.9	5th	
Def. Rebounds	22.4	13th	
Assists	13.6	8th	14
Assist/Turnover	1.0	5th	8
Blocks	2.9	11th	20
Turnover Margin	+7.7	2nd	
Turnovers Forced	21.8	2nd	1
Steals	12.7	1st	
INDIVIDUALS (All Gan Scoring	nes)		
Janiah McKay	14.1	13th	
Daisa Alexander	12.8	23rd	
Unique Thompson	12.7	24th	
Rebounding			
Unique Thompson	10.7	3rd	2
Field Goal Pct.	500	2 1	-
Unique Thompson	.590	2nd	2
Assists Janiah McKay	4.6	5th	8
Free Throw Pct.			
Janiah McKay	.821	4th	8
Crystal Primm	.735	14th	23
Steals		T a 1	
Daisa Alexander	2.5	T-2nd	4
Janiah McKay	2.5	T-2nd	4
Crystal Primm	2.2	5th	10
Unique Thompson	1.8	11th	21
3-Point FG Made Daisa Alexander	1.6	15th	
Offensive Rebounds		2.4	
	4.1	2nd	1
Unique Thompson			

	Auburn Caree	er Scoring	
No.	Player	Years	Points
1.	DeWanna Bonner	2005-09	2,162
2.	Becky Jackson	1980-84	2,068
З.	Vickie Orr	1985-89	2,035
4.	Marianne Merritt	1975-79	1,979
5.	Carolyn Jones	1988-91	1,831
6.	Natasha Brackett	2001-05	1,716
7.	Brandy Montgomery	2013-17	1,644
8.	Mae Ola Bolton	1984-88	1,616
9.	Alli Smalley	2007-11	1,601
10.	Angie Hannah	1978-82	1,583
11.	Tyrese Tanner	2010-14	1,515
12.	Le'Coe Willingham	1999-03	1,475
13.	Janiah McKay	2015-present	1,452
14.	Lori Monroe	1979-83	1,415
15.	Tasha Hamilton	1997-01	1,402
16.	Sherell Hobbs	2005-09	1,372
17.	Linda Godby	1986-90	1,365
18.	Tra'Cee Tanner	2012-16	1,327
19.	Debra Larkin	1981-85	1,310
20.	C.C. Hayden	1989-92	1,306
21.	Katie Frerking	2013-17	1,271
22.	Conswella Sparrow	1997-00	1,249
23.	Blanche Alverson	2009-13	1,244
24.	Brenda Hill	1981-85	1,222
25.	Monique Morehouse	1992-96	1,191
26.	Lauretta Freeman	1989-93	1,188
27.	Hasina Muhammad	2001-15	1,184
	Sharon Stewart	1984-88	1,184
29.	Ruthie Bolton	1985-89	1,176
30.	Tiffany Krantz	1996-00	1,136

Auburn Career Assists

No.	Player	Years	Assists
1.	Whitney Boddie	2005-09	603
2.	Renae Halbrooks	1978-82	593
З.	Helene Baroody	1983-87	587
4.	Kristen Mulligan	1992-96	551
5.	Ruthie Bolton	1985-89	526
6.	Martha Monk	1979-81	525
7.	Chantel Tremitiere	1987-91	490
8.	Tlffany Krantz	1996-2000	414
9.	Janiah McKay	2015-present	397
10.	Debra Larkin	1981-85	386
11.	Samantha Williams	1991-96	323
12.	Nicole Louden	2001-05	311
13.	Katie Frerking	2013-17	307
14.	Alli Smalley	2007-11	303
15.	Morgan Toles	2009-11	267
16.	Najat Ouardad	2011-13	259
17.	Cindy Sagrera	1981-84	254
18.	Mae Ola Bolton	1984-88	252
19.	Nitasha Brown	2002-06	236
20.	DeWanna Bonner	2005-09	226
21.	Tasha Hamilton	1997-2001	219
22.	Angie Hannah	1978-82	214
23.	Lynn Stevenson	1987-91	212
24.	LaRita Spencer	1999-2001	209
25.	Terryland Robinson	1989-93	207
	Diann McNeil	1984-88	202
27.	Justine Agbatan	1995-98	201
28.	Nancy Derrick	2000-04	200
	Sherell Hobbs	2005-09	200
30.	Tamela McCorvey	2006-08	189

Auburn Career Record Updates

	Auburn Career Steals					
No.	Player	Years	Steals			
1.	Mae Ola Bolton	1985-88	282			
2.	Kristen Mulligan	1993-96	253			
З.	Ruthie Bolton	1986-89	246			
4.	Debra Larkin	1982-85	242			
5.	Helene Baroody	1984-87	240			
6.	Katie Frerking	2013-17	234			
7.	Sherell Hobbs	2005-09	231			
8.	Hasina Muhammad	2011-15	223			
9.	DeWanna Bonner	2005-09	208			
10.	Natasha Brackett	2001-05	202			
	Janiah McKay	2015-present	199			

	Auburn Career Free	Throws Mad	e
No.	Player	Years	FTs
1.	DeWanna Bonner	2005-09	600
2.	Carolyn Jones	1988-91	438
3.	Janiah McKay	2015-present	378
4.	Tyrese Tanner	2010-14	376
5.	Conswella Sparrow	1997-00	346
	Le'Coe Willingham	1999-04	346
7.	Becky Jackson	1980-84	340
	Vickie Orr	1985-89	307
9.	Marianne Merritt	1975-79	305
10.	Tasha Hamilton	1997-01	296

Au	AUDURN CAREER FREE-INFOW PCL. (min 150 att.)					
No.	Player	Years	Pct. (FT-FTA)			
1.	Carolyn Jones	1988-91	.810 (438-541)			
2.	Kristen Mulligan	1992-96	.796 (191-240)			
З.	DeWanna Bonner	r 2005-09	.795 (600-777)			
4.	Laticia Morris	1995-97	.787 (233-296)			
5.	Whitney Boddie	2005-09	.777 (219-282)			
6.	Linda Godby	1986-90	.774 (185-239)			
7.	Janiah McKay	2015-present	.771 (378-490)			
8.	Brenda Hill	1982-83	.76752 (208-271)			
9.	Helene Baroody	1983-87	.76732 (155-202)			
10.	Patrena Scruggs	1987-89	.749 (128-171)			

C

Auburn Career Double-Doubles

No.	Player	Years	D-Ds
1.	DeWanna Bonner	2005-09	40
2.	Lauretta Freeman	1989-93	38
3.	C.C. Hayden	1989-92	30
4.	Le'Coe Willingham	1999-04	29
5.	Vickie Orr	1985-89	27
6.	Monique Morehouse	1992-96	24
7.	Becky Jackson	1980-84	19
8.	Unique Thompson	2017-present	15
	Conswella Sparrow	1997-00	15
10.	Tra'Cee Tanner	2012-16	14
11.	Tasha Hamilton	1997-01	13
	Sharon Stewart	1984-88	13
13.	Daniellette Coleman	1992-94	12
	Marita Payne	2002-06	12
15.	Whitney Boddie	2005-09	11
	KeKe Carrier	2005-10	11
17.	Tia Miller	2001-04	8
	Tara Williams	1995-97	8
19.	Katie Frerking	2013-17	7
	Linda Godby	1986-90	7
	Laticia Morris	1995-97	7
	Mandisa Stevenson	2002-04	7
	Tyrese Tanner	2010-14	7
24.	Justine Agbatan	1995-98	6
	Brenda Hill	1982-83	6
	Kendall Mago	1988-92	6
	Samantha Williams	1991-96	6
28.	Ruthie Bolton	1985-89	5
	Jordan Greenleaf	2006-11	5

Auburn Career Rebounding

No.	Player	Years	Rebounds
1.	Becky Jackson	1980-84	1,118
2.	DeWanna Bonner	2005-09	1,047
3.	Lori Monroe	1979-83	1,015
4.	Vickie Orr	1985-89	1,006
5.	Lauretta Freeman	1989-93	976
6.	Marianne Merritt	1975-79	972
7.	Le'Coe Willingham	1999-03	927
8.	Monique Morehouse	1992-96	792
9.	Jordan Greenleaf	2006-11	761
	Charlene Thomas	1984-87	761
11.	Tra'Cee Tanner	2012-16	758
12.	Sharon Stewart	1984-88	757
13.	C.C. Hayden	1989-92	749
	Kendall Mago	1988-92	749
15.	Tasha Hamilton	1997-01	663
16.	Mae Ola Bolton	1984-88	653
17.	Marita Payne	2002-06	630
18.	Katie Frerking	2013-17	627
19.	Sherell Hobbs	2005-09	612
20.	Brenda Hill	1982-85	604
21.	Blanche Alverson	2009-13	602
22.	KeKe Carrier	2005-10	600
23.	Angie Hannah	1978-82	588
24.	Linda Godby	1986-90	580
25.	Tyrese Tanner	2010-14	572
	Conswella Sparrow	1997-00	572
27.	Diann McNeil	1984-88	498
28.	Samantha Williams	1991-96	495
29.	Hasina Muhammad	2011-15	494
30.	Ruthie Bolton	1985-89	490
	Unique Thompson	2017-preser	nt 419

Game 19 | Auburn vs. Texas A&M | Jan. 24, 2019

Auburn Individual & Team Records

Single Game	
Points	
	17, Becky Jackson vs. UAB (1982-83)
Field Goal Attempts	
	1.000 (12-12), Laticia Morris vs. S. Alabama (Jan. 14, 1997)
3PT Field Goals	8, Tiffany Krantz vs. Troy State (Nov. 21, 1997)
	1.000 (7-7), Tiffany Krantz vs. Vanderbilt (Jan. 29, 1997)
	14, DeWanna Bonner vs. Tennessee (Jan. 25, 2009)
	17, Becky Jackson vs. Iona (Dec. 13, 1980)
FT Percentage	1.000 (11-11), Conswella Sparrow vs. Georgia (Jan. 17, 1998)
	1.000 (11-11), Lori Nero vs. Missouri State (Mar. 17, 2000)
	1.000 (11-11), Sherell Hobbs vs. Stephen F. Austin (Jan. 3, 2009)
	1.000 (11-11), Janiah McKay vs. Texas A&M (Jan. 7, 2018)
	18, Martha Monk vs. Alabama State (1980-81)
	13, Marita Payne vs. Arkansas (Feb. 3, 2005)
Steals	10, Kristen Mulligan vs. NE Illinois (Dec. 18, 1992)
	10, Ruthie Bolton vs. Long Beach St. (April 1, 1988)
	10, Mae Ola Bolton vs. Kentucky (Feb. 3, 1987)

Season

Points	
Scoring Average	
Field Goals	
Field Goal Attempts	
Field Goal Percentage	663 (222-335), Becky Jackson (1982-83)
3PT Field Goals	
3PT Field Goal Attempts	
3PT FG Percentage	429 (48-112), Kristen Mulligan (1994-95)
Free Throws	
Free Throw Attempts	
Free Throw Percentage	
Rebounds	
Rebounding Average Assists	
Assists	
Assists Average	
Assists Average Blocks	
Steals	
Double-Doubles	

Career

Points	
Scoring Average	
Field Goals	
Field Goal Attempts	1,795, Marianne Merritt (1975-79)
Field Goal Percentage	
3PT Field Goals	
3PT Field Goal Attempts	
3PT Field Goal Percentage	
Free Throws	
Free Throw Attempts	
Free Throw Percentage	
Rebounds	
Rebounding Average Assists	10.0, Marianne Merritt (1975-79)
Assists	603, Whitney Boddie (2005-09)
Assists Average	
Blocks	
Steals	
Double-Doubles	40, DeWanna Bonner (2005-09)

Triple-Doubles

Only three players ever at Auburn, male or female, have recorded a triple-double in a game, with two coming from the women's team: Marita Payne and Whitney Boddie. Payne recorded the first ever on Feb. 3, 2005 with 15 points, 12 rebounds and 13 blocks against Arkansas. Boddie followed up with one on Dec. 5, 2008 with 24 points, 11 rebounds and 12 assists against Sam Houston State.

Single Game	
	64 vs. Jacksonville State (Jan. 19, 1999)
Field Goals	
Field Goal Attempts	
Field Goal Percentage	
	833 (5-6) vs. Charleston Southern (Nov. 23, 2001)
Free Throws	
Free Throw Percentage	
Steals	
Opponent Turnovers	
Fewest Fouls	6 vs. Alabama State (Feb. 20, 1991)
	5 at Alabama (Feb. 26, 2004)
	5 vs. Florida (Dec. 31, 2017)

Season

Points	2,945 in 1987-88
Scoring Average	87.1 in 1986-87
FIEld Goals	
Field Goal Attempts	2,468 in 1987-88
Field Goal Percentage	524 (1,201-2,292) in 1986-87
3PT Field Goals	
3PT Field Goal Attempts	639 in 2016-17
3PT Field Goal Percentage	406 (26-64) in 1987-88
Free Throws	572 in 1989-90
Free Throw Attempts	
Free Throw Percentage	749 (519-693) in 1990-91
Rebounds	1,652 in 1987-88
Rebounding Average	
Rebounding Margin	+15.7 in 1987-88
Assists	674 in 1987-88
Blocks	207 in 2005-06
Steals	
Turnovers Forced	709 in 2016-17
Wins	
Consecutive Wins	
Consecutive Home Wins	68 from 1986-91
Losses	18 in 1977-78/1978-79/2014-15

TIGERS' RECORD WHEN...

	2018-19	Under Coach Flo
At Home	6-2	67-31
On the Road	7-1	32-50
At a Neutral Site	2-0	18-13
When wearing white	5-2	66-25
When wearing orange		7-10
When wearing blue		40-55
When wearing pink		4-4
Leading at the half		92-19
Trailing at the half	3-1	25-69
Tied at the half	0-1	0-6
Scores 100+ points	0-0	0-0
Scores 90-99 points		6-0
Scores 80-89 points		25-1
Scores 70-79 points		34-6
Scores 60-69 points		36-20
Scores fewer than 60 points		14-67
Holds opponent to 41-50 points		30-3
Holds opponent to 31-40 points		6-0
Holds opponent to under 30 points		2-0
Force 25 or more turnovers		48-8
Shoots 50% FG or better		31-2
Shoots 40-49% FG		61-22
Shoots 39.9% or under FG		24-71
Holds opponent under 30% FG		24-2
Shoots higher FG% than opponent		96-21
Shoots lower FG% than opponent.		21-68
Shoots same FG% as opponent		0-3
Shoots higher FT% than opponent		49-35
Shoots lower FT% than opponent.		67-59
Shoots same FT% as opponent		0/ 55
Out-rebounds opponent		72-25
Out-rebounded by opponent		39-68
Tied in rebounds		5-2
Versus ranked opponent		4-43
In overtime		4-45
Games decided by 3 points or less .		9-14
Games decided by 4-5 points of less .		11-13
Games decided by 6-10 points		28-25
Games decided by 11-20 points		33-26
Games decided by 21-30 points		23-10
Games decided by 30+ points	- ۲-۲	13-6
On Television/Digital In November		58-63
		31-13
In December		38-8 16-36
In January		
In February In March		19-26 11-11
111 MdlUl	0-0	11-11

2018-19 Auburn Superlatives...

First Half

Most points scored in the first quarter	
Most points scored in the second quarter	27, vs. Oklahoma (12/2/18)
Most points scored in the first half	
Most points scored in the first half Fewest points scored in the first half	25, at Florida (1/6/19)
Fewest points allowed in the first half Most points allowed in the first half	
Best FG % in the first half Worst FG % in the first half	
Worst FG % in the first half	
Best FG % by an opponent in the first half	
Worst FG % by an opponent in the first half	
Most rebounds in the first half	
Fewest rebounds in the first half	
Most rebounds by an opponent in the first half	3, vs. Oklahoma (12/2/18) & vs. Coastal Carolina (12/18/18)
Fewest rebounds by an opponent in the first half	
,	

Second Half

Jecona nan	
Most points scored in the third quarter	
Most points scored in the fourth quarter	
Most points scored in an overtime period	
Most points scored in the second half	
Most points scored in the second half Fewest points scored in the second half	
Fewest points allowed in the second half	
Most points allowed in the second half	
Best FG % in the second half	
Worst FG % in the second half	
Best FG % by an opponent in the second half	
Worst FG % by an opponent in the second half Most rebounds in the second half	
Most rebounds in the second half	
Fewest rebounds in the second half	
Most rebounds by an opponent in the second half	
Fewest rebounds by an opponent in the second half	

Game

 Gaine	
Most points scored	
Fewest points scored	59, vs. Mississippi State (1/14/19)
Most points allowed	
Fewest points allowed	
Best FG %	
Worst FG %	
Best FG % by an opponent	
Worst FG % by an opponent	
Most rebounds	
Fewest rebounds	
Most rebounds by an opponent43, vs.	. Tennessee (1/3/19) & vs. Mississippi State (1/14/19)
Fewest rebounds by an opponent	

Miscellaneous

10.20	MISCEIIdHEUUS	
19-26	Highest-scoring quarter	
11-11	Lowest-scoring quarter	7, 3Q at Iowa State (11/13/18)
	Highest-scoring opponent quarter	26, 4Q vs. Oklahoma (12/2/18) & 3Q vs. Mississippi State (1/14/19)
	Lowest-scoring opponent quarter	
	Largest margin in a single quarter	
	Largest margin of victory	
	Smallest margin of victory	
	Largest margin of defeat	
	Smallest margin of defeat	
	Largest halftime lead	
	Smallest halftime lead	
	Times tied at halftime	
	Largest halftime deficit	
	Smallest halftime deficit	
	Largest rebounding margin	+27, vs. Grambling (11/6/18) +1, vs. Louisiana-Lafayette (11/25/18) & at XULA (11/28/18)
	Smallest rebounding margin	
	Last time tied in rebounding	
	Largest rebounding deficit	
	Smallest rebounding deficit	-2, vs. Samford (12/16/18)
	Largest deficit overcome to win game	
	Largest lead lost	20, at Vanderbilt (1/17/19)

20 NCAA Tournaments • 3 Final Fours • 5 SEC Titles • 4 SEC Tournament Titles

Never

.....Never

MISCELLANEOUS STATISTI		~
Double-Doubles Unique Thompson	Season 8	Career 15
Janiah McKay	0 1	2
Janian McKay	I	Z
30+ Point Games	Season	Career
20+ Point Games	Season	Career
Janiah McKay	4	21
Daisa Alexander	3	9
Unique Thompson	1	4
Brooke Moore	1	1
10+ Rebound Games	Season	Career
Unique Thompson	9	20
onique monipson	5	20
10+ Assist Games	Season	Career
Janiah McKay	1	2
5+ Steal Games	Season	Career
Crystal Primm	2	2
Daisa Alexander	1	2
Janiah McKay	0	5
Erica Sanders	0	1
5+ Block Games	Season	Career
Unique Thompson	0	1
GAMES LED AUBURN IN	-	
Scoring	Season	Career 35
Janiah McKay Unique Thompson	7 6	35 11
Daisa Alexander	5	12
Robyn Benton	1	12
Emari Jones	1	1
Brooke Moore	1	1
Crystal Primm	1	1
,	_	_
Rebounding	Season	Career
Unique Thompson	16	35
Daisa Alexander	1	3
Crystal Primm	1	1
Erin Howard	1	1
Emari Jones	0	3
Abigayle Jackson	0	2
Janiah McKay	0	2
Erica Sanders	0	2
Assists	Season	Career
Janiah McKay	9	66
Daisa Alexander	3	4
Erica Sanders	1	6
Unique Thompson	1	3
Emari Jones	1	2
Erin Howard	1	1
(includes games where lead	was shared)	

2018-19 DOUBLE-DOUBLES

Unique Thompson vs. Grambling (14 pts, 13 reb) Janiah McKay vs. Grambling (16 pts, 10 ast) Unique Thompson at New Mexico (19 pts, 19 reb) Unique Thompson at Iowa State (19 pts, 14 reb) Unique Thompson vs. UL-Lafayette (16 pts, 13 reb) Unique Thompson vs. Oklahoma (14 pts, 17 reb) Unique Thompson vs. North Carolina (21 pts, 18 reb) Unique Thompson vs. Tennessee (19 pts, 12 reb) Unique Thompson at Vanderbilt (16 pts, 13 reb)

Last Time an Auburn Team... Scored 100 points Auburn 119, Sam Houston State 54, in Auburn, Ala. (Dec. 5, 2008) Did not attempt a free throw..... Had 25+ stealsNever Had 10-14 blocks 10 - vs. Louisiana Tech in Auburn, Ala. (Nov. 19, 2017) Played three or more overtimes.....
 Shot 20-30% in a half
 20.0% (6-of-30), 2nd half vs. Vanderbilt in Auburn, Ala. (Feb. 12, 2018)

 Shot less than 20% in a half
 18.4% (7-of-38), 1st half vs. Missouri in Auburn, Ala. (Feb. 15, 2018)
 Failed to make a 3-point field goal...... Ala. (Dec. 9, 2017) Defeated a Top-25 opponent......Auburn 80, #16 Florida 58, in Auburn, Ala. (Feb. 14, 2016) Defeated a Top-10 opponent Auburn, Ala. (Jan. 3, 2016)

Last Time an Auburn Player	
Scored 25 points	
Scored 30 points	
Scored 35 points	
Scored 40 points	
Had 10+ rebounds	
Had 15+ rebounds	18 - Unique Thompson vs. North Carolina in Myrtle Beach, S.C. (Dec. 20, 2018)
Had 20 rebounds	
Had 10 assists	10 - Janiah McKay vs. Grambling State (Nov. 6, 2018)
Had 5 blocks	
Had 7 blocks	
Had 10 blocks	
Had 5 steals	
Had 10 steals	
Made 10 field goals10	Unique Thompson [10-18] vs. North Carolina in Myrtle Beach, S.C. (Dec. 20, 2018)
Attempted 20 field goals	20 - Janiah McKay (10-20) vs. Tennessee [SEC] in Nashville, Tenn. (March 1, 2018)
Attempted 25 field goals	28 - Brandy Montgomery (8-28) at Marquette in Milwaukee, Wis. (Dec. 13, 2015)
Made 5 three-point field goals	5 - Brooke Moore vs. Alabama State in Auburn, Ala. (Dec. 29, 2018)
Made 8 three-point field goals	
Attempted 10 three-point field goals	
Attempted 15 three-point field goals	
Made 10 free throws	10 - Janiah McKay [10-13] vs. North Carolina in Myrtle Beach, S.C. (Dec. 20, 2018)
	Never
Shot 100% at the free throw line (min. 10 attempts)	11-11 - Janiah McKay vs. Texas A&M in Auburn, Ala. (Jan. 7, 2018)

Game 19 | Auburn vs. Texas A&M | Jan. 24, 2019

2018-19 AUBURN WUMEN 5 BA	SKEIBALL	Game 19 Audurn VS. Texas Adm Jan. 24, 201
SEC PRESEASON POLL (Media Vote)	Had a double-double	Unique Thompson (16 pts/13 reb) vs. Vanderbilt in Nashville, Tenn. (Jan. 17, 201
Order of Finish		
1. Mississippi State		
2. South Carolina	Had 5 consecutive double-doubles	
3. Tennessee		
4. Georgia	Two players had a double-double	Unique Thompson (14 p/13 r) & Janiah McKay (16 p/10 a) vs. Grambling State (Nov. 6, 201
5. Missouri		
6. Texas A&M	Recorded a double-double with points and assi	istsJaniah McKay (16 pts/10 assists) vs. Grambling State (Nov. 6, 201
	Scored 20 points & nad 20 rebounds	Lauretta Freeman (30 pts/21 rebs.) vs. Alabama, (Feb. 17, 199
7. Kentucky		
8. Auburn		McKay (21) and Unique Thompson (21) vs. North Carolina in Myrtle Beach, S.C. (Dec. 20, 201
a. LSU		Laticia Morris (33 points) & Tara Williams (30 points) vs. South Alabama (Jan. 14, 199
IO. Alabama		Janiah McKay: 27 at South Carolina, 26 vs. Arkansas (Jan. 11-14, 201
1. Arkansas	Had 3 straight 25-point games	iah McKay: 25 pts vs. Texas A&M, 27 pts at South Carolina, 26 pts vs. Arkansas (Jan. 7-14, 201
	Zero players scored in double figures	at Georgia in Athens, Ga. (Jan. 28, 201
2. Florida	Only one player scored in double figures	
3. Vanderbilt	Five players scored in double figures	ompson (19), Primm (16), Alexander (13), Howard (11), McKay (10) vs. Tennessee (Jan. 3, 201
4. Ole Miss	Civ players scored in double figures	y/Benton (16), Primm (15), Thompson (14), Alexander/Jones (13) vs. Grambling (Nov. 6, 201
	Six players scored in double figuresMickay	y/ Benton (16), Primm (15), Thompson (14), Alexander/ Jones (13) vs. Grambling (Nov. 6, 201
Player of the Year	Seven players scored in double figures	Carrier (19 pts.), Bonner (18 pts.), Smalley (16 pts.), Boddie (13 pt
,		R. Hobbs (13 pts.), Hilliard (13 pts.) & S. Hobbs (10 pts.) vs. Sam Houston State (Dec. 5, 200
eaira McCowan, Mississippi State		e Thompson (13) and Emari Jones (10) vs. Louisiana-Lafayette in Auburn, Ala. (Nov. 25, 201
	Three players had 10 rebounds	Jordan Greenleaf (12 rebs.), DeWanna Bonner (12 rebs.) & Whitney Boddie (10 reb
All-SEC Team		vs. Oakland (Nov. 21, 200
Caliya Robinson, Georgia	Played every minute	Jordan Greenleaf (40 mins.) vs. Florida in Duluth, Ga. [SEC] (Mar. 4, 201
		Unique Thompson (43 mins.) vs. North Carolina in Myrtle Beach, S.C. (Dec. 20, 201
Anriel Howard, Mississippi State	Attempted a slam dunk	
eaira McCowan, Mississippi State	Made a shot from half-court or beyond	Brooke Moore (2nd quarter) vs. Alabama State in Auburn, Ala. (Dec. 0, 20
ophie Cunningham, Missouri	made a shot from fair-toult of beyonu	
lexis Jennings, South Carolina	Last Time on Auburn Opponent	
Rennia Davis, Tennessee	Last Time an Auburn Opponent	
	Shot less than 30% in a game (SEL)	
hennedy Carter, Texas A&M	Shot less than 30% in a game (Non-conf)	Alabama State - 29.8% (14-of-47) in Auburn, Ala. (Dec. 29, 201
	Shot 60% in a game	Vanderbilt - 61.0% in Nashville, Tenn. (Jan. 17, 201
EC PRESEASON POLL (Coaches' Vote)	Scored 90 points	
rder of Finish		
Mississippi State		
. South Carolina		
. Georgia		
. Tennessee		
	Scored less than 10 points in a quarter	
. Missouri	Scored less than 10 points in all four quarters	
. Texas A&M	Scored 30 or more points in a guarter	
Kentucky		
. Auburn		
LSU		
	Usd E0 robounds	EC Alabama in Auburn, Ala. (Dec. 31, 20
). Alabama		
. Arkansas		
2. Florida		
3. Vanderbilt		
	Had 35+ turnovers	
. Ole Miss		
ayer of the Year		
eaira McCowan, Mississippi State		
ana miccowan, mississippi state		
II-SEC First Team		11 - Florida in Gainesville, Fla. (Jan. 6, 20
aliya Robinson, Georgia		
aci Morris, Kentucky		50 - Alabama State in Auburn, Ala. (Dec. 29, 201
nriel Howard, Mississippi State		
aira McCowan, Mississippi State		
ophie Cunningham, Missouri		
yasha Harris, South Carolina	Least Time on One in- Discon	
	Last Time an Opposing Player	
ennia Davis, Tennessee		
hennedy Carter, Texas A&M	Scored 30+ points (SEC)	
	Scored 35+ points	
II-SEC Second Team	Attemnted 25 field goals	
1alica Monk, Arkansas		Mama laskeen (an) and Danie Davis (an) of Tanana in Astrona Ale (a)
aniah McKay, Auburn		Meme Jackson (27) and Rennia Davis (23) of Tennessee in Auburn, Ala. (Jan. 3, 20
Inique Thompson, Auburn		by LSU in Baton Rouge, Chatman (22 pts), Johnson (21 pts) & Lowery (20 pts) (Jan. 12, 19)
Favlor Murrav. Kentucky	Five players scored in double figures	Lorenzen (10), Needles (11), Lewis (10), Williams (11), Copeland (12) of Florida (Jan. 4, 201
		M(III) (10) I

Had 10 blocks

Jania Unia Taylor Murray, Kentucky Ayana Mitchell, LSU Shandricka Sessom, Ole Miss Amber Smith. Missouri Alexis Jennings, South Carolina Evina Westbrook. Tennessee

2018-19 Auburn Individual Highs...

First Half

Points	
Field Goals Made	6, 4x; last, Unique Thompson at Vanderbilt (1/17/19)
Field Goal Attempts	10, 2x; last, Unique Thompson vs. Tennessee (1/3/19)
3-Point Field Goals Made	
3-Point Field Goal Attempts	
Free Throws Made	6, Janiah McKay at New Mexico (11/11/18)
Free Throws Attempted	
Rebounds	11, 2x; last, Unique Thompson vs. Oklahoma (12/2/18)
Assists	5, 2x; last, Janiah McKay vs. Nicholls State (11/9/18)
Blocked Shots2, 3	x; last, Unique Thompson vs. Alabama State (12/29/18)
Steals	4, Crystal Primm vs. Mississippi State (1/14/19)

Second Half

Points	17, Brooke Moore vs. Alabama State (12/29/18)
Field Goals Made	
Field Goal Attempts	11, Janiah McKay at Iowa State (11/13/18)
3-Point Field Goals Made	3, 4x; last, Brooke Moore vs. Mississippi State (1/14/19)
3-Point Field Goal Attempts	8, Brooke Moore vs. Alabama State (12/29/18)
Free Throws Made	9, Janiah McKay at St. Joseph's (12/6/18)
Free Throws Attempted	10, 2x; last, Crystal Primm vs. Coastal Carolina (12/18/18)
Rebounds	11, Unique Thompson vs. UL-Lafayette (11/25/18)
Assists	5, Janiah McKay vs. Grambling (11/6/18)
Blocked Shots	2, 5x; last, Howard/Jackson vs. Alabama State (12/29/18)
Steals	

Game

Points	23, Brooke Moore vs. Alabama State (12/29/18)
Field Goals Made	
Field Goal Attempts	
3-Point Field Goals Made	5, 2x; last, Brooke Moore vs. Alabama State (12/29/18)
3-Point Field Goal Attempts	13, Brooke Moore vs. Alabama State (12/29/18)
Free Throws Made	10, Janiah McKay vs. North Carolina (12/20/18)
Free Throws Attempted	
Rebounds	19, Unique Thompson at New Mexico (11/11/18)
Assists	10, Janiah McKay vs. Grambling (11/6/18)
Blocked Shots3,	2x; last, Unique Thompson vs. Alabama State (12/29/18)
Steals	

2018-19 Auburn Team Highs...

First Half

Points	
Field Goals Made	
Field Goal Attempts	41 vs. North Carolina (12/20/18)
3-Point Field Goals Made	
3-Point Field Goal Attem	ots17 vs. CCU (12/18/18) & vs. Alabama State (12/29/18)
Free Throws Made	15 at New Mexico (11/11/18)
Free Throws Attempted	
Rebounds	
Assists	
Blocked Shots	
Steals	9 vs. North Carolina (12/20/18) & vs. Alabama State (12/29/18)

Second Half

Points	53 vs. Grambling (11/6/18)
Field Goals Made	22 vs. Grambling (11/6/18)
Field Goal Attempts	
3-Point Field Goals Made	7 vs. Oklahoma (12/2/18) & at Elon (12/22/18)
3-Point Field Goal Attempts	18 vs. Alabama State (12/29/18)
Free Throws Made16 v	s. CCU (12/18/18) & vs. Alabama State (12/29/18)
Free Throws Attempted	
Rebounds	25 vs. Grambling (11/6/18)
Assists	
Blocked Shots	6 vs. Alabama State (12/29/18)
Steals	

Game

Points	97 vs. Grambling (11/6/18)
Field Goals Made	38 vs. Grambling (11/6/18) & at Elon (12/22/18)
Field Goal Attempts	85 vs. North Carolina (12/20/18)
3-Point Field Goals Made	14 at Elon (12/22/18)
3-Point Field Goal Attempts	
Free Throws Made	
Free Throws Attempted	
Rebounds	53 vs. Grambling (11/6/18)
Assists	24 vs. Grambling (11/6/18)
Blocked Shots	9 vs. Alabama State (12/29/18)
Steals	20 vs. North Carolina (12/20/18)
Turnovers Forced	29 vs. Samford (12/16/18)

Specialty Statistics (Auburn-Opponent)

Opponent	Points in the Paint	Points off Turnovers	2nd-Chance Points	Fast-Break Points	Bench Points
Grambling	44 -22	28- 19	28 -9	15-12	26-15
Nicholls State	36-22	29-11	11-2	12-6	17-10
at New Mexico	40-24	16-12	18-11	11- 26	12-20
at Iowa State	20-26	19- 19	7-14	2-2	5-7
Louisiana-Lafayette	32-24	27-17	7-12	12-4	22-18
at Xavier (La.)	32-20	27-16	16-11	8-2	20- 32
Oklahoma	40-30	25-10	11-11	16 -6	26-17
at St. Joseph's	36-26	20-4	5-7	14-7	14-22
Samford	26-22	30-3	12-3	6-4	15-24
vs. Coastal Carolina	32-34	30-14	20- 20	6-2	19-29
vs. North Carolina	42-26	38 -16	24-13	2-6	13-25
at Elon	40-16	27-7	18-7	12-0	41-17
Alabama State	22-18	34-5	18-14	8-6	49 -22
Tennessee	34-32	20-13	19-14	2-12	0-3
at Florida	30-14	31-12	5-7	6-4	6-21
at Alabama	42-26	28-18	6-11	8-2	12-3
Mississippi State	20- 44	20-15	11-18	13-12	19-27
at Vanderbilt	38-26	24-17	19-7	4-2	13-4
TOTALS	606-452	465-228	255-191	157-115	329-316
Averages	33.7-25.1	25.8-12.7	14.2-10.6	8.7-6.4	18.3-17.6

Lead-Deficit Comparison

Opponent	Largest Lead	Largest Deficit	Lead Changes	Ties	Result
Grambling	49 (4th, 0:09)	4 (1st, 8:38)	1	0	W, 97-48
Nicholls State	29 (4th, 6:21)		0	0	W, 80-59
at New Mexico	8 (2nd, 8:50)	4 (2nd, 1:14)	15	16	W, 79-76
at Iowa State	15 (2nd, 2:26)	10 (4th, 2:21)	1	2	L, 64-67
Louisiana-Lafayette	16 (4th, 6:20)		0	0	W, 71-59
at Xavier (La.)	20 (4th, 5:26)	2 (1st, 9:34)	1	2	W, 77-58
Oklahoma	22 (3rd, 8:09)	8 (1st, 1:21)	3	1	W, 95-79
at St. Joseph's	16 (1st, 0:30)	2, (1st, 8:19)	4	1	W, 81-70
Samford	34 (4th, 9:50)		0	0	W, 73-46
vs. Coastal Carolina	8 (4th, 2:32)	7 (2nd, 5:34)	17	7	W, 84-78
vs. North Carolina	11 (3rd, 5:37)	5 (2nd, 9:42)	7	6	W, 86-81 (OT)
at Elon	54 (4th, 0:20)		0	0	W, 96-44
Alabama State	37 (4th, 1:14)		0	0	W, 83-50
Tennessee	3 (1st, 9:14)	9, (4th, 0:09)	9	8	L, 69-78
at Florida	11 (4th, 0:11)	8 (3rd, 7:32)	10	5	W, 64-56
at Alabama	15 (2nd, 2:35)	2 (1st, 5:34)	2	2	W, 66-56
Mississippi State		27 (4th, 5:49)	0	2	L, 59-85
at Vanderbilt	2 (4th, 0:09)	20 (3rd, 7:56)	3	3	W, 72-70

Comparison Statistics (Auburn/Opponent)

Opponent	1st	2nd	Score	Mar	Total FG	FG Pct	3-Pointers	3FG Pct	Free Throws	FT Pct	Reb.	Mar	Assist	то	Bk	Stl	Fouls
Grambling	44/20	53/28	97-48	+49	38-71/15-58	.535/.259	9-28/3-15	.321/.200	12-17/15-20	.706/.750	53/26	+27	24/9	18/20	6/0	11/10	18/20
Nicholls State	37/26	43/33	80-59	+21	32-71/20-53	.451/.377	4-18/9-24	.222/.375	12-13/10-11	.923/.909	42/28	+14	19/16	16/24	5/0	18/7	17/14
New Mexico	36/33	33/33	79-76	+3	28-68/24-63	.412/.381	4-17/12-37	.235/.324	19-25/16-24	.760/.667	45/39	+6	11/18	17/17	2/2	10/11	18/18
lowa State	38/29	26/38	64-67	(3)	23-56/23-62	.411/.371	8-24/9-32	.333/.281	10-17/12-24	.588/.500	36/42	(6)	10/13	16/15	3/3	6/8	22/13
UL-Lafayette	34/26	37/33	71-59	+12	27-61/20-60	.443/.333	6-14/5-17	.429/.294	11-17/14-16	.647/.875	38/37	+1	19/6	22/26	5/2	15/12	20/19
Xavier (La.)	39/30	38/28	77-58	+19	29-66/20-49	.439/.408	10-24/8-33	.417/.364	9-17/10-10	.529/1.000	34/33	+1	22/13	14/25	5/0	14/9	16/16
Oklahoma	44/30	51/49	95-79	+16	36-74/28-61	.486/.459	13-29/10-23	.448/.435	10-13/13-26	.769/.500	39/39	-	15/14	12/21	1/2	12/10	18/17
St. Joseph's	42/30	39/40	81-70	+11	29-54/27-61	.537/.443	5-12/13-32	.417/.406	18-23/3-6	.783/.500	30/30	-	13/21	10/14	0/1	9/4	9/14
Samford	36/17	37/29	73-46	+27	25-64/19-51	.391/.373	6-16/7-21	.375/.333	17-20/1-2	.850/.500	34/36	(2)	10/16	12/29	3/2	15/7	8/20
Coastal Carolina	38/39	46/39	84-78	+6	28-67/27-59	.418/.458	7-27/5-25	.259/.200	21-27/19-26	.778/.731	36/41	(5)	11/10	15/23	0/1	8/7	23/23
North Carolina	34/29	40/35	86-81 0T	+5	34-85/32-62	.400/.516	5-22/9-26	.227/.346	13-18/8-9	.722/.889	46/40	+6	8/20	15/27	3/4	20/7	17/20
Elon	51/19	45/25	96-44	+52	38-60/15-49	.633/.306	14-26/4-15	.538/.267	6-7/10-16	.857/.625	37/21	+16	18/9	12/20	3/0	10/7	20/9
Alabama State	37/20	46/30	83-50	+34	22-70/14-47	.314/.298	10-35/5-14	.286/.357	29-36/17-20	.806/.850	42/38	+4	12/9	6/24	9/1	17/2	18/28
Tennessee	35/35	34/43	69-78	(9)	24-70/27-50	.343/.540	6-22/7-15	.273/.467	15-20/17-23	.750/.739	29/43	(14)	10/18	11/23	2/4	9/9	18/18
Florida	25/31	39/25	64-56	+8	24-54/18-52	.444/.346	6-18/11-31	.333/.355	10-14/9-12	.714/.750	34/32	+2	9/12	15/20	1/1	11/7	19/13
Alabama	36/23	30/33	66-56	+10	29-52/22-55	.558/.400	4-14/8-23	.286/.348	4-8/4-7	.500/.571	27/33	(6)	16/14	17/25	2/2	16/9	15/13
Mississippi State	28/38	31/47	59-85	(26)	23-59/29-55	.390/.527	5-20/4-12	.250/.333	8-10/23-30	.444/.767	24/43	(19)	8/16	16/20	2/5	15/8	25/17
Vanderbilt	29/42	43/28	72-70	+2	30-67/25-41	.448/.610	5-18/9-13	.278/.692	7-11/11-15	.636/.733	27/30	(3)	10/19	10/21	1/2	12/4	18/14

Scoring Breakdown

(Percentage of total points in parentheses)

, J I	1 /									
Opponent	Front Court	Back Court	Sr.	Jr.	So.	Fr.	Starters	Bench		
Grambling	40 (41.2)	57 (58.7)	29	28	18	22	71 (73.2)	26 (26.8)		
Nicholls State	22 (27.5)	58 (72.5)	29	28	12	11	63 (78.8)	17 (21.2)		
at New Mexico	39 (49.3)	40 (50.7)	24	24	21	10	67 (84.8)	12 (15.2)		
at Iowa State	28 (43.8)	36 (56.2)	29	11	21	3	59 (92.2)	5 (7.8)		
Louisiana-Lafayette	32 (45.1)	39 (54.9)	21	12	21	17	49 (69.0)	22 (31.0)		
at Xavier (La.)	31 (40.3)	46 (59.7)	25	17	21	14	57 (74.0)	20 (26.0)		
Oklahoma	34 (35.8)	61 (64.2)	22	33	18	24	69 (72.6)	26 (27.4)		
at St. Joseph's	30 (37.0)	51 (63.0)	25	30	12	14	67 (82.7)	14 (17.3)		
Samford	19 (26.0)	54 (74.0)	28	25	5	15	58 (79.5)	15 (20.5)		
vs. Coastal Carolina	34 (40.5)	50 (59.5)	37	17	16	14	65 (77.4)	19 (22.6)		
vs. North Carolina	42 (48.8)	44 (51.2)	30	24	21	11	73 (84.9)	13 (15.1)		
at Elon	43 (44.8)	53 (55.2)	18	23	20	35	55 (57.3)	41 (42.7)		
Alabama State	33 (39.8)	50 (60.2)	7	21	11	44	34 (41.0)	49 (59.0)		
Tennessee	46 (66.7)	13 (33.3)	10	29	19	11	69 (100.0)	0 (0.0)		
at Florida	20 (31.3)	44 (60.7)	16	31	8	9	58 (90.6)	6 (9.4)		
at Alabama	33 (50.0)	33 (50.0)	14	32	15	5	54 (81.8)	12 (10.2)		
Mississippi State	2 (3.4)	57 (96.6)	6	32	2	19	40 (67.8)	19 (32.2)		
at Vanderbilt	23 (31.9)	49 (60.1)	24	22	16	8	59 (81.9)	13 (18.1)		

Game-by-Game Leaders

Grambling Nicholls State at New Mexico at Iowa State UL-Lafayette at Xavier (La.) Oklahoma at St. Joseph's Samford vs. Coastal Carolina vs. North Carolina at Elon Alabama State Tennessee at Florida at Alabama Mississippi State at Vanderbilt

Points

16-McKay/Benton 20-Daisa Alexander 19-Thompson/McKay 19-Unique Thompson 16-Unique Thompson 16-Emari Jones 19-Daisa Alexander 21-Janiah McKay 20-Janiah McKay 21-Janiah McKay 21-McKay/Thompson 17-Crystal Primm 23-Brooke Moore 19-Unique Thompson 22-Daisa Alexander 22-Daisa Alexander 18-Daisa Alexander 19-Janiah McKay

Rebounds

13-Unique Thompson 10-Unique Thompson 19-Unique Thompson 14-Unique Thompson 13-Unique Thompson 8-Unique Thompson 17-Unique Thompson 6-Unique Thompson 6-Unique Thompson 7-Unique Thompson 18-Unique Thompson 7-Primm/Howard 8-Unique Thompson 12-Unique Thompson 9-Unique Thompson 9-Unique Thompson 5-Daisa Alexander 13-Unique Thompson

Assists

10-Janiah McKay 7-Janiah McKay 6-Janiah McKay 3-McKay/Jones 8-Daisa Alexander 7-Janiah McKay 5-Daisa Alexander 4-Mckay/Alexander 4-Janiah McKay 4-Janiah McKay 4-Janiah McKay 4-Janiah McKay 3-Janiah McKay 3-Daisa Alexander 6-Janiah McKay 5-Erin Howard 3-McKay/Sanders 6-Janiah McKay

Steals

3-McKay/Benton 5-Crystal Primm 3-Alexander/McKay 2-Daisa Alexander 4-Unique Thompson 3-Thompson/Alexander 3-Crystal Primm 4-Janiah McKay 4-Janiah McKay 3-Emari Jones 4-(three players) 3-Daisa Alexander 3-(three players) 3-Daisa Alexander 5-Daisa Alexander 4-Daisa Alexander 7-Crystal Primm 4-Primm/McKay

Blocked Shots

2-McKay/Thompson 2-Unique Thompson 1-Thompson/Howard 2-Unique Thompson 3-Abigayle Jackson 2-Abigayle Jackson 1-Crystal Primm (none) 1-(three players) (none) 1-(three players) 2-Erin Howard 3-Unique Thompson 1-Thompson/Jackson 1-Erin Howard 1-Howard/Jackson 1-Moore/Sanders 1-Unique Thompson

2018-19 Starting Lineups

	Point Guard (1)	Wing (2)	Wing (3)	Wing (4)	Post (5)
Grambling	Janiah McKay	Daisa Alexander	Crystal Primm	Emari Jones	Unique Thompson
Nicholls State	Janiah McKay	Daisa Alexander	Crystal Primm	Emari Jones	Unique Thompson
at New Mexico	Janiah McKay	Daisa Alexander	Crystal Primm	Emari Jones	Unique Thompson
at Iowa State	Janiah McKay	Daisa Alexander	Crystal Primm	Emari Jones	Unique Thompson
Louisiana-Lafayette	Janiah McKay	Daisa Alexander	Crystal Primm	Emari Jones	Unique Thompson
at Xavier (La.)	Janiah McKay	Daisa Alexander	Crystal Primm	Emari Jones	Unique Thompson
Oklahoma	Janiah McKay	Daisa Alexander	Crystal Primm	Emari Jones	Unique Thompson
at St. Joseph's	Janiah McKay	Daisa Alexander	Crystal Primm	Emari Jones	Unique Thompson
Samford	Janiah McKay	Daisa Alexander	Crystal Primm	Emari Jones	Unique Thompson
vs. Coastal Carolina	Janiah McKay	Daisa Alexander	Crystal Primm	Emari Jones	Unique Thompson
vs. North Carolina	Janiah McKay	Daisa Alexander	Crystal Primm	Emari Jones	Unique Thompson
at Elon	Janiah McKay	Daisa Alexander	Crystal Primm	Emari Jones	Unique Thompson
Alabama State	Janiah McKay	Daisa Alexander	Crystal Primm	Emari Jones	Unique Thompson
Tennessee	Janiah McKay	Daisa Alexander	Crystal Primm	Erin Howard	Unique Thompson
at Florida	Janiah McKay	Daisa Alexander	Crystal Primm	Erin Howard	Unique Thompson
at Alabama	Janiah McKay	Daisa Alexander	Crystal Primm	Erin Howard	Unique Thompson
Mississippi State	Janiah McKay	Daisa Alexander	Crystal Primm	Erin Howard	Unique Thompson
at Vanderbilt	Janiah McKay	Daisa Alexander	Crystal Primm	Erin Howard	Unique Thompson

Record by Starting Lineup

McKay, Alexander, Primm, Jones, Thompson
McKay, Alexander, Primm, Howard, Thompson



Tournament appearances

Terri WILLIAMS-FLOURNOY

Head Coach

Seventh Season at Auburn • 15th as a Head Coach • 27th Season in coaching

Hampton, Va. • Penn State, 1991

Has taken her teams to postseason appearances in eight of the last 10 years, including five NCAA

•	Led Auburn to 19 or more wins in three of h	ier first five years									
•	Has had six players selected to All-SEC tea	ms									
•	Auburn has forced an average of 20.0+ tur	novers per game under	Coach Flo								
•	Led Auburn to the postseason in four of he	er first five seasons, adv	ancing to WNIT Quarterfinals								
	in 2013 and Third Round in 2014, along with	th NCAA Tournament in	1 2016 and 2017								
•	Won her 100th game at Auburn on Feb. 8,	2018, defeating LSU 70	-62								
•	Picked up her 200th career head coaching	victory Dec. 5, 2015 at h	ome vs. East Carolina								
•	Won 250th career game at Xavier (La.) on	Nov. 28, 2018									
•	Recorded her 400th career win as a collegi	ate coach in Auburn's 6	8-58 win over Hofstra on								
	Dec. 9, 2012										
•	Won her 500th game as a collegiate coach	with victory over Louis	iana-Lafayette on Nov. 25,								
2018											
•	Picked up first SEC win in 50-47 win over #	23 Arkansas in 2013									
•	Earned second win over ranked opponent a	at Auburn and snapped	21-game skid to								
	#16 Vanderbilt with 68-62 win in Nashville	e on Feb. 13, 2014									
•	Picked up first top-10 win with a 66-61 vict	ory over #7 Kentucky o	n Jan. 3, 2016								
•	Has 260 wins as a head coach and 251 as a	n assistant for a .620 w	inning percentage over 27								
	years as a collegiate coach										
•	Has been part of six conference champions	ships and 20 post-seaso	n appearances as an assistant								
	and head coach										
•	2010 Black Coaches Association Coach of t										
•	Served as an assistant coach for Team USA	\ that won a gold meda	l at the 2011 World University								
	Games in Shenzhen, China										
•	Coached teams to 14 NCAA Tournament a	ppearances, nine as an	assistant and five as a head								
	coach										
•	Has coached 24 players that have gone on	to the professional ran	ks, including seven in the								
	WNBA										
•	As an assistant, helped coach Georgia to a	n NCAA Final Four app	earance and two NCAA Elite								
	Eight appearances										
•	Coached three Georgetown players to three										
•	Has a 599-349 record in 31 seasons as a hea		ch and player								
•	Helped coach Georgetown to a Big East tit										
•	As an assistant coach at Southwest Misso		-								
	Tournaments and two consecutive Missou	ri Valley Lonference Tol	irnament titles								
A 11 ±	in received as player and so ash.	500 240 (522)	21								
	ime record as player and coach:	599-349 (.632)	31 seasons								
Reco	rd as collegiate player:	88-36 (.709)	4 seasons								
Reco	rd as collegiate coach:	511-313 (.620)	27 seasons								
	-										
Keco	rd as collegiate assistant coach:	251-116 (.683)	12 seasons								
Reco	ecord as collegiate head coach: 260-198 (.568) 15 seasons										
Reco	rd as Auburn head coach:	117-94 (.555)	7 seasons								

Williams-Flournoy Year-by-Year

Penn State	e, Player (1	987-91)	
Year	Record	Conf.	Other Information
1987-88	20-13	11-7	NCAA Second Round
1988-89	14-14	12-6	
1989-90	25-7	15-3	NCAA Second Round
1990-91	29-2	17-1	NCAA Second Round

Georgetown, Assistant Coach (1992-96)

Year	Record	Conf.	Other Information
1992-93	23-7	15-3	Big East Champions
			NCAA Sweet 16
1993-94	12-15	6-12	
1994-95	11-17	6-12	
1995-96	12-15	7-11	

Georgia, Assistant Coach (1996-2002)

Year	Record	Conf.	Other Information
1996-97	25-6	11-1	SEC Champions
			NCAA Elite Eight
1997-98	17-11	8-6	NCAA First Round
1998-99	27-7	9-5	NCAA Final Four
1999-2000	32-4	13-1	SEC Champions
			NCAA Elite Eight
2000-01	27-6	11-3	SEC Tournament Champions
			NCAA Second Round
2001-02	19-11	6-8	NCAA First Round

Southwest Missouri State, Assistant Coach (2002-04)

Year	Record	Conf.	Other Information
2002-03	18-13	11-7	MVC Tournament Champions
			NCAA First Round
2003-04	28-4	16-2	Missouri Valley Champions
			MVC Tournament Champions
			NCAA First Round

Georgetown, Head Coach (2004-12)

14-15

15-3

2017-18

2018-19

5-11

3-2

Year	Record	Conf.	Other Information
2004-05	12-16	7-9	
2005-06	10-17	3-13	
2006-07	13-16	3-13	
2007-08	15-14	5-11	
2008-09	20-14	7-9	WNIT Quarterfinals
2009-10	26-7	13-3	NCAA Second Round
2010-11	24-11	9-7	NCAA Sweet 16
2011-12	23-9	11-5	NCAA Second Round
Auburn, H	ead Coach	(2012-present)	
Year	Record	Conf.	Other Information
2012-13	19-15	5-11	WNIT Quarterfinals
2013-14	19-15	7-9	WNIT Third Round
2014-15	13-18	3-13	
2015-16	20-13	8-8	NCAA Second Round
2016-17	17-15	7-9	NCAA First Round

2018 SEC All-Defensive Team



Daisa ALEXANDER



Junior • Guard • 5-8

Decatur, Ga.

Southwest DeKalb HS

Has led Auburn in sco	oring in	1 3 straig	ht games (7	2 vs. Florida: 2	22 vs. Alahan	1a: 18 vs. Miss	issiooi Sta	te)					SEASON HIGHS	
• 2nd in SEC in steals (2.8/ga	ime): lea	ds league in	steals in SEC	games (3.8/	game)		/					Points	
 Hit game-winning jui 	mper +	⊦ free thr	ow with 17 s	econds left in	79-76 win at	New Mexico (11/11)						22 2x; last at Alabama	1/10/19
 Led Tigers with 20 pc 													Rebounds	, , , -
 Scored 13 points and 							g (11/6)						8 vs. Grambling	11/6/18
Led SEC in steals (2.8					SEC All-Defer	isive Leam							Assists	
 Averaged 14.2 points Double-digit scoring i 													8 vs. UL-Lafayette	11/25/18
 Scored career-high 25 		5			e playing jus	t 20 minutes o	off the ben	ch (12/3); 1	2 points ir	1 4th quar	ter		Blocks	
5			5		1 / 3/				•	•			1 vs. Alabama State	12/29/18
Opponent	Start	Min.	FG-A	3PT-A	FT-A	0-D-T	PF	Ast.	TO	Blk.	St.	Pts.	Steals	415.40
GRAMBLING STATE	*	35	6-14	1-6	0-0	2-6-8	1	3	3	0	0	13	5 at Florida	1/6/19
NICHOLLS STATE	*	31	7-12	2-5	4-5	3-2-5	0	1	1	0	2	20	Field Goals 9 at Alabama	1/10/10
at New Mexico	*	28	6-16	0-4	2-4	1-3-4	4	0	2	0	3	14	Field Goal Attempts	1/10/19
at Iowa State	*	22	2-5	0-3	0-0	0-2-2	4	1	2	0	2	4	17 vs. Tennessee	1/3/19
LOUISIANA-LAFAYETT	Έ*	31	1-8	1-1	0-0	0-1-1	3	8	6	0	3	3	3-Point Field Goals	כו זכ זי
at Xavier (La.)	*	22	5-9	3-3	0-0	3-3-6	2	5	1	0	З	13	3 5x: last at Alabama	1/10/19
OKLAHOMA	*	30	7-15	3-7	2-2	0-5-5	1	5	3	0	2	19	3-Point FG Attempts	1,10,15
at St. Joseph's	*	34	5-10	3-5	3-4	0-2-2	1	2	1	0	1	16	8 vs. Tennessee	1/3/19
SAMFORD	*	31	6-13	1-5	3-3	2-3-5	0	2	1	0	3	16	Free Throws	1-1 -
vs. Coastal Carolina	*	11	1-4	1-2	0-0	0-0-0	0	2	2	0	0	3	4 vs. Nicholls State	11/9/18
vs. North Carolina	*	31	3-12	0-2	0-0	1-4-5	2	1	4	0	4	6	Free Throw Attempts	
at Elon	*	24	2-5	1-3	1-2	0-1-1	1	0	1	0	3	6	6 vs. Mississippi State	1/14/19
ALABAMA STATE	*	19	3-9	2-5	1-3	0-1-1	0	0	0	1	2	9	CAREER HIGHS	
TENNESSEE	*	33	4-17	2-8	3-4	0-2-2	4	3	3	0	3	13	Points	
at Florida	*	35	8-15	3-7	3-5	0-2-2	2	0	2	0	5	22	25 at Indiana	12/3/17
at Alabama	*	30	9-13	3-6	1-1	0-3-3	2	2	1	0	4	22	Rebounds	12/3/1/
MISSISSIPPI STATE	*	25	7-13	1-5	3-6	2-3-5	4	1	5	0	3	18	8 vs. Grambling	11/6/18
at Vanderbilt	*	30	5-15	2-6	2-2	2-1-3	1	0	1	0	2	14	Assists	
TEXAS A&M													8 vs. UL-Lafayette	11/25/18
at Missouri													Blocks	
at Ole Miss													2 at Kentucky	2/1/18
GEORGIA													Steals	
KENTUCKY													7 at LSU	1/18/18
at Arkansas													Field Goals	
at Tennessee													9 4x; last at Alabama	1/10/19
ALABAMA													Field Goal Attempts	
MISSOURI													23 at Tennessee	1/4/18
SOUTH CAROLINA													3-Point Field Goals	1 /10 /10
at LSU													3 9x; last at Alabama	1/10/19
													3-Point FG Attempts 9 2x: last at Tennessee	1/4/18
													Free Throws	1/4/18
													6 vs. Xavier (La.)	12/28/17
													Free Throw Attempts	12/20/1/
			TATICT	~~									8 vs. Xavier (La.)	12/28/17
ALEXANDER'S	LAR	EER S	IAIISII	13										

3-Point F-Throws Total Rebounds Scoring Season min/avg fg-fga fg-fga ft-fta off def tot avg pf ast blk stl pts avg pct pct pct fo to gp-gs 113/5.7 9-37 .243 1-10 .100 7-10 .700 9 0.9 0 0 9 26 1.3 2016-17 20-0 8 17 18 1 10 2017-18 29-11 746/25.7 157-403 .390 41-122 .336 .740 17 2.6 73 39 79 3 80 412 14.2 57-77 59 76 0 87-205 29-84 2018-19 18-18 495/27.5 .424 .345 28-41 .683 44 60 3.3 32 0 36 39 45 231 12.8 16 1 67-29 1354/20.2 253-645 .392 71-216 .329 42 111 2.3 123 76 128 4 134 669 10.0 TOTAL 92-128 .719 153 0



Robyn BENTON



Freshman • Guard • 5-9

Conyers, Ga.

Greater Atlanta Christian HS

• SEC Freshman of the Week (1/22)

TOTAL

18-0 288/16.0

.400

42-105

24-56 .429

13-19 .684 10 14

- Made game-winning shot + free throw with 8.6 seconds left to finish off 20-point comeback win at Vanderbilt (1/17)
- Hit 5-of-5 3-point attempts and scored 15 points in win at Elon (12/22)
- Scored 14 points and was 4-5 on 3-pointers in win over Oklahoma (12/2)
- Shared team lead with 16 points and hit three 3-pointers in collegiate debut vs. Grambling (11/6)
- Five-star prospect, rated No. 17 overall nationally, No. 6 guard by ESPN HoopGurlz
- Atlanta Journal-Constitution first-team all-state as a junior; GHSA Class AAA Player of the Year as a junior
- Sister of former Tennessee football player Inky Johnson

Opponent	Start	Min	FG-A	3PT-A	FT-A	0-D-T	PF	Ast.	TO	Blk.	St.	Pt		Steal		
GRAMBLING STATE	Juni	24	6-12	3-8	1-2	0-1-1	0	3	1	1	3	16		3		ramblir
NICHOLLS STATE		18	4-8	1-3	0-0	0-1-1	3	0	1	1	0	9			Goals	
at New Mexico		18	1-4	0-1	0-0	0-1-1	2	1	1	0	1	2		6 Field		ramblir
at Iowa State		19	1-6	1-5	0-0	0-0-0	1	0	2	0	1	3		12		ttempt. ramblir
LOUISIANA-LAFAYETTE	F	24	5-7	2-3	3-4	1-1-2	2	1	0	0	2	15			int Field	
at Xavier (La.)	-	17	2-5	1-2	0-2	3-2-5	1	3	1	0	- 1	5		5	at Elo	
OKLAHOMA		15	5-7	4-5	0-0	0-0-0	1	0	0	0	2	14			int FG A	
at St. Joseph's		6	0-0	0-0	0-0	1-0-1	0	0	0	0	0			8		ramblir
SAMFORD		24	4-10	2-4	0-0	2-1-3	1	0	0	0	2	10			Throws	
vs. Coastal Carolina		25	1-9	1-4	0-0	1-3-4	0	2	1	0	0	5		3	Зх; la	ast at V
vs. North Carolina		11	1-5	0-1	0-0	0-0-0	2	1	0	0	1	2		Free	Throw <i>I</i>	Attem
at Elon		16	5-5	5-5	0-0	0-1-1	3	2	0	0	2	15	5	4	2x; la	ast vs. A
ALABAMA STATE		22	3-10	2-7	3-4	1-1-2	1	0	0	0	0	1				
TENNESSEE		8	0-3	0-1	0-0	0-0-0	0	0	1	0	0	۵	j I			
at Florida		4	0-0	0-0	0-0	0-0-0	2	0	1	0	0	0	j l			
at Alabama		11	1-5	1-2	0-0	0-2-2	0	0	1	0	1	3	}			
MISSISSIPPI STATE		9	1-6	0-3	1-2	0-1-1	1	0	0	0	1	3	}			
at Vanderbilt		15	2-3	1-2	3-3	2-1-3	1	0	0	0	0	8	3			
TEXAS A&M																
at Missouri																
at Ole Miss																
GEORGIA																
KENTUCKY																
at Arkansas																
at Tennessee																
ALABAMA																
MISSOURI																
SOUTH CAROLINA																
at LSU																
BENTON'S CAR	EER S	TATIS	1105											<u> </u>		
			To	tal	3-Poin	t	F-Throws	s	Reb	ounds						
Season g	p-gs	min/avg				pct	ft-fta	pct	off def	tot	avg	pf	fo	ast	to	blk
	18-0	288/16.0				.429	13-19	.684	10 14	24	1.3	25	0	13	9	2
			-1			•							•		•	-

SEASON/CAREER HIGHS	
Points	
16 vs. Grambling	11/6/18
Rebounds	
5 at XULA	11/28/18
Assists	
3 2x; last at XULA	11/28/18
Blocks	
1 2x; last vs. Nicholls State	11/9/18
Steals	11/5/10
3 vs. Grambling	11/6/18
Field Goals 6 vs. Grambling	11/0/10
6 vs. Grambling Field Goal Attempts	11/6/18
12 vs. Grambling	11/6/18
3-Point Field Goals	11/0/10
5 at Elon	12/22/18
3-Point FG Attempts	12/22/10
8 vs. Grambling	11/6/18
Free Throws	
3 3x; last at Vanderbilt	1/17/19
Free Throw Attempts	
4 2x; last vs. Alabama State	12/29/18

Scoring pts avg

121

121 6.7

6.7

stl 18

18

1.3 25

24

0 13

9 2



Brooke MOORE



SEASON/CAREER HIGHS

at Elon

vs. Alabama State

vs. Coastal Carolina

vs. Mississippi State

12/29/18

12/18/18

12/22/18

1/14/19

Points

Rebounds

Assists

Blocks

23

4

3

1

1.3

15

0 9 8

8

4

1

89 7.4

Freshman • Guard • 5-7

McDonough, Ga.

Henry County HS

SEC Freshman of the Week (12/31)

• Led Auburn with career-high 23 points, hit five 3-pointers in win over Alabama State (12/29); also made half-court shot at halftime

• Scored SEC-best 16 points, making four 3-pointers

• Scored 14 points and hit 4 3-pointers in win at Elon (12/22); helped set single-game 3-point record for 2nd time in less than a month

• Made collegiate debut at Xavier (La.); scored 3 points

• Missed first five games with injury

TOTAL

• Five-star prospect, No. 42 overall prospect and No. 11 guard by ESPN HoopGurlz

Averaged 22.3 points, 4.0 assits, 3.0 steals per game as HS senior; shot 41% on 3-pointers and 81% on free throws

.353

30-85

156/13.0

12-0

.348

6-6 1.000

3 12

23-66

• Georgia Class AAAA Player of the Year as a senior; 3-time AJC Player of the Year

																Steals				
Opponent	Start	Min.	FG-A	3PT	-A	FT-A	0-D-T	PF	Ast.	Т	0	Blk.	St.	Pts.				/s. Missi	ssinni Sta	te 1/14/19
GRAMBLING STATE							DNP									Field G			55.pp. 5td	
NICHOLLS STATE							DNP											s. Missi	ssippi Sta	te 1/14/19
at New Mexico							DNP										ioal Atte			
at Iowa State							DNP									15	vs. Alaba	ama Sta	te	12/29/18
LOUISIANA-LAFAYE	TTE						DNP									3-Poin	t Field G	oals		
at Xavier (La.)		14	1-9	1-6	5	0-0	0-1-1	0	1	()	0	0	3			vs. Alaba		te	12/29/18
OKLAHOMA		11	2-5	2-		0-0	1-0-1	1	1			0	0	6			t FG Atte			
at St. Joseph's		12	4-9	2-	5	0-0	0-2-2	0	0	()	0	0	10			vs. Alaba	ama Sta	te	12/29/18
SAMFORD							DNP									Free TI				
vs. Coastal Carolina		14	2-6	1-4	1	0-0	1-3-4	0	2			0	0	5			vs. Alabi		te	12/29/18
vs. North Carolina		8	2-5	2-4	4	0-0	0-0-0	0	0	()	0	0	6			hrow Att			
at Elon		18	5-11	4-1	0	0-0	0-3-3	2	3	2	2	0	1	14	-	6	vs. Alab	ama Sta	te	12/29/18
ALABAMA STATE		23	6-15	5-1	3	6-6	0-1-1	1	2	()	0	1	23						
TENNESSEE		11	0-4	0-	3	0-0	0-1-1	0	0	()	0	0	0						
at Florida		17	2-9	2-	7	0-0	1-1-2	0	0	()	0	0	6						
at Alabama		7	0-0	0-	0	0-0	0-0-0	1	0			0	1	0						
MISSISSIPPI STATE		17	6-11	4-	9	0-0	0-0-0	2	0	2	2	1	1	16						
at Vanderbilt		5	0-1	0-	0	0-0	0-0-0	1	0			0	0	0						
TEXAS A&M																				
at Missouri																				
at Ole Miss																				
GEORGIA																				
KENTUCKY																				
at Arkansas																				
at Tennessee																				
ALABAMA																				
MISSOURI																				
SOUTH CAROLINA																				
at LSU																				
MOODE'S CAL		TATIC	TICC																	
MOORE'S CAP	REER S	IAIIS	IILS																	
				Total		3-Point	ı I	F-Throws	1		Rebou	nds							Sco	ina
Season	gp-gs	min/a	va	fg-fga	pct	fg-fga	pct	ft-fta	pct	off	def	tot	avg	pf	fo	ast	to b	lk st		-
2018-19	<u>99-93</u> 12-0	156/13		30-85	.353	23-66	.348	6-6 1		3	12	15	1.3	8	0	9	8		4 89	<u> </u>
	12-0	450/10		20-05	.000	23-00	.040		.000	5	12	15	1.0	0	0	5	0	4		



Erica SANDERS



SEASON HIGHS

at Alabama

vs. Alabama State

2x; last vs. Tennessee

1/10/19

12/29/18

1/3/19

Points

Rebounds

Assists

Blocks

6

6

1

Senior • Guard • 5-10

San Antonio, Texas

Johnson HS

• Hit first career 3-pointer to beat 3rd-quarter buzzer in huge comeback win at Vanderbilt (1/17)

• Scored 6 points on 3-3 FG at Alabama (1/10)

• Had 6 rebounds, 3 steals vs. Alabama State (12/29)

• Returned to action vs. North Carolina (12/20); hit two free throws in overtime

• Missed first nine games with knee injury suffered in preseason

• Played in 20 games as a junior; missed 9 games w/ foot injury

• Career-high 6 steals along with 6 points in win over Louisiana Tech (11/19/17)

Scored career-high 9 points in win over Ole Miss (1/8/17)

• Hit go-ahead jumper with 50 seconds left in comeback win over Indiana (11/27/16)

Opponent	Start	Min.	FG-A	3PT-A	FT-A	0-D-T	PF	Ast.	TO	Blk.	St.	Pts.	Steals	0.40
GRAMBLING STATE						DNP							3 vs. Alabama State 12/2 Field Goals	29/18
NICHOLLS STATE						DNP								10/19
at New Mexico						DNP							Field Goal Attempts	0/19
at Iowa State						DNP								10/19
LOUISIANA-LAFAYETT	ΓE					DNP							3-Point Field Goals	0/15
at Xavier (La.)						DNP								17/19
OKLAHOMA						DNP							3-Point FG Attempts	,
at St. Joseph's						DNP								17/19
SAMFORD						DNP							Free Throws	
vs. Coastal Carolina						DNP							2 vs. North Carolina 12/2	20/18
vs. North Carolina		11	0-0	0-0	2-2	1-2-3	4	0	1	0	0	2	Free Throw Attempts	
at Elon		3	0-0	0-0	0-0	0-0-0	0	0	0	0	0	0	2 vs. North Carolina 12/2	20/18
ALABAMA STATE		11	0-0	0-0	0-0	4-2-6	1	1	1	0	3	0	CAREER HIGHS	
TENNESSEE		14	0-1	0-0	0-0	1-1-2	3	1	0	0	0	0	Points	
at Florida		14	0-1	0-0	0-0	0-1-1	1	0	0	0	1	0	9 vs. Ole Miss 1/	8/17
at Alabama		21	3-3	0-0	0-0	0-0-0	3	1	0	0	2	6	Rebounds	
MISSISSIPPI STATE		23	0-0	0-0	0-0	0-1-1	3	3	0	1	0	0	7 at Arkansas 2/2	26/17
at Vanderbilt		17	2-4	1-1	0-0	0-0-0	4	0	0	0	0	5	Assists	
TEXAS A&M														19/17
at Missouri													Blocks	
at Ole Miss														/5/17
GEORGIA													Steals	
KENTUCKY														19/17
at Arkansas													Field Goals	
at Tennessee														29/17
ALABAMA													Field Goal Attempts 11 vs. Missouri 2/2	1/10
MISSOURI													3-Point Field Goals	21/16
SOUTH CAROLINA														17/19
at LSU													3-Point FG Attempts	.//15
														17/19
													Free Throws	//15
														8/16
													Free Throw Attempts	.,
														13/17
SANDERS' CAR	REER	STAT	ISTICS										1	
				Total	3-Po	int I	F-Throws	a	Reh	shruor			Scoring	

Scoring Total 3-Point F-Throws Rebounds Season min/avg fg-fga fg-fga ft-fta off def tot fo blk pts avg gp-gs pct pct pct avg pf ast to stl 569/17.2 40-103 .388 .000 2.6 2.9 2015-16 33-0 0-7 15-20 .750 39 46 85 88 2 30 33 0 33 95 2016-17 29-1 566/19.5 28-78 .359 0-1 .000 9-12 .750 45 45 90 3.1 78 3 35 21 5 42 65 2.2 2017-18 20-0 307/15.4 14-33 .424 0-1 .000 .667 12 12 24 1.2 38 0 8 22 0 31 32 1.6 4-6 2 2018-19 8-0 114/14.3 5-9 .556 1-1 1.000 2-2 1.000 6 7 13 1.6 19 0 6 6 13 1.6 1 TOTAL 90-1 1556/17.3 87-223 .390 79 78 205 2.3 1-10 .100 30-40 .750 102 110 212 2.4 223 5 6

Game 19 | Auburn vs. Texas A&M | Jan. 24, 2019



Abigayle JACKSON



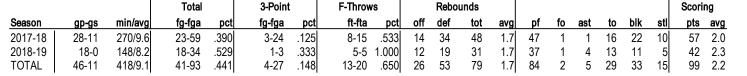


Sophomore • Forward • 6-3

Little Rock, Ark.

Little Rock Central HS

 Matched season-high 													SEASON HIGHS	
• Had 4 points, 5 rebou													Points	
 Played in 28 of 29 gar Averaged 2.0 points, ² 						0 /aama)							6 3x; last at Elon	12/22/18
 Made first collegiate s 							nutes of activ	nn					Rebounds	
 Career-high 13 points, 								011					6 vs. Nicholls State	11/9/18
• Ranked as No. 1 playe					j								Assists	12 115 110
													1 4x; last vs. Samford Blocks	12/16/18
													3 vs. UL-Lafayette	11/25/18
Opponent	Start I	Min	FG-A	3PT-A	FT-A	0-D-T	PF	Ast.	TO	Blk.	St.	Pts.	Steals	,,
Opponent GRAMBLING STATE	JIdil I	10	2-2	0-0	0-0	3-2-5	2	1 ASL.	0	<u>ык.</u> 1	0	4	2 at XULA	11/28/18
NICHOLLS STATE		16	2-2	0-0	2-2	4-2-6	1	1	3	0	0	6	Field Goals	
at New Mexico		4	2-J 1-1	0-0	0-0	4-2-0 0-0-0	3	0	0	0	0	2	3 2x; last at Elon	12/22/18
at Iowa State		4	1-3	0-0 0-1	0-0	0-0-0	2	0	0	0	0	2	Field Goal Attempts	
LOUISIANA-LAFAYETTE	-	4 14	2-4	1-2	0-0	0-1-1	2	1	0	3	0	5	5 vs. Alabama State	12/29/18
at Xavier (La.)		9	2-4 3-3	0-0	0-0	0-4-4 1-0-1	2	0	1	2	2	6	3-Point Field Goals	
OKLAHOMA		9	o-o 0-1	0-0 0-0	0-0 0-0	1-0-1	2	0	0	2	2	0	1 vs. UL-Lafayette	11/25/18
		9 5	0-1 0-1	0-0 0-0				0	0	0	0	0	3-Point FG Attempts	
at St. Joseph's		-			0-0	1-1-2	2	0	-	-	-	-	2 vs. UL-Lafayette	11/25/18
SAMFORD		8	0-2	0-0	0-0	0-1-1	1	1	0	0	0	0	Free Throws	44 10 14 0
vs. Coastal Carolina		9	1-1	0-0	1-1	1-1-2	5	0	1	0	0	3	2 vs. Nicholls State	11/9/18
vs. North Carolina		2	0-1	0-0	0-0	0-0-0	2	0	1	0	0	0	Free Throw Attempts	11 /0 /10
at Elon		13	3-4	0-0	0-0	0-1-1	4	0	1	1	0	6	2 vs. Nicholls State	11/9/18
ALABAMA STATE		13	2-5	0-0	1-1	1-2-3	4	0	0	2	1	5	CAREER HIGHS	
TENNESSEE		4	0-1	0-0	0-0	0-1-1	0	0	1	1	0	0	Points	
at Florida		4	0-1	0-0	0-0	0-0-0	3	0	1	0	0	0	13 at Texas A&M	2/4/18
at Alabama		7	1-1	0-0	1-1	0-0-0	1	0	2	1	1	3	Rebounds	
MISSISSIPPI STATE		14	0-0	0-0	0-0	0-0-0	2	0	2	0	1	0	7 vs. ULM	11/29/17
at Vanderbilt		3	0-0	0-0	0-0	0-0-0	1	0	0	0	0	0	Assists	11 /0 /10
TEXAS A&M													1 3x; last vs. Nicholls State	11/9/18
at Missouri													Blocks 3 3x: last vs. UL-Lafavette	11/75/10
at Ole Miss													3 3x; last vs. UL-Lafayette Steals	11/25/18
GEORGIA													3 2x; last at Texas A&M	2/4/18
KENTUCKY													Field Goals	2/4/10
at Arkansas													5 2x; last at Texas A&M	2/4/18
at Tennessee													Field Goal Attempts	2/4/10
ALABAMA													11 at Texas A&M	2/4/18
MISSOURI													3-Point Field Goals	2/ 4/ 10
SOUTH CAROLINA													1 3x; last vs. UL-Lafavette	11/25/18
at LSU													3-Point FG Attempts	11/23/10
													5 vs. Vanderbilt	2/12/18
													Free Throws	-,, -5
													3 at Texas A&M	2/4/18
													Free Throw Attempts	
													5 at Texas A&M	2/4/18
JACKSON'S CAP	REER	STATI	STICS			<u> </u>							<u> </u>	
				Total	3-Po	nt	F-Throws	;	Reb	ounds			Scor	ing
Season a	n_ae	min/a	(a) f.	a fao not	fa_fa	a not	ff_ffa	net	off dof	tot	21/1	of fo	aet to blk ett nte	9\/7





Emari JONES



Chicago, III.

Senior • Guard • 6-2

Shawnee CC / Wheaton North HS

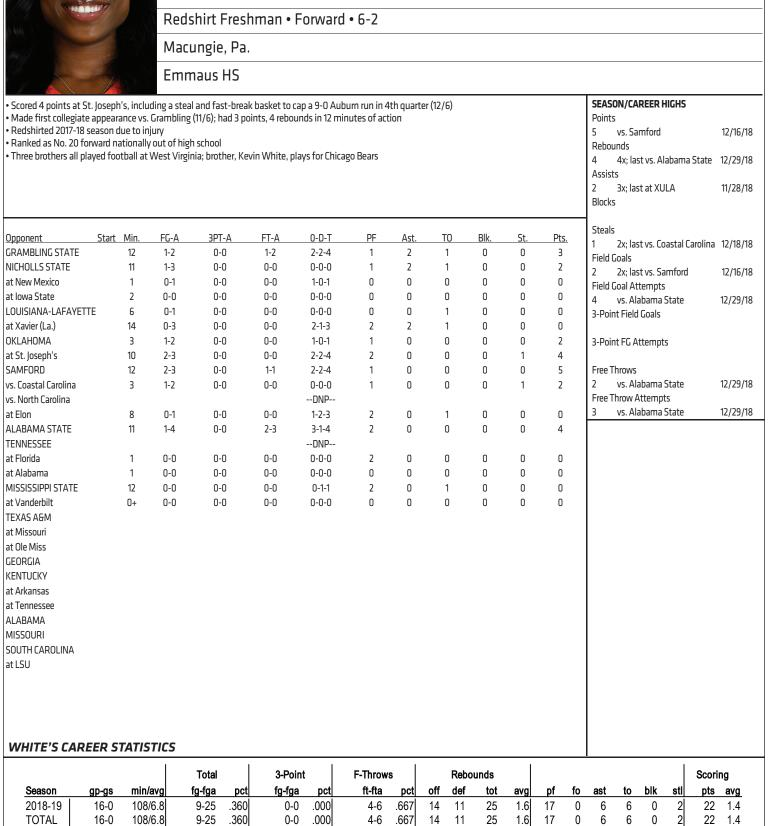
		319												
• Out for season after s							N III (SEASON HIGHS	
Scored 16 points and					es vs. XULA (11/28) and U	Oklahoma (12/2	2)					Points	
Career-high 10 rebour					, and match-	d caraon 1-1-	~h	ntors (11	(רוי				16 3x; last vs. Coastal Carolina	12/18/18
 Played career-high 39 Played in all 29 games 							5 1	niters (11,	(13)				Rebounds	
 Played in all 29 games Tied for second on the 							.o minutes						10 vs. UL-Lafayette	11/25/18
 Career-high 18 points 							career high (11)	by halfti	me				Assists	44 14 - 11 -
 Transferred to Auburn 	rn from	Shawne	ee CC in Ullin	n, III.; led Shaw	vnee to 30-3	record and o	conference title	e as a free		2015-16			3 3x; last at Iowa State	11/13/18
 Scored 746 total point 	its as JL	JCO fres	hman, whic	h led the natio	on; scoring av	verage was	third nationally	1					Blocks	17/20/110
_													1 3x; last vs. North Carolina Steals	12/20/18
Opponent	Start		FG-A	3PT-A	FT-A	0-D-T	PF	Ast.	TO	Blk.	St.	Pts.	3 vs. Coastal Carolina	12/18/18
GRAMBLING STATE	*	28	5-13	3-9	0-0	3-5-8	1	3	3	0	2	13	Field Goals	
NICHOLLS STATE	*	31	6-15	1-5	2-2	3-5-8	1	3	2	1	2	15	6 3x; last vs. Oklahoma	12/2/18
at New Mexico	*	24	2-10	1-8	0-0	1-1-2	2	2	6	0	1	5	Field Goal Attempts	
at Iowa State	*	39	4-9	4-8	3-4	3-4-7	4	3	2	0	1	15	15 vs. Nicholls State	11/9/18
LOUISIANA-LAFAYETTI	Ë *	37	3-9	1-4	1-1	5-5-10	3	2	3	0	1	8	3-Point Field Goals	
at Xavier (La.)	*	31	6-12	4-6	0-0	1-3-4	3	2	2	1	1	16	4 4x; last vs. Coastal Carolina	12/18/18
OKLAHOMA	*	35	6-11	4-9	0-0	0-3-3	2	1	2	0	2	16	3-Point FG Attempts	
at St. Joseph's	*	33	2-4	0-0	0-1	1-2-3	0	1	0	0	0	4	11 vs. Coastal Carolina	12/18/18
SAMFORD	*	29	2-5	2-3	2-2	0-2-2	3	0	3	0	1	8	Free Throws	
vs. Coastal Carolina	×	37	5-13	4-11	2-2	4-2-6	2	0	0	0	3	16	3 at Iowa State	11/13/18
vs. North Carolina	×	38	3-12	1-8	0-0	3-0-3	0	1	2	1	2	7	Free Throw Attempts	
at Elon	*	22	2-4	1-2	0-0	2-1-3	2	2	1	0	1	5	4 at Iowa State	11/13/18
ALABAMA STATE	*	2	0-1	0-1	0-0	1-0-1	0	0	1	0	0	0	CAREER HIGHS	
TENNESSEE						DNP							Points	
at Florida						DNP							18 vs. Florida	12/31/17
at Alabama						DNP							Rebounds	
MISSISSIPPI STATE						DNP							10 vs. UL-Lafayette	11/25/18
at Vanderbilt						DNP							Assists	
TEXAS A&M													4 at Ole Miss	2/16/17
at Missouri													Blocks	
at Ole Miss													2 at LSU	1/18/18
GEORGIA													Steals	17/10/10
KENTUCKY													3 4x; last vs. Coastal Carolina	12/18/18
at Arkansas													Field Goals	17/7/10
at Tennessee													6 4x; last vs. Oklahoma	12/2/18
ALABAMA													Field Goal Attempts	11 /0 /10
MISSOURI													15 vs. Nicholls State 3-Point Field Goals	11/9/18
SOUTH CAROLINA													 3-Point Field Goals 4 5x; last vs. Coastal Carolina 	17/10/10
at LSU													4 5x; last vs. Loastal Larolina 3-Point FG Attempts	12/10/10
													3-Point FG Attempts 11 vs. Coastal Carolina	12/18/18
													Free Throws	12/10/10
													4 vs. Alabama	1/28/18
													Free Throw Attempts	1/20/10
													5 at Missouri	1/26/17
JONES' CAREEF	R ST/	ATIST	ICS (at A	uburn)									s actinissoun	., 20, 1/
				Total	3-Po	int	E-Throwe		Dah	hounde			Scorir	na

Total 3-Point F-Throws Scoring Rebounds Season gp-gs min/avg fg-fga pct fg-fga pct ft-fta pct off def tot avg fo ast to blk stl pts avg pf 2 2016-17 31-0 278/9.0 25-76 .329 11-42 .262 23-30 .767 16 24 40 1.3 28 0 13 18 12 84 2.7 3.2 4.5 75 23 29-16 29-98 52 93 2 32 2017-18 660/22.8 49-146 .336 .296 19-24 .792 41 4 16 39 146 5.0 46-118 2018-19 13-13 384/29.5 .390 26-74 .351 10-12 .833 26 33 59 0 20 27 3 17 128 9.8 TOTAL 73-29 1322/18.1 120-340 .353 66-214 .308 52-66 .788 83 109 192 2.6 126 4 49 84 7 61 358 4.9











Unique THOMPSON





Sophomore • Forward • 6-3

Theodore, Ala.

131-271

95-161

226-432

.483

.590

.523

0-0

0-0

0-0

.000

.000

.000

2017-18

2018-19

TOTAL

27-26

811/30.0

18-18 531/29.5

45-44 1342/29.8

2018 SEC All-Freshman Team

2018-19 Preseason A	II-SEC;	2018 SE	C All-Fresh	iman Team									SEASON HIGHS	
Has 8 double-doubles	s this s	eason, 1	5 in her care	eer (tied for 8th									Points	
eason-high 21 points								North Caro	olina (12/2	0)			21 vs. North Carolina	12/20/18
areer-high 19 rebour tarted 27 games as a													Rebounds	
ed Auburn and all SE.													19 at New Mexico	11/11/18
Had 7 double-doubles													Assists	
ler 29 points at UL-L								had 38 in 1	980				4 at St. Joseph's	12/6/18
Became first Auburn	freshn	nan since	e Katie Frer	king in 2013 to	earn start ir	n first collegia	te game; ha	d 9 points	and sease	on-high 16	rebounds	at VT	Blocks	12 /20 /1/
													 3 vs. Alabama State Steals 	12/29/1
oponent	Start	Min.	FG-A	3PT-A	FT-A	0-D-T	PF	Ast.	TO	Blk.	St.	Pts.	4 2x; last vs. UL-Lafayette	11/25/1
RAMBLING STATE	*	27	5-8	0-0	4-6	3-10-13	4	1	2	2	1	14	Field Goals	11/25/10
CHOLLS STATE	*	24	3-7	0-0	0-0	1-9-10	4	1	3	2	4	6	10 vs. North Carolina	12/20/18
New Mexico	*	35	7-13	0-0	5-7	8-11-19	1	0	4	1	1	19	Field Goal Attempts	12/20/1
lowa State	*	36	7-11	0-0	5-9	4-10-14	3	2	2	2	1	19	18 vs. North Carolina	12/20/18
UISIANA-LAFAYETTE	E *	31	7-12	0-0	2-5	3-10-13	3	0	4	1	4	16	3-Point Field Goals	12,20,1
Xavier (La.)	*	24	6-10	0-0	3-4	3-5-8	2	0	1	1	3	15		
KLAHOMA	*	30	4-7	0-0	6-8	5-12-17	1	3	3	0	1	14	3-Point FG Attempts	
St. Joseph's	*	34	5-10	0-0	2-4	2-4-6	2	4	2	0	2	12		
AMFORD	*	23	2-7	0-0	1-2	0-6-6	0	0	1	1	3	5	Free Throws	
. Coastal Carolina	*	21	5-7	0-0	1-3	7-0-7	5	0	1	0	0	11	6 vs. Oklahoma	12/2/1
. North Carolina	*	43	10-18	0-0	1-3	11-7-18	2	1	1	1	3	21	Free Throw Attempts	
Elon	*	25	6-7	0-0	2-2	3-3-6	1	2	3	0	0	14	9 at Iowa State	11/13/1
ABAMA STATE	*	20	2-3	0-0	2-2	4-4-8	2	2	1	3	3	6	CAREER HIGHS	
INNESSEE	*	36	8-15	0-0	3-4	7-5-12	2	2	1	1	2	19	Points	
Florida	*	31	4-6	0-0	0-0	3-6-9	2	1	5	0	2	8	29 at Louisiana-Lafayette	12/8/1
Alabama	*	34	4-0 6-7	0-0	0-0 0-4	3-6-9	2	1	3	0	1	12	Rebounds	12/0/
ISSISSIPPI STATE	*	22	0-0	0-0	2-2	1-3-4	4	0	3	0	0	2	19 at New Mexico	11/11/1
Vanderbilt	*	36	0-0 8-13	0-0	2-2 0-3	5-8-13	4	0	5 1	1	2	2 16	Assists	11/11/1
XAS A&M		20	0-12	0-0	0-5	2-0-12	C	U	I	I	Z	10	4 at St. Joseph's	12/6/1
													Blocks	12/0/1
Missouri Ole Miss													6 vs. Louisiana Tech	11/19/1
													Steals	,,
ORGIA													4 2x; last vs. UL-Lafayette	11/25/1
INTUCKY													Field Goals	, -,
Arkansas T													11 2x; last vs. Texas A&M	1/7/1
Tennessee													Field Goal Attempts	
ABAMA													18 vs. North Carolina	12/20/1
ISSOURI													3-Point Field Goals	
OUTH CAROLINA														
LSU													3-Point FG Attempts	
													Free Throws	
													7 at Louisiana-Lafavette	12/8/
													Free Throw Attempts	12/0/
													9 at Iowa State	11/13/1
'HOMPSON'S (CARE	ER S	TATISTI	CS									5 actional State	
				Total	3-Po	int	F-Throw	s	Ret	ounds			Sco	ring
Season g	p-gs	min/	avo 1	fg-fga pct			ft-fta		off def		avg	pf fo		avg
	7 00	044/0					40.07			007	81	P. 10		

49-87

39-68

88-155

.563

.574

112 115

73 119

.568 185 234

227

192

419

8.4 63

42

9.3 105

10.7

28 66 21 32

48 107

0

1 20 41

1

311 11.5

229 12.7

540 12.0

33

65

16

37







tpoints, in 2 minutes in Auburn debut vs. Coastal Carolina (27/8)	Velice		5	Reds	hirt luni	or•Gua	rd • 5-11								
Dubridge Academy / Duke ed.Autum with Tp points and camer-high Terbounds in vin at Exn (0/27) arace-high State and one haf - so closed Lamina (0/20) points. For thorands, 8: 0FT-s. addite the thorands (0/2) and 5L joseph's (12/6) points. To thorands back-back the point risks, Okhohand State (17/9) correct Jp points, and with a point A-back-back thorand ince (2020) correct Jp points, and with a point A-back-back thorand ince (2020) points. The thorands Add States, withouts State (17/9) correct Jp points, 12 minutes in Aubum debut vs. Consult Cambina (17/8) arade (14) games af restmana, averaging 4.6 points, 2.6 rebounds; career-high 15 points and the trans-science for the back has a sophomore at Duke, averaged 2.5 points, 1.5 rebounds. Tarted Vagames af fertamena, averaging 4.6 points, 2.6 rebounds; career-high 15 points at Kentucky. 1 4 as tat 2 vindebilt (17/0) row State * 24 4.6 points, 2.6 rebounds; career-high 15 points at Kentucky. 1001US TATE * 27 2.9 0 0.4 2.4 d.2 1 0 1 4 as tat 2 vindebilt (2/0) row State * 34 3.7 1 0.2 2 1 1 1 4 as tat 2 vindebilt (2/0) row State * 34 6.7 2.7 d.9 4.1 2 2 1 1 1 4 bits for (2/0) row State * 34 6.7 2.7 d.9 4.1 2 2 1 1 1 4 100100 2.2 1 1 1 1 4 3 2	NG														
exhum with Typints and caree-high 7 rebounds in win at Elin (12/22) arear-high 18 points on 9-2 botoning in TV win over North Carolina (12/20) outle-hight socing in TV win over North Carolina (12/20) outle-hight socing along with 8 points, a thorbunds, 4 satistics without 5 acts throunds, a satistics without 5 acts throunds, a satistics without 5 acts throunds, a satistics without 5 acts without 5 acts throunds, a satistics without 5 acts throunds, a satistics without 5 acts throunds, a satistics without 5 acts through 5 acts t				-											
name High Tapoints on 3-12 Booling In OT Win own North Calolina 12/20. Points Points out-bedies storing In OT Win own North Calolina 12/20. Storing In OT Win own North Calolina 12/20. Points Points<			h	UXDr	lage Aca	aemy /	Бике								
undie-digt scoring in S of 10 games. back-to-back to-back to-ba				5		• •									
atten-ring 5 stabil along with 8 points, 4 rebunds, 4 assists vs. Micholis State (11/9) y 2. List at Florida y Assists model 4 auburn in summer of 2017; redshirted 2017; 9 season after transferring from Duke laws, Canability (11/2) 1. Ke Jist at Vandebilt 1.1 Ke Jist at Vandebilt	Double-digit scoring in	15 of 1	10 game	s; back-to-b	oack 14-point r	nights vs. Ok	lahoma (12/2)	and St. Jos	eph's (12/	6)				18 vs. North Carolina	12/20/18
normale at Auburn in summer of 2007, redshifted 2007-18 season after transfering from Dulae 4 Ab: Rate at Vanderbilt 107. golgen in 33games as froshman, averaging 4.6 points, 2.5 rebounds; career-high 15 points at Kentucky 1 4 Ab: Rate at Vanderbilt 107. pointer Start Min. FC-A 3PT-A FT-A 0-0-T PF Ast. TO Bik. St. Pts. 4 Ab: Rate at Vanderbilt 12/20. pointer Start Min. FC-A 3PT-A FT-A 0-0-T PF Ast. TO Bik. St. Pts. Not. Maissippi State 11/1. 12/20. Not. Maissippi State 11/1. Ptaid State 9 vs. Mostissippi State 11/2. 12/20. Not. Maissippi State 11/2. Not. Maissippi State Not. State Not. Maissippi State	Scored 15 points in 22	minut	tes in Au	ıburn debut	vs. Grambling	g (11/6)								7 2x; last at Florida	1/6/1
n n Final Orbit Privation 1 4x, is used in the familiar 12/20 ponent Start Min. FG-A 3PT-A FT-A Orbit FT-A Orbit FT-A Orbit Start Start Min. FG-A 3PT-A FT-A Orbit Start Start Min. FG-A 3PT-A FT-A Orbit Start Start Min. FG-A 3PT-A FT-A Orbit A Orbit Start Min. FG-A 3PT-A FT-A Orbit FT-A Orbit Start Min. FG-A Start Min. FG-A Start FG-A Start FG-A Start FG-A Start FG-A FG-A FG-A FG-A FG-A FG-A FG-A FG-A	Played in 33 games of	f the l	pench as	sophomore	e at Duke; avei	raged 2.5 poi	nts, 1.6 rebour	ıds	<i>A</i>					4 3x; last at Vanderbilt	1/17/1
Start Min. FL-A pT-A PT-A Q-D-PT PF Ast. TO Bits. St. PtS. Flat Call 1/4 MADILING STATE * 27 6-8 0-1 3.0 4-0.4 5 0 4 0 0 15 Fletd Coals Fletd Coals<	Statleu 14 gairles as fr	esiiii	idil, dvei	agii ig 4.0 pt	JIIILS, 2.0 IEDU	ullus; Laleel	יוופוו וכ µטווונא	al Kentuc	ĸy					1 4x; last vs. North Carolina	12/20/1
AMBLINGSTATE 22 6-8 0-1 3-3 4-0-4 5 0 4 0 0 15 Field Coals Field Coals 7000000000000000000000000000000000000	pponent	Start	Min.	FG-A	3PT-A	FT-A	0-D-T	PF	Ast.	TO	Blk.	St.			1/14/1
HOLLSSTATE 27 4.9 0.1 0.0 2.2.4 2 4 3 0 5 8 9 vs. North Carolina 12/20 New Mexico 3 3.7 0.01 1.2 0.1 2 0 1 0 1 0 7 0.6 1.1 0.2.2 1 1 0 7 0.5 8.8 9 vs. North Carolina 12/20 Vex work State 3 3.7 0.01 1.2 0.1 1 0 1 0 1 0 7 0.5 vs. North Carolina 12/20 1 3 0 7 0.5 vs. North Carolina 12/20 1 1 0 1 4 3.9 vs. North Carolina 12/20 Vs. North Carolina 12/20 1 1 0 1 4 3.9 North Carolina 12/20 1 1 0 1 4 3.9 2.0 1.0 0 3.3 1 3 0 2 1 10 Ns. North Carolina 12/18 Ns. North Carolina 12/18 </td <td>RAMBLING STATE</td> <td>*</td> <td></td> <td>6-8</td> <td>0-1</td> <td>3-3</td> <td></td> <td>5</td> <td>0</td> <td>4</td> <td>0</td> <td>0</td> <td>15</td> <td>· · · · · · · · · · · · · · · · · · ·</td> <td>., , .</td>	RAMBLING STATE	*		6-8	0-1	3-3		5	0	4	0	0	15	· · · · · · · · · · · · · · · · · · ·	., , .
New Mexico * 32 3-7 0-0 4-4 2-4-6 2 1 1 0 1 10 Field Coal Attempts vors State * 34 3-7 0-1 1-2 0 1 3 0 2 9 15 vs.Mississippi Sate 1/14 3-Point Field Coal 3-Point Field Coal 1-3-0 1 1 0 1 4 3-Point Field Coal 1/10 3-Point Field Coal 3-Point Fiel	ICHOLLS STATE	*	27	4-9	0-1	0-0	2-2-4	2	4	3	0	5	8		12/20/1
USIANA-LAFAYETTE * 24 4-8 0-1 1-1 0-2-2 4 1 3 0 2 9 Xavier (La) * 24 0-1 0-0 4-5 1-1-2 3 1 1 0 1 4 LAHOMA * 26 6-11 0-0 2-3 2-1-3 4 1 2 1 3 14 3-Point FG Attempts Elosephi's * 27 5-6 0-0 4-4 1-3-4 0 2 2 0 1 14 1 5x. lastvs. Alabama 1/10 MFORD * 20 3-8 0-0 3-4 1-1-2 1 2 3 1 2 9 Free Throws Coastal Carolina * 30 9-12 0-0 0-0 4-2-6 2 0 4 1 4 18 Free Throw Attempts Elon * 26 7-10 0-0 3-3 5-2-7 2 2 1 0 2 17 NESSEE * 31 6-10 0-0 4-6 3-2-5 4 2 2 0 1 16 Point FG Attempts Elon * 30 5-9 0-1 0-0 0-3-3 3 4 5 0 1 10 Alabama * 30 5-9 0-1 0-0 0-3-3 3 4 5 0 1 100 Rebounds SSISSIPI STATE * 33 6-15 0-0 2-7 1-0-1 2 1 2 0 7 14 Attamasa SSISSIPI STATE * 33 6-15 0-0 2-7 1-0-1 2 1 2 0 7 14 Attamasa SSISSIPI STATE * 33 6-15 0-0 2-7 1-0-1 2 1 2 0 7 14 Attamasa SSISSIPI STATE * 33 6-15 0-0 2-7 1-0-1 2 1 2 0 7 14 Attamasa SSISSIPI STATE * 33 6-15 0-0 2-7 1-0-1 2 1 2 0 7 14 Attamasa SSISSIPI STATE * 33 6-15 0-0 2-7 1-0-1 2 1 2 0 7 14 Attamasa SSISSIPI STATE * 33 6-15 0-0 2-7 1-0-1 2 1 2 0 7 14 Attamasa SSISSIPI STATE * 33 6-15 0-0 2-7 1-0-1 2 1 2 0 7 14 Attamasa SSISSIPI STATE * 33 6-15 0-0 2-7 1-0-1 2 1 2 0 7 14 Attamasa SSISSIPI STATE * 33 6-15 0-0 2-7 1-0-1 2 1 2 0 7 14 Attamasa SSISSIPI STATE * 33 6-15 0-0 2-7 1-0-1 2 1 2 0 7 14 Attamasa SSISSIPI STATE * 33 6-15 0-0 2-7 1-0-1 2 1 2 0 7 14 Attamasa SSISSIPI STATE * 33 6-15 0-0 2-7 1-0-1 2 1 2 0 7 14 Attamasa SSISSIPI STATE * 33 6-15 0-0 2-7 1-0-1 2 1 2 0 7 14 Attamasa SSISSIPI STATE * 33 6-15 0-0 2-7 1-0-1 2 1 2 0 7 14 Attamasa SSISSIPI STATE * 33 6-15 0-0 2-7 1-0-1 2 1 2 0 7 14 Attamasa SSISSIPI STATE * 33 6-15 0-0 2-7 1-0-1 2 1 2 0 7 14 Attamasa SSISSIPI STATE * 33 6-15 0-0 2-7 1-0-1 2 1 2 0 7 14 Attamasa SSISSIPI STATE * 33 6-15 0-0 2-7 1-0-1 2 1 2 0 7 14 Attamasa SSISSIPI STATE * 33 6-15 0-0 2-7 1-0-1 2 1 2 0 7 14 Attamasa SSISSIPI STATE * 33 6-15 0-0 2-7 1-0-1 2 1 2 0 7 14 Attamasa SSISSIPI STATE * 33 6-15 0-0 2-7 1-0-1 2 1 2 0 7 14 Attamasa SSISSIPI STATE * 38 3-6 0-0 2-3 3-1-4 3 4 2 0 4 8 Attamasa SSISSISPI STATE * 38 3	New Mexico	*	32	3-7	0-0	4-4	2-4-6	2	1		0	1	10	Field Goal Attempts	1 -1
Xavier (La.) * 24 0-1 0-0 4-6 1-1-2 3 1 1 0 1 4 LAHOMA * 26 6-11 0-0 2-3 2-1-3 4 1 2 1 3 144 3 3-Point FG Attempts St. joseph's * 27 5-6 0-0 4-4 1-2 1 2 0 1 14 1 5x, last vs. Alabama 1/10 MCRD 20 3-8 0-0 3-4 1-1-2 1 2 0 1 14 18 refer Throws Coastal Carolina * 25 7.8 0-0 0-4-2-6 2 0 4 1 4 18 Free Throws Tow w.Coastal Carolina 12/18 ABAMA STATE * 24 3-4 0-0 6-8 2-2-4 1 2 1 0 3 12 CAREER HIGHS (incl. 2 years @ Duke) Points NNESSEE * 3 6-10 0-3 3 4 2 0 7 14 <td>: Iowa State</td> <td>*</td> <td>34</td> <td>3-7</td> <td>0-1</td> <td>1-2</td> <td>0-1-1</td> <td>2</td> <td>0</td> <td>2</td> <td>1</td> <td>0</td> <td>7</td> <td>15 vs. Mississippi State</td> <td>1/14/1</td>	: Iowa State	*	34	3-7	0-1	1-2	0-1-1	2	0	2	1	0	7	15 vs. Mississippi State	1/14/1
LAHOMA * 26 6-11 0-0 2-3 2-1-3 4 1 2 1 3 14 3-Point FG Attempts 5t. Joseph's * 27 5-6 0-0 4-4 1-3-4 0 2 2 2 0 1 144 1 5x. Jabama 1/10 MFORD * 20 3-8 0-0 3-4 1-1-2 1 2 3 1 2 9 Free Throws Coastal Carolina * 25 3-8 0-0 8-4 1-1-2 1 2 3 1 2 9 Free Throws Coastal Carolina * 27 9 3-8 0-0 8-10 2-4-6 3 1 3 0 2 144 8 Free Throw Attempts Lion * 26 7-10 0-0 3-3 5-2-7 2 2 1 0 2 77 10 0 3 12 CAREER HIGHS (incl. 2 years @ Duke) NISSEE * 31 6-10 0-0 4-6 3-2-5 4 2 2 0 1 166 Points NISSEE * 31 6-10 0-0 4-6 3-2-5 4 2 2 0 1 166 Points SISSIPPISTATE * 33 6-5 0-0 2-7 1-0-1 2 1 2 0 7 140 Rebounds SISSIPPISTATE * 33 6-5 0-0 2-3 3-1-4 3 4 2 0 4 8 Assists Vadebilt * 38 3-6 0-0 2-3 3-1-4 3 4 2 0 4 8 Assists Tennessee ABAMA SSOURI UTH CAROLINA LSU	UISIANA-LAFAYETTE	*	24	4-8	0-1	1-1	0-2-2	4	1	3	0	2	9	3-Point Field Goals	
St. Joseph's * 27 5-6 0-0 4-4 1-3-4 0 2 2 0 1 14 1 5x. Jast vs. Alabarna 1/10. MFORD * 20 3-8 0-0 3-4 1-1-2 1 2 3 1 2 9 Free Throws 8 vs. Coastal Carolina 1/2/18. MCORD * 20 3-8 0-0 8-10 2-4-6 3 1 3 0 2 144 8 vs. Coastal Carolina 1/2/18. North Carolina * 26 7-10 0-0 3-3 5-2.7 2 2 1 0 3 12 CAREER HIGHS (incl. 2 years @ Duke) Points NNESSEE * 31 6-10 0-4-6 3-2.5 4 2 0 1 10 Ns.vs.Costal Carolina 12/18. Alabarna * 30 5-9 0-1 0-0 0-3-3 3 4 5 0 1 10 Rebounds 12/16 Stastos 0-0 2-3 <	Xavier (La.)	*	24	0-1	0-0	4-6	1-1-2	3	1	1	0	1	4		
MFORD * 20 3-8 0-0 3-4 1-1-2 1 2 3 1 2 9 Free Throws Coastal Carolina * 25 3-8 0-0 8-10 2-4-6 3 1 3 0 2 14 8 %::::::::::::::::::::::::::::::::::::	LAHOMA	*	26	6-11	0-0	2-3	2-1-3	4	1	2	1	3	14	3-Point FG Attempts	
Coastal Carolina * 25 3-8 0-0 8-10 2-4-6 3 1 3 0 2 14 8 vs. Coastal Carolina 1/18, North Carolina * 30 9-12 0-0 0-0 4-2-6 2 0 4 1 4 18 Free Throw Attempts 10 vs. Coastal Carolina 1/18, 10 10 vs. Coastal Carolina 1/18, 11, 10 10 10 10 10 10 10 10 10 10 10 10 10 10 10 10 10 10 10 10 10 10 10 10 10 10 10 10 10 10	St. Joseph's	*	27	5-6	0-0	4-4	1-3-4	0	2	2	0	1	14	1 5x; last vs. Alabama	1/10/
North Carolina * 30 9-12 0-0 0-0 4-2-6 2 0 4 1 4 18 Free Throw Attempts Elon * 26 7-10 0-0 3-3 5-2-7 2 2 1 0 2 17 10 vs. Coastal Carolina 12/18 ABAMA STATE * 24 3-4 0-0 6-8 2-2-4 1 2 1 0 3 12 CAREER HIGHS (incl. 2 years @ Duke) Points NRESSEE * 31 6-10 0-0 4-6 3-2-5 4 2 2 0 1 10 Rebounds 12/20 Alabama * 30 5-9 0-1 0-0 0-3-3 3 4 2 0 4 8 Assists Vanderbilt * 38 3-6 0-0 2-7 1-0-1 2 1 2 0 7 14 4 Assists VAIAnderbilt * 38 3-6 0-0 2-3 3-1-4 3 4 <td>MFORD</td> <td>*</td> <td>20</td> <td>3-8</td> <td>0-0</td> <td>3-4</td> <td>1-1-2</td> <td>1</td> <td>2</td> <td>3</td> <td>1</td> <td>2</td> <td>9</td> <td>Free Throws</td> <td></td>	MFORD	*	20	3-8	0-0	3-4	1-1-2	1	2	3	1	2	9	Free Throws	
Elon * 26 7-10 0-0 3-3 5-27 2 2 1 0 2 17 10 vs. Coastal Carolina 12/18, ABAMA STATE * 24 3-4 0-0 6-8 2-2-4 1 2 1 0 3 12 CAREER HIGHS (incl. 2 years @ Duke) NNESSEE * 31 6-10 0-0 4-6 3-2-5 4 2 2 0 1 16 Points Florida * 33 3-8 0-0 3-4 1-6-7 4 0 3 0 9 9 18 vs. North Carolina 12/20 Alabama * 30 5-9 0-1 0-0 0-3-3 3 4 5 0 1 10 Rebounds SSISSIPPI STATE * 33 6-15 0-0 2-7 1-0-1 2 1 2 0 7 14 7 at Elon 12/22 Vanderbilt * 38 3-6 0-0 2-3 3-1-4 3 4 2 0 4 8 Assists ACAS AGM Missouri DIC Miss ORGIA NTUCKY Arkansas Enenessee ABAMA SSOURI UTH CAROLINA LSU	Coastal Carolina	*	25	3-8	0-0	8-10	2-4-6	3	1	3	0	2	14	8 vs. Coastal Carolina	12/18/
ABAMA STATE 24 3.4 0.0 6.8 2.2.4 1 2 1 0 3 12 NNESSEE * 31 6-10 0.0 4-6 3-2.5 4 2 2 0 1 16 Points Florida * 33 3.8 0.0 3.4 1.6-7 4 0 3 0 9 18 vs. North Carolina 12/20 Alabama * 30 5-9 0.1 0.0 0.3-3 3 4 5 0 1 10 Rebounds 5 SSISIPPI STATE * 38 3-6 0.0 2.7 1.0-1 2 1 2 0 7 14 7 at Elon 12/22 Assists 4 4x; last at Vanderbilt 1/17 Blocks 1 3x; last vs. Samford 12/16 Steals Or 2.7 1.0-1 2 1 2 0 4 4x; last at Vanderbilt 1/17 Blocks Bitso Sourd 3 2 <t< td=""><td>North Carolina</td><td>*</td><td>30</td><td>9-12</td><td>0-0</td><td>0-0</td><td>4-2-6</td><td>2</td><td>0</td><td>4</td><td>1</td><td>4</td><td>18</td><td>Free Throw Attempts</td><td></td></t<>	North Carolina	*	30	9-12	0-0	0-0	4-2-6	2	0	4	1	4	18	Free Throw Attempts	
NNESSEE * 31 6-10 0-0 4-6 3-2-5 4 2 2 0 1 16 Points Florida * 33 3-8 0-0 3-4 1-6-7 4 0 3 0 0 9 18 vs. North Carolina 12/20 Alabama * 30 5-9 0-1 0-0 0-3-3 3 4 5 0 1 10 Rebounds 2/22 Vanderbilt * 38 3-6 0-0 2-7 1-0-1 2 1 2 0 7 14 7 at Elon 12/22 Vanderbilt * 38 3-6 0-0 2-3 3-1-4 3 4 2 0 4 8 Assists Vanderbilt * * * * * * * 4/x; last at Vanderbilt 1/17 Blocks 0-0 2-3 3-1-4 3 4 2 0 4 8 4/x; last at Vanderbilt 1/17 VICKY	Elon	*	26	7-10	0-0	3-3	5-2-7	2	2	1	0	2	17	10 vs. Coastal Carolina	12/18/
NNESSEE * 31 6-10 0-0 4-6 3-2-5 4 2 2 0 1 16 Points Florida * 33 3-8 0-0 3-4 1-6-7 4 0 3 0 0 9 18 vs. North Carolina 12/20, Alabama * 30 5-9 0-1 0-0 0-3-3 3 4 5 0 1 10 Rebounds 2/20, SSISIPIPISTATE * 33 6-15 0-0 2-7 1-0-1 2 1 2 0 7 14 Assists Vanderbilt * 38 3-6 0-0 2-3 3-1-4 3 4 2 0 4 8 Assists VASAGM Missouri 0 4 32 3 4 2 0 4 8 Assists VILCKY Arkansas - - - - - - - 1 32, last vs. Samford 12/20, Field Coal & Too <field &="" coal="" td="" too<<="" too<field=""><td>ABAMA STATE</td><td>*</td><td>24</td><td>3-4</td><td>0-0</td><td>6-8</td><td>2-2-4</td><td>1</td><td>2</td><td>1</td><td>0</td><td>3</td><td>12</td><td>CAREER HIGHS (incl. 2 years @ D</td><td>uke)</td></field>	ABAMA STATE	*	24	3-4	0-0	6-8	2-2-4	1	2	1	0	3	12	CAREER HIGHS (incl. 2 years @ D	uke)
Alabama * 30 5-9 0-1 0-0 0-3-3 3 4 5 0 1 10 Rebounds SSISSIPPISTATE * 33 6-15 0-0 2-7 1-0-1 2 1 2 0 7 144 7 at Elon 12/22 Vanderbilt * 38 3-6 0-0 2-3 3-1-4 3 4 2 0 4 8 Assists XAS AGM Missouri 0le Miss 0.00 2-3 3-1-4 3 4 2 0 4 8 4x; last at Vanderbilt 1/17 Blocks 0le Miss 0.00 2-3 3-1-4 3 4 2 0 4 8 4x; last at Vanderbilt 1/17 Blocks 0le Miss 0.00 2-3 3-1-4 3 4 2 0 4 8 4x; last at Vanderbilt 1/17 Blocks 0le Miss 0.00 7 v.s. Mississippi State 1/14 Field Coals 9 v.s. Mississippi State 1/14	NNESSEE	*	31	6-10	0-0	4-6	3-2-5	4	2	2	0	1	16		
SSISSIPPI STATE * 33 6-15 0-0 2-7 1-0-1 2 1 2 0 7 14 7 at Elon 12/22. Vanderbilt * 38 3-6 0-0 2-3 3-1-4 3 4 2 0 4 8 Assists 4 4x; last at Vanderbilt 1/17. Blocks 0 0 0 1 3/2.16 1 3/2.16 1 1/2.20 4 4/4; last at Vanderbilt 1/17. Blocks 0 0 0.3 0.12.16 0.12.16 0.12.16 0.12.16 0.12.16 0.12.16 0.12.16 0.12.16 0.12.16 0.12.16 0.12.16 0.12.16 0.12.16 0.12.16 0.14.16 0.12.16 0.14.16 0.14.16 0.14.16 0.14.16 0.14.16 0.14.16 0.14.16 0.14.16 0.14.16 0.14.16 0.14.16 0.14.16 0.14.16 0.14.16 0.14.16 0.14.16 0.14.16 0.14.16 0.14.16 0.14.16 0.14.16 0.14.16 0.14.16 0.14.16 0.14.16 0.14.16 0.14.16 0.14.16	Florida	*	33	3-8	0-0	3-4	1-6-7	4	0	3	0	0	9	18 vs. North Carolina	12/20/
SSISSIPPI STATE * 33 6-15 0-0 2-7 1-0-1 2 1 2 0 7 14 7 at Elon 12/22. Vanderbilt * 38 3-6 0-0 2-3 3-1-4 3 4 2 0 4 8 Assists 4 4x; last at Vanderbilt 1/17. Blocks 0 0 0 1 3/2.16 1 3/2.16 1 1/2.20 4 4/4; last at Vanderbilt 1/17. Blocks 0 0 0.3 0.12.16 0.12.16 0.12.16 0.12.16 0.12.16 0.12.16 0.12.16 0.12.16 0.12.16 0.12.16 0.12.16 0.12.16 0.12.16 0.12.16 0.14.16 0.12.16 0.14.16 0.14.16 0.14.16 0.14.16 0.14.16 0.14.16 0.14.16 0.14.16 0.14.16 0.14.16 0.14.16 0.14.16 0.14.16 0.14.16 0.14.16 0.14.16 0.14.16 0.14.16 0.14.16 0.14.16 0.14.16 0.14.16 0.14.16 0.14.16 0.14.16 0.14.16 0.14.16 0.14.16	Alabama	*	30	5-9	0-1			3	4		0	1	10	Rebounds	
Vanderbilt * 38 3-6 0-0 2-3 3-1-4 3 4 2 0 4 4x; last at Vanderbilt 1/17 Blocks 1 3x; last vs. Samford 12/16, Steals 1 3x; last vs. Samford 12/16, Steals ORGIA NTUCKY Arkansas 7 vs. Mississippi State 1/14 Feind Goals 9 vs. North Carolina 12/20, Field Goal 9 vs. North Carolina 12/20, Field Goals SSOURI UTH CAROLINA 1 3.55 1 6x; last vs. Alabama 1/10 Stour Stour 1 6x; last vs. Alabama 1/10 1 6x; last vs. Alabama 1/10 VUTH CAROLINA Vs. Oostal Carolina 12/20, Vs. Oostal Carolina 12/18, Vs. Oostal Carolina 1/10 SU VS VS. North Carolina 12/10, VS 3 1/10 1/10 VSU VSU VSU VSU VSU VSU 3 Point FC Attempts 1 6x; last vs. Alabama 1/10 VSU VSU VSU VSU VSU VSU 3 VSU <td< td=""><td>SSISSIPPI STATE</td><td>*</td><td>33</td><td>6-15</td><td>0-0</td><td>2-7</td><td>1-0-1</td><td>2</td><td>1</td><td>2</td><td>0</td><td>7</td><td>14</td><td>7 at Elon</td><td>12/22/</td></td<>	SSISSIPPI STATE	*	33	6-15	0-0	2-7	1-0-1	2	1	2	0	7	14	7 at Elon	12/22/
XAS A&M44x last at Vanderbilt1/17MissouriBlocks13x; last vs. Samford12/16;ORGIASteals7vs. Mississippi State1/14Arkansas7vs. North Carolina12/20;Tennessee9vs. North Carolina12/20;ABAMAField Goals9vs. North Carolina12/20;SSOURI11Goals11/14UTH CAROLINA3-Point Field Goals11/14LSU3-Point Field Goals16x; last vs. Alabama1/10Free Throws8vs. Coastal Carolina12/18;Free Throws8vs. Coastal Carolina12/18;Free Throw Attempts10, vs. Free Throw Attempts1Free Throw Attempts10, vs. Free Throw Attempts<		*		3-6					4		0	4		Assists	
Mission 1 3x; last vs. Samford 12/16. ORGIA Steals 7 vs. Mississipi State 1/14. NTUCKY Arkansas 9 vs. North Carolina 12/20. Fennessee 9 vs. North Carolina 12/20. ABAMA Field Goal Attempts 15 vs. Mississipi State 1/14. SSOURI UTH CAROLINA 3-Point Field Goals 1 6x; last vs. Alabama 1/10. Free Throws 8 vs. Coastal Carolina 12/18. 12/18. Free Throw Attempts 10 12/18. 12/18. Free Throw Attempts 10. 12/18. 12/18.	XAS A&M							-		_	-	·	-	/	1/17,
OKUAA 7 vs. Mississippi State 1/14 NTUCKY Field Coals 9 vs. North Carolina 12/20, Arkansas 9 vs. North Carolina 12/20, Tennessee 15 vs. Mississippi State 1/14, ABAMA 15 vs. Mississippi State 1/14, SSOURI 15 vs. Mississippi State 1/14, UTH CAROLINA 3-Point Field Coals 1/14, LSU 3-Point FG Attempts 1 1 6x; last vs. Alabama 1/10, Free Throws 8 vs. Coastal Carolina 12/18, Free Throw Attempts 10, 12/18, VS Vs. Coastal Carolina 12/18, Free Throw Attempts 10, 12/18,	Ole Miss													1 3x; last vs. Samford	12/16/
Arkansas Tennessee ABAMA SSOURI UTH CAROLINA LSU 3-Point FG Attempts 1 6x; last vs. Alabama 1/10 Free Throws 8 vs. Coastal Carolina 12/18, Free Throw Attempts 1 0, vs. Coastal Carolina 12/18, Free Throw Attempts 10, vs. Coastal Carolina 12/18, Free Throw Attempts														7 vs. Mississippi State	1/14/
ABAMA SSOURI UTH CAROLINA LSU SU SSOURI LSU SSOURI LSU S-Point FG Attempts 1 6x; last vs. Alabama 1/10 Free Throws 8 vs. Coastal Carolina 12/18, Free Throw Attempts 10 vs. Coastal Carolina 12/18, Free Throw Attempts	Arkansas														12/20/
SSOURI UTH CAROLINA LSU 3-Point FG Attempts 1 6x; last vs. Alabama 1/10 Free Throws 8 vs. Coastal Carolina 12/18, Free Throw Attempts 10 vs. Coastal Carolina 12/18,															
LSU 3-Point FG Attempts 1 6x; last vs. Alabama 1/10 Free Throws 8 vs. Coastal Carolina 12/18 Free Throw Attempts 10 vs. Coastal Carolina 12/18 Free Throw Attempts	SSOURI														1/14/
1 6x; last vs. Alabama 1/10 Free Throws 8 vs. Coastal Carolina 12/18 Free Throw Attempts 10 vs. Coastal Carolina 12/18	LSU													2-Doint EC. Attompts	
8 vs. Coastal Carolina 12/18 Free Throw Attempts 10 vs. Coastal Carolina 12/18														1 6x; last vs. Alabama	1/10/
10 vc Coastal Carolina 12/18														8 vs. Coastal Carolina	12/18/
	PRIMM'S CARE	ER S	5TATIS	STICS (a	t Auburn)										12/18/1

			Total		3-Point		F-Throw	s		Rebo	unds								Scori	ng
Season	gp-gs	min/avg	fg-fga	pct	fg-fga	pct	ft-fta	pct	off	def	tot	avg	pf	fo	ast	to	blk	stl	pts	avg
2018-19 TOTAL	18-18 18-18	501/27.8 501/27.8	79-147 79-147	.537 .537	0-5 0-5	.000 .000	50-68 50-68	.735 .735	34 34	37 37	71 71	3.9 3.9	47 47	1 1	28 28	44 44	4 4	39 39		11.6 11.6



at Elon

MISSOURI SOUTH CAROLINA at LSU

Erin HOWARD

Freshman • Guard/Forward • 6-1



2x: last vs. Alabama State 12/29/18

2x: last vs. Alabama State 12/29/18

1/3/19

1/10/19

1/10/19

1/3/19

12/29/18

1/3/19

12/29/18

11/11/18

11/11/18

SEASON HIGHS

vs. Tennessee

at Alabama

at Alabama

vs. Tennessee

vs. Tennessee

vs. Alabama State

vs. Alabama State

at New Mexico

at New Mexico

Field Goal Attempts

3-Point Field Goals

3-Point FG Attempts

Free Throw Attempts

Free Throws

Points

Rebounds

Assists

Blocks

Steals

Field Goals

11

7

5

2

3

4

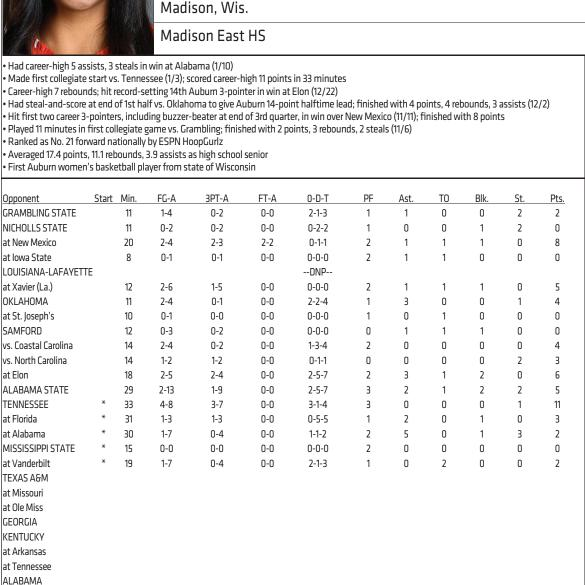
13

3

9

2

2



HOWARD'S CAREER STATISTICS

			Total		3-Point		F-Throws		Rebo	ounds								Scori	ng
Season	gp-gs	min/avg	fg-fga	pct	fg-fga	pct	ft-fta po	t off	def	tot	avg	pf	fo	ast	to	blk	stl	pts	avg
2018-19 TOTAL	17-5 17-5	305/17.9 305/17.9	21-74 21-74	.284 .284	11-51 11-51	.216 .216	2-2 1.00 2-2 1.00		28 28	43 43	2.5 2.5	26 26	0 0	20 20	9 9	10 10	13 13	55 55	3.2 3.2

SEASON HIGHS

3x; last vs. North Carolina

2x; last at lowa State

vs. Grambling

Points

Rebounds

Assists

Blocks

21

5

10



aniah McKAY



12/20/18

11/13/18

11/6/18

Senior • Guard • 5-6

Gainesville. Fla.

Gainesville HS

2018 Preseason All-SEC Second Team

- 16 points, 6 rebounds, 6 assist, 3 steals at Florida in front of hometown fans for the last time (1/6)
- Three straight 20-point games: 21 at St. Joseph's, 20 vs. Samford, 21 vs. Coastal Carolina; Auburn's leading scorer in each game
- Season-high 21 points along with 4 steals and 4 assists at St. Joseph's; was 7-of-8 at FT line in 4th quarter to clinch win (12/6)
- Named to Preseason WNIT All-Tournament Team; averaged 15.6 points, 5.3 assists in the tournament
- Recorded second career double-double with 16 points, 10 assists in season-opener vs. Grambling (11/6)
- Led Auburn with 16.6 points, 4.4 assists per game as a junior; also Auburn's leading free throw shooter at 82.8% (130-157)
- Scored 25+ points in three straight games in '18 (TAMU, SC, Arkansas), first Auburn player since DeWanna Bonner (2009) to accomplish that feat
- Matched career-high with 29 points along with 5 assists and 5 steals in win over Louisiana Tech (11/19); also had 29 vs. UT and Alabama in 2016-17

• Matched career-nigh	WITH 2	9 points	along with	5 assists and :	5 steals in wi	n over Louisiai	na Tech (II	/ 19); also n	iau 29 VS.	UT and Al	abama in	2016-17	2 vs. Grambling	11/6/18
Opponent	Start	Min.	FG-A	3PT-A	FT-A	0-D-T	PF	Ast.	то	Blk.	St.	Pts.	Steals	
GRAMBLING STATE	*	28	6-8	2-2	2-2	0-2-2	3	10	1	2	3	16	4 4x; last at Vanderbilt	1/17/19
NICHOLLS STATE	*	31	5-12	0-2	4-4	0-3-3	4	7	2	0	3	14	Field Goals 9 at Vanderbilt	1/17/10
at New Mexico	*	39	6-12	1-1	6-8	1-4-5	2	6	2	0	3	19	Field Goal Attempts	1/17/19
at Iowa State	*	36	5-14	3-5	1-2	0-5-5	4	3	4	0	1	14	18 2x; last at Vanderbilt	1/17/19
LOUISIANA-LAFAYETT	Έ*	34	4-10	1-3	4-4	1-1-2	3	6	5	0	3	13	3-Point Field Goals	1/17/15
at Xavier (La.)	*	27	4-7	0-2	1-3	0-0-0	0	7	4	0	2	9		11/13/18
OKLAHOMA	*	29	3-11	0-2	0-0	1-0-1	4	1	1	0	1	6	3-Point FG Attempts	, , , -
at St. Joseph's	*	28	6-10	0-2	9-10	0-1-1	1	4	4	0	4	21	5 2x; last at Vanderbilt	1/17/19
SAMFORD	*	26	6-12	1-2	7-8	1-3-4	0	4	2	0	4	20	Free Throws	
vs. Coastal Carolina	*	33	7-13	0-4	7-9	0-2-2	1	4	5	0	1	21	10 vs. North Carolina	12/20/18
vs. North Carolina	*	37	5-18	1-4	10-13	1-3-4	3	4	2	0	4	21	Free Throw Attempts	
at Elon	*	24	6-8	1-2	0-0	1-2-3	1	4	1	0	1	13	13 vs. North Carolina	12/20/18
ALABAMA STATE	*	18	0-6	0-0	7-7	0-1-1	2	3	0	0	2	7	CAREER HIGHS	
TENNESSEE	*	30	2-11	1-3	5-6	1-0-1	2	2	3	0	2	10	Points	
at Florida	*	30	6-11	0-1	4-5	1-5-6	2	6	3	0	3	16	29 3x; last vs. Louisiana Tech	11/19/17
at Alabama	*	32	3-7	0-1	2-2	0-5-5	2	3	4	0	2	8	Rebounds	
MISSISSIPPI STATE	*	30	3-14	0-3	0-1	1-2-3	3	3	1	0	2	6		11/16/17
at Vanderbilt	*	37	9-18	1-5	0-0	0-0-0	3	6	2	0	4	19	Assists	
TEXAS A&M													13 vs. Ole Miss	1/8/17
at Missouri													Blocks	11 15 110
at Ole Miss													2 vs. Grambling Steals	11/6/18
GEORGIA														12/28/17
KENTUCKY													Field Goals	12/20/1/
at Arkansas													11 4x; last at Mississippi State	7/77/18
at Tennessee													Field Goal Attempts	2/22/10
ALABAMA													25 vs. Alabama	2/20/17
MISSOURI													3-Point Field Goals	, .,
SOUTH CAROLINA													5 at Towson	12/20/15
at LSU													3-Point FG Attempts	
													9 at Towson	12/20/15
													Free Throws	
													12 vs. Arkansas	1/14/18
													Free Throw Attempts	
McKAY'S CARE	ER S	TATIS	TICS										14 2x; last vs. Arkansas	1/14/18

Total 3-Point F-Throws Rebounds Scoring ft-fta def blk Season min/avg fg-fga pct fg-fga pct pct off tot avg pf fo ast to stl pts avg gp-gs 2015-16 33-19 894/27.1 104-285 .365 28-100 .280 69-101 .683 17 48 65 2.0 72 76 119 4 43 305 9.2 1 2016-17 32-32 906/28.3 145-397 .365 14-63 .222 110-148 .743 11 50 61 1.9 63 1 109 73 0 43 414 12.9 3.5 .246 2 96 2017-18 29-28 936/32.3 168-419 .401 14-57 130-157 .828 14 87 101 62 129 1 68 480 16.6 86-202 .426 12-44 .273 69-84 .821 2.7 40 46 2 2018-19 18-18 550/30.6 9 39 48 0 83 45 253 14.1 112-97 3286/29.3 503-1303 386 68-264 .258 378-490 51 224 275 2.5 237 397 334 7 199 1452 13.0 TOTAL .771 4

20 NCAA Tournaments • 3 Final Fours • 5 SEC Titles • 4 SEC Tournament Titles







SEASON/CAREER HIGHS

vs. UL-Lafayette

2x; last vs. Alabama State 12/29/18

11/25/18

Points

Rebounds 3

Assists

2



Freshman • Forward • 6-3

Albany, La.

Albany HS

Played 3 minutes in collegiate debut vs. Grambling; had 1 points, 1 rebound (11/6)

• Ranked as No. 38 post player in nation, according to ESPN HoopGurlz

• Averaged 17.1 points, 12.1 rebounds, 3.3 steals as high school senior

• Set school record for single-season rebounds with 379 as a junior

															Blocks	7v·lactv	s. Alabama	o Stoto	17/79/18
Opponent	Start Min.	FG-A	. 3PT	-A	FT-A	0-D-T	PF	Ast.	T	0	Blk.	St.	Pts.		Steals				
GRAMBLING STATE	3	0-0	0-		1-2	1-0-1	0	0	3		0	0	1		1 Field Go	at XULA			11/28/18
NICHOLLS STATE						DNP										vs. UL-La	fountto		11/25/18
at New Mexico						DNP										vs. OL-La bal Atten			11/25/10
at Iowa State						DNP										vs. UL-La			11/25/18
LOUISIANA-LAFAYETTE	4	1-2	0-	0	0-2	0-0-0	0	0	()	1	0	2			Field Go			11/23/10
at Xavier (La.)	7	0-1	0-	0	1-2	0-0-0	1	0	1	I	0	1	1		510111		015		
OKLAHOMA	1	0-0	0-	0	0-0	0-0-0	0	0	C)	0	0	0		3-Point	FG Atte	mnts		
at St. Joseph's	1	0-0	0-		0-0	0-0-0	0	0	C)	0	0	0		5.0		pcs		
SAMFORD	10	0-1	0-		0-0	1-2-3	1	0	1		0	0	0		Free Th	rows			
vs. Coastal Carolina	8	0-0	0-		0-0	0-1-1	0	0	2	,	0	0	0				s. Alabama	a State	12/29/18
vs. North Carolina	0	00		•	00	DNP			-	-	U	•	Ū			row Atte			, ., .
at Elon	3	0-0	0-	n	0-0	0-0-0	0	0	C	ı	0	0	0				s. Alabama	a State	12/29/18
ALABAMA STATE	8	0-0	0-		1-2	3-0-3	1	0	1		1	0	1	ľ					
TENNESSEE	0	00	0	0	12	DNP		0			'	0	'						
at Florida						DNP													
at Alabama						DNP													
MISSISSIPPI STATE						DNP													
at Vanderbilt						DNP													
TEXAS A&M						DINF													
at Missouri																			
at Ole Miss																			
GEORGIA																			
KENTUCKY																			
at Arkansas																			
at Tennessee																			
ALABAMA																			
MISSOURI																			
SOUTH CAROLINA																			
at LSU																			
KELLY'S CAREE	R STATI	STICS				.	F-Throw			Rebou									
			Total	I	3-Poin	τι		S I		Repor	unus							Scor	ina
Season a	n-as m	n/ava		pct		-		-	off			ava	nf	fo	ast	to h	lk etl	Scori nts	-
<u>Season g</u> 2018-19		n/avg	Total <u>fg-fga</u> 1-4	pct .250	3-Poin <u>fg-fga</u> 0-0	t pct .000	<u>ft-fta</u> 3-8	s pct .375	off 6	def 3	tot 9	avg 1.0	pf 3	fo	ast 0	to b 8	lk stl 2 1	scor pts 5	-

Game 1: Nov. 6, 2018 *Auburn 97, Grambling 48* Auburn Arena Auburn, Ala.

Grambling State 48 • 0-1	1	Total	3-Ptr		Rob	oun	de la							
## Plaver			FG-FGA					PF	TP	А	то	о ш.	Stl	Min
	f	1-5	0-0	0-0	1	1	2	3	2	1	0	0	2	17
		5-16	0-0	8-12	2	4	6	3	18	5	4	0	3	34
12 HILL, Shakyla 11 WILLIAMS, Ariel	9	2-6	1-2	0-0		2	2	3	18	0	4	0	3	20
12 COLEMAN, Justice	9	2-0	0-1	0-0	1	1	2	3	4	0	3	0	1	20
23 YANCEY, Mylashia	9	1-5	0-1	2-2	2	0	2	2	4	1	2	0	0	22
1 FORTE, Jasmine	9	1-2	0-0	0-0	2	1	3	2	2	1	0	0	0	17
		0-1	0-0	1-2		1	3	2	1	1	0	0	0	1/
PARSONS, Takerra BODY, Markisha		1-4	1-3	2-2	2	0	2	0	5	0	0	0	0	10
15 PARRAMORE, Candice		0-2	0-1	0-0	1	2	3	0	0	1	2	0	1	7
15 PARRAMORE, Candice		1-5	0-1	0-0	0	0	0	1	2	0	4	0	1	21
HENDERSON, Hannah		1-5	1-1	2-2	0	1	1	3	5	0	1	0	1	15
Team		1-1	1-1	2=2	2	0	2	2	2	0	+	0	1	13
Totals	_	15-58	3-15	15-20	13	13	26	20	48	9	20	0	10	200
3FG %: 2-4 50.0% FT %: 1-2 50.0%	1-1													
Auburn 97 • 1-0		Total	8-10	80.0%	Rob	5-7		1.4%		15-	20 7	5.0%		2,1
		Total	3-Ptr			oun	ds .	PF	тр				Sti	
## Player		FG-FGA	3-Ptr FG-FGA	FT-FTA	Off I	ouni Def	ds Tot	PF		A	то	Blk	Stl	Mir
Player 20 Unique Thompson	f		3-Ptr		Off I	ouni Def	ds .		TP 14				Stl	Mir 27
Player 20 Unique Thompson 20 Daisa Alexander	g	FG-FGA 5-8	3-Ptr FG-FGA 0-0	FT-FTA 4-6	Off I 3	ouni Def	ds Tot 13	PF 4	14	A	<u>то</u> 2	Blk 2	1	Mir 27 35
Player 20 Unique Thompson 20 Daisa Alexander 25 Emari Jones	9 9	FG-FGA 5-8 6-14	3-Ptr FG-FGA 0-0 1-6	FT-FTA 4-6 0-0	Off I 3 2	oun Def 10 6	ds Tot 13 8	PF 4 1	14 13	A 1 3	TO 2 3	Blk 2 0	1	Mir 27 35 28
Player 20 Unique Thompson Daisa Alexander 5 Emari Jones 23 Crystal Primm	g	FG-FGA 5-8 6-14 5-13	3-Ptr FG-FGA 0-0 1-6 3-9	FT-FTA 4-6 0-0 0-0	Off 1 3 2 3	ouni Def 10 6 5	ds Tot 13 8 8	PF 4 1	14 13 13	A 1 3 3	TO 2 3 3	Blk 2 0 0	1 0 2	Mir 27 35 28 22
 Player Unique Thompson Daisa Alexander Emari Jones Crystal Primm Janiah McKay 	9 9 9	FG-FGA 5-8 6-14 5-13 6-8	3-Ptr FG-FGA 0-0 1-6 3-9 0-1	FT-FTA 4-6 0-0 0-0 3-3	Off 1 3 2 3 4	ouni Def 10 6 5 0	ds Tot 13 8 8 4	PF 4 1 5	14 13 13 15	A 1 3 3 0	TO 2 3 3 4	Blk 2 0 0	1 0 2 0	Mir 27 35 28 22 28
Player 20 Unique Thompson 20 Daisa Alexander 25 Emari Jones 23 Crystal Primm 33 Janiah McKay 11 Robyn Benton	9 9 9	FG-FGA 5-8 6-14 5-13 6-8 6-8	3-Ptr FG-FGA 0-0 1-6 3-9 0-1 2-2	FT-FTA 4-6 0-0 0-0 3-3 2-2	0ff 1 3 2 3 4 0 0 3	0 10 6 5 0 2 1 2	ds Tot 13 8 8 4 2	PF 4 1 5 3 0 2	14 13 13 15 16 16 4	A 1 3 0 10 3 1	TO 2 3 3 4 1	Blk 2 0 0 0 2	1 0 2 0 3 3 0	Mir 27 35 28 22 28 24
Player 20 Unique Thompson 20 Daisa Alexander 25 Emari Jones 23 Crystal Primm 23 Janiah McKay 20 Robyn Benton 24 Abigayle Jackson	9 9 9	FG-FGA 5-8 6-14 5-13 6-8 6-8 6-8 6-12	3-Ptr FG-FGA 0-0 1-6 3-9 0-1 2-2 3-8	FT-FTA 4-6 0-0 0-0 3-3 2-2 1-2	Off 1 3 2 3 4 0 0	oun Def 10 6 5 0 2 1	ds Tot 13 8 4 2 1	PF 4 1 5 3 0	14 13 13 15 16 16	A 1 3 0 10 3	TO 2 3 4 1	Blk 2 0 0 0 2 1	1 0 2 0 3 3 0 0	Mir 27 35 28 22 28 24 10
Player Unique Thompson Daisa Alexander Se Emari Jones Crystal Primm Janiah McKay Robyn Benton Abigayle Jackson Kiyae' White	9 9 9	FG-FG/ 5-8 6-14 5-13 6-8 6-8 6-12 2-2	3-Ptr FG-FGA 0-0 1-6 3-9 0-1 2-2 3-8 0-0	FT-FTA 4-6 0-0 3-3 2-2 1-2 0-0	Off 1 3 2 3 4 0 0 3 2 2 2	00000 0000 000 000 000 000 000	ds Tot 13 8 8 4 2 1 5 4 3	PF 4 1 5 3 0 2 1 1	14 13 13 15 16 16 4 3 2	A 1 3 3 10 10 3 1 2 1	TO 2 3 4 1 1 0 1 0	Blk 2 0 0 2 1 1 0 0	1 0 2 0 3 3 0 0 2	Mir 27 35 28 22 28 24 10 12
Player Unique Thompson Daisa Alexander Semari Jones Semari Jones Crystal Primm Janiah McKay Robyn Benton Kiyae' White Erin Howard So Natalie Kelly	9 9 9	FG-FGA 5-8 6-14 5-13 6-8 6-8 6-8 6-12 2-2 1-2	3-Ptr FG-FGA 0-0 1-6 3-9 0-1 2-2 3-8 0-0 0-0	FT-FTA 4-6 0-0 3-3 2-2 1-2 0-0 1-2	Off 1 3 2 3 4 0 0 3 2 2 2 1	00000 0000 0000 0000 0000 0000 0000 0000 0000 0000 0000 0000 0000 0000 0000 0000 0000 0000 0000 0000 0000 0000 0000 0000 0000 0000 0000 0000 0000 0000 0000 0000 0000 0000 0000 0000 0000 0000 0000 0000 0000 0000 0000 0000 0000 0000 0000 0000 0000 0000 0000 0000 0000 0000 0000 0000 0000 0000 0000 0000 0000 0000 0000 0000 0000 0000 0000 0000 0000 0000 0000 0000 0000 0000 0000 0000 0000 0000 0000 0000 0000 0000 0000 0000 0000 0000 0000 0000 0000 0000 0000 0000 0000 0000 0000 0000 0000 0000 0000 0000 0000 0000 0000 0000 0000 0000 0000 0000 0000 0000 0000 0000 0000 0000 0000 0000 0000 0000 0000 0000 0000 0000 0000 0000 0000 0000 0000 0000 0000 0000 0000 0000 0000 0000 0000 0000 0000 0000 0000 0000 0000 0000 0000 0000 0000 0000 0000 0000 0000 0000 0000 0000 0000 0000 0000 0000 0000 0000 0000 0000 0000 0000 0000 0000 0000 0000 0000 0000 0000 0000 0000 0000 0000 0000 0000 0000 0000 0000 0000 0000 0000 0000 0000 0000 0000 0000 0000 0000 0000 0000 0000 0000 0000 0000 0000 0000 0000 0000 0000 0000 0000 0000 0000 0000 0000 0000 0000 0000 0000 0000 0000 0000 0000 0000 0000 0000 0000 0000 0000 0000 0000 0000 0000 0000 0000 0000 0000 0000 0000 0000 0000 0000 0000 0000 0000 0000 0000 0000 0000 0000 0000 0000 0000 0000 0000 0000 0000 0000 0000 0000 0000 0000 0000 0000 0000 0000 0000 0000 0000 0000 0000 0000 0000 0000 0000 0000 0000 0000 0000 0000 0000 0000 0000 0000 0000 0000 0000 0000 0000 0000 0000 0000 0000 0000 0000 0000 0000 0000 0000 0000 0000 0000 0000 0000 0000 0000 0000 0000 0000 0000 0000 0000 0000 0000 0000 0000 0000 0000 0000 0000 0000 0000 0000 0000 0000 0000 0000 0000 0000 0000 0000 0000 0000 0000 0000 0000 0000 0000 0000 0000 0000 0000 0000 0000 0000 0000 0000 0000 0000 0000 0000	ds Tot 13 8 4 2 1 5 4 3 1	PF 4 1 5 3 0 2 1	14 13 13 15 16 16 4 3	A 1 3 0 10 3 1 2	TO 2 3 4 1 1 0 1	Blk 2 0 0 2 1 1 0	1 0 2 0 3 3 0 0	Mir 27 35 28 22 28 24 10 12
 Player Unique Thompson Daisa Alexander Emari Jones Grystal Primm Janiah McKay Robyn Benton Abigayle Jackson Kiyae' White Erin Howard Statile Kelly Team 	9 9 9	FG-FG/ 5-8 6-14 5-13 6-8 6-8 6-12 2-2 1-2 1-2 1-4 0-0	3-Ptr FG-FGA 0-0 1-6 3-9 0-1 2-2 3-8 0-0 0-0 0-0 0-2 0-0	FT-FTA 4-6 0-0 0-0 3-3 2-2 1-2 0-0 1-2 0-0 1-2	Off 1 3 2 3 4 0 0 3 2 2 2 1 0	00000 0000 0000 0000 0000 0000 0000 0000	ds Tot 13 8 8 4 2 1 5 4 3 1 4	PF 4 1 5 3 0 2 1 1 0	14 13 13 15 16 16 4 3 2 1	A 1 3 0 10 3 1 2 1 0	TO 2 3 3 4 1 1 0 1 0 3	Blk 2 0 0 2 1 1 0 0 0 0	1 0 2 0 3 3 0 0 2 0	Mir 27 35 28 24 10 12 11
Player Unique Thompson Daisa Alexander Semari Jones Semari Jones Crystal Primm Janiah McKay Robyn Benton Kiyae' White Erin Howard So Natalie Kelly	9 9 9	FG-FG/ 5-8 6-14 5-13 6-8 6-8 6-12 2-2 1-2 1-4	3-Ptr FG-FGA 0-0 1-6 3-9 0-1 2-2 3-8 0-0 0-0 0-0 0-2	FT-FTA 4-6 0-0 3-3 2-2 1-2 0-0 1-2 0-0	Off 1 3 2 3 4 0 0 3 2 2 2 1	00000 0000 0000 0000 0000 0000 0000 0000 0000 0000 0000 0000 0000 0000 0000 0000 0000 0000 0000 0000 0000 0000 0000 0000 0000 0000 0000 0000 0000 0000 0000 0000 0000 0000 0000 0000 0000 0000 0000 0000 0000 0000 0000 0000 0000 0000 0000 0000 0000 0000 0000 0000 0000 0000 0000 0000 0000 0000 0000 0000 0000 0000 0000 0000 0000 0000 0000 0000 0000 0000 0000 0000 0000 0000 0000 0000 0000 0000 0000 0000 0000 0000 0000 0000 0000 0000 0000 0000 0000 0000 0000 0000 0000 0000 0000 0000 0000 0000 0000 0000 0000 0000 0000 0000 0000 0000 0000 0000 0000 0000 0000 0000 0000 0000 0000 0000 0000 0000 0000 0000 0000 0000 0000 0000 0000 0000 0000 0000 0000 0000 0000 0000 0000 0000 0000 0000 0000 0000 0000 0000 0000 0000 0000 0000 0000 0000 0000 0000 0000 0000 0000 0000 0000 0000 0000 0000 0000 0000 0000 0000 0000 0000 0000 0000 0000 0000 0000 0000 0000 0000 0000 0000 0000 0000 0000 0000 0000 0000 0000 0000 0000 0000 0000 0000 0000 0000 0000 0000 0000 0000 0000 0000 0000 0000 0000 0000 0000 0000 0000 0000 0000 0000 0000 0000 0000 0000 0000 0000 0000 0000 0000 0000 0000 0000 0000 0000 0000 0000 0000 0000 0000 0000 0000 0000 0000 0000 0000 0000 0000 0000 0000 0000 0000 0000 0000 0000 0000 0000 0000 0000 0000 0000 0000 0000 0000 0000 0000 0000 0000 0000 0000 0000 0000 0000 0000 0000 0000 0000 0000 0000 0000 0000 0000 0000 0000 0000 0000 0000 0000 0000 0000 0000 0000 0000 0000 0000 0000 0000 0000 0000 0000 0000 0000 0000 0000 0000 0000 0000 0000 0000 0000 0000 0000 0000 0000 0000 0000 0000 0000 0000 0000 0000 0000 0000 0000 0000 0000 0000 0000 0000 0000 0000 0000 0000 0000 0000 0000 0000 0000 0000 0000 0000 0000 0000 0000 0000 0000 0000 0000 0000 0000 0000 0000 0000 0000 0000 0000 0000 0000 0000 0000	ds Tot 13 8 4 2 1 5 4 3 1	PF 4 1 5 3 0 2 1 1 0	14 13 13 15 16 16 4 3 2	A 1 3 3 10 10 3 1 2 1	TO 2 3 4 1 1 0 1 0	Blk 2 0 0 2 1 1 0 0	1 0 2 0 3 3 0 0 2	Mir 27 35 28 24 10 12 11
Player Dives Alexander Dives Alexander Dives Alexander Dives Alexander Dives Alexander Dives Alexander Crystal Primm Janish McKay Crystal Primm Janish McKay Abrayle Backson Kayer White Kelly Team Shatalie Kelly Team Totals Son 32 2469 2005 27 2469 2005 27 2669	9 9 9	FG-FG/ 5-8 6-14 5-13 6-8 6-8 6-12 2-2 1-2 1-2 1-4 0-0	3-Ptr FG-FGA 0-0 1-6 3-9 0-1 2-2 3-8 0-0 0-0 0-0 0-2 0-0	FT-FTA 4-6 0-0 0-0 3-3 2-2 1-2 0-0 1-2 0-0 1-2 12-17 \$55.6% \$30.0%	Off 1 3 2 3 4 0 0 3 2 2 1 0 20	00000 0000 0000 0000 0000 0000 0000 0000	ds Tot 13 8 4 2 1 5 4 3 1 4 5 3	PF 4 1 5 3 0 2 1 1 0	14 13 13 15 16 16 4 3 2 1 97	A 1 3 0 10 3 1 2 1 0	TO 2 3 4 1 1 0 1 0 3 18 71 5 8 3	Blk 2 0 0 2 1 1 0 0 0 0	1 0 2 0 3 3 0 0 2 0 11	Mir 27 35 28 24 10 12 11 200 200
Player Diaga Player Unique Thompson Diasa Alexander Daisa Alexander Daisa Alexander Daisa Manager Abigayis Jackson Kiyae Standard	9 9 9 9	FG-FG# 5-8 6-14 5-13 6-8 6-8 6-8 6-2 2-2 1-2 1-2 1-2 1-4 0-0 38-71 53.8% 20.0% 53.8%	3-Ptr FG-FGA 0-0 1-6 3-9 0-1 2-2 3-8 0-0 0-2 0-0 0-2 0-0 0-2 0-0 0-2 3-4 1-1 3-16 3-16 3-16 3-9 2-28 3-4 3-16 3-17 3-16 3-9 0-1 2-2 3-8 0-0 0-1 2-2 3-8 0-0 0-1 2-2 3-8 0-0 0-1 2-2 3-8 0-0 0-1 2-2 3-8 0-0 0-1 2-2 3-8 0-0 0-1 2-2 3-8 0-0 0-1 2-2 3-8 0-0 0-1 2-2 3-8 0-0 0-1 2-2 3-8 0-0 0-1 2-2 3-8 0-0 0-1 2-2 3-8 0-0 0-1 2-2 0-1 0-2 0-1 2-2 0-1 0-2 0-1 2-2 0-1 0-2 0-1 2-2 0-1 0-2 0-1 2-2 0-0 0-1 2-2 0-0 0-1 2-2 0-0 0-1 2-2 0-0 0-1 2-2 0-0 0-1 2-2 0-0 0-1 2-2 0-0 0-1 0-2 0-1 0-2 0-0 0-1 0-2 0-1 0-2 0-0 0-1 0-2 0-0 0-1 0-2 0-0 0-0 0-0 0-1 0-2 0-0 0-0 0-0 0-0 0-0 0-0 0-0 0-0 0-0	FT-FTA 4-6 0-0 0-0 3-3 2-2 1-2 0-0 1-2 12-17 \$5.6%	Off 1 3 2 3 4 0 0 3 2 2 1 0 20	ouni Def 10 6 5 0 2 1 2 2 1 0 4 33 12-2: 3-6	ds Tot 13 8 4 2 1 5 4 3 1 4 5 3	PF 4 1 5 3 0 2 1 1 0 18 2.1%	14 13 13 15 16 16 4 3 2 1 97	A 1 3 3 0 10 3 1 2 1 0 24 : 38-: 9-2	TO 2 3 4 1 1 0 1 0 3 18 71 5 8 3	Blk 2 0 0 2 1 1 0 0 0 0 6 3.5%	1 0 2 0 3 3 0 0 2 0 11	Mir 27 35 28 22 28 24 10 12 11 200 200
Flayer 20 Unique Thompson 20 Daisa Alexander 20 Brand Jones 20 Brand Jones 20 Brand McKay 21 Janiah McKay 22 Abigayi Jackson 28 Kohya Benton 20 Abigayi Jackson 20 Brand McKay 21 HO Kward 21 Totals 70 22 70 22 70 22 70 22 70 22 70 22 70 22 70 22 70 22 70 22 70 22 70 22 70 22 70 22 70 22 70 22 70 22 70 22 70 22 70 22 <	9 9 9 9 9 9 9 7-13 1-5 3-4 Car None	FG-FGA 5-8 6-14 5-13 6-8 6-8 6-8 6-12 2-2 1-2 1-4 0-0 38-71 38-71 53.8% men Port e. Auburn 2nd 3r	3-Ptr FG-FGA 0-0 1-6 3-9 0-1 2-2 3-8 0-0 0-2 0-2 0-2 0-2 0-2 3-16 3-16 3-16 1-10 0-2 0-2 0-2 0-2 0-2 0-2 0-2 0-	FT-FTA 4-6 0-0 0-0 3-3 2-2 1-2 0-0 1-2 12-17 55.6% 30.0% 100.0% Total	Off 3 2 3 4 0 0 3 2 2 1 0 20 4th:	00000 0000 0000 0000 0000 0000 0000 0000	ds Tot 13 8 4 2 1 5 4 3 1 4 53 5 5 6	PF 4 1 1 5 3 0 2 1 1 0 0 18 8 2.1%	14 13 13 15 16 16 4 3 2 1 1 97 Gam	A 1 3 0 10 3 1 2 1 0 24 **********************************	TO 2 3 4 1 1 0 3 1 8 71 5 8 8 3 17 7 2 2nd	Blk 2 0 0 2 1 1 0 0 0 0 0 0 0 0 0 0 0 5% 5% 5% 5%	1 0 2 0 3 3 0 0 0 2 0 11	Min 27 35 28 22 28 24 10 12 11 3 200 Deadbs 4
20 Unique Thompson 20 Daiss Alexander 20 Daiss Alexander 20 Daiss Alexander 20 Daiss Alexander 20 Crystal Primm 20 Screet Alexander 20 Crystal Primm 20 Alexander 20 Alexander <t< td=""><td>9 9 9 9 9 9 9 7-13 1-5 3-4 Car None</td><td>FG-FGA 5-8 6-14 5-13 6-8 6-8 6-8 6-12 2-2 1-2 1-2 1-2 1-4 0-0 38-71 53.8% 20.0% 75.0%</td><td>3-Ptr FG-FGA 0-0 1-6 3-9 0-1 2-2 3-8 0-0 0-2 0-2 0-2 0-2 0-2 3-16 3-16 3-16 1-10 0-2 0-2 0-2 0-2 0-2 0-2 0-2 0-</td><td>FT-FTA 4-6 0-0 3-3 2-2 1-2 0-0 1-2 12-17 \$55.6% 30.0%</td><td>Off 1 3 2 3 4 0 0 3 2 2 2 1 0 20 4th:</td><td>ouni Def 10 6 5 0 2 1 2 2 1 0 4 33 12-2: 3-6</td><td>ds Tot 13 8 8 4 2 1 5 4 3 1 4 5 3 5 5 6</td><td>PF 4 1 5 3 0 2 1 1 0 18 2.7%</td><td>14 13 13 15 16 16 4 3 2 1 97 Gam</td><td>A 1 3 0 10 3 1 2 1 0 24 38-2 12-1 12-1 12-1 12-1 12-1 12-1 12-1 12-1 12-1 12-1 12-1 12-1 12-1 12-1 12-1 12-1 12-1 12-1 12-1 12-1 12-1 12-1 12-1 12-1 12-1 12-1 12-1 12-1 12-1 12-1 12-1 12-1 12-1 12-1 12-1 12-1 12-1 12-1 12-1 12-1 12-1 12-1 12-1 12-1 12-1 12-1 12-1 12-1 12-1 12-1 12-1 12-1 12-1 12-1 12-1 12-1 12-1 12-1 12-1 12-1 12-1 12-1 12-1 12-1 12-1 12-1 12-1 12-1 12-1 12-1 12-1 12-1 12-1 12-1 12-1 12-1 12-1 12-1 12-1 12-1 12-1 12-1 12-1 12-1 12-1 12-1 12-1 12-1 12-1 12-1 12-1 12-1 12-1 12-1 12-1 12-1 12-1 12-1 12-1 12-1 12-1 12-1 12-1 12-1 12-1 12-1 12-1 12-1 12-1 12-1 12-1 12-1 12-1 12-1 12-1 12-1 12-1 12-1 12-1 12-1 12-1 12-1 12-1 12-1 12-1 12-1 12-1 12-1 12-1 12-1 12-1 12-1 12-1 12-1 12-1 12-1 12-1 12-1 12-1 12-1 12-1 12-1 12-1 12-1 12-1 12-1 12-1 12-1 12-1 12-1 12-1 12-1 12-1 12-1 12-1 12-1 12-1 12-1 12-1 12-1 12-1 12-1 12-1 12-1 12-1 12-1 12-1 12-1 12-1 12-1 12-1 12-1 12-1 12-1 12-1 12-1 12-1 12-1 12-1 12-1 12-1 12-1 12-1 12-1 12-1 12-1 12-1 12-1 12-1 12-1 12-1 12-1 12-1 12-1 12-1 12-1 12-1 12-1 12-1 12-1 12-1 12-1 12-1 12-1 12-1 12-1 12-1 12-1 12-1 12-1 12-1 12-1 12-1 12-1 12-1 12-1 12-1 12-1 12-1 12-1 12-1 12-1 12-1 12-1 12-1 12-1 12-1 12-1 12-1 12-1 12-1 12-1 12-1 12-1 12-1 12-1 12-1 12-1 12-1 12-1 12-1 12-1 12-1 12-1 12-1 12-1 12-1 12-1 12-1 12-1 12-1 12-1 12-1 12-1 12-1 12-1 12-1 12-1 12-1 12-1 12-1 12-1 12-1 12-1 12-1 12-1 12-1 12-1 12-1 12-1 12-1 12-1 12-1 12-1 12-1 12-1 12-1 12-1 12-1 12-1 12-1 12-1 12-1 12-1 12-1 12-1 12-1 12-1 12-1 12-1 12-1 12-1 12-1 12-1 12-1 12-1 12-1 12-1 12-1 12-1 12-1 12-1 12-1 12-1 12-1 12-1 12-1 12-1 12-1 12-1 12-1 12-1 12-1 12-1 12-1 12-1 12-1 12-1 12-1 12-1 12-1 12-1 12-1 12-1 12-1 12-1 12-1 12-1 12-1 12-1 12-1 12-1 12-1 12-1 1</td><td>TO 2 3 4 1 1 0 1 0 3 71 5 8 8 3 17 7</td><td>Blk 2 0 0 2 1 1 0 0 0 0 0 0 0 0 0 0 0 5% 5% 5% 5%</td><td>1 0 2 0 3 3 0 0 2 0 11 R st sak</td><td>Min 27 35 28 24 10 12 11 3 200 2eedba</td></t<>	9 9 9 9 9 9 9 7-13 1-5 3-4 Car None	FG-FGA 5-8 6-14 5-13 6-8 6-8 6-8 6-12 2-2 1-2 1-2 1-2 1-4 0-0 38-71 53.8% 20.0% 75.0%	3-Ptr FG-FGA 0-0 1-6 3-9 0-1 2-2 3-8 0-0 0-2 0-2 0-2 0-2 0-2 3-16 3-16 3-16 1-10 0-2 0-2 0-2 0-2 0-2 0-2 0-2 0-	FT-FTA 4-6 0-0 3-3 2-2 1-2 0-0 1-2 12-17 \$55.6% 30.0%	Off 1 3 2 3 4 0 0 3 2 2 2 1 0 20 4th:	ouni Def 10 6 5 0 2 1 2 2 1 0 4 33 12-2: 3-6	ds Tot 13 8 8 4 2 1 5 4 3 1 4 5 3 5 5 6	PF 4 1 5 3 0 2 1 1 0 18 2.7%	14 13 13 15 16 16 4 3 2 1 97 Gam	A 1 3 0 10 3 1 2 1 0 24 38-2 12-1 12-1 12-1 12-1 12-1 12-1 12-1 12-1 12-1 12-1 12-1 12-1 12-1 12-1 12-1 12-1 12-1 12-1 12-1 12-1 12-1 12-1 12-1 12-1 12-1 12-1 12-1 12-1 12-1 12-1 12-1 12-1 12-1 12-1 12-1 12-1 12-1 12-1 12-1 12-1 12-1 12-1 12-1 12-1 12-1 12-1 12-1 12-1 12-1 12-1 12-1 12-1 12-1 12-1 12-1 12-1 12-1 12-1 12-1 12-1 12-1 12-1 12-1 12-1 12-1 12-1 12-1 12-1 12-1 12-1 12-1 12-1 12-1 12-1 12-1 12-1 12-1 12-1 12-1 12-1 12-1 12-1 12-1 12-1 12-1 12-1 12-1 12-1 12-1 12-1 12-1 12-1 12-1 12-1 12-1 12-1 12-1 12-1 12-1 12-1 12-1 12-1 12-1 12-1 12-1 12-1 12-1 12-1 12-1 12-1 12-1 12-1 12-1 12-1 12-1 12-1 12-1 12-1 12-1 12-1 12-1 12-1 12-1 12-1 12-1 12-1 12-1 12-1 12-1 12-1 12-1 12-1 12-1 12-1 12-1 12-1 12-1 12-1 12-1 12-1 12-1 12-1 12-1 12-1 12-1 12-1 12-1 12-1 12-1 12-1 12-1 12-1 12-1 12-1 12-1 12-1 12-1 12-1 12-1 12-1 12-1 12-1 12-1 12-1 12-1 12-1 12-1 12-1 12-1 12-1 12-1 12-1 12-1 12-1 12-1 12-1 12-1 12-1 12-1 12-1 12-1 12-1 12-1 12-1 12-1 12-1 12-1 12-1 12-1 12-1 12-1 12-1 12-1 12-1 12-1 12-1 12-1 12-1 12-1 12-1 12-1 12-1 12-1 12-1 12-1 12-1 12-1 12-1 12-1 12-1 12-1 12-1 12-1 12-1 12-1 12-1 12-1 12-1 12-1 12-1 12-1 12-1 12-1 12-1 12-1 12-1 12-1 12-1 12-1 12-1 12-1 12-1 12-1 12-1 12-1 12-1 12-1 12-1 12-1 12-1 12-1 12-1 12-1 12-1 12-1 12-1 12-1 12-1 12-1 12-1 12-1 12-1 12-1 12-1 12-1 12-1 12-1 12-1 12-1 12-1 12-1 12-1 12-1 12-1 12-1 12-1 12-1 12-1 12-1 12-1 12-1 12-1 12-1 12-1 12-1 12-1 12-1 12-1 12-1 12-1 12-1 12-1 12-1 12-1 12-1 12-1 12-1 12-1 12-1 12-1 12-1 12-1 12-1 12-1 12-1 12-1 12-1 12-1 12-1 12-1 12-1 12-1 12-1 12-1 12-1 12-1 12-1 12-1 12-1 12-1 12-1 12-1 12-1 12-1 12-1 12-1 12-1 12-1 12-1 12-1 12-1 12-1 12-1 12-1 12-1 12-1 12-1 12-1 12-1 12-1 12-1 12-1 12-1 12-1 1	TO 2 3 4 1 1 0 1 0 3 71 5 8 8 3 17 7	Blk 2 0 0 2 1 1 0 0 0 0 0 0 0 0 0 0 0 5% 5% 5% 5%	1 0 2 0 3 3 0 0 2 0 11 R st sak	Min 27 35 28 24 10 12 11 3 200 2eedba

AUBURN --Janiah McKay and Unique Thompson both recorded double-doubles as the Auburn women's basketball team posted its highest scoring output of the Terri Williams-Flournoy era with a 97-48 victory over Grambling State Tuesday at Auburn Arena.

Led by 16 points from McKay and freshman Robyn Benton, Auburn (1-0) had six players in double figures, the first time for the Tigers to hit that mark since the 2008-09 season.

Along with the 16 points from McKay and Benton, the Tigers got 15 points from redshirt junior Crystal Primm in her Auburn debut, 14 points from Thompson, and 13 each from Daisa Alexander and Emari Jones.

Thompson posted her eighth career double-double with a team-high 13 rebounds to go with her 14 points. And McKay recorded the second double-double of her career, notching 10 assists to go with her 16 points. It was the first time for Auburn to have two players with a double-double in the same game since the 2015-16 season when Tra'Cee Tanner and Brandy Montgomery pulled off the feat.

Auburn shot 53.5 percent from the field, scored 97 points and had 53 rebounds – all higher totals than in any game last season. The Tigers' 97 points were the most of the Coach Flo era and the highest output since scoring 119 against Sam Houston State in 2008 – also the last time the Tigers had at least six players in double-figures.

Every player that dressed for Auburn scored. Sophomore Abigayle Jackson had four points along with five rebounds, and freshmen Kiyae' White (3 points, 4 rebounds), Erin Howard (2 points, 3 rebounds) and Natalie Kelly (1 point, 1 rebound) found the stat sheet in their Auburn debuts.

After Grambling scored the first four points of the game and took a 6-3 lead, Auburn went on a 16-1 run over the next four-plus minutes to take a 19-9 lead. Grambling would get no closer than 9 points the rest of the way. Auburn ended the first half on a 12-0 run to take a 44-20 lead to the break.

Game 2: Nov. 9, 2018 Auburn 80, Nicholls State 59 Auburn Arena Auburn, Ala. Preseason WNIT - Round 1

Official Basketball Box Score -- Game Totals -- Final Statistics Nicholls vs Auburn 11/09/18 6:00 pm at Auburn Arena -- Auburn, Ala.

11/09/18 6:00 pm at Auburn Arena --Nicholls 59 • 0-2

33 05 13 20 32 01 11 15 22 25 Aut ###	Payer Washington, Bryanna Hamilton, Airi Heineman, Kinzie Barrios, Cassidy Collins, Destiny Wilson, Bree Mann, Adrian Bowie, Lauryn Johnson, Loan-Anh Ezechukwu, Chrystal Johnson, Loan-Anh Ezechukwu, Chrystal Johnson, Loan-Anh Ezechukwu, Chrystal Totals Trise oo 0.0% Junt 80 0 + 2-0 Player	f g g g g 4-13 3-7 5-6	Total FG-FGA 0-2 2-5 3-6 6-11 5-16 0-2 1-5 3-4 0-1 0-1 20-53 30.8% 42.9% 83.3% Total	3-Ptr FG-FGA 0-0 1-2 3-5 2-4 2-7 0-2 1-4 0-0 0-0 0-0 0-0 0-0 3-5 2-6 3-3 3-3	0-0 2-2 0-0 6-6 1-1 0-0 1-2 0-0 0-0 0-0 0-0 10-11	Off 1 0 3 0 0 0 0 1 0 1 6	4 4 1 8 1 1 0 0 0 1 2	Tot 5 4 1 11 1 1 1 0 0 0 1 1 3 28	PF 2 2 1 2 1 0 1 4 0 1 1 4 0 1 1 4 0 1 1 4 0 1 1 4 0 1 1 5 6 10056 10056	TP 0 7 9 20 13 0 4 6 0 0 0 59 Game	0 5 2 4 2 1 2 0 0 0 0 0 16	1 2 3 5 6 0 4 1 2 0 24	Blk 0 0 0 0 0 0 0 0 0 0 0 0 0 0 0 0 0 0 0	0 1 2 3 0 0 0 0 1 1 7	28 33 29 40 27 7 16 10 5 5
33 05 13 20 32 01 11 15 22 25 Aut ###	Washinoton, Bryanna Hamilton, Airi Heineman, Kinzie Barrios, Cassidy Collins, Destiny Wilson, Bree Mann, Adrian Bowie, Lauryn Johnson, Loan-Anh Team Totals Mann, Advant Bowie, Lauryn Johnson, Loan-Anh Totals Totals	9 9 9 9	0-2 2-5 3-6 6-11 5-16 0-2 1-5 3-4 0-1 0-1 20-53 83.3%	0-0 1-2 3-5 2-4 2-7 0-2 1-4 0-0 0-0 0-0 0-0 9-24 3-3	0-0 2-2 0-0 6-6 1-1 0-0 1-2 0-0 0-0 0-0 0-0 10-11	1 0 3 0 0 0 0 1 1 6	4 4 1 8 1 1 0 0 0 1 2 22 24	5 4 11 1 1 1 0 0 1 1 3 28 50 50	2 2 1 2 1 2 1 0 1 4 0 1 1 4 0 1 1 4	0 7 9 20 13 0 4 6 0 0 59	0 5 2 4 2 1 2 0 0 0 0 0 16	1 2 3 5 6 0 4 1 2 0 24	0 0 0 0 0 0 0 0 0 0 0 0 0 0 0 0 0 0 0	0 1 2 3 0 0 0 0 1 1 7	28 33 29 40 27 7 16 10 5 5 200 Deadba
05 13 20 32 01 11 15 22 25 1st : : : : : : : : : : : : : : : : : : :	Hamilton, Airi Heineman, Kinzie Barrios, Cassidy Collins, Destiny Wilson, Bree Mann, Adrian Bowie, Lauryn Bohnson, Loan-Anh Ezechukwu, Chrystal Team Totals Totals Totals Totals Colling Colling Colling Colling Colling Colling Colling Colling Colling Colling Colling Colling Colling Colling Colling Colling Colling Colling Colling Colling Colling Colling Colling Colling Colling Colling Colling Colling Colling Colling Colling Colling Colling Colling Colling Colling Colling Colling Colling Colling Colling Colling Colling Colling Colling Colling Colling Colling Colling Colling Colling Colling Colling Colling Colling Colling Colling Colling Colling Colling Colling Colling Colling Colling Colling Colling Colling Colling Colling Colling Colling Colling Colling Colling Colling Colling Colling Colling Colling Colling Colling Colling Colling Colling Colling Colling Colling Colling Colling Colling Colling Colling Colling Colling Colling Colling Colling Colling Colling Colling Colling Colling Colling Colling Colling Colling Colling Colling Colling Colling Colling Colling Colling Colling Colling Colling Colling Colling Colling Colling Colling Colling Colling Colling Colling Colling Colling Colling Colling Colling Colling Colling Colling Colling Colling Colli	9 9 9 9	2-5 3-6 6-11 5-16 0-2 1-5 3-4 0-1 0-1 20-53 20-53 30.8% 83.3%	1-2 3-5 2-4 2-7 0-2 1-4 0-0 0-0 0-0 0-0 9-24 3rd: 6-15 2-6 3-3	2-2 0-0 6-6 1-1 0-0 1-2 0-0 0-0 0-0 10-11 40.0% 33.3%	0 3 0 0 0 1 0 1 6	4 1 8 1 1 0 0 0 1 2 22 6-12 2-4	4 11 1 1 0 0 1 1 3 28	2 1 2 1 0 1 4 0 1 1 4 0 1	7 9 20 13 0 4 6 0 0 59	5 2 4 2 1 2 0 0 0 0 0 16	2 3 5 6 0 4 1 2 0 24	0 0 0 0 0 0 0 0 0 0 0 0 0 0 0 0 0 0 0 0	1 2 3 0 0 0 1 7	33 29 40 27 7 16 10 5 5 5 200 200
13 20 32 01 11 15 22 25 1st -	Heineman, Kinzie Barrios, Cassidy Collins, Destiny Wilson, Bree Mann, Adrian Bowie, Lauryn Johnson, Loan-Anh Zeachukwu, Chrystal Team Totals Totals 76 % - 413 - 20 % - 20 %	4-13 3-7	3-6 6-11 5-16 0-2 1-5 3-4 0-1 0-1 20-53 20-53 30.8% 42.9% 83.3%	3-5 2-4 2-7 0-2 1-4 0-0 0-0 0-0 9-24 3rd: 6-15 2-6 3-3	0-0 6-6 1-1 0-0 1-2 0-0 0-0 0-0 0-0 10-11 40.0% 33.3%	0 3 0 0 1 1 0 1 6	1 8 1 1 0 0 0 1 2 22 22 6-12 2-4	1 11 1 1 0 0 1 1 3 28	1 2 1 0 1 4 0 1 1 1 4 0 1	9 20 13 0 4 6 0 0 59	2 4 2 1 2 0 0 0 0 16	3 5 6 0 4 1 2 0 24	000000000000000000000000000000000000000	0 2 3 0 0 0 1 7	29 40 27 7 16 10 5 5 5 200 200
20 32 01 11 15 22 25 1st -: : : : : : : : : : : : : : : : : : :	Barrios, Cassidy Collins, Destiny Wilson, Bree Mann, Adrian Bowie, Lauryn Johnson, Loan-Anh Ezechukwu, Chrystal Team Totals 19 ⁵ - 24 - 23.85% 19 ⁶ - 24 - 23.85% 19 ⁶ - 24 - 23.85% 19 ⁶ - 24 - 23.85%	9 9 4-13 3-7	6-11 5-16 0-2 1-5 3-4 0-1 0-1 20-53 30.8% 42.9% 83.3%	2-4 2-7 0-2 1-4 0-0 0-0 0-0 9-24 3rd: 6-15 2-6 3-3	6-6 1-1 0-0 1-2 0-0 0-0 0-0 0-0 10-11	3 0 0 0 1 0 1 6	8 1 0 0 1 2 22 6-12 2-4	11 1 0 0 1 1 3 28	2 1 0 1 4 0 1 1 1 4 0 1	20 13 0 4 6 0 0 59	4 2 0 0 0 16	5 6 4 1 2 0 24	0 0 0 0 0 0 0 0 0 0 0 0 0 0 0 0 0 0 0 0	2 3 0 0 0 1 7	40 27 7 16 10 5 5 200 Deadba
32 01 11 15 22 25 1st : : : : : : : : : : : : : : : : : : :	Collins, Destiny Wilson, Bree Mann, Adrian Bowie, Lauryn Johnson, Loan-Anh Ezechukwu, Chrystal Team Totals F1%: 2-7 28.6% F1%: 0-0 0.0%	g 4-13 3-7	5-16 0-2 1-5 3-4 0-1 0-1 20-53 30.8% 42.9% 83.3%	2-7 0-2 1-4 0-0 0-0 0-0 9-24 3rd: 6-15 2-6 3-3	1-1 0-0 1-2 0-0 0-0 0-0 10-11 40.0% 33.3%	0 0 0 1 0 1 6	1 0 0 1 2 22 6-12 2-4	1 0 0 1 1 3 28	1 0 1 4 0 1 1 1 4	13 0 4 6 0 0 59	2 1 2 0 0 0 0 16	6 0 4 1 2 0 24	0 0 0 0 0 0 0 0 0 0 0 0 0 0 0 0 0 0 0 0	3 0 0 0 1 7	27 7 16 10 5 5 200 Deadba
01 11 15 22 25 1st : : : :	Wilson, Bree Mann, Adrian Bowie, Lauryn Johnson, Loan-Anh Ezechukwu, Chrystal Totals Ff%: 2-0 2.86% Ff%: 2-0 0.6% wurn 80 • 2-0	4-13 3-7	0-2 1-5 3-4 0-1 0-1 20-53 30.8% 42.9% 83.3%	0-2 1-4 0-0 0-0 0-0 9-24 3rd: 6-15 2-6 3-3	0-0 1-2 0-0 0-0 0-0 10-11 40.0% 33.3%	0 0 1 0 1 6	1 0 0 1 2 22 6-12 2-4	1 0 1 1 3 28	0 1 4 0 1 1 1 1 1 1 1 1 1 1 1 1 1 1 1 1	0 4 6 0 0 59	1 2 0 0 0	0 4 1 2 0 24	0 0 0 0 0 0 0 0 37.7%	0001	7 16 10 5 5 200 Deadba
11 15 22 25	Mann, Adrian Bowie, Lauryn Johnson, Loan-Anh Ezechukwu, Chrystal Team Totals F0 %: 4-13 30.8% 2nd: F1 %: 0-0 0.0% Prim: 80 • 2-0	3-7	1-5 3-4 0-1 0-1 20-53 30.8% 42.9% 83.3%	1-4 0-0 0-0 0-0 9-24 3rd: 6-15 2-6 3-3	1-2 0-0 0-0 0-0 10-11 40.0% 33.3%	0 0 1 0 1 6	0 0 1 2 22 6-12 2-4	0 1 1 3 28	1 4 0 1 14	4 6 0 0 59	2 0 0 16 : 20 9	4 1 2 0 24	0 0 0 0 0 37.7%	001	16 10 5 5 200 Deadba
15 22 25 1st - 3 Aut	Bowie, Lauryn Johnson, Loan-Anh Ezechukwu, Chrystal Team Totals 16 %: 2-7 28.8% 17 %: 0-0 0.9% 17 %: 0-0 0.9%	3-7	3-4 0-1 0-1 20-53 30.8% 42.9% 83.3%	0-0 0-0 0-0 9-24 3rd: 6-15 2-6 3-3	0-0 0-0 0-0 10-11 40.0% 33.3%	0 1 0 1 6	0 0 1 2 22 6-12 2-4	0 1 1 3 28	4 0 1 14	6 0 0 59	0 0 16 20 9	1 2 0 24	0 0 0 0 37.7% 37.5%	0 0 1 7	10 5 5 200 Deadba
22 25 1st - Aut	Johnson, Loan-Anh Ezechukwu, Chrystal Team Totals R0 %: 4-13 30.8% 2nd: R7 %: 0-0 0.0% F7 %: 0-0 0.0%	3-7	0-1 0-1 20-53 30.8% 42.9% 83.3%	0-0 0-0 9-24 3rd: 6-15 2-6 3-3	0-0 0-0 10-11 40.0% 33.3%	1 0 1 6	0 1 2 22 6-12 2-4	1 1 3 28	0 1 14	0 0 59	0 0 16	2 0 24	0 0 0 37.7% 37.5%	0 1 7	5 200 Deadba
25 1st : Aut	Ezechukwu, Chrystal Team Totals FG %: 4-13 30.8% FG %: 2-7 28.6% FT %: 0-0 0.0% burn 80 • 2-0	3-7	0-1 20-53 30.8% 42.9% 83.3%	0-0 9-24 3rd: 6-15 2-6 3-3	0-0 10-11 40.0% 33.3%	0 1 6	1 2 22 6-12 2-4	1 3 28	1	0 59	0 16 : 20 9-	0 24	0	7	200 Deadba
1st : Aut	Team Totals F0 %: 4-13 30.8% 970 %: 2-7 28.5% F1 %: 0-0 0.0% burn 80 ● 2-0	3-7	20-53 30.8% 42.9% 83.3%	9-24 3rd: 6-15 2-6 3-3	40.0% 33.3%	1	2 22 6-12 2-4	3 28	14	59	16	24	0 37.7% 37.5%	7	200 Deadba
1st - Aut	Totals FG %: 4.13 30.8% 2nd: FG %: 2-7 28.6% FT %: 0-0 0.0% purn 80 ♦ 2-0	3-7	30.8% 42.9% 83.3%	3rd: 6-15 2-6 3-3	40.0%	6	22 6-12 2-4	28	0.0%		: 20 9-	53 3	37.7% 37.5%		Deadba
1st : Aut	FG %: 4-13 30.8% 2nd: FG %: 2-7 28.6% FT %: 0-0 0.0% purn 80 ● 2-0	3-7	30.8% 42.9% 83.3%	3rd: 6-15 2-6 3-3	40.0%	-	6-12 2-4	50	0.0%		: 20 9-	53 3	37.7% 37.5%		Deadba
Aut	FG%: 2-7 28.6% FT%: 0-0 0.0% purn 80 ♦ 2-0	3-7	42.9% 83.3%	2-6 3-3	33.3%	4th:	2-4	50	0.0%	Game	- 9-	24 3	37.5%		tebound
Aut	FT%: 0-0 0.0% ourn 80 • 2-0		83.3%	3-3										R	
	ourn 80 • 2-0	3-0			100.0 %		***	100			10		10.970		0,1
			Total												
	Player		Total												
	Player			3-Ptr			ound								
			FG-FGA	FG-FGA	FT-FTA	Off I	Def '	Tot	PF	TP	A	то	Blk	Stl	Min
20	Unique Thompson	f	3-7	0-0	0-0	1		10	4	6	1	3	2	4	24
00	Daisa Alexander	q	7-12	2-5	4-5	3	2	5	0	20	1	1	0	2	31
05	Emari Jones	9	6-15	1-5	2-2	3	5	8	1	15	3	2	1	2	31
23	Crystal Primm		4-9	0-1	0-0	2	2	4	2	8	4	3	0	5	27
	Janiah McKay	9	5-12	0-2	4-4	0	3	3	4	14	7	2	õ	3	31
01	Robyn Benton		4-8	1-3	0-0	0	1	1	3	9	0	1	1	0	18
	Abigavle Jackson		2-3	0-0	2-2	4	2	6	1	6	1	3	ō	õ	16
	Kivae' White		1-3	0-0	0-0	0	0	0	1	2	2	1	0	0	11
	Frin Howard		0-2	0-2	0-0	Ő	2	2	1	ō	0	õ	1	2	11
	Team					1	2	3	-	-			-	-	
	Totals		32-71	4-18	12-13			42	17	80	19	16	5	18	200
	FG %: 8-17 47.1% 2nd: 3FG %: 2-8 25.0%	7-13 0-1	53.8% 0.0%	3rd: 11-19 2-7	28.6%	4th:	6-22		7.3%	Game	1: 32 4-		45.1%		Deadba
	FT%: 5-5 100.0%	0-0	0.0%	3.4	75.0%		4.4	100	1.0%		12	13 5	2.3%		3
Mici	als: Neonta Williams, David	lenk	ine Simo	ne Redd											
	nical fouls: Nicholls-None. A			ne neuu											
	dance: 2316														
rese	ason WNIT - First Round														
Scor		1st	2nd 3rd		Total				In	Of		2nd	Fa		
Nich		10	16 17		59		Point		Paint 22	T/0		2 2	e Bro		Bench 10
Aubu	im	23	14 27	16	80		AU		36	25		11	1		17
	G - NICH 4th-00:29, AU 4th-00 st lead - NICH None. AU by 29		6-21							ore ti ad ch					
	ed for 00:00. AU led for 39:45			d for 00:14						ou chi	unge	u - 0	anes		

AUBURN -- Auburn jumped out to a big early lead and had another strong offensive performance Friday night in an 80-59 win over Nicholls State in the first round of the Preseason Women's NIT.

It was Auburn's second-straight game scoring at least 80 points; the Tigers scored 80 or more just twice all of last season. Despite a cold fourth quarter, Auburn shot 45.1% from the field and made 12-of-13 free throws.

Daisa Alexander led Auburn with 20 points while also racking up five rebounds and two steals. Emari Jones added 15 points and pulled down 8 rebounds for the second straight game along with three assists and two steals. Janiah McKay finished with 14 points and seven assists. And Unique Thompson scored six points and pulled down a game-high 10 rebounds to go along with four steals and two blocks while playing just 24 minutes.

Auburn jumped out to a 9-0 lead in the first two minutes and had another 9-0 run in the first quarter to take a 23-10 lead after 10 minutes. Nicholls took advantage of an Auburn cold stretch in the second to cut the lead to as few as seven points, but the Tigers took a 37-26 lead to the break.

The Tigers pulled away in the third quarter and increased their lead to as many as 29 in the fourth before a cold stretch late saw the final margin trimmed to 21.

The Tigers took full advantage of being several inches taller at most every position, out-rebounding the Colonels 42-28 and racking up five blocked shots. Auburn also had 18 steals in forcing 24 Nicholls turnovers, turning those into 29 points.

Nicholls' Cassidy Barrios, the defending Southland Conference Player of the Year, shared the game lead in scoring with 20 points and pulled down 11 rebounds for her first double-double of the year. Game 3: Nov. 11, 2018 *Auburn 79, New Mexico 76* The Pit Albuquerque, N.M.

<u> Preseason WNIT - Quarterfinal</u>

Official Basketball Box Score -- Game Totals -- Final Statistics Auburn vs New Mexico 11/11/18 2:00 pm at Albuquerque, N.M. - The Pit

Auburn 70 + 2 0

Au	burn 79 • 3-0														
			Total	3-Ptr		Rel	ooun	ds							
**	Player		FG-FGA	FG-FGA	FT-FTA	Off	Def	Tot	PF	TP	Α	то	Blk	Stl	Min
20	Unique Thompson	f	7-13	0-0	5-7	8	11	19	1	19	0	4	1	1	35
00	Daisa Alexander	g	6-16	0-4	2-4	1	3	4	4	14	0	2	0	3	28
05	Emari Jones	a	2-10	1-8	0-0	1	1	2	2	5	2	6	0	1	24
23	Crystal Primm	g	3-7	0-0	4-4	2	4	6	2	10	1	1	0	1	32
33	Janiah McKay	g	6-12	1-1	6-8	1	4	5	2	19	6	2	0	3	39
01	Robyn Benton		1-4	0-1	0-0	0	1	1	2	2	1	1	0	1	18
04	Abigayle Jackson		1-1	0-0	0-0	0	0	0	3	2	0	0	0	0	4
10	Kiyae' White		0-1	0-0	0-0	1	0	1	0	0	0	0	0	0	1
24	Erin Howard		2-4	2-3	2-2	0	1	1	2	8	1	1	1	0	20
	Team					3	3	6							
_	Totals		28-68	4-17	19-25	17	28	45	18	79	11	17	2	10	201
1st	- FG %: 6-21 28.6% 2nd: 3FG %: 0-5 0.0%	4-13	30.8%	3rd: 9-18 2-5	50.0%	4th:	9-16	3	6.3% 3.3%	Gam	28		41.2% 23.5%		Deadball
	FT %: 8-12 66.7%	7-8	87.5%	1-1	100.0%		3-4	- 7	5.0%		19	25	76.0%		3,3
No	w Mexico 76 • 1-1														
			Total	3-Ptr		Rel	ากมาก	ds							
**	Plaver		EG-EGA	EG-EGA	FT-FTA	Off	Def	Tot	PF	TP	А	то	Blk	Stl	Min
21	Nike McClure	f	1-2	0-0	0-4	1	6	7	2	2	2	2	1	1	23
44	Jaisa Nunn	c .	6-6	0-0	4-4	4	0	4	2	16	1	õ	Ô	3	33
04	Javla Everett	g	7-11	7-10	4-4	3	3	6	3	25	2	3	ŏ	ő	38
15	Aisia Robertson	9	3-18	1-7	2-6	0	7	7	4	9	8	5	ő	2	40-
23	Jaedvn De La Cerda	9	1-5	0-3	2-2	ŏ	1	1	3	4	2	3	ŏ	2	10
03	Ahlise Hurst	9	1-5	0-4	0-0	0	Ô	0	0	2	0	0	Ő	0	6
13	Shaiguel McGruder		0-0	0-0	0-0	ŏ	1	1	ő	õ	ő	ŏ	ŏ	ŏ	4
32	Antonia Anderson		2-6	1-3	4-4	4	4	8	2	9	2	3	1	1	18
35	Madi Washington		3-10	3-10	0-0	l o	0	0	2	9	1	0	0	2	28
	Team					1	4	5	-	- 1	-			-	
_	Totals		24-63	12-37	16-24	13	26	39	18	76	18	16	2	11	200
	- FG %- 7,18 38 9% 2ml-	4-13	30.8%	3/1: 6-14	42.9%	۰.	7.15		8 9%				R 196		Deadball
19	- FG %: 7-18 38.9% 2nd: 3FG %: 2-11 18.2%	4-13	30.8%	3rd: 6-14 3.8	42.9%	4th	4-1		8.9% 6.4%	Gam			38.1%		lebounds
	FT %: 0-6 0.0%	6-8	75.0%	8-8	100.0%		2-2	10	0.0%		16	24	66.7%		3
Offic	ials: Jody Cantrell, Ify Seal	es. De	Mova Will	iams											
	inical fouls: Auburn-None. M	lew M	exico-Non	e.											
	ndance: 4419														
Pres	eason WNIT - Quarterfinal														
Sco	re by periods	1st	2nd 3rd	i 4th	Total				In	0		2nd		st	
Aub		20	16 21	22	79		Point	ts.	Paint	Τ/			e Br		Bench
Nev	/ Mexico	16	17 23		76		AU UNM		40 24	1		18 11		1	12 20
					-		21417		**	1.		••			20
	FG - AU 4th-00:16, UNM 4th-0									core ti					
	est lead - AU by 8 2nd-08:50, of for 22:08 UNM led for 08:0								L	ad ch	ange	a - 1	s time	s.	
AU 18	10 101 22.00. ONPI IEU IOI 08.0	o. Gali	~ ~ ~ ~ ~ ~ ~ ~ ~ ~ ~ ~ ~ ~ ~ ~ ~ ~ ~ ~	101 03.44											

ALBUQUERQUE, N.M. -- Sophomore Unique Thompson had 19 points and a career-high 19 rebounds as Auburn won a thriller at New Mexico, 79-76, to advance to the semifinals of the Preseason Women's NIT.

With 17 seconds to play and the score tied 76-all, junior Daisa Alexander hit a baseline jumper, got fouled, and made the free throw to give the Tigers (3-0) a three-point lead. New Mexico (1-1), who had hit 12 3-pointers in the game, had two looks at a tying trey in the final three seconds but missed both as the clock expired.

Thompson's 19-point, 19-rebound effort marked her second double-double in three games and the ninth of her career. The 19 rebounds were the most by an Auburn player since Tra'Cee Tanner also had 19 at Florida Gulf Coast during the 2015-16 season.

Auburn took advantage of early New Mexico fouls, hitting 8-of-12 free throws in the first quarter and 15-of-20 in the first half. Those points were sorely needed because the Tigers managed just 30.3 percent from the field in the opening half. Despite that, Auburn finished the second quarter on a 7-0 run – a 3-pointer from Emari Jones and four points from Janiah McKay – to take a 36-33 lead to the break.

The foul count went down and the shooting percentages went up in the second half as the Tigers shot 52.9 percent in the final 20 minutes. The lead changed hands 10 different times during the second half alone – including the closing seconds of the third quarter. The Lobos took a 56-54 lead with five seconds to play on a pair of free throws, but freshman Erin Howard drained a buzzer-beating 3-pointer to give the Tigers a 57-56 lead through three periods.

Auburn then moved ahead by as many as five points with 4:40 to play, taking a 70-65 lead out of the final media timeout on a pair of Thompson free throws. But in a span of two New Mexico possessions, the Lobos were back ahead 71-70 on a pair of 3-pointers.

McKay hit a jumper to give the Tigers a 76-73 lead with exactly a minute to play, but the Lobos answered with their 12th 3-pointer of the game to knot the score at 76-76, setting up Alexander's game-winner. Game 4: Nov. 13, 2018 Iowa State 67, Auburn 64 Hilton Coliseum

Ames, Iowa

Preseason WNIT - Semifinal

Official Basketball Box Score -- Game Totals -- Final Statistics Auburn vs Iowa State 11/13/18 6:35 p.m. at Hilton Coliseum - Ames, Iowa

Au	burn 64 • 3-1													
		Total	3-Ptr			oun								
==	Player	FG-FGA	FG-FGA	FT-FTA	Off	Def	Tot	PF	TP	A	TO	Blk	Stl	Min
00	Daisa Alexander *	2-5	0-3	0-0	0	2	2	4	4	1	2	0	2	22
05	Emari Jones *	4-9	4-8	3-4	3	4	7	4	15	3	2	0	1	39
20	Unique Thompson *	7-11	0-0	5-9	4	10	14	3	19	2	2	2	1	36
23	Crystal Primm *	3-7	0-1	1-2	0	1	1	2	7	0	2	1	0	34
33	Janiah McKay *	5-14	3-5	1-2	0	5	5	4	14	3	4	0	1	36
01	Robyn Benton	1-6	1-5	0-0	0	0	0	1	3	0	2	0	1	19
04	Abigayle Jackson	1-3	0-1	0-0	ō	1	1	2	2	ō	0	õ	ō	4
10	Kivae' White	0-0	0-0	0-0	ō	0	0	0	0	0	ō	0	0	2
24	Frin Howard	0-1	0-1	0-0	ŏ	ŏ	õ	2	ŏ	1	1	ő	ŏ	8
	Team	0.1	01	0.0	2	4	6	~	Ŭ	-	1			Ŭ
	Totals	23-56	8-24	10-17	9	27	36	22	64	10	16	3	6	200
	- FG %: 7-14 50.0% 2nd: 7-13 3FG %: 1-4 25.0% 2-5 FT %: 3-4 75.0% 4-6	53.8% 40.0% 66.7%	3rd: 3-13 1-7 0-0	23.1% 14.3% 0.0%	4th :	6-14 4-8 3-7	5	7.5% 0.0% 2.9%	Gam	e: 23 8- 10	24	41.1% 33.3% 58.8%		ebound 5
101	va State 67 • 3-0	Total	3-Ptr		Pot	nun	de							
	Player		FG-FGA	FT-FTA				PF	TP	A	то	Blk	Stl	Min
01	Wise, Madison *	5-15	3-10	0-0	0	7	7	1	13	1	3	0	1	40-
21	Carleton, Bridget *	4-10	1-5	6-10	5	8	13	0	15	8	2	2	1	40
24	Joens, Ashley *	6-16	5-12	1-2	0	2	2	3	18	0	2	1	1	33
32	Burkhall, Meredith *	5-8	0-0	0-2	6	2	8	4	10	Ő	2	0	1	30
33	Middleton, Alexa *	2-7	0-2	0-0	ō	1	1	0	4	4	2	ō	1	26
04	Johnson, Rae	0-1	0-1	1-2	ō	1	1	1	1	0	1	Ő	1	15
10	Washington, Nia	0-1	0-1	0-0	ō	0	0	0	0	0	1	0	1	1
13	Camber, Adriana	0-1	0-1	1-2	ŏ	ő	ŏ	ő	1	ő	Ô	ő	Ô	4
15	Nezerwa, Ines	1-2	0-0	3-6	2	3	5	3	5	0	1	0	0	6
25	Scott, Kristin	0-1	0-0	0-0	1	ő	1	1	ő	ő	Ô	ň	1	5
	Team	01	00	00	2	2	4	-		0	1	0	-	5
	Totals	23-62	9-32	12-24	16	26	42	13	67	13	15	3	8	200
1 st	- FG %: 3-17 17.6% 2nd: 6-15 3FG %: 1-10 10.0% 2-7 FT %: 6-10 60.0% 2-4	40.0% 28.6% 50.0%	3rd: 6-14 3-8 1-2	42.9% 37.5% 50.0%	4th:	8-16 3-7 3-8	4	0.0% 2.9% 7.5%	Gam		32	37.1% 28.1% 50.0%		Deadbai ebound 8
Tech Atter Pres	ials: Brian Hall, Bryan Enterline, nical fouls: Auburn-None. Iowa 5 ndance: 9274 eason WNIT - Semifinal ed Out: none													
	re by periods 1st	2nd 3rd		Total		Poin		In Paint	0		2nd		est eak	
Aub		20 7	19	64		AU	L2	Paint 20	T/ 1		Thanc 7		eak 2	Bench 5
Iow	a State 13	16 16	22	67		ISU		26	1		14		2	7
Large	FG - AU 4th-00:41, ISU 4th-00:09. est lead - AU by 15 2nd-02:28, ISU i ed for 28:59. ISU led for 09:19. Gam								core t ad ch					

AMES, lowa -- A furious comeback by the Auburn women's basketball team fell just short Tuesday night as the Tigers dropped a 67-64 battle at Iowa State in the Preseason WNIT semifinal.

Trailing by 10 with less than two minutes to play, senior Janiah McKay made three straight 3-pointers in less than a minute - the last coming with 41 seconds left - to tie the game at 64-all. But the Tigers were unable to get a shot away in their final two possessions, and a Cyclone layup with 9 seconds to play was the difference.

Sophomore Unique Thompson had her second straight double-double and third of the season with 19 points and 14 rebounds. Emari Jones matched a season-high with 15 points, and McKay's late flurry gave her a 14-point night.

Auburn was playing its third game in five days in three different states and will have traveled over 3,700 miles since Saturday by the time the team returns home Wednesday.

Thompson dominated both ends of the floor in the first half, racking up 16 points and 10 rebounds by halftime. Meanwhile, Iowa State started cold, shooting 18 percent in the first quarter and 28 percent in the first half as the Tigers were able to build an early lead. Auburn led by as many as 15 late in the second quarter before the Cyclones cut the lead to nine at the break, 38-29.

A 3-pointer from Jones to start the second half pushed the Tigers' lead to 12. But from there, the Cyclones caught fire. A 10-0 ISU run cut the lead to two with 6:34 left in the quarter, and a buzzer-beating 3-pointer tied the game at 45-45.

The Cyclones took their first lead nine seconds into the fourth quarter and never trailed again, going on an 8-0 run to push the advantage to 10 points at 64-54 with 2:21 to play. But after a Jones free throw cut the deficit to nine, McKay, who had been quiet most of the night, hit three 3-pointers in a span of 47 seconds to tie the game.

Auburn shot 41.1% for the game, but just 31% in the second half. Meanwhile, Iowa State shot 47% in the second half, including 40% on 3-pointers. The Cyclones won the rebounding battle 42-36, including 16 offensive rebounds which turned into 14 second-chance points.

Game 5: Nov. 25, 2018 Auburn 71, Louisiana-Lafayette 59 Auburn Arena Auburn, Ala.

Official Basketball Box Score -- Game Totals -- Final Statistics Louisiana vs Auburn 11/25/18 2:00 p.m. at Auburn Arena -- Auburn, Ala.

Lo	uisiana 59 • 2-3														
			Total	3-Ptr			boun								
	Player				FT-FTA					TP			Blk		Min
05	Mathis, Jomyra	f	1-9	0-0	2-2	3	3	6	5	4	2	2	0	1	23
11	Goodwin,Skyler	f	1-4	0-2	0-0	0	3	3	0	2	0	5	0	0	31
35	Doucet, Ty'Reona	с	6-15	0-0	1-1	4	9	13	3	13	0	2	2	2	38
02	Williams,Brandi	9	3-13	2-7	7-8	0	2	2	2	15	0	4	0	1	39
15	Morrison, Diamond	9	3-5	1-3	0-0	0	2	2	3	7	0	3	0	1	16
04	Rivera,Caroline		0-0	0-0	0-0	0	2	2	2	0	0	3	0	0	15
10	Cournoyer, Andrea		4-8	2-4	0-0	0	2	2	3	10	4	4	0	7	22
25	Womack, Jazmyn		2-6	0-1	4-5	4	1	5	1	8	0	3	0	0	16
_	Team					2	0	2							
	Totals		20-60	5-17	14-16	13	24	37	19	59	6	26	2	12	200
1st	- FG %: 4-13 30.8% 2nd 3FG %: 2-6 33.3%	4-16	25.0%	3rd: 5-19	26.3%	4th	7-12		8.3%	Gam	e: 20		3.3%		Deadball ebounds
	FT %: 3-3 100.0%	4-4	100.0%	4-6	66.7%		3-3		0.0%				7.5%	R	2
Au	burn 71 • 4-1														
			Total	3-Ptr		Rel	boun	ds							
**	Player		FG-FGA	FG-FGA	FT-FTA	Off	Def	Tot	PF	TP	A	то	Blk	Stl	Min
20	Unique Thompson	f	7-12	0-0	2-5	3	10	13	3	16	0	4	1	4	31
00	Daisa Alexander	g	1-8	1-1	0-0	0	1	1	3	3	8	6	0	3	26
05	Emari Jones	9	3-9	1-4	1-1	5	5	10	3	8	2	3	0	1	37
23	Crystal Primm	9	4-8	0-1	1-1	0	2	2	4	9	1	3	0	2	24
33	Janiah McKay	9	4-10	1-3	4-4	1	1	2	3	13	6	5	0	3	34
01	Robyn Benton		5-7	2-3	3-4	1	1	2	2	15	1	0	0	2	24
04	Abigavle Jackson		2-4	1-2	0-0	0	4	4	2	5	1	0	3	0	14
10	Kiyae' White		0-1	0-0	0-0	0	0	0	0	0	0	1	0	0	6
35	Natalie Kelly		1-2	0-0	0-2	0	0	0	0	2	0	0	1	0	4
	Team					2	2	4							
	Totals		27-61	6-14	11-17	12	26	38	20	71	19	22	5	15	200
		6-13	46.2%	3rd: 6-13		4th	8-19		2.1%	Gam	e: 27		4.3%	1	Deadball
	3FG %: 1-2 50.0% FT %: 2-3 66.7%	1-2	50.0% 66.7%	1-4	25.0%		3-6		0.0%		6-		12.9% 14.7%	R	ebounds
					25.0%		4-4	10	0.0%		11		94.755		4,1
	ials: Beverly Roberts, Cam inical fouls: Louisiana-None			Larance											
	ndance: 1488	. Aubi	irn-ivone.												
Sco	re by periods	1st	2nd 3rd	4th	Total				In	0	"	2nd	Fz		
	isiana	13	13 14		59		Point	s	Paint	T)	ο o	hanc	e Bre	ak	Bench
Aub		17	17 14		71		LA		24	1		12		1	18
L+LUD	um	*/	1/ 17	123			AU		32	2	/	,	1	2	22
	FG - LA 4th-01:25, AU 4th-00									core t					
	est lead - LA None, AU by 16 4 d for 00:00 AU led for 39:32			00.37					Li	ad cl	nange	d - 0	times		
LAIR	u tor outout Ad led for 39:32.	Game	was tied r	u uu:27.											

AUBURN -- Returning to the court for the first time in 12 days, the Auburn women's basketball team picked up a 71-59 victory over Louisiana-Lafayette at Auburn Arena on Sunday afternoon.

The win was the 10th straight home non-conference victory for Auburn (4-1), dating back to the 2016-17 season.

Sophomore Unique Thompson recorded her third straight double-double and fourth of the season grabbing 13 rebounds while dropping 16 points; she also led the team with four steals.

Freshman Robyn Benton added 15 points going 2-for-3 from beyond the 3-point line. Senior Janiah McKay finished with 13 points and six assists. Emari Jones had eight points and a career-high 10 rebounds, and Daisa Alexander finished with a career-high eight assists.

Auburn jumped out to a quick 15-5 lead behind five points apiece from Thompson and Benton in the opening five minutes. Louisiana (2-3) answered back to cut the Tigers' lead to four at 17-13 after the first quarter. Auburn again pushed ahead by as many as 12 following a Benton jumper with 59 seconds remaining in the half. Louisiana hit a late pair of free throws to cut the Auburn advantage to eight at the half, 34-26.

After the two teams exchanged buckets for much of the 3rd period, the Tigers began to pull away in the fourth quarter opening on an 11-3 run to increase their lead to as much as 16 points at 61-45 with just over five minutes to play. But the Cajuns answered back with a 16-5 run of their own to cut the Auburn lead to as little as five points with 1:25 to play. Auburn would force five turnovers in the last 85 seconds and took advantage of free-throw opportunities to seal the win.

The Tigers forced a season-best 26 turnovers, scoring 27 points on those takeaways. Auburn shot 44.3 percent from the floor and held the Cajuns to 33.3 percent.

Louisiana was paced by Ty'Reona Doucet, who finished with 13 points along with 13 rebounds. Brandi Williams finished with 15 points for the Ragin' Cajuns. Game 6: Nov. 28, 2018 Auburn 77, Xavier (La.) 58 Convocation Center New Orleans, La.

Official Basketball Box Score -- Game Totals -- Final Statistics Auburn vs Xavier (N.O.) 11/28/18 6:00 pm at New Orleans, La. Auburn 77 • 5-1 Player Unique Thompson Daisa Alexander Ermari Jones Crystal Primm Janiah McKay Robyn Benton Brooke Moore Abigayle Jackson Kiyae' White Erin Howard Natalie Kelly Team 23 20 29 22 28 19 13 10 15 14 7 15 13 16 4 9 5 3 6 0 5 $\begin{array}{cccc} 0 & 1 \\ 5 & 1 \\ 2 & 2 \\ 1 & 1 \\ 7 & 4 \\ 3 & 1 \\ 1 & 0 \\ 0 & 1 \\ 2 & 1 \\ 1 & 1 \\ 0 & 1 \end{array}$ 3 1 1 2 1 0 2 0 0 0 0 1 0 0 0 0 0 2 0 1 0 35 Natalie Team Totals 77 22 14 5 14 200 3rd: 7-17 41.2% 3-6 50.0% 3-6 50.0% 1st - FG %: 7-17 41.2% 2nd: 8-15 53.3% 3FG %: 2-6 33.3% 3-7 42.9% FT %: 3-4 75.0% 1-4 25.0% 4th: 7-17 41.2% 2-5 40.0% 2-3 66.7% ame: 29-66 43.9% 10-24 41.7% 9-17 52.9% Deadball Rebound: Xavier (N.O.) 58 • 7-3 *G-FGA F 1-1 3-5 5-12 1-3 0-3 1-2 2-6 0-1 0-0 1-5 3-5 2-4 FG-FGA FT 0-0 0 3-5 0 1-2 0 0-1 2 0-1 2 0-1 0 1-2 0 1-2 0 1-2 0 0-0 2 0-1 0 0-0 2 0-1 0 0-0 2 0-1 0 0-0 2 0 9 200 1st - FG %: 7-12 58.3% 2nd: 4-12 33.3% 3rd: 3-8 37.5% 3FG %: 2-5 40.0% 2-6 33.3% 2-4 50.0% FT %: 0-0 0.0% 4-4 100.0% 6-6 100.0% 4th: 6-17 35.3% 2-7 28.6% 0-0 0.0% Game: 20-49 40.8% Deadball 8-22 36.4% Rebound: 10-10 100.0% 0,4 Officials: Isaac Johnson, Jamie Grant, Bret McCormick Technical fouls: Auburn-None. Xavier (N.O.)-None. Attendance: 201 Game counts for Auburn; exhibition for Xavier Ist 2nd 3rd 4th Total 19 20 20 18 77 16 14 14 14 58 Score by periods In Off 2nd Fast Points Paint T/O Chance Break Bench AU 32 27 16 8 20 XAV 20 16 11 2 32 Xavier (N.O.) Last FG - AU 4th-00:07, XAV 4th-00:33. Largest lead - AU by 20 4th-05:26, XAV by 2 1st-09:34. AU led for 37:50 XAV led for 01:02 Game was tied for 01:08. Score tied - 2 times. Lead changed - 1 time

NEW ORLEANS -- Senior Emari Jones scored 16 points to lead three Tigers in double-figures as Auburn women's basketball defeated Xavier (La.) 77-58 Wednesday night.

It was the 250th career head coaching victory for Auburn's Terri Williams-Flournoy, now in her seventh season at Auburn and 15th as a collegiate head coach.

Auburn (5-1) took advantage of 25 turnovers by the Gold Nuggets, turning those into 24 points. The Tigers also used a big early run in the third quarter to break open what had been a nine-point game at the half.

Jones' 16 points led all scorers; she also added four rebounds and a pair of assists. Unique Thompson finished with 15 points and a game-high eight rebounds, and Daisa Alexander used a 10-point third quarter to finish with 13 along with six rebounds and five assists. Janiah McKay had a team-leading seven assists along with nine points and five rebounds.

The Tigers shot 43.9 percent from the floor and hit a season-high 10 3-pointers – four from Jones – and had 22 assists on their 29 field goals. Auburn also recorded 14 steals; Thompson and Alexander had three apiece.

Auburn opened the third quarter on a 7-0 run to push a nine-point halftime lead to 16 at 46-30. The Gold Nuggets would cut the lead to as few as nine late in the period, but a 3-pointer at the buzzer from Alexander gave Auburn a 59-44 lead headed to the fourth.

Auburn saw balanced scoring through a well-played first half on both sides that saw the Tigers take a 39-30 lead to the break. Jones had 10 first-half points and 10 of 11 Auburn players scored as the Tigers shot 46.9 percent from the floor. But Xavier was hot from outside, hitting four 3-pointers to keep things within single-digits.

All 11 players in uniform saw extended playing time, including 14 minutes from freshman Brooke Moore, who had three points in her Auburn debut.

Jas Hill led Xavier with 13 points and Nahrie Pierce added 10. The Gold Nuggets played the game as an exhibition, but the records and statistics count for Auburn.

Game 7: Dec. 2, 2018 Auburn 95, Oklahoma 79 Auburn Arena Auburn, Ala. SEC/Big 12 Challenge Official Basketball Box Score -- Game Totals -- Final Statistics Oklahoma vs Auburn Oklahoma ys 4.05 Oklahoma 79 • 2-5 Total 3-Ptr Rebounds ** Player Field Arena -- Auburn, Ala.

	Player		FG-FGA	FG-FGA	FT-FTA	Off	Def	Tot	PF	TP	A	то	Blk	Stl	Min
03	Simpson, Mandy	f	3-6	0-0	0-0	2	3	5	5	6	4	2	0	1	27
25	Williams, Madi	f	4-9	0-0	2-5	5	11	16	2	10	2	4	1	2	38
14	Pellington, Shaina	g	3-10	0-2	5-6	1	4	5	2	11	4	6	0	3	27
30	Robertson, Taylor	g	9-18	7-15	2-4	0	4	4	2	27	0	1	0	1	38
32	Veitenheimer, Tatum	9	3-5	1-2	1-3	0	1	1	2	8	3	6	0	2	35
00	Murcer, Jessi		5-9	2-4	3-4	1	0	1	2	15	1	1	0	1	20
21	Lampkin,Nydia		1-4	0-0	0-4	3	1	4	1	2	0	0	1	0	14
24	Odimgbe,Ijeoma		0-0	0-0	0-0	0	0	0	1	0	0	1	0	0	1
	Team					2	1	3							
	Totals		28-61	10-23	13-26	14	25	39	17	79	14	21	2	10	200
		-11)-3 2-8	18.2% 0.0% 25.0%	3rd: 7-13 5-8 4-6	53.8% 62.5% 66.7%	4th	9-10 1-4 7-1	2	6.3% 5.0% 3.6%	Gam	e: 28 10 13	23 4	45.9% 43.5% 50.0%		ebound 6,1
AU	burn 95 • 6-1		Total	3-Ptr		0-1	boun								
	Player				FT-FTA				05	TP	А	то	011.	Sti	Min
20	Unique Thompson	f	4-7	0-0	6-8	5	12	17	1	14	3	3	0	<u>5u</u>	30
20	Daisa Alexander		7-15	3-7	2-2	0	5	5	1	19	5	3	0	2	30
00	Emari Jones	9	6-11	4-9	0-0	0	3	3	2	16	1	2	0	2	35
23	Crystal Primm	9	6-11	0-0	2-3	2	1	3	4	14	1	2	1	3	26
23	Janiah McKay	9	3-11	0-0	0-0	2	0	3	4	14	1	2	1	1	20
	Robyn Benton	9	5-7	4-5	0-0	0	0	0	1	14	0	0	0	2	15
01	Brooke Moore		2-5	2-5	0-0	1	0	1	1	6	1	1	0	- 6	11
02	Abigavle Jackson		0-1	0-0	0-0	1	3	4	2	0	0	0	0	0	9
10	Kivae' White		1-2	0-0	0-0	1	0	1	1	2	0	ő	0	0	3
24	Frin Howard		2-4	0-0	0-0	2	2	4	1	4	3	0	0	1	11
35	Natalie Kelly		0-0	0-0	0-0	ő	ő	0	ō	0	0	ő	0	ô	1
33	Team		0.0		00	ő	ő	ŏ		Ŭ				Ŭ	-
	Totals		36-74	13-29	10-13	13	26	39	18	95	15	12	1	12	200
1st	FG %: 7-18 38.9% 2nd: 10 3FG %: 3-7 42.9% FT %: 0-0 0.0%	0-19 3-7 4-7	52.6% 42.9% 57.1%	3rd: 8-20 3-9 0-0	40.0% 33.3% 0.0%	4th	11-1 4-6 6-6	6	4.7% 6.7% 0.0%	Gam	e: 36 13 10	29 4	48.6% 44.8% 76.9%		ebouni 3
Tech Atte	ials: Jesse Dickerson, Amy Bo nical fouls: Oklahoma-None. Idance: 1877 8 SEC/Big 12 Challenge	nne Aub	r, Brian G urn-None.	arland											
		st	2nd 3rd		Total				In	0		2nd	Fa		
		!4	6 23		79		Poin	ts	Paint 30	T/		hano 11		sak S	Bench 17
Aub	um 1	.7	27 19	32	95		AU		40	2		11		6	26
arg	FG - OU 4th-00:14, AU 4th-00:25 est lead - OU by 8 1st-01:21, AU ed for 10:00. AU led for 29:12. G	by 2								core t ad ch					

AUBURN-- Auburn hit 13 3-pointers to set a new school record Sunday afternoon as the Tigers defeated Oklahoma 95-79 at Auburn Arena in the SEC/Big 12 Challenge.

Led by a double-double from sophomore Unique Thompson, five players scored in double-figures for the Tigers (6-1), who snapped an eight-game losing streak against Big 12 opponents and earned their 11th straight home non-conference win.

The Tigers made 13 3-pointers on the night, breaking the previous record of 12 that was set Dec. 5, 2007 nearly 11 years ago to the day – against Colgate. Daisa Alexander's third triple of the night with 3:48 to play gave the Tigers an 83-65 lead and set the new program mark.

Thompson finished with 17 points and 14 rebounds for her fifth double-double of the year. She now has 12 double-doubles for her career, tied for 12th in Auburn history. Alexander led the Auburn attack with 19 points and also had a game-high five assists along with five rebounds.

Emari Jones hit four of Auburn's 13 treys and finished with 16 points, and Crystal Primm and Robyn Benton added 14 points apiece; Primm had a team-leading three steals, and Benton also knocked down four 3-pointers.

Auburn got off to a slow start as the Sooners opened up with a flurry of 3-pointers, taking a 24-17 lead after one quarter. But the Tigers started the second period on an 11-0 run to take a lead they would never relinquish. Auburn shot 52.6 percent in the second quarter and held the Sooners to just 2-of-11 from the field, outscoring Oklahoma 27-6 in the period to take a 44-30 halftime lead.

The Tigers' lead ballooned to as much as 22 points early in the third quarter at 52-30, but the Sooners mounted a charge with a 19-2 run over the next five minutes to cut the deficit to as few as five points.

Auburn let loose in the fourth, shooting 64.7 percent in the final 10 minutes to put the game away. The Tigers hit three straight 3-pointers in a stretch of less than three minutes, pushing the lead to 18 on Alexander's record-setting shot with 3:48 to play.

Game 8: Dec. 6, 2018 Auburn 81, St. Joseph's 70 Hagan Arena Philadelphia, Pa.

Official Basketball Box Score -- Game Totals -- Final Statistics Auburn vs Saint Joseph's 12/06/18 7:00 pm at Hagan Arena -- Philadelphia, Pa.

		-													
Au	burn 81 • 7-1														
			Total	3-Ptr			ound								
**	Player		FG-FGA	FG-FGA	FT-FTA	Off	Def T	ot	PF	TP	Α	то	Blk	Stl	Min
20	Unique Thompson	f	5-10	0-0	2-4	2	4	6	2	12	4	2	0	2	34
00	Daisa Alexander	g	5-10	3-5	3-4	0	2	2	1	16	2	1	0	1	34
05	Emari Jones	g	2-4	0-0	0-1	1	2	3	0	4	1	0	0	0	33
23	Crystal Primm	g	5-6	0-0	4-4	1	3	4	0	14	2	2	0	1	27
33	Janiah McKay	a	6-10	0-2	9-10	0	1	1	1	21	4	4	0	4	28
01	Robyn Benton		0-0	0-0	0-0	1	0	1	0	0	0	0	0	0	6
02	Brooke Moore		4-9	2-5	0-0	0	2	2	0	10	0	0	0	0	12
04	Abigavle Jackson		0-1	0-0	0-0	1	1	2	2	0	0	0	0	0	5
10	Kivae' White		2-3	0-0	0-0	2	2	4	2	4	0	0	0	1	10
24	Erin Howard		0-1	0-0	0-0	0	0	0	1	0	0	1	0	0	10
35	Natalie Kelly		0-0	0-0	0-0	0	0	0	0	0	0	0	0	0	1
	Team					1	4	5							
_	Totals		29-54	5-12	18-23	9	21 3	30	9	81	13	10	0	9	200
1.0	- FG %: 13-17 76.5% 2	ind: 4-15	26.7%	3rd: 6-11	54.5%		6-11	5.4	.5%	0	: 29-	CA 1	53.7%		Deadha
•••	3FG %: 3-3 100.0%	1-4	25.0%	1-4	25.0%	401.	0-1	0.	.0%	Garris	5-1	12 4	41.7%		ebount
	FT %: 1-3 33.3%	3-4	75.0%	4-4	100.0%		10-12	83.	.3%		18-	23 3	78.3%		4
Sai	nt Joseph's 70 • 3	-6													
			Total	3-Ptr		Reh	ound	Is							
	Player			EG-EGA	FT-FTA	Off	Def T	ot	PF	TP	А	то	Blk	Sti	Min
33	Katie Mayock	f	4-7	0-0	0-0	5	4	9	1	8	2	1	1	1	30
35	Michala Clav	f	2-5	0-0	0-0	1	0	1	0	4	3	1	0	0	9
35	Kristalvn Baisden	g	3-5	3-5	0-0	0	0	0	4	9	3	0	0	0	23
12	Alvssa Monaghan		6-14	6-14	0-0	1	0	1	3	18	5	3	0	0	39
12	Katie Jekot	g	3-8	3-7	0-0	1	3	4	2	10	1	2	0	1	22
01	Whisper Fisher	9	4-4	0-0	3-4	3	2	5	1	11	1	1	0	1	19
01	Lula Roig		3-5	1-2	0-2	0	0	0	2	7	3	5	0	1	18
02	Nailah Delinois		2-8	0-2	0-2	0	4	4	1	4	2	0	0	0	27
13	Mary Sheehan		0-5	0-2	0-0	1	1	2	0	0	1	1	0	0	18
13	Team		0-3	0-2	0-0	2	2	4	U		1	-	0	0	10
	Totals		27-61	13-32	3-6	14			14	70	21	14	1	4	200
	TOLOIS		27=01	113-32	1 2-0	14	10 1	SUI	14	101	21	14	1	-4	200
1st		nd: 5-17	29.4%	3rd: 10-1-		4th:	6-14		.9%	Game	: 27-	61 4	44.3%		Deadba
	3FG %: 4-9 44.4% FT %: 0-0 0.0%	3-11 1-2	27.3% 50.0%	3-5	60.0% 100.0%		3-7		.9%		13- 3-		40.6%	R	eboun: 2.1
	ala taka Garatas Edio														-,1
	ials: John Capolino,Ed S nical fouls: Auburn-None														
	ndance: 443														
Sco	re by periods	1 et	2nd 3rd	1 4th	Total				In	0	÷	2nd	5	vst -	
Aub		30	12 17		81		Points		Paint	τ/	с b с	hanc	e Bri	zak	Bench
	at Joseph's	16	14 25		70		AU		36	20		5		4	14
341	ic Joseph s	110	17 23	112			SJU		26	4		7		7	22
Last	FG - AU 4th-02:52, SJU 4th	-01:18.							S	core ti	ed - 1	1 tim	e.		
.arg	est lead - AU by 16 1st-00:3	30, SJU by								ad ch					
υk	d for 38:03. SJU led for 00	:48. Game	a was tied	for 01:09.											

PHILADELPHIA -- Janiah McKay scored a season-high 21 points, and the Auburn women's basketball team held off a furious late rally by St. Joseph's to pick up an 81-70 win on the road Thursday night.

At 7-1, the Tigers are off to their best start of the Terri Williams-Flournoy era and their best since the 2008-09 SEC Championship team won their first 20 games. But the victory was not without its tense moments as St. Joseph's (3-6) went on a tear in the second half to nearly erase a 15-point Auburn lead.

McKay's 21 points led all scorers and she was key in the fourth quarter when she scored nine points and hit 6-of-8 free throws in the closing minutes.

Auburn had five total players in double-figures for the second straight game. Daisa Alexander finished with 16 after an 11-point first quarter, Crystal Primm scored 14, Unique Thompson had 12 and Brooke Moore added a season-high 10. Thompson was Auburn's leading rebounder with six.

The Tigers led by as many as 15 in the third quarter at 49-34 but saw St. Joseph's go on a furious tear, hitting eight shots in a row and 12-of-14 over a stretch that spanned the third and fourth quarters, to cut the lead to just one at 65-64 with just over six minutes to play.

But Auburn would finally get some defensive stops and put some distance between themselves and the Hawks, going on a 9-0 run to take a 74-64 lead with 2:52 left. The run was punctuated by a steal and fast-break basket by redshirt freshman Kiyae' White, drawing a huge cheer from a group of friends and family from her nearby hometown of Macungie, Pa.

St. Joe's cut it to four points again at 74-70 after a pair of treys, but Auburn took care of business at the freethrow line in the final minute to put the game away.

Game 9: Dec. 16, 2018 Auburn 73, Samford 46 Auburn Arena Auburn, Ala.

Sa	mford 46 • 3-8														
			Total	3-Ptr			oun								
==	Player		FG-FGA	FG-FGA	FT-FTA	Off I	Def	Tot	PF	TP	Α	то	Blk	Stl	Min
35	Fitzgerald, Samantha	f	0-3	0-1	0-0	0	0	0	2	0	1	2	0	0	9
45	Armstrong,Natalie	с	5-10	0-0	0-0	7	9	16	4	10	0	3	1	0	32
11	Serup, Paige	g	1-3	1-3	0-0	0	1	1	0	3	0	0	0	1	16
12	Brown, Charity	g	3-4	3-3	0-0	0	4	4	3	9	7	5	0	2	24
31	Williams, Cassidy	9	0-3	0-3	0-0	0	1	1	1	0	0	2	0	0	14
03	Battle,Shauntai		5-11	0-1	1-2	0	2	2	2	11	1	6	1	1	32
15	Hill,Ta'Naisha		1-7	0-4	0-0	1	1	2	4	2	3	3	0	0	22
21	Allen,Katie		3-7	3-5	0-0	0	1	1	2	9	1	5	0	3	27
22	Omar,Raven		0-2	0-1	0-0	0	1	1	2	0	3	3	0	0	16
32	Crozier,Olivia Team		1-1	0-0	0-0	0	3 4	3 5	0	2	0	0	0	0	8
	Totals		19-51	7-21	1-2	9	27	36	20	46	16	29	2	7	200
1st	3FG %: 0-6 0.0%	4-13 1-3	30.8% 33.3%	3rd: 3-8 1-3	37.5%	4th :		50	1.0%	Game	: 19-	51 3	37.3%		Deadb
Au	FT%: 0-0 0.0%	0-0	0.0% Total	0-0 3-Ptr	0.0%		5-9 1-2	ds .	i.6% I.0%		7-3	2 5	33.3% 50.0%		1,1
## 20	Iburn 73 • 8-1 Player Thompson,Unique	f	Total FG-FGA 2-7	0-0 3-Ptr FG-FGA 0-0	0.0% FT-FTA 1-2	Off I	1-2 boun Def 6	ds Tot 6	PF 0	TP 5	1- A 0	2 5 TO 1	Blk 1	Stl 3	1,1 Min 23
## 20 00	Player Thompson,Unique Alexander,Daisa	f	Total FG-FGA 2-7 6-13	0-0 3-Ptr FG-FGA 0-0 1-5	0.0% FT-FTA 1-2 3-3	Off 0 2	1-2 boun Def 6 3	ds Tot 5	PF 0 0	5 16	1- A 0 2	2 5 TO 1 1	Blk 1 0	Stl 3 3	1,1 Min 23 31
## 20 00 05	Player Thompson,Unique Alexander,Daisa Jones,Emari	f g	Total FG-FGA 2-7 6-13 2-5	3-Ptr FG-FGA 0-0 1-5 2-3	0.0% FT-FTA 1-2 3-3 2-2	0 0 2 0	1-2 00un Def 6 3 2	ds Tot 6 5 2	PF 0 0 3	5 16 8	1- A 0 2 0	2 5 TO 1 1 3	Blk 1 0	Stl 3 3	1,1 Min 23 31 29
## 20 00 05 23	Player Thompson,Unique Alexander,Daisa Jones,Emari Primm,Crystal	f g g	Total FG-FGA 2-7 6-13 2-5 3-8	0-0 3-Ptr FG-FGA 0-0 1-5 2-3 0-0	0.0% FT-FTA 1-2 3-3 2-2 3-4	0 2 0 1	1-2 00un Def 3 2 1	ds Tot 6 5 2 2	PF 0 0 3 1	5 16 8 9	1- A 0 2 0 2	2 5 TO 1 3 3	Blk 1 0 1	Stl 3 3 1 2	1,1 Min 23 31 29 20
## 20 00 05 23 33	Player Thompson,Unique Alexander,Daisa Jones,Emari Primm,Crystal McKay,Janiah	f g	Total FG-FGA 2-7 6-13 2-5 3-8 6-12	0-0 3-Ptr FG-FGA 0-0 1-5 2-3 0-0 1-2	0.0% FT-FTA 1-2 3-3 2-2 3-4 7-8	0 2 0 1	1-2 00un Def 3 2 1 3	50 ds Tot 6 5 2 2 4	PF 0 0 3 1 0	5 16 8 9 20	A 0 2 0 2 4	TO 1 1 3 2 2	Blk 1 0 0 1 0	Stl 3 1 2 4	1,1 Min 23 31 29 20 26
## 20 00 05 23 33 01	burn 73 • 8-1 Player Thompson,Unique Alexander,Daisa Jones,Emari Primm,Crystal McKay,Janiah Benton,Robyn	f g g	Total FG-FGA 2-7 6-13 2-5 3-8 6-12 4-10	3-Ptr FG-FGA 0-0 1-5 2-3 0-0 1-2 2-4	0.0% FT-FTA 1-2 3-3 2-2 3-4 7-8 0-0	0 2 0 1 1 2	1-2 00un Def 3 2 1 3 1	ds Tot 6 5 2 2 4 3	PF 0 0 3 1 0	5 16 8 9 20 10	1- A 0 2 0 2 4 0	2 5 TO 1 1 3 2 0	Blk 1 0 1 0 1 0	Stl 3 1 2 4 2	1,1 23 31 29 20 26 24
20 00 05 23 33 01 04	burn 73 • 8-1 Player Thompson,Unique Alexander,Daisa Jones,Emari Primm,Crystal McKay,Janiah Benton,Robyn Jackson,Abigayle	f g g	Total FG-FGA 2-7 6-13 2-5 3-8 6-12 4-10 0-2	3-Ptr FG-FGA 0-0 1-5 2-3 0-0 1-2 2-4 0-0	0.0% FT-FTA 1-2 3-3 2-2 3-4 7-8 0-0 0-0	0 2 0 1 1 2 0	1-2 00un Def 3 2 1 3 1 1	50 ds Tot 6 5 2 4 3 1	PF 0 0 3 1 0 1 1	5 16 8 9 20 10 0	1- A 0 2 0 2 4 0 1	TO 1 1 3 2 0 0	Blk 1 0 0 1 0 0 0 0	Stl 3 1 2 4 2 0	1,1 Min 23 31 29 20 26 24 8
20 00 05 23 33 01 04 10	burn 73 • 8-1 Player Thompson,Unique Alexander,Daisa Jones,Emari Primm,Crystal McKay,Janiah Benton,Robyn Jackson,Abigayle White,Kiyae'	f g g	Total FG-FGA 2-7 6-13 2-5 3-8 6-12 4-10 0-2 2-3	0-0 3-Ptr FG-FGA 0-0 1-5 2-3 0-0 1-2 2-4 0-0 0-0 0-0	0.0% FT-FTA 1-2 3-3 2-2 3-4 7-8 0-0	0ff 2 0 1 1 2 0 2	1-2 00un Def 3 2 1 3 1	ds Tot 6 5 2 2 4 3 1 4	PF 0 0 3 1 0	5 16 8 9 20 10 0 5	A 0 2 0 2 4 0 1 0	TO 1 1 3 2 0 0 0	Blk 1 0 0 1 0 0 0 0 0 0	Stl 3 1 2 4 2 0 0	Min 23 31 29 20 26 24 8 12
20 00 05 23 33 01 04 10 24	burn 73 • 8-1 Player Thompson, Unique Alexander, Daisa Jones, Emari Primm, Crystal McKay, Janiah Benton, Robyn Jackson, Abigayle White, Kiyae' Howard, Erin	f g g	Total FG-FGA 2-7 6-13 2-5 3-8 6-12 4-10 0-2	3-Ptr FG-FGA 0-0 1-5 2-3 0-0 1-2 2-4 0-0	0.0% FT-FTA 1-2 3-3 2-2 3-4 7-8 0-0 0-0 1-1	0 2 0 1 1 2 0	1-2 00un Def 3 2 1 3 1 1 2	ds Tot 6 5 2 4 3 1 4 0	PF 0 0 3 1 0 1 1 1	5 16 8 9 20 10 0	1- A 0 2 0 2 4 0 1	TO 1 1 3 2 0 0	Blk 1 0 0 1 0 0 0 0	Stl 3 1 2 4 2 0	1,1 Min 23 31 29 20 26 24 8
20 00 05 23 33 01 04 10 24	burn 73 • 8-1 Player Thompson,Unique Alexander,Daisa Jones,Emari Primm,Crystal McKay,Janiah Benton,Robyn Jackson,Abigayle White,Kiyae'	f g g	Total FG-FGA 2-7 6-13 2-5 3-8 6-12 4-10 0-2 2-3 0-3	0-0 FG-FGA 0-0 1-5 2-3 0-0 1-2 2-4 0-0 0-0 0-0 0-2	0.0% FT-FTA 1-2 3-3 2-2 3-4 7-8 0-0 0-0 1-1 0-0	0ff 2 0 1 1 2 0 2 0 2 0	1-2 00un Def 6 3 2 1 3 1 1 2 0	ds Tot 6 5 2 2 4 3 1 4	PF 0 0 3 1 0 1 1 1 0	5 16 8 9 20 10 0 5 0	1- 0 2 4 0 1 0	TO 1 1 3 2 0 0 0 1	Blk 1 0 0 1 0 0 0 0 0 1	Stl 3 1 2 4 2 0 0	1,1 23 31 29 20 26 24 8 12 17
20 00 05 23 33 01 04 10 24 35	burn 73 • 8-1 Player Thompson, Unique Alexander, Daisa Jones, Emari Primm, Crystal McKay, Janiah McKay, Janiah Benton, Robyn Jackson, Abigayle Howard, Erin White, Kiyae' Howard, Erin Kelly, Natalie Team Totals	f g g	Total FG-FGA 2-7 6-13 2-5 3-8 6-12 4-10 0-2 2-3 0-3	0-0 FG-FGA 0-0 1-5 2-3 0-0 1-2 2-4 0-0 0-0 0-0 0-2	0.0% FT-FTA 1-2 3-3 2-2 3-4 7-8 0-0 0-0 1-1 0-0	Off 0 2 0 1 1 2 0 2 0 1 3	1-2 boun Def 3 2 1 3 1 1 2 0 2	ds Tot 6 5 2 2 4 3 1 4 0 3	PF 0 0 3 1 0 1 1 1 0	5 16 8 9 20 10 0 5 0 0	1- 0 2 4 0 1 0	TO 1 1 3 2 0 0 0 0 1 1	Blk 1 0 0 1 0 0 1 0 0 0 0 1 0 0	Stl 3 1 2 4 2 0 0 0 0 0 15	1,1 Min 23 31 29 20 24 8 12 17 10 200
20 00 05 23 33 01 04 10 24 35	burn 73 • 8-1 Player Thompson, Unique Alexander, Daisa Jones, Emari McKay, Janiah Benton, Robyn Jackson, Abigayle Howard, Erin Kelly, Natalie Team Totals 2005 2005 2005 2005 2005 2005 2005 2005	f 9 9 9	Total FG-FGA 2-7 6-13 2-5 3-8 6-12 4-10 0-2 2-3 0-3 0-1 25-64 33.3% 40.0%	0-0 3-Ptr FG-FGA 0-0 1-5 2-3 0-0 1-2 2-4 0-0 0-2 0-0 0-2 0-0 6-16 3rd: 6-17 2-3	0.0% FT-FTA 1-2 3-3 2-2 3-4 7-8 0-0 0-0 1-1 0-0 0-0 17-20 17-20 35.3% 66.7%	Off 0 2 0 1 1 2 0 2 0 1 3 12	1-2 0000 Def 6 3 2 1 3 1 1 2 0 2 1 2 2 1 2 2 1 3 1 1 2 0 2 1 3 1 1 2 2 1 3 1 1 2 2 1 3 1 1 2 2 1 3 1 1 2 1 2 1 2 1 2 1 2 1 2 1 2 1 2 1 2 1 2 1 2 1 2 1 2 1 2 1 2 1 2 1 2 1 2 1 2 1 2 1 2 1 2 1 2 1 2 1 2 1 2 1 2 1 2 1 2 1 2 1 2 1 2 1 2 1 2 1 2 1 2 1 2 1 2 1 2 1 2 1 2 1 2 1 2 1 2 1 2 1 2 1 2 1 2 1 2 1 2 1 2 1 2 1 2 2 1 2 2 1 2 2 1 2 2 1 2 2 1 2 2 2 2 2 2 2 2 2 2 2 2 2	ds Tot 6 5 2 2 4 3 1 4 0 3 4 34 34	PF 0 0 1 1 1 1 1 0 1 1 1 1 0 1 1	5 16 8 9 20 10 0 5 0 0	A 0 2 0 2 4 0 1 0 1 0 1 0 1 0 1 0	TO 1 1 1 3 3 2 0 0 0 1 1 1 1 1 1 1 1 1 1 1 1 1	Blk 1 0 0 0 0 0 0 0 0 0 0 0 0 0	Stl 3 1 2 4 2 0 0 0 0 0 15	1,1 Min 23 31 29 20 26 24 8 12 17 10 200 26 24 8 12 17 10 0 200 0 0 200 0 0 200 0 200 200 200
20 00 05 23 33 01 04 10 24 35	burn 73 • 8-1 Player Thompson,Uhique Alexander,Daisa Jones,Emari Primm,Crystal McKay,Janiah McKay,Janiah McKay,Janiah McKay,Janiah McKay,Janiah McKay,Janiah McKay,Janiah McKay,Janiah McKay,Janiah McKay,Janiah McKay,Janiah McKay,Janiah McKay,Janiah McKay,Janiah McKay,Janiah McKay,Janiah McKay,Janiah McKay,Janiah McKay,Janiah McKay,Janiah McKay,Janiah McKay,Janiah McKay,Janiah McKay,Janiah McKay,Janiah McKay,Janiah McKay,Janiah McKay,Janiah McKay,Janiah McKay,Janiah McKay,Janiah McKay,Janiah McKay,Janiah McKay,Janiah McKay,Janiah McKay,Janiah McKay,Janiah McKay,Janiah McKay,Janiah McKay,Janiah McKay,Janiah McKay,Janiah McKay,Janiah McKay,Janiah McKay,Janiah McKay,Janiah McKay,Janiah McKay,Janiah McKay,Janiah McKay,Janiah McKay,Janiah McKay,Janiah McKay,Janiah McKay,Janiah McKay,Janiah McKay,Janiah McKay,Janiah McKay,Janiah McKay,Janiah McKay,Janiah McKay,Janiah McKay,Janiah McKay,Janiah McKay,Janiah McKay,Janiah McKay,Janiah McKay,Janiah McKay,Janiah McKay,Janiah McKay,Janiah McKay,Janiah McKay,Janiah McKay,Janiah McKay,Janiah McKay,Janiah McKay,Janiah McKay,Janiah McKay,Janiah McKay,Janiah McKay,Janiah McKay,Janiah McKay,Janiah McKay,Janiah McKay,Janiah McKay,Janiah McKay,Janiah McKay,Janiah McKay,Janiah McKay,Janiah McKay,Janiah McKay,Janiah McKay,Janiah McKay,Janiah McKay,Janiah McKay,Janiah McKay,Janiah McKay,Janiah McKay,Janiah McKay,Janiah McKay,Janiah McKay,Janiah McKay,Janiah McKay,Janiah McKay,Janiah McKay,Janiah McKay,Janiah McKay,Janiah McKay,Janiah McKay,Janiah McKay,Janiah McKay,Janiah McKay,Janiah McKay,Janiah McKay,Janiah McKay,Janiah McKay,Janiah McKay,Janiah McKay,Janiah McKay,Janiah McKay,Janiah McKay,Janiah McKay,Janiah McKay,Janiah McKay,Janiah McKay,Janiah McKay,Janiah McKay,Janiah McKay,Janiah McKay,Janiah McKay,Janiah McKay,Janiah McKay,Janiah McKay,Janiah McKay,Janiah McKay,Janiah McKay,Janiah McKay,Janiah McKay,Janiah McKay,Janiah McKay,Janiah M	f 9 9 9 9	Total FG-FGA 2-7 6-13 2-5 3-8 6-12 4-10 0-2 2-3 0-3 0-1 25-64 33.3% 40.0% 100.0%	3-Ptr FG-FGA 0-0 1-5 2-3 0-0 1-5 2-3 0-0 1-5 2-4 0-0 0-0 0-2 0-0 0-2 0-0 6-16 3rd: 6-17 6-8	0.0% FT-FTA 1-2 3-3 2-2 3-4 7-8 0-0 0-0 1-1 0-0 0-0 17-20 35.3% 65.7% 55.0%	Off 0 2 0 1 1 2 0 2 0 1 3 12	1-2 0000 000 000 000 000 000 000 000 000	ds Tot 6 5 2 2 4 3 1 4 0 3 4 34 34	PF 0 0 3 1 1 1 1 1 0 1 1 8	5 16 8 9 20 10 0 5 0 0 73	A 0 2 0 2 4 0 1 0 1 0 1 0 1 0 1 0	TO 1 1 1 3 3 2 0 0 0 1 1 1 1 1 1 1 1 1 1 1 1 1	Blk 1 0 0 1 0 0 0 0 1 0 3 39.1%	Stl 3 1 2 4 2 0 0 0 0 0 15	1,1 Mir 23 31 29 20 24 8 12 17 10 200 200 24 8
20 00 05 23 33 01 04 10 24 35 1st Offic Tech	burn 73 • 8-1 Player Thompson,Unique Alexander,Daisa Jones,Emari Primm,Crystal McKay,Janiah Benton,Robyn Jackson,Abigayle Howard,Erin Kelly,Natale Team Totals 1:0 % 7:14 \$50.0 2:0 % 2:0 3:0 % 2:0 % 2:	f 9 9 9 9 9 9 9	Total FG-FGA 2-7 6-13 2-5 3-8 6-12 4-10 0-2 2-3 0-3 0-1 25-64 33.3% 40.0% 100.0%	3-Ptr FG-FGA 0-0 1-5 2-3 0-0 1-5 2-3 0-0 1-5 2-4 0-0 0-0 0-2 0-0 0-2 0-0 6-16 3rd: 6-17 6-8	0.0% FT-FTA 1-2 3-3 2-2 3-4 7-8 0-0 0-0 1-1 0-0 0-0 17-20 35.3% 65.7% 55.0%	Off 0 2 0 1 1 2 0 2 0 1 3 12	1-2 0000 Def 6 3 2 1 3 1 1 2 0 2 1 2 2 1 2 2 1 3 1 1 2 0 2 1 3 1 1 2 2 1 3 1 1 2 2 1 3 1 1 2 2 1 3 1 1 2 1 2 1 2 1 2 1 2 1 2 1 2 1 2 1 2 1 2 1 2 1 2 1 2 1 2 1 2 1 2 1 2 1 2 1 2 1 2 1 2 1 2 1 2 1 2 1 2 1 2 1 2 1 2 1 2 1 2 1 2 1 2 1 2 2 1 2 2 1 2 1 2 1 2 2 1 2 2 1 2 2 1 2 2 1 2 2 2 1 2 2 1 2 2 1 2 2 2 2 2 2 2 2 2 2 2 2 2	ds Tot 6 5 2 2 4 3 1 4 0 3 4 34 34	PF 0 0 1 1 1 1 1 0 1 1 1 1 0 1 1	5 16 8 9 20 10 0 5 0 0 73	A 0 2 0 2 4 0 1 0 1 0 1 0 1 0 1 0	TO 1 1 1 3 3 2 0 0 0 1 1 1 1 1 1 1 1 1 1 1 1 1	Blk 1 0 0 0 0 0 0 0 0 0 0 0 0 0	Stl 3 1 2 4 2 0 0 0 0 0 15	1,1 Mir 23 31 29 20 24 8 24 8 12 7 10 200 200 240 8 200 240 8 200 200 200 200 200 200 200 200 200
## 20 00 23 33 01 04 10 24 35 1st 0ffic Tech Atte	Aburn 73 + 8-1 Player Takesnafer, Daiss Takesnafer, Daiss Dones, Ernari Jones, Ernari Dones, Ernari Dones, Takesnafer, Daiss Reckay, Janiah Benton, Robyn Jackson, Abigayle White, Kysee' Howard, Ern Totals Totals Totals Coals: Dec Xanter, Frank S huncal Roak: Samford-Nonen Induces: 1675	f 9 9 9 9 9 9 9 9 1 2-5 2-2 terator Aubur	Total FG-FGA 2-7 6-13 2-5 3-8 6-12 4-10 0-2 2-3 0-1 25-64 25-64 40.0% 40.0% *e, Carmer m-None.	3-Ptr FG-FGA 0-0 1-5 2-3 0-0 1-2 2-4 0-0 0-0 0-0 0-0 0-0 0-0 0-2 0-0 0-16 3rd: 6-17 2-3 6-8 n Portorre	0.0% FT-FTA 1-2 3-3 2-2 3-4 7-8 0-0 0-0 1-1 0-0 0-0 0-0 17-20 35.3% 66.7% 75.0% al	Off 0 2 0 1 1 2 0 2 0 1 3 12	1-2 0000 Def 6 3 2 1 3 1 1 2 0 2 1 2 2 1 2 2 1 3 1 1 2 0 2 1 3 1 1 2 2 1 3 1 1 2 2 1 3 1 1 2 2 1 3 1 1 2 1 2 1 2 1 2 1 2 1 2 1 2 1 2 1 2 1 2 1 2 1 2 1 2 1 2 1 2 1 2 1 2 1 2 1 2 1 2 1 2 1 2 1 2 1 2 1 2 1 2 1 2 1 2 1 2 1 2 1 2 1 2 1 2 2 1 2 2 1 2 1 2 1 2 2 1 2 2 1 2 2 1 2 2 1 2 2 2 1 2 2 1 2 2 1 2 2 2 2 2 2 2 2 2 2 2 2 2	ds Tot 6 5 2 2 4 3 1 4 0 3 4 34 34	PF 0 0 1 1 1 1 1 0 1 1 1 1 0 1 1	5 16 8 9 20 10 0 5 0 0 73 Game	1- A 0 2 0 2 4 0 1 0 10 10 12 6-1 17-	TO 1 1 1 3 3 2 0 0 0 1 1 1 1 1 1 1 1 1 1 1 1 1	Blk 1 0 0 0 0 0 0 0 0 0 0 0 0 0	Stl 3 1 2 4 2 0 0 0 0 0 15	1,1 Min 23 31 29 20 26 24 8 12 17 10 200 26 24 8 12 17 10 0 200 0 0 200 0 0 200 0 200 200 200
20 00 05 23 33 01 04 10 24 35 1st 0ffie Tech Atte	Aburn 73 • 8-1 Payer Thommson, Unique Alexander, Daisa Jones, Emari Primm, Crystal McKay, Janiah Beriton, Robyn Beriton, Robyn White, Kyoeve Howard, Erin Kelly, Natalie Team Totals Totals Cash: Son Son Son Cash: Son Son Cash: Son Son Cash: Son Son Cash: Son Son Cash: Son Cash	f 9 9 9 9 9 9 9 9 9 9 9 9 9 9 9 9 9 9 9	Total FG-FGA 2-7 6-13 2-5 3-8 6-12 4-10 0-2 2-3 0-3 0-1 25-64 33.3% 40.0% 20.0% 20.0% 25-64 33.3% 40.0% 25-64 33.3% 25-64 33.3% 25-64 33.3% 25-64 33.3% 25-64 33.3% 25-64 33.3% 25-64 33.3% 25-64 33.3% 25-64 33.3% 25-64 33.3% 25-64 33.3% 25-64 33.3% 25-64 33.3% 25-64 33.3% 25-64 33.3% 25-64 33.3% 25-64 33.3% 25-64 33.3% 25-64 33.3% 25-64 33.3% 25-64 33.3% 25-64 33.3% 25-64 33.3% 25-64 33.3% 25-64 33.3% 25-64 33.3% 25-64 33.3% 25-64 25-64 33.3% 25-64 33.3% 25-64 33.3% 25-64 33.3% 25-64 33.3% 25-64 33.3% 25-64 33.3% 25-64 33.3% 25-64 33.3% 25-64 33.3% 25-64 33.3% 25-64 33.3% 25-64 33.3% 25-64 33.3% 25-64 33.3% 25-64 33.3% 25-64 33.3% 25-64 33.3% 25-64 33.3% 25-64 35-76 35-76 35-76 35-76 35-76 35-76 35-76 35-76 35-76 35-76 35-76 35-76 35-76 35-76 35-76 35-76 35-76 35-76 35-76 35-76 35-76 35-76 35-76 35-76 35-76 35-76 35-76 35-76 35-76 35-767 35-767 35-767 35-767 35-767 35-767 35-767 35-767 35-767 35-767 35-767 35-767 35-767 35-767 35-767 35-767 35-767 35-767 35-767 35-767 35-767 35-767 35-767 35-767 35-767 35-767 35-767 35-767 35-767 35-767 35-767 35-767 35-767 35-767 35-767 35-767 35-767 35-767 35-767 35-767 35-767 35-767 35-767 35-767 35-767 35-767 35-767 35-767 35-767 35-767 35-767 35-767 35-767 35-767 35-767 35-767 35-767 35-767 35-767 35-767 35-767 35-767 35-767 35-767 35-767 35-767 35-767 35-767 35-767 35-767 35-767 35-767 35-767 35-767 35-767 35-767 35-767 35-767 35-767 35-767 35-767 35-767 35-767 35-767 35-767 35-767 35-767 35-767 35-767 35-767 35-767 35-767 35-767 35-767 35-767 35-767 35-767 35-767 35-767 35-767 35-767 35-767 35-767 35-767 35-767 35-767 35-767 35-767 35-767 35-767 35-767 35-767 35-767 35-767 35-767 35-767 35-767 35-767 35-767 35-767 35-767 35-767 35-767 35-767 35-767 35-767 35-767 35-767 35-767 35-767 35-767 35-767 35-76	3-Ptr FG-FGA 0-0 1-5 2-3 0-0 1-2 2-4 0-0 0-2 0-0 6-16 3rd: 6-17 2-3 6-8 n Portorre	0.0% FT-FTA 1-2 3-3 2-2 3-4 7-8 0-0 0-0 1-1 0-0 0-0 17-20 35.3% 67.5% al	Off 0 2 0 1 1 2 0 2 0 1 3 12	1-2 0000 Def 6 3 2 1 3 1 1 2 0 2 1 1 2 0 2 1 4-4 4-4	ds Tot 6 5 2 2 4 3 1 4 0 3 4 4 0 3 4 3 4 100	PF 0 0 1 1 1 1 1 1 0 1 1 1 1 0 1 1 1 1 0 1 1 1 1 1 0 1 1 1 1 1 1 1 1 1 1 1 1 1 1 1 1 1 1 1 1	5 16 8 9 20 10 0 5 0 0 73 Game	1- A 0 2 0 2 4 0 1 0 10 10 10 10 17- 6 17- 6 17- 6 17- 17- 17- 17- 17- 17- 17- 1	2 5 TO 1 1 3 3 2 0 0 0 0 1 1 1 2 20 8 2 20 8	Blk 1 0 0 1 0 0 0 0 1 0 0 0 1 0 0 5 5 5 5 5 5 5 5 5 5 5 5 5	Stl 3 1 2 4 2 0 0 0 0 0 15	1,1 Min 23 31 29 200 266 244 8 12 17 10 2000 Deadba teboun 2,1
20 00 05 23 33 01 04 10 24 35 1st 0ffie Tech Attee Sar	Aburn 73 + 8-1 Player Takesnafer, Daiss Takesnafer, Daiss Dones, Ernari Jones, Ernari Dones, Ernari Dones, Takesnafer, Daiss Reckay, Janiah Benton, Robyn Jackson, Abigayle White, Kysee' Howard, Ern Totals Totals Totals Code: Samford-Nonen ninae: Earles' Samford-Nonen ninae: Totals	f 9 9 9 9 9 9 9 9 1 2-5 2-2 terator Aubur	Total FG-FGA 2-7 6-13 2-5 3-8 6-12 4-10 0-2 2-3 0-1 25-64 25-64 40.0% 40.0% *e, Carmer m-None.	3-Ptr FG-FGA 0-0 1-5 2-3 0-0 1-2 2-4 0-0 0-0 0-2 0-0 0-2 0-0 3rd: 6-16 2-3 6-8 n Portorre	0.0% FT-FTA 1-2 3-3 2-2 3-4 7-8 0-0 0-0 1-1 0-0 0-0 0-0 17-20 35.3% 66.7% 75.0% al	Off 0 2 0 1 1 2 0 2 0 1 3 12	1-2 0000 Def 6 3 2 1 3 1 1 2 0 2 1 2 2 1 2 2 1 3 1 1 2 0 2 1 3 1 1 2 2 1 3 1 1 2 2 1 3 1 1 2 2 1 3 1 1 2 1 2 1 2 1 2 1 2 1 2 1 2 1 2 1 2 1 2 1 2 1 2 1 2 1 2 1 2 1 2 1 2 1 2 1 2 1 2 1 2 1 2 1 2 1 2 1 2 1 2 1 2 1 2 1 2 1 2 1 2 1 2 1 2 2 1 2 2 1 2 1 2 1 2 2 1 2 2 1 2 2 1 2 2 1 2 2 2 1 2 2 1 2 2 1 2 2 2 2 2 2 2 2 2 2 2 2 2	ds Tot 6 5 2 2 4 3 1 4 0 3 4 4 0 3 4 3 4 100	PF 0 0 3 1 0 1 1 1 1 1 1 0 1 1 1 1 0 0 1 1 1 0 0 5 8	5 16 8 9 20 10 0 5 0 0 73 Game	1- A 0 2 4 0 1 0 10 10 10 10 10 10 10 1	2 5 TO 1 1 3 3 2 0 0 0 0 1 1 1 1 2 0 0 0 1 1 1 1 2 5 5 5 5 5 5 5 5 5 5 5 5 5 5 5	Blk 1 0 0 1 0 0 0 0 1 0 0 0 1 0 0 5 5 5 5 5 5 5 5 5 5 5 5 5	Stl 3 3 1 2 4 2 0 0 0 0 0 15 R st tak	1,1 Min 23 31 29 20 26 24 8 12 17 10 200 26 24 8 12 17 10 0 200 0 0 200 0 0 200 0 200 200 200

AUBURN -- The Auburn women's basketball team forced a season-high 29 turnovers and turned in their best defensive performance of the season in a 73-46 win over Samford Sunday afternoon at Auburn Arena.

The Tigers (8-1) improved to 5-0 at home and won their 12th straight home non-conference game, and did so in convincing fashion despite shooting below 40 percent for the first time this season.

Senior Janiah McKay scored a game-high 20 points, her second straight game with at least 20 in the scoring column. She also had a team-leading four steals and four assists. Daisa Alexander added 16 points, and Robyn Benton scored 10 off the bench. Unique Thompson was Auburn's leading rebounder with six.

The Tigers shot 39.1 percent, their lowest of the season, but limited Samford (3-8) to a 37-percent day and fewer scoring opportunities. Auburn also took advantage of several opportunities at the free-throw line, hitting 17of-20 (85%) on the day. Auburn turned those 29 Samford turnovers into 30 points. Samford's 46 points were also the fewest allowed by Auburn this season; the Tigers held the Bulldogs to single-digit scoring in each of the first three quarters before a 22-point outburst by Samford in the fourth.

Auburn jumped out to a 9-0 lead, and Samford would pull no closer the rest of the game. The Tigers led 20-8 after one period and 36-17 at halftime after holding the Bulldogs, who rely heavily on the 3-point shot, to just one trey in the first half.

The Tigers led by as many as 32 in the third quarter and took a 56-24 lead to the final period. Samford found its shooting touch in the final 10 minutes, hitting five 3-pointers to cut the final margin to 27.

Natalie Armstrong had a double-double for Samford with 10 points and 16 rebounds. Shauntai Battle was the Bulldogs' leading scorer with 11.

Game 10: Dec. 18, 2018 Auburn 84, Coastal Carolina 78 **Myrtle Beach Convention Center** Myrtle Beach, S.C. Carolinas Challenge Official Basketball Box Score -- Game Totals -- Final Statistics Auburn vs Coastal Carolina 12-18-18 6:15 p.m. at Myrtle Beach (SC) Convention Center Auburn 84 • 9-1 Player Daisa Alexander Emari Jones Unique Thompson Crystal Primm Janiah McKay Robyn Benton Brooke Moore Abigayle Jackson Kiyae' White Erin Howard Natalie Kelly Team TP
 Off Def Tot

 0
 0
 0

 4
 2
 6

 7
 0
 7

 2
 4
 6

 0
 2
 2

 0
 1
 1

 1
 3
 4

 0
 0
 0

 1
 3
 4

 0
 1
 1

 1
 2
 3

 A
 IO
 Bik

 2
 2
 0

 0
 0
 0

 1
 3
 0

 4
 5
 0

 2
 0
 0

 2
 0
 0
 Min 11 37 21 25 33 25 14 9 3 14 8 0 2 5 3 1 4 0 5 1 2 0 3 16 11 14 21 5 5 3 2 4 0 0 3 2 1 1 0 0 1 0 2 1 0 0 1 0 0 0 0 0 0 0 0 2 0 Team
 1
 2
 3

 7-27
 21-27
 17
 19
 36
 23
 84
 11
 15
 0
 28-67 8 200 1st - FG %: 7-20 35.0% 2nd: 7-17 41.2% 3FG %: 2-6 33.3% 3-11 27.3% FT %: 1-1 100.0% 4-4 100.0% 3rd: 8-17 47.1% 2-8 25.0% 6-9 66.7% 4th: 6-13 46.2% 0-2 0.0% 10-13 76.9% Game: 28-67 41.8% Deadball 7-27 25.9% Rebounds 21-27 77.8% 3 Coastal Carolina 78 • 7-2 Total Payer
 Payer
 Player
 DelANDING, Breelyn
 CASH, Forrie
 CASH, Forrie
 CASH, Comp, Jamae
 ROCHE, Catlin
 NISONE, Mery
 MANILTON, Naheria
 VISONE, Mery
 MALTS, Mary
 WILLIANS, Jamie
 MVIS, Alise
 Team G-FGA FT-FTA Off Def Tot
 Sti
 Min

 0
 35

 0
 25

 1
 23

 0
 34

 0
 34

 0
 34

 0
 3

 0
 3

 0
 2

 5
 24

 1
 6

 0
 2

 0
 7

 A
 TO
 Blk

 1
 4
 0

 3
 4
 0

 0
 3
 0

 0
 1
 0

 0
 1
 0

 1
 1
 0

 0
 2
 0

 0
 2
 0

 0
 5
 5

 0
 0
 0

 0
 0
 0

 0
 0
 0

 O-2
 2-3

 0-3
 0-0

 0-0
 0-0

 5-16
 1-2

 0-0
 5-6

 0-0
 0-0

 0-1
 9-13

 0-1
 0-0

 0-1
 0-0

 0-0
 0-0

 0-1
 0-0

 0-0
 0-0
 1-3 0-5 1-1 10-24 0 4 4 0 4 2 4 26 4 17 0 2 0 2 0 0 4 25 0 0 2 0 1 0 6-8 1-1 0-3 0-0 8-12 0-1 0-0 0-1 Team Totals 27-59 5-25 19-26 16 25 41 23 78 10 23 1 7 200 Game: 27-59 45.8% Deadball 5-25 20.0% Rebound: 19-26 73.1% 4 als: Roy Gulbeyan, Meadow Ove nical fouls: Auburn-None. Coasta eet, Esrael Sil arolina-None. Attendance: 2018 CAROLINAS CHALLENGE Score by periods
 1st
 2nd
 3rd
 4th
 Total

 17
 21
 24
 22
 84

 16
 23
 22
 17
 78
 In Off 2nd Fast Points Paint T/O Chance Break Bench AU 32 30 20 6 19 CCU 34 14 20 2 29 astal Carolina Score tied - 7 times.

Last FG - AU 4th-02:50, CCU 4th-00:17. Largest lead - AU by 8 4th-02:32, CCU by 7 2nd-05:34. AU led for 16:50. CCU led for 20:33. Game was tied for 02:30.

MYRTLE BEACH, S.C. -- The Auburn women's basketball team overcame foul trouble and a hot-shooting Coastal Carolina team to earn an 84-78 win Tuesday night in the Carolinas Challenge at the Myrtle Beach Convention Center.

The Tigers (9-1) extended their winning streak to six games, but it was not without anxious moments as Auburn lost two post players to fouls in the fourth quarter and had to overcome the Chanticleers (7-2), who hovered near 50-percent shooting most of the night and had two players score 25-plus.

Janiah McKay led Auburn for the third straight game with 21 points, scoring 15 in the first half and salting the game away in the fourth quarter at the free-throw line. Emari Jones had 16 points, knocking down four 3-pointers, and Crystal Primm had a 14-point night, all coming in the second half.

The Tigers trailed at the half for the first time this season as CCU took a 39-38 lead to the break. The lead changed hands 10 times in a first half that saw Auburn attempt 17 3-pointers while Coastal drove to the basket, drew fouls, and made a living at the free-throw line (13of-16). McKay and Jones combined for 26 of Auburn's 38 points in the half while Thompson, Primm, Jackson and Benton dealt with foul trouble.

The lead changed hands seven more times in the second half with Coastal extending its lead to as many as seven points at 46-39 with 7:51 to play in the third guarter. But the Tigers kept chipping away, and a steal and fast-break layup by Emari Jones just before the buzzer gave Auburn a 62-61 lead after three periods.

Coastal hit a 3-pointer to move back ahead with 8:00 to play, but a layup from Primm and a pair of free throws from Robyn Benton gave the Tigers a 66-64 lead; Auburn would never trail again. With both teams in the bonus and multiple players dealing with foul trouble - Auburn had two players foul out, and Coastal had five players with four fouls when the game ended - free throws were at a premium. Auburn made 10-of-13 attempts in the final period while Coastal was just 4-of-8.

Game 11: Dec. 20, 2018 Auburn 86, North Carolina 81 (OT) **Myrtle Beach Convention Center** Myrtle Beach, S.C. Carolinas Challenge

Official Basketball Box Score -- Game Totals -- Final Statistics Auburn vs North Carolina 12-20-18 6:30 p.m. at Myrtle Beach (SC) Convention Center

Au	burn 86 • 10-1														
			Total	3-Ptr			boun								
**	Player		FG-FGA	FG-FGA	FT-FTA	Off	Def	Tot	PF	TP	A	то	Blk	Stl	Min
00	Daisa Alexander	*	3-12	0-3	0-0	1	4	5	2	6	1	4	0	4	31
05	Emari Jones		3-12	1-8	0-0	3	0	3	0	7	1	2	1	2	38
20	Unique Thompson	*	10-18	0-0	1-3	11	7	18	2	21	1	1	1	3	43
23	Crystal Primm		9-12	0-0	0-0	4	2	6	2	18	0	4	1	4	30
33	Janiah McKay	*	5-18	1-4	10-13	1	3	4	3	21	4	2	0	4	37
01	Robyn Benton		1-5	0-1	0-0	0	0	0	2	2	1	0	0	1	11
02	Brooke Moore		2-5	2-4	0-0	0	0	0	0	6	0	0	0	0	8
03	Erica Sanders		0-0	0-0	2-2	1	2	3	4	2	0	1	0	0	11
04	Abigayle Jackson		0-1	0-0	0-0	0	0	0	2	0	0	1	0	0	2
24	Erin Howard		1-2	1-2	0-0	0	1	1	0	3	0	0	0	2	14
	Team					4	2	6							
	Totals		34-85	5-22	13-18	25	21	46	17	86	8	15	3	20	225
1 47	. FG %: 8,21 38 1% 2nd	: 6-20	30.0%	3rd: 6-17	35.3%	4th	9-14		4.3%	Gam	e: 34	.85	10.0%		Deadball
	3FG %: 2-6 33.3% FT %: 0.0 0.0%	1-5	20.0%	1-7	14.3%		1-3		3.3%		5-	22	22.7%	R	ebounds
			60.0%	0-0	0.0%		2-4		5.0%		13	10	12.2%		2,1
No	rth Carolina 81 • 8-	5													
			Total	3-Ptr			boun								
	Player		FG-FGA	FG-FGA	FT-FTA	Off	Def	Tot	PF	TP	A	то	Blk	Stl	Min
00	BENNETT, Shayla	*	7-12	2-6	3-3	0	3	3	2	19	8	8	0	1	43
01	KOENEN, Taylor		6-11	1-3	0-0	3	3	6	3	13	2	6	1	2	45
04	JONES, Jocelyn	*	0-2	0-0	0-0	1	3	4	2	0	1	2	0	0	16
05	WATTS, Stephanie		6-13	4-9	0-0	2	7	9	4	16	3	5	1	2	45
44	BAILEY, Janelle	*	4-7	0-1	0-0	2	2	4	5	8	0	0	1	0	23
20	CHURCH, Leah		1-2	1-2	2-2	0	0	0	3	5	2	1	0	0	18
22	KEA, Paris		6-12	1-5	3-4	0	4	4	0	16	4	3	0	2	25
30	MURRAY, Jaelynn		2-3	0-0	0-0	0	4	4	1	4	0	2	1	0	10
_	Team					3	3	6							
	Totals		32-62	9-26	8-9	11	29	40	20	81	20	27	4	7	225
1 47	- FG %: 9-15 60.0% 2nd	: 4-10	40.0%	3rd: 7-14	50.0%	4th	8-15		3.3%	Gam	e: 32	62	51.6%		Deadball
	3FG %: 1-4 25.0%	0-2	0.0%	2-6	33.3%		4-8	5	0.0%		9-	26 3	34.6%		ebounds
	FT %: 2-2 100.0%				100.0%		3-4		5.0%		8	.9	58.9%		0
	cials: Eric Brewton, Bruce M Inical fouls: Auburn-None.														
	ndance:	North 4	_arolina-iv	ione.											
	B CAROLINAS CHALLENGE														
_						_									
	re by periods	1st	2nd 3rd		OT Tot		Point	-	In Paint	0 T/		2nd banc		nst	Bench
	um	18	16 13		L7 80		AU		42	3	8	24	1.1	2	13
Nor	th Carolina	21	8 17	23	12 8:	L	NC		26	1	б	13		б	25
Lart	FG - AU OT-00:44. NC OT-0	0-08							c	core t	lad -	7 tim			
Larg	est lead - AU by 11 3rd-05:37	, NC by								ad ch					
AU Ĭ	ad for 29:07. NC led for 12:17	. Game	was tied t	or 03:27.											

MYRTLE BEACH, S.C. -- Janiah McKay and Unique Thompson both scored 21 points, and the Auburn women's basketball team fought back from a late deficit to earn an 86-81 overtime victory over North Carolina Thursday night in the Carolinas Challenge.

Trailing for most of the fourth quarter, Auburn hit their final four shots of the half and forced the extra period when McKay found Robyn Benton for a layup with 10 seconds to play to tie the score at 69-69. The Tigers (10-1) never trailed in overtime, getting nine points and a huge late steal from McKay to win their seventh in a row.

Auburn led by as many as 11 points in the third quarter, but the Tar Heels (8-5) chipped away, including a 7-0 run to end the quarter, to bring the deficit down to one point headed to the fourth. UNC took its first lead of the half with 5:26 to play on a 3-pointer to make it 56-54.

Auburn never led again in regulation, but after a missed UNC free throw led to Benton's lavup with 10 seconds left, the Tigers never trailed in overtime. UNC threatened late, hitting a pair of 3-pointers in the final minute, but McKay sank five free throws over the final 44 seconds to salt away the win.

Thompson had 18 rebounds to go along with her 21 points, picking up her sixth double-double of the season. Crystal Primm – the Duke transfer playing against her former team's archrival - scored a career-high 18 points on 9-of-12 shooting while adding six rebounds and four steals.

Senior Erica Sanders also scored her first two points of the season on a pair of free throws in overtime. She missed the first nine games with an injury but made her presence felt on the defensive end in this game with three rebounds in 11 minutes of action.

Auburn saw its trademark high-intensity defense pay dividends as the Tigers turned 27 North Carolina turnovers into 38 points. None was bigger than a steal by McKay with 47 seconds left that turned into a fast-break layup, plus a foul, to give the Tigers an 80-75 lead.

	Au	Sc		Ce	Elon nter I.C.		4				
Official Basketball E Auburn vs Elon 12/22/18 2 p.m. at			me Tota	als Fi	nal Statis	tics					
Auburn 96 • 11-1											
		Total	3-Ptr		Rebounds						
## Player			FG-FGA				TP		TO Blk	Stl	Min
20 Unique Thompsor	1 f	6-7	0-0	2-2		6 1	14	2	3 0	0	25
Daisa Alexander	9	2-5	1-3	1-2		1 1	6	0	1 0	3	24
os Emari Jones	9	2-4	1-2	0-0		3 2	5	2	1 0	1	22
23 Crystal Primm	q	7-10	0-0	3-3	52	7 2	17	2	1 0	2	2
33 Janiah McKay	9	6-8	1-2	0-0	1 2	3 1	13	4	1 0	1	24
1 Robyn Benton		5-5	5-5	0-0	0 1	1 3	15	2	0 0	2	1
2 Brooke Moore		5-11	4-10	0-0	0 3	3 2	14	3	2 0	1	18
3 Frica Sanders		0-0	0-0	0-0	0 0	0 0	0	0	0 0	0	
Abigavle Jackson		3-4	0-0	0-0	0 1	1 4	6	õ	1 1	ō	1
o Kiyae' White		0-1	0-0	0-0		3 2	ō	0	1 0	ō	
A Frin Howard		2-5	2-4	0-0		7 2	6	3	1 2	ŏ	1
35 Natalie Kelly		0-0	0-0	0-0		ó ő	ő	Ő	0 0	ŏ	
Team		0-0	0-0	0-0	0 2	2	0	0	0 0	"	
Totals		38-60	14-26	6-7		7 20	96	18	12 3	10	20
1st - FG %: 10-16 62.5% 3FG %: 3-7 42.9% FT %: 3-3 100.0% Elon 44 ● 5-6	2nd: 9-17 4-8 3-4	52.9% 50.0% 75.0%	3rd: 8-12 2-4 0-0	66.7% 50.0% 0.0%	4th: 11-15 5-7 0-0	73.3% 71.4% 0.0%	Game	: 38-6 14-2 6-7	0 63.3% 6 53.8% 85.7%		Deadb ebour 1
EION 44 • 5-6		Total	3-Ptr		Rebounds						
							1			and the	
## Player			FG-FGA	FT-FTA			TP		TO BIK	Stl	Mi
D3 Popovic, Anna	f	0-2	0-1	0-0		1 1	0	1	1 0	1	1
2 Maupin, Emily	f	7-10	0-1	0-0		5 0	14	2	2 0	1	2
o Perpignan, Brie	9	0-1	0-1	0-0		1 0	0	1	5 0	1	1
21 Colon, Ariel	9	1-6	0-1	0-0		2 0	2	1	0 0	0	1
22 Mercer, Lexi	g	3-3	2-2	3-4		2 1	11	1	3 0	1	1
Munford, Saadia		0-4	0-2	1-2		0 0	1	2	3 0	1	2
2 Liles, Kayla		0-4	0-1	2-3		2 3	2	0	2 0	2	1
04 Tasman, Duru		0-1	0-0	0-0		0 0	0	0	0 0	0	
13 Powell, Jaylin		1-6	1-1	2-2		1 2	5	0	1 0	0	1
23 Nance, Ariana		0-6	0-3	2-5	1 0	1 0	2	0	3 0	0	2
30 Traore, Tyja		0-1	0-0	0-0		1 1	0	0	0 0	0	
52 Ryan, Micaela		3-5	1-2	0-0	1 0	1 1	7	1	0 0	ō	1
Team					2 2	4					
Totals		15-49	4-15	10-16	10 11 2	1 9	44	9	20 0	7	20
1st - FG %: 3-12 25.0% 3FG %: 2-5 40.0% FT %: 3-4 75.0%	2nd: 3-12 0-5 2-2	25.0% 0.0% 100.0%	3rd: 7-10 2-2 0-0	70.0% 100.0% 0.0%	4th: 2-15 0-3 5-10	13.3% 0.0% 50.0%	Game	15-4 4-15 10-1	26.7%		Deadt ebou
Officials: Tiara Cruse, Mark Technical fouls: Auburn-No Attendance: 368	Besch, Jefone. Elon-N	frey Smit	h								,
Score by periods	1st	2nd 3rd	1 4th	Total		In	Of	¥ -	end B	ist	
Auburn	26	25 18		96	Points	Paint		D Ch	ance Br		Benc 41

Game 12: Dec. 22, 2018

Last FG - AU 4th-00:20, ELON 4th-05:43. Largest lead - AU by 54 4th-00:20, ELON None. All led for 39-08, ELON led for 00:00. Game was tied for 00:52.

ELON, N.C.-- For the second time this month, Auburn set a school record for 3-pointers, cruising to its eighth straight win with a 96-44 victory over Elon Saturday afternoon.

Score tied - 0 times. Lead changed - 0 times

The Tigers (11-1) hit 14 3-pointers, breaking a 20-dayold Auburn record of 13 that was set Dec. 2 vs. Oklahoma. But it wasn't just the longball for Auburn Saturday -Auburn shot a season-best 63.3 percent from the field, including 70 percent in the second half, to pull away early and sprint to a 52-point victory.

Five players finished in double-figures for the Tigers, led by junior Crystal Primm with 17 points, who shared the team lead with seven rebounds. Freshman Robyn Benton hit five 3-pointers to finish with 15 points, while Unique Thompson and Brooke Moore added 14 and Janiah McKay had 13. Freshman Erin Howard also had a career-high seven rebounds to share the team lead.

Eleven of the Tigers' record-setting 14 trevs were made by freshmen - five for Benton, four by Moore and two from Howard. The record-breaker was hit by Howard with 20 seconds to play.

The Tigers completely dominated the first half, taking a 51-19 halftime lead, their largest of the season. Auburn shot 58 percent from the field in the opening 20 minutes, including a 63-percent clip in the first quarter. A 16-6 run over the first 4:42 gave the Tigers an early double-digit lead, and Elon would get no closer the rest of the way. Auburn's defense carried the day in the early-going as the Tigers forced seven first-quarter turnovers, turning those into 15 points.

A comparatively slow third quarter saw the Tigers only increase their lead by two as Elon shot 70 percent in the period, giving Auburn a 69-35 lead. But Auburn hit 11-of-15 shots in the fourth - 5-of-7 on 3-pointers - and outscored the Phoenix 27-9 to finish off the 52-point win, Auburn's largest margin of victory of the Coach Flo era.

The Tigers out-rebounded Elon 37-21 and scored 27 points off 20 Phoenix turnovers. Auburn also got a season-high 41 points off its bench, which played the majority of the fourth quarter. In addition to the 14 3-pointers, Auburn scored 40 points in the paint.

Game 13: Dec. 29, 2018 Auburn 83, Alabama State 50 Auburn Arena Auburn, Ala.

	/29/18 12:00 pm at A														
Ala	abama State 50 • 1-10)													
			Total	3-Ptr			ound							1	
88	Player			FG-FGA				Tot	PF	TP		TO		Stl	Min
00	Emmanuel, Ayana	f	2-5	2-3	4-4	0	2	2	2	10	2	4	0	1	20
05	Nelson, Aliyah	f	0-4	0-0	0-0	2	0	2	3	0	0	1	0	0	16
21	Ward, Shmya	f	5-12	0-0	2-3	3	7	10	1	12	0	5	0	0	31
02	Smith, Amani	9	0-0	0-0	0-0	0	0	0	2	0	0	4	0	0	8
03	Crawford, Jayla	g	1-6	1-3	3-4	1	2	3	3	6	1	2	0	0	16
01	Rudolph, Tyeisha		1-4	0-1	0-0	0	5	5	1	2	0	2	0	0	15
10	Lee, Courtney		1-3	0-2	0-0	0	1	1	4	2	3	2	0	1	23
15	Berry, Kaeani		1-3	0-0	2-2	0	0	0	2	4	0	0	0	0	7
22	Aikerson, Taylor		2-4	1-3	3-3	0	2	2	1	8	1	2	0	0	15
23	Gipson, Areleatha		1-3	1-2	2-2	0	0	0	3		1	0	0	0	18
35	Clark, Zomoria		0-1	0-0	1-2	2	3	5	4	1	1	1	0	0	20
54	Calhoun, Tatyana		0-2	0-0	0-0	1	1	2	2	0	0	1	1	0	11
	Team		14-47	5-14	17-20	12	3 26	6 38		50	9	24	1	_	200
1st	- FG %: 2-15 13.3% 2nd: 4 3FG %: 1-3 33.3%	4-10 2-6 5-5	40.0% 33.3% 100.0%	3rd: 1-7 0-2 7-10	14.3% 0.0% 70.0%		7-15 2-3 5-5	46	1.7% 1.7%		: 14- 5-1	47 2	- 9.8% 5.7%		beadb ebour 2.1
Au	burn 83 • 12-1		Total	2 Dtr		Roh		de							
	Player			3-Ptr FG-FGA		Off I		Tot	PF	TP		то		Stl	
<i>a a</i> 20	Player Unique Thompson	f	FG-FGA 2-3	FG-FGA 0-0	2-2	Off I	Def 4	Tot 8	2	6	2	1	3	3	20
## 20 00	Player Unique Thompson Daisa Alexander	9	FG-FGA 2-3 3-9	FG-FGA 0-0 2-5	2-2 1-3	0ff 1 4 0	Def 4	Tot 8	2 0	6 9	2 0	1	3 1	3 2	20 19
20 00 05	Player Unique Thompson Daisa Alexander Emari Jones	9	FG-FGA 2-3 3-9 0-1	FG-FGA 0-0 2-5 0-1	2-2 1-3 0-0	0ff 4 0 1	0 0 0 0 0 0 0 0 0 0 0 0 0 0 0 0 0 0 0	Tot 8 1	2 0 0	6 9 0	2 0 0	1 0 1	3 1 0	3 2 0	20 19 2
20 00 05 23	Player Unique Thompson Daisa Alexander Emari Jones Crystal Primm	9 9 9	FG-FGA 2-3 3-9 0-1 3-4	FG-FGA 0-0 2-5 0-1 0-0	2-2 1-3 0-0 6-8	0ff 4 0 1 2	Def 4 1 0 2	Tot 8 1 1 4	2 0 0 1	6 9 0 12	2 0 0 2	1 0 1	3 1 0 0	3 2 0 3	20 19 24
20 00 05 23 33	Player Unique Thompson Daisa Alexander Emari Jones Crystal Primm Janiah McKay	9	FG-FGA 2-3 3-9 0-1 3-4 0-6	FG-FGA 0-0 2-5 0-1 0-0 0-0	2-2 1-3 0-0 6-8 7-7	0ff 1 4 0 1 2 0	Def 4 1 0 2 1	Tot 8 1 1 4 1	2 0 0 1 2	6 9 0 12 7	2 0 0 2 3	1 0 1 1 0	3 1 0 0	3 2 0 3 2	20 19 24 18
20 00 05 23 33 01	Player Unique Thompson Daisa Alexander Emari Jones Crystal Primm	9 9 9	FG-FGA 2-3 3-9 0-1 3-4	FG-FGA 0-0 2-5 0-1 0-0	2-2 1-3 0-0 6-8	0ff 4 0 1 2	Def 4 1 0 2	Tot 8 1 1 4	2 0 0 1	6 9 0 12	2 0 0 2	1 0 1	3 1 0 0	3 2 0 3	20 19 24 18 22
20 00 05 23 33 01 02	Player Unique Thompson Daisa Alexander Emari Jones Crystal Primm Janiah McKay Robyn Benton Brooke Moore	9 9 9	FG-FGA 2-3 3-9 0-1 3-4 0-6 3-10 6-15	FG-FGA 0-0 2-5 0-1 0-0 0-0 2-7 5-13	2-2 1-3 0-0 6-8 7-7 3-4 6-6	0ff 1 4 0 1 2 0 1 0	Def 4 1 0 2 1 1 1	Tot 8 1 1 4 1 2 1	2 0 1 2 1 1	6 9 12 7 11 23	2 0 2 3 0 2	1 1 1 0 0 0	3 1 0 0 0 0 0	3 2 0 3 2 0 1	20 19 24 18 22 23
20 00 05 23 33 01 02 03	Player Unique Thompson Daisa Alexander Emari Jones Crystal Primm Janiah McKay Robyn Benton Brooke Moore Erica Sanders	9 9 9	FG-FGA 2-3 3-9 0-1 3-4 0-6 3-10	FG-FGA 0-0 2-5 0-1 0-0 0-0 2-7	2-2 1-3 0-0 6-8 7-7 3-4	Off 1 4 0 1 2 0 1	Def 4 1 0 2 1 1	Tot 8 1 1 4 1 2 1 6	2 0 1 2 1	6 9 0 12 7 11	2 0 2 3 0	1 0 1 1 0 0	3 1 0 0 0 0	3 2 0 3 2 0	20 19 24 18 22 23 11
20 20 00 05 23 33 01 02 03 04	Player Unique Thompson Daisa Alexander Emari Jones Crystal Primm Janiah McKay Robyn Benton Brooke Moore Erica Sanders Abigayle Jackson	9 9 9	FG-FGA 2-3 3-9 0-1 3-4 0-6 3-10 6-15 0-0	FG-FGA 0-0 2-5 0-1 0-0 0-0 2-7 5-13 0-0 0-0	2-2 1-3 0-0 6-8 7-7 3-4 6-6 0-0	Off 1 4 0 1 2 0 1 0 4	Def 4 1 0 2 1 1 1 2	Tot 8 1 1 4 1 2 1	2 0 1 2 1 1 1	6 9 12 7 11 23 0	2 0 2 3 0 2 1	1 1 1 0 0 0 1	3 1 0 0 0 0 0 0 0	3 2 0 3 2 0 1 3	20 19 24 18 22 23 11 13
20 20 00 05 23 33 01 02 03 04 10	Player Unique Thompson Daisa Alexander Emari Jones Crystal Primm Janiah McKay Robyn Benton Brooke Moore Erica Sanders	9 9 9	FG-FGA 2-3 3-9 0-1 3-4 0-6 3-10 6-15 0-0 2-5	FG-FGA 0-0 2-5 0-1 0-0 0-0 2-7 5-13 0-0	2-2 1-3 0-0 6-8 7-7 3-4 6-6 0-0 1-1	Off 1 4 0 1 2 0 1 0 1 0 4 1	Def 4 1 0 2 1 1 1 2 2 2	Tot 8 1 1 4 1 2 1 6 3	2 0 1 2 1 1 1 4	6 9 12 7 11 23 0 5	2 0 2 3 0 2 1 0	1 0 1 1 0 0 0 1 0	3 1 0 0 0 0 0 0 0 2	3 2 0 3 2 0 1 3 1	20 19 24 18 22 23 11 13 11
20 20 00 05 23 33 01 02 03 04 10 24	Player Unique Thompson Daisa Alexander Emari Jones Crystal Primm Janiah McKay Robyn Benton Brooke Moore Erica Sanders Abigayle Jackson Kiyae' White	9 9 9	FG-FGA 2-3 3-9 0-1 3-4 0-6 3-10 6-15 0-0 2-5 1-4	FG-FGA 0-0 2-5 0-1 0-0 0-0 2-7 5-13 0-0 0-0 0-0 0-0	2-2 1-3 0-0 6-8 7-7 3-4 6-6 0-0 1-1 2-3	Off 1 4 0 1 2 0 1 0 4 1 3	Def 4 1 0 2 1 1 1 2 2 1 2 1	Tot 8 1 4 1 2 1 6 3 4	2 0 1 2 1 1 1 4 2	6 9 0 12 7 11 23 0 5 4	2 0 2 3 0 2 1 0 0	1 0 1 0 0 0 1 0 0 0	3 1 0 0 0 0 0 0 2 0	3 2 0 3 2 0 1 3 1 0	20 19 24 18 22 23 11 13 11 29
20 20 00 05 23 33 01 02 03 04 10 24	Player Unique Thompson Daisa Alexander Emari Jones Crystal Primm Janiah McKay Robyn Benton Brooke Moore Erica Sanders Abigayle Jackson Kiyae' White Erin Howard	9 9 9	FG-FGA 2-3 3-9 0-1 3-4 0-6 3-10 6-15 0-0 2-5 1-4 2-13	FG-FGA 0-0 2-5 0-1 0-0 0-0 2-7 5-13 0-0 0-0 0-0 0-0 1-9	2-2 1-3 0-0 6-8 7-7 3-4 6-6 0-0 1-1 2-3 0-0	Off 1 4 0 1 2 0 1 0 4 1 3 2	Def 4 1 0 2 1 1 1 2 2 1 5	Tot 8 1 1 4 1 2 1 6 3 4 7	2 0 1 2 1 1 1 4 2 3	6 9 0 12 7 11 23 0 5 4 5	2 0 2 3 0 2 1 0 0 2	1 0 1 1 0 0 0 1 0 0 1 0 1 0	3 1 0 0 0 0 0 2 0 2 0 2	3 2 0 3 2 0 1 3 1 0 2	20 19 24 18 22 23 11 13 11 29
20 20 00 05 23 33 01 02 03 04 10 24	Player Unique Thompson Daisa Alexander Emari Jones Crystal Primm Janiah McKay Robyn Benton Brooke Moore Erica Sanders Abigayle Jackson Kiyael White Erin Howard Natalie Kelly	9 9 9	FG-FGA 2-3 3-9 0-1 3-4 0-6 3-10 6-15 0-0 2-5 1-4 2-13	FG-FGA 0-0 2-5 0-1 0-0 0-0 2-7 5-13 0-0 0-0 0-0 0-0 1-9	2-2 1-3 0-0 6-8 7-7 3-4 6-6 0-0 1-1 2-3 0-0 1-2	Off 1 4 0 1 2 0 1 0 4 1 3 2 3 0	Def 4 1 0 2 1 1 1 2 2 1 5 0 1	Tot 8 1 1 4 1 2 1 6 3 4 7 3	2 0 1 2 1 1 4 2 3 1	6 9 0 12 7 11 23 0 5 4 5	2 0 2 3 0 2 1 0 0 2	1 0 1 1 0 0 0 1 0 0 1 0 1 0	3 1 0 0 0 0 0 2 0 2 0 2	3 2 0 3 2 0 1 3 1 0 2	20 19 24 18 22 23 11 13 11 29 8
20 00 05 23 33 01 02 03 04 10 24 35	Player Unique Thompson Daisa Alexander Emari Jones Crystal Primm Janiah McKay Robyn Benton Broake Moore Broake Broake Broake Broake Broake Broake Broake Broake Broake Broake Broake Broake Broake Broake Broake Broake Broake Broake Broake Broake Broake Broake Broake Broake Broake Broake Broake Broake Broake Broake Broake Broake Broake Broake Broake Broake Broake Broake Broake Broake Broake Broake Broake Broake Broake Broake Broake Broake Broake Broake Broake Broake Broake Broake Broake Broake Broake Broake Broake Broake Broake Broake Broake Broake Broake Broake Broake Broake Broake Broake Broake Broake Broake Broake Broake Broake Broake Broake Broake Broake Broake Broake Broake Broake Broake Broake Broake Broake Broake Broake Broake Broake Broake Broake Broake Broake Broake Broake Broake Broake Broake Broake Broake Broake Broake Broake Broake Broake Broake Broake Broake Broake Broake Broake Broake Broake Broake Broake Broake Broake Broake Broake Broake Broake Broake Broake Broake Broake Broake Bro	9 9 9 9 9	FG-FGA 2-3 3-9 0-1 3-4 0-6 3-10 6-15 0-0 2-5 1-4 2-13 0-0 22-70 41.2%	FG-FGA 0-0 2-5 0-1 0-0 2-7 5-13 0-0 0-0 2-7 5-13 0-0 0-0 0-0 1-9 0-0 10-35 3rt: 6-21 3rt: 6-21 3rt: 6-21	2-2 1-3 0-0 6-8 7-7 3-4 6-6 0-0 1-1 2-3 0-0 1-2 29-36 28.6%	Off 1 4 0 1 2 0 1 0 4 1 3 2 3 0	Def 4 1 0 2 1 1 1 2 1 1 2 1 5 0 1 21 6-17 3-8	Tot 8 1 1 4 1 2 1 6 3 4 7 3 1 4 2 3 3	2 0 1 2 1 1 1 4 2 3 1 1 8 3%	6 9 0 12 7 11 23 0 5 4 5 1 83	2 0 2 3 0 2 1 0 0 2 1 0 0 2 1 0 0 2 1 1 0 0 2 1 1 0 0 2 1 1 0 0 2 1 1 0 0 2 1 1 0 0 2 1 1 0 0 2 1 1 0 0 2 1 1 0 0 0 2 1 1 0 0 0 2 1 1 0 0 0 2 1 1 0 0 0 0	1 0 1 1 0 0 0 1 1 0 0 0 1 1 1 0 0 0 1 1 1 0 0 0 1 1 1 1 0 0 0 1 1 1 1 0 0 0 0 1 0 0 0 0 1 0 1 0 0 0 0 1 0 0 0 0 0 0 0 0 0 0 0 0 0 0 0 0 0 0 0 0	3 1 0 0 0 0 0 0 2 0 2 1 1 9	3 2 0 3 2 0 1 3 1 0 2 0 1 7 17	20 19 24 18 22 23 11 13 11 29 8 200
20 00 05 23 33 01 02 03 04 10 24 35	Player Unique Thompson Daisa Alexander Emari Jones Crystal Primm Janiah McKay Robyn Benton Broake Moore Broake Broake Broake Broake Broake Broake Broake Broake Broake Broake Broake Broake Broake Broake Broake Broake Broake Broake Broake Broake Broake Broake Broake Broake Broake Broake Broake Broake Broake Broake Broake Broake Broake Broake Broake Broake Broake Broake Broake Broake Broake Broake Broake Broake Broake Broake Broake Broake Broake Broake Broake Broake Broake Broake Broake Broake Broake Broake Broake Broake Broake Broake Broake Broake Broake Broake Broake Broake Broake Broake Broake Broake Broake Broake Broake Broake Broake Broake Broake Broake Broake Broake Broake Broake Broake Broake Broake Broake Broake Broake Broake Broake Broake Broake Broake Broake Broake Broake Broake Broake Broake Broake Broake Broake Broake Broake Broake Broake Broake Broake Broake Broake Broake Broake Broake Broake Broake Broake Broake Broake Broake Broake Broake Broake Broake Broake Broake Broake Broake Bro	9 9 9 9 9 9 9 9 9 9 9 9 9 9 9 9 9 9 9	FG-FGA 2-3 3-9 0-1 3-4 0-6 3-10 6-15 0-0 2-5 1-4 2-13 0-0 22-70 41.2% 27.3% 87.5% Frank Ste	FG-FGA 0-0 2-5 0-1 0-0 2-7 5-13 0-0 0-0 2-7 5-13 0-0 0-0 1-9 0-0 10-35 3rd: 6-21 3-10 3-10 7-9 9	2-2 1-3 0-0 6-8 7-7 3-4 6-6 0-0 1-1 2-3 0-0 1-2 29-36 28.6% 30.0% 77.8%	Off 1 4 0 1 2 0 1 0 4 1 3 2 3 0 21	Def 4 1 0 2 1 1 1 1 2 2 1 5 0 1 21 6-17 6-17	Tot 8 1 1 4 1 2 1 6 3 4 7 3 1 4 2 3 3	2 0 1 2 1 1 1 4 2 3 1 1 8	6 9 0 12 7 11 23 0 5 4 5 1 83	2 0 2 3 0 2 1 0 0 2 0 2 0 1 2 0 0 2 1 0 0 2 3 1 0 2 1 1 0 0 2 3 1 0 2 2 3 1 0 2 2 3 0 0 2 2 3 0 0 2 2 3 0 0 2 2 3 0 0 2 2 3 0 0 2 2 3 0 0 2 2 3 0 0 2 2 3 0 0 2 2 3 0 0 2 2 3 0 0 2 2 3 0 0 2 2 3 0 0 2 2 3 0 0 2 2 3 0 0 2 2 3 0 0 2 2 3 0 0 2 2 3 0 0 2 2 3 0 0 2 2 3 0 0 2 2 3 0 0 2 2 3 0 0 2 2 3 0 0 2 2 3 0 0 2 2 2 3 0 0 2 2 2 3 0 0 2 2 2 3 0 0 2 2 3 0 0 2 2 2 3 0 0 2 2 2 2	1 0 1 1 0 0 0 1 1 0 0 0 1 1 1 0 0 0 1 1 1 0 0 0 1 1 1 1 0 0 0 1 1 1 1 0 0 0 0 1 0 0 0 0 1 0 1 0 0 0 0 1 0 0 0 0 0 0 0 0 0 0 0 0 0 0 0 0 0 0 0 0	3 1 0 0 0 0 0 2 0 2 1 9	3 2 0 3 2 0 1 3 1 0 2 0 1 7 17	20 19 24 18 22 23 11 13 11 29 8 200
20 00 05 23 33 01 02 03 04 10 24 35 1st Cecl Atte	Player Unique Thompson Daisa Alexander Emari Jones Chanab McKay Annah McKay Robyn Benton Brocke Moore Erica Sanders Abigayie Jackson Kiyae' White Team Natalie Kelly Team Totals Jak: Tin Napier, Carla Founi Jak: Tin Napier, Carla Founi Jak: 108 Team State/	7-17 3-11 7-8 tain, lark,	FG-FGA 2-3 3-9 0-1 3-4 0-6 3-10 6-15 0-0 2-13 0-0 2-13 0-0 22-70 41.2% 87.5% Frank Ste Zomoria. 2nd 2nd	FG-FGA 0-0 2-5 0-1 0-0 2-5 0-1 0-0 2-7 5-13 0-0 2-7 5-13 0-0 2-7 3-0 0-0 10-35 3rd: 6-21 3-10 3-10 3-10 3-10 3-10 3-10 3-10 3-10 3-10 3-10 3-10 3-10 3-10 3-10 3-10 3-10 3-10 3-10 3-10 3-10 3-10 3-10 3-10 3-10 3-10 3-10 3-10 3-10 3-10 3-10 <	2-2 1-3 0-0 6-8 7-7 3-4 6-6 0-0 1-1 2-3 0-0 1-2 29-36 28.6% 30.0% 77.8% lone.	Off 4 4 0 1 2 0 1 0 4 1 3 2 3 0 21 4th:	Def 4 1 0 2 1 1 1 2 2 1 1 2 1 5 0 1 21 5 0 1 2 1 5 0 1 2 1 5 0 1 1 5 0 1 1 5 0 1 1 5 0 1 1 1 1 1 1 1 1 1 1 1 1 1	Tot 8 1 4 1 2 1 6 3 4 7 3 1 42 33 8	2 0 1 2 1 1 1 1 4 4 2 3 1 1 1 8 3.3% 5.5% 6.8%	6 9 0 12 7 11 23 0 5 4 5 1 83 6am	2 0 2 3 0 2 1 0 0 2 0 0 2 0 1 2 0 0 2 0 1 0 0 2 0 0 2 0 1 0 0 2 1 0 0 2 1 0 0 2 1 0 0 2 1 0 0 2 1 0 0 2 1 0 0 2 1 0 0 0 2 0 0 2 1 0 0 2 1 0 0 0 2 1 0 0 0 2 0 0 0 2 0 0 0 2 0 0 0 0	1 0 1 0 0 0 1 1 1 6 70 3 2 35 2 36 8 2 2nd	3 1 0 0 0 0 0 2 0 2 1 1 4% 56% 56%	3 2 0 3 2 0 1 3 1 0 2 0 17 IF R	200 19 24 18 22 23 11 13 11 29 8 200 Deadbis ebour 7,1
20 00 05 23 33 01 02 03 04 10 24 35 1st Coffic Feel Atte	Player Unique Thompson Daisa Alexander Emari Jones Crystal Primm Janiah McKay Robyn Berton Erica Sanders Abigayle Jackson Kiyae' White Erica Sanders Abigayle Jackson Kiyae' White Erin Howard Natalie Kelly Team Totals Jackson 2005 Jackson 2	9 9 9 9 9 9 9 9 9 9 9 9 9 9 9 9 9 9 9	FG-FGA 2-3 3-9 0-1 3-4 0-6 3-10 6-15 0-0 2-5 1-4 2-13 0-0 22-70 41.2% 87.5% 87.5% 87.5% Frank Ste Zomoria.	FG-FGA 0-0 2-5 0-0 2-5 0-0 2-7 0-0 2-7 5-13 0-0 2-7 5-13 0-0 0-0 0-10 0-0 0-0 10-35 3rd: 6-21 3-10 7-9 oratore Auburn-P 4th 21	2-2 1-3 0-0 6-8 7-7 3-4 6-6 0-0 1-1 2-3 0-0 1-2 29-36 28.6% 30.0% 77.8% lone.	Off 4 0 1 2 0 1 1 0 4 1 3 2 3 0 21 4th:	Def 4 1 0 2 1 1 1 2 1 1 2 1 5 0 1 21 6-17 3-8	Tot 8 1 1 4 1 2 1 6 3 4 7 3 1 4 2 3 3 1 4 2 8 3 3 1 8 3 3 1 8 3 4 7 8 3 1 1 4 2 8 1 1 4 1 8 1 1 8 1 1 4 1 8 1 1 8 1 1 8 1 1 8 1 1 8 1 1 8 1 1 8 1 1 8 1 1 8 1 1 8 1 1 8 1 1 8 1 1 8 1 8 1 1 8 1 8 1 1 8 1 8 1 1 8 1 8 1 8 1 8 1 8 1 8 1 8 1 8 1 8 1 8 1 8 1 8 1 8 1 8 1 8 1 8 1 8 1 8 1 8 1 8 1 8 1 8 1 8 1 8 1 8 1 8 1 8 1 8 1 8 1 8 1 8 1 8 1 8 1 8 1 8 1 8 1 8 1 8 1 8 1 8 1 8 1 8 1 8 1 8 1 8 1 8 1 8 1 8 1 8 1 8 1 8 1 8 1 8 1 8 1 8 1 8 1 8 1 8 1 8 1 8 1 8 1 8 1 8 1 8 1 8 1 8 1 8 1 8 1 8 1 8 1 8 1 8 1 8 1 8 1 1 8 1 8 1 8 1 8 1 8 1 8 1 8 1 8 1 8 1 8 1 8 1 8 1 8 1 8 1 8 1 8 1 8 1 8 1 8 1 8 1 8 1 8 1 8 1 8 1 8 1 8 1 8 1 8 1 8 1 8 1 8 1 8 1 8 1 8 1 8 1 8 1 8 1 8 1 8 1 8 1 8 1 8 1 8 1 8 1 8 1 8 1 8 1 8 1 8 1 8 1 8 1 8 1 8 1 8 1 8 1 8 1 8 1 8 1 8 1 8 1 8 1 8 1 8 1 8 1 8 1 8 1 8 1 8 1 8 1 8 1 8 1 1 8 1 8 1 8 1 8 1 8 1 8 1 8 1 8 1 8 1 8 1 8 1 8 1 8 1 8 1 8 1 8 1 8 1 8 1 8 1 8 1 8 1 8 1 8 1 8 1 8 1 8 1 8 1 8 1 8 1 8 1 8 1 8 1 8 1 8 1 8 1 8 1 8 1 8 1 8 1 8 1 8 1 8 1 8 1 8 1 8 1 8 1 8 1 8 1 8 1 8 1 8 1 8 1 8 1 8 1 8 1 8 1 8 1 8 1 8 1 8 1 8 1 8 1 8 1 8 1 8 1 8 1 8 1 8 1 8 1 8 1 8 1 8 1 8 1 8 1 8 1 8 1 8 1 8 1 8 1 8 1 8 1 8 1 8 1 8 1 8 1 8 1 8 1 8 1 8 1 8 1 8 1 8 1 8 1 8 1 8 1 8 1 8 1 8 1 8 1 8 1 8 1 8 1 8 1 8 1 8 1 8 1 8 1 8 1 8 1 8 1 8 1 8 1 8 1 8 1 8 1 8 1 8 1 8 1 8 1 8 1 8 1 8 1 8 1 8 1 8 1 8 1 8 1 8 1 8 1 8 1 8 1 8 1 8 1 8 1 8 1 8 1 8 1 8 1 8 1 8 1 8 1 8 1 8 1 8 1 8 1 8 1 8 1 8 1 8 1 8 1 8 1 8 1 8 1 8 1 8 1 8 1 8 1 8 1 8 1 8 1 8 1 8 1 8 1 8 1 8 1 8 1 8 8 8 8 8 8 8 8 8 8 8 8 8 8 8 8 8 8 8 8	2 0 1 2 1 1 1 4 2 3 1 1 8 5.3% 5.5% 8.8%	6 9 0 12 7 11 23 0 5 4 5 1 83 Game	2 0 2 3 0 2 1 0 0 2 0 0 2 0 0 2 1 0 0 2 2 0 0 2 2 0 0 2 2 1 0 0 2 2 1 0 0 2 2 1 0 0 2 2 0 0 0 2 2 0 0 0 2 0 0 2 0 0 0 2 0 0 0 2 0 0 0 2 0 0 0 0 0 0 0 0 0 0 0 0 0 0 0 0 0 0 0 0	1 0 1 1 0 0 0 1 1 0 0 0 1 1 1 0 0 0 1 1 0 0 0 1 1 0 0 0 0 1 1	3 1 0 0 0 0 0 2 0 2 1 1 4% 56% 56%	3 2 0 3 2 0 1 3 1 0 2 0 17 t R st ak	Min 200 19 2 24 18 22 23 11 11 29 8 200 Deadba eboun 7,1

AUBURN -- Freshman Brooke Moore scored a career-high 23 points, and the Auburn women's basketball team pulled away early and cruised to an 83-50 victory over Alabama State to close out non-conference play Saturday at Auburn Arena.

The Tigers (12-1), who entered Saturday's game at No. 20 in the latest NCAA RPI with a pair of top-50 wins, will enter SEC play on a nine-game winning streak, their longest since 2012-13. Auburn also finished off a perfect month of December for the second straight season.

Despite shooting a season-low 31.4 percent from the field, the Tigers hit 10 3-pointers and found other ways to score, going 29-of-36 (80.6%) at the free-throw line. It marked the most free throws made in a game by Auburn since 2008.

Moore's 23 points - the most by an Auburn player this season - came on five 3-point field goals, one two-pointer and six free throws. Crystal Primm added 12 points. and Robyn Benton scored 11 off the bench. Unique Thompson pulled down a team-leading eight rebounds despite playing just 20 minutes. Freshman Erin Howard tied a career-high with seven rebounds for the second straight game.

Auburn scored 34 points off 24 Alabama State turnovers and got 49 points from the bench, which played its most minutes of the season. The Tigers out-rebounded ASU 42-38 and had 17 steals - three apiece from Thompson, Primm and Erica Sanders.

For the second straight game, Auburn never trailed. The Tigers jumped out to a quick 8-0 lead and led 13-5 at the end of one quarter. That turned into a 37-20 halftime lead after a half-court heave from Moore beat the buzzer.

Auburn would outscore the Hornets 22-9 in the third quarter to take a 59-29 lead to the final period. The Tigers would then empty the bench in the fourth, getting double-digit minutes from six of seven bench players.

Game 14: Jan. 3, 2019 #10 Tennessee 78, Auburn 69 Auburn Arena Auburn, Ala.

Official Basketball Box Score -- Game Totals -- Final Statistics Tennessee vs Auburn 01/03/19 6:00 p.m. at Auburn Arena -- Auburn, Ala. A Tennessee 78 • 12-1, 1-0 SEC Player
 Jackson,Merne
 Jackson,Merne
 Green,Cheridene
 Davis,Rennia
 Westbrook,Evina
 Golins,Mimi
 Kushkituah,Kasiyahna
 Burrell,Rae
 Massengill,Jazmine
 Team $\begin{array}{c|ccccc} A & TO & Blk & Stl & Min \\ \hline 1 & 5 & 0 & 0 & 39 \\ 1 & 2 & 0 & 3 & 25 \\ 3 & 6 & 1 & 2 & 37 \\ 6 & 2 & 0 & 1 & 33 \\ 7 & 3 & 2 & 1 & 26 \\ 0 & 0 & 0 & 0 & 3 \\ 0 & 2 & 1 & 1 & 15 \\ 0 & 1 & 0 & 0 & 2 \\ 0 & 2 & 0 & 1 & 20 \end{array}$ Team 27-50 7-15 17-23 11 32 43 18 78 18 23 4 9 200 1st FG %: 7-14 50.0% 2nd: 5-11 45.5% 3rd: 9-14 64.3% 4th: 6-11 54.5% 3FG %: 1-5 20.0% 3-4 75.0% 3-5 60.0% 0-1 0.0% FT %: 2-4 50.0% 5-5 100.0% 2-2 100.0% 8-12 65.7% Game: 27-50 54.0% Deadball 7-15 46.7% Rebounds 17-23 73.9% 4,1 Auburn 69 • 12-2, 0-1 SEC
 Rebounds

 -FTA
 Off Def Tot

 -4
 7
 5

 -6
 3
 1

 -6
 3
 2

 -6
 3
 2

 -6
 1
 0
 1

 -0
 0
 1
 1

 -0
 1
 1
 2

 -0
 0
 1
 1

 -0
 0
 1
 1

 -0
 0
 1
 1
 20 Thompson,Unique 24 Howard,Erin 0 Alexander,Daisa 23 Primm,Crystal 23 McKay,Janiah 01 Benton,Robyn 02 Moore,Brooke 03 Sanders,Erica 04 Jackson,Abiqayle Team
 PF
 TP

 2
 19

 3
 11

 4
 13

 4
 16

 2
 10

 0
 0

 0
 0

 3
 0

 0
 0
 FT-FTA 3-4 0-0 3-4 4-6 5-6 0-0 0-0 0-0 0-0 0-0 G-FG 0-0 3-7 2-8 0-0 1-3 0-1 0-3 0-0 0-0 0-0 2 1 3 1 2 0 0 0 0 0 0 4-8 4-17 6-10 2-11 0-3 0-4 0-1 0-1

36 33 31 30 8 11 14 4 1 0 1 24-70 6-22 15-20 16 13 29 18 69 10 11 2 9 200 Team 2nd: 5-19 26.3% 3rd: 4-14 28.6% 1-5 20.0% 2-7 28.6% 6-8 75.0% 5-6 83.3% 1st - FG %: 7-17 41.2% 3FG %: 1-3 33.3% FT %: 3-4 75.0% 4th: 8-20 40.0% 2-7 28.6% 1-2 50.0% Game: 24-70 34.3% Deadball 6-22 27.3% Rebounds 15-20 75.0% 2.1 Officials: Scott Yarbrough, Angelica Suffren, Julie Kron Technical fouls: Tennessee-None. Auburn-None. Attendance: 2204 Score by periods
 1st
 2nd
 3rd
 4th
 Total

 17
 18
 23
 20
 78

 18
 17
 15
 19
 69
 0ff 2nd Fast T/O Chance Break Bench 13 14 12 3 20 19 2 0 In Points Paint UT 32 All 34 Last FG - UT 4th-02:33, AU 4th-01:01. Largest lead - UT by 9 4th-00:09, AU by 3 1st-09:14. UT led for 27:36. AU led for 06:23. Game was tied for 06:01.

AUBURN -- Auburn sophomore Unique Thompson picked up her seventh double-double of the season, but the Tigers came up short in a 78-69 loss to No. 10 Tennessee Thursday night in the SEC opener for both teams at Auburn Arena.

The Tigers (12-2, 0-1 SEC) had trouble getting shots to fall, despite having 20 more attempts from the floor than the Lady Vols (12-1, 1-0). Meanwhile, Tennessee shot 54 percent from the field and pulled away late to secure the win.

Thompson finished with 19 points and 12 rebounds along with two assists, two steals and a block in 36 minutes of action. All five Auburn starters scored in double figures. Crystal Primm had 16 points, Daisa Alexander added 13, and Janiah McKay had 10.

Freshman Erin Howard, making her first career start in place of injured senior Emari Jones, scored a career-high 11 points, including three 3-pointers, to go along with four rebounds.

Auburn forced Tennessee into 23 turnovers but was only able to convert those into 20 points. Neither bench was effective - Auburn's bench was held scoreless while the Lady Vols got just three points from their reserves. The Lady Vols also outrebounded Auburn 43-29.

Tennessee went on a 9-3 run over the last four minutes of the third quarter to take a 58-50 lead into the fourth. But Auburn answered quickly with back-to-back 3-pointers from Howard in less than a minute to cut the lead to two and force a quick UT timeout. The Lady Vols would push their lead back to five points, but a 6-0 run with a pair of baskets from Primm gave Auburn a 62-61 lead with 5:41 to play. From there, though, Tennessee would never trail again, going on a 9-2 run over the next three minutes.

Auburn shot 34.3 percent from the field, the second-lowest percentage of the season, while Tennessee hit 54 percent of its shots, including a 7-for-15 (46.7%) clip from 3-point range.

Tennessee's Meme Jackson led all scorers with 27 points, including a 5-for-8 night from beyond the 3-point arc. Rennia Davis added 23 points and 14 rebounds.

Auburn vs. Texas A&M | Jan. 24, 2019 Game 19 |

Game 15: Jan. 6, 2019 Auburn 64, Florida 56 Stephen C. O'Connell Center Gainesville, Fla.

Official Basketball Box Score -- Game Totals -- Final Statistics Auburn vs Florida 1/6/2019 1 p.m. at Exactech Arena at O'Connell Center Auburn 64 • 13-2 1-1

Au	burn 64 • 13-2, 1-1														
			Total	3-Ptr			oun								
	Player		FG-FGA	FG-FGA	FT-FTA	Off	Def	Tot	PF	TP	A	то	Blk	Stl	Min
00	Daisa Alexander	f	8-15	3-7	3-5	0	2	2	2	22	0	2	0	5	35
20	Unique Thompson	f	4-6	0-0	0-0	3	6	9	2	8	1	5	0	2	31
24	Erin Howard	f	1-3	1-3	0-0	0	5	5	1	3	2	0	1	0	31
23	Crystal Primm	a	3-8	0-0	3-4	1	6	7	4	9	0	3	0	0	33
33	Janiah McKay	a	6-11	0-1	4-5	1	5	6	2	16	6	3	0	3	30
01	Robyn Benton		0-0	0-0	0-0	0	0	0	2	0	0	1	0	0	4
02	Brooke Moore		2-9	2-7	0-0	1	1	2	0	6	0	0	0	0	17
03	Frica Sanders		0-1	0-0	0-0	0	1	1	1	0	0	0	0	1	14
04	Abigayle Jackson		0-1	0-0	0-0	ō	ō	ō	3	õ	õ	1	ō	ō	4
10	Kivae' White		0-0	0-0	0-0	0	0	0	2	0	0	0	0	0	1
	Team					1	1	2		_					
	Totals		24-54	6-18	10-14	7	27	34	19	64	9	15	1	11	200
1 st	- FG %: 6-13 46.2% 2nd: 3 3FG %: 1-3 33.3% FT %: 3-5 60.0%	3-14 2-7 1-2	21.4% 28.6% 50.0%	3rd: 10-11 3-5 0-0	5 62.5% 60.0% 0.0%	4th:	5-11 0-3 6-7	1	5.5% 3.0% 5.7%	Game	: 24- 6-: 10-	18	44.4% 33.3% 71.4%		Deadba teboun 2
Flo	orida 56 • 4-11, 0-2		Total	3-Ptr		Ret	oun	ds							
	Player		EG-EGA	FG-FGA	ET-ETA	Off	Def	Tot	PF	TP	۵	то	Blk	Stl	Min
14	Moore,Kristina	f	2-3	1-1	1-2	2	0	2	0	6	0	3	0	0	16
44	Robinson, Paige	ŕ	0-0	0-0	0-0	1	2	3	3	ŏ	0	1	Ő	Ő	13
00	Washington, Delicia		1-8	1-4	0-0	Ô	6	6	2	3	2	3	ŏ	1	30
01	Smith,Kiara	g	4-11	3-6	4-4	2	2	4	3	15	3	4	1	Ô	31
03	Nakkasoglu, Funda	9	4-12	3-9	0-0	õ	1	1	1	11	3	4	Ô	3	38
10	Rainey, Danielle		3-9	2-7	0-0	Ō	3	3	1	8	0	3	Ő	0	21
11	de Oliveira, Emanuely		2-4	1-2	2-2	1	3	4	Ô	7	3	1	õ	2	20
12	Williams,Zada		2-3	0-0	2-4	2	6	8	2	6	1	0	Ő	1	27
32	Johnson, Ariel		0-2	0-2	0-0	õ	ő	õ	1	ŏ	ô	1	õ	Ô	4
	Team					ō	1	1	-			-			
	Totals		18-52	11-31	9-12	8	24	32	13	56	12	20	1	7	200
1st	- FG %: 4-14 28.6% 2nd: 6 3FG %: 3-8 37.5% FT %: 6-8 75.0%	6-13 2-8 0-0	46.2% 25.0% 0.0%	3rd: 5-10 3-4 0-0	50.0% 75.0% 0.0%	4th:	3-15 3-11 3-4	2	0.0% 7.3% 5.0%	Gam	: 18- 11- 9-:	31	34.6% 35.5% 75.0%		Deadba Leboun
Tecł Atte	cials: Eric Brewton, Missy Broo nnical fouls: Auburn-Crystal Pr ndance: 2109	oks, rimn	Metta Rol 1. Florida-	oerts Washingt	on,Delicia		3-4	7							2,1
			2nd 3rd		Total		Point		In Paint	0 T/		2nd hand		ist	Bench
Aub		16	9 23		64		AU	2	30	3		.nanc 5		зак 5	Bench 6
Flor	ida	17	14 13	12	56		UF		14	1		7			21
Larg	FG - AU 4th-00:39, UF 4th-00:00 est lead - AU by 11 4th-00:11, U ed for 23:49. UF led for 12:26. G	F by								ore ti ad ch			es.) time	is.	

GAINESVILLE, Fla. -- Auburn sophomore Unique Thompson picked up her seventh double-double of the season, but the Tigers came up short in a 78-69 loss to No. 10 Tennessee Thursday night in the SEC opener for both teams at Auburn Arena.

The Tigers (12-2, 0-1 SEC) had trouble getting shots to fall, despite having 20 more attempts from the floor than the Lady Vols (12-1, 1-0). Meanwhile, Tennessee shot 54 percent from the field and pulled away late to secure the win.

Thompson finished with 19 points and 12 rebounds along with two assists, two steals and a block in 36 minutes of action. All five Auburn starters scored in double figures. Crystal Primm had 16 points, Daisa Alexander added 13, and Janiah McKay had 10.

Freshman Erin Howard, making her first career start in place of injured senior Emari Jones, scored a career-high 11 points, including three 3-pointers, to go along with four rebounds.

Auburn forced Tennessee into 23 turnovers but was only able to convert those into 20 points. Neither bench was effective - Auburn's bench was held scoreless while the Lady Vols got just three points from their reserves. The Lady Vols also outrebounded Auburn 43-29.

Tennessee went on a 9-3 run over the last four minutes of the third quarter to take a 58-50 lead into the fourth. But Auburn answered quickly with back-to-back 3-pointers from Howard in less than a minute to cut the lead to two and force a quick UT timeout. The Lady Vols would push their lead back to five points, but a 6-0 run with a pair of baskets from Primm gave Auburn a 62-61 lead with 5:41 to play. From there, though, Tennessee would never trail again, going on a 9-2 run over the next three minutes.

Auburn shot 34.3 percent from the field, the second-lowest percentage of the season, while Tennessee hit 54 percent of its shots, including a 7-for-15 (46.7%) clip from 3-point range.

Tennessee's Meme Jackson led all scorers with 27 points, including a 5-for-8 night from beyond the 3-point arc. Rennia Davis added 23 points and 14 rebounds.

Game 16: Jan. 10, 2019 Auburn 66, Alabama 56 **Coleman Coliseum** Tuscaloosa, Ala,

	10/19 7 p.m. CT at T		ioosa, <i>i</i>	aia. (Co	leman	Coli	seun	n)							
Au	burn 66 • 14-2, 2-1	SEC	Total	3-Ptr			hound								
				3-Ptr FG-FGA					PF	тр	А	-	Blk		Min
## 20	Player		6-7	0-0	0-4	3	6	9	1	12	1	3	0	5u	34
	Unique Thompson	f						2						3	34
24	Erin Howard	f	1-7 9-13	0-4	0-0	1	1	2	2	22	5	0	1	3	30
00	Daisa Alexander	9			1-1	0	3			10	4	5	0	4	
23	Crystal Primm	9	5-9	0-1	0-0	0	5	3	3		4	4	0	2	27
33 01	Janiah McKay	9	3-7	1-2	0-0	0	2	2	0	8	0	4	0	1	11
	Robyn Benton						2	2		0					
02	Brooke Moore Frica Sanders		0-0	0-0	0-0	0	0	0	1		0	1	0	1	21
03			3-3	0-0	0-0	0	0	0	3	6	0	2	1	2	21
04	Abigayle Jackson		1-1		1-1					3				1	
10	Kiyae' White		0-0	0-0	0-0	0	0	0	0	U	0	0	0	U	1
	Team														
	Totals		29-52	4-14	4-8	5	22 2	27	15	66	16	17	2	16	200
1st	- FG %: 7-15 46.7% 2nd 3FG %: 1-4 25.0% FT %: 2-2 100.0%	9-14 1-3 0-4	64.3% 33.3% 0.0%	3rd: 5-11 2-5 1-1	45.5% 40.0% 100.0%	4th:	8-12 0-2 1-1	0	.7%	Game	: 29- 4-1 4-	14 - 2	5.8% 18.6% 10.0%		Deadb lebour 2
A I -	abama 56 • 9-7, 1-2	SEC													
~	abama 50 • 9-7, 1-2	JLC	Total	3-Ptr		Pot	hnuor	6							
				FG-FGA					PF	тр	А	-	Blk		Mir
	Player	-	5-9	0-0	2-2	3		8		12	A 0	2	0	1	
22	Copeland, Ariyah	f		0-0	2-2		5 2	5	3	12		4	1	1	36
40	Walker, Jasmine	f	6-16			3					3				
01	Abrams, Megan	9	1-6	0-2	0-0	0	3	3	2	2	3	2	0	1	22
04	Johnson, Cierra	9	4-13	0-6	0-1	2	4		2		6	6	0	2	38
23	Wade, Shaquera	q	5-9	3-5	0-1	0	0	0	3	13	1	6	0	1	36
05	Barber, Hannah		1-2	1-2	0-0	0	1	1	2	3	1	2	0	1	18
10	Berry, Taylor		0-0	0-0	0-0	0	0	0	0	0	0	0	0	0	2
12	Cruce, Allie Craig		0-0	0-0	0-0	0	0	0	0	0	0	0	0	0	5
24	Benjamin, De'Sha		0-0	0-0	0-0	0	2	2	0	0	0	3	0	0	4
25	Knight, Ashley		0-0	0-0	0-0	1	0	1	0	0	0	0	1	0	4
	Team					4	3	7					-	_	
	Totals		22-55	8-23	4-7	13	20 3	33	13	56	14	25	2	9	200
1st	- FG %: 5-14 35.7% 2nd 3FG %: 3-5 60.0% FT %: 0-0 0.0%	4-12 1-5 1-2	33.3% 20.0% 50.0%	3rd: 7-17 2-8 3-5	41.2% 25.0% 60.0%	4th:	6-12 2-5 0-0	40	.0% .0%	Game	: 22- 8-2 4-	23 3	10.0% 14.8% 57.1%		Deadb tebour 1
Teci Atte	cials: Felicia Grinter, Meado nnical fouls: Auburn-None. ndance: 2575	w Ove Nabarr	2nd 3rd		an Total				In	01		2nd	Fa		
	um	1st 17	2nd 3rd		66		Points		Paint	T/I	с b с	hano	e Bre	sak	Bench
	bama	13	10 19		56		AU		42	28		6	8		12
Ma	Jama	1 2 2	10 19	1 14	30		UA		26	18	В	11	2		3
	FG - AU 4th-00:36, UA 4th-01 est lead - AU by 15 2nd-02:35		2.1et-05-1	14						ore ti ad ch					

TUSCALOOSA -- Daisa Alexander scored 22 points and had four steals as Auburn used a strong defensive effort to earn a 66-56 win over Alabama Thursday night at Coleman Coliseum.

The Tigers (14-2, 2-1 SEC) scored 42 of their 66 points in the paint, hitting 25-of-38 two-point shots (65.7%). Auburn also forced Alabama (9-6, 1-2) into 25 turnovers that turned into 28 Auburn points.

Alexander scored 22 points for the second straight game, matching her season-high and coming within three points of a career high. Unique Thompson added 12 points along with a game-high nine rebounds, and Crystal Primm scored 10. Nine of the 10 Auburn players that saw playing time had at least one steal; Alexander's four swipes led the way while freshman Erin Howard had three steals along with a team-best five assists.

Janiah McKay added eight points, five rebounds, three assists and two steals, and senior Erica Sanders hit all three shots she took for a six-point night along with a pair of steals.

For the game, Auburn shot 55.8 percent from the floor, their second-best shooting night of the season. The Tigers got to the rim repeatedly in the fourth quarter, scoring 16 of their 17 fourth-quarter points in the paint as the high-low play worked well for Auburn.

The Tigers led 17-13 at the end of the first period. But Auburn turned up its defensive pressure in the second, going on an 11-3 run over the first four minutes to extend their advantage to as much as 15 points before Alabama cut it to a 13-point game at halftime, 36-23.

Auburn dealt with turnover troubles and a scoring drought in the third quarter, turning the ball over seven times in the period as Alabama cut the deficit to as few as five points. But Auburn's defensive pressure came alive in the fourth quarter as a pair of fast-break baskets off steals - one from Alexander and one from Primm pushed Auburn's lead back to double-digits at 57-46 with 5:07 to play. The rest of the way, Auburn had just one possession without a basket as Alabama was unable to cut any further into the lead.

Game 17: Jan. 14, 2019 #7 Mississippi State 85, Auburn 59 Auburn Arena Auburn. Ala.

Official Basketball Box Score -- Game Totals -- Final Statistics Mississioni State vs Auburn

	01/14/19 6:00 p.m. at Auburn Arena Auburn, Ala.														
Mississippi State 85 • 16-1, 4-0 SEC Total 3-Ptr Rebounds															
22	Player			FG-FGA			Def			TP			Blk		
05	Howard, Anriel	f	2-7	0-1	3-4	2	6	8	4	7	5	5	0	1	28
55	Bibby,Chloe	f	3-9	3-6	2-3	1	4	5	1	11	1	2	0	2	32
15	McCowan, Teaira	c	9-10	0-0	4-4	4	6	10	3	22	0	1	3	1	23
10	Holmes, Jazzmun	9	3-5	0-0	2-2	0	3	3	2	8	5	2	1	1	33
24	Danberry, Jordan	9	5-8	0-0	0-1	1	0	1	2	10	2	4	0	2	26
01	Taylor, Myah		0-2	0-0	2-4	1	1	2	0	2	2	1	0	0	7
02	Espinoza-Hunte, Andra	3	2-6	1-4	2-2	1	0	1	1	7	1	1	0	0	14
04	Carter, Jessika		4-4	0-0	6-6	3	3	6	2	14	0	0	0	0	17
11	Wiggins, Xaria		1-1	0-0	1-2	1	1	2	0	3	0	1	0	0	4
20	Tate,Nyah		0-1	0-1	0-0	0	0	0	0	0	0	0	0	0	1
23	Scott,Bre'Amber Team		0-2	0-0	1-2	1	2	3	2	1	0	3	1	1	15
_	Totals		29-55	4-12	23-30	15	28	43	17	85	16	20	5	8	200
		6-10	60.0%	3rd: 11-11		4th	6-15		0.0%	Gam	e: 29		52.7%		Deadball
	3FG %: 1-2 50.0% FT %: 9-12 75.0%	2-4	50.0% 100.0%	1-3	33.3% 75.0%		0-3 9-12		0.0%		4- 23		33.3% 76.7%	R	ebounds
Au	FT%: 9-12 75.0% 2-2 100.0% 3-4 75.0% 9-12 75.0% 23-30 76.7% 4,1 Auburn 59 • 14-3, 2-2 SEC														
			Total	3-Ptr		Rel	ooun	ds							
	Player			FG-FGA	FT-FTA		Def		PF	TP	A I	то	Blk	Stl	Min
20	Unique Thompson	f	0-0	0-0	2-2	1	3	4	4	2	0	3	0	0	22
24	Erin Howard	f	0-0	0-0	0-0	ō	Ő	0	2	Ó	0	0	ŏ	ŏ	15
00	Daisa Alexander	a	7-13	1-5	3-6	2	3	5	4	18	1	5	Ő	3	25
23	Crystal Primm	q	6-15	0-0	2-7	1	0	1	2	14	1	2	ő	7	33
33	Janiah McKay	q	3-14	0-3	0-1	1	2	3	3	6	3	1	õ	2	30
01	Robyn Benton	a	1-6	0-3	1-2	0	1	1	1	3	0	0	0	1	9
02	Brooke Moore		6-11	4-9	0-0	0	ô	ō	2	16	0	2	1	1	17
03	Frica Sanders		0-0	0-0	0-0	0	1	1	3	0	3	0	1	Ô	23
03	Abigayle Jackson		0-0	0-0	0-0	0	ô	ō	2	ő	0	2	ô	1	14
10	Kivae' White		0-0	0-0	0-0	0	1	1	2	0	0	1	0	0	12
10	Team		0-0	0-0	0-0	5	3	8	-	0	0	-	0	0	12
	Totals		23-59	5-20	8-18	10	14	24	25	59	8	16	2	15	200
1st	- FG %: 5-12 41.7% 2nd:	7-18	38.9%	3rd: 7-15	46.7%	4th	4-14	\$ 2	8.6%	Gam	e: 23	59	39.0%		Deadball
	3FG %: 0-2 0.0% FT %: 2-5 40.0%	1-4 1-2	25.0% 50.0%	2-6 1-3	33.3% 33.3%		2-8 4-8		5.0% 0.0%		5- 8-		25.0% 44.4%	R	ebounds 7
Offic	ials: Jesse Dickerson, Maj F	orsbe	rg, Angeli	ca Suffrer											
	nical fouls: Mississippi State ndance: 1908	e-Non	e. Auburn	-None.											
Sco	re by periods	1st	2nd 3re	d 4th	Total				In	0	"	2nd	E .	st	
	issippi State	22	16 26		85		Point	ts	Paint	Τ/	ö	hand	e Bri	zak	Bench
Aub		12	16 17		59		MS		44	1		18		2	27
			10 11/	1.17			AU		20	2		11		3	19
Last	FG - MS 4th-02:58, AU 4th-01:	43.								core t					
	Largest lead - MS by 27 4th-05:49, AU None. Lead changed - 0 times. MS led for 39:06. AU led for 00:00. Game was tied for 00:54.														

AUBURN -- Three Auburn players scored in double-figures, but No. 7/6 Mississippi State was too much for the Tigers in an 85-59 Bulldog win Monday night at Auburn Arena.

The Tigers (14-3, 2-2 SEC) kept alive their streak of forcing at least 20 opponent turnovers and posted 15 steals, but Mississippi State (16-1, 4-0) took advantage of both size and transition opportunities to pull away in the second half.

Daisa Alexander led Auburn with 18 points and five rebounds; it was her third straight game as Auburn's leading scorer. Brooke Moore hit four 3-pointers and added 16 points off the bench, and Crystal Primm had 14 points and a career-high seven steals. Janiah McKay and Erica Sanders had three assists apiece.

Mississippi State shot 52.7 percent from the field with a combined 67 of their 85 points coming in the paint (44) or at the free-throw line (23). Auburn was 39 percent from the floor for the night and struggled at the charity stripe, hitting just 8-of-18 attempts.

Auburn scored 20 points off 20 MSU turnovers; the Tigers have forced at least 20 turnovers in nine straight games. Primm's seven steals were the most by an Auburn player since Alexander had seven at LSU last year.

The Tigers' defense kept things close for most of the first half as a 12-point Bulldog lead was whittled down to just four points after a steal and 3-pointer from Moore made it 28-24 with 4:37 left in the half. But a pair of late Bulldog 3-pointers and missed opportunities for Auburn at the free-throw line gave State a 38-28 halftime lead.

Auburn cut it to eight early in the third quarter, but State went on a 16-4 run, paced by transition baskets, to take a 54-36 lead. That would become a 64-45 lead at the end of the period, and Auburn would get no closer the rest of the way.

Teaira McCowan led Mississippi State with 22 points and 10 rebounds. Jessika Carter added 14 points off the hench.

	Memorial Gym Nashville, Tenn.												
	Official Bankablal Box Sona - Gana Tolain - Frad Statistica Auburn vs Vanderbilt University 01/17/197 p.m. at Nashville, Tenn.												
Au	Auburn 72 • 15-3 (3-2 SEC)												
	Total 3-Ptr Rebounds												
**	Player	FG-FGA	FG-FGA	FT-FTA	Off [Def Tot	PF	TP	А	то	Blk	Stl	Min
20	Unique Thompson f	8-13	0-0	0-3	5	8 13	3	16	0	1	1	2	36
24	Erin Howard f	1-7	0-4	0-0	2	1 3	1	2	0	2	0	0	19
00	Daisa Alexander g		2-6	2-2	2	1 3		14	0	1	0	2	30
23	Crystal Primm g		0-0	2-3	3	1 4		8	4	2	0	4	38
33	Janiah McKay g	9-18	1-5	0-0	0	0 0		19	6	2	0	4	37
01	Robyn Benton	2-3	1-2	3-3	2	1 3		8	0	0	0	0	15
02	Brooke Moore	0-1	0-0	0-0	0	0 0		0	0	1	0	0	5
03	Erica Sanders	2-4	1-1	0-0	0	0 0		5	0	0	0	0	17
04	Abigayle Jackson	0-0	0-0	0-0	0	0 0		0	0	0	0	0	3
10	Kiyae' White	0-0	0-0	0-0	0	0 0		0	0	0	0	0	0+
_	Team		5-18	7-11	1	0 1				1			
	Totals	30-67	5-18	/-11	15	12 27	18	72	10	10	1	12	200
1st	- FG %: 4-17 23.5% 2nd: 9-17	52.9%	3rd: 6-16		4th:		54.7%	Gam	e: 30-		4.8%		Deadball
	3FG %: 0-5 0.0% 1-5 FT %: 2-2 100.0% 0-1	20.0%	3-5 3-6	60.0% 50.0%		1-3 2-2 1	33.3%		5.	18 2 11 6	7.8%	R	ebounds 2
Va	nderbilt University 70 •												-
		Total	3-Ptr			ounds							
2.2	Player		FG-FGA			Def Tot		TP	A	TO			
24	NEWBY, Autumn f		0-0	1-2	3	7 10		7	3	7	0	1	30
34	FASOULA, Mariella f		0-0	2-2	2	5 7		12	3	3	2	0	40
10	WALKER, Cierra g		8-12	1-2	0	4 4		25	1	3	0	1	40
30	CARTER, LEALEA g		0-0	6-6	0	2 2	2	14	6	6	0	1	39
35	CLEMONS-GREEN, Kalei g	3-6	1-1	1-1	0	2 2		8	5	2	0	1	35
01	Sarah Gordon	0-1	0-0	0-0	1	0 1	0	0	1	0	0	0	6

Game 18: Jan. 17, 2019

Auburn 72, Vanderbilt 70

 0-1
 0-0
 0-0
 1
 0
 1
 0
 1
 0
 0
 1
 0
 0
 1
 0
 0
 1
 0
 0
 1
 0
 0
 1
 0
 0
 1
 0
 0
 1
 0
 0
 1
 0
 0
 1
 0
 0
 0
 0
 0
 0
 0
 0
 0
 0
 0
 0
 0
 0
 0
 0
 0
 0
 0
 0
 0
 0
 0
 0
 0
 0
 0
 0
 0
 0
 0
 0
 0
 0
 0
 0
 0
 0
 0
 0
 0
 0
 0
 0
 0
 0
 0
 0
 0
 0
 0
 0
 0
 0
 0
 0
 0
 0
 0
 0
 0
 0
 0
 0
 0
 0
 0
 0
 0
 0
 0
 0</ HORROCKS, Bree 1st -FG %: 7-11 63.6% 2nd: 8-14 57.1% 3nd: 5-8 62.5% 4th: 5-8 62.5% Game: 25-41 61.0% Deadball 3FG %: 3-5 60.0% 4-5 80.0% 1-2 50.0% 1-1 100.0% 9-13 69.2% Reboundt FT %: 3-4 75.0% 2-2 100.0% 0-0 0.0% 6-9 66.7% 11.15 73.% 2 Officials: Tina Napier, Joseph Vaszily, Billy Smith Technical fouls: Auburn-None. Vanderbilt University-None. Attendance: 1835
 1st
 2nd
 3rd
 4th
 Total

 10
 19
 18
 25
 72

 20
 22
 11
 17
 70
 Score by periods In Off 2nd Fast Points Paint T/O Chance Break Bench AU 38 24 19 4 13 VANDY 26 17 7 2 4 derbilt University Last FG - AU 4th-00:09, VANDY 4th-00:22. Largest lead - AU by 2 4th-00:09, VANDY by 20 3rd-07:56. AU led for 01:01 VANDY led for 01:20

NASHVILLE, Tenn. -- Auburn completed one of the biggest comebacks in school history Thursday night, rallying from a 20-point third-quarter deficit to earn a 72-70 win over Vanderbilt at Memorial Gym.

Freshman Robyn Benton hit a jumper in the paint and drew a foul with 8.6 seconds to play to give Auburn the lead for just the second time in the game at 71-70. She sank the free throw to push the lead to two points, and Vandy's baseline jumper at the buzzer fell short.

Auburn (15-3, 3-2 SEC) fought back from a huge deficit for the second straight trip to Memorial Gym. In 2017, the Tigers trailed by 17 midway through the third quarter before rallying for a 64-59 win.

Janiah McKay led the Tigers with 19 points and six assists. Unique Thompson picked up her eighth double-double of the season with 16 points and 13 rebounds, and Daisa Alexander overcame a slow start to post a 14-point night; 12 of those came in the second half.

The Tigers overcame Vanderbilt shooting 61.0 percent from the floor, including a 69.2-percent clip on 3-pointers. The Commodores had made six total 3-pointers in SEC play before knocking down nine tonight; eight of those came from Cierra Walker, who scored a game-high 25 points.

Vanderbilt led 42-29 at halftime as the Tigers had no answer for Walker's outside shooting; she made six treys in the first half. Her seventh pushed the Vandy advantage to 18 points early in the third quarter, and the Commodores went up 49-29 with 7:53 to play.

A three-point play by Primm with 3:21 to play tied the game for the first time all night. The teams traded buckets on the next three possessions before a missed Vandy free throw gave Auburn its first opportunity to take the lead. McKay hit an 18-foot jumper with just over a minute to play to give the Tigers a 69-68 lead, its first of the night. After a Vanderbilt timeout, the Commodores went back up 70-69 on an Autumn Newby layup with 22 seconds left. But Benton drove into the paint, drew contact, and saw her shot fall after hitting the rim three times to give the Tigers their final lead.

2018-19 Auburn Women's Basketball Auburn Combined Team Statistics (as of Jan 18, 2019) All games

	RECORD:				ov	ERA	LL	н	OME		A	WAY	,		NEU	TRÆ	۱L					
	ALL G	AMES				15-3			6-2			7-1			2	-0						
	CONF	ERENC	E			3-2			0-2			3-0			0	-0						
	NON-	CONFE	RENC	Έ		12-1			6-0			4-1			2	-0						
					Total		3-Poir	nt	F-Thro	w		Rebou	Inds									
##	Player	gp-gs	min	avg	fg-fga	fg%	3fg-fga	3fg%	ft-fta	ft%	off	def	tot	avg	pf	dq	а	to	blk	stl	pts	avg
33	Janiah McKay	18-18	550	30.6	86-202	.426	12-44	.273	69-84	.821	9	39	48	2.7	40	0	83	46	2	45	253	14.1
00	Daisa Alexander	18-18	495	27.5	87-205	.424	29-84	.345	28-41	.683	16	44	60	3.3	32	0	36	39	1	45	231	12.8
20	Unique Thompson	18-18	531	29.5	95-161	.590	0-0	.000	39-68	.574	73	119	192	10.7	42	1	20	41	16	33	229	12.7
23	Crystal Primm	18-18	501	27.8	79-147	.537	0-5	.000	50-68	.735	34	37	71	3.9	47	1	28	44	4	39	208	11.6
05	Emari Jones	13-13	384	29.5	46-118	.390	26-74	.351	10-12	.833	26	33	59	4.5	23	0	20	27	3	17	128	9.8
02	Brooke Moore	12-0	156	13.0	30-85	.353	23-66	.348	6-6	1.000	3	12	15	1.3	8	0	9	8	1	4	89	7.4
01	Robyn Benton	18-0	288	16.0	42-105	.400	24-56	.429	13-19	.684	10	14	24	1.3	25	0	13	9	2	18	121	6.7
24	Erin Howard	17-5	305	17.9	21-74	.284	11-51	.216	2-2	1.000	15	28	43	2.5	26	0	20	9	10	13	55	3.2
04	Abigayle Jackson	18-0	148	8.2	18-34	.529	1-3	.333	5-5	1.000	12	19	31	1.7	37	1	4	13	11	5	42	2.3
03	Erica Sanders	8-0	114	14.3	5-9	.556	1-1	1.000	2-2	1.000	6	7	13	1.6	19	0	6	2	1	6	13	1.6
10	Kiyae' White	16-0	108	6.8	9-25	.360	0-0	.000	4-6	.667	14	11	25	1.6	17	0	6	6	0	2	22	1.4
35	Natalie Kelly	9-0	45	5.0	1-4	.250	0-0	.000	3-8	.375	6	3	9	1.0	3	0	0	8	2	1	5	0.6
	Team										26	37	63					2				
	Total	18	3625		519-1169	.444	127-384	.331	231-321	.720	250	403	653	36.3	319	3	245	254	53	228	1396	77.6
	Opponents	18	3625		405-988	.410	138-397	.348	212-297	.714	209	422	631	35.1	306	-	253	393	32	138	1160	64.4
ТЕ	AM STATISTICS			AU	OF	P			Date	O	ppone	ent							Scor	re		Att.
	ORING			396	116	60			11/06/18		RAMB		STAT	E			W		97-4	.8		657
	oints per game			7.6	64	.4		٨	11/09/18		ICHOL						W		80-5	9		316
S	coring margin		+1	3.1		-		٨	11/11/18	at	New I	Mexic	0				W		79-7	6	4	419

		<u> </u>						
SCORING	1396	1160		11/06/18	GRAMBLING STATE	W	97-48	1657
Points per game	77.6	64.4	٨	11/09/18	NICHOLLS	W	80-59	2316
Scoring margin	+13.1	-	٨	11/11/18	at New Mexico	W	79-76	4419
FIELD GOALS-ATT	519-1169	405-988	٨	11/13/18	at Iowa State	L	64-67	9274
Field goal pct	.444	.410		11/25/18	LOUISIANA	W	71-59	1488
3 POINT FG-ATT	127-384	138-397		11/28/18	at Xavier (N.O.)	W	77-58	201
3-point FG pct	.331	.348		12/02/18	OKLAHOŇA	W	95-79	1877
3-pt FG made per game	7.1	7.7		12/06/18	at Saint Joseph's	W	81-70	443
FREE THROWS-ATT	231-321	212-297		12/16/18	SAMFORD	W	73-46	1675
Free throw pct	.720	.714	8	12/18/18	vs Coastal Carolina	W	84-78	0
F-Throws made per game	12.8	11.8	8	12/20/18	vs North Carolina	Wot	86-81	0
REBOUNDS	653	631		12/22/18	at Elon	W	96-44	368
Rebounds per game	36.3	35.1		12/29/18	ALABAMA STATE	W	83-50	1868
Rebounding margin	+1.2	-	*	01/03/19	TENNESSEE	L	69-78	2204
ASSISTS	245	253	*	01/06/19	at Florida	W	64-56	2109
Assists per game	13.6	14.1	*	01/10/19	at Alabama	W	66-56	2575
TURNOVERS	254	393	*	01/14/19	MISSISSIPPI STATE	L	59-85	1908
Turnovers per game	14.1	21.8	*	01/17/19	at Vanderbilt	W	72-70	1835
Turnover margin	+7.7	-						
Assist/turnover ratio	1.0	0.6	*	= Conference	ame			

* = Conference game

^ = Preseason WNIT

& = Carolinas Challenge (Myrtle Beach, S.C.)

Score by Periods	1st	2nd	3rd	4th	ОТ	Totals
Auburn	337	326	332	384	17	1396
Opponents	273	244	311	320	12	1160

228

12.7

53

2.9

14993

8-1874

138

7.7

32

1.8

2-0

21224

8-2653

STEALS

BLOCKS

Steals per game

Blocks per game

Home games-Avg/Game

Neutral site-Avg/Game

ATTENDANČE

2018-19 Auburn Women's Basketball Auburn Combined Team Statistics (as of Jan 18, 2019) Conference games only

	RECORD:				ov	ERA	LL	н	ОМЕ		A	WAY	,	I	NEU	TRA	L	_				
	ALL G	AMES				3-2			0-2			3-0			0	-0						
	CONF	ERENC	E		3-2			0-2		3-0		0-0										
	NON-	CONFE	RENC	E	0-0			0-0		0-0		0-0										
					Total		3-Poi		F-Thr			Rebou	inds									
##	Player	gp-gs	min	avg	fg-fga	fg%	3fg-fga	3fg%	ft-fta	ft%	off	def	tot	avg	pf	dq	а	to	blk	stl	pts	avg
00	Daisa Alexander	5-5	153	30.6	33-73	.452	11-32	.344	12-18	.667	4	11	15	3.0	13	0	6	12	0	17	89	17.8
33	Janiah McKay	5-5	159	31.8	23-61	.377	2-13	.154	11-14	.786	3	12	15	3.0	12	0	20	13	0	13	59	11.8
23	Crystal Primm	5-5	162	32.4	23-48	.479	0-1	.000	11-20	.550	8	12	20	4.0	16	0	11	14	0	13	57	11.4
20	Unique Thompson	5-5	159	31.8	26-41	.634	0-0	.000	5-13	.385	19	28	47	9.4	12	0	4	13	2	7	57	11.4
02	Brooke Moore	5-0	57	11.4	8-25	.320	6-19	.316	0-0	.000	1	2	3	0.6	4	0	0	4	1	2	22	4.4
24	Erin Howard	5-5	128	25.6	7-25	.280	4-18	.222	0-0	.000	6	8	14	2.8	9	0	7	2	2	4	18	3.6
01	Robyn Benton	5-0	47	9.4	4-17	.235	2-8	.250	4-5	.800	2	4	6	1.2	4	0	0	3	0	2	14	2.8
03	Erica Sanders	5-0	89	17.8	5-9	.556	1-1	1.000	0-0	.000	1	3	4	0.8	14	0	5	0	1	3	11	2.2
04	Abigayle Jackson	5-0	32	6.4	1-3	.333	0-0	.000	1-1	1.000	0	1	1	0.2	7	0	0	6	2	2	3	0.6
10	Kiyae' White	4-0	14	3.5	0-0	.000	0-0	.000	0-0	.000	0	1	1	0.3	4	0	0	1	0	0	0	0.0
	Team										9	6	15					1				
	Total	5	1000		130-302	.430	26-92	.283	44-71	.620	53	88	141	28.2	95	0	53	69	8	63	330	66.0
	Opponents	5	1000		121-253	.478	39-94	.415	64-87	.736	53	128	181	36.2	75	-	79	109	14	37	345	69.0

TEAM STATISTICS			A	U	OPP
SCORING			33	0	345
Points per game			66.	0	69.0
Scoring margin			-3.	0	-
FIELD GOALS-ATT			130-30	2	121-253
Field goal pct			.43	0	.478
3 POINT FG-ATT			26-9	2	39-94
3-point FG pct			.28	3	.415
3-pt FG made per game	;		5.	2	7.8
FREE THROWS-ATT			44-7	1	64-87
Free throw pct			.62	0	.736
F-Throws made per gan	ne		8.	8	12.8
REBOUNDS			14	1	181
Rebounds per game			28.	2	36.2
Rebounding margin			-8.	0	-
ASSISTS			5	3	79
Assists per game			10.	6	15.8
TURNOVERS			6	9	109
Turnovers per game			13.	8	21.8
Turnover margin			+8.	0	-
Assist/turnover ratio			0.	8	0.7
STEALS			6	3	37
Steals per game			12.	6	7.4
BLOCKS				8	14
Blocks per game			1.	6	2.8
ATTENDANCE			411	2	6519
Home games-Avg/Gam	е		2-205	6	3-2173
Neutral site-Avg/Game				-	0-0
Score by Periods	1st	2nd	3rd	4th	Totals
Auburn	73	80	86	91	330
Opponents	89	80	92	84	345

	Date	Opponent		Score	Att.
*	01/03/19	TENNESSEE	L	69-78	2204
*	01/06/19	at Florida	W	64-56	2109
*	01/10/19	at Alabama	W	66-56	2575
*	01/14/19	MISSISSIPPI STATE	L	59-85	1908
*	01/17/19	at Vanderbilt	W	72-70	1835

* = Conference game

^ = Preseason WNIT

& = Carolinas Challenge (Myrtle Beach, S.C.)

Game 19 | Auburn vs. Texas A&M | Jan. 24, 2019



Daisa Alexander Junior • G • 5-8 Decatur, Ga. Southwest DeKalb HS



Robyn Benton Freshman ● G ● 5-9 Conyers, Ga. Greater Atlanta Christian School



Brooke Moore Freshman • G • 5-7 McDonough, Ga. Henry County HS



Erica Sanders Senior • G • 5-10 San Antonio, Texas Johnson HS



Abigayle Jackson Sophomore • F • 6-3 Little Rock, Ark. Little Rock Central HS



Emari Jones Senior • G • 6-2 Chicago, Ill. Shawnee CC



Kiyae' White RS Freshman ● F ● 6-2 Macungie, Pa. Emmaus HS



Unique Thompson Sophomore • F • 6-3 Theodore, Ala. Faith Academy



Crystal Primm RS Junior • G • 5-11 West Palm Beach, Fla. *Duke*



Terri Williams-Flournoy Head Coach Penn State (1991) Seventh Season



Erin Howard Freshman • F/G • 6-1 Madison, Wis. Madison East HS



Ty Evans Associate Head Coach Wisconsin-Whitewater (1995) Seventh Season



Janiah McKay Senior • G • 5-6 Gainesville, Fla. Gainesville HS



Adrian Walters Assistant Coach St. Francis (Pa.) (1987) Seventh Season



Natalie Kelly Freshman • F • 6-3 Albany, La. *Albany HS*



Clarisse Garcia Assistant Coach Villanova (2007) *Third Season*