

### 2018-19 AUBURN WOMEN'S BASKETBALL

AUBURN ATHLETICS COMMUNICATIONS: 392 SOUTH DONAHUE DRIVE || AUBURN, AL 36830 || AUBURNTIGERS.COM || @AUBURNWBB

#### 2018-19 SCHEDULE/RESULTS

18-6, 6-5 SEC

DATE	OPPONENT	TIME/T	V/RESULT
Nov. 6	GRAMBLING STATE	W	97-48
Nov. 9	1-NICHOLLS STATE	W	8o- <u>59</u>
Nov. 11	1-at New Mexico	W	79-76
Nov. 13	1-at Iowa State	L	64-67
Nov. 25	LOUISIANA-LAFAYETTE	W	71-59
Nov. 28	at Xavier (La.)	W	77-58
Dec. 2	2-OKLAHOMA	W	95-79
Dec. 6	at St. Joseph's	W	81-70
Dec. 16	SAMFORD	W	73-46
Dec. 18	3-vs. Coastal Carolina	W	84-78
Dec. 20	3-vs. North Carolina	W	(OT) 86-81
Dec. 22	at Elon	W	96-44
Dec. 29	ALABAMA STATE	W	83-50
Jan. 3	*#10 TENNESSEE	L	69-78
Jan. 6	*at Florida	W	64-56
Jan. 10	*at Alabama	W	66-56
Jan. 14	*#7 MISSISSIPPI STATE	L	<u>59-85</u>
Jan. 17	*at Vanderbilt	W	72-70
Jan. 24	*#24 TEXAS A&M	L	67-6 <u>9</u>
Jan. 27	*at #25 Missouri	L	65-74
Jan. 31	*at Ole Miss	W	64-51
Feb. 3	*GEORGIA	W	<u>(от)</u> <b>59-58</b>
Feb. 7	*#19 KENTUCKY	L	68-78
Feb. 10	*at Arkansas	W	75-72
Feb. 14	*at Tennessee	+	6 pm
Feb. 17	*ALABAMA	SECN	3 pm
Feb. 24	*MISSOURI	+	2 pm
Feb. 28	*SOUTH CAROLINA	+	6 pm
Mar. 3	*at LSU	+	2 pm
Mar. 6-10	SEC Tournament		<u>Greenville</u>
Mar. 22-2	5NCAA First Round		TBD
M29-A1	NCAA Regionals		TBD
<u>Apr. 5-7</u>	Women's Final Four		Tampa

#### All times Central. Home Games in BOLD CAPS.

- 1 Preseason WNIT (Campus sites)
- 2 SEC/Big 12 Challenge
- 3 Carolinas Challenge (Myrtle Beach, S.C.)
- + = SEC Network+ / ESPN3.com

#### **AUBURN ATHLETICS COMMUNICATIONS**

KIRK SAMPSON	l Associate AD
	kirk@auburn.edu
WES TODD	Assistant Director/WBB Contact
	wlt0006@auburn.edu
	C: 334-750-5682
Web	AuburnTigers.com
Twitter	@AuburnWBB
Twitter	
Twitter Facebook Instagram	@AuburnWBB /AuburnWBB @AuburnWBB
Twitter Facebook Instagram	@AuburnWBB /AuburnWBB



## GAME

#### at **Tennessee** (15-8, 4-6 SEC)

Thursday, Feb. 14, 2019 • 6 p.m. CT Happy Valentine's Day!



	Knoxville, Tenn. Thompson-Boling Arena (21,678)
TV	SEC Network + (Bob Kesling, Madison Blevins)
	WTGZ 93.9 FM (Andy Burcham, JJ Jackson)
Audio Webcast	AuburnTigers.com
	UTSports.com
Twitter	@AuburnWBB
Series Record	Tennessee leads 44-11
at Knoxville	Tennessee leads 21-2
Last Meeting#10	Tennessee 78, Auburn 69 (Jan. 3, 2019, at Auburn)

#### **GAMEDAY BREAKDOWN**

#### **AUBURN TIGERS**

Rankings	'
2018-19 Record	18-6
SEC	6-5
Home	7-4
Away	9-2
Neutral	2-0
Streak	W1
Head CoachT	erri Williams-Flournoy
Record at AU (Yrs.)	120-97 (7th)
Overall Record (Yrs.)	263-201 (15th)
Record vs. Tennessee	2-8

#### **TENNESSEE LADY VOLS**

RankingsAP: Ni 2018-19 Record	•
SEC	4-6
Home	9-5
Away	4-3
Neutral	2-0
Streak	L1
Head Coach	
Record at UT (Yrs.)	168-62 (7th)
Overall Record (Yrs.)	Same
Record vs. Auburn	8-1

#### **AUBURN PROJECTED STARTERS**



DAISA **ALEXANDER** G • JR • 5-7 Decatur, Ga. PPG: RPG: APG:



THOMPSON F • SO • 6-3 Theodore, Ala. 12.0 12.9 PPG: RPG: 3.2 10.3 1.7 APG: 1.1



**CRYSTAL** PRIMM G • R-JR • 5-11 West Palm Beach, Fla. PPG: 11.4 RPG: 4.0 1.6



**ERIN** HOWARD G/F • FR • 6-1 Madison, Wis. PPG: 3.5 RPG: 3.0

APG:



JANIAH MCKAY G • SR • 5-6 Gainesville, Fla. PPG: 14.3 RPG: 2.5

4.3

APG:

1.2

			Ų	TEL IHE R	ENLH		
No.	Pos.	Name	Ht.	Year	PPG	RPG	Hometown
1	G	Robyn Benton	5-9	Fr.	6.5	1.3	Conyers, Ga.
2	G	Brooke Moore	5-7	Fr.	5.9	1.1	McDonough, Ga.
3	G	Erica Sanders	5-10	Sr.	2.1	2.0	San Antonio, Texas
4	F	Abigayle Jackson	6-3	So.	2.1	1.6	Little Rock, Ark.
5	G	Emari Jones*	6-2	Sr.	9.8	4.5	Chicago, III.
10	F	Kiyae' White	6-2	R-Fr.	1.4	1.5	Macungie, Pa.
35	F	Natalie Kelly	6-3	Fr.	0.5	8.0	Albany, La.
*inju	ired/o	ut for season					

Head Coach: Terri Williams-Flournoy

Assistants: Ty Evans, Adrian Walters, Clarisse Garcia

#### TEAM SCHEDULE AND MEDIA AVAILABILITY >> FEBRUARY 10-16 (times Central unless noted otherwise)

SUNDAY February 10	MONDAY February 11	TUESDAY February 12	WEDNESDAY February 13	THURSDAY February 14	FRIDAY February 15	SATURDAY February 16
GAME 1:00 Auburn at Arkansas	OFF DAY	PRACTICE 3:30-6 p.m. Auburn Arena	PRACTICE TBD Auburn Arena Media Availability TBD	GAME 6:00 Auburn at Tennessee	PRACTICE 2:30-5 p.m. Auburn Arena	PRACTICE 12:30-3 p.m. Auburn Arena
Interviews Postgame Return to Auburn	COACH FLO SHOW 6 p.m. Victory Grille		<b>TRAVEL</b> to Knoxville, Tenn.	Interviews Postgame Return to Auburn		

#### **AUBURN ATHLETICS COMMUNICATIONS**

#### **AUBURNTIGERS.COM**

For updated game notes, statistics and all the latest information on Auburn basketball and gameday activities, go to AuburnTigers.com.

#### **INTERVIEW POLICIES**

- --Coach Williams-Flournoy, assistant coaches and selected athletes are available for phone and personal interviews by contacting Wes Todd in the athletic communications office.
- --Following home games, interviews with Coach Flo and selected players will be conducted in the media room following a 10-minute cooling-off period. Visiting coaches and players, if requested, will be available first.
- --Interviews following road contests will be conducted in accordance with the home team's media policies.
- --Practices are generally closed to the public, but media may cover practice with advance notice.

#### **CREDENTIALS**

Anyone wishing to cover Auburn women's basketball should contact Wes Todd in the communications office at least one day in advance in order to make the proper arrangements. Game credentials will be held at media will call, located inside the scholarship entrance at Auburn Arena. Parking passes are not needed, except for men's/ women's doubleheaders.

#### **GAME DAY SERVICES**

Notes for both teams and flip cards will be provided prior to the game. Stats will be distributed at halftime and after the game. Wireless internet is available in the Arena.

#### **VIDEO SERVICES**

FTP feeds of selected Auburn basketball highlights are available for the media. A number of studio and satellite services may be arranged for electronic media by calling War Eagle Productions at 334-750-4345.

#### **PHOTO SERVICES**

For photos of Auburn women's basketball or anything pertaining to Auburn Athletics, contact Wade Rackley at 334-750-6907 or via email at wwr0004@auburn.edu.

#### **COMMUNICATIONS STAFF**

Women's Basketball contact Wes Todd cell: 334-750-5682 wlt0006@auburn.edu email: Grant Keith Student assistant/WBB gak0005@auburn.edu email: Kirk Sampson Associate AD cell: 334-750-1385 email: sampska@auburn.edu

#### **QUICK FACTS**

GENERAL INFORMATION	
Location	Auburn, Ala.
Founded	1856
Enrollment	29,776
	Tigers
Colors	Burnt Orange and Navy Blue
Facility (Capacity)	Auburn Arena (9,121)
President	Dr. Steven Leath
Director of Athletics	Allen Greene
Sr. Assoc. AD/SWA	Monique Holland
WOMENIC DACKETDALL III	CTORV

MOMENIC PACIFED ALL LUCTORY
WOMEN'S BASKETBALL HISTORY
First Year of Women's Basketball1971
All-Time Record (Years)931-475 (48th)
All-Time SEC Record (since 1981)233-234
All-Time Home Record431-117
at Auburn Arena (since 2010) 84-46
NCAA Tournament Appearances20
Last NCAA App./Result2017 - First Round
SEC Regular-Season Championships5
SEC Tournament Championships4
1981, 1987, 1990, 1997

#### **COACHING & SUPPORT STAFF**

Head Coach

neau Coacii Teili Williams-Floumoy
Alma Mater, YearPenn State, 1991
Overall Record263-201 (.567) / 15th year
Auburn Record 120-97 (.553) / 7th year
Associate Head Coach (Year at Auburn) Ty Evans (7th)
Alma Mater, Year Wisconsin-Whitewater (1995)
Assistant Coach (Year at Auburn)Adrian Walters (7th)
Alma Mater, Year St. Francis (Pa.) (1987)
Assistant Coach (Year at Auburn)Clarisse Garcia (3rd)
Alma Mater, YearVillanova (2007)
Strength & Conditioning CoachClaus Souza
Director of Basketball Operations Bianca Webb
Director of Basketball Services Justin Peak
Athletic Trainer Catherine Gordon
Grad. Student Mgrs Anthony Evans. Rebecca Walthall

Terri Williams-Flournov

#### **TEAM INFORMATION**

	2017-18 Record	14-15
	2017-18 Record	5-11
À	SEC Finish	10th
	Starters Returning/Lost	4/1
	Letterwinners Returning/Lost	6/6
,	Squad Members Returning Newcomers	2
3	Newcomers	4

#### **GAMEDAY EXPERIENCE: AUBURN ARENA**

» Auburn Arena is in its ninth season as home of Auburn Basketball. The Tigers are 84-46 since moving to the Arena in 2010-11. The facility seats 9,121 for basketball and also hosts Auburn volleyball and gymnastics.



# AUBURN TIGERS SPEED CHART Overall: 18-6 SEC: 6-5 Head Coach: Territory

Daisa Alexander - DAY-zha Emari Jones - e-MAR-ee Janiah McKay - jah-NYE-uh Kiyae'White - kye-YAY Terri Williams-Flournoy - Fluh-NOY

Head Coach: Terri	Williams-Flournoy (7th Season)								
Λ	DAISA ALEXANDER	Season   Career H	-	<b>Pts</b> 22 25	<b>Reb</b> 8 8	<b>Stl</b> 5 7	<b>Ast</b> 8 8	<b>Blk</b> 1 2	• 2018 SEC All-Defensive Team • Back-to-back 22-point games at UF, Alabam • GW jumper/FT w/ :17 left at New Mexico (11
U	G • 5-8 • Jr. • Decatur, Ga. • Southwest DeKalb HS	18-19	<b>PPG</b> 12.0	<b>RPG</b> 3.2	<b>APG</b> 1.7	<b>FG</b> .401	<b>3FG</b> .351	<b>FT</b> .694	• Led SEC in steals in '18 (2.8/game) • Career-high 25 pts at Indiana (12/3/17)
1	<b>ROBYN BENTON</b>	Season Career H	-	<b>Pts</b> 16 16	<b>Reb</b> 5 5	<b>Stl</b> 3 3	<b>Ast</b> 3	<b>Blk</b> 1 1	• SEC Freshman of the Week (1/22) • GW jumper/FT w/ :8.6 left at Vandy (1/17) • 15 pts; 5-5 on 3-pt FG at Elon (12/22)
	G • 5-9 • Fr. • Conyers, Ga. • Greater Atlanta Christian	18-19	<b>PPG</b> 6.5	1.3	<b>APG</b> 0.6	.409	<b>3FG</b> .411	<b>FT</b> .667	16 pts in Auburn debut vs. Grambling (11/6     Sister of fmr. UT football player Inky Johnso
7	<b>BROOKE MOORE</b>	Season Career I	-	<b>Pts</b> 23 23	<b>Reb</b> 4 4	<b>Stl</b> 1 1	<b>Ast</b> 3 3	<b>Blk</b> 1 1	SEC Freshman of the Week (12/31)     Career-high 23 points; 5 3FG vs Ala. St. (12/     Made four 3-pointers vs. Elon, Miss. State
	G • 5-7 • Fr. • McDonough, Ga. • Henry County HS	18-19	<b>PPG</b> 5.9	1.1	<b>APG</b> 0.5	.308	<b>3FG</b> .314	<b>FT</b> 1.000	Missed first five games with injury     No. 42 national overall prospect; No. 11 gua
3	<b>ERICA SANDERS</b>	Season Career H	ligh	<b>Pts</b> 6 9	<b>Reb</b> 6 7	<b>StI</b> 4 6	<b>Ast</b> 3 5	<b>Blk</b> 1 1	• 1st career 3-pt FG to beat 3Q buzzer at Vand • 6 rebs, 3 stls vs. Alabama St. (12/29) • Made 1st app. of 18-19 vs. N. Carolina (12/2
	G • 5-10 • Sr. • San Antonio, Texas • Johnson HS	18-19	<b>PPG</b> 2.1	2.0	<b>APG</b> 1.0	.522	3FG 1.000	<b>FT</b> 1.000	Missed 1st 9 games of 18-19 w/ knee injury     Career-high 6 steals vs. LA Tech (11/19/17)
4	ABIGAYLE JACKSON	Season   Career H	ligh	<b>Pts</b> 6 13	<b>Reb</b> 6 7	<b>Stl</b> 1 3	<b>Ast</b> 1 1	<b>Blk</b> 3 3	• 6 pts, 6 reb off bench vs. Nicholls • Played 28 games in '18, started 12 • Led AU with 22 blocks in '18
	F • 6-3 • So. • Little Rock, Ark. • Little Rock Central HS	18-19	<b>PPG</b> 2.1	1.6	<b>APG</b> 0.2	.514		<b>FT</b> 1.000	• 2.0 ppg, 1.7 rpg as a freshman • #1 HS player in Arkansas in class of '17
5	<b>EMARIJONES</b>	Season Career H	ligh_	<b>Pts</b> 15 18	<b>Reb</b> 10 10	<b>Stl</b> 2 3	<b>Ast</b> 3	12	Out for season (knee); injured vs. Alabama     AU's leading 3-point shooter; 26 made in 18-19  MICAA AU American patient leading score
	G • 6-0 • Sr. • Chicago, III. • Shawnee CC	18-19	<b>PPG</b> 9.8	4.5	<b>APG</b> 1.5	<b>FG</b> .390	3FG .351	.833	NJCAA All-American, national leading score Shawnee CC in '16 (742 pts.)
10	KIYAE' WHITE	Season <u>Career I</u>	ligh	<b>Pts</b> 5 5	Reb 4 4	Stl 1 1	2 2	1	• 4 pts, 4 rebs, key steal/score at St. Joseph's • Redshirted '17-18 while rehabbing knee inj • #20 forward, 3-star by ESPN HoopGurlz • Leading rebounder at Emmaus HS
	F • 6-2 • R-Fr. • Macungie, Pa. • Emmaus HS	18-19	<b>PPG</b> 1.4	1.5	<b>APG</b> 0.4	.400	3FG	.625	
20	UNIQUE THOMPSON F•6-3•So.•Theodore, Ala.•Faith Academy	Season Career H	ligh	<b>Pts</b> 21 29	<b>Reb</b> 19 19	<b>StI</b> 4	<b>Ast</b> 4 4	<b>Blk</b> 3 <u>6</u>	Preseason All-SEC Second Team     SEC Player of the Week (2/5)     19 pts, 18 rebs vs. North Carolina (12/20     19 pts, career-hi 19 rebs at new Mexico
		18-19	<b>PPG</b> 12.9	10.3	<b>APG</b> 1.1	.574	3FG -	<b>FT</b> .602	• 10 double-doubles in 2018-19; 17 career
23	CRYSTAL PRIMM	Season Career H	ligh	18 18	9 9	<b>Stl</b> 7 7	<b>Ast</b> 5 5	1	• Forced OT and hit GW FTs vs. UGA; 13p/9r • Career-high 18 points vs. UNC (12/20) • 15 pts, 4 rebs in Auburn debut vs. Gramblin
	G • 5-11 • R-Jr. • West Palm Beach, Fla. • Duke	18-19		4.0	1.6	.490		.731	Career-high 7 steals vs. Miss. State (1/14)     Redshirted '17-18 after transfer from Duke     Tate 8 rate 3 art 2 bills 2 stles to Advance
24	ERIN HOWARD	Season Career H	ligh	Pts 11 11	<b>Reb</b> 8 8	<b>Stl</b> 3	<b>Ast</b> 5 5	8lk 3 3	• 7 pts, 8 rebs, 3 ast, 3 blk, 2 stls at Arkansas • 1st start vs. Tenn.; career-high 11 points (1, • Had 5 assists, 3 steals at Alabama (1/10) • Ranked No. 21 forward nationally out of HS
	F/G • 6-1 • Fr. • Madison, Wis. • Madison East HS	18-19	<b>PPG</b> 3.5	3.0	1.2	.327	.226	.750	1st AU player from state of Wisconsin
33	JANIAH McKAY	Season Career I	ligh	23 29	<b>Reb</b> 6 8	<b>Stl</b> 5 6	10 13	2 2	Preseason All-SEC Second Team     SEC Player of the Week (12/23)     Season-high 23 points at Missouri (1/27)     16 pts, 6 reb, 6 ast, 3 stl at Florida (1/6)
	G • 5-6 • Sr. • Gainesville, Fla. • Gainesville HS	18-19	<b>PPG</b> 14.3	2.5	<b>APG</b> 4.3	.411	3FG .254	.811	• 2nd career dbl-dbl (16p/10a) vs. Grambling
35	NATALIE KELLY	Season I	ligh	Pts 2 2	3 3	<b>Stl</b> 1 1	Ast - -	1	Ranked as No. 38 post player nationally     Avg. 17.1 pts, 12.1 reb, 3.3 stls as HS junior     2x all-metro selection (Baton Rouge)
	F • 6-3 • Fr. • Albany, La. • Albany HS	18-19	<b>PPG</b> 0.5	<b>RPG</b> 0.8	<b>APG</b> 0.0	.250	3FG -	<b>FT</b> .375	

#### **Series History**

#### Auburn vs. Tennessee 11-44 (.200)

In Auburn: 5-14

--At Auburn Arena: 1-5 In Knoxville: 2-21

Neutral Sites: 4-9

Trend: Tennessee has won 11 of last 12 meetings

Tienu. Tennes:	SEE 116	15 WUII II U	i idst iz illeetiligs
Feb. 9, 1980	L	61-72	Knoxville, Tenn.*
Mar. 6, 1983	Ĺ	75-83	Knoxville, Tenn.*
· '			
Mar. 4, 1985	L	60-63	Oxford, Miss.*
Feb. 8, 1986	W	66-60	Knoxville, Tenn.
Jan. 14, 1987	W	75-69	Auburn
Mar. 6, 1987	W	102-96	Albany, Ga.*
Mar. 21, 1987	L	61-77	Knoxville, Tenn.@
Jan. 9, 1988	W	71-68	Knoxville, Tenn.
Mar. 7, 1988	L	70-73	Albany, Ga.*
Jan. 7, 1989	W	67-59	Auburn
Mar. 6, 1989	L	51-66	Albany, Ga.*
April 2, 1989	L	60-76	Tacoma, Wash.@
Feb. 3, 1990	L	65-76	Knoxville, Tenn.
Mar. 5, 1990	W	78-77	Albany, Ga.*
Jan. 19, 1991	W	70-65	Auburn
Mar. 3, 1991	Ĺ	62-70	Albany, Ga.*
Mar. 23, 1991	Ĺ	65-69	Knoxville, Tenn.@
Jan. 30, 1992	Ĺ	54-69	Knoxville, Tenn.
Jan. 12, 1993	Ĺ	59-70	Auburn
Jan. 15, 1994	Ĺ	46-58	Knoxville, Tenn.
Jan. 13, 1334 Jan. 14, 1995	Ĺ	43-68	Auburn
Feb. 18, 1996	Ĺ	67-72 (OT	
Feb. 15, 1997	Ĺ	63-76	Auburn
Mar. 2, 1997	W	61-59	Chattanooga, Tenn.*
Feb. 14, 1998	L	63-79	Knoxville, Tenn.
Feb. 14, 1999	Ĺ	63-73	Auburn
Feb. 27, 2000	Ĺ	76-61	Knoxville, Tenn.
Feb. 25, 2001	Ĺ	49-63	Auburn
Jan. 10, 2002	Ĺ	50-71	Knoxville, Tenn.
Jan. 27, 2002	Ĺ	53-66	Auburn
Jan. 12, 2003	Ĺ	72-81	Knoxville, Tenn.
Feb. 16, 2003	Ĺ	56-59	Auburn
Mar. 7, 2003	Ĺ	51-66	N. Little Rock, Ark.*
Feb. 4, 2004	Ĺ	61-68 (OT	
Jan. 20, 2005	Ĺ	71-81	Auburn
Mar. 4, 2005	Ĺ	54-64	Greenville, S.C.*
Feb. 23, 2006	Ĺ	56-81	Knoxville, Tenn.
Mar. 3, 2006	Ĺ	45-77	Little Rock, Ark.*
Feb. 8, 2007	Ĺ	62-72	Auburn
Jan. 10, 2008	Ĺ	52-85	Knoxville, Tenn.
Jan. 25, 2009	W	82-68	Auburn
Mar. 7, 2009	W	78-58	N. Little Rock, Ark.*
Jan. 28, 2010	L	56-85	Knoxville, Tenn.
Jan. 23, 2011	L	53-73	Auburn
Jan. 1, 2012	L	52-73	Auburn
Feb. 5, 2012	Ĺ	61-82	Knoxville, Tenn.
Jan. 17, 2013	Ĺ	66-75	Auburn
Feb. 21, 2013	Ĺ	61-83	Knoxville, Tenn.
Feb. 20, 2014	Ĺ	63-93	Knoxville, Tenn.
Jan. 15, 2015	Ĺ	42-54	Auburn
Jan. 10, 2016	Ĺ	52-79	Knoxville, Tenn.
Jan. 19, 2017	W	79-61	Auburn
Jan. 4, 2018	L	59-70	Knoxville, Tenn.
March 1, 2018	Ĺ	61-64	Nashville, Tenn.*
Jan. 3, 2019	Ĺ	69-78	Auburn
, ,	_	-5.5	

\*SEC Tournament
@ NCAA Tournament

#### **Auburn Women's Basketball Ouick Hitters**

- This is the 56th meeting between Auburn and Tennessee in women's basketball
- Tennessee leads the all-time series 44-11, including a 21-2 advantage in games played in Knoxville
- The Lady Vols won an earlier meeting this season 78-69 in Auburn on Jan. 3
- Auburn leads the SEC and ranks 5th in the NCAA in steals per game (12.6)
- Auburn has forced 20 or more turnovers in 18 of 24 games this season
- Aubuli ilas foiceu 20 of filole tufflovers ili 16 of 24 gaines tills seasoff
- The Tigers are averaging 24.2 points per game off opponent turnovers
- Auburn has played more road + neutral games than anyone else in the SEC; the Tigers are 9-2 in true road games and
   11-2 in all games away from Auburn Arena
- Auburn's 5 SEC road wins are tied for the most in program history Auburn was 5-0 on the road in 1988-89 and 5-2 in 2008-09
- With 18 wins already, Auburn has matched the best total of regular-season wins under Terri Williams-Flournoy (also won 18 regular-season games in 2015-16)
- Sophomore Unique Thompson has recorded 10 double-doubles in 24 games, including three straight against New Mexico, lowa State and UL-Lafayette; she now has 17 in her career, 8th-most in Auburn history
- Thompson was named SEC Player of the Week after averaging 17.0 points and 10.5 rebounds in wins over Ole Miss and Georgia
- Senior Janiah McKay became Auburn's 12th all-time player to reach the 1,500-point plateau; she is now 11th in scoring in Auburn history with 1,543 points after passing Tyrese Tanner (1,515) vs. Georgia
- McKay is the first player in Auburn history with 1,500 points, 400 assists and 200 steals
- Auburn rallied from a 13-point, fourth-quarter deficit to defeat Georgia 59-58 in overtime on Feb. 3; the Tigers forced 28 turnovers one shy of a season high and tied the Auburn record for steals against an SEC opponent with 21
- Auburn is 2-0 in overtime games this season and now 21-20 all-time
- Junior Crystal Primm had a career-high 7 steals vs. Mississippi State, tied for the most by an SEC player this season and the most in a conference game so far in 2019
- Primm also had a career-high 9 rebounds, along with the game-tying layup and game-winning free throws, in Auburn's comeback win over Georgia on Feb. 3
- All six of Auburn's losses this season have come to teams ranked in the AP Top 25 either currently ranked (lowa State) or ranked at the time of the game (Tennessee, Mississippi State, Texas A&M, Missouri, Kentucky)
- Auburn rallied from a 20-point, third-quarter deficit at Vanderbilt on Jan. 17 to win 72-70; it's the largest comeback in an SEC game since 2003 and believed to be the biggest in Auburn history
- Freshman Robyn Benton hit the game-winning shot + free throw at Vanderbilt and was named SEC Freshman of the Week
- Auburn shot 63.3% (38-of-60) from the field in a 96-44 win at Elon on Dec. 22; it was Auburn's best shooting day since hitting 64.2% (34-of-53) in a 91-62 win at UAB on Nov. 26, 2008
- Auburn broke the school record for 3-pointers for the second time in 20 days on Dec. 22, hitting 14 treys in a 96-44 win at Elon; 11 of the 14 Auburn 3-pointers were made by freshmen
- · Auburn's 96 points at Elon on Dec. 22 were its most in a true road game since a 96-71 win at UAB on Dec. 14, 1999

#### Moving On Up (Auburn Career Milestone Watch). . .

- Janiah McKay is 11th in career points scored with 1,543; needs 40 to tie for 10th (Angie Hannah, 1,583)
- Janiah McKay is 9th in career assists with 417; needs 73 to tie for 7th (Chantel Tremitiere, 490)
- Janiah McKay is 9th in career steals with 212; needs 11 to tie for 8th (Hasina Muhammad, 223)
- Janiah McKay is 3rd in career free throws made with 408; needs 30 to tie for 2nd (Carolyn Jones, 438)
- Janiah McKay is 7th in career free-throw percentage (.770)
- Janiah McKay is the first player in Auburn history with 1,500 points, 400 assists and 200 steals
- Unique Thompson is 8th in career double-doubles (17); needs 2 to tie for 7th (Becky Jackson, 19)
- **Unique Thompson** needs 15 rebounds to enter the Auburn all-time top 30 (Ruthie Bolton, 490)

#### INDIVIDUAL CATEGORY LEADERS

Auburn		Tennessee
	Points	
Unique Thompson - 10.3	Rebounds	Rennia Davis - 7.9
Janiah McKay - 4.3	Assists	Evina Westbrook - 5.1
Janiah McKay - 2.4	Steals	Evina Westbrook - 1.8
Unique Thompson - 0.8	Blocks	Kasiyahna Kushikituah - 0.7
Janiah McKay - 31.7	Minutes Played	Rennia Davis - 31.4
Unique Thompson574	Field Goal Percentage	Cheridene Green528
Robyn Benton411	3-Point Percentage	Evina Westbrook389
Janiah McKay811	Free-Throw Percentage	Rennia Davis869

#### 2018-19 AUBURN WOMEN'S BASKETBALL

#### **OPENING TIP**

- The Auburn Tigers play their next-to-last SEC road game of the season Thursday night when they travel to Knoxville to face the Tennessee Lady Volunteers. Game time is 6 p.m. CT at Thompson-Boling Arena.
- Auburn is 18-6 (6-5 SEC) on the season; the Tigers held on for a 75-72 win at Arkansas on Sunday.
- Tennessee enters Thursday's game at 15-8 overall (4-6 SEC). The Lady Vols fell 91-63 at No. 6 Mississippi State on Sunday.

#### **LAST TIME OUT**

- Four Tigers scored in double-figures, and the Auburn women's basketball team held off a late Arkansas rally to earn a thrilling 75-72 win Sunday afternoon at Bud Walton Arena.
- The Tigers (18-6, 6-5 SEC) saw a 17-point thirdquarter lead evaporate as Arkansas' Chelsea Dungee scored 41 points - 32 of them in the second half - but got two late defensive stops and made clutch free throws to hold on for their fifth SEC road win of the year.
- Arkansas took a 71-70 lead with 1:39 to play after Dungee hit four straight free throws. But a steal by Unique Thompson, a subsequent Arkansas foul and two free throws gave the Tigers the lead back at 72-71. Thompson then blocked a Dungee jumper at the other end, Daisa Alexander got the rebound, then hit two more free throws with 4.2 left to make it 74-71.
- Auburn would foul Dungee before she could attempt a tying 3-pointer, and she missed the first and made the second to give Auburn the ball back with a 2-point lead. Robyn Benton was fouled before the clock started, made one of two, and Arkansas could not get a shot off before the buzzer.
- Thompson picked up her 10th double-double of the season with 13 points and 12 rebounds, including the two clutch free throws in the final seconds. Alexander led the Tigers with 18 points, Janiah McKay added 13 along with six assists, and Benton scored 11. Erin Howard had one of her best all-around games of the season with 7 points, a career-high 8 rebounds, 3 assists, 3 blocks and 2 steals.

#### **UP NEXT**

Auburn begins a three-game home stand Sunday afternoon as rival Alabama visits Auburn Arena. Game time is 3 p.m. CT with the broadcast on SEC Network; it will be Auburn's "Pink Game" for breast cancer awareness, and fans are encouraged to wear pink.

#### AN AUBURN WIN WOULD...

- Be Auburn's 19th win of the year, the highest regular-season total since 2008-09 (27).
- Give Auburn its sixth road win in SEC play, setting a new school record for conference road wins (previous: 5 in 1988-89 and 2008-09).
- Be Auburn's first win in Knoxville since 1988 and third all-time.

#### **AUBURN VS. TENNESSEE**

- This is the 56th meeting between Auburn and Tennessee, the second of two regular-season meetings this season. Tennessee won the season's first meeting 78-69 on Jan. 3 in Auburn.
- Tennessee is 44-11 all-time against Auburn and has won 11 of the last 12 meetings. The Lady Vols pulled away in the final two minutes for a 70-59 win last season in Knoxville.

#### LAST MEETING (Jan. 3, 2019 in Auburn): #10 Tennessee 78, Auburn 69

Auburn sophomore Unique Thompson picked up her seventh double-double of the season, but the Tigers came up short in a 78-69 loss to No. 10 Tennessee Thursday night in the SEC opener for both teams at Auburn Arena.

- The Tigers (12-2, 0-1 SEC) had trouble getting shots to fall, despite having 20 more attempts from the floor than the Lady Vols (12-1, 1-0). Meanwhile, Tennessee shot 54 percent from the field and pulled away late to secure the win.
- Thompson finished with 19 points and 12 rebounds along with two assists, two steals and a block in 36 minutes of action. All five Auburn starters scored in double figures. Crystal Primm had 16 points, Daisa Alexander added 13, and Janiah McKay had 10. Freshman Erin Howard, making her first career start in place of injured senior Emari Jones, scored a career-high 11 points, including three 3-pointers, to go along with four rebounds.
- Auburn forced Tennessee into 23 turnovers but was only able to convert those into 20 points. Neither bench was effective - Auburn's bench was held scoreless while the Lady Vols got just three points from their reserves. The Lady Vols also outrebounded Auburn 43-

#### SCOUTING TENNESSEE

- Tennessee is 15-8 on the season and 4-6 in SEC play. After defeating Auburn to open SEC play, the Lady Vols dropped their next six games but have since won three of their last four.
- The Lady Vols average 76.5 points per game and give up 67.7 per game. Tennessee is the secondleading scoring team in the SEC and leads the league in rebounding with 45.2 per game.
- Evina Westbrook is Tennessee's leading scorer with 16.0 points per game and ranks third in the SEC with 5.1 assists/game; Rennia Davis adds 14.8 per game and a team-leading 7.9 rebounds.

#### **SCOUTING AUBURN**

- Auburn is 18-6 on the season and 6-5 in the SEC. All six Auburn losses have come to teams that are currently or were at the time of the game ranked in the AP Top 25.
- The Tigers average 74.8 points/game, fourthbest in the SEC. Auburn also forces an average of 21.2 opponent turnovers, which also ranks second in the SEC and 17th nationally.
- Senior point guard Janiah McKay averages a teamleading 14.3 points/game and has topped 20 points five times, including a season-high 23 at Missouri. She is also second in the SEC with 2.4 steals/game.
- Sophomore forward Unique Thompson can be a force under the basket and has been key to Auburn's success this year. She has 10 double-doubles in 24 games and averages 12.9 points and 10.3 rebounds (3rd in SEC). She has 17 career double-doubles, 8th-most in Auburn history and 5th among active SEC players. She was named SEC Player of the Week last week.
- Redshirt junior Crystal Primm has given Auburn consistent minutes in her first season on The Plains, averaging 11.4 points and 4.0 rebounds. A transfer from Duke after the 2016-17 season, Primm scored a careerhigh 18 points against her former school's archrival, North Carolina, on Dec. 20. She also had a career-high 7 steals vs. Mississippi State, and she had a career-high 9 rebounds and made the game-tying and game-winning shots in an OT win over Georgia.
- Junior Daisa Alexander is averaging 12.0 points/ game and has been Auburn's leading scorer in four SEC games (22 vs. Florida & Alabama; 18 vs. Mississippi State & Arkansas). She is third in the SEC in steals with
- The Tigers' incoming freshman class was ranked No. 13 by ESPN HoopGurlz and included two top-50 prospects in Robyn Benton (#17 overall; #6 guard) and

#### SEC Standings & Schedule

(thru games of Feb. 11)						
	SEC	Ga	mes	All	Gan	1es
	W	L	Pct.	W	L	Pct.
Mississippi St.	10	0	1.000	22	1	.956
South Carolina	9	1	.900	17	6	.739
Texas A&M	7	3	.700	18	5	.783
Kentucky	7	4	.636	20	5	.800
Missouri	7	4	.636	18	7	.720
AUBURN	6	5	.545	18	6	.750
Georgia	5	5	.500	14	9	.609
LSU	5	5	.500	14	8	.636
Arkansas	5	6	.454	16	9	.640
Tennessee	4	6	.400	15	8	.652
Alabama	3	8	.273	11	13	.458
Ole Miss	2	8	.200	8	16	.333
Florida	2	9	.181	6	18	.250
Vanderbilt	1	9	.100	6	17	.261

#### Sunday, Feb. 10

- \*Auburn 75, Arkansas 72
- Georgia 93, Florida 58
- \*Mississippi State 91, Tennessee 63
- \*Missouri 69, Vanderbilt 46

#### Monday, Feb. 11

\*Kentucky 68, Alabama 53 Connecticut 97, South Carolina 79

#### Thursday, Feb. 14

*Auburn at Tennessee	6 p.m.	SEC+
*Georgia at South Carolina	6 p.m.	SECN
*LSU at Texas A&M	6:30 p.m.	SEC+
*Vanderbilt at Ole Miss	7 p.m.	SEC+
*Missouri at Mississippi State	8 p.m.	SECN

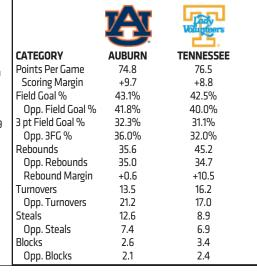
#### Sunday, Feb. 17

*Arkansas at Kentucky	1 p.m.	SEC+
*South Carolina at Florida	1 p.m.	SEC+
*Mississippi St. at Texas A&M	1 p.m.	SECN
*Alabama at Auburn	3 p.m.	SECN
*Tennessee at Missouri	4 p.m.	ESPN2
*LSU at Vanderbilt	5 p.m.	SECN

#### Monday, Feb. 18

\*Ole Miss at Georgia SECN

#### Inside the Numbers



#### Associated Press Top 25

	(Week 15: Feb. 11)					
Rk	Team	Record	Prev			
1	Baylor (22)	21-1	1			
2	Louisville (3)	23-1	2			
3	Oregon (3)	23-1	3			
4	Connecticut	21-2	5			
5	Mississippi State	22-1	6			
6	Notre Dame	22-3	4			
7	Maryland	22-2	10			
8	Marquette	21-3	8			
9	Oregon State	20-4	7			
10	Stanford	19-4	11			
11	South Carolina	17-5	12			
12	NC State	21-2	9			
13	Gonzaga	22-2	13			
14	lowa	19-5	16			
15	Texas	19-5	14			
16	Syracuse	18-5	15			
17	Kentucky	19-5	19			
18	Iowa State	18-5	22			
19	Arizona State	16-6	20			
20	Miami	21-5	25			
21	Florida State	20-4	24			
22	Texas A&M	18-5	18			
23	Rutgers	17-6	20			
24	Michigan State	16-6	23			
25	South Dakota	22-3	NR			

**Also receiving votes:** Utah, Central Florida, Drake, UCLA, Rice, **Missouri**, Boise State, Minnesota, West Virginia, Ohio, South Dakota State.

#### **USA TODAY Coaches' Top 25**

	OJA TODAT CORCITES TOP 25				
	(Week 15: Feb. 12)				
Rk	Team	Record	Prev		
1	Baylor (27)	21-1	1		
2	Louisville (2)	23-1	2		
3	Oregon (3)	23-1	3		
4	Connecticut	22-2	5		
5	Mississippi State	22-1	6		
6	Notre Dame	22-3	4		
7	Marquette	21-3	7		
8	Maryland	22-2	8		
9	Oregon State	20-4	10		
10	Stanford	19-4	11		
11	NC State	21-2	9		
12	Gonzaga	22-2	12		
13	lowa	19-5	16		
14	South Carolina	17-6	13		
15	Texas	19-5	15		
16	Syracuse	18-5	14		
17	Arizona State	16-6	18		
18	Kentucky	20-5	17		
19	Florida State	20-4	19		
20	Miami	21-5	25		
21	Iowa State	18-5	23		
22	Michigan State	17-6	21		
23	Texas A&M	18-5	22		
24	Rutgers	17-6	24		
25	South Dakota	22-3	NR		

**Also receiving votes: Missouri**, Utah, Central Florida, Drake, DePaul, **New Mexico**, California, UCLA, **North Carolina**.

Brooke Moore (#42 overall; #11 guard). Benton and Moore have both been named SEC Freshman of the Week this year. In addition, freshman Erin Howard has moved into the starting lineup in SEC play, replacing injured senior Emari Jones.

#### TURNING UP THE PRESSURE

- Auburn has forced at least 20 turnovers in 13 of their last 15 games and 18 of 23 this season. The Tigers are averaging 24.7 points off opponent turnovers.
- >> The Tigers are 6-0 this season and 50-8 under Coach Flo when forcing at least 25 turnovers.
- Auburn forced 28 turnovers, converting those into 22 points, in a 59-58 OT win over Georgia on Feb. 3. The Tigers' 21 steals in the game were tied for the most in Auburn history against an SEC opponent.
- "The Tigers scored 38 points off 27 North Carolina turnovers in an 86-81 OT win on Dec. 20 in Myrtle Beach, the most points off turnovers since scoring 41 vs. George Mason on Dec. 23, 2015.
- Auburn forced a season-high of 29 turnovers against Samford on Dec. 16, turning those into 30 points. The Tigers then forced 23 turnovers by Coastal Carolina two days later, scoring another 30 points.
- As of Feb. 4, Auburn ranks No. 6 in the nation in turnover margin (+8.2), No. 5 in steals per game (12.8) and No. 12 in turnovers forced (21.8).
- " Last season, the Tigers forced at least 20 turnovers in 23 of 29 games, including 10 games with at least 25 opponent turnovers. Auburn was 8-2 last year when forcing at least 25 turnovers. Auburn ranked No. 2 in the nation in steals (13.2/game) and No. 3 in turnovers forced (22.9) for the 2017-18 season.

#### GAMES WITH 25+ OPPONENT TURNOVERS (2018-19)

TOs	Pts Off	Opponent	Date	Result
29	30	Samford	12/16/18	W 73-46
28	22	Georgia	2/3/19	W 59-58 (OT)
27	38	North Carolina	12/20/18	W 86-81 (OT)
26	27	UL-Lafayette	11/25/18	W 71-59
25	27	at Xavier (La.)	11/28/18	W 77-58
25	28	at Alabama	1/10/19	W 66-56

#### **ROAD WARRIORS**

- At 9-2 on the road (11-2 in road + neutral games), Auburn is having its best season away from home in 10 years. The last time Auburn won at least nine true road games was the 2008-09 season, when the Tigers went 13-3 on the road and captured the SEC regular-season title.
- ... Auburn has played more road + neutral games than any other team in the SEC (as of 2/11) and has the second-best record in those games in the league; only Mississippi State at 10-1 on the road (no neutral games) has been better.
- >> The Tigers are 5-1 in road SEC games, a tremendous turnaround after going 0-8 on the road in league play a year ago. Auburn's five road wins in league play have tied for the most in program history, matching the 1988-89 team (5-0) and the 2008-09 team (5-2).
- "Maybe it's the bus driver when "Mr. Moe" is driving the bus for the Tigers on road and neutral games, Auburn is a perfect 9-0. The only road games where "Mr. Moe" has not been the team's driver: at New Mexico (W), at Iowa State (L), at St. Joseph's (W) and at Missouri (L).

#### **COMEBACK KIDS**

Auburn completed what is believed to be the biggest comeback in program history on Jan. 17 when the Tigers overcame a 20-point, third-quarter deficit to pull off a 72-70 win at Vanderbilt. Auburn trailed 49-29 with less than 8 minutes to play in the third quarter and outscored the Commodores 43-21 the rest of the way.

- The previous biggest comeback (with records dating to the mid-1990s) came Feb. 8, 1995, when Auburn overcame a 19-point deficit to earn a 66-64 win at Western Kentucky.
- Auburn also fought back from a 13-point deficit in the fourth quarter to earn a 59-58 OT win over Georgia on Feb. 3.
- ... Under Coach Flo, the Tigers have overcome deficits of 15 points or more on nine occasions, including five deficits of exactly 17 points.

#### LARGEST DEFICITS OVERCOME - COACH FLO ERA

Deficit	Time	Opponent	Final Score	Date
20	3Q, 7:56	at Vanderbilt	72-70	1/17/19
17	1Q, 0:24	Tennessee	79-61	1/19/17
17	3Q, 5:27	at Vanderbilt	64-59	1/12/17
17	4Q, 9:49	Indiana	71-67	11/27/16
17	2Q, 3:51	Kentucky	66-61	1/3/16
17	2H, 17:35	Alabama	70-65 (20T)	2/27/14
16	1Q, 3:19	Florida	84-55	12/31/17
16	1H, 0:19	at Tulane	70-65	11/28/13
15	1H, 7:10	Missouri	67-59	2/24/13

#### **BALANCED SCORING RETURNS**

- Auburn has four players averaging double-digit scoring. Janiah McKay, Unique Thompson, Daisa Alexander, and Crystal Primm - four of Auburn's starting five - all average at least 11 points per game.
- >> For the first time since 2008, Auburn had six players finish in double-figures in the Tigers' 97-48 win over Grambling on Nov. 6.
- y Junior Janiah McKay and freshman Robyn Benton led the way with 16 points, followed by junior Crystal Primm (15), sophomore Unique Thompson (14), and junior Daisa Alexander and senior Emari Jones (13).
- >> The last time Auburn had at least six players score 10+ points, seven players did it against Sam Houston State on Dec. 5, 2008, when the Tigers set a school record with 119 points. That night, it was KeKe Carrier (19), DeWanna Bonner (18), Alli Smalley (16), Whitney Boddie (13), Reneisha Hobbs (13), Chantel Hilliard (13) and Sherell Hobbs (13).
- >> The Tigers have had at least five players score in double figures in five games this season.

#### **SEEING DOUBLE**

- ... Auburn players have recorded 11 double-doubles through 24 games with 10 coming from sophomore Unique Thompson.
- >> Thompson had 12 first-quarter points en route to a 20-point, 12-rebound night in a 64-51 win over Ole Miss on Jan. 31 for her ninth double-double of the year. In Auburn's next road game, she scored 13 points and had 12 rebounds as the Tigers held on for a 75-72 win at Arkasnas on Feb. 10.
- >> Thompson picked up her first SEC double-double of the year with 19 points and 12 rebounds against No. 10 Tennessee on Jan. 3. She added a second conference double-double with 16 points and 13 rebounds at Vanderbilt on Jan. 17.
- >> Thompson played a career-high 43 minutes and scored 21 points with 18 rebounds in an 86-81 OT win over North Carolina on Dec. 20.
- >> Thompson earned her fifth double-double with 14 points and 17 rebounds in a 95-79 win over Oklahoma on Dec. 2.
- "Thompson had 16 points and 13 rebounds for her third straight double-double and fifth of the season vs. Louisiana-Lafayette (11/25). She has now had 3 straight double-doubles in back-to-back seasons.
- With her 19-point, 14-rebound effort at lowa State, Thompson recorded her 10th career double-double. She had reached the milestone by halftime with 16 points and 10 rebounds in the opening 20 minutes; it was the

Janiah McKay

Offensive Rebounds

Defensive Rebounds

Unique Thompson

Unique Thompson

#### 2018-19 AUBURN WOMEN'S BASKETBALL

second time in her career she had a double-double by halftime.

- Thompson's 19-point, 19-rebound double-double at New Mexico was her second of the season and marked a career-high in rebounding for the Auburn sophomore.
- Thompson picked up where she left off in 2017-18 with her eighth career double-double, notching 14 points and 13 rebounds in the season-opener against Grambling. And Janiah McKay earned the second of her career with 16 points and 10 assists.
- >> The last time two Auburn players had a doubledouble in the same game was Dec. 13, 2015, at Marquette, when Tra'Cee Tanner (13 pts/12 rebs) and Brandy Montgomery (24 pts/12 rebs) did so.

#### AUBURN SINGLE-SEASON DOUBLE-DOUBLES

ACDORIG SHINGLE SEASON DOODLE DOODLES				
D-Ds	Player	Year		
26	Lauretta Freeman	1992-93		
15	DeWanna Bonner	2007-08		
14	Monique Morehouse	1995-96		
13	C.C. Hayden	1991-92		
	Vickie Orr	1988-89		
12	DeWanna Bonner	2006-07		
	Le'Coe Willingham	2003-04		
	Sharon Stewart	1987-88		
11	C.C. Hayden	1990-91		
	Becky Jackson	1982-83		
10	Unique Thompson	2018-19		
1				

#### **RAINTHREE COUNTY**

- Auburn has broken the school record for singlegame 3-pointers twice so far this year. The most recent setting of the record game Dec. 22 at Elon when Auburn made 14 3-pointers; 11 of those came from freshmen - 5 from Robyn Benton, 4 from Brooke Moore, 2 from Erin Howard. Daisa Alexander, Emari Jones and Janiah McKay had one apiece.
- 20 days earlier, Auburn set a new school record with 13 made 3-pointers in a 95-79 win over Oklahoma on Dec. 2. The Tigers got four apiece from Jones and Benton, three from Alexander and two from Moore.
- >> The previous record for a single game had been 12, set on Dec. 5, 2007, in a 99-47 win over Colgate. Since 2000, the Tigers have made at least 10 treys in a game 10 times; the most recent was an 82-75 win at Florida on New Year's Day in 2017 when Auburn hit 11 from long range.
- Auburn is averaging 6.4 made 3-pointers per game this season with 153 makes through 24 games, which already ranks as the third-most in a season in Auburn history. The program record for 3-pointers in a season is 181 (5.7/game), set during the 2016-17 season.

#### GAMES WITH 10 OR MORE 3-POINTERS (Since 2000)

3FG	Opponent	Date	Result
14	at Elon	12/22/18	W 96-44
13	Oklahoma	12/2/18	W 95-79
12	Colgate	12/5/07	W 82-75
11	at Florida	1/1/17	W 82-75
11	Winthrop	12/16/15	W 76-33
10	UAB	11/13/15	W 85-71
10	vs. Maine	11/9/12	W 71-41
10	Alabama	2/23/12	W 81-40
10	Belmont	11/15/11	W 80-53
10	Marist	12/21/11	L 61-69
10	Iowa State	12/28/01	L 80-75 (OT)

#### **OFFENSIVE EXPLOSION**

With 97 points in the season-opening win over Grambling, Auburn hit the 90-point plateau for the fourth time in the Coach Flo era and the first since scoring 92 on Nov. 17, 2014 - also against Grambling.
Auburn's 95-point effort against Oklahoma on Dec. 2 gave the Tigers two 90-point games in the same season for the first time since the 2008-09 season, when Auburn topped the 90-point mark six times.

- >> The Tigers' 95 points against Oklahoma were the most scored by Auburn against a Power-5 conference opponent (SEC, ACC, Big Ten, Big 12, Pac-12) since 1990, when the Tigers beat Vanderbilt 96-93 in 2 OT.
- Auburn scored 96 points in a 52-point victory at Elon on Dec. 22. It marked Auburn's highest point total in a true road game since a 96-71 win at UAB on Dec. 14, 1999.
- The Tigers have scored at least 80 points in eight games this season; Auburn scored 80+ in six games combined over the previous two seasons.
- "> Under Coach Flo, Auburn is 6-0 when scoring at least 90 points and 31-1 when scoring at least 80 points.

#### **WORKING OVERTIME**

- Auburn played its first overtime game since 2017 on Dec. 20, defeating North Carolina 86-81 in the Carolinas Challenge in Myrtle Beach, S.C. It was Auburn's first OT win since defeating Arkansas 71-60 on Jan. 24, 2016.
- The Tigers rallied from a 13-point fourth-quarter deficit on Feb. 3 to force overtime at home vs. Georgia, then made free throws in the closing seconds to earn a 59-58 win. Auburn has now played multiple overtime games in the same season three of the last four years.

#### **CROSS-COUNTRY TREK**

- From Nov. 10-14 as part of the Preseason WNIT that featured road games at New Mexico and Iowa State, the Tigers traveled 3,741 miles and visited six states in five days:
- --Auburn to Atlanta Airport: 100 miles
- --Atlanta to Albuquerque: 1,271 miles
- --Albuquerque to Phoenix: 330 miles
- --Phoenix to Des Moines: 1.155 miles
- --Des Moines to Ames (and back): 80 miles
- --Des Moines to St. Louis: 237 miles
- --St. Louis to Atlanta: 468 miles
- --Atlanta to Auburn: 100 miles
- Auburn also made treks to New Orleans, Philadelphia, Myrtle Beach and Elon, N.C., as part of their non-conference schedule. The Tigers traveled a total of 7,427 miles during their non-conference season.

#### **JONES OUT FOR SEASON**

Senior Emari Jones will miss the rest of the 2018-19 season after suffering a knee injury vs. Alabama State on Dec. 29. The Chicago, Ill., native was averaging 10.7 points and 4.8 rebounds and was Auburn's leading 3-point shooter before her injury.

#### **AUBURN HONOR ROLL**

- >> Robyn Benton
- --SEC Freshman of the Week (1/22)
- » Janiah McKay
- --SEC Player of the Week (12/23)
- --WNIT All-Tournament Team
- --Preseason All-SEC Second Team
- » Brooke Moore
- --SEC Freshman of the Week (12/31)
- $\cdots \qquad \textbf{Unique Thompson}$
- --SEC Player of the Week (2/5)
- --Preseason All-SEC Second Team

#### **ON THIS DATE**

Auburn is 11-4 all-time on Feb. 14. The Tigers' last game on Valentine's Day was an 80-58 win over No. 16 Florida in 2016.

#### **NEW FACES**

>> Auburn welcomes four newcomers to the roster for

Auburn in th	e SEC & I	NCAA Sta	ats
(Thrug	ames of 2/1	2/19)	
Category	Value	SEC	NCAA
Scoring Offense	74.8	4th	44th
Scoring Defense	65.1	9th	195th
Scoring Margin	+9.7	5th	55th
Field Goal Pct.	.431	5th	58th
Field Goal Pct. Def.	.418	12th	266th
3-pt FG Pct.	.323	8th	133rd
3-pt FG Pct. Def.	.360	14th	337th
Free Throw Pct.	.720	4th	89th
Rebounds	35.6	12th	260th
Rebound Margin	+0.5	9th	178th
Off. Rebounds	13.7	5th	
Def. Rebounds	21.9	13th	
Assists	12.8	9th	198th
Assist/Turnover	0.9	6th	98th
Blocks	2.6	11th	242nd
Turnover Margin	+7.7	2nd	6th
Turnovers Forced	21.2	2nd	17th
Steals	12.6	1st	5th
INDIVIDUALS (All Game Scoring Janiah McKay	<b>25)</b> 14.3	13th	242nd
Unique Thompson	12.9	22nd	24211U
Daisa Alexander	12.0	2211u 28th	
Rebounding Unique Thompson	10.3	3rd	33rd
<b>Field Goal Pct.</b> Unique Thompson	.574	2nd	27th
Assists			
Janiah McKay	4.3	7th	119th
Free Throw Pct.			
Janiah McKay	.811	6th	98th
Crystal Primm	.731	11th	240th
Steals Janiah McKay	2.4	2nd	51st
Daisa Alexander	2.3	3rd	68th
Crystal Primm	2.2	4th	85th
Unique Thompson	1.9	7th	175th
Assist/Turnover Ratio	4.0	S.I.	444.1

1.8

3.9

6.5

111th

27th

6th

2nd

3rd

#### NCAA RPI Report (AU & Opponents)

(thru games of 2/11/19) Rk Team Record AUR	
I Rk Team Record AU Re	
1	
7 Mississippi State 22-1 L 5	9-85
10 lowa State 18-5 L 6	4-67
15 South Carolina 17-6	
21 Texas A&M 18-5 L 6	7-69
24 North Carolina 15-10 W 86-	<b>81</b> от
26 Kentucky 20-5 L 6	8-78
33 Missouri 18-7 L 6	5-74
48 New Mexico 19-3 W 7	9-76
50 AUBURN 18-6	
55 LSU 14-8	
61 Tennessee 15-8 L 6	9-78
82 Arkansas 16-9 W 7	5-72
104 Georgia 14-9 W 59-	<b>58</b> от
131 Alabama 11-13 W 6	6-56
162 Oklahoma 5-17 W 9	5-79
177 Vanderbilt 6-17 W 7	2-70
179 Nicholls State 13-9 W 8	0-59
186 Coastal Carolina 12-10 W 8	4-78
189 Elon 8-14 W 9	6-44
196 Ole Miss 8-16 W 6	4-51
210 Florida 6-18 W 6	4-56
212 Grambling 10-13 W 9	7-48
249 Alabama State 9-13 W 8	3-50
252 Louisiana-Lafayette 6-17 W 7	71-59
253 St. Joseph's 8-15 W 8	31-70
268 Samford 7-16 W7	3-46

2018-19, all freshmen. Joining the Tigers this season are Robyn Benton (G. 5-9, Convers, Ga.); Brooke Moore (G. 5-7, McDonough, Ga.); Erin Howard (G/F, 6-1, Madison, Wis.); and Natalie Kelly (F, 6-3, Albany, La.).

- The Tigers' 2018-19 freshman class was rated the No. 13 signing class in the country by ESPN HoopGurlz.
- Redshirt junior G Crystal Primm (West Palm Beach, Fla.) is eligible this season after sitting out last year under NCAA transfer rules. She transferred to Auburn from Duke in the summer of 2017 and has two years of eligibility.
- Redshirt freshman Kiyae' White (Macungie, Pa.) will be in action this season after sitting out last year while rehabbing an injury.

#### **WELCOME TO THE FAMILY**

- Auburn signed five players to NLIs during the early signing period in November.
- The Tigers will welcome Lauren Hansen (5-8, G, Setauket, N.Y.); Annie Hughes (5-9, G, Pisgah, Ala.); Maliya Perry (6-0, G/F, Pickerington, Ohio); Morgan Robinson-Nwagwu (5-8, G, Norcross, Ga.); and Sania Wells (5-7, G, Hurley, Miss.) to The Plains beginning in the fall of 2019.
- Hansen, Perry and Robinson-Nwagwu were nominated for McDonald's All-American in January.

#### **TIGERS IN THE PROS**

- DeWanna Bonner completed her ninth season in the WNBA in 2018, all with the Phoenix Mercury, after taking the 2017 season off for the birth of her twins. Bonner had one of her best pro seasons, averaging 17.3 points, 7.2 rebounds and 3.2 assists while starting all 34 games. She was a beast in the 2018 playoffs, averaging 24.0 points and 11.1 rebounds in seven postseason games. Bonner was named the Associated Press' WNBA Comeback Player of the Year.
- Brandy Montgomery is playing in Europe for her second season, currently on the roster of Luxembourg side Etzella Ettelbruck, where she is averaging over 20 points per game so far this season. Last year, she played for Visby in Sweden, averaging 16.3 points, 5.1 rebounds and 1.8 assists while helping her team to the league semifinals.

#### **Auburn Record Book Updates**

Auburn Career Scoring			
No.	Player	Years	Points
1.	DeWanna Bonner	2005-09	2,162
2.	Becky Jackson	1980-84	2,068
3.	Vickie Orr	1985-89	2,035
4.	Marianne Merritt	1975-79	1,979
5.	Carolyn Jones	1988-91	1,831
6.	Natasha Brackett	2001-05	1,716
7.	Brandy Montgomery	2013-17	1,644
8.	Mae Ola Bolton	1984-88	1,616
9.	Alli Smalley	2007-11	1,601
10.	Angie Hannah	1978-82	1,583
11.	Janiah McKay	2015-present	1,543
12.	Tyrese Tanner	2010-14	1,515
13.	Le'Coe Willingham	1999-03	1,475
14.	Lori Monroe	1979-83	1,415
15.	Tasha Hamilton	1997-01	1,402
16.	Sherell Hobbs	2005-09	1,372
17.	Linda Godby	1986-90	1,365
18.	Tra'Cee Tanner	2012-16	1,327
19.	Debra Larkin	1981-85	1,310
20.	C.C. Hayden	1989-92	1,306
21.	Katie Frerking	2013-17	1,271
22.	Conswella Sparrow	1997-00	1,249
23.	Blanche Alverson	2009-13	1,244
24.	Brenda Hill	1981-85	1,222
25.	Monique Morehouse	1992-96	1,191
26.	Lauretta Freeman	1989-93	1,188
27.	Hasina Muhammad	2001-15	1,184
	Sharon Stewart	1984-88	1,184
29.	Ruthie Bolton	1985-89	1,176
30.	Tiffany Krantz	1996-00	1,136

Auburn Career Steals				
No.	Player	Years	Steals	
1.	Mae Ola Bolton	1985-88	282	
2.	Kristen Mulligan	1993-96	253	
3.	Ruthie Bolton	1986-89	246	
4.	Debra Larkin	1982-85	242	
5.	Helene Baroody	1984-87	240	
6.	Katie Frerking	2013-17	234	
7.	Sherell Hobbs	2005-09	231	
8.	Hasina Muhammad	2011-15	223	
9.	Janiah McKay	2015-present	212	
	DeWanna Bonner	2005-09	208	

Auburn Career Free Throws Made			
No.	Player	Years	FTs
1.	DeWanna Bonner	2005-09	600
2.	Carolyn Jones	1988-91	438
3.	Janiah McKay	2015-present	408
4.	Tyrese Tanner	2010-14	376
5.	Conswella Sparrow	1997-00	346
	Le'Coe Willingham	1999-04	346
7.	Becky Jackson	1980-84	340
	Vickie Orr	1985-89	307
9.	Marianne Merritt	1975-79	305
10.	Tasha Hamilton	1997-01	296

	Auburn Career Do	ouble-Doubles	5
No.	Player	Years	D-D:
1.	DeWanna Bonner	2005-09	40
2.	Lauretta Freeman	1989-93	38
3.	C.C. Hayden	1989-92	30
4.	Le'Coe Willingham	1999-04	29
5.	Vickie Orr	1985-89	2
6.	Monique Morehouse	1992-96	24
7.	Becky Jackson	1980-84	19
8.	Unique Thompson	2017-present	17
9.	Conswella Sparrow	1997-00	1!
10.	Tra'Cee Tanner	2012-16	14
11.	Tasha Hamilton	1997-01	1
	Sharon Stewart	1984-88	1
13.	Daniellette Coleman	1992-94	1.
	Marita Payne	2002-06	1.
15.	Whitney Boddie	2005-09	1
	KeKe Carrier	2005-10	1
17.	Tia Miller	2001-04	8
	Tara Williams	1995-97	
19.	Katie Frerking	2013-17	
	Linda Godby	1986-90	
	Laticia Morris	1995-97	
	Mandisa Stevenson	2002-04	
	Tyrese Tanner	2010-14	
24.	Justine Agbatan	1995-98	(
	Brenda Hill	1982-83	1
	Kendall Mago	1988-92	1
	Samantha Williams	1991-96	(
28.	Ruthie Bolton	1985-89	!
	Jordan Greenleaf	2006-11	- 1

	Auburn Career Assists			
No.	Player	Years	Assists	
1.	Whitney Boddie	2005-09	603	
2.	Renae Halbrooks	1978-82	593	
3.	Helene Baroody	1983-87	587	
4.	Kristen Mulligan	1992-96	551	
5.	Ruthie Bolton	1985-89	526	
6.	Martha Monk	1979-81	525	
7.	Chantel Tremitiere	1987-91	490	
8.	Janiah McKay	2015-present	417	
9.	TIffany Krantz	1996-2000	414	
10.	Debra Larkin	1981-85	386	
11.	Samantha Williams	1991-96	323	
12.	Nicole Louden	2001-05	311	
13.	Katie Frerking	2013-17	307	
14.	Alli Smalley	2007-11	303	
15.	Morgan Toles	2009-11	267	
16.	Najat Ouardad	2011-13	259	
17.	Cindy Sagrera	1981-84	254	
18.	Mae Ola Bolton	1984-88	252	
19. 20	Nitasha Brown	2002-06	236	
20. 21.	DeWanna Bonner Tasha Hamilton	2005-09 1997-2001	226	
22.		1997-2001	219 214	
23.	Angie Hannah	1978-82 1987-91	214	
23.	Lynn Stevenson LaRita Spencer	1999-2001	209	
25.	Terryland Robinson	1989-93	203	
25.	Diann McNeil	1984-88	207	
27.	Justine Agbatan	1995-98	202	
28.	Nancy Derrick	2000-04	200	
20.	Sherell Hobbs	2005-04	200	
30.	Tamela McCorvey	2005-03	189	
] 50.	rameta r-iccorvey	2000 00	105	

No.	Player	Years	Pct. (FT-FTA)
1.	Carolyn Jones	1988-91	.810 (438-541)
2.	Kristen Mulligan	1992-96	.796 (191-240)
3.	DeWanna Bonner	2005-09	.795 (600-777)
4.	Laticia Morris	1995-97	.787 (233-296)
5.	Whitney Boddie	2005-09	.777 (219-282)
6.	Linda Godby	1986-90	.774 (185-239)
7.	Janiah McKay 2	015-present	.770 (408-530)
8.	Brenda Hill	1982-83	.76752 (208-271)
9.	Helene Baroody	1983-87	.76732 (155-202)
10.	Patrena Scruggs	1987-89	.749 (128-171)

	Auburn Career Re	boundin	g
No.	Player	Years	Rebounds
1.	Becky Jackson	1980-84	1,118
2.	DeWanna Bonner	2005-09	1,047
3.	Lori Monroe	1979-83	1,015
4.	Vickie Orr	1985-89	1,006
5.	Lauretta Freeman	1989-93	976
6.	Marianne Merritt	1975-79	972
7.	Le'Coe Willingham	1999-03	927
8.	Monique Morehouse	1992-96	792
9.	Jordan Greenleaf	2006-11	761
	Charlene Thomas	1984-87	761
11.	Tra'Cee Tanner	2012-16	758
12.	Sharon Stewart	1984-88	757
13.	C.C. Hayden	1989-92	749
	Kendall Mago	1988-92	749
15.	Tasha Hamilton	1997-01	663
16.	Mae Ola Bolton	1984-88	653
17.	Marita Payne	2002-06	630
18.	Katie Frerking	2013-17	627
19.	Sherell Hobbs	2005-09	612
20.	Brenda Hill	1982-85	604
21.	Blanche Alverson	2009-13	602
22.	KeKe Carrier	2005-10	600
23.	Angie Hannah	1978-82	588
24.	Linda Godby	1986-90	580
25.	Tyrese Tanner	2010-14	572
	Conswella Sparrow	1997-00	572
27.	Diann McNeil	1984-88	498
28.	Samantha Williams	1991-96	495
29.	Hasina Muhammad	2011-15	494
30.	Ruthie Bolton	1985-89	490
-	Unique Thompson	2017-preser	nt 475

#### Auburn Individual & Team Records

	Auburn individua	ı & rear
Single Game		Single Game
Points	41, Conswella Sparrow vs. South Alabama (Feb. 17, 1998)	Points
		First Half Poir
	34, Marianne Merritt vs. West Georgia (1975-76)	Second Half P
		Points in a Qu
3PT Field Goals	8, Tiffany Krantz vs. Troy State (Nov. 21, 1997)	
	16, Brandy Montgomery at Marquette (Dec. 13, 2015)	Field Goals
3PT FG Pct	1.000 (7-7), Tiffany Krantz vs. Vanderbilt (Jan. 29, 1997)	Field Goal Att
Free Throws	14, DeWanna Bonner vs. Tennessee (Jan. 25, 2009)	Field Goal Per
Free Throw Attempts	17, Becky Jackson vs. Iona (Dec. 13, 1980)	3PT Field Goa
FT Percentage	1.000 (11-11), Conswella Sparrow vs. Georgia (Jan. 17, 1998)	3PT Field Goa
		3PT FG Percei
	1.000 (11-11), Sherell Hobbs vs. Stephen F. Austin (Jan. 3, 2009)	
	1.000 (11-11), Janiah McKay vs. Texas A&M (Jan. 7, 2018)	Free Throws
	26, Marianne Merritt vs. Montevallo (1975-76)	Free Throw A
	18, Martha Monk vs. Alabama State (1980-81)	Free Throw Pe
		Rebounds
	10, Kristen Mulligan vs. NE Illinois (Dec. 18, 1992)	
		Assists
	10, Mae Ola Bolton vs. Kentucky (Feb. 3, 1987)	Blocks
Season		
	716, DeWanna Bonner (2008-09)	Steals
		J.Cais
		Opponent Tu
	259, Angie Hannah (1980-81)	Fewest Point
	544, Tara Williams (1996-97)	Fewest First I
		Fewest Secor
	70, Tiffany Krantz (1996-97)	Fewest Rebo
	197, Brandy Montgomery (2016-17)	Fewest Assist
		Fewest Field
	218, DeWanna Bonner (2008-09)	
Free Throw Attempts		Fewest Field
Free Throw Percentage		Fewest Free 7
	401, Lauretta Freeman (1992-93)	Fewest Free 7
	15.3, Marianne Merritt (1975-76)	
	141, Marita Payne (2004-05)	
	114, Marianne Merritt (1975-76)	
Double-Doubles	26, Lauretta Freeman (1992-93)	Fewest Fouls
Career		rewest runio
	2,162, DeWanna Bonner (2005-09)	
		Season
		Points
	864, Vickie Orr (1985-89)	Scoring Avera
Field Goal Attempts	1,795, Marianne Merritt (1975-79)	Field Goals
		Field Goal Att
		Field Goal Per
	688, Brandy Montgomery (2013-17)	3PT Field Goa
3PT Field Goal Percentage		3PT Field Goa
	600, DeWanna Bonner (2005-09)	3PT Field Goa
Free Throw Attempts	755, DeWanna Bonner (2005-09)	Free Throws
		Free Throw A
	1,118, Becky Jackson (1980-84)	Free Throw Pe
		Rebounds
	603, Whitney Boddie (2005-09)	Rebounding A
		Rebounding N
	377, Marita Payne (2002-06)	Assists
		Blocks
Double-Doubles	40, DeWanna Bonner (2005-09)	Steals
Triple-Doubles		Turnovers For Wins
Triple-Doubles Only three players ever at Au	ıburn, male or female, have recorded a triple-double in a game, with	Consecutive V
	ibum, maie or remaie, nave recorded a triple-double in a game, with n's team: Marita Payne and Whitney Boddie. Payne recorded the	Consecutive V
	rh 15 points, 12 rebounds and 13 blocks against Arkansas. Boddie	Losses
	: 5, 2008 with 24 points, 11 rebounds and 12 assists against Sam	203303
Houston State.	, poo,coounus ana 12 assists against sain	

......119 vs. Sam Houston State (Dec. 5, 2008) f Points ....... 63 vs. Florida Southern (Jan. 17, 1987) a Quarter......32 (4Q) vs. Indiana (Nov. 27, 2016) ......32 (4Q) vs. Oklahoma (Dec. 2, 2018) als ......51 vs. Alabama State (Dec. 2, 1986) al Attempts.......97 vs. Georgia State (Dec. 5. 1987) al Percentage.......(Dec. 18, 1982) al Percentage...........(Dec. 18, 1982) d Goals ......14 at Elon (Dec. 22, 2018) d Goal Attempts .......33 vs. lowa State (Dec. 28, 2001) Percentage ...... .833 (5-6) vs. Charleston Southern (Nov. 23, 2001) ows......38 vs. Tuskegee (1976-77) ow Attempts......54 vs. Tuskegee (1976-77) ds ......79 vs. Eastern Kentucky (Nov. 25, 1989) ......79 vs. Alabama-Huntsville (Jan. 5, 1980) ......38 vs. Georgia State (Dec. 5,1987) ......17 vs. Alabama A&M (Nov. 19, 2009) ......17 vs. South Alabama (Feb. 23, 1994) ......24 vs. Tennessee State (Dec. 5, 2001) ......24 vs. East Carolina (Dec. 5, 2015) nt Turnovers ......(Dec. 17, 2000) Points ......25 vs. Mercer (1971-72) Second Half Points ......10 vs. Mercer (1971-72) Rebounds ......17 vs. Vanderbilt (Feb. 4, 2016) Assists.................. 3 vs. Tennessee (Jan. 10, 2002) Field Goals.......12 vs. Vanderbilt (Dec. 18, 1994) ......12 vs. South Carolina (Feb. 16, 2006) Free Throws ....... 0 vs. Georgia (Feb. 12, 1983) ......4 vs. South Alabama (Feb. 20, 1991) ......4 at Kentucky (Feb. 3, 2011) ......4 at Kentucky (Jan. 17, 2016) ......4 vs. Texas A&M (Feb. 5. 2017) Turnovers...... 5 at Alabama (Feb. 26, 2004) ......5 vs. Florida (Dec. 31, 2017) ......2,945 in 1987-88 als ......1,238 in 1987-88 al Attempts.......2,468 in 1987-88 al Percentage.........524 (1,201-2,292) in 1986-87 d Goals.......181 in 2016-17 d Goal Attempts .......639 in 2016-17 ows......572 in 1989-90 ow Attempts......838 in 1989-90 ......1,652 in 1987-88 ding Average.......47.2 in 1987-88 ding Margin ......+15.7 in 1987-88 ......674 in 1987-88 ......207 in 2005-06 ......402 in 2012-13 rs Forced .......709 in 2016-17 ......32 in 1987-88/1988-89 tive Wins.......28 in 1988-89 tive Home Wins ......68 from 1986-91 ......18 in 1977-78/1978-79/2014-15

#### TIGERS' RECORD WHEN...

	2018-19	Under Coach Flo
At Home	7-4	68-33
On the Road	9-2	34-51
At a Neutral Site	2-0	18-13
When wearing white	6-4	67-27
When wearing orange	2-0	7-10
When wearing blue	9-2	41-56
When wearing pink	1-0	5-4
Leading at the half	14-2	94-20
Trailing at the half	4-3	26-71
Tied at the half	0-1	0-6
Scores 100+ points	0-0	0-0
Scores 90-99 points		6-0
Scores 80-89 points		25-1
Scores 70-79 points		35-6
Scores 60-69 points		37-23
Scores fewer than 60 points	1-1	15-67
Holds opponent to 41-50 points		30-3
Holds opponent to 31-40 points		6-0
Holds opponent to under 30 points		2-0
Force 25 or more turnovers		49-8
Shoots 50% FG or better		31-2
Shoots 40-49% FG		62-25
Shoots 39.9% or under FG		26-71
Holds opponent under 30% FG		24-2
Shoots higher FG% than opponent		97-21
Shoots lower FG% than opponent		23-71
Shoots same FG% as opponent		0-3
Shoots higher FT% than opponent.		51-36
Shoots lower FT% than opponent		68-61
Shoots same FT% as opponent		0-1
Out-rebounds opponent		75-26
Out-rebounded by opponent		39-70
Tied in rebounds		5-2
Versus ranked opponent		4-46
In overtime		4-40 5-4
Games decided by 3 points or less		11-15
Games decided by 4-5 points		11-13
, .		
Games decided by 6-10 points		28-27
Games decided by 11-20 points		34-26
Games decided by 21-30 points		23-10
Games decided by 30+ points		13-6
On Television/Digital		61-65
In November		31-13
In December		38-8
In January		17-37
In February		21-27
In March	U-U	11-11

2018-19 Auburn Superlatives	
First Half	
Most points scored in the first quarter	30, at St. Joseph's (12/6/18)
Most points scored in the second quarter	27, vs. Oklahoma (12/2/18)
	51, at Elon (12/22/18)
Fewest points scored in the first half	19, vs. Georgia (2/3/19)
Fewest points allowed in the first half	17, vs. Samford (12/16/18)
	43, at Missouri (1/27/19)
	ilf
Tewest rebounds by an opponent in the mist he	10, vs. Wichons State (11/5/10/
Second Half	
Fewest points scored in the second half	26, at Iowa State (11/13/18)
rewest points allowed in the second nair	
Most points allowed in the second hair	
Best Fu % in the second half	
Worst FG % by an opponent in the second half	
Most rebounds in the second half	25, vs. Grambling (11/6/18)
	10, vs. Tennessee (1/3/19) & at Vanderbilt (1/17/19)
Most rebounds by an opponent in the second h	alf26, vs. Mississippi State (1/14/19)
Fewest rebounds by an opponent in the second	half9, at Elon (12/22/18)
_	
Game	
Most points scored	
	59, vs. Mississippi State (1/14/19) & vs. Georgia (2/3/19)
Most points allowed	
Fewest points allowed	
Fewest points allowed Best FG %	
Fewest points allowed Best FG % Worst FG %	
Fewest points allowed Best FG % Worst FG %	
Fewest points allowed  Best FG %  Worst FG %  Best FG % by an opponent	
Fewest points allowed  Best FG %  Worst FG %  Best FG % by an opponent  Worst FG % by an opponent	
Fewest points allowed	
Fewest points allowed Best FG % Worst FG % Best FG % by an opponent Worst FG % by an opponent Most rebounds Fewest rebounds by an opponent Fewest rebounds by an opponent  Miscellaneous Highest-scoring quarter Lowest-scoring quarter Lowest-scoring opponent quarter Largest margin in a single quarter Largest margin of victory Smallest margin of defeat Smallest margin of defeat Largest halftime lead Smallest halftime lead	
Fewest points allowed Best FG % Worst FG % Best FG % by an opponent Worst FG % by an opponent Most rebounds Fewest rebounds by an opponent Fewest rebounds by an opponent  Miscellaneous Highest-scoring quarter Lowest-scoring quarter Highest-scoring opponent quarter Lowest-scoring opponent quarter Largest margin in a single quarter Largest margin of victory Smallest margin of defeat Smallest margin of defeat Largest halftime lead Smallest halftime lead Times tied at halftime	
Fewest points allowed Best FG %	
Fewest points allowed Best FG %	
Fewest points allowed Best FG %	
Fewest points allowed Best FG %	
Fewest points allowed Best FG %	
Fewest points allowed Best FG %	
Fewest points allowed Best FG %	

Game 25	Auburn at Tennessee	Feb. 14. 2019

#### 2018-19 AUBURN WOMEN'S BASKETBALL

2018-19 AUBURN	WOMEN	'S BASKE
MISCELLANEOUS STATIST	irs	
Double-Doubles	Season	Career
Unique Thompson	10	17
Janiah McKay	10	2
Jaman McKay	1	2
30+ Point Games	Season	Career
20+ Point Games	Season	Career
Janiah McKay	5	22
Daisa Alexander	3	9
Unique Thompson	3	6
Brooke Moore	1	1
10+ Rebound Games	Season	Career
Unique Thompson	12	23
Onique mompson	IZ	25
10+ Assist Games	Season	Career
Janiah McKay	1	2
,,	·	_
5+ Steal Games	Season	Career
Crystal Primm	3	3
Janiah McKay	1	6
Daisa Alexander	1	2
Erica Sanders	n	1
Little Surfaces	J	•
5+ Block Games	Season	Career
Unique Thompson	0	1
GAMES LED AUBURN IN	ı	
Scoring	Season	Career
Janiah McKay	10	38
Unique Thompson	8	13
Daisa Alexander	6	13
Robyn Benton	1	1
Emari Jones	1	1
Brooke Moore	1	1
Crystal Primm	1	1
Ciystai Filifilii	1	ı
Rebounding	Season	Career
Unique Thompson	22	41
Crystal Primm	2	2
Daisa Alexander	1	3
Erin Howard	1	1
	0	3
Emari Jones	_	_
Abigayle Jackson	0	2
Janiah McKay	0	2
Erica Sanders	0	2
Assists	Season	Career
Janiah McKay	12	69
Daisa Alexander	4	5
Erica Sanders	2	5 7
Unique Thompson	2	4
Onique Priompson	2	4

#### 2018-19 DOUBLE-DOUBLES

(includes games where lead was shared)

Emari Jones

Erin Howard

Crystal Primm

Unique Thompson vs. Grambling (14 pts, 13 reb)
Janiah McKay vs. Grambling (16 pts, 10 ast)
Unique Thompson at New Mexico (19 pts, 19 reb)
Unique Thompson at Iowa State (19 pts, 14 reb)
Unique Thompson vs. UL-Lafayette (16 pts, 13 reb)
Unique Thompson vs. Oklahoma (14 pts, 17 reb)
Unique Thompson vs. North Carolina (21 pts, 18 reb)
Unique Thompson vs. Tennessee (19 pts, 12 reb)
Unique Thompson at Vanderbilt (16 pts, 13 reb)
Unique Thompson at Ole Miss (20 pts, 12 reb)
Unique Thompson at Arkansas (13 pts, 12 reb)

1

2

1

Lest Time an Aubum Taam.  Aubum 19, Sam Houston State 54, in Elon, N.C. (Dec. 22, 2018)  Scored 100 points  Aubum 19, Sam Houston State 54, in Aubum, Ala (Dec. 5, 2008)  Scored 100 points and 555 cone 100 points and 555 co	TBALL THE STATE OF	Game 25	Auburn at Tennessee	Feb. 14, 2019
Scored 100 points	Last Time an Auburn Team			
Scored 100 points is an SEC game. Abbum 119, Sam Houston State 54, in Aubum 118, Care 1 Stored 101 points in an SEC game. Abbum 102, Francessee 59, SEC Troumparter in Album, 20, Mar. 5, 1987. Scored 101 points and lost.  Verginal 2-10. Aubum 119, Sam Houston State 54, in Aubum Ala, 2014. Scored 100 points and lost.  Verginal 2-10. Aubum 119, Sam Houston State 54, in Aubum Ala, 2014. Scored 100 points and lost.  Aubum 119, Sam Houston State 54, in Aubum Ala, 2015. Scored 100 points and lost.  Aubum 119, Sam Houston State 54, in Aubum Ala, 2015. Scored 100 points and lost.  Aubum 119, Sam Houston State 54, in Aubum Ala, 2015. Scored 100 points and lost.  Aubum 119, Sam Houston State 54, in Aubum Ala, 2015. Scored 100 points on lost 110 points 110 po			Auburn 96. Elon 44. in Elo	ın. N.C. (Dec. 22. 2018)
Scored 100 prints in an SEE game Aubum 102, Tennessee 95, SEE Tournament in Jaham, Ca. (Mar. 6), 1987. Scored 80 prints and lost Viegina Tech 92, Aubum 87 (107) in Aubum, Alb. (Dec. 5, 2018) Scored 80 prints and lost Kenterby 91, Aubum 97 (107) in Aubum, Alb. (Dec. 10, 2018) Coned 95 points and lost Kenterby 91, Aubum 97 (107) in Aubum, Alb. (Dec. 10, 2018) Scored 101 prints Aubum 119, Sam Houston State 94, In Aubum, Alb. (Dec. 10, 2018) Scored 101 prints Aubum 119, Sam Houston State 94, In Aubum, Alb. (Dec. 12, 2018) Scored 95 pop points in a half Scored 95 por points in a painter 30 (set trapare) + 155, Deceph 115 in Painted 91, Painted 115, P				
Scored 190 points and lost				
Scored St points and lost				
Scored 109 points in a half   Scored 109 points in a paint   Scored 109 points   Scored 109				
Scored   10-points   a half   Scored   50-points   scored   50-points   a half   Scored   50-p	Scored 90 points and lost	Ke	entucky 91, Auburn 90 [20T], in Aub	urn, Ala. (Feb. 2, 1986)
Scored Sp or more points in a half   G. Clord half) - V. Conbea in New Orders. I. Clore C. 20 20 18				
Scored So or more points in a sparter  30 (stugarter) - 415, logspy's in Philadephia, Pa, (Dec. 6, 2006) Scored 50 points or less in a spare  48 - 21 (sentucky) in Lesington, Xy, (Feb. 1, 2018) Scored 50 points or less and won  Auburn 47, Missound 55(ct) in jecksonnight Fa, (March 2, 2016) Scored 40 points or less and won  Auburn 47, Missound 55(ct) in jecksonnight Fa, (March 2, 2016) Scored 40 points or less in a spare  Coengla 53, Alburn 30 (in Athens, Ca. (Bar. 2, 2016) Scored 40 points or less in a spare  To points six students 47, 2016, 18 (Septiment) Scored less than 20 points in a 2nd half  Bipoint sy, Missoun (55() in Jacksonnille, Fa, (March 2, 2016) Scored less than 20 points in a 2nd half  Bipoint sy, Missoun (55() in Jacksonnille, Fa, (March 2, 2016) Had 25+ rebound margin  33 - (53-46) sv. Grambling State in Auburn, AB, (Nov. 6, 2018) Had 25+ rebound margin  33 - (53-46) sv. Grambling State in Auburn, AB, (Nov. 6, 2018) Attempted 30 free throws  36 - sv. Alabama State in Auburn, AB, (Nov. 5, 2016) Attempted 40 free throws  37 - sv. State State State (Septiment)  41 - sv. Alabama State in Auburn, AB, (Nov. 5, 2016) Attempted 30 free throws  41 - sv. Alabama State in Auburn, AB, (Nov. 5, 2016) Attempted 40 free throws  41 - sv. Alabama State in Auburn, AB, (Nov. 5, 2016) Attempted 40 free throws  41 - sv. Alabama State in Auburn, AB, (Nov. 5, 2016) Attempted 50 free throws  41 - sv. Alabama State in Auburn, AB, (Nov. 5, 2016) Attempted 50 free throws  41 - sv. Alabama State in Auburn, AB, (Nov. 5, 2016) Attempted 50 free throws  41 - sv. Alabama State in Auburn, AB, (Nov. 5, 2016) Attempted 50 free throws  42 - sv. Kentucky (22-29) in Auburn, AB, (Nov. 5, 2016) Attempted 40 free throws  43 - sv. Alabama State in Auburn, AB, (Nov. 5, 2016) Attempted 40 free throws  41 - sv. Alabama State in Auburn, AB, (Nov. 5, 2016) Attempted 40 free throws  42 - sv. Kentucky (22-29) in Auburn, AB, (Nov. 5, 2016) And 25 - steel house, AB, (Nov. 5, 2016) And 26 free throws  43 - sv. Alabama State in Auburn, AB, (Nov.				
Scored Sponts to less in a gamer				
Scored 50 points or less in a game				
Scored Sp points or less and won				
Scored less than 10 points in a quarter	Scored 50 points or less and won	Διιhιιr	n 47 Missouri 45 [SEC] in Jacksonvil	lle Fla (March 3 2016)
Scored less than 10 points in a sylater				
Scored less than 20 points in 3 and half   18 points ws. Seconglia in Auburn, Ala. (Peb. 3, 2016)   Had 35+ rebound margin   3-6 (-52-16) vs. Alabama A6M in Normal, Ala. (Nov. 19, 2018)   Had 35+ rebound margin   3-8 (-52-16) vs. Grambling State in Auburn, Ala. (Nov. 6, 2018)   Had 35+ rebound margin   3-8 (-52-16) vs. Grambling State in Auburn, Ala. (Nov. 6, 2018)   Had 36+ rebound margin   3-9 (-52-16) vs. Grambling State in Auburn, Ala. (Nov. 6, 2018)   Had 36+ rebound margin   3-9 (-52-16) vs. Grambling State in Auburn, Ala. (Nov. 5, 2018)   Had 36+ rebound margin   3-16 (-52-16) vs. Alabama State in Auburn, Ala. (Nov. 5, 2018)   Had 36+ rebound margin   3-16 (-52-16) vs. Alabama State in Auburn, Ala. (Nov. 5, 2018)   Had 36+ vs. Alabama State in Auburn, Ala. (Nov. 19, 2018)   Had 36+ vs. Alabama State in Auburn, Ala. (Nov. 19, 2018)   Had 36+ vs. Alabama State in Auburn, Ala. (Nov. 19, 2018)   Had 26- gree throws   3-9 (-52-16) vs. Tennessee (SEC) in Nachviller, Tenn. (March 1, 2018)   Had 26- gree throws   3-9 (-52-16) vs. Tennessee (SEC) in Nachviller, Tenn. (March 1, 2018)   Had 26- gree throws   3-9 (-52-16) vs. Nachviller, Tennessee (SEC)   Had 27- green   3-9 (-52-16) vs. Nachviller, Tennessee (SEC)   Had 27- green   3-9 (-52-16) vs. Nachviller, Tennessee (SEC)   Had 27- green   3-9 (-52-16) vs. Nachviller, Tennessee (SEC)   Had 27- green   3-9 (-52-16) vs. Nachviller, Tennessee (SEC)   Had 27- green   3-9 (-52-16) vs. Nachviller, Tennessee (SEC)   Had 28- green   3-9 (-52-16) vs. Nachviller, Tennessee (SEC)   Had 28- green   3-9 (-52-16) vs. Nachviller, Tennessee (SEC)   Had 28- green   3-9 (-52-16) vs. Nachviller, Tennessee (SEC)   Had 28- green   3-9 (-52-16) vs. Nachviller, Tennessee (SEC)   Had 28- green   3-9 (-52-16) vs. Nachviller, Tennessee (SEC)   Had 28- green   3-9 (-52-16) vs. Nachviller, Tennessee (SEC)   Had 28- green   3-9 (-52-16) vs. Nachviller, Tennessee (SEC)   Had 28- green   3-9 (-52-16) vs. Nachviller, Tennessee (SEC)   Had 28- green   3-9 (-52-16) vs. Nachviller, Tennessee (				
Had 35; rebound margin				
Had 29- rebound margin				
Had 2ar erbound margin	Had 35+ rebound margin	36	- (52-16) vs. Alabama A&M in Norm	nal, Ala. (Nov. 19, 2013)
Attempted 3 free throws	Had 25+ rebound margin	33 - (i	53-26) vs. Grambling State in Aubu	rn, Ala. (Nov. 6, 2018)
Attempted 35 free throws				
Attempted 40 free throws  Attempted 5 free throws or less.  5-vs. Tennessee [SEC] in Abburn, Ala, (Pot. 1), 2005.  Bid not attempt a free throw  Rever Made 20 free throws  22-vs. Kentucky (22-29) in Auburn, Ala, (Pot. 7, 2019).  Made 35 free throws  33-vs. Alabama State (39-36) in Auburn, Ala, (Rot. 3), 2019.  Made 36 free throws  32-vs. Kentucky (22-29) in Auburn, Ala, (Rot. 3), 2019.  Made 36 free throws  32-vs. Colle Miss in Auburn, Ala, (Rot. 3), 2019.  Made 36 free throws  32-vs. Colle Miss in Auburn, Ala, (Rot. 3), 2019.  Made 36 free throws  32-vs. Colle Miss in Auburn, Ala, (Rot. 3), 2019.  Made 36 free throws  32-vs. Colle Miss in Auburn, Ala, (Rot. 3), 2019.  Made 36 free throws  32-vs. Colle Miss in Auburn, Ala, (Rot. 3), 2019.  Made 36 free throws  32-vs. Colle Miss in Auburn, Ala, (Rot. 3), 2019.  Made 36 free throws  32-vs. Colle Miss in Auburn, Ala, (Rot. 3), 2019.  Made 36 free throws  32-vs. Colle Miss in Auburn, Ala, (Rot. 3), 2019.  Made 36 free throws  32-vs. Colle Miss in Auburn, Ala, (Rot. 3), 2019.  Made 36 free throws  32-vs. Colle Miss in Auburn, Ala, (Rot. 3), 2019.  Made 36 free throws  32-vs. Colle Miss in Auburn, Ala, (Rot. 3), 2019.  Made 36 free throws  32-vs. Colle Miss in Auburn, Ala, (Rot. 3), 2019.  Made 36 free throws  32-vs. Colle Miss in Auburn, Ala, (Rot. 3), 2019.  Made 36 free throws  32-vs. Colle Miss in Auburn, Ala, (Rot. 3), 2019.  Made 36 free throws  32-vs. Colle Miss in Auburn, Ala, (Rot. 3), 2019.  Made 36 free throws  32-vs. Colle Miss in Auburn, Ala, (Rot. 3), 2019.  Made 36 free throws  32-vs. Colle Miss in Auburn, Ala, (Rot. 3), 2019.  Made 36 free throws  32-vs. Colle Miss in Auburn, Ala, (Rot. 3), 2019.  Made 36 free throws  32-vs. Colle Miss in Auburn, Ala, (Rot. 3), 2019.  Made 36 free throws  32-vs. Colle Miss in Auburn, Ala, (Rot. 3), 2019.  Made 36 free throws line (minimum to attempts)  32-vs. (2-of-27), 2019.  Made 36 free throw line (minimum to attempts)  32-vs. (2-of-27), 2019.  Made 36 free throw line (minimum to attempts)  32-vs. (2-of-39).  Made				
Attempted 5 free throws or less  15 - vs. Tennessee [SEC] in Nashwille, Tenn. (March 1, 2018)  Never Made 2a free throws  22 - vs. Kentucky (22-29) in Aubum, Ala. (Feb. 2, 2018)  Made 30 free throws  31 - vs. Northwestem State (31-43) (Dec. 30, 2018)  Made 30 free throws  31 - vs. Northwestem State (31-43) (Dec. 30, 2018)  Made 30 free throws  32 - vs. Albabam State (23-96) in Aubum, Ala. (Dec. 29, 2018)  Made 30 free throws  32 - vs. Northwestem State (31-43) (Dec. 30, 2018)  Made 30 free throws  32 - vs. Northwestem State (31-43) (Dec. 30, 2018)  Made 30 free throws  32 - vs. Northwestem State (31-43) (Dec. 30, 2018)  Made 30 free throws  32 - vs. Meliss in Aubum, Ala. (Rec. 12, 2018)  Made 30 free throws  32 - vs. Georgia in Aubum, Ala. (Peb. 3, 2019)  Had 52 - steals  31 - vs. Georgia in Aubum, Ala. (Peb. 3, 2019)  Had 52 - vs. Mississippl State in Aubum, Ala. (Nov. 19, 2017)  Had 15 - blocks  15 - vs. Mississippl State in Aubum, Ala. (Nov. 19, 2017)  Had 15 - blocks  15 - at Florida International in Mam, Fla. (Dec. 29, 2018)  Lost an overtime game  Album 39, Georgia 38 (1011 in Aubum, Ala. (Feb. 27, 2014)  Played adouble overtime game  Album 50, Georgia 38 (1011 in Aubum, Ala. (Feb. 27, 2014)  Played three or more overtimes  Album 50, Say State (1011 in Aubum, Ala. (Feb. 27, 2014)  Played three or more overtimes  Album 50 for a game.  32 - vs. (Feb. 7) vs. Mississippl State in Aubum, Ala. (Feb. 27, 2014)  Played three or more overtimes  32 - vs. (Feb. 7) vs. Mississippl State in Aubum, Ala. (Feb. 27, 2014)  Played three or more overtimes  32 - vs. (Feb. 7) vs. Mississippl State in Aubum, Ala. (Feb. 27, 2014)  Played three or more overtimes  32 - vs. (Feb. 7) vs. Mississippl State in Aubum, Ala. (Feb. 27, 2014)  Played three or more overtimes  32 - vs. (Feb. 7) vs. State in Aubum, Ala. (Feb. 27, 2014)  Played State in Aubum, Ala.				
Did not attempt a free throws				
Made 25 free throws   2.7 v.S. Identicy (22-29) in Aubum, Aia. (Feb. 7, 2019)   Made 30 free throws   3.1 v.S. Northwestem State (31-43) (Dec. 29, 2018)   Made 30 free throws   3.1 v.S. Northwestem State (31-43) (Dec. 30, 2003)   Made 35 free throws   3.1 v.S. Northwestem State (31-43) (Dec. 30, 2003)   Made 35 free throws   2.5 v.S. Of this in Aubum, Aia. (Feb. 1, 2018)   Made 25 assists   2.5 v.S. Of this in Aubum, Aia. (Feb. 1, 2018)   Made 25 assists   3.2 v.S. Ceorgia in Aubum, Aia. (Feb. 3, 2019)   Mad 52 steals   3.2 v.S. Ceorgia in Aubum, Aia. (Feb. 3, 2019)   Mad 52 steals   3.2 v.S. Ceorgia in Aubum, Aia. (Feb. 3, 2019)   Mad 52 steals   3.2 v.S. Mississippi State in Aubum, Aia. (Nov. 19, 2017)   Mad 15-5 blocks   10-vs. Louisiana Tech in Aubum, Aia. (Nov. 19, 2017)   Mad 15-6 blocks   10-vs. Louisiana Tech in Aubum, Aia. (Nov. 19, 2017)   Mad 15-6 blocks   10-vs. Louisiana Tech in Aubum, Aia. (Nov. 19, 2017)   Mad 15-6 blocks   10-vs. Louisiana Tech in Aubum, Aia. (Nov. 19, 2017)   Mad 15-6 blocks   10-vs. Louisiana Tech in Aubum, Aia. (Nov. 19, 2017)   Mad 15-6 blocks   10-vs. Louisiana Tech in Aubum, Aia. (Nov. 19, 2017)   Mad 54-6 blocks   10-vs. Louisiana Tech in Aubum, Aia. (Nov. 19, 2017)   Mad 54-6 blocks   10-vs. Louisiana Tech in Aubum, Aia. (Nov. 19, 2017)   Mad 54-6 blocks   10-vs. 19, 2018   Made 19, 2019   Made				
Made 25 free throws	Made 20 free throws		22 - vs. Kentucky (22-29) in Aubı	urn, Ala. (Feb. 7, 2019)
Had 25 surovers  2.5 - at Kentucky In Lexibury, Ky (Feb. 1, 2018) Had 50 turnovers or less  9 - at Ole Miss in Oxford, Miss. (Jan. 3, 2019) Had 75 turnovers or less  9 - at Ole Miss in Oxford, Miss. (Jan. 3, 2019) Had 75 streats  Nevere Had 20-24 steals  1.5 - v.S. Mississippi State in Auburn, Ala. (Feb. 3, 2019) Had 17-14 blocks  1.6 - v.S. Louislana Tech in Auburn, Ala. (Bru. 4), 2019 Had 17-14 blocks  1.6 - v.S. Louislana Tech in Auburn, Ala. (Bru. 4), 2019 Had 18-14 blocks  1.7 - v.S. Louislana Tech in Auburn, Ala. (Bru. 4), 2019 Had 18-14 blocks  1.8 - v.S. Louislana Tech in Auburn, Ala. (Bru. 4), 2019 Had 18-14 blocks  1.9 - v.S. Louislana Tech in Auburn, Ala. (Bru. 4), 2019 Had 18-14 blocks  1.9 - v.S. Louislana Tech in Auburn, Ala. (Bru. 4), 2019 Had 18-14 blocks  1.9 - v.S. Louislana Tech in Auburn, Ala. (Bru. 4), 2019 Had 18-14 blocks  1.9 - v.S. Louislana Tech in Auburn, Ala. (Bru. 4), 2019 Had 18-14 blocks  1.9 - v.S. Louislana Tech in Auburn, Ala. (Bru. 4), 2019 Had 18-14 blocks  1.9 - v.S. Louislana Tech in Auburn, Ala. (Bru. 4), 2019 Had 18-14 blocks  1.9 - v.S. Louislana Tech Auburn, Ala. (Bru. 4), 2019 Had 18-14 blocks  1.9 - v.S. Louislana Tech Auburn, Ala. (Bru. 4), 2019 Had 18-14 blocks  1.9 - v.S. Louislana Tech Auburn, Ala. (Bru. 4), 2019 Had 18-14 blocks  1.9 - v.S. Louislana Tech Auburn, Ala. (Bru. 4), 2019 Had 18-14 blocks  1.9 - v.S. Louislana Tech Auburn, Ala. (Bru. 4), 2019 Had 18-14 blocks  1.9 - v.S. Louislana Tech Auburn, Ala. (Bru. 4), 2019 Had 18-14 blocks  1.9 - v.S. Louislana Tech Auburn, Ala. (Bru. 4), 2019 Had 18-14 blocks  1.9 - v.S. Louislana Tech Auburn, Ala. (Bru. 4), 2019 Had 18-14 blocks  1.9 - v.S. Louislana Tech Auburn, Ala. (Bru. 4), 2019 Had 18-14 blocks  1.9 - v.S. Louislana Tech Auburn, Ala. (Bru. 4), 2019 Had 18-14 blocks  1.9 - v.S. Louislana Tech Auburn, Ala. (Bru. 4), 2019 Had 18-14 blocks  1.9 - v.S. Louislana Tech Auburn, Ala. (Bru. 4), 2019 Had 18-14 blocks  1.9 - v.S. Louislana Tech Auburn, Ala. (Bru. 4), 2019 Had 18-14 blocks  1.9 - v.S. Louislana Tech A	Made 25 free throws	29 - \	vs. Alabama State (29-36) in Aubur	rn, Ala. (Dec. 29, 2018)
Had 5 turnovers   25 - at (Rentuck) in Lexington, fxy, (Feb. 1, 2018)   Had 50 turnovers or less   9 - at 0 let Miss in Oxford, Miss. (gn. 31, 2019)   Had 75 - Steals   9 - at 0 let Miss in Oxford, Miss. (gn. 31, 2019)   Had 75 - Steals   15 - vs. Mississippi State in Auburn, Ala. (gn. 4, 2019)   Had 75 - 9 steals   15 - vs. Mississippi State in Auburn, Ala. (gn. 4, 2019)   Had 10 - 14 blocks   10 - vs. Louisoian Tech in Auburn, Ala. (Rob. 3, 2014)   Had 10 - 14 blocks   10 - vs. Louisoian Tech in Auburn, Ala. (Rob. 3, 2014)   Had 10 - 14 blocks   15 - steal florid in International Indiamy Fila. (Doc. 29, 2014)   Won an overtime game   Alabama 63, Auburn 61 (1011) in Auburn, Ala. (Feb. 20, 2017)   Played a double overtime game   Alabama 63, Auburn 61 (1011) in Auburn, Ala. (Feb. 20, 2017)   Played a double overtime game   Alabama 65 (2011) in Auburn, Ala. (Feb. 20, 2017)   Played a double overtime game   Alabama 65 (2011) in Auburn, Ala. (Feb. 20, 2017)   Played a double overtime game   Alabama 65 (2011) in Auburn, Ala. (Feb. 20, 2018)   Played thee or more overtimes   70 - 4% (19 - 67 - 27), 2nd half at Elon in Elon, N. C. (Dec. 22, 2018)   Shot 60% for game   53 - 48 (19 - 67 - 27), 2nd half at Elon in Elon, N. C. (Dec. 22, 2018)   Shot 60% for game   53 - 48 (19 - 67 - 27), 2nd half at Elon in Elon, N. C. (Dec. 22, 2018)   Shot 60% for game   53 - 48 (19 - 67 - 27), 2nd half at Elon in Elon, N. C. (Dec. 22, 2018)   Shot 60 - 67 - 67 - 67 - 67 - 67 - 67 - 67 -				
Had to turnovers or less				
Had 25-2 steels				
Had 20-24 steals			_	
Had 19-4 blocks				
Had 10 - Vs. Louislain Tech in Auburn, Ala (Feb. 2, 2014)   Won an overtime game				
Non an overtime game				
Lost an overtime game	Had 15+ blocks		15 - at Florida International in Mia	mi, Fla. (Dec. 29, 2014)
Played three or more overtimes   Never   Never   Shot 70% for a half   New   New   Shot 10% for a half   New   New   Shot 10% for a half   New   New   New   Shot 10% for a half   New   New   New   Shot 10% for a half   New   N				
Played three or more overtimes.   Never				
Shot 50% for a half	Played a double overtime game	Au	ıburn 70, Alabama 65 [20T] in Aubu	ırn, Ala. (Feb. 27, 2014)
Shot Box for a game				
Shot   15% for a game   27.6% (21-of-76) v. Missouri in Auburn, Ala. (feb. 15, 2018)				
Shot 90-99.9% from the free throw line (minimum to attempts)   92-3% (12-0f-3) ts. Nicholls State in Auburn, Ala. (Nov. 9, 2018)   Shot 100% from the free throw line (minimum 10 attempts)   100% (16-0f-16) vs. Texas A6M in Auburn, Ala. (Jan. 7, 2018)   Shot 50% on 3-pointers (minimum 5 attempts)   29-4% (10-0f-34), 2nd Missouri in Columbia, Mo. (Jan. 27, 2019)   Shot 1ess than 20% in a half   18.4% (7-0f-34), 2nd half vs. Georgia in Auburn, Ala. (Feb. 3, 2019)   Shot 1ess than 20% in a half   18.4% (7-0f-38), 1st half vs. Georgia in Auburn, Ala. (Feb. 15, 2018)   Shot 195% or better and lost   18.4% (7-0f-38), 1st half vs. Georgia in Auburn, Ala. (Pec. 15, 2018)   Shot 195% or better and lost   18.4% (7-0f-38), 1st half vs. Georgia in Auburn, Ala. (Dec. 29, 2018)   Made at least 10 3-point field goals   0-0f-5vs. Southern in Auburn, Ala. (Dec. 29, 2018)   Failed to make 3 3-point field goal   0-0f-5vs. Southern in Auburn, Ala. (Dec. 17, 2007)   Had 50-5y erbounds   0-0f-5vs. Southern in Auburn, Ala. (Dec. 17, 2007)   Had 50-5y erbounds   0-0f-5vs. Southern in Auburn, Ala. (Dec. 17, 2007)   Had 50-5y erbounds   0-0f-5vs. Southern in Auburn, Ala. (Dec. 17, 2007)   Had 50-5y erbounds   0-0f-5vs. Southern in Auburn, Ala. (Dec. 17, 2007)   Had 50-5y erbounds   0-0f-5vs. Southern in Auburn, Ala. (Dec. 17, 2007)   Had 50-5y erbounds   0-0f-5vs. Southern in Auburn, Ala. (Dec. 17, 2007)   Had 50-5y erbounds   0-0f-5vs. Southern in Auburn, Ala. (Dec. 17, 2008)   Hefeated a Top-25 opponent   0-0f-5vs. Southern in Auburn, Ala. (Dec. 17, 2008)   Hefeated a Top-25 opponent   0-0f-5vs. Southern in Auburn, Ala. (Dec. 17, 2008)   Hefeated a Top-25 opponent   0-0f-6vs. Auburn 68, #16 Vanderbilt 62, in Nashville, Tenn. (Feb. 13, 2014)   Hefeated a Top-25 opponent   0-0f-6vs. Auburn 68, #16 Vanderbilt 62, in Nashville, Tenn. (Feb. 13, 2014)   Hefeated a Top-25 opponent   0-0f-6vs. Auburn 68, #16 Vanderbilt 62, in Nashville, Tenn. (Feb. 13, 2014)   Hefeated a Top-25 opponent   0-0f-6vs. Auburn 68, #16 Vanderbilt 62, in Nashville,				
Shot 2o-3ow in a half				
Shot 20-30% in a half				
Shot Ises than 20% in a half.   18.4% (7-of-38), 1st half vs. Missouri in Auburn, Ala. (Feb. 15, 2018)   Shot 55% or better and lost				
Shot 55% or better and lost.  58.1%, (25-of-34) vs. Tennessee (jan. 20, 2005)  Made at least 10 3-point field goals  10-of-35 vs. Alabama State in Auburn, Ala. (Dec. 29, 2018)  Failed to make a 3-point field goal  0-of-5 vs. Southern in Auburn, Ala. (Dec. 17, 2007)  Had 50-rebounds.  51-vs. Stephen F. Austin in Auburn, Ala. (Dec. 17, 2007)  Had 50-rebounds.  53-vs. Grambling State in Auburn, Ala. (Wov. 6, 2018)  Defeated a Top-10 opponent  Auburn 66, #7 Kentucky 61, in Auburn, Ala. (Jan. 3, 2016)  Defeated a Top-25 opponent on the road  Auburn 68, #16 Vanderbit 62, in Nashville, Tenn. (Feb. 13, 2014)  Last Time an Auburn Player  Scored 25 points  25 - Janiah McKay at Mississippi State in Starkville, Miss. (Feb. 22, 2018)  Scored 39 points  32 - Katie Frerking at Texas AEM in College Station, Texas (Feb. 5, 2017)  Scored 35 points  32 - Katie Frerking at Texas AEM in College Station, Texas (Feb. 5, 2017)  Scored 36 points  35 - DeWanna Bonner vs. Tennessee in Auburn, Ala. (Jan. 25, 2009)  Had 15-rebounds  41 - Conswella Sparrow vs. South Alabama (Feb. 17, 1998)  Had 10-rebounds  18 - Unique Thompson at Arkansas in Fayetteville, Ark. (Feb. 10, 2019)  Had 15-rebounds  18 - Unique Thompson vs. North Carolina in Myrtle Beach, S.C. (Dec. 20, 2018)  Had 10 rebounds  18 - Unique Thompson vs. North Carolina in Myrtle Beach, S.C. (Dec. 20, 2018)  Had 10 sassists  10 - Janiah McKay vs. Grambling State (Nov. 6, 2018)  Had 10 sassists  10 - Janiah McKay vs. Grambling State (Nov. 18, 2011)  Had 5 blocks  6 - Unique Thompson vs. Louisiana Tech in Auburn, Ala. (Nov. 19, 2017)  Had 7 blocks  7 - Jassany Williams vs. Duke (Nov. 18, 2011)  Had 8 steals  8 - Brandy Montgomery vs. East Carolina in Auburn, Ala. (Dec. 5, 2015)  Had 9 steals  10 - Vinique Thompson (15-16) vs. South Alabama (Feb. 17, 1998)  Attempted 25 field goals  10 - Unique Thompson (15-16) vs. South Alabama (Feb. 17, 1998)  Attempted 25 field goals  10 - Unique Thompson (15-16) vs. South Alabama (Feb. 17, 1998)  Attempted 25 field goals  10 - Unique Thompson (15				
Made at least 10 3-point field goals				
Failed to make a 3-point field goal				
Had 60+ rebounds				
Defeated a Top-25 opponent	Had 60+ rebounds		61 - vs. Stephen F. Austin in Aubu	ırn, Ala. (Dec. 17, 2007)
Defeated a Top-10 opponent				
Last Time an Auburn Player  Scored 25 points				
Last Time an Auburn Player  Scored 25 points				
Scored 25 points	Defeated a Top-25 opponent on the road	Aubur	n 68, #16 Vanderbilt 62, in Nashville	e, Tenn. (Feb. 13, 2014)
Scored 25 points	Last Time an Auburn Dlaver			
Scored 30 points		25 - Ianiah Mc	Kav at Mississinni State in Starkvillo	e. Miss. (Feh. 22, 2018)
Scored 35 points				
Had 10+ rebounds	Scored 35 points	35 - DeW	anna Bonner vs. Tennessee in Aubu	ırn, Ala. (Jan. 25, 2009)
Had 15+ rebounds	Scored 40 points		.41 - Conswella Sparrow vs. South A	labama (Feb. 17, 1998)
Had 20 rebounds	Had 10+ rebounds	12 - Unique Th	iompson at Arkansas in Fayettevill	le, Ark. (Feb. 10, 2019)
Had 10 assists	Had 15+ rebounds	Unique Thompso	n vs. North Carolina in Myrtle Beac	.h, S.C. (Dec. 20, 2018)
Had 15 assists				
Had 5 blocks				
Had 7 blocks				
Had 10 blocks				
Had 5 steals				
Had 8 steals 8 - Brandy Montgomery vs. East Carolina in Auburn, Ala. (Dec. 5, 2015) Had 10 steals 10 - Kristen Mulligan vs. Northeast Illinois in Auburn, Ala. (Dec. 18, 1992) Made 10 field goals 10 - Unique Thompson [10-18] vs. North Carolina in Myrtle Beach, S.C. (Dec. 20, 2018) Made 15 field goals 55 - Conswella Sparrow (15-16) vs. South Alabama (Feb. 17, 1998) Attempted 20 field goals 20 - Janiah McKay (9-20) at Missouri in Columbia, Mo. (Jan. 27, 2019) Attempted 25 field goals 28 - Brandy Montgomery (8-28) at Marquette in Milwaukee, Wis. (Dec. 13, 2015) Made 5 three-point field goals 5 - Brooke Moore vs. Alabama State in Auburn, Ala. (Dec. 29, 2018) Made 8 three-point field goals 8 - Tiffany Krantz vs. Troy State in Auburn, Ala. (Nov. 21, 1997) Attempted 10 three-point field goals 13 - Brooke Moore vs. Alabama State in Auburn, Ala. (Dec. 29, 2018) Attempted 15 three-point field goals 16 - Brandy Montgomery at Marquette in Milwaukee, Wis. (Dec. 13, 2015) Made 15 free throws 10 - Unique Thompson at Ole Miss in Oxford, Miss. (Jan. 31, 2019) Made 15 free throws Never				
Made 10 field goals	Had 8 steals	8 - Brandy M	Nontgomery vs. East Carolina in Aub	ourn, Ala. (Dec. 5, 2015)
Made 15 field goals	Had 10 steals	10 - Kristen M	ulligan vs. Northeast Illinois in Aubu	ırn, Ala. (Dec. 18, 1992)
Attempted 20 field goals				
Attempted 25 field goals				
Made 5 three-point field goals	Attempted 25 field goals	Brandy Montgo	rickay (9-20) at Missouri in Columb	ла, мо. уап. 27, 2019)
Made 8 three-point field goals 8 - Tiffany Krantz vs. Troy State in Auburn, Ala. (Nov. 21, 1997)  Attempted 10 three-point field goals 13 - Brooke Moore vs. Alabama State in Auburn, Ala. (Dec. 29, 2018)  Attempted 15 three-point field goals 16 - Brandy Montgomery at Marquette in Milwaukee, Wis. (Dec. 13, 21019)  Made 10 free throws 10 - Unique Thompson at Ole Miss in Oxford, Miss. (Jan. 31, 2019)  Made 15 free throws Never				
Attempted 10 three-point field goals	Made 8 three-point field goals		iffany Krantz vs. Trov State in Aubi	urn. Ala. (Nov. 21. 1997)
Attempted 15 three-point field goals				
Made 10 free throws 10 - Unique Thompson at Ole Miss in Oxford, Miss. (Jan. 31, 2019)  Made 15 free throws	Attempted 15 three-point field goals	16 - Brandy Mo	ntgomery at Marquette in Milwauk	ee, Wis. (Dec. 13, 2015)
	Made 10 free throws	10 - Unic	que Thompson at Ole Miss in Oxfor	d, Miss. (Jan. 31, 2019)
Snot IUU% at the free throw line (min. 10 attempts)				
	Snot 100% at the free throw line (min. 10 attempts)	<u> 11-11 -</u>	janiah McKay vs. Texas A&M in Aul	ourn, Ala. (Jan. 7, 2018)

#### 2018-19 AUBURN WOMEN'S BASKETBALL

#### 20 NCAA Tournaments • 3 Final Fours • 5 SEC Titles • 4 SEC Tournament Titles

#### SEC PRESEASON POLL (Media Vote) Order of Finish

- 1. Mississippi State
- 2. South Carolina
- 3. Tennessee
- 4. Georgia
- 5. Missouri
- 6. Texas A&M
- 7. Kentucky
- 8. Auburn
- 9. LSU
- 10. Alabama
- 11. Arkansas
- 12. Florida
- 13. Vanderbilt
- 14. Ole Miss

#### Player of the Year

Teaira McCowan, Mississippi State

#### All-SEC Team

Caliya Robinson, Georgia Anriel Howard, Mississippi State Teaira McCowan, Mississippi State Sophie Cunningham, Missouri Alexis Jennings, South Carolina Rennia Davis, Tennessee Chennedy Carter, Texas A&M

#### SEC PRESEASON POLL (Coaches' Vote) Order of Finish

- Mississippi State
- 2. South Carolina
- 3. Georgia
- 4. Tennessee
- 5. Missouri
- 6. Texas A&M
- Kentucky
   Auburn
- 9. LSU
- 10. Alabama
- 11. Arkansas
- 12. Florida
- 13. Vanderbilt
- 14. Ole Miss

#### Player of the Year

Teaira McCowan, Mississippi State

#### All-SEC First Team

Caliya Robinson, Georgia Maci Morris, Kentucky Anriel Howard, Mississippi State Teaira McCowan, Mississippi State Sophie Cunningham, Missouri Tyasha Harris, South Carolina Rennia Davis, Tennessee Chennedy Carter, Texas A&M

#### All-SEC Second Team

Malica Monk, Arkansas Janiah McKay, Auburn Unique Thompson, Auburn Taylor Murray, Kentucky Ayana Mitchell, LSU Shandricka Sessom, Ole Miss Amber Smith, Missouri Alexis Jennings, South Carolina Evina Westbrook, Tennessee

	A Tournaments • 3 Final Fours • 5 SEC Titles • 4 SEC Tournament Titles
Had 2 consecutive double-doubles	
Had 3 consecutive double-doubles	
Had 4 consecutive double-doubles	DeWanna Bonner: vs. SC, at OM, at UGA, vs. Vandy (Feb. 17-28, 2008)
Had 5 consecutive double-doubles	Le'Coe Willingham: vs. ALA, at ARK, vs. MSU, at UT, at UK (Jan. 22-Feb. 5, 2004)
Two players had a double-double	Unique Thompson (14 p/13 r) & Janiah McKay (16 p/10 a) vs. Grambling State (Nov. 6, 2018)
	ssistsJaniah McKay (16 pts/10 assists) vs. Grambling State (Nov. 6, 2018)
Scored 20 points & had 20 rebounds	
	h McKay (21) and Unique Thompson (21) vs. North Carolina in Myrtle Beach, S.C. (Dec. 20, 2018)
	Laticia Morris (33 points) & Tara Williams (30 points) vs. South Alabama (Jan. 14, 1997)
	aniah McKay: 25 pts vs. Texas A&M, 27 pts at South Carolina, 26 pts vs. Arkansas (Jan. 7-14, 2018)
	at Georgia in Athens, Ga. (Jan. 28, 2016)
	Thompson (19), Primm (16), Alexander (13), Howard (11), McKay (10) vs. Tennessee (Jan. 3, 2019)
Six players scored in double figures McI	(ay/Benton (16), Primm (15), Thompson (14), Alexander/Jones (13) vs. Grambling (Nov. 6, 2018)
Seven players scored in double figures	
	R. Hobbs (13 pts.), Hilliard (13 pts.) & S. Hobbs (10 pts.) vs. Sam Houston State (Dec. 5, 2008)
Two players had so rehounds Univ	que Thompson (13) and Emari Jones (10) vs. Louisiana-Lafayette in Auburn, Ala. (Nov. 25, 2008)
Three players had 10 rebounds	lordan Greenleaf (12 rebs.), DeWanna Bonner (12 rebs.) & Whitney Boddie (10 rebs.)
	vs. Oakland (Nov. 21, 2007)
	Jordan Greenleaf (40 mins.) vs. Florida in Duluth, Ga. [SEC] (Mar. 4, 2010)
	Unique Thompson (43 mins.) vs. Georgia in Auburn, Ala. (Feb. 3, 2019)
	Hasina Muhammad vs. St. John's in Auburn, Ala. (Dec. 6, 2013)
Made a shot from half-court or beyond	Brooke Moore (2nd quarter) vs. Alabama State in Auburn, Ala. (Dec. 29, 2018)
Last Time an Auburn Opponent	
Shot less than 30% in a game (SEC)	Florida - 25.5% (13-of-51) in Gainesville, Fla. (Feb. 28, 2016)
Shot less than 30% in a game (Non-conf)	Alabama State - 29.8% (14-of-47) in Auburn, Ala. (Dec. 29, 2018)
Shot 60% in a game	Vanderbilt - 61.0% in Nashville, Tenn. (Jan. 17, 2019)
	Tuskegee 105, Auburn 98 (20T) (Feb. 12, 1979)
	Never
Coored loss than 10 points in all four quarters	
Scored 100 or many points in an iour quarters	
	8 - Jacksonville (1st half) in Auburn, Ala. (Dec. 28, 2016)
	19 - Elon in Elon, N.C. (Dec. 22, 2018)
	19 - Florida in Auburn, Ala. (Dec. 31, 2017)
	56 - Alabama in Auburn, Ala. (Feb. 20, 2017)
	2F Florida International in Miami Fla (Dec 10 1007)
	25- Florida International in Miami, Fla. (Dec. 19, 1993)
Had 25-29 turnovers	
Had 25-29 turnovers Had 30-34 turnovers	
Had 30-34 turnovers Had 35+ turnovers	
Had 30-34 turnovers Had 35+ turnovers	
Had 30-34 turnovers Had 35+ turnovers Had 15 steals	
Had 30-34 turnovers	
Had 30-34 turnovers	
Had 30-34 turnovers Had 35+ turnovers Had 15 steals Had 10 blocks Failed to make a 3-point field goal Attempted 35 free throws	
Had 30-34 turnovers Had 35+ turnovers Had 15 steals Had 10 blocks Failed to make a 3-point field goal Attempted 35 free throws Made 30 free throws	
Had 30-34 turnovers Had 35+ turnovers Had 15 steals Had 10 blocks Failed to make a 3-point field goal Attempted 35 free throws Made 30 free throws Made 10 three-point field goals	
Had 30-34 turnovers Had 35+ turnovers Had 15 steals Had 10 blocks Failed to make a 3-point field goal Attempted 35 free throws Made 30 free throws Made 10 three-point field goals Made 15 three-point field goals	
Had 30-34 turnovers Had 35+ turnovers Had 15 steals Had 10 blocks Failed to make a 3-point field goal Attempted 35 free throws Made 30 free throws Made 10 three-point field goals Made 15 three-point field goals Scored 41-50 points in a game.	
Had 30-34 turnovers Had 35+ turnovers Had 15 steals Had 10 blocks Failed to make a 3-point field goal Attempted 35 free throws Made 30 free throws Made 10 three-point field goals Made 15 three-point field goals Scored 41-50 points in a game. Scored 31-40 points in a game.	
Had 30-34 turnovers Had 35+ turnovers Had 15 steals Had 10 blocks Failed to make a 3-point field goal Attempted 35 free throws Made 30 free throws Made 10 three-point field goals Made 15 three-point field goals Scored 41-50 points in a game. Scored 30 points or less.	
Had 30-34 turnovers Had 35+ turnovers Had 15 steals Had 10 blocks Failed to make a 3-point field goal Attempted 35 free throws Made 30 free throws Made 10 three-point field goals Made 15 three-point field goals Scored 41-50 points in a game. Scored 30 points or less.	
Had 30-34 turnovers Had 35+ turnovers Had 15 steals Had 10 blocks Failed to make a 3-point field goal Attempted 35 free throws Made 30 free throws Made 10 three-point field goals Made 15 three-point field goals Scored 41-50 points in a game. Scored 31-40 points in a game. Scored 30 points or less. Scored 25 points or less.	
Had 30-34 turnovers Had 35+ turnovers Had 15 steals Had 10 blocks Failed to make a 3-point field goal Attempted 35 free throws Made 30 free throws Made 10 three-point field goals Made 15 three-point field goals Scored 41-50 points in a game. Scored 31-40 points in a game. Scored 30 points or less. Scored 25 points or less. Last Time an Opposing Player	
Had 30-34 turnovers Had 35+ turnovers Had 15 steals Had 10 blocks Failed to make a 3-point field goal Attempted 35 free throws Made 30 free throws Made 10 three-point field goals Scored 41-50 points in a game. Scored 31-40 points in a game. Scored 30 points or less. Scored 25 points or less. Scored 30+ points (non-conference)	
Had 30-34 turnovers Had 35+ turnovers Had 15 steals Had 10 blocks Failed to make a 3-point field goal Attempted 35 free throws Made 30 free throws Made 10 three-point field goals Made 15 three-point field goals Scored 41-50 points in a game. Scored 31-40 points in a game. Scored 30 points or less. Scored 25 points or less. Scored 30+ points (non-conference) Scored 30+ points (sEC)	
Had 30-34 turnovers Had 35+ turnovers Had 15 steals Had 10 blocks Failed to make a 3-point field goal Attempted 35 free throws Made 30 free throws Made 10 three-point field goals Made 15 three-point field goals Scored 41-50 points in a game Scored 31-40 points in a game Scored 25 points or less. Scored 25 points or less.  Last Time an Opposing Player Scored 30+ points (SEC) Scored 35+ points	
Had 30-34 turnovers Had 35+ turnovers Had 15 steals Had 10 blocks Failed to make a 3-point field goal Attempted 35 free throws Made 30 free throws Made 10 three-point field goals Made 15 three-point field goals Scored 41-50 points in a game Scored 31-40 points in a game Scored 25 points or less Scored 30 points or less Scored 30+ points (non-conference) Scored 30+ points (SEC) Scored 35+ points Attempted 25 field goals	
Had 30-34 turnovers Had 35+ turnovers Had 15 steals Had 10 blocks Failed to make a 3-point field goal Attempted 35 free throws Made 30 free throws Made 10 three-point field goals Made 15 three-point field goals Scored 41-50 points in a game Scored 31-40 points in a game Scored 30 points or less Scored 25 points or less Scored 30+ points (non-conference) Scored 30+ points (SEC) Scored 35+ points Attempted 25 field goals Scored 20 points 6 had 20 rebounds	
Had 30-34 turnovers Had 35+ turnovers Had 15 steals Had 10 blocks Failed to make a 3-point field goal Attempted 35 free throws Made 30 free throws Made 10 three-point field goals Scored 41-50 points in a game. Scored 31-40 points in a game. Scored 30 points or less Scored 25 points or less Scored 30+ points (non-conference) Scored 30+ points (sEC) Scored 35+ points Attempted 25 field goals Scored 20 points 6 had 20 rebounds Two players scored 20 points	
Had 30-34 turnovers Had 35+ turnovers Had 15 steals Had 10 blocks Failed to make a 3-point field goal Attempted 35 free throws Made 30 free throws Made 10 three-point field goals Made 15 three-point field goals Scored 41-50 points in a game. Scored 31-40 points in a game. Scored 30 points or less. Scored 25 points or less. Scored 30+ points (non-conference) Scored 30+ points (sec) Scored 35+ points Attempted 25 field goals Scored 20 points & had 20 rebounds Two players scored 20 points. Three players scored 20 points.	
Had 30-34 turnovers Had 35+ turnovers Had 15 steals Had 10 blocks Failed to make a 3-point field goal Attempted 35 free throws Made 30 free throws Made 10 three-point field goals Made 15 three-point field goals Scored 41-50 points in a game. Scored 31-40 points in a game. Scored 30 points or less. Scored 25 points or less. Scored 30+ points (non-conference) Scored 30+ points (sec) Scored 35+ points Attempted 25 field goals Scored 20 points & had 20 rebounds Two players scored 20 points. Three players scored 20 points.	
Had 30-34 turnovers Had 35+ turnovers Had 15 steals Had 10 blocks Failed to make a 3-point field goal Attempted 35 free throws Made 30 free throws Made 10 three-point field goals Made 15 three-point field goals Scored 41-50 points in a game. Scored 31-40 points in a game. Scored 30 points or less. Scored 25 points or less. Scored 30+ points (non-conference) Scored 30+ points (sec) Scored 35+ points Attempted 25 field goals Scored 20 points 6 had 20 rebounds Two players scored 20 points Five players scored 20 points Five players scored 10 double figures	
Had 30-34 turnovers Had 35+ turnovers Had 15 steals Had 10 blocks Failed to make a 3-point field goal Attempted 35 free throws Made 30 free throws Made 10 three-point field goals Made 15 three-point field goals Scored 41-50 points in a game. Scored 31-40 points in a game. Scored 30 points or less. Scored 25 points or less. Scored 30+ points (non-conference) Scored 30+ points (sEC) Scored 35+ points Attempted 25 field goals Scored 20 points 6 had 20 rebounds Two players scored 20 points Five players scored 20 points Five players scored in double figures Six players scored in double figures	
Had 30-34 turnovers Had 35+ turnovers Had 15 steals Had 10 blocks Failed to make a 3-point field goal Attempted 35 free throws Made 30 free throws Made 10 three-point field goals Made 15 three-point field goals Scored 41-50 points in a game Scored 31-40 points in a game Scored 30 points or less Scored 25 points or less Scored 30+ points (non-conference) Scored 30+ points (sec) Scored 35+ points Attempted 25 field goals Scored 20 points 6 had 20 rebounds Two players scored 20 points Three players scored 20 points Siv players scored in double figures Six players scored in double figures Recorded a double-double	
Had 30-34 turnovers Had 35+ turnovers Had 15 steals Had 10 blocks Failed to make a 3-point field goal Attempted 35 free throws Made 30 free throws Made 10 three-point field goals Made 15 three-point field goals Scored 41-50 points in a game Scored 31-40 points in a game Scored 30 points or less Scored 25 points or less Scored 30+ points (soen-conference) Scored 30+ points (soen-conference) Scored 30+ points (soen-soen-soen-soen-soen-soen-soen-soen-	
Had 30-34 turnovers Had 35+ turnovers Had 15 steals Had 10 blocks Failed to make a 3-point field goal Attempted 35 free throws Made 30 free throws Made 15 three-point field goals Scored 41-50 points in a game. Scored 31-40 points in a game. Scored 30 points or less. Scored 25 points or less. Scored 25 points or less. Scored 30+ points (non-conference) Scored 30+ points (sec) Scored 35+ points Attempted 25 field goals Scored 20 points 6 had 20 rebounds Two players scored 20 points Three players scored 10 double figures Six players scored in double figures Recorded a double-double Recorded a friple-double.	
Had 30-34 turnovers Had 35+ turnovers Had 15 steals Had 10 blocks Failed to make a 3-point field goal Attempted 35 free throws Made 30 free throws Made 10 three-point field goals Made 15 three-point field goals Scored 41-50 points in a game. Scored 31-40 points in a game. Scored 30 points or less. Scored 25 points or less. Scored 30+ points (non-conference) Scored 30+ points (sEC) Scored 35+ points Attempted 25 field goals Scored 20 points 6 had 20 rebounds Two players scored 20 points Three players scored 20 points Five players scored in double figures Six players scored in double figures Recorded a double-double Recorded a double-double Two players recorded a double-double. Two players recorded a double-double.	
Had 30-34 turnovers Had 35+ turnovers Had 15 steals Had 10 blocks Failed to make a 3-point field goal Attempted 35 free throws Made 30 free throws Made 30 free throws Made 15 three-point field goals Made 15 three-point field goals Scored 41-50 points in a game. Scored 31-40 points in a game. Scored 30 points or less. Scored 25 points or less. Scored 30+ points (non-conference) Scored 30+ points (fon-conference) Scored 35+ points Attempted 25 field goals Scored 20 points 6 had 20 rebounds Two players scored 20 points Tive players scored 20 points Five players scored 10 double figures Six players scored in double figures Six players scored in double figures Recorded a double-double Recorded a triple-double Two players recorded a double-double Two players recorded a double-double Committed 10+ turnovers	
Had 30-34 turnovers Had 35+ turnovers Had 15 steals Had 10 blocks Failed to make a 3-point field goal Attempted 35 free throws Made 30 free throws Made 30 free throws Made 15 three-point field goals Made 15 three-point field goals Scored 41-50 points in a game. Scored 31-40 points in a game. Scored 30 points or less. Scored 25 points or less. Scored 30+ points (non-conference) Scored 30+ points (fon-conference) Scored 35+ points Attempted 25 field goals Scored 20 points 6 had 20 rebounds Two players scored 20 points Five players scored 20 points Five players scored 10 double figures Six players scored in double figures Recorded a double-double Recorded a double-double Recorded a triple-double Two players recorded a double-double Committed 10+ turnovers Had 15-19 rebounds	
Had 30-34 turnovers Had 35+ turnovers Had 15 steals Had 10 blocks Failed to make a 3-point field goal Attempted 35 free throws Made 30 free throws Made 10 three-point field goals Made 15 three-point field goals Scored 41-50 points in a game Scored 31-40 points in a game Scored 25 points or less Scored 25 points or less Scored 30+ points (non-conference) Scored 30+ points (sec) Scored 35+ points Attempted 25 field goals Scored 20 points 6 had 20 rebounds Two players scored 20 points Three players scored 20 points Five players scored in double figures Six players scored in double figures Six players scored a double-double Recorded a double-double Recorded a triple-double Two players recorded a double-double Committed 10+ turnovers Had 15-19 rebounds Had 20+ rebounds	
Had 30-34 turnovers Had 35+ turnovers Had 15 steals. Had 10 blocks. Failed to make a 3-point field goal. Attempted 35 free throws Made 30 free throws Made 10 three-point field goals Scored 41-50 points in a game. Scored 31-40 points in a game. Scored 30 points or less. Scored 25 points or less. Scored 30+ points (non-conference) Scored 30+ points (sec). Scored 35+ points Attempted 25 field goals. Two players scored 20 points Three players scored in double figures. Six players scored in double figures. Six players scored in double figures. Recorded a double-double. Recorded a double-double. Recorded a triple-double. Two players recorded a double-double. Committed 10+ turnovers. Had 15-19 rebounds. Had 10 assists.	
Had 30-34 turnovers Had 35+ turnovers Had 15 steals Had 10 blocks Failed to make a 3-point field goal Attempted 35 free throws Made 30 free throws Made 10 three-point field goals Made 15 three-point field goals Scored 41-50 points in a game. Scored 31-40 points in a game. Scored 30 points or less. Scored 25 points or less. Scored 25 points or less. Scored 30+ points (non-conference) Scored 30+ points (sec) Scored 35+ points Attempted 25 field goals Scored 20 points Two players scored 20 points Three players scored 10 double figures Six players scored in double figures Six players scored in double figures Recorded a double-double Recorded a double-double Two players recorded a double-double Two players recorded a double-double Committed 10+ turnovers Had 15-93 rebounds Had 20+ rebounds Had 10 assists Had 15 assists	
Had 30-34 turnovers Had 35+ turnovers Had 15 steals Had 10 blocks Failed to make a 3-point field goal Attempted 35 free throws Made 30 free throws Made 30 free throws Made 15 three-point field goals Scored 41-50 points in a game. Scored 31-40 points in a game. Scored 30 points or less. Scored 25 points or less. Scored 25 points or less. Scored 30+ points (non-conference) Scored 30+ points (sec) Scored 35+ points Attempted 25 field goals Scored 20 points Grebounds Two players scored 20 points Three players scored 20 points Five players scored in double figures Six players scored in double figures Recorded a double-double Recorded a double-double Recorded a double-double Two players recorded a double-double Committed 10+ turnovers Had 15-19 rebounds Had 20+ rebounds Had 10 assists Had 15 assists Had 5 blocks.	
Had 30-34 turnovers Had 35+ turnovers Had 15 steals Had 10 blocks Failed to make a 3-point field goal Attempted 35 free throws Made 30 free throws Made 30 free throws Made 15 three-point field goals Made 15 three-point field goals Scored 41-50 points in a game. Scored 31-40 points in a game. Scored 30 points or less. Scored 25 points or less. Scored 30+ points (non-conference) Scored 30+ points (sec) Scored 35+ points Attempted 25 field goals Scored 20 points 6 had 20 rebounds Two players scored 20 points Three players scored 20 points Five players scored in double figures Six players scored in double figures Six players scored in double mith points and as Recorded a double-double Recorded a double-double Recorded a triple-double. Two players recorded a double-double Committed 10+ turnovers Had 15-19 rebounds Had 10 assists Had 15 assists Had 5 blocks. Had 10 blocks	
Had 30-34 turnovers Had 35+ turnovers Had 15 steals	
Had 30-34 turnovers Had 35+ turnovers Had 15 steals. Had 10 blocks. Failed to make a 3-point field goal. Attempted 35 free throws Made 30 free throws Made 10 three-point field goals Scored 41-50 points in a game. Scored 31-40 points in a game. Scored 30 points or less. Scored 25 points or less. Scored 30+ points (non-conference) Scored 30+ points (sec). Scored 30+ points (sec). Scored 35+ points Attempted 25 field goals Two players scored 20 points Three players scored 10 double figures. Six players scored in double figures. Recorded a double-double Recorded a double-double. Recorded a double-double. Two players recorded a double-double. Committed 10+ turnovers Had 15-19 rebounds Had 10 assists. Had 15 assists Had 15 steals. Made 15 field goals.	

#### 2018-19 Auburn Individual Highs...

#### First Half

Points 16, Unique Thompson at Iowa State (11/13/18)
Field Goals Made6, 4x; last, Unique Thompson at Vanderbilt (1/17/19)
Field Goal Attempts10, 3x; last, Janiah McKay vs. Texas A&M (1/24/19)
3-Point Field Goals Made 3, 4x; last, Robyn Benton at Elon (12/22/18)
3-Point Field Goal Attempts
Free Throws Made6, Janiah McKay at New Mexico (11/11/18)
Free Throws Attempted
Rebounds 11, 2x; last, Unique Thompson vs. Oklahoma (12/2/18)
Assists 5, 2x; last, Janiah McKay vs. Nicholls State (11/9/18)
Blocked Shots2, 4x; last, Erin Howard at Arkansas (2/10/19)
Steals4, Crystal Primm vs. Mississippi State (1/14/19)

#### Second Half

Points	17, Brooke Moore vs. Alabama State (12/29/18)
Field Goals Made	
Field Goal Attempts	11, 2x; last, Janiah McKay at Missouri (1/27/19)
3-Point Field Goals Made	3, 4x; last, Brooke Moore vs. Mississippi State (1/14/19)
3-Point Field Goal Attempts	8, Brooke Moore vs. Alabama State (12/29/18)
Free Throws Made	9, Janiah McKay at St. Joseph's (12/6/18)
Free Throws Attempted	10, 2x; last, Crystal Primm vs. Coastal Carolina (12/18/18)
Rebounds	11, Unique Thompson vs. UL-Lafayette (11/25/18)
Assists	5, Janiah McKay vs. Grambling (11/6/18)
Blocked Shots	2, 5x; last, Howard/Jackson vs. Alabama State (12/29/18)
Steals	5, Crystal Primm vs. Nicholls State (11/9/18)

#### Game

Points	23, 2x; last, Janiah McKay at Missouri (1/27/19)
Field Goals Made	10, Unique Thompson vs. North Carolina (12/20/18)
Field Goal Attempts	20, Janiah McKay at Missouri (1/27/19)
3-Point Field Goals Made	5, 2x; last, Brooke Moore vs. Alabama State (12/29/18)
3-Point Field Goal Attempts	
Free Throws Made	10, 2x; last, Unique Thompson at Ole Miss (1/31/19)
Free Throws Attempted	13, Janiah McKay vs. North Carolina (12/20/18)
Rebounds	
Assists	10, Janiah McKay vs. Grambling (11/6/18)
Blocked Shots	
Steals	7, Crystal Primm vs. Mississippi State (1/14/19)

#### 2018-19 Auburn Team Highs...

#### First Half

Points	51 at Elon (12/22/18)
Field Goals Made	19 at Elon (12/22/18)
Field Goal Attempts	41 vs. North Carolina (12/20/18)
3-Point Field Goals Made	7 at Elon (12/22/18)
3-Point Field Goal Attempts17 vs. CCU	(12/18/18) & vs. Alabama State (12/29/18)
Free Throws Made	15 at New Mexico (11/11/18)
Free Throws Attempted	20 at New Mexico (11/11/18)
Rebounds	29 at New Mexico (11/11/18)
Assists	12, 2x; last at XULA (11/28/18)
Blocked Shots	3, 3x; last vs. Alabama State (12/29/18)
Steals9 vs. North Carolina (	12/20/18) & vs. Alabama State (12/29/18)

#### Second Half

Points	53 vs. Grambling (11/6/18)
Field Goals Made	22 vs. Grambling (11/6/18)
Field Goal Attempts	41 vs. Nicholls State (11/9/18)
3-Point Field Goals Made	7 vs. Oklahoma (12/2/18) & at Elon (12/22/18)
3-Point Field Goal Attempts	18 vs. Alabama State (12/29/18)
Free Throws Made16 vs	s. CCU (12/18/18) & vs. Alabama State (12/29/18)
Free Throws Attempted22 vs. Co	oastal Carolina (12/18/18) & vs. Kentucky (2/7/19)
Rebounds	25 vs. Grambling (11/6/18)
Assists	16 vs. Grambling (11/6/18)
Blocked Shots	6 vs. Alabama State (12/29/18)
Steals	14 vs. Georgia (2/3/19)

#### Game

Game	
Points	97 vs. Grambling (11/6/18)
Field Goals Made	38 vs. Grambling (11/6/18) & at Elon (12/22/18)
Field Goal Attempts	85 vs. North Carolina (12/20/18)
3-Point Field Goals Made	14 at Elon (12/22/18)
3-Point Field Goal Attempts	35 vs. Alabama State (12/29/18)
Free Throws Made	29 vs. Alabama State (12/29/18)
Free Throws Attempted	36 vs. Alabama State (12/29/18)
Rebounds	53 vs. Grambling (11/6/18)
Assists	24 vs. Grambling (11/6/18)
Blocked Shots	9 vs. Alabama State (12/29/18)
Steals	21 vs. Georgia (2/3/19)
Turnovers Forced	29 vs. Samford (12/16/18)

#### **Specialty Statistics (Auburn-Opponent)**

Opponent	Points in the Paint	Points off Turnovers	2nd-Chance Points	Fast-Break Points	Bench Points		
Grambling	<b>44</b> -22	28 <b>-19</b>	<b>28</b> -9	15-12	26-15		
Nicholls State	olls State 36-22		11-2	12-6	17-10		
at New Mexico	40-24	16-12	18-11	11- <b>26</b>	12-20		
at Iowa State 20-26		19- <b>19</b>	7-14	2-2	5-7		
Louisiana-Lafayette	32-24	27-17	7-12	12-4	22-18		
at Xavier (La.)	32-20	27-16	16-11	8-2	20- <b>32</b>		
Oklahoma	40-30	25-10	11-11	<b>16</b> -6	26-17		
at St. Joseph's	36-26	20-4	5-7	14-7	14-22		
Samford	26-22	30-3	12-3	6-4	15-24		
vs. Coastal Carolina	32-34	30-14	20 <b>-20</b>	6-2	19-29		
vs. North Carolina	42-26	<b>38</b> -16	24-13	2-6	13-25		
at Elon	40-16	27-7	18-7	12-0	41-17		
Alabama State	22-18	34-5	18-14	8-6	<b>49</b> -22		
Tennessee	34-32	20-13	19-14	2-12	0-3		
at Florida	30-14	31-12	5-7	6-4	6-21		
at Alabama	42-26	28-18	6-11	8-2	12-3		
Mississippi State	20- <b>44</b>	20-15	11-18	13-12	19-27		
at Vanderbilt	38-26	24-17	19-7	4-2	13-4		
Texas A&M	34-28	26-13	9-13	6-2	14-0		
at Missouri	26-16	20-1	10-6	0-0	13-7		
at Ole Miss	28-20	15-7	14-15	4-0	9-9		
Georgia 28-24		22-11	19-11	2-11	4-17		
Kentucky 36-20		22-14	6-7	8-12	17-20		
at Arkansas	42-16	20-13	17-13	8-2	15-17		
TOTALS	804-576	580-273	330-256	185-142	401-386		
Averages	33.5-24.0	24.2-11.4	13.8-10.7	7.7-5.9	16.7-16.1		

#### Lead-Deficit Comparison

Opponent	Largest Lead	Largest Deficit	Lead Changes	Ties	Result
Grambling	49 (4th, 0:09)	4 (1st, 8:38)	1	0	W, 97-48
Nicholls State	29 (4th, 6:21)		0	0	W, 80-59
at New Mexico	8 (2nd, 8:50)	4 (2nd, 1:14)	15	16	W, 79-76
at Iowa State	15 (2nd, 2:26)	10 (4th, 2:21)	1	2	L, 64-67
Louisiana-Lafayette	16 (4th, 6:20)		0	0	W, 71-59
at Xavier (La.)	20 (4th, 5:26)	2 (1st, 9:34)	1	2	W, 77-58
Oklahoma	22 (3rd, 8:09)	8 (1st, 1:21)	3	1	W, 95-79
at St. Joseph's	16 (1st, 0:30)	2, (1st, 8:19)	4	1	W, 81-70
Samford	34 (4th, 9:50)		0	0	W, 73-46
vs. Coastal Carolina	8 (4th, 2:32)	7 (2nd, 5:34)	17	7	W, 84-78
vs. North Carolina	11 (3rd, 5:37)	5 (2nd, 9:42)	7	6	W, 86-81 (OT)
at Elon	54 (4th, 0:20)		0	0	W, 96-44
Alabama State	37 (4th, 1:14)		0	0	W, 83-50
Tennessee	3 (1st, 9:14)	9, (4th, 0:09)	9	8	L, 69-78
at Florida	11 (4th, 0:11)	8 (3rd, 7:32)	10	5	W, 64-56
at Alabama	15 (2nd, 2:35)	2 (1st, 5:34)	2	2	W, 66-56
Mississippi State		27 (4th, 5:49)	0	2	L, 59-85
at Vanderbilt	2 (4th, 0:09)	20 (3rd, 7:56)	3	3	W, 72-70
Texas A&M	8 (2nd, 1:51)	11 (4th, 5:58)	6	4	L, 67-69
at Missouri		29 (3rd, 4:39)	0	0	L, 65-74
at Ole Miss	22 (4th, 4:39)	1 (2nd, 9:11)	1	4	W, 64-51
Georgia	2 (2nd, 9:13)	13 (4th, 9:43)	11	10	W, 59-58 (OT)
Kentucky	2 (1st, 9:36)	16 (2nd, 5:21)	3	0	L, 68-78
at Arkansas	17 (3rd, 8:29)	5 (1st, 7:44)	8	5	W, 75-72

#### Comparison Statistics (Auburn/Opponent)

Opponent	1st	2nd	Score	Mar	Total FG	FG Pct	3-Pointers	3FG Pct	Free Throws	FT Pct	Reb.	Mar	Assist	TO	Bk	Stl	<b>Fouls</b>
Grambling	44/20	53/28	97-48	+49	38-71/15-58	.535/.259	9-28/3-15	.321/.200	12-17/15-20	.706/.750	53/26	+27	24/9	18/20	6/0	11/10	18/20
Nicholls State	37/26	43/33	80-59	+21	32-71/20-53	.451/.377	4-18/9-24	.222/.375	12-13/10-11	.923/.909	42/28	+14	19/16	16/24	5/0	18/7	17/14
New Mexico	36/33	33/33	79-76	+3	28-68/24-63	.412/.381	4-17/12-37	.235/.324	19-25/16-24	.760/.667	45/39	+6	11/18	17/17	2/2	10/11	18/18
Iowa State	38/29	26/38	64-67	(3)	23-56/23-62	.411/.371	8-24/9-32	.333/.281	10-17/12-24	.588/.500	36/42	(6)	10/13	16/15	3/3	6/8	22/13
UL-Lafayette	34/26	37/33	71-59	+12	27-61/20-60	.443/.333	6-14/5-17	.429/.294	11-17/14-16	.647/.875	38/37	+1	19/6	22/26	5/2	15/12	20/19
Xavier (La.)	39/30	38/28	77-58	+19	29-66/20-49	.439/.408	10-24/8-33	.417/.364	9-17/10-10	.529/1.000	34/33	+1	22/13	14/25	5/0	14/9	16/16
Oklahoma	44/30	51/49	95-79	+16	36-74/28-61	.486/.459	13-29/10-23	.448/.435	10-13/13-26	.769/.500	39/39	-	15/14	12/21	1/2	12/10	18/17
St. Joseph's	42/30	39/40	81-70	+11	29-54/27-61	.537/.443	5-12/13-32	.417/.406	18-23/3-6	.783/.500	30/30	-	13/21	10/14	0/1	9/4	9/14
Samford	36/17	37/29	73-46	+27	25-64/19-51	.391/.373	6-16/7-21	.375/.333	17-20/1-2	.850/.500	34/36	(2)	10/16	12/29	3/2	15/7	8/20
Coastal Carolina	38/39	46/39	84-78	+6	28-67/27-59	.418/.458	7-27/5-25	.259/.200	21-27/19-26	.778/.731	36/41	(5)	11/10	15/23	0/1	8/7	23/23
North Carolina	34/29	40/35	<b>86-81</b> 0T	+5	34-85/32-62	.400/.516	5-22/9-26	.227/.346	13-18/8-9	.722/.889	46/40	+6	8/20	15/27	3/4	20/7	17/20
Elon	51/19	45/25	96-44	+52	38-60/15-49	.633/.306	14-26/4-15	.538/.267	6-7/10-16	.857/.625	37/21	+16	18/9	12/20	3/0	10/7	20/9
Alabama State	37/20	46/30	83-50	+34	22-70/14-47	.314/.298	10-35/5-14	.286/.357	29-36/17-20	.806/.850	42/38	+4	12/9	6/24	9/1	17/2	18/28
Tennessee	35/35	34/43	69-78	(9)	24-70/27-50	.343/.540	6-22/7-15	.273/.467	15-20/17-23	.750/.739	29/43	(14)	10/18	11/23	2/4	9/9	18/18
Florida	25/31	39/25	64-56	+8	24-54/18-52	.444/.346	6-18/11-31	.333/.355	10-14/9-12	.714/.750	34/32	+2	9/12	15/20	1/1	11/7	19/13
Alabama	36/23	30/33	66-56	+10	29-52/22-55	.558/.400	4-14/8-23	.286/.348	4-8/4-7	.500/.571	27/33	(6)	16/14	17/25	2/2	16/9	15/13
Mississippi State	28/38	31/47	59-85	(26)	23-59/29-55	.390/.527	5-20/4-12	.250/.333	8-10/23-30	.444/.767	24/43	(19)	8/16	16/20	2/5	15/8	25/17
Vanderbilt	29/42	43/28	72-70	+2	30-67/25-41	.448/.610	5-18/9-13	.278/.692	7-11/11-15	.636/.733	27/30	(3)	10/19	10/21	1/2	12/4	18/14
Texas A&M	30/22	37/47	67-69	(2)	25-62/23-48	.403/.479	8-20/6-16	.400/.375	9-11/17-28	.818/.607	30/39	(9)	9/10	12/21	0/3	11/5	20/14
Missouri	23/43	42/31	65-74	(9)	26-62/22-45	.419/.489	6-12/12-26	.500/.462	7-16/18-23	.438/.783	28/38	(10)	7/19	6/17	1/5	8/4	20/17
Ole Miss	27/24	37/27	64-51	+13	21-60/18-51	.350/.353	4-20/7-24	.200/.292	18-24/8-11	.750/.727	40/38	+2	16/11	9/20	2/1	14/6	19/16
Georgia	19/22	30/27	<b>59-58</b> 0T	+1	20-66/23-50	.303/.460	1-10/8-22	.100/.364	18-25/4-8	.720/.500	38/37	+1	4/17	17/28	1/7	21/7	11/18
Kentucky	28/42	40/36	68-78	(10)	22-52/26-54	.423/.519	2-11/11-20	.182/.550	22-29/11-13	.759/.846	29/27	+2	11/15	15/17	1/2	14/11	16/19
Arkansas	38/24	37/48	75-72	+3	28-61/21-57	.459/.368	5-17/9-25	.294/.360	14-17/21-24	.824/.875	37/32	+5	15/9	11/12	5/1	7/6	23/17

**Scoring Breakdown**(Percentage of total points in parentheses)

(Percentage of total poli	its in parentneses)							
Opponent	Front Court	Back Court	Sr.	Jr.	So.	Fr.	Starters	Bench
Grambling	40 (41.2)	57 (58.7)	29	28	18	22	71 (73.2)	26 (26.8)
Nicholls State	22 (27.5)	58 (72.5)	29	28	12	11	63 (78.8)	17 (21.2)
at New Mexico	39 (49.3)	40 (50.7)	24	24	21	10	67 (84.8)	12 (15.2)
at Iowa State	28 (43.8)	36 (56.2)	29	11	21	3	59 (92.2)	5 (7.8)
Louisiana-Lafayette	32 (45.1)	39 (54.9)	21	12	21	17	49 (69.0)	22 (31.0)
at Xavier (La.)	31 (40.3)	46 (59.7)	25	17	21	14	57 (74.0)	20 (26.0)
Oklahoma	34 (35.8)	61 (64.2)	22	33	18	24	69 (72.6)	26 (27.4)
at St. Joseph's	30 (37.0)	51 (63.0)	25	30	12	14	67 (82.7)	14 (17.3)
Samford	19 (26.0)	54 (74.0+)	28	25	5	15	58 (79.5)	15 (20.5)
vs. Coastal Carolina	34 (40.5)	50 (59.5)	37	17	16	14	65 (77.4)	19 (22.6)
vs. North Carolina	42 (48.8)	44 (51.2)	30	24	21	11	73 (84.9)	13 (15.1)
at Elon	43 (44.8)	53 (55.2)	18	23	20	35	55 (57.3)	41 (42.7)
Alabama State	33 (39.8)	50 (60.2)	7	21	11	44	34 (41.0)	49 (59.0)
Tennessee	46 (66.7)	13 (33.3)	10	29	19	11	69 (100.0)	0 (0.0)
at Florida	20 (31.3)	44 (60.7)	16	31	8	9	58 (90.6)	6 (9.4)
at Alabama	33 (50.0)	33 (50.0)	14	32	15	5	54 (81.8)	12 (10.2)
Mississippi State	2 (3.4)	57 (96.6)	6	32	2	19	40 (67.8)	19 (32.2)
at Vanderbilt	23 (31.9)	49 (60.1)	24	22	16	8	59 (81.9)	13 (18.1)
Texas A&M	18 (26.9)	49 (73.1)	23	22	8	14	53 (79.1)	14 (20.9)
at Missouri	21 (32.3)	44 (67.7)	23	23	6	13	52 (80.0)	13 (20.0)
at Ole Miss	32 (50.0)	32 (50.0)	6	21	20	17	55 (85.9)	9 (14.1)
Georgia	34 (57.6)	25 (42.4)	22	16	14	7	55 (93.2)	4 (6.8)
Kentucky	35 (51.4)	33 (48.6)	18	13	20	17	51 (75.0)	17 (25.0)
at Arkansas	31 (41.3)	34 (58.7)	15	27	15	18	60 (80.0)	15 (20.0)

#### Game-by-Game Leaders

	Points	Rebounds	Assists	Steals	<b>Blocked Shots</b>
Grambling	16-McKay/Benton	13-Unique Thompson	10-Janiah McKay	3-McKay/Benton	2-McKay/Thompson
Nicholls State	20-Daisa Alexander	10-Unique Thompson	7-Janiah McKay	5-Crystal Primm	2-Unique Thompson
at New Mexico	19-Thompson/McKay	19-Unique Thompson	6-Janiah McKay	3-Alexander/McKay	1-Thompson/Howard
at Iowa State	19-Unique Thompson	14-Unique Thompson	3-McKay/Jones	2-Daisa Alexander	2-Unique Thompson
UL-Lafayette	16-Unique Thompson	13-Unique Thompson	8-Daisa Alexander	4-Unique Thompson	3-Abigayle Jackson
at Xavier (La.)	16-Emari Jones	8-Unique Thompson	7-Janiah McKay	3-Thompson/Alexander	2-Abigayle Jackson
Oklahoma	19-Daisa Alexander	17-Unique Thompson	5-Daisa Alexander	3-Crystal Primm	1-Crystal Primm
at St. Joseph's	21-Janiah McKay	6-Unique Thompson	4-Mckay/Alexander	4-Janiah McKay	(none)
Samford	20-Janiah McKay	6-Unique Thompson	4-Janiah McKay	4-Janiah McKay	1-(three players)
vs. Coastal Carolina	21-Janiah McKay	7-Unique Thompson	4-Janiah McKay	3-Emari Jones	(none)
vs. North Carolina	21-McKay/Thompson	18-Unique Thompson	4-Janiah McKay	4-(three players)	1-(three players)
at Elon	17-Crystal Primm	7-Primm/Howard	4-Janiah McKay	3-Daisa Alexander	2-Erin Howard
Alabama State	23-Brooke Moore	8-Unique Thompson	3-Janiah McKay	3-(three players)	3-Unique Thompson
Tennessee	19-Unique Thompson	12-Unique Thompson	3-Daisa Alexander	3-Daisa Alexander	1-Thompson/Jackson
at Florida	22-Daisa Alexander	9-Unique Thompson	6-Janiah McKay	5-Daisa Alexander	1-Erin Howard
at Alabama	22-Daisa Alexander	9-Unique Thompson	5-Erin Howard	4-Daisa Alexander	1-Howard/Jackson
Mississippi State	18-Daisa Alexander	5-Daisa Alexander	3-McKay/Sanders	7-Crystal Primm	1-Moore/Sanders
at Vanderbilt	19-Janiah McKay	13-Unique Thompson	6-Janiah McKay	4-Primm/McKay	1-Unique Thompson
Texas A&M	17-Janiah McKay	10-Unique Thompson	3-Janiah McKay	4-Crystal Primm	(none)
at Missouri	23-Janiah McKay	7-Unique Thompson	2-Alexander/Thompson	2-Primm/Moore	1-Crystal Primm
at Ole Miss	20-Unique Thompson	12-Unique Thompson	6-Janiah McKay	4-Daisa Alexander	1-Thompson/White
Georgia	18-Janiah McKay	9-Thompson/Primm	2-Erica Sanders	5-Janiah McKay	1-Unique Thompson
Kentucky	20-Unique Thompson	6-Unique Thompson	5-Crystal Primm	6-Crystal Primm	1-Daisa Alexander
at Arkansas	18-Daisa Alexander	12-Unique Thompson	6-Janiah McKay	2-(three players)	3-Erin Howard

#### 2018-19 Starting Lineups

	Point Guard (1)	Wing (2)	Wing (3)	Wing (4)	Post (5)
Grambling	Janiah McKay	Daisa Alexander	Crystal Primm	Emari Jones	Unique Thompson
Nicholls State	Janiah McKay	Daisa Alexander	Crystal Primm	Emari Jones	Unique Thompson
at New Mexico	Janiah McKay	Daisa Alexander	Crystal Primm	Emari Jones	Unique Thompson
at Iowa State	Janiah McKay	Daisa Alexander	Crystal Primm	Emari Jones	Unique Thompson
Louisiana-Lafayette	Janiah McKay	Daisa Alexander	Crystal Primm	Emari Jones	Unique Thompson
at Xavier (La.)	Janiah McKay	Daisa Alexander	Crystal Primm	Emari Jones	Unique Thompson
Oklahoma	Janiah McKay	Daisa Alexander	Crystal Primm	Emari Jones	Unique Thompson
at St. Joseph's	Janiah McKay	Daisa Alexander	Crystal Primm	Emari Jones	Unique Thompson
Samford	Janiah McKay	Daisa Alexander	Crystal Primm	Emari Jones	Unique Thompson
vs. Coastal Carolina	Janiah McKay	Daisa Alexander	Crystal Primm	Emari Jones	Unique Thompson
vs. North Carolina	Janiah McKay	Daisa Alexander	Crystal Primm	Emari Jones	Unique Thompson
at Elon	Janiah McKay	Daisa Alexander	Crystal Primm	Emari Jones	Unique Thompson
Alabama State	Janiah McKay	Daisa Alexander	Crystal Primm	Emari Jones	Unique Thompson
Tennessee	Janiah McKay	Daisa Alexander	Crystal Primm	Erin Howard	Unique Thompson
at Florida	Janiah McKay	Daisa Alexander	Crystal Primm	Erin Howard	Unique Thompson
at Alabama	Janiah McKay	Daisa Alexander	Crystal Primm	Erin Howard	Unique Thompson
Mississippi State	Janiah McKay	Daisa Alexander	Crystal Primm	Erin Howard	Unique Thompson
at Vanderbilt	Janiah McKay	Daisa Alexander	Crystal Primm	Erin Howard	Unique Thompson
Texas A&M	Janiah McKay	Daisa Alexander	Erica Sanders	Crystal Primm	Unique Thompson
at Missouri	Janiah McKay	Daisa Alexander	Erica Sanders	Crystal Primm	Unique Thompson
at Ole Miss	Janiah McKay	Daisa Alexander	Crystal Primm	Erin Howard	Unique Thompson
Georgia	Janiah McKay	Daisa Alexander	Crystal Primm	Erin Howard	Unique Thompson
Kentucky	Janiah McKay	Daisa Alexander	Crystal Primm	Erin Howard	Unique Thompson
at Arkansas	Janiah McKay	Daisa Alexander	Crystal Primm	Erin Howard	Unique Thompson

#### Record by Starting Lineup

McKay, Alexander, Primm, Jones, Thompson
12-1 (.923)
McKay, Alexander, Primm, Howard, Thompson
6-3 (.667)
McKay, Alexander, Sanders, Primm, Thompson
0-2 ( 000)



### Terri

### **WILLIAMS-FLOURNOY**

Head Coach

Seventh Season at Auburn • 15th as a Head Coach • 27th Season in coaching

Hampton, Va. • Penn State, 1991

- Has taken her teams to postseason appearances in eight of the last 10 years, including five NCAA Tournament appearances
- Led Auburn to 19 or more wins in three of her first five years
- Has had six players selected to All-SEC teams

2018-19 AUBURN WOMEN'S BASKETBALL

- Auburn has forced an average of 20.0+ turnovers per game under Coach Flo
- Led Auburn to the postseason in four of her first five seasons, advancing to WNIT Quarterfinals in 2013 and Third Round in 2014, along with NCAA Tournament in 2016 and 2017
- Won her 100th game at Auburn on Feb. 8, 2018, defeating LSU 70-62
- Picked up her 200th career head coaching victory Dec. 5, 2015 at home vs. East Carolina
- Won 250th career game at Xavier (La.) on Nov. 28, 2018
- Recorded her 400th career win as a collegiate coach in Auburn's 68-58 win over Hofstra on Dec. 9, 2012
- Won her 500th game as a collegiate coach with victory over Louisiana-Lafayette on Nov. 25, 2018
- Picked up first SEC win in 50-47 win over #23 Arkansas in 2013
- Earned second win over ranked opponent at Auburn and snapped 21-game skid to #16 Vanderbilt with 68-62 win in Nashville on Feb. 13, 2014
- Picked up first top-10 win with a 66-61 victory over #7 Kentucky on Jan. 3, 2016
- Has 263 wins as a head coach and 251 as an assistant for a .620 winning percentage over 27 years as a collegiate coach
- Has been part of six conference championships and 20 post-season appearances as an assistant and head coach
- 2010 Black Coaches Association Coach of the Year
- Served as an assistant coach for Team USA that won a gold medal at the 2011 World University Games in Shenzhen, China
- Coached teams to 14 NCAA Tournament appearances, nine as an assistant and five as a head
- Has coached 24 players that have gone on to the professional ranks, including seven in the
- As an assistant, helped coach Georgia to an NCAA Final Four appearance and two NCAA Elite
- Coached three Georgetown players to three all-conference honors and one All-America award
- Has a 602-352 record in 31 seasons as a head coach, assistant coach and player
- Helped coach Georgetown to a Big East title in 1992
- As an assistant coach at Southwest Missouri State, helped the team to two straight NCAA Tournaments and two consecutive Missouri Valley Conference Tournament titles

All-time record as player and coach:	602-352 (.631)	31 seasons
Record as collegiate player:	88-36 (.709)	4 seasons
Record as collegiate coach:	514-316 (.620)	27 seasons
Record as collegiate assistant coach:	251-117 (.683)	12 seasons
Record as collegiate head coach:	263-201 (.567)	15 seasons
Record as Auburn head coach:	120-97 (.553)	7 seasons

#### Williams-Flournoy Year-by-Year

Penn Stat	te, Player (1	987-91)	
Year	Record	Conf.	Other Information
1987-88	20-13	11-7	NCAA Second Round
1988-89	14-14	12-6	
1989-90	25-7	15-3	NCAA Second Round
1990-91	29-2	17-1	NCAA Second Round

#### Georgetown, Assistant Coach (1992-96)

Year	Record	Conf.	Other Information
1992-93	23-7	15-3	Big East Champions
			NCAA Sweet 16
1993-94	12-15	6-12	
1994-95	11-17	6-12	
1995-96	12-15	7-11	

#### Georgia, Assistant Coach (1996-2002)

<u>Year</u>	Record	Conf.	Other Information
1996-97	25-6	11-1	SEC Champions
			NCAA Elite Eight
1997-98	17-11	8-6	NCAA First Round
1998-99	27-7	9-5	NCAA Final Four
1999-2000	32-4	13-1	SEC Champions
			NCAA Elite Eight
2000-01	27-6	11-3	SEC Tournament Champions
			NCAA Second Round
2001-02	19-11	6-8	NCAA First Round

#### Southwest Missouri State, Assistant Coach (2002-04)

Year	Record	Conf.	Other Information
2002-03	18-13	11-7	MVC Tournament Champions
			NCAA First Round
2003-04	28-4	16-2	Missouri Valley Champions
			MVC Tournament Champions
			NCAA First Round

#### Georgetown, Head Coach (2004-12)

icai	necolu	COIII.	Other information
2004-05	12-16	7-9	
2005-06	10-17	3-13	
2006-07	13-16	3-13	
2007-08	15-14	5-11	
2008-09	20-14	7-9	WNIT Quarterfinals
2009-10	26-7	13-3	NCAA Second Round
2010-11	24-11	9-7	NCAA Sweet 16
2011-12	23-9	11-5	NCAA Second Round

#### Auburn, Head Coach (2012-present)

<u>Year</u>	Record	Conf.	Other Information
2012-13	19-15	5-11	WNIT Quarterfinals
2013-14	19-15	7-9	WNIT Third Round
2014-15	13-18	3-13	
2015-16	20-13	8-8	NCAA Second Round
2016-17	17-15	7-9	NCAA First Round
2017-18	14-15	5-11	
2018-19	18-6	6-5	



### Daisa ALEXANDER



Junior • Guard • 5-8

Decatur, Ga.

\*\*2018 SEC All-Defensive Team\*\*

#### Southwest DeKalb HS

- Has scored in double-digits in 9 of 11 SEC games; led Auburn in 4 SEC games
- Hit game-winning jumper + free throw with 17 seconds left in 79-76 win at New Mexico (11/11)
- Led Tigers with 20 points on 7-12 shooting (4-5 FT) vs. Nicholls State (11/9)
- Scored 13 points and had a career-high 8 rebounds in season-opening win over Grambling (11/6)
- Led SEC in steals (2.8/game) as sophomore; named to 2018 SEC All-Defensive Team
- Averaged 14.2 points as sophomore, 2nd-best on team
- Double-digit scoring in 25 of 29 games in 2017-18
- Scored career-high 25 points on 9-14 shooting at Indiana while playing just 20 minutes off the bench (12/3); 12 points in 4th quarter

Opponent	Start	Min.	FG-A	3PT-A	FT-A	0-D-T	PF	Ast.	TO	Blk.	St.	Pts.
GRAMBLING STATE	*	35	6-14	1-6	0-0	2-6-8	1	3	3	0	0	13
NICHOLLS STATE	*	31	7-12	2-5	4-5	3-2-5	0	1	1	0	2	20
at New Mexico	*	28	6-16	0-4	2-4	1-3-4	4	0	2	0	3	14
at Iowa State	*	22	2-5	0-3	0-0	0-2-2	4	1	2	0	2	4
LOUISIANA-LAFAYETTE	*	31	1-8	1-1	0-0	0-1-1	3	8	6	0	3	3
at Xavier (La.)	*	22	5-9	3-3	0-0	3-3-6	2	5	1	0	3	13
OKLAHOMA	*	30	7-15	3-7	2-2	0-5-5	1	5	3	0	2	19
at St. Joseph's	*	34	5-10	3-5	3-4	0-2-2	1	2	1	0	1	16
SAMFORD	*	31	6-13	1-5	3-3	2-3-5	0	2	1	0	3	16
vs. Coastal Carolina	*	11	1-4	1-2	0-0	0-0-0	0	2	2	0	0	3
vs. North Carolina	*	31	3-12	0-2	0-0	1-4-5	2	1	4	0	4	6
at Elon	*	24	2-5	1-3	1-2	0-1-1	1	0	1	0	3	6
ALABAMA STATE	*	19	3-9	2-5	1-3	0-1-1	0	0	0	1	2	9
TENNESSEE	*	33	4-17	2-8	3-4	0-2-2	4	3	3	0	3	13
at Florida	*	35	8-15	3-7	3-5	0-2-2	2	0	2	0	5	22
at Alabama	*	30	9-13	3-6	1-1	0-3-3	2	2	1	0	4	22
MISSISSIPPI STATE	*	25	7-13	1-5	3-6	2-3-5	4	1	5	0	3	18
at Vanderbilt	*	30	5-15	2-6	2-2	2-1-3	1	0	1	0	2	14
TEXAS A&M	*	25	4-12	3-7	1-2	1-2-3	4	0	2	0	0	12
at Missouri	*	28	4-12	3-4	0-0	0-3-3	5	2	2	0	0	11
at Ole Miss	*	27	4-11	2-6	0-0	1-2-3	3	1	0	0	4	10
GEORGIA	*	33	1-11	0-3	1-2	0-2-2	2	1	2	0	4	3
KENTUCKY	*	13	0-2	0-1	2-2	1-1-2	2	0	1	1	0	2
at Arkansas	*	31	7-14	2-6	2-2	2-1-3	4	1	0	0	2	18

at Tennessee ALABAMA MISSOURI SOUTH CAROLINA at LSU

SEASON HIGHS	
Points	
22 2x; last at Alabama	1/10/19
Rebounds	
8 vs. Grambling	11/6/18
Assists	
8 vs. UL-Lafayette	11/25/18
Blocks	
1 vs. Kentucky	2/7/19
Steals	
5 at Florida	1/6/19
Field Goals	
9 at Alabama	1/10/19
Field Goal Attempts	
17 vs. Tennessee	1/3/19
3-Point Field Goals	4 /40 /40
3 5x; last at Alabama	1/10/19
3-Point FG Attempts 8 vs. Tennessee	1/2/10
8 vs. Tennessee Free Throws	1/3/19
4 vs. Nicholls State	11/9/18
Free Throw Attempts	11/5/10
6 vs. Mississippi State	1/14/19
o 1311 11331331pp: 31414	.,, .5
CAREERINGUE	
CAREER HIGHS	
Points	12 /2 /17
Points 25 at Indiana	12/3/17
Points 25 at Indiana Rebounds	
Points 25 at Indiana Rebounds 8 vs. Grambling	12/3/17 11/6/18
Points 25 at Indiana Rebounds 8 vs. Grambling Assists	11/6/18
Points 25 at Indiana Rebounds 8 vs. Grambling Assists 8 vs. UL-Lafayette	
Points 25 at Indiana Rebounds 8 vs. Grambling Assists 8 vs. UL-Lafayette Blocks	11/6/18
Points 25 at Indiana Rebounds 8 vs. Grambling Assists 8 vs. UL-Lafayette Blocks	11/6/18
Points 25 at Indiana Rebounds 8 vs. Grambling Assists 8 vs. UL-Lafayette Blocks 2 at Kentucky	11/6/18 11/25/18 2/1/18
Points 25 at Indiana Rebounds 8 vs. Grambling Assists 8 vs. UL-Lafayette Blocks 2 at Kentucky Steals	11/6/18
Points 25 at Indiana Rebounds 8 vs. Grambling Assists 8 vs. UL-Lafayette Blocks 2 at Kentucky Steals 7 at LSU	11/6/18 11/25/18 2/1/18
Points 25 at Indiana Rebounds 8 vs. Grambling Assists 8 vs. UL-Lafayette Blocks 2 at Kentucky Steals 7 at LSU Field Goals	11/6/18 11/25/18 2/1/18 1/18/18
Points 25 at Indiana Rebounds 8 vs. Grambling Assists 8 vs. UL-Lafayette Blocks 2 at Kentucky Steals 7 at LSU Field Goals 9 4x; last at Alabama	11/6/18 11/25/18 2/1/18 1/18/18
Points 25 at Indiana Rebounds 8 vs. Grambling Assists 8 vs. UL-Lafayette Blocks 2 at Kentucky Steals 7 at LSU Field Goals 9 4x; last at Alabama Field Goal Attempts	11/6/18 11/25/18 2/1/18 1/18/18 1/10/19
Points 25 at Indiana Rebounds 8 vs. Grambling Assists 8 vs. UL-Lafayette Blocks 2 at Kentucky Steals 7 at LSU Field Goals 9 4x; last at Alabama Field Goal Attempts 23 at Tennessee	11/6/18 11/25/18 2/1/18 1/18/18 1/10/19
Points 25 at Indiana Rebounds 8 vs. Grambling Assists 8 vs. UL-Lafayette Blocks 2 at Kentucky Steals 7 at LSU Field Goals 9 4x; last at Alabama Field Goal Attempts 23 at Tennessee 3-Point Field Goals 3 9x; last at Alabama 3-Point FG Attempts	11/6/18 11/25/18 2/1/18 1/18/18 1/10/19
Points 25 at Indiana Rebounds 8 vs. Grambling Assists 8 vs. UL-Lafayette Blocks 2 at Kentucky Steals 7 at LSU Field Goals 9 4x; last at Alabama Field Goal Attempts 23 at Tennessee 3-Point Field Goals 3 9x; last at Alabama 3-Point FG Attempts 9 2x; last at Tennessee	11/6/18 11/25/18 2/1/18 1/18/18 1/10/19
Points 25 at Indiana Rebounds 8 vs. Grambling Assists 8 vs. UL-Lafayette Blocks 2 at Kentucky Steals 7 at LSU Field Goals 9 4x; last at Alabama Field Goal Attempts 23 at Tennessee 3-Point Field Goals 3 9x; last at Alabama 3-Point FG Attempts 9 2x; last at Tennessee Free Throws	11/6/18 11/25/18 2/1/18 1/18/18 1/10/19 1/4/18 1/10/19
Points 25 at Indiana Rebounds 8 vs. Grambling Assists 8 vs. UL-Lafayette Blocks 2 at Kentucky Steals 7 at LSU Field Goals 9 4x; last at Alabama Field Goal Attempts 23 at Tennessee 3-Point Field Goals 3 9x; last at Alabama 3-Point FG Attempts 9 2x; last at Tennessee Free Throws 6 vs. Xavier (La.)	11/6/18 11/25/18 2/1/18 1/18/18 1/10/19 1/4/18 1/10/19
Points 25 at Indiana Rebounds 8 vs. Grambling Assists 8 vs. UL-Lafayette Blocks 2 at Kentucky Steals 7 at LSU Field Goals 9 4x; last at Alabama Field Goal Attempts 23 at Tennessee 3-Point Field Goals 3 9x; last at Alabama 3-Point FG Attempts 9 2x; last at Tennessee Free Throws	11/6/18 11/25/18 2/1/18 1/18/18 1/10/19 1/4/18 1/10/19

#### **ALEXANDER'S CAREER STATISTICS**

			Total		3-Point		F-Throw	s		Rebo	unds								Scori	ng
Season	gp-gs	min/avg	fg-fga	pct	fg-fga	pct	ft-fta	pct	off	def	tot	avg	pf	fo	ast	to	blk	stl	pts	avg
2016-17	20-0	113/5.7	9-37	.243	1-10	.100	7-10	.700	9	8	17	0.9	18	0	1	10	0	9	26	1.3
2017-18	29-11	746/25.7	157-403	.390	41-122	.336	57-77	.740	17	59	76	2.6	73	0	39	79	3	80	412	14.2
2018-19	24-24	652/27.2	107-267	.401	39-111	.351	34-49	.694	21	55	76	3.2	52	1	41	46	2	55	287	12.0
TOTAL	73-35	1511/20.7	273-707	.386	81-243	.333	98-136	.721	47	122	169	2.3	143	1	81	135	5	144	725	9.9



## Robyn BENTON



Freshman • Guard • 5-9

Convers, Ga.

Greater Atlanta Christian HS

#### • SEC Freshman of the Week (1/22)

- Made game-winning shot + free throw with 8.6 seconds left to finish off 20-point comeback win at Vanderbilt (1/17)
- Hit 5-of-5 3-point attempts and scored 15 points in win at Elon (12/22)

2018-19 AUBURN WOMEN'S BASKETBALL

- Scored 14 points and was 4-5 on 3-pointers in win over Oklahoma (12/2)
- Shared team lead with 16 points and hit three 3-pointers in collegiate debut vs. Grambling (11/6)
- Five-star prospect, rated No. 17 overall nationally, No. 6 guard by ESPN HoopGurlz
- Atlanta Journal-Constitution first-team all-state as a junior; GHSA Class AAA Player of the Year as a junior
- Sister of former Tennessee football player Inky Johnson

Opponent	Start Min.	FG-A	3PT-A	FT-A	0-D-T	PF	Ast.	TO	Blk.	St.	Pts.
GRAMBLING STATE	24	6-12	3-8	1-2	0-1-1	0	3	1	1	3	16
NICHOLLS STATE	18	4-8	1-3	0-0	0-1-1	3	0	1	1	0	9
at New Mexico	18	1-4	0-1	0-0	0-1-1	2	1	1	0	1	2
at Iowa State	19	1-6	1-5	0-0	0-0-0	1	0	2	0	1	3
LOUISIANA-LAFAYETTE	24	5-7	2-3	3-4	1-1-2	2	1	0	0	2	15
at Xavier (La.)	17	2-5	1-2	0-2	3-2-5	1	3	1	0	1	5
OKLAHOMA	15	5-7	4-5	0-0	0-0-0	1	0	0	0	2	14
at St. Joseph's	6	0-0	0-0	0-0	1-0-1	0	0	0	0	0	0
SAMFORD	24	4-10	2-4	0-0	2-1-3	1	0	0	0	2	10
vs. Coastal Carolina	25	1-9	1-4	0-0	1-3-4	0	2	1	0	0	5
vs. North Carolina	11	1-5	0-1	0-0	0-0-0	2	1	0	0	1	2
at Elon	16	5-5	5-5	0-0	0-1-1	3	2	0	0	2	15
ALABAMA STATE	22	3-10	2-7	3-4	1-1-2	1	0	0	0	0	11
TENNESSEE	8	0-3	0-1	0-0	0-0-0	0	0	1	0	0	0
at Florida	4	0-0	0-0	0-0	0-0-0	2	0	1	0	0	0
at Alabama	11	1-5	1-2	0-0	0-2-2	0	0	1	0	1	3
MISSISSIPPI STATE	9	1-6	0-3	1-2	0-1-1	1	0	0	0	1	3
at Vanderbilt	15	2-3	1-2	3-3	2-1-3	1	0	0	0	0	8
TEXAS A&M	17	4-7	3-6	0-0	0-1-1	2	2	1	0	1	11
at Missouri	6	0-0	0-0	0-0	0-1-1	0	0	0	0	0	0
at Ole Miss	17	1-5	0-3	3-4	1-3-4	1	0	0	0	2	5
GEORGIA	4	0-2	0-1	0-0	0-0-0	0	0	1	0	0	0
KENTUCKY	15	3-5	1-3	1-2	0-0-0	2	0	0	0	1	8
at Arkansas	12	4-8	2-4	1-2	1-0-1	1	0	1	0	0	11
at Tennessee											

SEAS	ON/CAREER HIGHS	
Point	S	
16	vs. Grambling	11/6/18
Rebo	unds	
5	at XULA	11/28/18
Assis	ts	
3	2x; last at XULA	11/28/18
Block	S	
1	2x; last vs. Nicholls State	11/9/18
Steal	S	
3	vs. Grambling	11/6/18
Field	Goals	
6	vs. Grambling	11/6/18
Field	Goal Attempts	
12	vs. Grambling	11/6/18
3-Poi	nt Field Goals	
5	at Elon	12/22/18
3-Poi	nt FG Attempts	
8	vs. Grambling	11/6/18
Free	Throws	
3	4x; last at Ole Miss	1/31/19
Free	Throw Attempts	
4	3x; last at Ole Miss	1/31/19

### **BENTON'S CAREER STATISTICS**

ALABAMA MISSOURI SOUTH CAROLINA at LSU

			Total		3-Point		F-Throws	s		Rebo	unds								Scori	ng
Season	gp-gs	min/avg	fg-fga	pct	fg-fga	pct	ft-fta	pct	off	def	tot	avg	pf	fo	ast	to	blk	stl	pts	avg
2018-19	24-0	359/15.0	54-132	.409	30-73	.411	18-27	.667	12	19	31	1.3	31	0	15	12	2	22	156	6.5
TOTAL	24-0	359/15.0	54-132	.409	30-73	.411	18-27	.667	12	19	31	1.3	31	0	15	12	2	22	156	6.5



# **Brooke MOORE**



Freshman • Guard • 5-7

McDonough, Ga.

Henry County HS

#### • SEC Freshman of the Week (12/31)

- Led Auburn with career-high 23 points, hit five 3-pointers in win over Alabama State (12/29); also made half-court shot at halftime
- Scored SEC-best 16 points, making four 3-pointers
- Scored 14 points and hit 4 3-pointers in win at Elon (12/22); helped set single-game 3-point record for 2nd time in less than a month
- Made collegiate debut at Xavier (La.); scored 3 points
- Missed first five games with injury
- Five-star prospect, No. 42 overall prospect and No. 11 guard by ESPN HoopGurlz
- Averaged 22.3 points, 4.0 assits, 3.0 steals per game as HS senior; shot 41% on 3-pointers and 81% on free throws
- Georgia Class AAAA Player of the Year as a senior; 3-time AJC Player of the Year

Opponent	Start Min.	FG-A	3PT-A	FT-A	0-D-T	PF	Ast.	TO	Blk.	St.	Pts.
GRAMBLING STATE					DNP						
NICHOLLS STATE					DNP						
at New Mexico					DNP						
at Iowa State					DNP						
LOUISIANA-LAFAYET	TE				DNP						
at Xavier (La.)	14	1-9	1-6	0-0	0-1-1	0	1	0	0	0	3
OKLAHOMA	11	2-5	2-5	0-0	1-0-1	1	1	1	0	0	6
at St. Joseph's	12	4-9	2-5	0-0	0-2-2	0	0	0	0	0	10
SAMFORD					DNP						
vs. Coastal Carolina	14	2-6	1-4	0-0	1-3-4	0	2	1	0	0	5
vs. North Carolina	8	2-5	2-4	0-0	0-0-0	0	0	0	0	0	6
at Elon	18	5-11	4-10	0-0	0-3-3	2	3	2	0	1	14
ALABAMA STATE	23	6-15	5-13	6-6	0-1-1	1	2	0	0	1	23
TENNESSEE	11	0-4	0-3	0-0	0-1-1	0	0	0	0	0	0
at Florida	17	2-9	2-7	0-0	1-1-2	0	0	0	0	0	6
at Alabama	7	0-0	0-0	0-0	0-0-0	1	0	1	0	1	0
MISSISSIPPI STATE	17	6-11	4-9	0-0	0-0-0	2	0	2	1	1	16
at Vanderbilt	5	0-1	0-0	0-0	0-0-0	1	0	1	0	0	0
TEXAS A&M	8	1-2	1-2	0-0	0-0-0	0	0	0	0	0	3
at Missouri	17	3-8	2-5	2-2	0-0-0	2	0	0	0	2	10
at Ole Miss	17	0-8	0-5	0-0	1-1-2	0	0	1	0	0	0
GEORGIA	15	0-4	0-1	0-0	1-1-2	0	0	1	0	1	0
KENTUCKY	16	2-8	1-5	0-0	0-1-1	0	0	0	0	2	5
at Arkansas	4	0-2	0-2	0-0	0-0-0	1	0	0	0	0	0
at Tennessee											
ALABAMA											
MISSOURI											
SOUTH CAROLINA											
at LSU											

T	SEASO	ON/CAREER HIGHS	
١	Points	i	
l	23	vs. Alabama State	12/29/18
l	Rebou	ınds	
l	4	vs. Coastal Carolina	12/18/18
l	Assist	S	
l	3	at Elon	12/22/18
l	Blocks	i	
1	1	vs. Mississippi State	1/14/19
l	Steals		
l	2	at Missouri	1/27/19
l	Field 0	30013	
l		2x; last vs. Mississippi State	1/14/19
l		Goal Attempts	
l		vs. Alabama State	12/29/18
l	5 . 0	rt Field Goals	
l	-	vs. Alabama State	12/29/18
l		it FG Attempts	
l		vs. Alabama State	12/29/18
l	Free T		
l	•	vs. Alabama State	12/29/18
١		hrow Attempts	
L	6	vs. Alabama State	12/29/18

#### **MOORE'S CAREER STATISTICS**

	Total	3-Point	F-Throws	Rebounds								Scori	ng
Season gp-gs min/avg	fg-fga po	t fg-fga pct	ft-fta pct	off def tot	avg	pf	fo	ast	to	blk	stl	pts	avg
2018-19   18-0 233/12.9	36-117 .30	3 27-86 .314	8-8 1.000	5 15 20	1.1	11	0	9	10	1	9	107	5.9
TOTAL 18-0 233/12.9	36-117 .30	3 27-86 .314	8-8 1.000	5 15 20	1.1	11	0	9	10	1	9	107	5.9



## Erica SANDERS



Senior • Guard • 5-10

San Antonio, Texas

Johnson HS

- Made first start of season and second of career vs. Texas A&M (1/24); scored 6 points and had 3 rebounds
- Hit first career 3-pointer to beat 3rd-quarter buzzer in huge comeback win at Vanderbilt (1/17)
- Scored 6 points on 3-3 FG at Alabama (1/10)
- Had 6 rebounds, 3 steals vs. Alabama State (12/29)
- Returned to action vs. North Carolina (12/20); hit two free throws in overtime
- Missed first nine games with knee injury suffered in preseason
- Career-high 6 steals along with 6 points in win over Louisiana Tech (11/19/17)
- Scored career-high 9 points in win over Ole Miss (1/8/17)
- Hit go-ahead jumper with 50 seconds left in comeback win over Indiana (11/27/16)

Opponent	Start	Min.	FG-A	3PT-A	FT-A	0-D-T	PF	Ast.	TO	Blk.	St.	Pts.
GRAMBLING STATE						DNP						
NICHOLLS STATE						DNP						
at New Mexico						DNP						
at Iowa State						DNP						
LOUISIANA-LAFAYET	TE					DNP						
at Xavier (La.)						DNP						
OKLAHOMA						DNP						
at St. Joseph's						DNP						
SAMFORD						DNP						
vs. Coastal Carolina						DNP						
vs. North Carolina		11	0-0	0-0	2-2	1-2-3	4	0	1	0	0	2
at Elon		3	0-0	0-0	0-0	0-0-0	0	0	0	0	0	0
ALABAMA STATE		11	0-0	0-0	0-0	4-2-6	1	1	1	0	3	0
TENNESSEE		14	0-1	0-0	0-0	1-1-2	3	1	0	0	0	0
at Florida		14	0-1	0-0	0-0	0-1-1	1	0	0	0	1	0
at Alabama		21	3-3	0-0	0-0	0-0-0	3	1	0	0	2	6
MISSISSIPPI STATE		23	0-0	0-0	0-0	0-1-1	3	3	0	1	0	0
at Vanderbilt		17	2-4	1-1	0-0	0-0-0	4	0	0	0	0	5
TEXAS A&M	*	29	3-4	0-0	0-0	1-3-4	3	1	0	0	0	6
at Missouri	*	26	0-2	0-0	0-0	1-2-3	4	1	1	0	1	0
at Ole Miss		12	0-1	0-0	0-0	0-1-1	2	2	0	0	0	0
GEORGIA		29	1-2	0-0	2-2	0-2-2	1	2	1	0	4	4
KENTUCKY		23	2-3	0-0	0-0	0-3-3	2	2	0	0	1	4
at Arkansas		18	1-2	0-0	0-0	1-1-2	4	0	2	0	0	2
at Tennessee												
ALABAMA												
MISSOURI												

#### **SANDERS' CAREER STATISTICS**

SOUTH CAROLINA at LSU

			Total		3-Poin	t	F-Throv	/s		Rebo	ounds								Scori	ng
Season	gp-gs	min/avg	fg-fga	pct	fg-fga	pct	ft-fta	pct	off	def	tot	avg	pf	fo	ast	to	blk	stl	pts	avg
2015-16	33-0	569/17.2	40-103	.388	0-7	.000	15-20	.750	39	46	85	2.6	88	2	30	33	0	33	95	2.9
2016-17	29-1	566/19.5	28-78	.359	0-1	.000	9-12	.750	45	45	90	3.1	78	3	35	21	5	42	65	2.2
2017-18	20-0	307/15.4	14-33	.424	0-1	.000	4-6	.667	12	12	24	1.2	38	0	8	22	0	31	32	1.6
2018-19	14-2	251/17.9	12-23	.522	1-1	1.000	4-4	1.000	9	19	28	2.0	35	0	14	6	1	12	29	2.1
TOTAL	96-3	1693/17.6	94-237	.397	1-10	.100	32-42	.762	105	122	227	2.4	239	5	87	82	6	118	221	2.3

SEASON HIGHS	
Points	
6 2x; last vs. Texas A&M	1/24/19
Rebounds	
6 vs. Alabama State	12/29/18
Assists	
3 vs. Mississippi State Blocks	1/14/19
1 vs. Mississippi State	1/14/19
Steals	., ,
4 vs. Georgia	2/3/19
Field Goals	_,_,.
3 2x; last vs. Texas A&M	1/24/19
Field Goal Attempts	, , -
4 2x; last vs. Texas A&M	1/24/19
3-Point Field Goals	
1 at Vanderbilt	1/17/19
3-Point FG Attempts	
1 at Vanderbilt	1/17/19
Free Throws	
2 2x; last vs. Georgia	2/3/19
Free Throw Attempts	
2 2x; last vs. Georgia	2/3/19
,	2/3/13
CAREER HIGHS	2/3/13
	2/3/13
CAREER HIGHS Points	1/8/17
CAREER HIGHS Points	
CAREER HIGHS Points 9 vs. Ole Miss	
CAREER HIGHS Points 9 vs. Ole Miss Rebounds	1/8/17
CAREER HIGHS Points 9 vs. Ole Miss Rebounds 7 at Arkansas	1/8/17
CAREER HIGHS Points 9 vs. Ole Miss Rebounds 7 at Arkansas Assists	1/8/17 2/26/17
CAREER HIGHS Points 9 vs. Ole Miss Rebounds 7 at Arkansas Assists 5 vs. Tennessee	1/8/17 2/26/17 1/19/17
CAREER HIGHS Points 9 vs. Ole Miss Rebounds 7 at Arkansas Assists 5 vs. Tennessee Blocks	1/8/17 2/26/17 1/19/17
CAREER HIGHS Points 9 vs. Ole Miss Rebounds 7 at Arkansas Assists 5 vs. Tennessee Blocks 1 4x; last vs. Mississippi State Steals 6 vs. Louisiana Tech	1/8/17 2/26/17 1/19/17
CAREER HIGHS Points 9 vs. Ole Miss Rebounds 7 at Arkansas Assists 5 vs. Tennessee Blocks 1 4x; last vs. Mississippi State Steals 6 vs. Louisiana Tech Field Goals	1/8/17 2/26/17 1/19/17 1/14/19 11/19/17
CAREER HIGHS Points 9 vs. Ole Miss Rebounds 7 at Arkansas Assists 5 vs. Tennessee Blocks 1 4x; last vs. Mississippi State Steals 6 vs. Louisiana Tech Field Goals 4 5x; last vs. ULM	1/8/17 2/26/17 1/19/17 1/14/19
CAREER HIGHS Points 9 vs. Ole Miss Rebounds 7 at Arkansas Assists 5 vs. Tennessee Blocks 1 4x; last vs. Mississippi State Steals 6 vs. Louisiana Tech Field Goals 4 5x; last vs. ULM Field Goal Attempts	1/8/17 2/26/17 1/19/17 1/14/19 11/19/17 11/29/17
CAREER HIGHS Points 9 vs. Ole Miss Rebounds 7 at Arkansas Assists 5 vs. Tennessee Blocks 1 4x; last vs. Mississippi State Steals 6 vs. Louisiana Tech Field Goals 4 5x; last vs. ULM Field Goal Attempts 11 vs. Missouri	1/8/17 2/26/17 1/19/17 1/14/19 11/19/17
CAREER HIGHS Points 9 vs. Ole Miss Rebounds 7 at Arkansas Assists 5 vs. Tennessee Blocks 1 4x; last vs. Mississippi State Steals 6 vs. Louisiana Tech Field Goals 4 5x; last vs. ULM Field Goal Attempts 11 vs. Missouri 3-Point Field Goals	1/8/17 2/26/17 1/19/17 1/14/19 11/19/17 11/29/17 2/21/16
CAREER HIGHS Points 9 vs. Ole Miss Rebounds 7 at Arkansas Assists 5 vs. Tennessee Blocks 1 4x; last vs. Mississippi State Steals 6 vs. Louisiana Tech Field Goals 4 5x; last vs. ULM Field Goal Attempts 11 vs. Missouri 3-Point Field Goals 1 at Vanderbilt	1/8/17 2/26/17 1/19/17 1/14/19 11/19/17 11/29/17
CAREER HIGHS Points 9 vs. Ole Miss Rebounds 7 at Arkansas Assists 5 vs. Tennessee Blocks 1 4x; last vs. Mississippi State Steals 6 vs. Louisiana Tech Field Goals 4 5x; last vs. ULM Field Goal Attempts 11 vs. Missouri 3-Point Field Goals 1 at Vanderbilt 3-Point FG Attempts	1/8/17 2/26/17 1/19/17 1/14/19 11/19/17 11/29/17 2/21/16 1/17/19
CAREER HIGHS Points 9 vs. Ole Miss Rebounds 7 at Arkansas Assists 5 vs. Tennessee Blocks 1 4x; last vs. Mississippi State Steals 6 vs. Louisiana Tech Field Goals 4 5x; last vs. ULM Field Goal Attempts 11 vs. Missouri 3-Point Field Goals 1 at Vanderbilt 3-Point FG Attempts 1 10x; last at Vanderbilt	1/8/17 2/26/17 1/19/17 1/14/19 11/19/17 11/29/17 2/21/16
CAREER HIGHS Points 9 vs. Ole Miss Rebounds 7 at Arkansas Assists 5 vs. Tennessee Blocks 1 4x; last vs. Mississippi State Steals 6 vs. Louisiana Tech Field Goals 4 5x; last vs. ULM Field Goal Attempts 11 vs. Missouri 3-Point Field Goals 1 at Vanderbilt 3-Point FG Attempts 1 10x; last at Vanderbilt Free Throws	1/8/17 2/26/17 1/19/17 1/14/19 11/19/17 11/29/17 2/21/16 1/17/19
CAREER HIGHS Points 9 vs. Ole Miss Rebounds 7 at Arkansas Assists 5 vs. Tennessee Blocks 1 4x; last vs. Mississippi State Steals 6 vs. Louisiana Tech Field Goals 4 5x; last vs. ULM Field Goal Attempts 11 vs. Missouri 3-Point Field Goals 1 at Vanderbilt 3-Point FG Attempts 1 10x; last at Vanderbilt	1/8/17 2/26/17 1/19/17 1/14/19 11/19/17 11/29/17 2/21/16 1/17/19

3x; last at Virginia Tech

11/13/17



## Abigayle JACKSON



Sophomore • Forward • 6-3

Little Rock, Ark.

Little Rock Central HS

- Matched season-high of 6 points on 3-3 shooting at XULA (11/28)
- Had 4 points, 5 rebounds in season-opener vs. Grambling (11/6)
- Played in 28 of 29 games as a freshman; started final 12 games of season
- Averaged 2.0 points, 1.7 rebounds as freshman; led team with 22 blocks (0.8/game)
- Made first collegiate start at LSU (1/18), had 4 points, 4 rebounds and 3 steals in 19 minutes of action
- Career-high 13 points, 3 steals at Texas A&M (2/4); played career-high 26 minutes
- Ranked as No. 1 player in state of Arkansas in class of 2017

Opponent	Start Min.	FG-A	3PT-A	FT-A	0-D-T	PF	Ast.	TO	Blk.	St.	Pts.
GRAMBLING STATE	10	2-2	0-0	0-0	3-2-5	2	1	0	1	0	4
NICHOLLS STATE	16	2-3	0-0	2-2	4-2-6	1	1	3	0	0	6
at New Mexico	4	1-1	0-0	0-0	0-0-0	3	0	0	0	0	2
at Iowa State	4	1-3	0-1	0-0	0-1-1	2	0	0	0	0	2
LOUISIANA-LAFAYETTE	14	2-4	1-2	0-0	0-4-4	2	1	0	3	0	5
at Xavier (La.)	9	3-3	0-0	0-0	1-0-1	0	0	1	2	2	6
OKLAHOMA	9	0-1	0-0	0-0	1-3-4	2	0	0	0	0	0
at St. Joseph's	5	0-1	0-0	0-0	1-1-2	2	0	0	0	0	0
SAMFORD	8	0-2	0-0	0-0	0-1-1	1	1	0	0	0	0
vs. Coastal Carolina	9	1-1	0-0	1-1	1-1-2	5	0	1	0	0	3
vs. North Carolina	2	0-1	0-0	0-0	0-0-0	2	0	1	0	0	0
at Elon	13	3-4	0-0	0-0	0-1-1	4	0	1	1	0	6
ALABAMA STATE	13	2-5	0-0	1-1	1-2-3	4	0	0	2	1	5
TENNESSEE	4	0-1	0-0	0-0	0-1-1	0	0	1	1	0	0
at Florida	4	0-1	0-0	0-0	0-0-0	3	0	1	0	0	0
at Alabama	7	1-1	0-0	1-1	0-0-0	1	0	2	1	1	3
MISSISSIPPI STATE	14	0-0	0-0	0-0	0-0-0	2	0	2	0	1	0
at Vanderbilt	3	0-0	0-0	0-0	0-0-0	1	0	0	0	0	0
TEXAS A&M	7	0-0	0-0	0-0	0-0-0	2	0	0	0	1	0
at Missouri					DNP						
at Ole Miss	1	0-0	0-0	0-0	0-0-0	0	0	0	0	0	0
GEORGIA					DNP						
KENTUCKY					DNP						
at Arkansas	8	1-3	0-0	0-0	1-2-3	1	0	1	1	0	2
at Tennessee											
ALABAMA											

SEASON HIGHS											
Points											
6 3x; last at Elon	12/22/18										
Rebounds											
6 vs. Nicholls State	11/9/18										
Assists											
1 4x; last vs. Samford	12/16/18										
Blocks 3 vs. UL-Lafayette	11/25/18										
Steals	11/23/10										
2 at XULA	11/28/18										
Field Goals											
3 2x; last at Elon	12/22/18										
Field Goal Attempts											
5 vs. Alabama State	12/29/18										
3-Point Field Goals											
1 vs. UL-Lafayette	11/25/18										
3-Point FG Attempts											
vs. UL-Lafayette	11/25/18										
Free Throws											
2 vs. Nicholls State	11/9/18										
Free Throw Attempts											
2 vs. Nicholls State	11/9/18										
CAREER HIGHS											
CAREER HIUHS											
Points											
	2/4/18										
Points	2/4/18										
Points 13 at Texas A&M	2/4/18 11/29/17										
Points 13 at Texas A&M Rebounds											
Points 13 at Texas A&M Rebounds 7 vs. ULM	11/29/17										
Points  13 at Texas A&M  Rebounds  7 vs. ULM  Assists	11/29/17										
Points  13 at Texas A&M  Rebounds  7 vs. ULM  Assists  1 3x; last vs. Nicholls State	11/29/17										
Points  13 at Texas A&M  Rebounds  7 vs. ULM  Assists  1 3x; last vs. Nicholls State  Blocks	11/29/17										
Points  13 at Texas A&M  Rebounds  7 vs. ULM  Assists  1 3x; last vs. Nicholls State  Blocks  3 x; last vs. UL-Lafayette	11/29/17										
Points  13 at Texas AGM  Rebounds  7 vs. ULM  Assists  1 3x; last vs. Nicholls State  Blocks  3 3x; last vs. UL-Lafayette  Steals	11/29/17 11/9/18 11/25/18										
Points  13 at Texas AGM  Rebounds  vs. ULM  Assists  1 3x; last vs. Nicholls State  Blocks  3 3x; last vs. UL-Lafayette  Steals  3 2x; last at Texas AGM	11/29/17 11/9/18 11/25/18										
Points  13 at Texas AGM  Rebounds  7 vs. ULM  Assists  1 3x; last vs. Nicholls State  Blocks  3 3x; last vs. UL-Lafayette  Steals  3 2x; last at Texas AGM  Field Goals  5 2x; last at Texas AGM	11/29/17 11/9/18 11/25/18 2/4/18										
Points  13 at Texas AGM  Rebounds  7 vs. ULM  Assists  1 3x; last vs. Nicholls State  Blocks  3 3x; last vs. UL-Lafayette  Steals  3 2x; last at Texas AGM  Field Goals	11/29/17 11/9/18 11/25/18 2/4/18										
Points  13 at Texas A6M  Rebounds  7 vs. ULM  Assists  1 3x; last vs. Nicholls State  Blocks  3 3x; last vs. UL-Lafayette  Steals  3 2x; last at Texas A6M  Field Goal  4x fexas A6M  Field Goal Attempts	11/29/17 11/9/18 11/25/18 2/4/18 2/4/18										
Points         13       at Texas A6M         Rebounds       xs. ULM         7       vs. ULM         Assists       sterming         1       3x; last vs. Nicholls State         Blocks       sterming         3       3x; last vs. UL-Lafayette         5teals       2x; last at Texas A6M         Field Coal       2x; last at Texas A6M         Field Ual       at Texas A6M         3-Point Field Goals       3x; last vs. UL-Lafayette	11/29/17 11/9/18 11/25/18 2/4/18 2/4/18										
Points  13 at Texas A6M  Rebounds  7 vs. ULM  Assists  1 3x; last vs. Nicholls State  Blocks  3 3x; last vs. UL-Lafayette  Steals  3 2x; last at Texas A6M  Field Goals  1 at Texas A6M  3-Point Field Goals  1 3x; last vs. UL-Lafayette  3 3x; last vs. UL-Lafayette  3 2x; last at Texas A6M  Field Goal Attempts  11 at Texas A6M  3-Point Field Goals  1 3x; last vs. UL-Lafayette  3-Point FG Attempts	11/29/17 11/9/18 11/25/18 2/4/18 2/4/18 2/4/18 11/25/18										
Points         13       at Texas A6M         Rebounds       xs. ULM         7       vs. ULM         Assists       sterming         1       3x; last vs. Nicholls State         Blocks       sterming         3       3x; last vs. UL-Lafayette         5 2x; last at Texas A6M       sterming         Field Goal Attempts       at Texas A6M         3-Point Field Goals       3x; last vs. UL-Lafayette         3-Point FG Attempts       vs. Vanderbilt	11/29/17 11/9/18 11/25/18 2/4/18 2/4/18										
Points         13       at Texas A6M         Rebounds       xs. ULM         7       vs. ULM         Assists       3x; last vs. Nicholls State         Blocks       8         3       3x; last vs. UL-Lafayette         Steals       2x; last at Texas A6M         Field Goal       2x; last at Texas A6M         Field Goal Attempts       1         1       at Texas A6M         3-Point Field Goals       1         3       3x; last vs. UL-Lafayette         3-Point FG Attempts       5         5       vs. Vanderbilt         Free Throws	11/29/17 11/9/18 11/25/18 2/4/18 2/4/18 2/4/18 11/25/18										
Points         13       at Texas A6M         Rebounds       xs. ULM         7       vs. ULM         Assists       3x; last vs. Nicholls State         Blocks       6         3       3x; last vs. UL-Lafayette         Steals       2x; last at Texas A6M         Field Goals       2x; last at Texas A6M         3-Point Field Goals       at Texas A6M         3-Point FG Attempts       3-Point FG Attempts         5       vs. Vanderbilt         Free Throws       3         3       at Texas A6M	11/29/17 11/9/18 11/25/18 2/4/18 2/4/18 2/4/18 11/25/18										
Points         13       at Texas A6M         Rebounds       xs. ULM         7       vs. ULM         Assists       3x; last vs. Nicholls State         Blocks       8         3       3x; last vs. UL-Lafayette         Steals       2x; last at Texas A6M         Field Goal       2x; last at Texas A6M         Field Goal Attempts       1         1       at Texas A6M         3-Point Field Goals       1         3       3x; last vs. UL-Lafayette         3-Point FG Attempts       5         5       vs. Vanderbilt         Free Throws	11/29/17 11/9/18 11/25/18 2/4/18 2/4/18 2/4/18 11/25/18										

#### JACKSON'S CAREER STATISTICS

MISSOURI SOUTH CAROLINA at LSU

			Total		3-Point		F-Throw	/s	Rebounds								Scori	ng		
Season	gp-gs	min/avg	fg-fga	pct	fg-fga	pct	ft-fta	pct	off	def	tot	avg	pf	fo	ast	to	blk	stl	pts	avg
2017-18	28-11	270/9.6	23-59	.390	3-24	.125	8-15	.533	14	34	48	1.7	47	1	1	16	22	10	57	2.0
2018-19	21-0	164/7.8	19-37	.514	1-3	.333	5-5	1.000	13	21	34	1.6	40	1	4	14	12	6	44	2.1
TOTAL	49-11	434/8.9	42-96	.438	4-27	.148	13-20	.650	27	55	82	1.7	87	2	5	30	34	16	101	2.1



## Emari **IONES**



Senior • Guard • 6-2

Chicago, III.

Shawnee CC / Wheaton North HS

#### Out for season after suffering knee injury vs. Alabama State (12/29)

- Scored 16 points and hit four 3-pointers in back-to-back games vs. XULA (11/28) and Oklahoma (12/2)
- Career-high 10 rebounds vs. UL-Lafayette (11/25)
- Played career-high 39 minutes at Iowa State, scored 15 points and matched career-high with 4 3-pointers (11/13)
- Played in all 29 games as a junior, starting 16; averaged 5.0 points, 3.2 rebounds in 22.8 minutes
- Tied for second on the team with 29 3-pointers as a junior; shot 29.6% (29-98)
- Career-high 18 points on 6-11 shooting (4-6 3FG) vs. Florida (12/31); matched previous career high (11) by halftime
- Transferred to Auburn from Shawnee CC in Ullin, III.; led Shawnee to 30-3 record and conference title as a freshman in 2015-16
- Scored 746 total points as JUCO freshman, which led the nation; scoring average was third nationally

Opponent	Start	Min.	FG-A	3PT-A	FT-A	0-D-T	PF	Ast.	TO	Blk.	St.	Pts.
GRAMBLING STATE	*	28	5-13	3-9	0-0	3-5-8	1	3	3	0	2	13
NICHOLLS STATE	*	31	6-15	1-5	2-2	3-5-8	1	3	2	1	2	15
at New Mexico	*	24	2-10	1-8	0-0	1-1-2	2	2	6	0	1	5
at Iowa State	*	39	4-9	4-8	3-4	3-4-7	4	3	2	0	1	15
LOUISIANA-LAFAYETTE	*	37	3-9	1-4	1-1	5-5-10	3	2	3	0	1	8
at Xavier (La.)	*	31	6-12	4-6	0-0	1-3-4	3	2	2	1	1	16
OKLAHOMA	*	35	6-11	4-9	0-0	0-3-3	2	1	2	0	2	16
at St. Joseph's	*	33	2-4	0-0	0-1	1-2-3	0	1	0	0	0	4
SAMFORD	*	29	2-5	2-3	2-2	0-2-2	3	0	3	0	1	8
vs. Coastal Carolina	*	37	5-13	4-11	2-2	4-2-6	2	0	0	0	3	16
vs. North Carolina	*	38	3-12	1-8	0-0	3-0-3	0	1	2	1	2	7
at Elon	*	22	2-4	1-2	0-0	2-1-3	2	2	1	0	1	5
ALABAMA STATE	*	2	0-1	0-1	0-0	1-0-1	0	0	1	0	0	0
TENNESSEE						DNP						
at Florida						DNP						

--DNP--

--DNP--

--DNP--

--DNP--

--DNP--

--DNP--

--DNP--

--DNP--

--DNP--

at Alabama

MISSISSIPPI STATE at Vanderbilt

TEXAS A&M

at Missouri at Ole Miss

GEORGIA

KENTUCKY at Arkansas

at Tennessee

ALABAMA

MISSOURI

SOUTH CAROLINA

at LSU

#### **SEASON HIGHS**

Points

3x; last vs. Coastal Carolina 12/18/18 16 Rebounds

10 vs. UL-Lafayette Assists

11/13/18

11/25/18

11/13/18

11/13/18

1/28/18

3

3x: last at Iowa State Blocks

3x; last vs. North Carolina 12/20/18 Steals

3 vs. Coastal Carolina

12/18/18 Field Goals 3x; last vs. Oklahoma 12/2/18

6

Field Goal Attempts vs. Nicholls State 11/9/18

15 3-Point Field Goals

4x; last vs. Coastal Carolina 12/18/18

3-Point FG Attempts

vs. Coastal Carolina 12/18/18 Free Throws

3 at Iowa State

11

Free Throw Attempts

at Iowa State

#### **CAREER HIGHS** Points

18

vs. Florida 12/31/17 Rebounds

10

vs. UL-Lafayette 11/25/18

Assists 4

at Ole Miss 2/16/17 Blocks

2

1/18/18 Steals 3 4x; last vs. Coastal Carolina 12/18/18

Field Goals 4x; last vs. Oklahoma 12/2/18

Field Goal Attempts vs. Nicholls State 11/9/18

3-Point Field Goals

5x; last vs. Coastal Carolina 12/18/18

3-Point FG Attempts

11 vs. Coastal Carolina 12/18/18

Free Throws

vs. Alabama

Free Throw Attempts

at Missouri 1/26/17

**JONES' CAREER STATISTICS (at Auburn)** 

			Total		3-Point		F-Throw	's	Rebounds									Scori	ng	
Season	gp-gs	min/avg	fg-fga	pct	fg-fga	pct	ft-fta	pct	off	def	tot	avg	pf	fo	ast	to	blk	stl	pts	avg
2016-17	31-0	278/9.0	25-76	.329	11-42	.262	23-30	.767	16	24	40	1.3	28	0	13	18	2	12	84	2.7
2017-18	29-16	660/22.8	49-146	.336	29-98	.296	19-24	.792	41	52	93	3.2	75	4	16	39	2	32	146	5.0
2018-19	13-13	384/29.5	46-118	.390	26-74	.351	10-12	.833	26	33	59	4.5	23	0	20	27	3	17	128	9.8
TOTAL	73-29	1322/18.1	120-340	.353	66-214	.308	52-66	.788	83	109	192	2.6	126	4	49	84	7	61	358	4.9



# Kiyae' WHITE

Redshirt Freshman • Forward • 6-2

Macungie, Pa.

**Emmaus HS** 

- Scored 4 points at St. Joseph's, including a steal and fast-break basket to cap a 9-0 Auburn run in 4th quarter (12/6)
- Season-high 5 points in 12 minutes vs. Samford; also matched season-high with 4 rebounds (12/12)
- Made first collegiate appearance vs. Grambling (11/6); had 3 points, 4 rebounds in 12 minutes of action
- Redshirted 2017-18 season due to injury
- Ranked as No. 20 forward nationally out of high school
- Three brothers all played football at West Virginia; brother, Kevin White, plays for Chicago Bears

Opponent	Start Min.	FG-A	3PT-A	FT-A	0-D-T	PF	Ast.	TO	Blk.	St.	Pts.
GRAMBLING STATE	12	1-2	0-0	1-2	2-2-4	1	2	1	0	0	3
NICHOLLS STATE	11	1-3	0-0	0-0	0-0-0	1	2	1	0	0	2
at New Mexico	1	0-1	0-0	0-0	1-0-1	0	0	0	0	0	0
at Iowa State	2	0-0	0-0	0-0	0-0-0	0	0	0	0	0	0
LOUISIANA-LAFAYETTE	6	0-1	0-0	0-0	0-0-0	0	0	1	0	0	0
at Xavier (La.)	14	0-3	0-0	0-0	2-1-3	2	2	1	0	0	0
OKLAHOMA	3	1-2	0-0	0-0	1-0-1	1	0	0	0	0	2
at St. Joseph's	10	2-3	0-0	0-0	2-2-4	2	0	0	0	1	4
SAMFORD	12	2-3	0-0	1-1	2-2-4	1	0	0	0	0	5
vs. Coastal Carolina	3	1-2	0-0	0-0	0-0-0	1	0	0	0	1	2
vs. North Carolina					DNP						
at Elon	8	0-1	0-0	0-0	1-2-3	2	0	1	0	0	0
ALABAMA STATE	11	1-4	0-0	2-3	3-1-4	2	0	0	0	0	4
TENNESSEE					DNP						
at Florida	1	0-0	0-0	0-0	0-0-0	2	0	0	0	0	0
at Alabama	1	0-0	0-0	0-0	0-0-0	0	0	0	0	0	0
MISSISSIPPI STATE	12	0-0	0-0	0-0	0-1-1	2	0	1	0	0	0
at Vanderbilt	0+	0-0	0-0	0-0	0-0-0	0	0	0	0	0	0
TEXAS A&M					DNP						
at Missouri	8	1-1	0-0	1-2	1-1-2	1	0	0	0	0	3
at Ole Miss	8	2-3	0-0	0-0	1-1-2	0	2	0	1	0	4
GEORGIA	2	0-0	0-0	0-0	0-0-0	0	0	0	0	0	0
KENTUCKY	4	0-1	0-0	0-0	2-1-3	0	0	1	0	0	0
at Arkansas	6	0-0	0-0	0-0	0-0-0	0	0	1	0	0	0
at Tennessee											

ı	SEAS	ON/CAREER HIGHS	
ı	Points	;	
ı	5	vs. Samford	12/16/18
ı	Rebou	ınds	
ı	4	4x; last vs. Alabama State	12/29/18
ı	Assist	S	
ı	2	4x; last at Ole Miss	1/31/19
ı	Blocks	i	
4	1	at Ole Miss	1/31/19
ı	Steals		
ı	1	2x; last vs. Coastal Carolina	12/18/18
ı	Field (	Goals	
ı	2	3x; last at Ole Miss	1/31/19
ı	Field (	Goal Attempts	
ı	4	vs. Alabama State	12/29/18
ı	3-Poir	nt Field Goals	
ı	2 Daim	at CC Attornata	
	5-2011	nt FG Attempts	
ı	Free T	hrows	
ı	2	vs. Alabama State	12/29/18
	Free T	hrow Attempts	
ı	3	vs. Alabama State	12/29/18

#### WHITE'S CAREER STATISTICS

ALABAMA MISSOURI SOUTH CAROLINA at LSU

			Total		3-Point		F-Throw	s	Rebounds							Scori	ng			
Season gp-g	js	min/avg	fg-fga	pct	fg-fga	pct	ft-fta	pct	off	def	tot	avg	pf	fo	ast	to	blk	stl	pts	avg
2018-19 21	-0	136/6.5	12-30	.400	0-0	.000	5-8	.625	18	14	32	1.5	19	0	8	8	1	2	29	1.4
TOTAL 21	-0	136/6.5	12-30	.400	0-0	.000	5-8	.625	18	14	32	1.5	19	0	8	8	1	2	29	1.4

12/20/18

11/11/18

12/6/18

12/29/18

2/3/19

12/20/18

12/20/18

1/31/19

1/31/19

12/8/17

11/11/18

12/6/18

11 /10 /17



## Unique **THOMPSON**



Sophomore • Forward • 6-3

Theodore, Ala.

\*\*2018 SEC All-Freshman Team\*\*

Points

Rebounds

Assists

Blocks

Steals

Field Goals

3

21

19

SEASON HIGHS

vs. North Carolina

at New Mexico

at St. Joseph's

vs. Alabama State

3x; last vs. Georgia

vs. North Carolina

Field Goal Attempts 18 vs. North Carolina

3-Point Field Goals

3-Point FG Attempts

Free Throw Attempts at Ole Miss

at Louisiana-Lafayette

at New Mexico

at St. Joseph's

ve Louisiana Toch

CAREER HIGHS Points

Rebounds 19

Assists

Blocks

Free Throws 10 at Ole Miss

Faith Academy

#### 2018-19 Preseason All-SEC; 2018 SEC All-Freshman Team

- Has 9 double-doubles this season, 16 in her career (8th all-time at Auburn)
- Season-high 21 points along with 18 rebounds while playing career-high 43 minutes in OT win over North Carolina (12/20)
- Career-high 19 rebounds with 19 points for second double-double of season at New Mexico (11/9)
- Started 27 games as a freshman; was Auburn's third-leading scorer with 11.5 points/game
- Led Auburn and all SEC freshmen with 8.4 rebounds/game; seventh-best among all SEC players
- Had 7 double-doubles as freshman, tying DeWanna Bonner for the Auburn freshman record
- Her 29 points at UL-Lafayette were 2nd most ever by Auburn freshman, most since Becky Jackson had 38 in 1980
- Became first Auburn freshman since Katie Frerking in 2013 to earn start in first collegiate game; had 9 points and season-high 16 rebounds at VT

Opponent	Start	Min.	FG-A	3PT-A	FT-A	0-D-T	PF	Ast.	TO	Blk.	St.	Pts.
GRAMBLING STATE	*	27	5-8	0-0	4-6	3-10-13	4	1	2	2	1	14
NICHOLLS STATE	*	24	3-7	0-0	0-0	1-9-10	4	1	3	2	4	6
at New Mexico	*	35	7-13	0-0	5-7	8-11-19	1	0	4	1	1	19
at Iowa State	*	36	7-11	0-0	5-9	4-10-14	3	2	2	2	1	19
LOUISIANA-LAFAYETTE	*	31	7-12	0-0	2-5	3-10-13	3	0	4	1	4	16
at Xavier (La.)	*	24	6-10	0-0	3-4	3-5-8	2	0	1	1	3	15
OKLAHOMA	*	30	4-7	0-0	6-8	5-12-17	1	3	3	0	1	14
at St. Joseph's	*	34	5-10	0-0	2-4	2-4-6	2	4	2	0	2	12
SAMFORD	*	23	2-7	0-0	1-2	0-6-6	0	0	1	1	3	5
vs. Coastal Carolina	*	21	5-7	0-0	1-3	7-0-7	5	0	1	0	0	11
vs. North Carolina	*	43	10-18	0-0	1-3	11-7-18	2	1	1	1	3	21
at Elon	*	25	6-7	0-0	2-2	3-3-6	1	2	3	0	0	14
ALABAMA STATE	*	20	2-3	0-0	2-2	4-4-8	2	2	1	3	3	6
TENNESSEE	*	36	8-15	0-0	3-4	7-5-12	2	2	1	1	2	19
at Florida	*	31	4-6	0-0	0-0	3-6-9	2	1	5	0	2	8
at Alabama	*	34	6-7	0-0	0-4	3-6-9	1	1	3	0	1	12
MISSISSIPPI STATE	*	22	0-0	0-0	2-2	1-3-4	4	0	3	0	0	2
at Vanderbilt	*	36	8-13	0-0	0-3	5-8-13	3	0	1	1	2	16
TEXAS A&M	*	33	4-7	0-0	0-0	4-6-10	2	0	3	0	2	8
at Missouri	*	32	3-7	0-0	0-2	3-4-7	1	2	0	0	1	6
at Ole Miss	*	31	5-8	0-0	10-12	2-10-12	2	2	0	1	2	20
GEORGIA	*	43	6-10	0-0	2-5	5-4-9	3	0	2	1	4	14
KENTUCKY	*	36	7-11	0-0	6-10	2-4-6	3	0	5	0	1	20
at Arkansas	*	34	4-12	0-0	5-6	4-8-12	1	3	3	1	2	13
at Tennessee												

ALABAMA MISSOURI

SOUTH CAROLINA

at LSU

Ь	vs. Louisiana Tecn	11/19/1/
Steals		
4	3x; last vs. Georgia	2/3/19
Field C	ioals	
11	2x; last vs. Texas A&M	1/7/18
Field C	Goal Attempts	
18	vs. North Carolina	12/20/18
3-Poin	rt Field Goals	

3-Point FG Attempts

Free	Ihrows
10	at Ole Miss
Free	Throw Attempts
12	at Ole Miss

1/31/19

1/31/19

#### THOMPSON'S CAREER STATISTICS

			Total		3-Point		F-Throw	s	Rebounds									Scori	ng	
Season	gp-gs	min/avg	fg-fga	pct	fg-fga	pct	ft-fta	pct	off	def	tot	avg	pf	fo	ast	to	blk	stl	pts	avg
2017-18	27-26	811/30.0	131-271	.483	0-0	.000	49-87	.563	112	115	227	8.4	63	0	28	66	21	32	311	11.5
2018-19	24-24	740/30.8	124-216	.574	0-0	.000	62-103	.602	93	155	248	10.3	54	1	27	54	19	45	310	12.9
TOTAL	51-50	1551/30.4	255-487	.524	0-0	.000	111-190	.584	205	270	475	9.3	117	1	55	120	40	77	621	12.2



## Crystal PRIMM



Redshirt Junior • Guard • 5-11

West Palm Beach, Fla.

Oxbridge Academy / Duke

- Hit game-tying layup to force OT, then made 4 straight FTs in OT to clinch 59-58 win over Georgia; also had career-high 9 rebounds (2/3)
- Led Auburn with 17 points and career-high 7 rebounds in win at Elon (12/22)
- Career-high 18 points on 9-12 shooting in OT win over North Carolina (12/20)
- 14 points, 6 rebounds, 8-10 FTs all in second half vs. Coastal Carolina (12/18)
- Career-high 5 steals along with 8 points, 4 rebounds, 4 assists vs. Nicholls State (11/9)
- Scored 15 points in 22 minutes in Auburn debut vs. Grambling (11/6)
- Enrolled at Auburn in summer of 2017; redshirted 2017-18 season after transferring from Duke
- Played in 33 games off the bench as sophomore at Duke; averaged 2.5 points, 1.6 rebounds
- Started 14 games as freshman, averaging 4.6 points, 2.6 rebounds; career-high 15 points at Kentucky

Opponent	Start	Min.	FG-A	3PT-A	FT-A	0-D-T	PF	Ast.	TO	Blk.	St.	Pts.
GRAMBLING STATE	*	22	6-8	0-1	3-3	4-0-4	5	0	4	0	0	15
NICHOLLS STATE	*	27	4-9	0-1	0-0	2-2-4	2	4	3	0	5	8
at New Mexico	*	32	3-7	0-0	4-4	2-4-6	2	1	1	0	1	10
at Iowa State	*	34	3-7	0-1	1-2	0-1-1	2	0	2	1	0	7
LOUISIANA-LAFAYETT	E *	24	4-8	0-1	1-1	0-2-2	4	1	3	0	2	9
at Xavier (La.)	*	24	0-1	0-0	4-6	1-1-2	3	1	1	0	1	4
OKLAHOMA	*	26	6-11	0-0	2-3	2-1-3	4	1	2	1	3	14
at St. Joseph's	*	27	5-6	0-0	4-4	1-3-4	0	2	2	0	1	14
SAMFORD	*	20	3-8	0-0	3-4	1-1-2	1	2	3	1	2	9
vs. Coastal Carolina	*	25	3-8	0-0	8-10	2-4-6	3	1	3	0	2	14
vs. North Carolina	*	30	9-12	0-0	0-0	4-2-6	2	0	4	1	4	18
at Elon	*	26	7-10	0-0	3-3	5-2-7	2	2	1	0	2	17
ALABAMA STATE	*	24	3-4	0-0	6-8	2-2-4	1	2	1	0	3	12
TENNESSEE	*	31	6-10	0-0	4-6	3-2-5	4	2	2	0	1	16
at Florida	*	33	3-8	0-0	3-4	1-6-7	4	0	3	0	0	9
at Alabama	*	30	5-9	0-1	0-0	0-3-3	3	4	5	0	1	10
MISSISSIPPI STATE	*	33	6-15	0-0	2-7	1-0-1	2	1	2	0	7	14
at Vanderbilt	*	38	3-6	0-0	2-3	3-1-4	3	4	2	0	4	8
TEXAS A&M	*	32	3-12	0-0	4-5	2-2-4	4	1	3	0	4	10
at Missouri	*	31	6-10	0-0	0-2	1-3-4	3	1	2	1	2	12
at Ole Miss	*	20	4-12	0-0	3-4	4-2-6	4	1	4	0	2	11
GEORGIA	*	38	4-17	0-0	5-6	4-5-9	2	0	5	0	0	13
KENTUCKY	*	35	3-7	0-0	5-7	0-2-2	4	5	3	0	6	11
at Arkansas	*	23	4-5	0-0	1-1	0-1-1	5	2	2	0	0	9

at Tennessee ALABAMA MISSOURI SOUTH CAROLINA at LSU

SEAS	ON HIGHS	
Point	S	
		12/20/18
	-	2/3/19
		2/7/19
Block	S	
	•	1/27/19
		1/14/19
_		12/20/18
Field	Goal Attempts	
		2/3/19
3-Poi	nt Field Goals	
3-Poii	'	
1	•	1/10/19
Free 1		
8		12/18/18
	•	
10	vs. Coastal Carolina	12/18/18
CARE	ER HIGHS (incl. 2 years @	Duke)
	Point: 18 Reboil 9 Assists 5 Block: 1 Steals 7 Field 17 3-Poin 1 Free 1 8 Free 1 10	Rebounds 9 vs. Georgia Assists 5 vs. Kentucky Blocks 1 5x; last at Missouri Steals 7 vs. Mississippi State Field Goals 9 vs. North Carolina Field Goal Attempts 17 vs. Georgia 3-Point Field Goals 3-Point FG Attempts 1 5x; last vs. Alabama Free Throws 8 vs. Coastal Carolina Free Throw Attempts

#### Points vs. North Carolina 12/20/18 Rebounds vs. Georgia 2/3/19 Assists vs. Kentucky 2/7/19 Blocks 3x; last vs. Samford 12/16/18 Steals vs. Mississippi State 1/14/19 Field Goals vs. North Carolina 12/20/18 Field Goal Attempts vs. Georgia 2/3/19 3-Point Field Goals 3-Point FG Attempts 6x; last vs. Alabama 1/10/19 Free Throws

vs. Coastal Carolina

Free Throw Attempts

10 vs. Coastal Carolina

12/18/18

12/18/18

8

#### PRIMM'S CAREER STATISTICS (at Auburn)

			Total		3-Point		F-Throw	s		Rebo	unds								Scori	ng
Season	gp-gs	min/avg	fg-fga	pct	fg-fga	pct	ft-fta	pct	off	def	tot	avg	pf	fo	ast	to	blk	stl	pts	avg
2018-19	24-24	680/28.3	103-210	.490	0-5	.000	68-93	.731	45	52	97	4.0	69	2	38	63	5	53	274	11.4
TOTAL	24-24	680/28.3	103-210	.490	0-5	.000	68-93	.731	45	52	97	4.0	69	2	38	63	5	53	274	11.4



# *Erin* **HOWARD**



Freshman • Guard/Forward • 6-1

Madison, Wis.

Madison East HS

- Career-best 8 rebounds, 3 blocks in win at Arkansas (2/10)
- Returned to starting lineup at Ole Miss; had 8 points, 5 rebounds, 3 steals in career-high 37 minutes (1/31)
- Had career-high 5 assists, 3 steals in win at Alabama (1/10)
- Made first collegiate start vs. Tennessee (1/3); scored career-high 11 points in 33 minutes
- Career-high 7 rebounds; hit record-setting 14th Auburn 3-pointer in win at Elon (12/22)
- · Had steal and-score at end of 1st half vs. Oklahoma to give Auburn 14-point halftime lead; finished with 4 points, 4 rebounds, 3 assists (12/2)
- · Hit first two career 3-pointers, including buzzer-beater at end of 3rd quarter, in win over New Mexico (11/11); finished with 8 points
- Averaged 17.4 points, 11.1 rebounds, 3.9 assists as high school senior
- First Auburn women's basketball player from state of Wisconsin

Opponent	Start	Min.	FG-A	3PT-A	FT-A	0-D-T	PF	Ast.	TO	Blk.	St.	Pts.
GRAMBLING STATE	Juit	11	1-4	0-2	0-0	2-1-3	1	1	0	0	2	2
NICHOLLS STATE		11	0-2	0-2	0-0	0-2-2	1	0	0	1	2	0
at New Mexico		20	2-4	2-3	2-2	0-1-1	2	1	1	1	0	8
at Iowa State		8	0-1	0-1	0-0	0-0-0	2	1	1	0	0	0
LOUISIANA-LAFAYET	TE					DNP						
at Xavier (La.)		12	2-6	1-5	0-0	0-0-0	2	1	1	1	0	5
OKLAHOMA		11	2-4	0-1	0-0	2-2-4	1	3	0	0	1	4
at St. Joseph's		10	0-1	0-0	0-0	0-0-0	1	0	1	0	0	0
SAMFORD		12	0-3	0-2	0-0	0-0-0	0	1	1	1	0	0
vs. Coastal Carolina		14	2-4	0-2	0-0	1-3-4	2	0	0	0	0	4
vs. North Carolina		14	1-2	1-2	0-0	0-1-1	0	0	0	0	2	3
at Elon		18	2-5	2-4	0-0	2-5-7	2	3	1	2	0	6
ALABAMA STATE		29	2-13	1-9	0-0	2-5-7	3	2	1	2	2	5
TENNESSEE	*	33	4-8	3-7	0-0	3-1-4	3	0	0	0	1	11
at Florida	*	31	1-3	1-3	0-0	0-5-5	1	2	0	1	0	3
at Alabama	*	30	1-7	0-4	0-0	1-1-2	2	5	0	1	3	2
MISSISSIPPI STATE	*	15	0-0	0-0	0-0	0-0-0	2	0	0	0	0	0
at Vanderbilt	*	19	1-7	0-4	0-0	2-1-3	1	0	2	0	0	2
TEXAS A&M		15	0-2	0-1	0-0	0-3-3	0	2	0	0	1	0
at Missouri		15	0-2	0-1	0-0	1-0-1	1	0	0	0	1	0
at Ole Miss	*	37	3-5	1-3	1-2	2-3-5	3	2	1	0	3	8
GEORGIA	*	22	3-3	1-1	0-0	2-2-4	1	0	1	0	3	7
KENTUCKY	*	20	2-3	0-0	0-0	2-2-4	3	1	3	0	0	4
at Arkansas	*	30	3-9	1-5	0-0	2-6-8	0	3	1	3	2	7
at Tennessee												
ALABAMA												

SEASO	ON HIGHS	
Points		
11	vs. Tennessee	1/3/19
Rebou	nds	
8	at Arkansas	2/10/19
Assist	S	
5	at Alabama	1/10/19
Blocks		
3	at Arkansas	2/10/19
Steals		
3	3x; last vs. Georgia	2/3/19
Field C	ioals	
4	vs. Tennessee	1/3/19
Field C	ioal Attempts	
13	vs. Alabama State	12/29/18
3-Poir	t Field Goals	
3	vs. Tennessee	1/3/19
3-Poir	t FG Attempts	
9	vs. Alabama State	12/29/18
Free T	hrows	
2	at New Mexico	11/11/18
Free T	hrow Attempts	
2	2x; last at Ole Miss	1/31/19

#### HOWARD'S CAREER STATISTICS

MISSOURI SOUTH CAROLINA

at LSU

			Total		3-Point		F-Throw	s		Rebo	unds								Scori	ng
Season	gp-gs	min/avg	fg-fga	pct	fg-fga	pct	ft-fta	pct	off	def	tot	avg	pf	fo	ast	to	blk	stl	pts	avg
2018-19	23-9	444/19.3	32-98	.327	14-62	.226	3-4	.750	24	44	68	3.0	34	0	28	15	13	23	81	3.5
TOTAL	23-9	444/19.3	32-98	.327	14-62	.226	3-4	.750	24	44	68	3.0	34	0	28	15	13	23	81	3.5



### Janiah McKAY



Senior • Guard • 5-6

Gainesville, Fla.

Gainesville HS

- 2018 Preseason All-SEC Second Team
- Season-high 23 points at Missouri (1/27)
- 16 points, 6 rebounds, 6 assist, 3 steals at Florida in front of hometown fans for the last time (1/6)
- Three straight 20-point games: 21 at St. Joseph's, 20 vs. Samford, 21 vs. Coastal Carolina; Auburn's leading scorer in each game
- Scored 21 points along with 4 steals and 4 assists at St. Joseph's; was 7-of-8 at FT line in 4th quarter to clinch win (12/6)
- Named to Preseason WNIT All-Tournament Team; averaged 15.6 points, 5.3 assists in the tournament
- Recorded second career double-double with 16 points, 10 assists in season-opener vs. Grambling (11/6)
- Scored 25+ points in three straight games in '18 (TAMU, SC, Arkansas), first Auburn player since DeWanna Bonner (2009) to accomplish that feat
- Matched career-high with 29 points along with 5 assists and 5 steals in win over Louisiana Tech (11/19); also had 29 vs. UT and Alabama in 2016-17

Opponent	Start	Min.	FG-A	3PT-A	FT-A	0-D-T	PF	Ast.	TO	Blk.	St.	Pts.
GRAMBLING STATE	*	28	6-8	2-2	2-2	0-2-2	3	10	1	2	3	16
NICHOLLS STATE	*	31	5-12	0-2	4-4	0-3-3	4	7	2	0	3	14
at New Mexico	*	39	6-12	1-1	6-8	1-4-5	2	6	2	0	3	19
at Iowa State	*	36	5-14	3-5	1-2	0-5-5	4	3	4	0	1	14
LOUISIANA-LAFAYETTE	*	34	4-10	1-3	4-4	1-1-2	3	6	5	0	3	13
at Xavier (La.)	*	27	4-7	0-2	1-3	0-0-0	0	7	4	0	2	9
OKLAHOMA	*	29	3-11	0-2	0-0	1-0-1	4	1	1	0	1	6
at St. Joseph's	*	28	6-10	0-2	9-10	0-1-1	1	4	4	0	4	21
SAMFORD	*	26	6-12	1-2	7-8	1-3-4	0	4	2	0	4	20
vs. Coastal Carolina	*	33	7-13	0-4	7-9	0-2-2	1	4	5	0	1	21
vs. North Carolina	*	37	5-18	1-4	10-13	1-3-4	3	4	2	0	4	21
at Elon	*	24	6-8	1-2	0-0	1-2-3	1	4	1	0	1	13
ALABAMA STATE	*	18	0-6	0-0	7-7	0-1-1	2	3	0	0	2	7
TENNESSEE	*	30	2-11	1-3	5-6	1-0-1	2	2	3	0	2	10
at Florida	*	30	6-11	0-1	4-5	1-5-6	2	6	3	0	3	16
at Alabama	*	32	3-7	0-1	2-2	0-5-5	2	3	4	0	2	8
MISSISSIPPI STATE	*	30	3-14	0-3	0-1	1-2-3	3	3	1	0	2	6
at Vanderbilt	*	37	9-18	1-5	0-0	0-0-0	3	6	2	0	4	19
TEXAS A&M	*	34	6-16	1-4	4-4	1-0-1	3	3	3	0	2	17
at Missouri	*	36	9-20	1-2	4-8	1-2-3	3	1	1	0	1	23
at Ole Miss	*	29	2-7	1-3	1-2	1-1-2	3	6	2	0	1	6
GEORGIA	*	39	5-17	0-4	8-10	0-1-1	2	1	4	0	5	18
KENTUCKY	*	38	3-12	0-2	8-8	1-1-2	0	3	2	0	3	14
at Arkansas	*	34	4-6	0-0	5-6	0-3-3	5	6	0	0	1	13
at Tonnoccoo												

at Tennessee ALABAMA MISSOURI SOUTH CAROLINA

at LSU

#### McKAY'S CAREER STATISTICS

			Total		3-Point		F-Throw	s		Rebo	ounds								Scori	ng
Season	gp-gs	min/avg	fg-fga	pct	fg-fga	pct	ft-fta	pct	off	def	tot	avg	pf	fo	ast	to	blk	stl	pts	avg
2015-16	33-19	894/27.1	104-285	.365	28-100	.280	69-101	.683	17	48	65	2.0	72	1	76	119	4	43	305	9.2
2016-17	32-32	906/28.3	145-397	.365	14-63	.222	110-148	.743	11	50	61	1.9	63	1	109	73	0	43	414	12.9
2017-18	29-28	936/32.3	168-419	.401	14-57	.246	130-157	.828	14	87	101	3.5	62	2	129	96	1	68	480	16.6
2018-19	24-24	760/31.7	115-280	.411	15-59	.254	99-122	.811	13	47	60	2.5	56	1	103	58	2	58	344	14.3
TOTAL	118-103	3496/29.6	532-1381	.385	71-279	.254	408-528	.773	55	232	287	2.4	253	5	417	346	7	212	1543	13.1

**SEASON HIGHS Points** 23 1/27/19 at Missouri Rebounds 5 11/13/18 2x; last at Iowa State Assists 10 vs. Grambling 11/6/18 Blocks 2 vs. Grambling 11/6/18 Steals 5 vs. Georgia 2/3/19 Field Goals 2x; last at Missouri 1/27/19 Field Goal Attempts 20 at Missouri 1/27/19 3-Point Field Goals 3 at Iowa State 11/13/18 3-Point FG Attempts 5 2x; last at Vanderbilt 1/17/19 Free Throws 10 vs. North Carolina 12/20/18 Free Throw Attempts 13 vs. North Carolina 12/20/18 **CAREER HIGHS Points** 29 3x; last vs. Louisiana Tech 11/19/17 Rebounds 8 vs. North Carolina A&T 11/16/17 Assists 13 vs. Ole Miss 1/8/17 Blocks vs. Grambling 2 11/6/18 Steals 2x; last vs. Xavier (La.) 6 12/28/17 Field Goals 11 4x; last at Mississippi State 2/22/18 Field Goal Attempts 25 vs. Alabama 2/20/17 3-Point Field Goals 5 12/20/15 at Towson 3-Point FG Attempts 9 12/20/15 at Towson Free Throws 12 vs. Arkansas 1/14/18 Free Throw Attempts 2x; last vs. Arkansas 1/14/18



## Natalie KELLY



Freshman • Forward • 6-3

Albany, La.

Albany HS

- Played 3 minutes in collegiate debut vs. Grambling; had 1 points, 1 rebound (11/6)
- Made first SEC appearance at Missouri (1/27)
- Ranked as No. 38 post player in nation, according to ESPN HoopGurlz
- Averaged 17.1 points, 12.1 rebounds, 3.3 steals as high school senior
- Set school record for single-season rebounds with 379 as a junior

CEAC	חאו /כ	4 DEED	HIGHS
SEAS	UIN/L	AKCCK	niuna

Points

2 vs. UL-Lafayette 11/25/18 Rebounds

3 2x; last vs. Alabama State 12/29/18

Assists

#### Blocks

1 2x; last vs. Alabama State 12/29/18 Steals

11/28/18

1 at XULA Field Goals

vs. UL-Lafayette 11/25/18

Field Goal Attempts

vs. UL-Lafayette 11/25/18

3-Point Field Goals

3-Point FG Attempts

#### Free Throws

1 3x; last vs. Alabama State 12/29/18 Free Throw Attempts

riee illiow Attempts

4x; last vs. Alabama State 12/29/18

Onnonent	Ctout	Min	FC A	ODT A	гт л	0.0.7	PF	۸ ۵+	TO	DIL	C+	Dta
Opponent CTATE	Start	Min.	FG-A	3PT-A	FT-A	0-D-T		Ast.		Blk.	St.	Pts.
GRAMBLING STATE		3	0-0	0-0	1-2	1-0-1	0	0	3	0	0	1
NICHOLLS STATE						DNP						
at New Mexico						DNP						
at Iowa State						DNP						
LOUISIANA-LAFAYETTE	Ξ	4	1-2	0-0	0-2	0-0-0	0	0	0	1	0	2
at Xavier (La.)		7	0-1	0-0	1-2	0-0-0	1	0	1	0	1	1
OKLAHOMA		1	0-0	0-0	0-0	0-0-0	0	0	0	0	0	0
at St. Joseph's		1	0-0	0-0	0-0	0-0-0	0	0	0	0	0	0
SAMFORD		10	0-1	0-0	0-0	1-2-3	1	0	1	0	0	0
vs. Coastal Carolina		8	0-0	0-0	0-0	0-1-1	0	0	2	0	0	0
vs. North Carolina						DNP						
at Elon		3	0-0	0-0	0-0	0-0-0	0	0	0	0	0	0
ALABAMA STATE		8	0-0	0-0	1-2	3-0-3	1	0	1	1	0	1
TENNESSEE						DNP						
at Florida						DNP						
at Alabama						DNP						
MISSISSIPPI STATE						DNP						
at Vanderbilt						DNP						
TEXAS A&M						DNP						
at Missouri		1	0-0	0-0	0-0	0-0-0	0	0	0	0	0	0
at Ole Miss		1	0-0	0-0	0-0	0-0-0	1	0	0	0	0	0
GEORGIA						DNP						
KENTUCKY						DNP						

--DNP--

at Arkansas at Tennessee ALABAMA

MISSOURI

SOUTH CAROLINA

at LSU

#### **KELLY'S CAREER STATISTICS**

			Total		3-Point	:	F-Throws	s		Rebo	unds								Scori	ng
Season	gp-gs	min/avg	fg-fga	pct	fg-fga	pct	ft-fta	pct	off	def	tot	avg	pf	fo	ast	to	blk	stl	pts	avg
2018-19	11-0	47/4.3	1-4	.250	0-0	.000	3-8	.375	6	3	9	0.8	4	0	0	8	2	1	5	0.5
TOTAL	11-0	47/4.3	1-4	.250	0-0	.000	3-8	.375	6	3	9	0.8	4	0	0	8	2	1	5	0.5

# Game 1: Nov. 6, 2018 Auburn 97, Grambling 48 Auburn Arena Auburn, Ala.

11/06/18 5:30 pm at A														
Grambling State 48 • 0	-1													
		Total	3-Ptr			oun								
## Player		FG-FGA						PF	TP	A	TO		Stl	Min
25 CONNALLY-BANKS, M	f	1-5	0-0	0-0	1	1	2	3	2	1	0	0	2	17
2 HILL, Shakyla	9	5-16	0-3	8-12	2	4	6	3	18	5	4	0	3	34
11 WILLIAMS, Ariel	9	2-6	1-2	0-0	0	2	2	3	5	0	4	0	1	20
2 COLEMAN, Justice	9	2-11	0-1	0-0	1	1	2	3	4	0	3	0	1	29
23 YANCEY, Mylashia	9	1-5	0-1	2-2	2	0	2	2	4	1	2	0	0	22
1 FORTE, Jasmine		1-2	0-0	0-0 1-2	2	1	3	2	2	1	0	0	0	17
PARSONS, Takerra BODY, Markisha		1-4	0-0	2-2	2	0	2	0	1 5	0	0	0	0	10
		0-2	0-1	0-0	1	2	3	0	0	1	2	0	1	7
15 PARRAMORE, Candice 21 LONDON, Camryn		1-5	0-1	0-0	0	0	0	1	2	0	4	0	1	21
21 LONDON, Callifyll 32 HENDERSON, Hannah		1-1	1-1	2-2	0	1	1	3	5	0	1	0	1	15
Team		1-1	1.71	2.2	2	0	2	3	3	U	1	0	-	13
Totals		15-58	3-15	15-20	13	13	26	20	48	9	20	0	10	200
1st - FG %: 6-13 46.2% 2nd:	2,20													
											ro 2			
3FG %: 2-4 50.0%	0-4	0.0%	3rd: 4-12 0-2	0.0%	4th:	3+13 1+5	20	3.1%	Game	e: 15- 3-1	5 2	5.9% 0.0%		Deadba eboun
3FG %: 2-4 50.0% FT %: 1-2 50.0%				0.0%	4th:		20		Game		5 2			
FT %: 1-2 50.0%	0-4	0.0%	0-2	0.0%	4th:	1-5	20	0.0%	Game	3+1	5 2	0.0%		eboun
FT %: 1-2 50.0%	0-4	0.0% 100.0%	0-2 8-10 3-Ptr	0.0%	Reb	1+5 5+7	ds .	0.0% L.4%		3+1	15 2 20 7	0.0% 5.0%	R	eboun
FT %: 1-2 50.0% Auburn 97 • 1-0	0-4	0.0% 100.0%	0-2 8-10 3-Ptr	0.0%	Reb	1+5 5+7	ds .	0.0%	TP	3+1	5 2	0.0% 5.0%		eboun
FT %: 1-2 50.0%  Auburn 97 • 1-0  ## Player	0-4	0.0% 100.0%	0-2 8-10 3-Ptr	0.0% 80.0% FT-FTA 4-6	Reb Off I	ouni Def	ds Tot	PF 4	TP 14	3-1 15-	TO 2	0.0% 5.0% Blk	Sti	eboun 2,1 Min 27
FT %: 1-2 50.0%  Auburn 97 ● 1-0  ### Player 20 Unique Thompson Daisa Alexander	0-4 1-1	Total FG-FGA 5-8 6-14	3-Ptr FG-FGA 0-0 1-6	FT-FTA 4-6 0-0	Reb Off I	ouni Def 10	ds Tot 13	PF 4 1	TP 14 13	A 1 3	TO 2 3	0.0% 5.0% Blk 2 0	Stl 1 0	Min 27 35
Auburn 97 • 1-0  Player Unique Thompson Daisa Alexander Emari Jones	0-4 1-1	Total FG-FGA 5-8 6-14 5-13	3-Ptr FG-FGA 0-0 1-6 3-9	60.0% FT-FTA 4-6 0-0 0-0	Reb Off I	0uni Def 10 6 5	ds Tot 13 8	PF 4 1 1	TP 14 13 13	A 1 3 3	TO 2 3 3	0.0% 5.0% Blk 2 0	Stl 1 0 2	Min 27 35 28
FT%: 1-2 50.0%  Auburn 97 • 1-0  Player  Unique Thompson Daisa Alexander Emari Jones Crystal Primm	0-4 1-1 f g g	0.0% 100.0% Total FG-FGA 5-8 6-14 5-13 6-8	3-Ptr FG-FGA 0-0 1-6 3-9 0-1	60.0% FT-FTA 4-6 0-0 0-0 3-3	Reb Off I	0uni Def 10 6 5	ds Tot 13 8 8	PF 4 1 1 5	TP 14 13 13 15	A 1 3 3 0	TO 2 3 4	0.0% 5.0% Blk 2 0 0	Stl 1 0 2 0	Min 27 35 28 22
FF %: 1-2 50.0%  Auburn 97 • 1-0  ## Player  20 Unique Thompson  Daisa Alexander  5 Emari Jones  23 Crystal Primm  3 Janiah McKay	0-4 1-1 f g	Total FG-FGA 5-8 6-14 5-13 6-8 6-8	3-Ptr FG-FGA 0-0 1-6 3-9 0-1 2-2	FT-FTA 4-6 0-0 0-0 3-3 2-2	Reb Off I 3 2 3 4 0	0 0 0 0 0 0 0 0 0 0 0 0 0 0 0 0 0 0 0	13 8 8 4 2	PF 4 1 1 5 3	TP 14 13 13 15 16	A 1 3 3 0 10	TO 2 3 3 4 1	0.0% 5.0% Blk 2 0 0 0	Stl 1 0 2 0 3	Min 27 35 28 22 28
FT%: 1-2 50.0%  Auburn 97 • 1-0  ss Player  Daisa Alexander  Eman Jones  Crystal Primm  Janiah McKay  Robyn Robyn  Robyn Benton	0-4 1-1 f g g	Total FG-FGA 5-8 6-14 5-13 6-8 6-8 6-12	3-Ptr FG-FGA 0-0 1-6 3-9 0-1 2-2 3-8	FT-FTA 4-6 0-0 0-0 3-3 2-2 1-2	Reb Off I 3 2 3 4 0	0 0 0 0 0 0 0 0 0 0 0 0 0 0 0 0 0 0 0	13 8 8 4 2	PF 4 1 1 5 3 0	TP 14 13 13 15 16 16	A 1 3 3 0 10 3	TO 2 3 3 4 1 1	Blk 2 0 0 0 2 1	Stl 1 0 2 0 3 3 3	Min 2,1 27 35 28 22 28 24
FF%: 1-2 50.0%  Auburn 97 • 1-0  ## Player  20 Unique Thompson  50 Daisa Alexander  55 Emari Jones  22 Crystal Primm  33 Janiah McKay  10 Robyn Benton  4 Abigayle Jackson	0-4 1-1 f g g	Total FG-FGA 5-8 6-14 5-13 6-8 6-8 6-12 2-2	3-Ptr FG-FGA 0-0 1-6 3-9 0-1 2-2 3-8 0-0	0.0% 80.0% FT-FTA 4-6 0-0 0-0 3-3 2-2 1-2 0-0	Reb Off I 3 2 3 4 0 0 3	0 0 0 0 0 0 0 0 0 0 0 0 0 0 0 0 0 0 0	13 8 8 4 2 1 5	PF 4 1 1 5 3 0 2	TP 14 13 13 15 16 16 4	A 1 3 3 0 10 3 1	TO 2 3 3 4 1 1 0	Blk 2 0 0 0 2 1 1	Stl 1 0 2 0 3 3 0	Min 2,1 35 28 22 28 24 10
FT%: 1-2 50.0%  Auburn 97 • 1-0  ## Player  O Unique Thompson  Daisa Alexander  Emari Jones  Crystal Primm  Janiah McKay  Robyn Benton  Abigayle Jackson  Kiyae' White	0-4 1-1 f g g	Total FG-FGA 5-8 6-14 5-13 6-8 6-8 6-12 2-2 1-2	3-Ptr FG-FGA 0-0 1-6 3-9 0-1 2-2 3-8 0-0 0-0	0.0% 80.0% FT-FTA 4-6 0-0 0-0 3-3 2-2 1-2 0-0 1-2	Reb Off I 3 2 3 4 0 0 3 2	10 6 5 0 2 1 2	7: 7: 13 8 8 4 2 1 5 4	PF 4 1 1 5 3 0 2 1	TP 14 13 13 15 16 4 3	A 1 3 3 0 10 3 1 2	TO 2 3 3 4 1 1 0 1	0.0% 5.0% Blk 2 0 0 0 2 1 1	Stl 1 0 2 0 3 3 0 0	Min 27 35 28 22 28 24 10
FT%: 1-2 50.0%  Auburn 97 • 1-0  20 Unique Thompson  20 Daisa Alexander  20 Emari Jones  23 Crystal Primm  23 Janiah McKay  20 Robyn Benton  24 Abigayle Jackson  25 Kiyae' White  24 Erin Howard	0-4 1-1 f g g	Total FG-FGA 5-8 6-14 5-13 6-8 6-12 2-2 1-2 1-4	3-Ptr FG-FGA 0-0 1-6 3-9 0-1 2-2 3-8 0-0 0-0 0-2	0.0% 80.0% FT-FTA 4-6 0-0 0-0 3-3 2-2 1-2 0-0 1-2 0-0	Reb Off I 3 2 3 4 0 0 3 2 2	10 6 5 0 2 1 2 2	13 8 8 4 2 1 5 4 3	PF 4 1 1 5 3 0 2 1 1	TP 14 13 13 15 16 4 3 2	A 1 3 3 0 10 3 1 2	TO 2 3 3 4 1 1 0 1 0	8lk 2 0 0 2 1 1 0	Stl 1 0 2 0 3 3 0 0 2	Min 27 35 28 22 28 24 10 12
FT%: 1-2 50.0%  Auburn 97 • 1-0  ## Player  20 Unique Thompson  20 Daisa Alexander  21 Emari Jones  22 Crystal Primm  23 Janiah McKay  24 Erin Howard  24 Erin Howard  25 Natalie Kelly	0-4 1-1 f g g	Total FG-FGA 5-8 6-14 5-13 6-8 6-8 6-12 2-2 1-2	3-Ptr FG-FGA 0-0 1-6 3-9 0-1 2-2 3-8 0-0 0-0	0.0% 80.0% FT-FTA 4-6 0-0 0-0 3-3 2-2 1-2 0-0 1-2	Reb Off I 3 2 3 4 0 0 3 2 2 2	1.5 5.7 ound Def 10 6 5 0 2 1 2 2 1 0	13 8 8 4 2 1 5 4 3	PF 4 1 1 5 3 0 2 1	TP 14 13 13 15 16 4 3	A 1 3 3 0 10 3 1 2	TO 2 3 3 4 1 1 0 1	0.0% 5.0% Blk 2 0 0 0 2 1 1	Stl 1 0 2 0 3 3 0 0	Min 27 35 28 22 28 24 10
FT%: 1-2 50.0%  Auburn 97 • 1-0  20 Unique Thompson  20 Daisa Alexander  20 Emari Jones  23 Crystal Primm  23 Janiah McKay  20 Robyn Benton  24 Abigayle Jackson  25 Kiyae' White  24 Erin Howard	0-4 1-1 f g g	Total FG-FGA 5-8 6-14 5-13 6-8 6-12 2-2 1-2 1-4	3-Ptr FG-FGA 0-0 1-6 3-9 0-1 2-2 3-8 0-0 0-0 0-2	0.0% 80.0% FT-FTA 4-6 0-0 0-0 3-3 2-2 1-2 0-0 1-2 0-0	Reb Off I 3 2 3 4 0 0 3 2 2 2 1	1-S 5-7 ound Def '10 6 5 0 2 1 2 2 1 0 4	13 8 8 4 2 1 5 4 3 1	PF 4 1 1 5 3 0 2 1 1	TP 14 13 13 15 16 4 3 2	A 1 3 3 0 10 3 1 2 1 0	TO 2 3 3 4 1 1 0 1 0	8lk 2 0 0 2 1 1 0	Stl 1 0 2 0 3 3 0 0 2	Min 27 35 28 22 28 24 10 12
Ff%: 1-2 55.0% Auburn 97 • 1-0  ## Player OU Unique Thompson Dalsa Alexander SE man Jones SE Crystal Primm 33 Janiah McKay 33 Alexander Alexander OF More Al	0.4 1-1 f g g g	Total FG-FGA 5-8 6-14 5-13 6-8 6-12 2-2 1-2 1-2 1-9 0-0 38-71	3-Ptr FG-FGA 0-0 1-6 3-9 0-1 2-2 3-8 0-0 0-2 0-2 0-0	0.0% 80.0% 4-6 0-0 0-0 3-3 2-2 1-2 0-0 1-2 12-17	Reb Off I 3 2 3 4 0 0 3 2 2 1 0	1-S 5-7 ound Def 10 6 5 0 2 1 2 2 2 1 0 4	ds Tot 13 8 8 4 2 1 5 4 3 1 4 5 3	PF 4 1 1 5 3 0 2 1 1 0 0 18	TP 14 13 13 15 16 16 4 3 2 1	A 1 3 3 0 10 3 1 2 1 0	TO 2 3 3 4 1 1 0 0 1 3 3 18	Blk 2 0 0 0 2 1 1 0 0 0	Stil 1 0 2 0 3 3 0 0 0 2 0 0 111	Min 27 35 28 22 28 24 10 12 11 3
Ff %: 1-2 55.0% Auburn 97 • 1-0  ### Player  ### Unique Thompson  ### Diagram  ### Unique Thompson  ### Diagram  #### Diagram  ##### Diagram  ##### Diagram  ###################################	0.4 1-1 f g g g g	Total FG-FGA 6-14 5-13 6-8 6-12 2-2 1-4 0-0 38-71 53.8%	3-Ptr FG-FGA 0-0 1-6 3-9 0-1 2-2 3-8 0-0 0-0 0-2 0-0 9-28 3rd: 10-11	80.0% FT-FTA 4-6 0-0 0-0 3-3 2-2 1-2 0-0 1-2 12-17	Reb Off I 3 2 3 4 0 0 3 2 2 1 0	1-S 5-7 ound Def 10 6 5 0 2 1 2 2 2 1 0 4 33	ds Tot 13 8 8 4 2 1 5 4 3 1 4 5 3	PF 4 1 1 5 3 0 0 2 1 1 1 0 0 188 7.1%	TP 14 13 13 15 16 16 4 3 2 1	A 1 3 3 0 10 3 1 2 1 0	TO 2 3 3 4 1 1 0 0 1 1 0 0 3 18 71 5	Blk 2 0 0 0 2 1 1 0 0 0	Stl 1 0 2 0 3 3 3 0 0 0 2 0 111	Min 27 35 28 22 28 24 10 12 11 3
Ff%: 1-2 55.0% Auburn 97 • 1-0  ## Player OU Unique Thompson Dalsa Alexander SE man Jones SE Crystal Primm 33 Janiah McKay 33 Alexander Alexander OF More Al	0.4 1-1 f g g g	Total FG-FGA 5-8 6-14 5-13 6-8 6-12 2-2 1-2 1-2 1-9 0-0 38-71	3-Ptr FG-FGA 0-0 1-6 3-9 0-1 2-2 3-8 0-0 0-2 0-2 0-0	80.0% 80.0% 4-6 0-0 0-0 3-3 2-2 1-2 0-0 1-2 12-17	Reb Off I 3 2 3 4 0 0 3 2 2 1 0	1-S 5-7 ound Def 10 6 5 0 2 1 2 2 2 1 0 4	ds Tot 13 8 8 4 2 1 5 4 3 1 4 5 5	PF 4 1 1 5 3 0 2 1 1 0 0 18	TP 14 13 13 15 16 16 4 3 2 1	A 1 3 3 0 10 3 1 2 1 0	TO 2 3 3 4 1 1 0 0 3 3 18 71 58 8 3 3	Blk 2 0 0 0 2 1 1 0 0 0	Stl 1 0 2 0 3 3 3 0 0 0 2 0 111	Min 27 35 28 22 28 24 10 12 11 3
Ff % 1-2 55.0% Auburn 97 • 1-0  ## Player 20 Unique Thompson Daisa Alexander 55 Emarl Jones 55 Crystal Primm 53 Janish McKon 34 Janish McKon 10 Kiyae White Erin Howard 55 Natalie Kelly Team Totals 10 Fig. 93 47.4% 10 Fig. 93 47	0.4 1-1 f g g g g g	Total FG-FGA 5-8 6-14 5-13 6-8 6-8 6-12 2-2 1-4 0-0 38-71 53.8% 20.0% 75.0% men Port	3-Ptr FG-FGA 0-0 1-6 3-9 0-1 2-2 3-8 0-0 0-2 0-0 9-28 3rd: 10-11 3-16 1-1	80.0% 80.0% 4-6 0-0 0-0 3-3 2-2 1-2 0-0 1-2 12-17	Reb Off I 3 2 3 4 0 0 3 2 2 1 0	1-S S-7 Ounni Def ' 10 6 5 0 2 1 2 2 1 0 4 33	ds Tot 13 8 8 4 2 1 5 4 3 1 4 5 5	PF 4 1 1 5 3 0 2 1 1 0 0 18 7:1%	TP 14 13 13 15 16 16 4 3 2 1	A 1 3 3 0 10 3 1 2 1 0	TO 2 3 3 4 1 1 0 0 3 3 18 71 58 8 3 3	8lk 2 0 0 0 2 1 1 0 0 0 0	Stl 1 0 2 0 3 3 3 0 0 0 2 0 111	Min 27 35 28 22 28 24 10 12 11 3 200 Deadbs
Ff % 1-2 50.9% Authorn 97 • 1-0 Player 20 Unique Thompson Daiss Alexander 55 Ernari Jones 55 Ernari Jones 55 Ernari Jones 56 Ernari Jones 56 Ernari Jones 56 Ernari Jones 56 Ernari Jones 57 E	0.4 1-1 f g g g g g	Total FG-FGA 5-8 6-14 5-13 6-8 6-8 6-12 2-2 1-4 0-0 38-71 53.8% 20.0% 75.0% men Port	3-Ptr FG-FGA 0-0 1-6 3-9 0-1 2-2 3-8 0-0 0-2 0-0 9-28 3rd: 10-11 3-16 1-1	80.0% 80.0% 4-6 0-0 0-0 3-3 2-2 1-2 0-0 1-2 12-17	Reb Off I 3 2 3 4 0 0 3 2 2 1 0	1-S S-7 Ounni Def ' 10 6 5 0 2 1 2 2 1 0 4 33	ds Tot 13 8 8 4 2 1 5 4 3 1 4 5 5	PF 4 1 1 5 3 0 2 1 1 0 0 18 7:1%	TP 14 13 13 15 16 16 4 3 2 1	A 1 3 3 0 10 3 1 2 1 0	TO 2 3 3 4 1 1 0 0 3 3 18 71 58 8 3 3	8lk 2 0 0 0 2 1 1 0 0 0 0	Stl 1 0 2 0 3 3 3 0 0 0 2 0 111	Min 27 35 28 22 28 24 10 12 11 3 200 Deadbs
Ff % 1-2 50.9% Auburn 97 • 1-0  24 Player 25 Unique Thompson Daisa Alexander 26 Crystal Primm 27 Crystal Primm 28 Chystal Primm 28 Chystal Primm 29 Chystal Primm 29 Chystal Primm 29 Chystal Primm 20 Chystal Primm 20 Chystal Primm 20 Chystal Chystal 20 C	0-4 1-1 f g g g g g g	Total FG-FGA 5-8 6-14 5-13 6-8 6-12 2-2 1-4 0-0 38-71 53.8% 20.0% 75.0% rmen Port e. Auburn	3-Ptr FG-FGA 0-0 1-6 3-9 0-1 2-2 3-8 0-0 0-0 0-2 0-0 9-28 3rd: 10-11 1-1 prreal	80.0% 80.0% 4-6 0-0 0-0 3-3 2-2 1-2 0-0 1-2 12-17 8 55.6% 100.0%	Reb Off I 3 2 3 4 0 0 3 2 2 1 0	1-S S-7 Ounni Def ' 10 6 5 0 2 1 2 2 1 0 4 33	ds Tot 13 8 8 4 2 1 5 4 3 1 4 5 5	PF 4 1 1 5 3 0 2 1 1 0 0 188 2.1%	TP 14 13 13 15 16 4 3 2 1	A 13 3 0 10 3 1 2 1 0	TO 2 3 3 4 1 1 0 1 1 0 3 1 18 8 8 3 3 17 7	Blk 2 0 0 0 2 1 1 0 0 0 0 33.5%	Stil 1 0 2 0 3 3 0 0 2 0 111 E R	Min 27 35 28 22 28 24 10 12 11 3 200 Deadbs
Ff % 1-2 50.9% Authorn 97 • 1-0  2** Player  10 Unique Thompson Daissa Alexander  20 Unique Thompson Daissa Alexander  21 Crystal Primm 23 Janiah McKay 23 Crystal Primm 23 Janiah McKay 23 Robyn Benton 10 Kiyae' White Totals  Totals  Totals  11 16 76 % 191 47.4% 20th 20th 20th 20th 20th 20th 20th 20th	0-4 1-1 f g g g g g g	Total FG-FGA 5-8 6-14 5-13 6-8 6-8 6-12 2-2 1-4 0-0 38-71 53.8% 20.0% men Porte. Auburn 2nd 3rd 3rd 3rd 3rd 3rd 3rd 3rd 3rd 3rd 3r	3-Ptr FG-FGA 0-0 1-6 3-9 0-1 2-2 3-8 0-0 0-2 0-0 9-28 3rd: 10-11 3-16 1-1 orreal	80.0% 80.0% FT-FTA 4-6 0-0 0-0 3-3 2-2 1-2 0-0 1-2 12-17 8 55.6% 100.0%	Reb Off I 3 2 3 4 0 0 3 2 2 2 1 0 0 20	11-S 5-7 00Uni Def ' 10 6 5 0 2 1 2 2 2 1 0 4 33 12-2:3	13 8 8 4 2 1 5 4 3 1 4 5 5 6	PF 4 1 1 5 3 0 2 1 1 0 0 18 18 18 18 19 19 19 19 19 19 19 19 19 19 19 19 19	TP 14 13 13 15 16 4 3 2 1 97 Game	A 13 3 3 0 10 3 1 2 1 0 24 24 12-	TO 2 3 3 4 1 1 0 0 1 1 0 3 3 18 71 5 18 17 7	80.0% S.0% Blk 2 0 0 0 2 1 1 0 0 0 0 0 0 6 3.5% Fa	Stil 1 0 2 0 3 3 0 0 0 2 0 11 ER	Min 27 35 28 22 28 24 10 12 11 3 2000 Deadbar eboun 4
Ff%: 1-2 55.0% Auburn 97 • 1-0  ### Player OU Unique Thompson Daisa Alexander Daisa Alexander Frim Daisa Alexander Frim Daisa Alexander Daisa Alexander Daisa Alexander Daisa Alexander Daisa Chybar Benton Ou Kiyae' White Daisa Chybar Benton Ou Kiyae' White Daisa Chybar Benton Ou Kiyae' White Daisa Chybar Benton Totalia Si Natalie Kelly Team Totalia Totalia Fri Ob \$2.0 47.4%	0-4 1-1 f g g g g g g	Total FG-FGA 5-8 6-14 5-13 6-8 6-12 2-2 1-4 0-0 38-71 53.8% 20.0% 75.0% rmen Port e. Auburn	3-Ptr FG-FGA 0-0 1-6 3-9 0-1 2-2 3-8 0-0 0-0 0-2 0-0 9-28 3rd: 10-11 3-11 1-1 orreal -None.	80.0% 80.0% 4-6 0-0 0-0 3-3 2-2 1-2 0-0 1-2 12-17 8 55.6% 100.0%	Reb Off I	1-S S-7 Ounni Def ' 10 6 5 0 2 1 2 2 1 0 4 33	ds Tot 13 8 8 4 2 1 5 4 4 3 1 4 5 3 6 6 6	PF 4 1 1 5 3 0 2 1 1 0 0 188 2.1%	TP 14 13 13 15 16 4 3 2 1	A 1 3 3 0 10 3 1 2 1 0 0 24 e: 38 9: 12 -	TO 2 3 3 4 1 1 0 1 1 0 3 1 18 8 8 3 3 17 7	80.0% S.0% Blk 2 0 0 0 2 1 1 0 0 0 0 0 0 6 3.5% Fa	Sti 1 0 2 0 3 3 0 0 0 2 0 0 111 ER	Min 27 35 28 22 28 24 10 12 11 3 200 Deadbs

**AUBURN** --Janiah McKay and Unique Thompson both recorded double-doubles as the Auburn women's basketball team posted its highest scoring output of the Terri Williams-Flournoy era with a 97-48 victory over Grambling State Tuesday at Auburn Arena.

Led by 16 points from McKay and freshman Robyn Benton, Auburn (1-0) had six players in double figures, the first time for the Tigers to hit that mark since the 2008-09 season.

Along with the 16 points from McKay and Benton, the Tigers got 15 points from redshirt junior Crystal Primm in her Auburn debut, 14 points from Thompson, and 13 each from Daisa Alexander and Emari Jones.

Thompson posted her eighth career double-double with a team-high 13 rebounds to go with her 14 points. And McKay recorded the second double-double of her career, notching 10 assists to go with her 16 points. It was the first time for Auburn to have two players with a double-double in the same game since the 2015-16 season when Tra'Cee Tanner and Brandy Montgomery pulled off the feat.

Auburn shot 53.5 percent from the field, scored 97 points and had 53 rebounds – all higher totals than in any game last season. The Tigers' 97 points were the most of the Coach Flo era and the highest output since scoring 119 against Sam Houston State in 2008 – also the last time the Tigers had at least six players in double-figures.

Every player that dressed for Auburn scored. Sophomore Abigayle Jackson had four points along with five rebounds, and freshmen Kiyae' White (3 points, 4 rebounds), Erin Howard (2 points, 3 rebounds) and Natalie Kelly (1 point, 1 rebound) found the stat sheet in their Auburn debuts.

After Grambling scored the first four points of the game and took a 6-3 lead, Auburn went on a 16-1 run over the next four-plus minutes to take a 19-9 lead. Grambling would get no closer than 9 points the rest of the way. Auburn ended the first half on a 12-0 run to take a 44-20 lead to the break.

# Game 2: Nov. 9, 2018 Auburn 80, Nicholls State 59 Auburn Arena Auburn, Ala. Preseason WNIT - Round 1

Nic	cholls 59 • 0-2														
			Total	3-Ptr			oun								
0.0	Player		FG-FGA	FG-FGA	FT-FTA	Off	Def	Tot	PF	TP	A	TO	Blk	Stl	Min
33	Washington, Bryanna	f	0-2	0-0	0-0	1	4	5	2	0	0	1	0	0	28
05	Hamilton, Airi	g	2-5	1-2	2-2	0	4	4	2	7	5	2	0	1	33
13	Heineman, Kinzie	g	3-6	3-5	0-0	0	1	1	1	9	2	3	0	0	29
20	Barrios, Cassidy	g	6-11	2-4	6-6	3	8	11	2	20	4	5	0	2	40
32	Collins, Destiny	g	5-16	2-7	1-1	0	1	1	1	13	2	6	0	3	27
01	Wilson, Bree		0-2	0-2	0-0	0	1	1	0	0	1	0	0	0	7
11	Mann, Adrian		1-5	1-4	1-2	0	0	0	1	4	2	4	0	0	16
15	Bowie, Lauryn		3-4	0-0	0-0	0	0	0	4	6	0	1	0	0	10
22	Johnson, Loan-Anh		0-1	0-0	0-0	1	0	1	0	0	0	2	0	0	5
25	Ezechukwu, Chrystal Team		0-1	0-0	0-0	0	1 2	1	1	0	0	0	0	1	5
	Totals		20-53	9-24	10-11	6	22	28	14	59	16	24	0	7	200
1st		4-13 3-7 5-6	30.8% 42.9% 83.3%	3rd: 6-15 2-6 3-3	40.0% 33.3% 100.0%	4th:	6-12 2-4 2-2	51	0.0% 0.0% 0.0%	Game	9-1 10-	24 :	37.7% 37.5% 90.9%		Deadb tebour 0,1
Αu	burn 80 • 2-0														
Au	burn 80 • 2-0		Total	3-Ptr			oun	ds .							
	burn 80 • 2-0 Player			3-Ptr FG-FGA	FT-FTA				PF	ТР	А	то	Blk	Stl	Min
		f			FT-FTA 0-0	Off 1	Def 9		PF 4	TP 6	A 1	TO 3	2	4	
## 20	Player Unique Thompson Daisa Alexander	f	7-12	FG-FGA 0-0 2-5	0-0 4-5	Off 1 3	Def 9 2	Tot 10 5	4	6	1	3	2	4 2	24 31
## 20 00	Player Unique Thompson Daisa Alexander Emari Jones		7-12 6-15	FG-FGA 0-0 2-5 1-5	0-0 4-5 2-2	Off 1 3 3	9 2 5	Tot 10 5 8	4 0 1	6 20 15	1 1 3	3 1 2	2 0 1	2 2	24 31 31
## 20 00 05	Player Unique Thompson Daisa Alexander Emari Jones Crystal Primm	g	3-7 7-12 6-15 4-9	0-0 2-5 1-5 0-1	0-0 4-5 2-2 0-0	Off 1 3 3 2	9 2 5	Tot 10 5 8	4 0 1 2	6 20 15 8	1 1 3 4	3 1 2 3	0 1 0	4 2 2 5	24 31 31 27
20 00 05 23	Player Unique Thompson Daisa Alexander Emari Jones Crystal Primm Janiah McKay	9	7-12 6-15 4-9 5-12	0-0 2-5 1-5 0-1 0-2	0-0 4-5 2-2 0-0 4-4	Off 1 3 3 2 0	9 2 5 2	Tot 10 5 8 4 3	4 0 1 2 4	6 20 15 8 14	1 1 3 4 7	3 1 2 3 2	2 0 1 0 0	4 2 2 5 3	24 31 31 27 31
20 00 05 23 33	Player Unique Thompson Daisa Alexander Emari Jones Crystal Primm Janiah McKay Robyn Benton	9	7-12 6-15 4-9 5-12 4-8	FG-FGA 0-0 2-5 1-5 0-1 0-2 1-3	0-0 4-5 2-2 0-0 4-4 0-0	Off 1 3 3 2 0	Def 9 2 5 2 3	Tot 10 5 8 4 3	4 0 1 2 4 3	6 20 15 8 14 9	1 3 4 7 0	3 1 2 3 2	2 0 1 0 0	4 2 2 5 3 0	24 31 31 27 31 18
20 00 05 23 33	Player Unique Thompson Daisa Alexander Emari Jones Crystal Primm Janiah McKay Robyn Benton Abigayle Jackson	9	FG-FGA 3-7 7-12 6-15 4-9 5-12 4-8 2-3	FG-FGA 0-0 2-5 1-5 0-1 0-2 1-3 0-0	0-0 4-5 2-2 0-0 4-4 0-0 2-2	Off 1 3 3 2 0 0 4	Def 9 2 5 2 3 1 2	Tot 10 5 8 4 3 1 6	4 0 1 2 4 3	6 20 15 8 14 9	1 1 3 4 7 0	3 1 2 3 2 1 3	2 0 1 0 0 1	4 2 2 5 3 0 0	24 31 31 27 31 18
20 00 05 23 33 01 04	Player Unique Thompson Daisa Alexander Emari Jones Crystal Primm Janiah McKay Robyn Benton Abigayle Jackson Kiyae' White	9	FG-FGA 3-7 7-12 6-15 4-9 5-12 4-8 2-3 1-3	FG-FGA 0-0 2-5 1-5 0-1 0-2 1-3 0-0 0-0	0-0 4-5 2-2 0-0 4-4 0-0 2-2 0-0	Off 1 3 3 2 0 0 4	Def 9 2 5 2 3 1 2	Tot 10 5 8 4 3 1 6	4 0 1 2 4 3 1	6 20 15 8 14 9 6	1 1 3 4 7 0 1 2	3 1 2 3 2 1 3	2 0 1 0 0 1 0	4 2 2 5 3 0 0	24 31 31 27 31 18 16
20 00 05 23 33 01 04 10	Player Unique Thompson Daisa Alexander Emari Jones Crystal Primm Janiah McKay Robyn Benton Abigayle Jackson	9	FG-FGA 3-7 7-12 6-15 4-9 5-12 4-8 2-3	FG-FGA 0-0 2-5 1-5 0-1 0-2 1-3 0-0	0-0 4-5 2-2 0-0 4-4 0-0 2-2	Off 1 3 3 2 0 0 4 0 0	Def 9 2 5 2 3 1 2 0 2	Tot 10 5 8 4 3 1 6 0 2	4 0 1 2 4 3	6 20 15 8 14 9	1 1 3 4 7 0	3 1 2 3 2 1 3	2 0 1 0 0 1	4 2 2 5 3 0 0	24 31 31 27 31 18
20 00 05 23 33 01 04 10	Player Unique Thompson Daisa Alexander Emari Jones Crystal Primm Janiah McKay Robyn Benton Abigayle Jackson Kiyae' White	9	FG-FGA 3-7 7-12 6-15 4-9 5-12 4-8 2-3 1-3	FG-FGA 0-0 2-5 1-5 0-1 0-2 1-3 0-0 0-0	0-0 4-5 2-2 0-0 4-4 0-0 2-2 0-0	Off 1 3 3 2 0 0 4	Def 9 2 5 2 3 1 2	Tot 10 5 8 4 3 1 6	4 0 1 2 4 3 1	6 20 15 8 14 9 6	1 1 3 4 7 0 1 2	3 1 2 3 2 1 3	2 0 1 0 0 1 0	4 2 2 5 3 0 0	24 31 31 27 31 18 16
20 00 05 23 33 01 04 10	Player Unique Thompson Daisa Alexander Emari Jones Crystal Primm Janiah McKay Robyn Benton Abigayle Jackson Kiyae' White Erin Howard	9	FG-FGA 3-7 7-12 6-15 4-9 5-12 4-8 2-3 1-3	FG-FGA 0-0 2-5 1-5 0-1 0-2 1-3 0-0 0-0	0-0 4-5 2-2 0-0 4-4 0-0 2-2 0-0	Off 1 3 3 2 0 0 4 0 0	Def 9 2 5 2 3 1 2 0 2	Tot 10 5 8 4 3 1 6 0 2	4 0 1 2 4 3 1	6 20 15 8 14 9 6	1 1 3 4 7 0 1 2 0	3 1 2 3 2 1 3	2 0 1 0 0 1 0	4 2 2 5 3 0 0	24 31 31 27 31 18 16 11
## 20 00 05 23 33 01 04 10 24	Player Unique Thompson Daisa Alexander Emari Jones Crystal Primm Janiah McKay Robyn Benton Abigayle Jackson Kiyae' White Erin Howard Team Totals 16.56.8.627 92.56.8.2065.2065.306	9 9 9	FG-FGA 3-7 7-12 6-15 4-9 5-12 4-8 2-3 1-3 0-2	FG-FGA 0-0 2-5 1-5 0-1 0-2 1-3 0-0 0-0 0-2	0-0 4-5 2-2 0-0 4-4 0-0 2-2 0-0 0-0	Off 1 3 3 2 0 0 4 0 0 1 14	9 2 5 2 3 1 2 0 2	Tot 10 5 8 4 3 1 6 0 2 3 42	4 0 1 2 4 3 1 1	6 20 15 8 14 9 6 2 0	1 1 3 4 7 0 1 2 0	3 1 2 3 2 1 3 1 0	2 0 1 0 0 1 0 0	4 2 5 3 0 0 0 2	24 31 31 27 31 18 16 11 11
20 00 05 23 33 01 04 10 24	Player Unique Thompson Daisa Alexander Daisa Alexander Emari Jones Crystal Primm Janiah McKay Robyn Benton Abigayle Jackson Kiyae' White Erin Howard Team Totals Team Totals Light Street Selection Control of the Contr	9 9 9 9 7-13 0-1 0-0 3enk	FG-FGA 3-7 7-12 6-15 4-9 5-12 4-8 2-3 1-3 0-2 32-71 53.8% 0.0% ins. Simo	FG-FGA  0-0 2-5 1-5 0-1 0-2 1-3 0-0 0-2 4-18 3rd: 11-1; 2-7 3-4	0-0 4-5 2-2 0-0 4-4 0-0 2-2 0-0 0-0	Off 1 3 3 2 0 0 4 0 0 1 14	Def 9 2 5 2 3 1 2 0 2 2 2 2 8 6-2 9-2 9-2 9-2 9-2 9-2 9-2 9-2 9-2 9-2 9	Tot 10 5 8 4 3 1 6 0 2 3 42	4 0 1 2 4 3 1 1 1 1 7	6 20 15 8 14 9 6 2 0	1 3 4 7 0 1 2 0	3 1 2 3 2 1 3 1 0	2 0 1 0 0 1 0 0 1 5	4 2 5 3 0 0 0 2	24 31 31 27 31 18 16 11 11
20 00 05 23 33 01 04 10 24	Player Unique Thompson Daisa Alexander Emari Jones Crystal Primm Janiah McKay Robyn Benton Abigayle Jackson Kiyae' White Erin Howard Team Totals Team Totals 2017 102 2 2 2 1 1 1 1 1 1 1 1 1 1 1 1 1 1 1	9 9 9 9 7-13 0-1 0-0 3enk	FG-FGA 3-7 7-12 6-15 4-9 5-12 4-8 2-3 1-3 0-2 32-71 53.8% 0.0% ins. Simo	FG-FGA  0-0 2-5 1-5 0-1 0-2 1-3 0-0 0-2 4-18 3rd: 11-1; 2-7 3-4	0-0 4-5 2-2 0-0 4-4 0-0 2-2 0-0 0-0	Off 1 3 3 2 0 0 4 0 0 1 14	Def 9 2 5 2 3 1 2 0 2 2 2 2 8 6-2 9-2 9-2 9-2 9-2 9-2 9-2 9-2 9-2 9-2 9	Tot 10 5 8 4 3 1 6 0 2 3 42	4 0 1 2 4 3 1 1 1 1 7	6 20 15 8 14 9 6 2 0	1 3 4 7 0 1 2 0	3 1 2 3 2 1 3 1 0	2 0 1 0 0 1 0 0 1 5	4 2 5 3 0 0 0 2	24 31 31 27 31 18 16 11 11
20 00 05 23 33 01 04 10 24 1st Offfice Press	Player Unique Thompson Daisa Alexander Emari Jones Crystal Primm Janiah McKay Janiah McKay Abigayle Jackson Kiyae' White Erin Howard Team Totals 10-10-10-10-10-10-10-10-10-10-10-10-10-1	9 9 9 9 7-13 0-1 0-0 3enk	FG-FGA 3-7 7-12 6-15 4-9 5-12 4-8 2-3 1-3 0-2 32-71 53.8% 0.0% ins. Simo	FG-FGA 0-0 2-5 1-5 0-1 0-2 1-3 0-0 0-0 0-2 4-18 3rd: 11-11 2-7 3-4	0-0 4-5 2-2 0-0 4-4 0-0 2-2 0-0 0-0	Off 1 3 3 2 0 0 4 0 0 1 14	Def 9 2 5 2 3 1 2 0 2 2 2 2 8 6-2 9-2 9-2 9-2 9-2 9-2 9-2 9-2 9-2 9-2 9	Tot 10 5 8 4 3 1 6 0 2 3 42	4 0 1 2 4 3 1 1 1 1 7	6 20 15 8 14 9 6 2 0	1 1 3 4 7 0 1 2 0 19 19	3 1 2 3 2 1 3 1 0	2 0 1 0 0 1 0 0 1 5	4 2 2 5 3 0 0 0 2 18	24 31 31 27 31 18 16 11 11
20 00 05 23 33 01 04 10 24 1st Office Press	Player Unique Thompson Daisa Alexander Emari Jones Emari Jones Janiah McKay Robyn Benton Abigayle Jackson Kiyae' White Erin Howard Team Totals 1914 192 192 193 206 193 1914 192 193 193 206 193 1914 193 193 193 193 193 193 193 193 193 193	9 9 9 9 9 7-13 0-1 0-0 3enkuburn	FG-FGA 3-7 7-12 6-15 4-9 5-12 4-8 2-3 0-2 32-71 53.8% 0.0% ins, Simon-None.	FG-FGA 0-0 2-5 1-5 0-1 0-2 1-3 0-0 0-0 0-2 4-18 3rd: 11-11 2-7 3-4	0-0 4-5 2-2 0-0 4-4 0-0 2-2 0-0 0-0 12-13	Off 1 3 3 2 0 0 4 0 0 1	Def 9 2 5 2 3 1 2 0 2 2 2 2 8 6-2 9-2 9-2 9-2 9-2 9-2 9-2 9-2 9-2 9-2 9	Tot 10 5 8 4 3 1 6 0 2 3 42	4 0 1 2 4 3 1 1 1 1 1 77.3% 1.0% 0.0%	6 20 15 8 14 9 6 2 0	1 1 3 4 7 0 1 1 2 0 1 1 9 1 1 1 1 2 1 1 1 1 1 1 1 1 1 1 1 1	3 1 2 3 2 1 3 1 0 16	2 0 1 0 0 1 0 0 1 5 15.1%	4 2 2 5 3 0 0 0 2 18	24 31 31 27 31 18 16 11 11

**AUBURN** -- Auburn jumped out to a big early lead and had another strong offensive performance Friday night in an 80-59 win over Nicholls State in the first round of the Preseason Women's NIT.

It was Auburn's second-straight game scoring at least 80 points; the Tigers scored 80 or more just twice all of last season. Despite a cold fourth quarter, Auburn shot 45.1% from the field and made 12-of-13 free throws.

Daisa Alexander led Auburn with 20 points while also racking up five rebounds and two steals. Emari Jones added 15 points and pulled down 8 rebounds for the second straight game along with three assists and two steals. Janiah McKay finished with 14 points and seven assists. And Unique Thompson scored six points and pulled down a game-high 10 rebounds to go along with four steals and two blocks while playing just 24 minutes.

Auburn jumped out to a 9-0 lead in the first two minutes and had another 9-0 run in the first quarter to take a 23-10 lead after 10 minutes. Nicholls took advantage of an Auburn cold stretch in the second to cut the lead to as few as seven points, but the Tigers took a 37-26 lead to the break.

The Tigers pulled away in the third quarter and increased their lead to as many as 29 in the fourth before a cold stretch late saw the final margin trimmed to 21.

The Tigers took full advantage of being several inches taller at most every position, out-rebounding the Colonels 42-28 and racking up five blocked shots. Auburn also had 18 steals in forcing 24 Nicholls turnovers, turning those into 29 points.

Nicholls' Cassidy Barrios, the defending Southland Conference Player of the Year, shared the game lead in scoring with 20 points and pulled down 11 rebounds for her first double-double of the year.

# Game 3: Nov. 11, 2018 Auburn 79, New Mexico 76 The Pit Albuquerque, N.M. Preseason WNIT - Quarterfinal

Au	ıburn 79 • 3-0														
			Total	3-Ptr		Rel	ooun	ds							
	Player		FG-FGA	FG-FGA	FT-FTA	Off	Def '	Tot	PF	TP	Α	то	Blk	Stl	Min
20	Unique Thompson	f	7-13	0-0	5-7	8	11	19	1	19	0	4	1	1	35
00	Daisa Alexander	g	6-16	0-4	2-4	1	3	4	4	14	0	2	0	3	28
ns.	Emari lones		2-10	1-8	0-0	1	1	2	2	5	2	6	0	1	24
23	Crystal Primm	9	3-7	0-0	4-4	2	4	6	2	10	1	1	0	1	32
33	laniah McKay	9	6-12	1-1	6-8	1	4	5	2	19	6	2	0	3	30
01	Robyn Benton	_	1-4	0-1	0-0	0	1	1	2	2	1	1	0	1	18
04	Abigayle Jackson		1-1	0-0	0-0	0	0	0	3	2	0	0	0	0	- 4
10	Kivae' White		0-1	0-0	0-0	1	0	1	0	0	0	0	0	0	1
24	Frin Howard		2-4	2-3	2-2	Ô	1	î	2	8	1	1	1	0	20
-	Team					3	3	6	_	- "	-	-	-	-	
_	Totals		28-68	4-17	19-25	17	28	45	18	79	11	17	2	10	201
15	t - FG %: 6-21 28.6% 2nd: 3FG %: 0-5 0.0% FT %: 8-12 66.7%	4-13 1-4 7-8	30.8% 25.0% 87.5%	3rd: 9-18 2-5	50.0% 40.0%	4th	9-16 1-3	33	5.3% 3.3%	Game	28-	17 2	11.2%		Deadb
NI -	Maulaa 76 a 1 1				100.0%		3-4	7	5.0%		19-	25	76.0%		3,3
Ne	ew Mexico 76 • 1-1		Total		100.0%	Pol	-		5.0%		19-	25	76.0%		3,3
			Total	3-Ptr			oouni	ds .		wa l				انتم	
	Player		FG-FGA	3-Ptr FG-FGA	FT-FTA	Off	oouni Def	ds Tot	PF	TP	A	то	Blk		Mir
## 21	Player Nike McClure	f	FG-FGA 1-2	3-Ptr FG-FGA 0-0	FT-FTA 0-4	Off 1	Def	ds Tot 7	PF 2	2	A 2	<u>TO</u>	Blk 1	1	Mir 23
## 21 44	Player Nike McClure Jaisa Nunn	c	FG-FGA 1-2 6-6	3-Ptr FG-FGA 0-0 0-0	FT-FTA 0-4 4-4	Off 1 4	Def 6	ds Tot 7 4	PF 2 2	2 16	A 2 1	TO 2 0	Blk 1 0	1	Mir 23 33
21 44 04	Player Nike McClure Jaisa Nunn Jayla Everett	c 9	FG-FGA 1-2 6-6 7-11	3-Ptr FG-FGA 0-0 0-0 7-10	FT-FTA 0-4 4-4 4-4	Off 1 4 3	Def 6 0	ds Tot 7 4 6	PF 2 2 3	2 16 25	A 2 1 2	TO 2 0 3	Bik 1 0 0	1 3 0	Mir 23 33 38
21 44 04 15	Player Nike McClure Jaisa Nunn Jayla Everett Aisia Robertson	g 9	FG-FGA 1-2 6-6 7-11 3-18	3-Ptr FG-FGA 0-0 0-0 7-10 1-7	FT-FTA 0-4 4-4 4-4 2-6	Off 1 4 3 0	0 0 3 7	ds Tot 7 4 6 7	PF 2 2 3 4	2 16 25 9	A 2 1 2 8	TO 2 0 3 5	Blk 1 0 0 0 0	1 3 0 2	Mir 23 33 38 40
21 44 04 15 23	Player Nike McClure Jaisa Nunn Jayla Everett Aisia Robertson Jaedyn De La Cerda	c 9	FG-FGA 1-2 6-6 7-11 3-18 1-5	3-Ptr FG-FGA 0-0 0-0 7-10 1-7 0-3	FT-FTA 0-4 4-4 4-4 2-6 2-2	Off 1 4 3 0 0	0 3 7 1	ds Tot 7 4 6 7	PF 2 2 3 4 3	2 16 25 9 4	A 2 1 2 8 2	TO 2 0 3 5 3	Blk 1 0 0 0	1 3 0 2 2	Mir 23 33 38 40-
21 44 04 15 23	Player Nike McClure Jaisa Nunn Jayla Everett Aisia Robertson Jaedyn De La Cerda Ahlise Hurst	g 9	FG-FGA 1-2 6-6 7-11 3-18 1-5 1-5	3-Ptr FG-FGA 0-0 0-0 7-10 1-7 0-3 0-4	FT-FTA 0-4 4-4 4-4 2-6 2-2 0-0	Off 1 4 3 0 0	0 3 7 1 0	ds 7 4 6 7 1	PF 2 2 3 4 3 0	2 16 25 9 4 2	A 2 1 2 8 2 0	TO 2 0 3 5 3 0	Blk 1 0 0 0 0 0 0 0 0	1 3 0 2 2	Mir 23 38 40- 10
21 44 04 15 23 03 13	Player Nike McClure Jaisa Nunn Jayla Everett Aisia Robertson Jaedyn De La Cerda Ahlise Hurst Shaiquel McGruder	g 9	FG-FGA 1-2 6-6 7-11 3-18 1-5 1-5 0-0	3-Ptr FG-FGA 0-0 0-0 7-10 1-7 0-3 0-4 0-0	FT-FTA 0-4 4-4 4-4 2-6 2-2 0-0 0-0	Off 1 4 3 0 0 0	Def 6 0 3 7 1 0 1	ds Tot 7 4 6 7 1 0	PF 2 2 3 4 3 0 0 0	2 16 25 9 4 2 0	A 2 1 2 8 2 0 0	TO 2 0 3 5 3 0 0 0	Blk 1 0 0 0 0 0 0 0 0 0	1 3 0 2 2 0 0	Mir 23 33 38 40- 10
21 44 04 15 23 03 13 32	Player Nike McClure Jaisa Nunn Jayla Everett Aisia Robertson Jaedyn De La Cerda Ahlise Hurst Shaiquel McGruder Antonia Anderson	g 9	FG-FGA 1-2 6-6 7-11 3-18 1-5 1-5 0-0 2-6	3-Ptr FG-FGA 0-0 0-0 7-10 1-7 0-3 0-4 0-0 1-3	FT-FTA 0-4 4-4 4-4 2-6 2-2 0-0 0-0 4-4	0ff 4 3 0 0 0 0 4	Def 6 0 3 7 1 0 1	ds 7 4 6 7 1 0	PF 2 2 3 4 3 0 0 0 2	2 16 25 9 4 2 0 9	A 2 1 2 8 2 0 0 2	TO 2 0 3 5 3 0 0 0 3	Blk 1 0 0 0 0 0 0	1 3 0 2 2 0 0 1	Mir 23 38 40- 10 6
21 44 04 15 23 03 13	Player Nike McClure Jaisa Nunn Jayla Everett Aisia Robertson Jaedyn De La Cerda Ahlise Hurst Shaiquel McGruder	g 9	FG-FGA 1-2 6-6 7-11 3-18 1-5 1-5 0-0 2-6 3-10	3-Ptr FG-FGA 0-0 0-0 7-10 1-7 0-3 0-4 0-0 1-3 3-10	FT-FTA 0-4 4-4 4-4 2-6 2-2 0-0 0-0 4-4 0-0	Off 1 4 3 0 0 0 0 4 0	0 0 3 7 1 0 1 4 0 4	ds Tot 7 4 6 7 1 0 1 8 0 5	PF 2 2 3 4 3 0 0 2 2 2	2 16 25 9 4 2 0 9	A 2 1 2 8 2 0 0 2 1	TO 2 0 3 5 3 0 0 0	Blk 1 0 0 0 0 0 0 0 0 0	1 3 0 2 2 0 0 1 2	Mir 23 38 40 10 6 4 18 28
21 44 04 15 23 03 13 32	Player Nike McClure Jaisa Nunn Jayla Everett Aisia Robertson Jaedyn De La Cerda Ahlise Hurst Shaiquel McGruder Antonia Anderson Madi Washington	g 9	FG-FGA 1-2 6-6 7-11 3-18 1-5 1-5 0-0 2-6	3-Ptr FG-FGA 0-0 0-0 7-10 1-7 0-3 0-4 0-0 1-3	FT-FTA 0-4 4-4 4-4 2-6 2-2 0-0 0-0 4-4	Off 1 4 3 0 0 0 0 4 0	Def 6 0 3 7 1 0 1 4	ds Tot 7 4 6 7 1 0 1 8	PF 2 2 3 4 3 0 0 0 2	2 16 25 9 4 2 0 9	A 2 1 2 8 2 0 0 2 1	TO 2 0 3 5 3 0 0 0 3	Blk 1 0 0 0 0 0 0	1 3 0 2 2 0 0 1	
## 21 44 04 15 23 03 13 32 35	Player Nike McClure Jaisa Num Jayla Everett Asisi Robertson Jaedyn De La Cerda Alisia Robertson Jaedyn De La Cerda Alisia Human Alisia Human Alisia Human Totals James Alisia Human Jayla Li 1824 Jayla Li 1824 Jayla Li 1824	9 9 9 4-13 3-7 6-8	FG-FGA 1-2 6-6 7-11 3-18 1-5 1-5 0-0 2-6 3-10 24-63	3-Ptr FG-FGA 0-0 0-0 7-10 1-7 0-3 0-4 0-0 1-3 3-10 12-37 3rd: 6-14 3-8 8-8	FT-FTA 0-4 4-4 4-4 2-6 2-2 0-0 0-0 4-4 0-0	Off 1 4 3 0 0 0 4 0 1 13	0 0 3 7 1 0 1 4 0 4	ds Tot 7 4 6 7 1 0 1 8 0 5	PF 2 2 3 4 3 0 0 2 2 2	2 16 25 9 4 2 0 9 9	A 2 1 2 8 2 0 0 2 1	TO 2 0 3 5 3 0 0 0 3 0 16 63 37	Bik 0 0 0 0 0 0 1	1 3 0 2 2 0 0 1 2	Mir 23 38 40- 10 6 4 18 28
21 44 04 15 23 03 13 32 35 Offi Teci Atte	Player Nike McClure Jaisa Nunn Jayla Everett Asisa Robertson Jaedyn De La Cerda Shaiquel McGruder Antonia Anderson Madi Washington Team Totals 16 18 18 18 18 18 18 18 18 18 18 18 18 18	9 9 9 9 4-13 3-7 6-8 iss, Dee	FG-FGA 1-2 6-6 7-11 3-18 1-5 1-5 0-0 2-6 3-10 24-63 30.8% 75.0% Moya Will exico-Non	3-Ptr FG-FGA 0-0 0-0 7-10 1-7 0-3 0-4 0-0 1-3 3-10 12-37 3-8 8-8 iams e.	FT-FTA 0-4 4-4 4-4 2-6 2-2 0-0 4-4 0-0 16-24 42.9% 100.0%	Off 1 4 3 0 0 0 4 0 1 13	000uni 6 0 3 7 1 0 1 4 0 4 26 7-18	ds Tot 7 4 6 7 1 0 1 8 0 5	PF 2 2 3 4 3 0 0 2 2 2 18 8.9% 5.4% 0.0%	2 16 25 9 4 2 0 9 9 76	A 2 1 2 8 2 0 0 2 1 1 18 at 24-12-16-	TO 2 0 3 5 3 0 0 3 0 16 63 37 24 6	Blk 1 0 0 0 0 0 0 1 0 0 2 2 88.1% 82.4% 865.7%	1 3 0 2 2 0 0 1 1 2	Mir 23 33 38 40 10 64 18 28 200 Deadb
21 44 04 15 23 03 13 32 35 Offi Ted Atte	Player Nike McClure Jaisa Nunn Jayla Everett Asisa Robertson Jaedyn De La Cerda Shaiquel McGruder Antonia Anderson Madi Washington Team Totals 16 18 18 18 18 18 18 18 18 18 18 18 18 18	9 9 9 9 4-13 3-7 6-8 iss, Dee	FG-FGA 1-2 6-6 7-11 3-18 1-5 1-5 0-0 2-6 3-10 24-63 30.8% 42.9% 75.0% Moya Will	3-Ptr FG-FGA 0-0 0-0 0-0 1-7 0-3 0-4 0-0 1-3 3-10 12-37 2rd: 6-14 3-8 8-8	FT-FTA 0-4 4-4 4-4 2-6 2-2 0-0 0-0 4-4 0-0 16-24 42.9%	Off 1 4 3 0 0 0 4 0 1 13	000uni 6 0 3 7 1 0 1 4 0 4 26 7-18	ds Tot 7 4 6 7 1 0 1 8 0 5 39	PF 2 2 3 4 3 0 0 2 2 2 18 3.9% 5.4%	2 16 25 9 4 2 0 9 9	A 2 1 2 8 2 0 0 2 1 18 st: 24-12-16-	TO 2 0 3 5 3 0 0 0 3 0 0 16 63 37 24 6	Blk 1 0 0 0 0 0 0 0 1 0 0 2 88.1%	1 3 0 2 2 0 0 0 1 2 2 11 I R	Mir 23 33 38 40 10 64 18 28 200 Deadb

**ALBUQUERQUE, N.M.** -- Sophomore Unique Thompson had 19 points and a career-high 19 rebounds as Auburn won a thriller at New Mexico, 79-76, to advance to the semifinals of the Preseason Women's NIT.

With 17 seconds to play and the score tied 76-all, junior Daisa Alexander hit a baseline jumper, got fouled, and made the free throw to give the Tigers (3-0) a three-point lead. New Mexico (1-1), who had hit 12 3-pointers in the game, had two looks at a tying trey in the final three seconds but missed both as the clock expired.

Thompson's 19-point, 19-rebound effort marked her second double-double in three games and the ninth of her career. The 19 rebounds were the most by an Auburn player since Tra'Cee Tanner also had 19 at Florida Gulf Coast during the 2015-16 season.

Auburn took advantage of early New Mexico fouls, hitting 8-of-12 free throws in the first quarter and 15-of-20 in the first half. Those points were sorely needed because the Tigers managed just 30.3 percent from the field in the opening half. Despite that, Auburn finished the second quarter on a 7-0 run – a 3-pointer from Emari Jones and four points from Janiah McKay – to take a 36-33 lead to the break.

The foul count went down and the shooting percentages went up in the second half as the Tigers shot 52.9 percent in the final 20 minutes. The lead changed hands 10 different times during the second half alone – including the closing seconds of the third quarter. The Lobos took a 56-54 lead with five seconds to play on a pair of free throws, but freshman Erin Howard drained a buzzer-beating 3-pointer to give the Tigers a 57-56 lead through three periods.

Auburn then moved ahead by as many as five points with 4:40 to play, taking a 70-65 lead out of the final media timeout on a pair of Thompson free throws. But in a span of two New Mexico possessions, the Lobos were back ahead 71-70 on a pair of 3-pointers.

McKay hit a jumper to give the Tigers a 76-73 lead with exactly a minute to play, but the Lobos answered with their 12th 3-pointer of the game to knot the score at 76-76, setting up Alexander's game-winner.

# Game 4: Nov. 13, 2018 Iowa State 67, Auburn 64 Hilton Coliseum Ames, Iowa Preseason WNIT - Semifinal

Auburn 64 • 3-1														
AUDUIN 04 # 3-1		Total	3-Ptr		Reh	nun	1s							
## Plaver			FG-FGA	CT.CTA				PF	TP	А	TO	DIL	Stl	Min
n Daisa Alexander	-	2-5	0-3	0-0	0	2	2	4	4	1	2	0	2	22
os Emari lones		4-9	4-8	3-4	3	4	7	4	15	3	2	0	1	39
os Emari Jones 20 Unique Thompson		7-11	0-0	5-9	4		14	3	19	2	2	2	1	36
		3-7	0-0	1-2	0	1		2	7	0	2	1	0	34
23 Crystal Primm		5-14	3-5	1-2	0	5	5	4	14	3	4	0	1	36
33 Janiah McKay														
01 Robyn Benton		1-6	1-5	0-0	0	0	0	1	3	0	2	0	1	19
04 Abigayle Jackson		1-3	0-1	0-0	0	1	1	2		0	0	0	0	4
10 Kiyae' White		0-0	0-0	0-0	0	0	0	0	0	0	0	0	0	2
24 Erin Howard		0-1	0-1	0-0	0	0	0	2	0	1	1	0	0	8
Team					2	4	6			_	1			
Totals		23-56	8-24	10-17	9	27	36	22	64	10	16	3	6	200
1st - FG %: 7-14 50.0% 2nd: 3FG %: 1-4 25.0% FT %: 3-4 75.0%	7-13 2-5 4-6	53.8% 40.0% 66.7%	3rd: 3-13 1-7 0-0	23.1% 14.3% 0.0%	4th:	6-16 4-8 3-7	50	1.5% 1.0% 1.9%	Game	8: 23- 8:2 10-	34 3	1.1% 3.3% 8.8%		Deadbai ebound
Iowa State 67 • 3-0														-
		Total	3-Ptr		Reb	ound	İs							
# Plaver		FG-FGA	FG-FGA	FT-FTA	Off	Def '	Tot	PF	TP	Α	то	Blk	Stl	Min
1 Wise, Madison		5-15	3-10	0-0	0	7	7	1	13	1	3	0	1	40-
21 Carleton, Bridget		4-10	1-5	6-10	5		13	0	15	8	2	2	1	40
24 Joens, Ashley		6-16	5-12	1-2	0	2	2	3	18	0	2	1	1	33
32 Burkhall, Meredith		5-8	0-0	0-2	6	2	8	4	10	0	2	0	1	30
33 Middleton, Alexa		2-7	0-2	0-0	0	1	1	0	4	4	2	0	1	26
04 Johnson, Rae		0-1	0-1	1-2	0	1	1	1	1	0	1	0	1	15
10 Washington, Nia		0-1	0-1	0-0	0	Ô	ô	Ô	ô	0	1	0	1	1
13 Camber, Adriana		0-1	0-1	1-2	0	0	0	0	1	0	Ô	0	0	4
		1-2	0-0	3-6	2	3	5	3	5	0	1	0	0	6
		0-1	0-0	0-0	1	0	1	1	0	0	0	0	1	5
		0-1	0-0	0.0			4	1	۷	U	1	U	1	- 3
25 Scott, Kristin												_	8	200
	_	23-62	9-32	12-24	16	26	42	13	67	13	15	3		
25 Scott, Kristin Team Totals	6-15				16	26	42					-	-	andha)
25 Scott, Kristin Team Totals	6-15 2-7 2-4	23-62 40.0% 28.6% 50.0%	9=32 3rd: 6-14 3-8 1-2	12-24 42.9% 37.5% 50.0%	16		42	13 1.0% 1.9% 1.5%		13 : 23- 9-1 12-	62 3	7.1% 18.1% 10.0%		Deadbal ebound 8
25 Scott, Kristin Team Totals  1st - FG %: 3-17 17.6% 2nd: FT %: 6-10 60.0%  Officials: Brian Hall, Bryan Enter	2-7 2-4 line, A	40.0% 28.6% 50.0% Amy Bonn	3rd: 6-14 3-8 1-2	42.9% 37.5%	16	26 8-16 3-7	42	1.0%		23-	62 3	7.1%		ebound
25 Scott, Kristin Team Totals  1st - FG %: 3-17 17.6% 2nd: 3FG %: 1-10 10.0% FT %: 6-10 60.0% DTGicals: Brian Hall, Bryan Enter Technical fouls: Auburn-None. Is	2-7 2-4 line, A	40.0% 28.6% 50.0% Amy Bonn	3rd: 6-14 3-8 1-2	42.9% 37.5%	16	26 8-16 3-7	42	1.0%		23-	62 3	7.1%		ebound
25 Scott, Kristin Team Totals  14 * F6 %: 3-17 17.6% 2nd: 3F6 %: 1-10 10.0% F7 %: 6-10 60.0%  Officials: Brian Hall, Bryan Enterechnical fouls: Auburn-None. Idutendance: 9274	2-7 2-4 line, A	40.0% 28.6% 50.0% Amy Bonn	3rd: 6-14 3-8 1-2	42.9% 37.5%	16	26 8-16 3-7	42	1.0%		23-	62 3	7.1%		ebound
25 Scott, Kristin Team Totals  1st - FG %: 3-17 17.6% 2nd: FT %: 6-10 60.0%  Officials: Brian Hall, Bryan Enter	2-7 2-4 line, A	40.0% 28.6% 50.0% Amy Bonn	3rd: 6-14 3-8 1-2	42.9% 37.5%	16	26 8-16 3-7	42	1.0%		23-	62 3	7.1%		ebound
25 Scott, Kristin Team Totals  14 *F0 %: 3.47 17.6% 2nd: 376 %: 1.0 10.0% FT %: 6-10 60.0%	2-7 2-4 line, / owa S	40.0% 28.6% 50.0% Amy Bonn tate-None	3rd: 6-14 3-8 1-2 er t.	42.9% 37.5% 50.0%	16	8-16 3-7 3-8	42 50 42 37	1.0% 1.9% 1.5%	Game	a: 23- 9-; 12-	62 3 32 2 24 5	77.1% 8.1% 0.0%	E R	ebound 8
25 Scott, Kristin Team Totals  1st - FG %: 3-17 17.6% 2nd: 3FG %: 1-10 10.6% 3FG %: 1-10 60.6% FT %: 6-10 60.6%  List - FG %: 2-10 10.6% Second for the seco	2-7 2-4 line, /	40.0% 28.6% 50.0% Amy Bonn tate-None	3rd: 6-14 3-8 1-2 er :.	42.9% 37.5% 50.0%	16	26 8-16 3-7	42 50 42 37	1.0% 1.9% 7.5%	Gami	1: 23- 9-: 12-	62 3 32 2 24 5	77.1% 8.1% 0.0%	st sak	ebound

**AMES, lowa** -- A furious comeback by the Auburn women's basketball team fell just short Tuesday night as the Tigers dropped a 67-64 battle at lowa State in the Preseason WNIT semifinal.

Trailing by 10 with less than two minutes to play, senior Janiah McKay made three straight 3-pointers in less than a minute - the last coming with 41 seconds left - to tie the game at 64-all. But the Tigers were unable to get a shot away in their final two possessions, and a Cyclone layup with 9 seconds to play was the difference.

Sophomore Unique Thompson had her second straight double-double and third of the season with 19 points and 14 rebounds. Emari Jones matched a season-high with 15 points, and McKay's late flurry gave her a 14-point night.

Auburn was playing its third game in five days in three different states and will have traveled over 3,700 miles since Saturday by the time the team returns home Wednesday.

Thompson dominated both ends of the floor in the first half, racking up 16 points and 10 rebounds by halftime. Meanwhile, Iowa State started cold, shooting 18 percent in the first quarter and 28 percent in the first half as the Tigers were able to build an early lead. Auburn led by as many as 15 late in the second quarter before the Cyclones cut the lead to nine at the break, 38-29.

A 3-pointer from Jones to start the second half pushed the Tigers' lead to 12. But from there, the Cyclones caught fire. A 10-0 ISU run cut the lead to two with 6:34 left in the quarter, and a buzzer-beating 3-pointer tied the game at 45-45.

The Cyclones took their first lead nine seconds into the fourth quarter and never trailed again, going on an 8-0 run to push the advantage to 10 points at 64-54 with 2:21 to play. But after a Jones free throw cut the deficit to nine, McKay, who had been quiet most of the night, hit three 3-pointers in a span of 47 seconds to tie the game.

Auburn shot 41.1% for the game, but just 31% in the second half. Meanwhile, Iowa State shot 47% in the second half, including 40% on 3-pointers. The Cyclones won the rebounding battle 42-36, including 16 offensive rebounds which turned into 14 second-chance points.

# Game 5: Nov. 25, 2018 Auburn 71, Louisiana-Lafayette 59 Auburn Arena Auburn, Ala.

Lo	uisiana 59 • 2-3													
			Total	3-Ptr			ounds							
	Player		FG-FGA	FG-FGA	FT-FTA	Off D	ef Tot	PF	TP	Α	TO	Blk	Stl	Min
05	Mathis, Jomyra	f	1-9	0-0	2-2	3	3 6	5	4	2	2	0	1	23
11	Goodwin, Skyler	f	1-4	0-2	0-0	0	3 3	0	2	0	5	0	0	31
35	Doucet, Ty'Reona	c	6-15	0-0	1-1	4	9 13	3	13	0	2	2	2	38
)2	Williams, Brandi	9	3-13	2-7	7-8	0	2 2	2	15	0	4	0	1	39
15	Morrison, Diamond	g	3-5	1-3	0-0	0	2 2	3	7	0	3	0	1	16
)4	Rivera, Caroline		0-0	0-0	0-0	0	2 2	2	0	0	3	0	0	15
10	Cournoyer, Andrea		4-8	2-4	0-0	0	2 2	3	10	4	4	0	7	22
25	Womack, Jazmyn		2-6	0-1	4-5	4	1 5	1	8	0	3	0	0	16
	Team					2	0 2							
	Totals		20-60	5-17	14-16	13 2	24 37	19	59	6	26	2	12	200
1st	- FG %: 4-13 30.8% 2nd 3FG %: 2-6 33.3% FT %: 3-3 100.0%	4-16 1-4 4-4	25.0% 25.0% 100.0%	3rd: 5-19 0-3 4-6	26.3% 0.0% 66.7%	4th:	2-4 5	8.3% 0.0% 0.0%	Game	5-1 14-	7 2	3.3% 9.4% 7.5%		Deadbai ebound 2
٩u	burn 71 • 4-1		Total	3-Ptr			ounds							
ı	Player		FG-FGA	FG-FGA	FT-FTA	Off D	ef Tot	PF	TP	Α	TO	Blk	Stl	Min
20	Unique Thompson	f	7-12	0-0	2-5	3 1	10 13	3	16	0	4	1	4	31
าก	Daisa Alexander	9	1-8	1-1	0-0	0	1 1	3	3	8	6	0	3	26
			3-9											37
	Emari Jones	9		1-4	1-1	5	5 10	3	8	2	3	0	1	
23	Crystal Primm	9	4-8	0-1	1-1	0	2 2	4	9	1	3	0	2	24
23	Crystal Primm Janiah McKay		4-8 4-10	0-1 1-3	1-1 4-4	0	2 2	4	9 13	1 6	3	0	2	24 34
05	Crystal Primm Janiah McKay Robyn Benton	9	4-8 4-10 5-7	0-1 1-3 2-3	1-1 4-4 3-4	0 1 1	2 2 1 2 1 2	4 3 2	9 13 15	1 6 1	3 5 0	0	2 3 2	24 34 24
05 23 33 01 04	Crystal Primm Janiah McKay Robyn Benton Abigayle Jackson	9	4-8 4-10 5-7 2-4	0-1 1-3 2-3 1-2	1-1 4-4 3-4 0-0	0 1 1 0	2 2 1 2 1 2 4 4	4 3 2 2	9 13 15 5	1 6 1	3 5 0 0	0 0 0 3	2 3 2 0	24 34 24 14
05 23 33 01 04	Crystal Primm Janiah McKay Robyn Benton Abigayle Jackson Kiyae' White	9	4-8 4-10 5-7 2-4 0-1	0-1 1-3 2-3 1-2 0-0	1-1 4-4 3-4 0-0 0-0	0 1 1 0 0	2 2 1 2 1 2 4 4 0 0	4 3 2 2 0	9 13 15 5 0	1 6 1 1 0	3 5 0 0	0 0 0 3 0	2 3 2 0	24 34 24 14 6
15 13 13 11 14	Crystal Primm Janiah McKay Robyn Benton Abigayle Jackson Kiyae' White Natalie Kelly	9	4-8 4-10 5-7 2-4	0-1 1-3 2-3 1-2	1-1 4-4 3-4 0-0	0 1 1 0 0	2 2 1 2 1 2 4 4 0 0 0 0	4 3 2 2	9 13 15 5	1 6 1	3 5 0 0	0 0 0 3	2 3 2 0	24 34 24 14
15 13 13 11 14	Crystal Primm Janiah McKay Robyn Benton Abigayle Jackson Kiyae' White Natalie Kelly Team	9	4-8 4-10 5-7 2-4 0-1 1-2	0-1 1-3 2-3 1-2 0-0 0-0	1-1 4-4 3-4 0-0 0-0 0-2	0 1 1 0 0 0	2 2 1 2 1 2 4 4 0 0 0 0 2 4	4 3 2 2 0 0	9 13 15 5 0 2	1 6 1 1 0 0	3 5 0 0 1	0 0 0 3 0	2 3 2 0 0	24 34 24 14 6 4
05 23 33 01 04 10	Crystal Primm Janiah McKay Robyn Benton Abigayle Jackson Kiyae' White Natalie Kelly Team Totals	g	4-8 4-10 5-7 2-4 0-1 1-2	0-1 1-3 2-3 1-2 0-0 0-0	1-1 4-4 3-4 0-0 0-0 0-2	0 1 1 0 0 0 2	2 2 1 2 1 2 4 4 0 0 0 0 2 4 26 38	4 3 2 2 0 0	9 13 15 5 0 2	1 6 1 1 0 0	3 5 0 0 1 0	0 0 0 3 0 1	2 3 2 0 0 0	24 34 24 14 6 4
05 23 33 01 04 10	Crystal Primm Janiah McKay Robyn Benton Abigayle Jackson Kiyae' White Natalie Kelly Team Totals - FG %: 7-16 43.8% 2nd	9 9	4-8 4-10 5-7 2-4 0-1 1-2	0-1 1-3 2-3 1-2 0-0 0-0 6-14 3rd: 6-13	1-1 4-4 3-4 0-0 0-0 0-2 11-17	0 1 1 0 0 0	2 2 1 2 1 2 4 4 0 0 0 0 2 4 26 38	4 3 2 2 0 0	9 13 15 5 0 2	1 6 1 1 0 0	3 5 0 0 1 0	0 0 0 3 0 1	2 3 2 0 0 0	24 34 24 14 6 4 200
05 23 33 01 04 10	Crystal Primm Janiah McKay Robyn Benton Abigayle Jackson Kiyae' White Natalie Kelly Team Totals	g	4-8 4-10 5-7 2-4 0-1 1-2 27-61	0-1 1-3 2-3 1-2 0-0 0-0	1-1 4-4 3-4 0-0 0-0 0-2	0 1 1 0 0 0 2	2 2 1 2 1 2 4 4 0 0 0 0 2 4 26 38	4 3 2 2 0 0	9 13 15 5 0 2	1 6 1 1 0 0	3 5 0 0 1 0	0 0 0 3 0 1	2 3 2 0 0 0	24 34 24 14 6 4
05 23 33 31 01 04 10 35	Crystal Primm Janiah McKay Robyn Benton Abigayle Jackson Kiyae' White Natalie Kelly Team Totals  FG %: 7-16 43.8% 2nd 376 %: 1-2 50.0% FF %: 2-3 66.7% abis: Beverly Roberts, Cam	9 9 : 6-13 1-2 4-6 eron Ii	4-8 4-10 5-7 2-4 0-1 1-2 27-61 46.2% 50.0% 66.7%	0-1 1-3 2-3 1-2 0-0 0-0 6-14 3rd: 6-13	1-1 4-4 3-4 0-0 0-0 0-2 11-17	0 1 1 0 0 0 2	2 2 1 2 1 2 4 4 0 0 0 0 2 4 26 38	4 3 2 2 0 0	9 13 15 5 0 2	1 6 1 1 0 0 19	3 5 0 0 1 0	0 0 0 3 0 1 5	2 3 2 0 0 0	24 34 24 14 6 4 200 Deadball
05 23 33 01 04 10 35	Crystal Primm Janiah McKay Robyn Benton Abigayle Jackson Kiyae' White Natalie Kelly Team Totals FG %: 7-16 43.8% 2nd 37G %: 1-2 50.0% 200.7%	9 9 : 6-13 1-2 4-6 eron Ii	4-8 4-10 5-7 2-4 0-1 1-2 27-61 46.2% 50.0% 66.7%	0-1 1-3 2-3 1-2 0-0 0-0 6-14 3rd: 6-13	1-1 4-4 3-4 0-0 0-0 0-2 11-17	0 1 1 0 0 0 2	2 2 1 2 1 2 4 4 0 0 0 0 2 4 26 38	4 3 2 2 0 0	9 13 15 5 0 2	1 6 1 1 0 0 19	3 5 0 0 1 0	0 0 0 3 0 1 5	2 3 2 0 0 0	24 34 24 14 6 4 200 Deadball
05 23 33 31 31 34 10 35 1st	Crystal Primm Janiah McKay Robyn Benton Abigayle Jackson Kiyae' White Natalie Kelly Team Totals - FG %: 7-16 43.8% 2nd 376 %: 1-2 50.0% FF %: 2-3 60.7% FF %: 2-3 66.7% Find: 2-3 60.7% Totals: Beverfy Roberts, Cammical fouis: Louisiana-Nomical	g g : 6-13 1-2 4-6 eron It	4-8 4-10 5-7 2-4 0-1 1-2 27-61 46.2% 50.0% 66.7% nouye, Bill irn-None.	0-1 1-3 2-3 1-2 0-0 0-0 6-14 3rd: 6-13 1-4 1-4	1-1 4-4 3-4 0-0 0-0 0-2 11-17 46.2% 25.0%	0 1 1 0 0 0 2 12 2 4th:	2 2 1 2 1 2 4 4 4 0 0 0 0 2 4 26 38 8-19 4 4 4 10	4 3 2 2 0 0 0 20 2.1% 0.0%	9 13 15 5 0 2 71 Game	1 6 1 1 0 0 19 19: 27-1 6-1	3 5 0 0 1 0 22 22 61 4 14 4 17 6	0 0 0 3 0 1 5 4.3%	2 3 2 0 0 0 15	24 34 24 14 6 4 200 Deadbal sebound 4,1
05 23 33 31 31 34 10 40 35 1st Office echatte	Crystal Primm Janiah McKay Robyn Benton Abigayle Jackson Kiyae' White Natalie Kelly Team Totals 10 % 12 50.0% 17% 12 50.0% 17% 12 50.0% 18hisan Noneladors 18hisan No	9 9 : 6-13 1-2 4-6 eron Is	4-8 4-10 5-7 2-4 0-1 1-2 27-61 46.2% 66.7% nouye, Bill irn-None.	0-1 1-3 2-3 1-2 0-0 0-0 6-14 3rd: 6-13 1-4 1-4	1-1 4-4 3-4 0-0 0-0 0-2 11-17 46.2% 25.0%	0 1 1 0 0 0 2 12 4th:	2 2 1 2 1 2 4 4 0 0 0 0 2 4 26 38	4 3 2 2 0 0 0	9 13 15 5 0 2 71	1 6 1 1 0 0 19	3 5 0 0 1 0 22 22 61 4 14 4 17 6	0 0 0 3 0 1 5 4.3%	2 3 2 0 0 0 15	24 34 24 14 6 4 200 Deadball

**AUBURN** -- Returning to the court for the first time in 12 days, the Auburn women's basketball team picked up a 71-59 victory over Louisiana-Lafayette at Auburn Arena on Sunday afternoon.

The win was the 10th straight home non-conference victory for Auburn (4-1), dating back to the 2016-17 season.

Sophomore Unique Thompson recorded her third straight double-double and fourth of the season grabbing 13 rebounds while dropping 16 points; she also led the team with four steals.

Freshman Robyn Benton added 15 points going 2-for-3 from beyond the 3-point line. Senior Janiah McKay finished with 13 points and six assists. Emari Jones had eight points and a career-high 10 rebounds, and Daisa Alexander finished with a career-high eight assists.

Auburn jumped out to a quick 15-5 lead behind five points apiece from Thompson and Benton in the opening five minutes. Louisiana (2-3) answered back to cut the Tigers' lead to four at 17-13 after the first quarter. Auburn again pushed ahead by as many as 12 following a Benton jumper with 59 seconds remaining in the half. Louisiana hit a late pair of free throws to cut the Auburn advantage to eight at the half, 34-26.

After the two teams exchanged buckets for much of the 3rd period, the Tigers began to pull away in the fourth quarter opening on an 11-3 run to increase their lead to as much as 16 points at 61-45 with just over five minutes to play. But the Cajuns answered back with a 16-5 run of their own to cut the Auburn lead to as little as five points with 1:25 to play. Auburn would force five turnovers in the last 85 seconds and took advantage of free-throw opportunities to seal the win.

The Tigers forced a season-best 26 turnovers, scoring 27 points on those takeaways. Auburn shot 44.3 percent from the floor and held the Cajuns to 33.3 percent.

Louisiana was paced by Ty'Reona Doucet, who finished with 13 points along with 13 rebounds. Brandi Williams finished with 15 points for the Ragin' Cajuns.

# Game 6: Nov. 28, 2018 Auburn 77, Xavier (La.) 58 Convocation Center New Orleans, La.

	burn 77 • 5-1														
			Total	3-Ptr			ound			1				- 4	
1.0	Player			FG-FGA			Def T		PF	TP	A	TO		Stl	Min
0.5	Unique Thompson	f	6-10	0-0	3-4	3	5	8	2	15	0	1	1	3	23
0	Daisa Alexander Emari Jones	9	5-9	3-3 4-6	0-0	3	3	6	2	13	5	1 2	0	3	20 29
3	Crystal Primm	q	6-12 0-1	0-0	4-6	1	1	2	3	4	1	1	0	1	29
13	Janiah McKav	9	4-7	0-0	1-3	0	Ü	0	0	9	7	4	0	2	28
1	Robyn Benton	9	2-5	1-2	0-2	3	2	5	1	5	3	1	0	1	19
12	Brooke Moore		1-9	1-6	0-0	0	1	1	Ô	3	1	Ô	0	ô	13
4	Abigayle Jackson		3-3	0-0	0-0	1	Ô	1	0	6	0	1	2	2	10
10	Kiyae' White		0-3	0-0	0-0	5	1	3	2	0	2	1	ñ	ō	15
14	Erin Howard		2-6	1-5	0-0	0	0	ol	2	5	1	1	1	o	14
5	Natalie Kelly		0-1	0-0	1-2	1	0	1	- 1	- 1	0	- 1	0	1	7
	Team					0	4	4							
	Totals		29-66	10-24	9-17	14	20 :	34	16	77	22	14	5	14	200
	- FG %: 7-17 41.2% 2n 3FG %: 2-6 33.3% FT %: 3-4 75.0% vier (N.O.) 58 • 7-3	d: 8-15 3-7 1-4	53.3% 42.9% 25.0%	3rd: 7-17 3-6 3-6	41.2% 50.0% 50.0%	4th:	7-17 2-5 2-3	40	.2% .0% .7%	Gami	10- 9-:	24 4	3.9% 1.7% 2.9%		eboun 3
	vici (iiioi) 50 - 7 5		Total	3-Ptr		Reh	ound	ls							
	Player		FG-FGA	FG-FGA	FT-FTA	Off	Def T	Tot	PF	TP	Α	то	Blk	Stil	Min
4	Smith, Gina	f	1-1	0-0	0-0	1	0	1	1	2	0	0	0	0	18
5	Duncan, Kyla	f	3-5	0-0	0-0	2	5	7	3	6	0	4	0	1	17
3	Hill, Jas		5-12	3-5	0-0	1	1	2	2	13	1	5	0	3	23
	Virgil, Da'Jha	9	1-3	1-2	0-0	0	1	1	1	3	3	3	0	1	20
14															23
5	Wells, Essence	9	0-3	0-2	2-2	ō	1	1	3	2	1	2	0	1	
5	Wells, Essence Trench, Maya		1-2	0-1	2-2	0 2	5	7	1	4	2	2	0	0	18
5	Wells, Essence Trench, Maya Bates, Mikayla		1-2 2-6	0-1 2-5	2-2 0-0	0 2 0	5	7	1	4	4	2	0	0	18 21
5	Wells, Essence Trench, Maya Bates, Mikayla Taylor, Caprice		1-2 2-6 0-1	0-1 2-5 0-1	2-2 0-0 0-0	0 2 0 0	5 3 0	7 3 0	1 0	4 6 0	2 4 1	2 1 0	0	0 1 0	18 21 4
5 4 5 0	Wells, Essence Trench, Maya Bates, Mikayla Taylor, Caprice Nichols, Jayla		1-2 2-6 0-1 0-0	0-1 2-5 0-1 0-0	2-2 0-0 0-0 2-2	0 2 0 0	5 3 0 1	7 3 0 1	1 1 0 0	4 6 0 2	2 4 1 0	2 1 0 1	0 0 0	0 1 0 0	18 21 4 4
5 6 6 6 6 6 6 6 6 6 6 6 6 6 6 6 6 6 6 6	Wells, Essence Trench, Maya Bates, Mikayla Taylor, Caprice Nichols, Jayla Hodge, Jalyn		1-2 2-6 0-1 0-0 1-2	0-1 2-5 0-1 0-0 1-2	2-2 0-0 0-0 2-2 0-0	0 2 0 0 0	5 3 0 1	7 3 0 1	1 0 0 0	4 6 0 2 3	2 4 1 0	2 1 0 1	0 0 0	0 1 0 0	18 21 4 4 6
5 6 6 7 1 2 3	Wells, Essence Trench, Maya Bates, Mikayla Taylor, Caprice Nichols, Jayla Hodge, Jalyn Gacevic, Anica		1-2 2-6 0-1 0-0 1-2 1-5	0-1 2-5 0-1 0-0 1-2 1-4	2-2 0-0 0-0 2-2 0-0 0-0	0 2 0 0 0 0	5 3 0 1 1	7 3 0 1 1 3	1 0 0 0	4 6 0 2 3	2 4 1 0 1 0	2 1 0 1 1 2	0 0 0 0	0 1 0 0 0	18 21 4 4 6 12
5 6 6 7 1 2 3 12	Wells, Essence Trench, Maya Bates, Mikayla Taylor, Caprice Nichols, Jayla Hodge, Jalyn Gacevic, Anica Pierce, Nahrie		1-2 2-6 0-1 0-0 1-2 1-5 3-5	0-1 2-5 0-1 0-0 1-2 1-4 0-0	2-2 0-0 0-0 2-2 0-0 0-0 4-4	0 2 0 0 0 0 0	5 3 0 1 1 2 2	7 3 0 1 1 3 2	1 1 0 0 0 1 1	4 6 0 2 3 3	2 4 1 0 1 0 0	2 1 0 1 1 2 2	0 0 0 0 0 0	0 1 0 0 0 0	18 21 4 4 6 12 17
5 4 5 0 1 2 3	Wells, Essence Trench, Maya Bates, Mikayla Taylor, Caprice Nichols, Jayla Hodge, Jalyn Gacevic, Anica Pierce, Nahrie Johnson, Shaelyn		1-2 2-6 0-1 0-0 1-2 1-5	0-1 2-5 0-1 0-0 1-2 1-4	2-2 0-0 0-0 2-2 0-0 0-0	0 2 0 0 0 0 0 1	5 3 0 1 1 2 2	7 3 0 1 1 3 2	1 0 0 0	4 6 0 2 3	2 4 1 0 1 0	2 1 0 1 1 2 2	0 0 0 0	0 1 0 0 0	18 21 4 4 6 12
5 4 5 0 1 2 3	Wells, Essence Trench, Maya Bates, Mikayla Taylor, Caprice Nichols, Jayla Hodge, Jalyn Gacevic, Anica Pierce, Nahrie Johnson, Shaelyn Team		1-2 2-6 0-1 0-0 1-2 1-5 3-5 2-4	0-1 2-5 0-1 0-0 1-2 1-4 0-0 0-0	2-2 0-0 0-0 2-2 0-0 0-0 4-4 0-0	0 2 0 0 0 0 1 0	5 3 0 1 1 2 2 1	7 3 0 1 1 3 2 2 2	1 0 0 0 1 1 2	4 6 0 2 3 3 10 4	2 4 1 0 1 0 0 0	2 1 0 1 1 2 2 0 2	0 0 0 0 0 0	0 1 0 0 0 0 1	18 21 4 4 6 12 17
5 14 15 10 11 12 13 12 13	Wells, Essence Trench, Maya Bates, Mikayla Taylor, Caprice Nichols, Jayla Hodge, Jalyn Gacevic, Anica Pierce, Nahrie Johnson, Shaelyn Team Totals	9	1-2 2-6 0-1 0-0 1-2 1-5 3-5 2-4	0-1 2-5 0-1 0-0 1-2 1-4 0-0 0-0	2-2 0-0 0-0 2-2 0-0 0-0 4-4 0-0	0 2 0 0 0 0 1 0 1 1	5 3 0 1 1 2 2 1 1 24	7 3 0 1 1 3 2 2 2	1 0 0 0 1 1 2	4 6 0 2 3 3 10 4	2 4 1 0 1 0 0 0	2 1 0 1 2 2 0 2	0 0 0 0 0 0 0	0 0 0 0 0 1 1	18 21 4 4 6 12 17 17
5 14 15 10 11 12 13 12 13	Wells, Essence Trench, Maya Bates, Mikayla Taylor, Caprice Nichols, Jayla Hodge, Jalyn Gacevic, Anica Pierce, Mahrie Johnson, Shaelyn Team Totals	g d: 4-12 2-6	1-2 2-6 0-1 0-0 1-2 1-5 3-5 2-4 20-49	0-1 2-5 0-1 0-0 1-2 1-4 0-0 0-0 8-22	2-2 0-0 0-0 2-2 0-0 0-0 4-4 0-0 10-10	0 2 0 0 0 0 1 0 1 1	5 3 0 1 1 2 2 1 1 24 3	7 3 0 1 1 3 2 2 2 2 33	1 0 0 0 1 1 2	4 6 0 2 3 3 10 4	2 4 1 0 1 0 0 0	2 1 0 1 1 2 2 0 2 25	0 0 0 0 0 0 0 0	0 0 0 0 0 1 1	18 21 4 6 12 17 17
5 64 65 0 12 23 12 3	Wells, Essence Trench, Maya Bates, Mikayla Taylor, Caprice Nichols, Jayla Hodge, Jalyn Gacevic, Anica Pierce, Nahrie Johnson, Shaelyn Team Totals Totals	g d: 4-12 2-6 4-4	1-2 2-6 0-1 0-0 1-2 1-5 3-5 2-4 20-49 33.3% 100.0%	0-1 2-5 0-1 0-0 1-2 1-4 0-0 0-0 8-22 3rd: 3-8 2-4 6-6	2-2 0-0 0-0 2-2 0-0 0-0 4-4 0-0 10-10	0 2 0 0 0 0 1 0 1 1	5 3 0 1 1 2 2 1 1 24 6-17	7 3 0 1 1 3 2 2 2 2 33	1 0 0 0 1 1 2	4 6 0 2 3 3 10 4	2 4 1 0 1 0 0 0	2 1 0 1 1 2 2 0 2 25	0 0 0 0 0 0 0 0	0 0 0 0 0 1 1	18 21 4 6 12 17 17
5 14 15 10 11 12 13 12 13 13 14 15 15 16 16 16 16 16 16 16 16 16 16 16 16 16	Wells, Essence Trench, Maya Bates, Mikayla Taylor, Caprice Nichols, Jayla Hodge, Jalyn Gacevic, Anica Pierce, Nahrien Team Totals  Tot	d: 4-12 2-6 4-4: Grant, Xavier bition fi	1-2 2-6 0-1 0-0 1-2 1-5 3-5 2-4 20-49 33.3% 100.0% Bret McC (N.O.)-No	0-1 2-5 0-1 0-0 1-2 1-4 0-0 0-0 8-22 3rd: 3-8 2-4 6-6	2-2 0-0 0-0 2-2 0-0 0-0 4-4 0-0 10-10	0 2 0 0 0 0 0 1 1 1 1 9	5 3 0 1 1 2 2 1 1 1 24:	7 3 0 1 1 3 2 2 2 2 2 2 33	1 1 0 0 0 1 1 1 2 16	4 6 0 2 3 3 3 10 4 58 Game	2 4 1 0 0 0 0 0 13 13 13 10 10 10 10 10 10 10 10 10 10 10 10 10	2 1 0 1 1 2 2 0 2 25 49 4 222 3 10 10	0 0 0 0 0 0 0 0 0 0.8% 6.4% 0.0%	0 1 0 0 0 0 0 1 1 1	18 21 4 4 6 6 12 17 17 200 Deadbasebouni 0,4
5 14 15 10 11 11 11 11 11 11 11 11 11 11 11 11	Wells, Essence Trench, Maya Bates, Mikayla Taylor, Caprice Nichols, Jayla Hodge, Jalyn Gacevic, Anica Pierce, Nahrie Johnson, Shaelvn Team Totals 16 %: 7-12 58.3% 2m Ff %: 0-0 40.0% Ff %: 0-0 40.0% Ff %: 0-0 40.0% of %: 0-0 10 10 10 10 10 10 10 10 10 10 10 10 10	d: 4-12 2-6 4-4 • Grant, Xavier	1-2 2-6 0-1 0-0 1-2 1-5 3-5 2-4 20-49 33.3% 33.3% Bret McC (N.O.)-No	0-1 2-5 0-1 0-0 1-2 1-4 0-0 0-0 8-22 3rd: 3-8 2-4 6-6	2-2 0-0 0-0 2-2 0-0 0-0 4-4 0-0 10-10 37.5% 100.0%	0 2 0 0 0 0 1 0 1 1 1 9	5 3 0 1 1 2 2 1 1 24 3	7 3 0 1 1 3 2 2 2 2 2 2 33	1 1 0 0 0 0 1 1 2 16 3% 6%	4 6 0 2 3 3 10 4 58	2 4 1 0 0 0 0 0 0 0 13 13 8:20 8:10	2 1 0 1 1 2 2 2 0 2 25 49 4 49 4	0 0 0 0 0 0 0 0 0 0.8% 6.4% 0.0%	0 1 0 0 0 0 0 1 1 1	18 21 4 6 12 17 17 200 eadba

**NEW ORLEANS** -- Senior Emari Jones scored 16 points to lead three Tigers in double-figures as Auburn women's basketball defeated Xavier (La.) 77-58 Wednesday night.

It was the 250th career head coaching victory for Auburn's Terri Williams-Flournoy, now in her seventh season at Auburn and 15th as a collegiate head coach.

Auburn (5-1) took advantage of 25 turnovers by the Gold Nuggets, turning those into 24 points. The Tigers also used a big early run in the third quarter to break open what had been a nine-point game at the half.

Jones' 16 points led all scorers; she also added four rebounds and a pair of assists. Unique Thompson finished with 15 points and a game-high eight rebounds, and Daisa Alexander used a 10-point third quarter to finish with 13 along with six rebounds and five assists. Janiah McKay had a team-leading seven assists along with nine points and five rebounds.

The Tigers shot 43.9 percent from the floor and hit a season-high 10 3-pointers – four from Jones – and had 22 assists on their 29 field goals. Auburn also recorded 14 steals; Thompson and Alexander had three apiece.

Auburn opened the third quarter on a 7-0 run to push a nine-point halftime lead to 16 at 46-30. The Gold Nuggets would cut the lead to as few as nine late in the period, but a 3-pointer at the buzzer from Alexander gave Auburn a 59-44 lead headed to the fourth.

Auburn saw balanced scoring through a well-played first half on both sides that saw the Tigers take a 39-30 lead to the break. Jones had 10 first-half points and 10 of 11 Auburn players scored as the Tigers shot 46.9 percent from the floor. But Xavier was hot from outside, hitting four 3-pointers to keep things within single-digits.

All 11 players in uniform saw extended playing time, including 14 minutes from freshman Brooke Moore, who had three points in her Auburn debut.

Jas Hill led Xavier with 13 points and Nahrie Pierce added 10. The Gold Nuggets played the game as an exhibition, but the records and statistics count for Auburn.

# Game 7: Dec. 2, 2018 Auburn 95, Oklahoma 79 Auburn Arena Auburn, Ala. SEC/Big 12 Challenge

	/02/18 3:00 pm at A	uvu.		a Au	buili, A	ıa.									
Ok	lahoma 79 • 2-5														
			Total	3-Ptr			ooun								
# #	Player			FG-FGA						TP			Blk		Min
03	Simpson, Mandy	f	3-6	0-0	0-0	2	3	5	5	6	4	2	0	1	27
25	Williams,Madi	f	4-9	0-0	2-5	5	11	16	2	10	2	4	1	2	38
14	Pellington, Shaina	9	3-10	0-2	5-6	1	4	5	2	11	4	6	0	3	27
30	Robertson, Taylor	9	9-18	7-15	2-4	0	4	4	2	27	0	1	0	1 2	38
32	Veitenheimer, Tatum	9	3-5	1-2	1-3	0	1	1	2	15	3	6	0	1	35
00	Murcer, Jessi		5-9	2-4	3-4	1	0	1			1	1	0	0	20
21	Lampkin, Nydia		1-4	0-0			1		1	2		0	1		14
24	Odimgbe,Ijeoma		0-0	0-0	0-0	0 2	0	0	1	U	0	1	0	0	1
-	Team Totals		28-61	10-23	13-26	14	25		17	79	14	21	2	10	200
	Totals		20-01	10-23	13-20	14	23	29	1/	/9	14	21	2	10	200
	FG %: 10-21 47.6% 2nd: 3FG %: 4-8 50.0% FT %: 0-1 0.0%	2-11 0-3 2-8	18.2% 0.0% 25.0%	3rd: 7-13 5-8 4-6	53.8% 62.5% 66.7%	4th:	9-16 1-4 7-11	2	6.3% 5.0% 3.6%	Gam	10-1 13-1	23 4	5.9% 3.5% 0.0%		ebound 6,1
Au	burn 95 • 6-1														
			Total	3-Ptr			ooun							- 1	
s o	Player				FT-FTA					TP		TO		Stl	Min
20	Unique Thompson	f	4-7	0-0	6-8	5	12	17	1	14	3	3	0	1	30
00	Daisa Alexander	9	7-15	3-7	2-2	0	5	5	1	19	5	3	0	2	30
05	Emari Jones	9	6-11	4-9	0-0	0	3	3	2	16	1	2	0	2	35
23	Crystal Primm	9	6-11	0-0	2-3	2	1	3	4	14	1	2	1	3	26
33	Janiah McKay	9	3-11	0-2	0-0	1	0	1	4	6	1	1	0	1	29
01	Robyn Benton		5-7	4-5	0-0	0	0	0	1	14	0	0	0	2	15
02	Brooke Moore		2-5	2-5	0-0	1	0	1	1	6	1	1	0	0	11
04	Abigayle Jackson		0-1	0-0	0-0	1	3	4	2	0	0	0	0	0	9
10	Kiyae' White		1-2	0-0	0-0	1	0	1	1	2	0	0	0	0	3
24	Erin Howard		2-4	0-1	0-0	2	2	4	1	4	3	0	0	1	11
35	Natalie Kelly		0-0	0-0	0-0	0	0	0	U	U	U	U	U	U	1
	Team Totals		36-74	13-29	10-13	13	26	39	18	95	15	12	1	12	200
	- FG %: 7-18 38.9% 2nd: 3FG %: 3-7 42.9% FT %: 0-0 0.0%	10-19 3-7 4-7	52.6% 42.9% 57.1%	3rd: 8-20 3-9 0-0			11-1 4-6 6-6	7 6	4.7% 6.7% 0.0%		8: 36- 13- 10-	74 4	8.6% 4.8% 6.9%	,	leadba ebound 3
ech ltte	ials: Jesse Dickerson, Amy I inical fouls: Oklahoma-None ndance: 1877 3 SEC/Big 12 Challenge	3onne . Aub	r, Brian G urn-None.	arland											
Sco	re by periods	1st	2nd 3rd	4th	Total				In	0		2nd	Fa		
Okla	ahoma	24	6 23		79		Point	s	Paint	T/		hance			Bench
Aub	um	17	27 19	32	95		AU		30 40	1 2		11	1		17 26
arge	FG - OU 4th-00:14, AU 4th-00: est lead - OU by 8 1st-01:21, Au ed for 10:00. AU led for 29:12.	U by 2								core t					

**AUBURN**-- Auburn hit 13 3-pointers to set a new school record Sunday afternoon as the Tigers defeated Oklahoma 95-79 at Auburn Arena in the SEC/Big 12 Challenge.

Led by a double-double from sophomore Unique Thompson, five players scored in double-figures for the Tigers (6-1), who snapped an eight-game losing streak against Big 12 opponents and earned their 11th straight home non-conference win.

The Tigers made 13 3-pointers on the night, breaking the previous record of 12 that was set Dec. 5, 2007 - nearly 11 years ago to the day – against Colgate. Daisa Alexander's third triple of the night with 3:48 to play gave the Tigers an 83-65 lead and set the new program mark.

Thompson finished with 17 points and 14 rebounds for her fifth double-double of the year. She now has 12 double-doubles for her career, tied for 12th in Auburn history. Alexander led the Auburn attack with 19 points and also had a game-high five assists along with five rebounds.

Emari Jones hit four of Auburn's 13 treys and finished with 16 points, and Crystal Primm and Robyn Benton added 14 points apiece; Primm had a team-leading three steals, and Benton also knocked down four 3-pointers.

Auburn got off to a slow start as the Sooners opened up with a flurry of 3-pointers, taking a 24-17 lead after one quarter. But the Tigers started the second period on an 11-0 run to take a lead they would never relinquish. Auburn shot 52.6 percent in the second quarter and held the Sooners to just 2-of-11 from the field, outscoring Oklahoma 27-6 in the period to take a 44-30 halftime lead.

The Tigers' lead ballooned to as much as 22 points early in the third quarter at 52-30, but the Sooners mounted a charge with a 19-2 run over the next five minutes to cut the deficit to as few as five points.

Auburn let loose in the fourth, shooting 64.7 percent in the final 10 minutes to put the game away. The Tigers hit three straight 3-pointers in a stretch of less than three minutes, pushing the lead to 18 on Alexander's record-setting shot with 3:48 to play.

# Game 8: Dec. 6, 2018 Auburn 81, St. Joseph's 70 Hagan Arena Philadelphia, Pa.

	burn vs Saint Josepl /06/18 7:00 pm at l		n Arena	Phil	adelphi	ia, P	a.								
Au	burn 81 • 7-1														
			Total	3-Ptr			oun								
0.0	Player		FG-FGA	FG-FGA	FT-FTA	Off	Def '	Tot	PF	TP	Α	TO	Blk	Stl	Min
20	Unique Thompson	f	5-10	0-0	2-4	2	4	6	2	12	4	2	0	2	34
00	Daisa Alexander	9	5-10	3-5	3-4	0	2	2	1	16	2	1	0	1	34
05	Emari Jones	9	2-4	0-0	0-1	1	2	3	0	4	1	0	0	0	33
23	Crystal Primm	9	5-6	0-0	4-4	1	3	4	0	14	2	2	0	1	27
33	Janiah McKay	9	6-10	0-2	9-10	0	1	1	1	21	4	4	0	4	28
01	Robyn Benton		0-0	0-0	0-0	1	0	1	0	0	0	0	0	0	6
02	Brooke Moore		4-9	2-5	0-0	0	2	2	0	10	0	0	0	0	12
04	Abigayle Jackson		0-1	0-0	0-0	1	1	2	2	0	0	0	0	0	5
10	Kiyae' White		2-3	0-0	0-0	2	2	4	2	4	0	0	0	1	10
24	Erin Howard		0-1	0-0	0-0	0	0	0	1	0	0	1	0	0	10
35	Natalie Kelly		0-0	0-0	0-0	0	0	0	0	0	0	0	0	0	1
	Team					1	4	5							
	Totals		29-54	5-12	18-23	9	21	30	9	81	13	10	0	9	200
Sa	FT%: 1-3 33.3% int Joseph's 70 • 3-6	3-4 <b>6</b>	75.0% Total	4-4 3-Ptr	100.0%	Rel	10-1		1.3%		18-	23	78.3%		4
	Player		FG-FGA	FG-FGA	FT-FTA	Off	Def	Tot	PF	TP	А	то	Blk	StI	Min
33	Katie Mavock	f	4-7	0-0	0-0	5	4	9	1	8	2	1	1	1	30
35	Michala Clav	f	2-5	0-0	0-0	1	0	1	0	4	3	1	0	0	9
na.	Kristalyn Baisden		3-5	3-5											
					0-0	ō	0	0	4	9	3	Ô	Ö	0	23
	Alvssa Monaghan	9	6-14	6-14	0-0		0	0	4	9				0	23
12		9				0		1 4			3	0	ō		
12 14	Alyssa Monaghan	g	6-14	6-14	0-0	0	0 3 2	1	3	18 9 11	3 5 1	0 3 2 1	0	0	39
12 14 01	Alyssa Monaghan Katie Jekot	g	6-14 3-8	6-14 3-7	0-0 0-0	1 1	0	1 4	3	18 9	3 5 1	3 2	0	0	39 22
12 14 01 02	Alyssa Monaghan Katie Jekot Whisper Fisher Lula Roig Nailah Delinois	g	6-14 3-8 4-4 3-5 2-8	6-14 3-7 0-0 1-2 0-2	0-0 0-0 3-4	0 1 1 3 0	0 3 2 0 4	1 4 5 0 4	3 2 1 2	18 9 11 7 4	3 5 1 1 3 2	0 3 2 1 5 0	0 0 0 0 0	0 1 1 1 0	39 22 19 18 22
12 14 01 02 03	Alyssa Monaghan Katie Jekot Whisper Fisher Lula Roig	g	6-14 3-8 4-4 3-5	6-14 3-7 0-0 1-2	0-0 0-0 3-4 0-2	0 1 1 3 0 0	0 3 2 0 4 1	1 4 5 0 4 2	3 2 1 2	18 9 11 7	3 5 1 1 3	0 3 2 1 5	0 0 0 0	1 1 1	39 22 19 18
12 14 01 02	Alyssa Monaghan Katie Jekot Whisper Fisher Lula Roig Nailah Delinois Mary Sheehan Team	g	6-14 3-8 4-4 3-5 2-8 0-5	6-14 3-7 0-0 1-2 0-2 0-2	0-0 0-0 3-4 0-2 0-0 0-0	0 1 1 3 0 0 1 2	0 3 2 0 4 1 2	1 4 5 0 4 2 4	3 2 1 2 1 0	18 9 11 7 4 0	3 5 1 1 3 2	0 3 2 1 5 0 1	0 0 0 0 0 0	0 1 1 1 0 0	39 22 19 18 22 18
12 14 01 02	Alyssa Monaghan Katie Jekot Whisper Fisher Lula Roig Nailah Delinois Mary Sheehan	g	6-14 3-8 4-4 3-5 2-8	6-14 3-7 0-0 1-2 0-2	0-0 0-0 3-4 0-2 0-0	0 1 1 3 0 0	0 3 2 0 4 1	1 4 5 0 4 2	3 2 1 2	18 9 11 7 4	3 5 1 1 3 2	0 3 2 1 5 0	0 0 0 0 0	0 1 1 1 0	39 22 19 18 22 18
12 14 01 02 03 13	Alyssa Monaghan Katie Jekot Whisper Fisher Lula Roig Nailah Delinois Mary Sheehan Team Totals -FG %c: 6-16 37.5% 2nd 37G %c: 4-9 44.4% 37G %c 4-9 0.0%	9 9 : 5-17 3-11 1-2	6-14 3-8 4-4 3-5 2-8 0-5 27-61 27-61	6-14 3-7 0-0 1-2 0-2 0-2 13-32 3rd: 10-1: 3-5 2-2	0-0 0-0 3-4 0-2 0-0 0-0	0 1 1 3 0 0 1 2	0 3 2 0 4 1 2	1 4 5 0 4 2 4 30	3 2 1 2 1 0	18 9 11 7 4 0	3 5 1 1 3 2	0 3 2 1 5 0 1	0 0 0 0 0 0	0 1 1 1 0 0	39 22 19 18 22 18
12 14 01 02 03 13	Alyssa Monaghan Katie Jekot Whisper Fisher Lula Roig Nailah Delinois Mary Sheehan Team Totals	9 9 9 : 5-17 3-11 1-2	6-14 3-8 4-4 3-5 2-8 0-5 27-61 29.4% 50.0% Caren Prezoseph's-N	6-14 3-7 0-0 1-2 0-2 0-2 3rd: 10-1 3-5 2-2 sto one.	0+0 0+0 3-4 0-2 0+0 0+0 3-6 3-71.4% 60.0%	0 1 1 3 0 0 1 2	0 3 2 0 4 1 2 16	1 4 5 0 4 2 4 30	3 2 1 2 1 0	18 9 11 7 4 0	3 5 1 1 3 2 1	0 3 2 1 5 0 1	0 0 0 0 0 0 0 0	0 1 1 1 0 0	39 22 19 18 22 18 200 Deadba
12 14 01 02 03 13 1st Officecl	Alyssa Monaghan Katie Jekot Whisper Fisher Lula Roig Nailah Delinois Mary Sheehan Team Totals Totals Totals Totals Totals Totals Totals Totals Totals Totals Totals Totals Totals Totals Totals Totals Totals Totals Totals Totals Totals Totals Totals Totals Totals Totals Totals Totals Totals Totals Totals Totals Totals Totals Totals Totals Totals Totals Totals Totals Totals Totals Totals Totals Totals Totals Totals Totals Totals Totals Totals Totals Totals Totals Totals Totals Totals Totals Totals Totals Totals Totals Totals Totals Totals Totals Totals Totals Totals Totals Totals Totals Totals Totals Totals Totals Totals Totals Totals Totals Totals Totals Totals Totals Totals Totals Totals Totals Totals Totals Totals Totals Totals Totals Totals Totals Totals Totals Totals Totals Totals Totals Totals Totals Totals Totals Totals Totals Totals Totals Totals Totals Totals Totals Totals Totals Totals Totals Totals Totals Totals Totals Totals Totals Totals Totals Totals Totals Totals Totals Totals Totals Totals Totals Totals Totals Totals Totals Totals Totals Totals Totals Totals Totals Totals Totals Totals Totals Totals Totals Totals Totals Totals Totals Totals Totals Totals Totals Totals Totals Totals Totals Totals Totals Totals Totals Totals Totals Totals Totals Totals Totals Totals Totals Totals Totals Totals Totals Totals Totals Totals Totals Totals Totals Totals Totals Totals Totals Totals Totals Totals Totals Totals Totals Totals Totals Totals Totals Totals Totals Totals Totals Totals Totals Totals Totals Totals Totals Totals Totals Totals Totals Totals Totals Totals Totals Totals Totals Totals Totals Totals Totals Totals Totals Totals Totals Totals Totals Totals Totals Totals Totals Totals Totals Totals Totals Totals Totals Totals Totals Totals Totals Totals Totals Totals Totals Totals Totals Totals Totals Totals Totals Totals Totals Totals Totals Totals Totals Totals Totals Totals Totals Totals Totals Totals Totals Totals Totals Totals Totals Totals Totals Totals Totals Totals Totals Totals Totals Totals Totals	g g g	6-14 3-8 4-4 3-5 2-8 0-5 27-61 29.4% 22.3% 50.0% Caren Prezoseph's-N	6-14 3-7 0-0 1-2 0-2 0-2 13-32 3-5 2-2 atto	0+0 0+0 3+4 0-2 0+0 0+0 3-6 171.4% 60.0%	0 1 1 3 0 0 1 2	0 3 2 0 4 1 2 16 6-14 3-7 0-2	1 4 5 0 4 2 4 30	3 2 1 2 1 0 14	18 9 11 7 4 0	3 5 1 1 3 2 1 21 21 21 3: 27-13-3	0 3 2 1 5 0 1 14 61 32 6	0 0 0 0 0 0 0 0 0 0 1 44.3%	0 1 1 1 0 0 4	39 22 19 18 22 18 200 Deadbaeboun 2,1
12 14 01 02 03 13 1st Officed Atte	Alyssa Monaghan Katie Jekot Katie Jekot Whisper Fisher Lula Roig Nailah Delinois Mary Sheehan Team Totals Totals - 10 % 6-16 5 37.5% 2nd 71 % 6-20 6-16 % 6-20 6-16 % 6-20 6-16 % 6-20 6-16 % 6-20 6-16 % 6-20 6-20 % 6-20 6-20 % 6-20 % 6-20 % 6-20 % 6-20 % 6-20 % 6-20 % 6-20 % 6-20 % 6-20 % 6-20 % 6-20 % 6-20 % 6-20 % 6-20 % 6-20 % 6-20 % 6-20 % 6-20 % 6-20 % 6-20 % 6-20 % 6-20 % 6-20 % 6-20 % 6-20 % 6-20 % 6-20 % 6-20 % 6-20 % 6-20 % 6-20 % 6-20 % 6-20 % 6-20 % 6-20 % 6-20 % 6-20 % 6-20 % 6-20 % 6-20 % 6-20 % 6-20 % 6-20 % 6-20 % 6-20 % 6-20 % 6-20 % 6-20 % 6-20 % 6-20 % 6-20 % 6-20 % 6-20 % 6-20 % 6-20 % 6-20 % 6-20 % 6-20 % 6-20 % 6-20 % 6-20 % 6-20 % 6-20 % 6-20 % 6-20 % 6-20 % 6-20 % 6-20 % 6-20 % 6-20 % 6-20 % 6-20 % 6-20 % 6-20 % 6-20 % 6-20 % 6-20 % 6-20 % 6-20 % 6-20 % 6-20 % 6-20 % 6-20 % 6-20 % 6-20 % 6-20 % 6-20 % 6-20 % 6-20 % 6-20 % 6-20 % 6-20 % 6-20 % 6-20 % 6-20 % 6-20 % 6-20 % 6-20 % 6-20 % 6-20 % 6-20 % 6-20 % 6-20 % 6-20 % 6-20 % 6-20 % 6-20 % 6-20 % 6-20 % 6-20 % 6-20 % 6-20 % 6-20 % 6-20 % 6-20 % 6-20 % 6-20 % 6-20 % 6-20 % 6-20 % 6-20 % 6-20 % 6-20 % 6-20 % 6-20 % 6-20 % 6-20 % 6-20 % 6-20 % 6-20 % 6-20 % 6-20 % 6-20 % 6-20 % 6-20 % 6-20 % 6-20 % 6-20 % 6-20 % 6-20 % 6-20 % 6-20 % 6-20 % 6-20 % 6-20 % 6-20 % 6-20 % 6-20 % 6-20 % 6-20 % 6-20 % 6-20 % 6-20 % 6-20 % 6-20 % 6-20 % 6-20 % 6-20 % 6-20 % 6-20 % 6-20 % 6-20 % 6-20 % 6-20 % 6-20 % 6-20 % 6-20 % 6-20 % 6-20 % 6-20 % 6-20 % 6-20 % 6-20 % 6-20 % 6-20 % 6-20 % 6-20 % 6-20 % 6-20 % 6-20 % 6-20 % 6-20 % 6-20 % 6-20 % 6-20 % 6-20 % 6-20 % 6-20 % 6-20 % 6-20 % 6-20 % 6-20 % 6-20 % 6-20 % 6-20 % 6-20 % 6-20 % 6-20 % 6-20 % 6-20 % 6-20 % 6-20 % 6-20 % 6-20 % 6-20 % 6-20 % 6-20 % 6-20 % 6-20 % 6-20 % 6-20 % 6-20 % 6-20 % 6-20 % 6-20 % 6-20 % 6-20 % 6-20 % 6-20 % 6-20 % 6-20 % 6-20 % 6-20 % 6-20 % 6-20 % 6-20 % 6-20 % 6-20 % 6-20 % 6-20 % 6-20 % 6-20 % 6-20 % 6-20 % 6-20 % 6-20 % 6-20 % 6-20 % 6-20 % 6-20 % 6-20 % 6-20 % 6-20 % 6-20 % 6-20 % 6-20 % 6-20 % 6-20 % 6-20 % 6-20 % 6-20 % 6-20 % 6-20 % 6-20 % 6-20 % 6-20 % 6-20 % 6-20 % 6-20 % 6-20 %	9 9 9 1 1-2 lasky,k Saint 3 1 1 3 0	6-14 3-8 4-4 3-5 2-8 0-5 27-61 29.4% 22.3% 50.0% Caren Prezoseph's-N	6-14 3-7 0-0 1-2 0-2 0-2 13-32 13-32 3-5 2-2 sto one.	0-0 0-0 3-4 0-2 0-0 0-0 3-6 171.4% 60.0%	0 1 1 3 0 0 1 2	0 3 2 0 4 1 2 16 6-14 3-7 0-2	1 4 5 0 4 2 4 30	3 2 1 2 1 0 14 1.9%	18 9 11 7 4 0 70 Game	3 5 1 1 3 2 1 21 21 21 3 3 3	0 3 2 1 5 0 1 14 61 32 6	0 0 0 0 0 0 0 0 0 0 1 44.3% 40.6% 50.0%	0 1 1 1 1 0 0 4	39 22 19 18 22 18 200 Deadbaeboun 2,1
12 14 01 02 03 13 1st Officed Atte	Alyssa Monaghan Katie Jekot Whisper Fisher Lula Roig Nailah Delinois Mary Sheehan Team Totals Totals Totals Totals Totals Totals Totals Totals Totals Totals Totals Totals Totals Totals Totals Totals Totals Totals Totals Totals Totals Totals Totals Totals Totals Totals Totals Totals Totals Totals Totals Totals Totals Totals Totals Totals Totals Totals Totals Totals Totals Totals Totals Totals Totals Totals Totals Totals Totals Totals Totals Totals Totals Totals Totals Totals Totals Totals Totals Totals Totals Totals Totals Totals Totals Totals Totals Totals Totals Totals Totals Totals Totals Totals Totals Totals Totals Totals Totals Totals Totals Totals Totals Totals Totals Totals Totals Totals Totals Totals Totals Totals Totals Totals Totals Totals Totals Totals Totals Totals Totals Totals Totals Totals Totals Totals Totals Totals Totals Totals Totals Totals Totals Totals Totals Totals Totals Totals Totals Totals Totals Totals Totals Totals Totals Totals Totals Totals Totals Totals Totals Totals Totals Totals Totals Totals Totals Totals Totals Totals Totals Totals Totals Totals Totals Totals Totals Totals Totals Totals Totals Totals Totals Totals Totals Totals Totals Totals Totals Totals Totals Totals Totals Totals Totals Totals Totals Totals Totals Totals Totals Totals Totals Totals Totals Totals Totals Totals Totals Totals Totals Totals Totals Totals Totals Totals Totals Totals Totals Totals Totals Totals Totals Totals Totals Totals Totals Totals Totals Totals Totals Totals Totals Totals Totals Totals Totals Totals Totals Totals Totals Totals Totals Totals Totals Totals Totals Totals Totals Totals Totals Totals Totals Totals Totals Totals Totals Totals Totals Totals Totals Totals Totals Totals Totals Totals Totals Totals Totals Totals Totals Totals Totals Totals Totals Totals Totals Totals Totals Totals Totals Totals Totals Totals Totals Totals Totals Totals Totals Totals Totals Totals Totals Totals Totals Totals Totals Totals Totals Totals Totals Totals Totals Totals Totals Totals Totals Totals Totals Totals	g g g	6-14 3-8 4-4 3-5 2-8 0-5 27-61 29.4% 22.3% 50.0% Caren Prezoseph's-N	6-14 3-7 0-0 1-2 0-2 0-2 13-32 13-32 3-5 2-2 sto one.	0+0 0+0 3+4 0-2 0+0 0+0 3-6 171.4% 60.0%	0 1 1 3 0 0 1 2	0 3 2 0 4 1 2 16 6-14 3-7 0-2	1 4 5 0 4 2 4 30	3 2 1 2 1 0 14	18 9 11 7 4 0	3 5 1 1 3 2 1 2 1 1 3 2 1 1 3 3 3 3 3 3 3 3	0 3 2 1 5 0 1 14 61 32 6	0 0 0 0 0 0 0 0 0 0 1 44.3%	0 1 1 1 1 0 0 4 R	39 22 19 18 22 18 200 Deadb. ebour 2,1

**PHILADELPHIA** -- Janiah McKay scored a season-high 21 points, and the Auburn women's basketball team held off a furious late rally by St. Joseph's to pick up an 81-70 win on the road Thursday night.

At 7-1, the Tigers are off to their best start of the Terri Williams-Flournoy era and their best since the 2008-09 SEC Championship team won their first 20 games. But the victory was not without its tense moments as St. Joseph's (3-6) went on a tear in the second half to nearly erase a 15-point Auburn lead.

McKay's 21 points led all scorers and she was key in the fourth quarter when she scored nine points and hit 6-of-8 free throws in the closing minutes.

Auburn had five total players in double-figures for the second straight game. Daisa Alexander finished with 16 after an 11-point first quarter, Crystal Primm scored 14, Unique Thompson had 12 and Brooke Moore added a season-high 10. Thompson was Auburn's leading rebounder with six.

The Tigers led by as many as 15 in the third quarter at 49-34 but saw St. Joseph's go on a furious tear, hitting eight shots in a row and 12-of-14 over a stretch that spanned the third and fourth quarters, to cut the lead to just one at 65-64 with just over six minutes to play.

But Auburn would finally get some defensive stops and put some distance between themselves and the Hawks, going on a 9-0 run to take a 74-64 lead with 2:52 left. The run was punctuated by a steal and fast-break basket by redshirt freshman Kiyae' White, drawing a huge cheer from a group of friends and family from her nearby hometown of Macungie, Pa.

St. Joe's cut it to four points again at 74-70 after a pair of treys, but Auburn took care of business at the freethrow line in the final minute to put the game away.

# Game 9: Dec. 16, 2018 Auburn 73, Samford 46 Auburn Arena Auburn, Ala.

Sa	mford 46 • 3-8														
			Total	3-Ptr			ound								
	Player		FG-FGA	FG-FGA	FT-FTA	Off I	Def T	ot	PF	TP	Α	TO	Blk	Stl	Min
35	Fitzgerald, Samantha	f	0-3	0-1	0-0	0	0	0	2	0	1	2	0	0	9
45	Armstrong, Natalie	c	5-10	0-0	0-0	7	9 :	16	4	10	0	3	1	0	32
11	Serup, Paige	g	1-3	1-3	0-0	0	1	1	0	3	0	0	0	1	16
12	Brown, Charity	9	3-4	3-3	0-0	0	4	4	3	9	7	5	0	2	24
31	Williams, Cassidy	9	0-3	0-3	0-0	0	1	1	1	0	0	2	0	0	14
03	Battle,Shauntai		5-11	0-1	1-2	0	2	2	2	11	1	6	1	1	32
15	Hill,Ta'Naisha		1-7	0-4	0-0	1	1	2	4	2	3	3	0	0	22
21	Allen,Katie		3-7	3-5	0-0	0	1	1	2	9	1	5	0	3	27
22	Omar,Raven		0-2	0-1	0-0	0	1	1	2	0	3	3	0	0	16
32	Crozier,Olivia		1-1	0-0	0-0	0	3	3	0	2	0	0	0	0	8
	Team					1	4	5							
	Totals		19-51	7-21	1-2	9	27	36	20	46	16	29	2	7	200
1st	FG %: 4-14 28.6% 2nd: 3FG %: 0-6 0.0% FT %: 0-0 0.0%	4-13 1-3 0-0	30.8% 33.3% 0.0%	3rd: 3-8 1-3 0-0	37.5% 33.3% 0.0%	4th:	8-16 5-9 1-2	55	.0% .6% .0%	Game	7-2 1-	1 3	7.3% 3.3% 0.0%		Deadb lebour 1,1
Au	burn 73 • 8-1														
			Total	3-Ptr	l		ound			wal.					
	Player		FG-FGA	FG-FGA		Off	Def T	ot	PF	TP			Blk	Stl	
##	Player Thompson,Unique	f	FG-FGA 2-7	FG-FGA 0-0	1-2	Off I	Def T	ot 6	0	5	0	1	1	3	23
## 20 00	Player Thompson,Unique Alexander,Daisa	9	FG-FGA 2-7 6-13	FG-FGA 0-0 1-5	1-2 3-3	Off 0 2	Def T 6 3	ot 6 5	0	5 16	0	1	1	3	2:
## 20 00 05	Player Thompson,Unique Alexander,Daisa Jones,Emari	9	FG-FGA 2-7 6-13 2-5	0-0 1-5 2-3	1-2 3-3 2-2	0 2 0	6 3 2	6 5 2	0 0 3	5 16 8	0 2 0	1 1 3	0	3	2: 3: 29
## 20 00 05 23	Player Thompson,Unique Alexander, Daisa Jones,Emari Primm,Crystal	9 9	2-7 6-13 2-5 3-8	0-0 1-5 2-3 0-0	1-2 3-3 2-2 3-4	0 2 0 1	6 3 2	6 5 2	0 0 3 1	5 16 8 9	0 2 0 2	1 3 3	1 0 0	3 1 2	2: 3: 2: 2:
## 20 00 05 23 33	Player Thompson,Unique Alexander,Daisa Jones,Emari Primm,Crystal McKay,Janiah	9	2-7 6-13 2-5 3-8 6-12	0-0 1-5 2-3 0-0 1-2	1-2 3-3 2-2 3-4 7-8	0 2 0 1	Def T 6 3 2 1 3	6 5 2 4	0 0 3 1	5 16 8 9 20	0 2 0 2 4	1 1 3 3 2	1 0 0 1	3 1 2 4	2: 3: 2: 2: 2: 2:
## 20 00 05 23 33	Player Thompson,Unique Alexander,Daisa Jones,Emari Primm,Crystal McKay,Janiah Benton,Robyn	9 9	2-7 6-13 2-5 3-8 6-12 4-10	FG-FGA 0-0 1-5 2-3 0-0 1-2 2-4	1-2 3-3 2-2 3-4 7-8 0-0	0 2 0 1 1	Def T 6 3 2 1 3	6 5 2 4 3	0 0 3 1 0	5 16 8 9 20 10	0 2 0 2 4 0	1 1 3 3 2 0	1 0 0 1 0	3 1 2 4 2	23 29 20 20 20 24
20 00 05 23 33 01 04	Player Thompson,Unique Alexander, Daisa Jones, Emari Primm, Crystal McKay, Janiah Benton, Robyn Jackson, Abigayle	9 9	FG-FGA 2-7 6-13 2-5 3-8 6-12 4-10 0-2	FG-FGA 0-0 1-5 2-3 0-0 1-2 2-4 0-0	1-2 3-3 2-2 3-4 7-8 0-0 0-0	0 2 0 1 1 2	Def T 6 3 2 1 3 1	6 5 2 2 4 3	0 0 3 1 0	5 16 8 9 20 10	0 2 0 2 4 0	1 1 3 3 2 0 0	1 0 0 1 0 0	3 1 2 4 2 0	23 33 29 20 20 24
## 20 00 05 23 33 01 04 10	Player Thompson,Unique Alexander,Daisa Jones,Emari Primm,Crystal McKay,Janiah Benton,Robyn Jackson,Abigayle White,Kiyae'	9 9	FG-FGA 2-7 6-13 2-5 3-8 6-12 4-10 0-2 2-3	FG-FGA 0-0 1-5 2-3 0-0 1-2 2-4 0-0 0-0	1-2 3-3 2-2 3-4 7-8 0-0 0-0 1-1	0 2 0 1 1 2 0 2 2	Def T 6 3 2 1 3 1 1	6 5 2 4 3 1	0 0 3 1 0 1 1	5 16 8 9 20 10 0	0 2 0 2 4 0 1	1 1 3 3 2 0 0	1 0 0 1 0 0 0	3 1 2 4 2 0 0	23 33 29 20 20 20 24 8
20 00 05 23 33 01 04 10 24	Player Thompson,Unique Alexander,Daisa Jones,Emari Primm,Crystal McKay,Janiah Benton,Robyn Jackson,Abigayle White,Kiyae' Howard,Erin	9 9	FG-FGA 2-7 6-13 2-5 3-8 6-12 4-10 0-2 2-3 0-3	FG-FGA 0-0 1-5 2-3 0-0 1-2 2-4 0-0 0-0 0-2	1-2 3-3 2-2 3-4 7-8 0-0 0-0 1-1 0-0	0 2 0 1 1 2 0 2 0 0	Def 1 6 3 2 1 3 1 1 2	6 5 2 4 3 1 4 0	0 0 3 1 0 1 1 1	5 16 8 9 20 10 0 5	0 2 0 2 4 0 1	1 1 3 3 2 0 0 0	1 0 0 1 0 0 0 0	3 1 2 4 2 0 0	2: 3: 29 20 20 24 8
20 00 05 23 33 01 04 10 24	Player Thompson,Unique Alexander,Daisa Jones,Emari Primm,Crystal McKay,Janiah Benton,Robyn Jackson,Abigayle White,Kiyae' Howard,Erin Kelly,Natalie	9 9	FG-FGA 2-7 6-13 2-5 3-8 6-12 4-10 0-2 2-3	FG-FGA 0-0 1-5 2-3 0-0 1-2 2-4 0-0 0-0	1-2 3-3 2-2 3-4 7-8 0-0 0-0 1-1	Off 0 2 0 1 1 2 0 2 0 1 1	Def T 6 3 2 1 3 1 1 2 0 2	6 5 2 4 3 1 4 0 3	0 0 3 1 0 1 1	5 16 8 9 20 10 0	0 2 0 2 4 0 1	1 1 3 3 2 0 0	1 0 0 1 0 0 0	3 1 2 4 2 0 0	2: 3: 29 20 20 24 8
20 00 05 23 33 01 04 10 24	Player Thompson,Unique Alexander,Daisa Jones,Emari Primm,Crystal McKay,Janiah Benton,Robyn Jackson,Abigayle White,Kiyae' Howard,Erin Kelly,Natalie Team	9 9	FG-FGA 2-7 6-13 2-5 3-8 6-12 4-10 0-2 2-3 0-3 0-1	FG-FGA 0-0 1-5 2-3 0-0 1-2 2-4 0-0 0-0 0-2 0-0	1-2 3-3 2-2 3-4 7-8 0-0 0-0 1-1 0-0 0-0	Off 0 2 0 1 1 2 0 2 0 1 3	Def T 6 3 2 1 3 1 1 2 0 2	6 5 2 4 3 1 4 0 3 4	0 0 3 1 0 1 1 1 1 0	5 16 8 9 20 10 0 5 0	0 2 0 2 4 0 1 0 1	1 1 3 3 2 0 0 0 1 1	1 0 0 1 0 0 0 0	3 1 2 4 2 0 0 0	2: 3: 2: 2: 2: 2: 1: 1:
20 00 05 23 33 01 04 10 24 35	Player Thompson,Unique Alexander, Daisa Jones,Emari Primm,Crystal Benton,Robyn Jackson,Abigayle White,Kiyae' Howard,Erin Kelly,Natalie Team Totals	9 9 9	FG-FGA 2-7 6-13 2-5 3-8 6-12 4-10 0-2 2-3 0-3 0-1 25-64	FG-FGA 0-0 1-5 2-3 0-0 1-2 2-4 0-0 0-0 0-2 0-0	1-2 3-3 2-2 3-4 7-8 0-0 0-0 1-1 0-0 0-0	Off 0 2 0 1 1 2 0 2 0 1 3 1 2	Def 1 6 3 2 1 3 1 1 2 0 2	6 5 2 2 4 3 1 4 0 3 4 34	0 0 3 1 0 1 1 1 0 1	5 16 8 9 20 10 0 5 0	0 2 0 2 4 0 1 0 1	1 1 3 3 2 0 0 0 1 1	1 0 0 1 0 0 0 0 1 0	3 1 2 4 2 0 0 0	2: 3: 2: 2: 2: 2: 2: 1: 1: 1: 2: 2: 2: 2: 2: 2: 2: 2: 2: 2: 2: 2: 2:
20 00 05 23 33 01 04 10 24 35	Player Thompson,Unique Alexander,Daisa Jones,Emari Primm,Crystal McKay,Janiah Benton,Robyn Jackson,Abigayle White,Kiyae' Howard,Erin Kelly,Natalie Team	9 9 9	FG-FGA 2-7 6-13 2-5 3-8 6-12 4-10 0-2 2-3 0-3 0-1	FG-FGA 0-0 1-5 2-3 0-0 1-2 2-4 0-0 0-0 0-2 0-0	1-2 3-3 2-2 3-4 7-8 0-0 0-0 1-1 0-0 0-0	Off 0 2 0 1 1 2 0 2 0 1 3 1 2	Def T 6 3 2 1 3 1 1 2 0 2	6 5 2 2 4 3 1 4 0 3 4 34 34	0 0 3 1 0 1 1 1 1 0	5 16 8 9 20 10 0 5 0	0 2 0 2 4 0 1 0 1 0	1 1 3 3 2 0 0 0 1 1	1 0 0 1 0 0 0 0 0 1 0 0 3	3 3 1 2 4 2 0 0 0 0	23 31 29 20 24 8 12 10 200
20 00 05 23 33 01 04 10 24 35	Player Thompson, Unique Aberander, Dalsa Aberander, Dalsa Aberander, Dalsa Primmi, Crystal McKay, Janiah McKay, Ja	g g g g	FG-FGA 2-7 6-13 2-5 3-8 6-12 4-10 0-2 2-3 0-1 25-64 33.3% 40.0% 100.0% e, Carmes	FG-FGA 0-0 1-5 2-3 0-0 1-2 2-4 0-0 0-0 0-2 0-0 6-16 3rd: 6-17 2-3 6-8	1-2 3-3 2-2 3-4 7-8 0-0 0-0 1-1 0-0 0-0 17-20	Off 0 2 0 1 1 2 0 2 0 1 3 1 2	Def T 6 3 2 1 3 1 1 2 0 2 1 2 2 1	6 5 2 2 4 3 1 4 0 3 4 34 34	0 0 3 1 0 1 1 1 1 0 1	5 16 8 9 20 10 0 5 0	0 2 0 2 4 0 1 0 1 0	1 1 3 3 2 0 0 0 1 1 1	1 0 0 1 0 0 0 0 0 1 0 0 3	3 3 1 2 4 2 0 0 0 0	23 33 29 20 24 8 13 10 200 Deadb
20 00 05 23 33 01 04 10 24 35	Player Thompson, Unique Alexander, Daisa Jones, Ernari Jones, Ernari Jones, Ernari McKay, Janiah Benton, Robyn Benton, Robyn Jackson, Abigayle White, Kiyae' Howard, Erin Totals Team Totals 16 % 14 \$50.0% 20dd.	9 9 9 9 9 16-18 2-2 2-2 2-2	FG-FGA 2-7 6-13 2-5 3-8 6-12 4-10 0-2 2-3 0-3 0-1 25-64 33.3% 40.0% e, Carmes n-None.	FG-FGA 0-0 1-5 2-3 0-0 1-2 2-4 0-0 0-2 0-0 6-16 3rd: 6-17 2-3 6-8 n Portorre	1-2 3-3 2-2 3-4 7-8 0-0 0-0 1-1 0-0 0-0 17-20 17-20	Off 0 2 0 1 1 2 0 2 0 1 3 1 2	Def T 6 3 2 1 3 1 1 2 0 2 1 22 1 4-4	6 5 2 2 4 3 1 4 0 3 4 34 40 25 100	0 0 3 1 1 0 1 1 1 1 1 1 1 1 8 8 .0%	5 16 8 9 20 10 0 5 0 0	0 2 0 2 4 0 1 0 1 0 1 0 10 10	1 1 3 3 2 0 0 0 1 1 1 1 1 2 2 0 8 8 8 8 8 8 8 8 8 8 8 8 8 8 8 8 8	1 0 0 1 0 0 0 0 0 1 0 0 3 9.1%	3 3 1 2 4 2 0 0 0 0 15 ER	2: 3: 2: 2: 2: 2: 2: 4: 1: 1: 1: 1: 2: 2: 2: 2: 2: 2: 4: 1: 1: 1: 1: 1: 2: 2: 2: 2: 2: 2: 2: 2: 2: 2: 2: 2: 2:
20 00 05 23 33 01 04 10 24 35	Player Thompson,Unique Alexander, Daisa Jones, Ernari Prirmin, Crystal McKay, Janiah McKay McK	9 9 9 9 9	FG-FGA 2-7 6-13 2-5 3-8 6-12 4-10 0-2 2-3 0-3 0-1 25-64 33.3% 40.0% 100.0% e, Carmes n-None.	FG-FGA  0-0 1-5 2-3 0-0 1-2 2-4 0-0 0-2 0-0 6-16 3rd: 6-17 2-3 6-8 n Portorre	1-2 3-3 2-2 3-4 7-8 0-0 0-0 1-1 0-0 0-0 17-20 35.3% 66.7% 75.0%	Off 0 2 0 1 1 2 0 2 0 1 3 1 2	Def T 6 3 2 1 3 1 1 2 0 2 1 2 2 1	6 5 2 2 4 3 1 4 0 3 4 34 40 25 100	0 0 3 1 0 1 1 1 1 0 1 1 8	5 16 8 9 20 10 0 5 0 0	0 2 0 2 4 0 1 0 1 0 1 0 1 1 0	1 1 3 3 2 0 0 0 1 1 1 12	1 0 0 1 0 0 0 0 0 1 0 0 3 9.1%	3 3 1 2 4 2 0 0 0 0 15 R	Deadb

**AUBURN** -- The Auburn women's basketball team forced a season-high 29 turnovers and turned in their best defensive performance of the season in a 73-46 win over Samford Sunday afternoon at Auburn Arena.

The Tigers (8-1) improved to 5-0 at home and won their 12th straight home non-conference game, and did so in convincing fashion despite shooting below 40 percent for the first time this season.

Senior Janiah McKay scored a game-high 20 points, her second straight game with at least 20 in the scoring column. She also had a team-leading four steals and four assists. Daisa Alexander added 16 points, and Robyn Benton scored 10 off the bench. Unique Thompson was Auburn's leading rebounder with six.

The Tigers shot 39.1 percent, their lowest of the season, but limited Samford (3-8) to a 37-percent day and fewer scoring opportunities. Auburn also took advantage of several opportunities at the free-throw line, hitting 17-of-20 (85%) on the day. Auburn turned those 29 Samford turnovers into 30 points. Samford's 46 points were also the fewest allowed by Auburn this season; the Tigers held the Bulldogs to single-digit scoring in each of the first three quarters before a 22-point outburst by Samford in the fourth.

Auburn jumped out to a 9-0 lead, and Samford would pull no closer the rest of the game. The Tigers led 20-8 after one period and 36-17 at halftime after holding the Bulldogs, who rely heavily on the 3-point shot, to just one trey in the first half.

The Tigers led by as many as 32 in the third quarter and took a 56-24 lead to the final period. Samford found its shooting touch in the final 10 minutes, hitting five 3-pointers to cut the final margin to 27.

Natalie Armstrong had a double-double for Samford with 10 points and 16 rebounds. Shauntai Battle was the Bulldogs' leading scorer with 11.

Official Basketball Box Score -- Game Totals -- Final Statistics Auburn vs Elon 12/22/18 2 p.m. at Elon, N.C.

#### Game 10: Dec. 18, 2018 Auburn 84. Coastal Carolina 78 Myrtle Beach Convention Center Myrtle Beach, S.C. Carolinas Challenge

Au	burn 84 • 9-1													
		Total	3-Ptr			oun								
	Player	FG-FGA	FG-FGA	FT-FTA	Off	Def	Tot	PF	TP	Α	TO	Blk	Stl	Min
00	Daisa Alexander	1-4	1-2	0-0	0	0	0	0	3	2	2	0	0	11
05	Emari Jones	5-13	4-11	2-2	4	2	6	2	16	0	0	0	3	37
20	Unique Thompson		0-0	1-3	7	0	7	5	11	0	1	0	0	21
23	Crystal Primm	3-8	0-0	8-10	2	4	6	3	14	1	3	0	2	25
33	Janiah McKay	7-13	0-4	7-9	0	2	2	1	21	4	5	0	1	33
01	Robyn Benton	1-9	1-4	2-2	0	1	1	4	5	2	0	0	1	25
02	Brooke Moore	2-6	1-4	0-0	1	3	4	0	5	2	1	0	0	14
04	Abigayle Jackson	1-1	0-0	1-1	1	1	2	5	3	0	1	0	0	9
10	Kiyae' White	1-2	0-0	0-0	0	0	0	1	2	0	0	0	1	3
24	Erin Howard	2-4	0-2	0-0	1	3	4	2	4	0	0	0	0	14
35	Natalie Kelly	0-0	0-0	0-0	0	1	1	0	0	0	2	0	0	8
	Team				1	2	3							
	Totals - FG %: 7-20 35.0% 2nd: 7-17 3FG %: 2-6 33.3% 3-11 FT %: 1-1 100.0% 4-4	28-67 41.2% 27.3% 100.0%	7-27 3rd: 8-17 2-8 6-9	21-27 47.1% 25.0% 66.7%	17 4th:	6-13 0-2 10-1	36	5.2%	84 Gam	e: 28- 7-	27	0 41.8% 25.9% 77.8%	R	Deadt
	- FG %: 7-20 35.0% 2nd: 7-17 3FG %: 2-6 33.3% 3-11	41.2% 27.3% 100.0%	3rd: 8-17 2-8 6-9 3-Ptr	47.1% 25.0% 66.7%	4th:	6-13 0-2 10-1	36 46 3 76	5.2% 3.0% 5.9%		e: 28- 7-	67	41.8%		Deadb
	- FG %: 7-20 35.0% 2nd: 7-13 3FG %: 2-6 33.3% 3-13 FT %: 1-1 100.0% 4-4 astal Carolina 78 ● 7-2	41.2% 27.3% 100.0% Total FG-FGA	3rd: 8-17 2-8 6-9 3-Ptr FG-FGA	47.1% 25.0% 66.7%	4th: Ret Off	6-13 0-2 10-1	36 46 3 76 ds Tot	5.2% 3.0% 5.9% PF	Gam	e: 28- 7- 21-	67 27 27 TO	41.8% 25.9% 77.8%	Sti	Deadb tebour 3
Co	- FG %: 7-20 35.0% 2nd: 7-12 3FG %: 2-6 33.3% 3-11 FT %: 1-1 100.0% 4-4 astal Carolina 78 ● 7-2 Player BLANDING, Breelyn	41.2% 27.3% 100.0% Total FG-FGA 1-3	3rd: 8-17 2-8 6-9 3-Ptr FG-FGA 0-2	47.1% 25.0% 66.7% FT-FTA 2-3	Ret Off	6-13 0-2 10-1 soun Def	36 3 76 ds Tot 2	5.2% 1.0% 5.9% PF 0	Gam TP	e: 28- 7- 21-	67 27 27 TO	41.8% 25.9% 77.8% Blk	Sti 0	Deadb tebour 3
Co	- FG %: 7-20 35.0% 2nd: 7-17 3FG %: 26 33.3% 3-13 FT %: 1-1 100.0% 4-16 astal Carolina 78 ● 7-2 Player BLANDING, Breelyn CASH, Torrie	41.2% 27.3% 100.0% Total FG-FGA 1-3 0-5	3rd: 8-17 2-8 6-9 3-Ptr FG-FGA 0-2 0-3	47.1% 25.0% 66.7% FT-FTA 2-3 0-0	Ret Off 0	6-13 0-2 10-1 soun Def 2	36 3 76 ds Tot 2	5.2% 3.0% 5.9% PF 0 4	TP 4	e: 28- 7- 21- A 1	67 27 27 TO 4	41.8% 25.9% 77.8% Blk 0	Sti 0	Min 35
## 02 03 20	- FG %: 7-20 35.0% 2nd: 7-17 3FG %: 2-6 33.3% 2nd: 3-17 ff %: 1-1 10.00% 4nd	41.2% 27.3% 100.0% Total FG-FGA 1-3 0-5 1-1	3rd: 8-17 2-8 6-9 3-Ptr FG-FGA 0-2 0-3 0-0	47.1% 25.0% 66.7% FT-FTA 2-3 0-0 0-0	Ret Off 0 0 2	6-13 0-2 10-1 soun Def 2 1	36 3 76 ds Tot 2 1	PF 0 4 4	TP 4 0 2	e: 28- 7- 21- A 1 3	TO 4 4 3	41.8% 25.9% 77.8% Blk 0 0	Sti 0 0 1	Min 35
## 02 03 20	- FG %: 7-20 35.0% 2nd: 7-17 37G %: 246 33.3% 3-14 astal Carolina 78 • 7-2 Player BLANDING, Breelyn CASH, Torrie CASH, Torrie CAMP, Janae ROCHE, Catilin	41.2% 27.3% 100.0% Total FG-FGA 1-3 0-5 1-1 10-24	3rd: 8-17 2-8 6-9 3-Ptr FG-FGA 0-2 0-3 0-0 5-16	47.1% 25.0% 66.7% FT-FTA 2-3 0-0 0-0 1-2	Ret Off 0 0 2 2	6-13 0-2 10-1 soun Def 2 1 3	36 3 76 ds Tot 2 1 5	PF 0 4 4 4	TP 4 0 2 26	A 1 3 0 0	TO 4 3 0	81.8% 25.9% 77.8% Blk 0 0 0	Stl 0 0 1 0	Min 35
## 02 03 20 23 30	-FG %: 7-20 55.0% 2nd: 7-17 3FG %: 7-20 35.0% 3-11 3FG %: 2-6 33.3% 3-11 3FG %: 2-6 33.3% 3-11 3FG %: 3-6 33.3% 3-11 3FG %: 7-20 Player BLANDING, Breelyn CASH, Torrie CASH, Torrie CAMP, Janae ROCHE, Caltlin HAMILTON, Naheria	41.2% 27.3% 100.0% Total FG-FGA 1-3 0-5 1-1 10-24 6-8	3rd: 8-17 2-8 6-9 3-Ptr FG-FGA 0-2 0-3 0-0 5-16 0-0	47.1% 25.0% 66.7% FT-FTA 2-3 0-0 0-0 1-2 5-6	Ret Off 0 0 2 2 7	6-13 0-2 10-1 0oun Def 2 1 3 1	36 3 76 ds Tot 2 1 5 3 14	PF 0 4 4 4	TP 4 0 2 26 17	A 1 3 0 0 0	TO 4 4 3 0	81.8% 25.9% 77.8% Blk 0 0 0 0	Sti 0 0 1 0 0 0	Min 35 25 34 34
02 03 20 23 30 01	- FG %: 7-20 35.0% 2nd: 7-17 37G %: 2-6 33.3% 3-11 7FG %: 2-6 33.3% 3-11 7FG %: 2-7 2nd: 7-12 8LANDING, Breelyn CASH, Torrie CAMP, Janae ROCHE, Caitlin HAMILTON, Naheria VISONE, Mery	41.2% 27.3% 100.0% Total FG-FGA 1-3 0-5 1-1 10-24 6-8 1-1	3rd: 8-17 2-8 6-9 3-Ptr FG-FGA 0-2 0-3 0-0 5-16 0-0 0-0	47.1% 25.0% 66.7% FT-FTA 2-3 0-0 0-0 1-2 5-6 0-0	8et Off 0 0 2 2 7 0	6-13 0-2 10-1 0oun Def 2 1 3 1 7	36 ds Tot 2 1 5 3 14 1	PF 0 4 4 4 4 0	TP 4 0 2 26 17 2	A 1 3 0 0 0 1	TO 4 4 3 0 1 1	81.8% 25.9% 77.8% Blk 0 0 0 0	Stl 0 0 1 0 0 0 0	Mir 35 25 23 34 34
02 03 20 23 30 01 04	- 160 to 2.200 35.0% 2015 2015 2015 2015 2015 2015 2015 2015	41.2% 27.3% 100.0% Total FG-FGA 1-3 0-5 1-1 10-24 6-8 1-1 0-3	3-d: 8-17 2-8 6-9 3-Ptr FG-FGA 0-2 0-3 0-0 5-16 0-0 0-0	47.1% 25.0% 66.7% FT-FTA 2-3 0-0 0-0 1-2 5-6 0-0 2-2	Ret Off 0 0 2 2 7 0	6-13 0-2 10-1 soun Def 2 1 3 1 7	36 ds Tot 2 1 5 3 14 1 1	PF 0 4 4 4 4 0 0	TP 4 0 2 26 17 2 2	A 1 3 0 0 0 1 0	TO 4 4 3 0 1 1 2	81k 0 0 0 0 0 0	Stl 0 0 1 0 0 0 0 0 0	Mir 35 25 23 34
02 03 20 23 30 01 04		41.2% 27.3% 100.0% Total FG-FGA 1-3 0-5 1-1 10-24 6-8 1-1 0-3 0-0	3rd: 8-17 2-8 6-9 3-Ptr FG-FGA 0-2 0-3 0-0 5-16 0-0 0-0 0-2 0-2	47.1% 25.0% 66.7% FT-FTA 2-3 0-0 0-0 1-2 5-6 0-0 2-2 0-0	Ret Off 0 0 2 2 7 0 0	6-13 0-2 10-1 soun Def 2 1 3 1 7 1	36 ds Tot 2 1 5 3 14 1 1 0	PF 0 4 4 4 4 0 0 0 0	TP 4 0 2 26 17 2 2 0	A 1 3 0 0 0 1 0 0	TO 4 4 4 3 0 1 1 2 2 2	81k 0 0 0 0 0 0 0	Stl 0 0 1 0 0 0 0 0 0 0	Mir 35 25 23 34 34
02 03 20 23 30 01 04 14	1-65 to 2-200 35-69 to 2-61 2-12	41.2% 27.3% 100.0% Total FG-FGA 1-3 0-5 1-1 10-24 6-8 1-1 0-3 0-0 8-12	3rd: 8-17 2-8 6-9 3-Ptr FG-FGA 0-2 0-3 0-0 5-16 0-0 0-0 0-2 0-0 0-1	47.1% 25.0% 66.7% FT-FTA 2-3 0-0 0-0 1-2 5-6 0-0 2-2 0-0 9-13	Ret Off 0 0 2 2 7 0 0 0	6-13 0-2 10-1 soun Def 2 1 3 1 7 1 1 0 3	36 ds Tot 2 1 5 3 14 1 1 0 7	PF 0 4 4 4 4 0 0 0 4 4	TP 4 0 2 26 17 2 2 0 25	A 1 3 0 0 0 1 0 5	TO 4 4 3 0 1 1 2 2 5	#1.8% 25.9% 777.8% Blk 0 0 0 0 0 0 0	Stil 0 0 0 0 0 0 5	Mir 35 25 23 34 34
02 03 20 23 30 01 04 14 15 21	160 to 3	41.2% 27.3% 100.0% Total FG-FGA 1-3 0-5 1-1 10-24 6-8 1-1 0-3 0-0 8-12 0-1	3rd: 8-17 2-8 6-9 3-Ptr FG-FGA 0-2 0-3 0-0 5-16 0-0 0-0 0-2 0-0 0-1	47.1% 25.0% 66.7% ET-FTA 2-3 0-0 0-0 1-2 5-6 0-0 2-2 0-0 9-13 0-0	Ret Off 0 0 2 2 7 0 0 0 4	6-13 0-2 10-1 soun Def 2 1 3 1 7 1 1 0 3 2	36 ds Tot 2 1 1 1 0 7 7 2	PF 0 4 4 4 4 4 0 0 0 4 0 0 0 4	TP 4 0 2 26 17 2 2 0 25 0	A 1 3 0 0 0 1 0 0 5 0	TO 4 4 3 0 1 1 2 2 5 0	#1.8% 25.9% 77.8% Blk 0 0 0 0 0 0 0 0 0	Stil 0 0 0 0 0 0 0 5 1	Mirr 35 25 23 34 5 5 24 6 6
02 03 20 23 30 01 04 14 15 21 40	10	41.2% 27.3% 100.0% Total FG-FGA 1-3 0-5 1-1 10-24 6-8 1-1 0-3 0-0 8-12 0-1 0-0	3rd: 8-17 2-8 6-9 3-Ptr FG-FGA 0-2 0-3 0-0 5-16 0-0 0-2 0-0 0-2 0-1 0-1	47.1% 25.0% 66.7% 66.7% 66.7% 66.7% 66.7% 66.7% 66.7% 66.7% 66.7% 66.7% 66.7% 66.7% 66.7% 66.7% 66.7% 66.7% 66.7% 66.7% 66.7% 66.7% 66.7% 66.7% 66.7% 66.7% 66.7% 66.7% 66.7% 66.7% 66.7% 66.7% 66.7% 66.7% 66.7% 66.7% 66.7% 66.7% 66.7% 66.7% 66.7% 66.7% 66.7% 66.7% 66.7% 66.7% 66.7% 66.7% 66.7% 66.7% 66.7% 66.7% 66.7% 66.7% 66.7% 66.7% 66.7% 66.7% 66.7% 66.7% 66.7% 66.7% 66.7% 66.7% 66.7% 66.7% 66.7% 66.7% 66.7% 66.7% 66.7% 66.7% 66.7% 66.7% 66.7% 66.7% 66.7% 66.7% 66.7% 66.7% 66.7% 66.7% 66.7% 66.7% 66.7% 66.7% 66.7% 66.7% 66.7% 66.7% 66.7% 66.7% 66.7% 66.7% 66.7% 66.7% 66.7% 66.7% 66.7% 66.7% 66.7% 66.7% 66.7% 66.7% 66.7% 66.7% 66.7% 66.7% 66.7% 66.7% 66.7% 66.7% 66.7% 66.7% 66.7% 66.7% 66.7% 66.7% 66.7% 66.7% 66.7% 66.7% 66.7% 66.7% 66.7% 66.7% 66.7% 66.7% 66.7% 66.7% 66.7% 66.7% 66.7% 66.7% 66.7% 66.7% 66.7% 66.7% 66.7% 66.7% 66.7% 66.7% 66.7% 66.7% 66.7% 66.7% 66.7% 66.7% 66.7% 66.7% 66.7% 66.7% 66.7% 66.7% 66.7% 66.7% 66.7% 66.7% 66.7% 66.7% 66.7% 66.7% 66.7% 66.7% 66.7% 66.7% 66.7% 66.7% 66.7% 66.7% 66.7% 66.7% 66.7% 66.7% 66.7% 66.7% 66.7% 66.7% 66.7% 66.7% 66.7% 66.7% 66.7% 66.7% 66.7% 66.7% 66.7% 66.7% 66.7% 66.7% 66.7% 66.7% 66.7% 66.7% 66.7% 66.7% 66.7% 66.7% 66.7% 66.7% 66.7% 66.7% 66.7% 66.7% 66.7% 66.7% 66.7% 66.7% 66.7% 66.7% 66.7% 66.7% 66.7% 66.7% 66.7% 66.7% 66.7% 66.7% 66.7% 66.7% 66.7% 66.7% 66.7% 66.7% 66.7% 66.7% 66.7% 66.7% 66.7% 66.7% 66.7% 66.7% 66.7% 66.7% 66.7% 66.7% 66.7% 66.7% 66.7% 66.7% 66.7% 66.7% 66.7% 66.7% 66.7% 66.7% 66.7% 66.7% 66.7% 66.7% 66.7% 66.7% 66.7% 66.7% 66.7% 66.7% 66.7% 66.7% 66.7% 66.7% 66.7% 66.7% 66.7% 66.7% 66.7% 66.7% 66.7% 66.7% 66.7% 66.7% 66.7% 66.7% 66.7% 66.7% 66.7% 66.7% 66.7% 66.7% 66.7% 66.7% 66.7% 66.7% 66.7% 66.7% 66.7% 66.7% 66.7% 66.7% 66.7% 66.7% 66.7% 66.7% 66.7% 66.7% 66.7% 66.7% 66.7% 66.7% 66.7% 66.7% 66.7% 66.7% 66.7% 66.7% 66.7% 66.7% 66.7% 66.7% 66.7% 66.7% 66.7% 66.7% 66.7% 66.7% 66.7% 66.7% 66.7% 66.7% 66.7% 66.7% 66.7% 66.7% 66.7% 66.7% 66.7% 66.7% 66.7% 66.7% 66.7% 66.7% 66.7% 66.7% 66.7% 66.7% 66.7% 66.7% 66.7% 66.7% 66.7% 66.7% 66.7%	Ret Off 0 0 2 2 7 0 0 0 4 0 0 0	0-13 0-2 10-1 00un Def 2 1 3 1 7 1 1 0 3 2 0	36 ds Tot 2 1 1 5 3 14 1 1 0 7 2 0	PF 0 4 4 4 4 0 0 0 4 0 2	TP 4 0 2 26 17 2 2 0 0 25 0 0	A 1 3 0 0 0 1 0 0 5 0 0 0	TO 4 4 3 0 1 1 2 2 5 0 0 0	Blk 0 0 0 0 0 0 0 0 0 0 0 0 0 0 0 0 0 0 0	Stil 0 0 0 0 0 0 0 5 1 0 0	Mir 35 25 23 34 34 5 5 24 6 6 2 24
02 03 20 23 30 01 04 14 15 21	. 10 May 20 May 200 Jan 200 Ja	41.2% 27.3% 100.0% Total FG-FGA 1-3 0-5 1-1 10-24 6-8 1-1 0-3 0-0 8-12 0-1	3rd: 8-17 2-8 6-9 3-Ptr FG-FGA 0-2 0-3 0-0 5-16 0-0 0-0 0-2 0-0 0-1	47.1% 25.0% 66.7% ET-FTA 2-3 0-0 0-0 1-2 5-6 0-0 2-2 0-0 9-13 0-0	Reb Off 0 0 0 2 2 7 0 0 0 4 0 0 0 0	6-13 0-2 10-1 soun Def 2 1 3 1 7 1 1 0 3 2 0	36 ds Tot 2 1 1 5 3 14 1 1 0 7 2 0 1 1	PF 0 4 4 4 4 4 0 0 0 4 0 0 0 4	TP 4 0 2 26 17 2 2 0 25 0	A 1 3 0 0 0 1 0 0 5 0	TO 4 4 3 0 1 1 2 2 5 0	#1.8% 25.9% 77.8% Blk 0 0 0 0 0 0 0 0 0	Stil 0 0 0 0 0 0 0 5 1	Deadb tebour 3
02 03 20 23 30 01 04 14 15 21 40	10	41.2% 27.3% 100.0% Total FG-FGA 1-3 0-5 1-1 10-24 6-8 1-1 0-3 0-0 8-12 0-1 0-0	3rd: 8-17 2-8 6-9 3-Ptr FG-FGA 0-2 0-3 0-0 5-16 0-0 0-2 0-0 0-2 0-1 0-1	47.1% 25.0% 66.7% 66.7% 66.7% 66.7% 66.7% 66.7% 66.7% 66.7% 66.7% 66.7% 66.7% 66.7% 66.7% 66.7% 66.7% 66.7% 66.7% 66.7% 66.7% 66.7% 66.7% 66.7% 66.7% 66.7% 66.7% 66.7% 66.7% 66.7% 66.7% 66.7% 66.7% 66.7% 66.7% 66.7% 66.7% 66.7% 66.7% 66.7% 66.7% 66.7% 66.7% 66.7% 66.7% 66.7% 66.7% 66.7% 66.7% 66.7% 66.7% 66.7% 66.7% 66.7% 66.7% 66.7% 66.7% 66.7% 66.7% 66.7% 66.7% 66.7% 66.7% 66.7% 66.7% 66.7% 66.7% 66.7% 66.7% 66.7% 66.7% 66.7% 66.7% 66.7% 66.7% 66.7% 66.7% 66.7% 66.7% 66.7% 66.7% 66.7% 66.7% 66.7% 66.7% 66.7% 66.7% 66.7% 66.7% 66.7% 66.7% 66.7% 66.7% 66.7% 66.7% 66.7% 66.7% 66.7% 66.7% 66.7% 66.7% 66.7% 66.7% 66.7% 66.7% 66.7% 66.7% 66.7% 66.7% 66.7% 66.7% 66.7% 66.7% 66.7% 66.7% 66.7% 66.7% 66.7% 66.7% 66.7% 66.7% 66.7% 66.7% 66.7% 66.7% 66.7% 66.7% 66.7% 66.7% 66.7% 66.7% 66.7% 66.7% 66.7% 66.7% 66.7% 66.7% 66.7% 66.7% 66.7% 66.7% 66.7% 66.7% 66.7% 66.7% 66.7% 66.7% 66.7% 66.7% 66.7% 66.7% 66.7% 66.7% 66.7% 66.7% 66.7% 66.7% 66.7% 66.7% 66.7% 66.7% 66.7% 66.7% 66.7% 66.7% 66.7% 66.7% 66.7% 66.7% 66.7% 66.7% 66.7% 66.7% 66.7% 66.7% 66.7% 66.7% 66.7% 66.7% 66.7% 66.7% 66.7% 66.7% 66.7% 66.7% 66.7% 66.7% 66.7% 66.7% 66.7% 66.7% 66.7% 66.7% 66.7% 66.7% 66.7% 66.7% 66.7% 66.7% 66.7% 66.7% 66.7% 66.7% 66.7% 66.7% 66.7% 66.7% 66.7% 66.7% 66.7% 66.7% 66.7% 66.7% 66.7% 66.7% 66.7% 66.7% 66.7% 66.7% 66.7% 66.7% 66.7% 66.7% 66.7% 66.7% 66.7% 66.7% 66.7% 66.7% 66.7% 66.7% 66.7% 66.7% 66.7% 66.7% 66.7% 66.7% 66.7% 66.7% 66.7% 66.7% 66.7% 66.7% 66.7% 66.7% 66.7% 66.7% 66.7% 66.7% 66.7% 66.7% 66.7% 66.7% 66.7% 66.7% 66.7% 66.7% 66.7% 66.7% 66.7% 66.7% 66.7% 66.7% 66.7% 66.7% 66.7% 66.7% 66.7% 66.7% 66.7% 66.7% 66.7% 66.7% 66.7% 66.7% 66.7% 66.7% 66.7% 66.7% 66.7% 66.7% 66.7% 66.7% 66.7% 66.7% 66.7% 66.7% 66.7% 66.7% 66.7% 66.7% 66.7% 66.7% 66.7% 66.7% 66.7% 66.7% 66.7% 66.7% 66.7% 66.7% 66.7% 66.7% 66.7% 66.7% 66.7% 66.7% 66.7% 66.7% 66.7% 66.7% 66.7% 66.7% 66.7% 66.7% 66.7% 66.7% 66.7% 66.7% 66.7% 66.7% 66.7% 66.7% 66.7% 66.7% 66.7% 66.7% 66.7% 66.7% 66.7% 66.7% 66.7% 66.7% 66.7% 66.7% 66.7% 66.7% 66.7% 66.7% 66.7% 66.7%	Reb Off 0 0 2 2 7 0 0 0 4 0 0 0 1	0-13 0-2 10-1 00un Def 2 1 3 1 7 1 1 0 3 2 0	36 ds Tot 2 1 1 5 3 14 1 1 0 7 2 0	PF 0 4 4 4 4 0 0 0 4 1 0 2 1	TP 4 0 2 26 17 2 0 0 25 0 0 0	A 1 3 0 0 0 1 0 0 5 0 0 0	TO 4 4 3 0 1 1 2 2 5 0 0 1 1	Blk 0 0 0 0 0 0 0 0 0 0 0 0 0 0 0 0 0 0 0	Stil 0 0 0 0 0 0 0 5 1 0 0	Min 35 25 23 34 34 6
02 03 20 23 30 01 04 14 15 21 40 54	16% J. 20 36.9% 200 51.9% 200 51.9% 12.0% 200 51.9% 200 51.9% 200 51.9% 200 51.9% 200 51.9% 200 51.9% 200 51.9% 200 51.9% 200 51.9% 200 51.9% 200 51.9% 200 51.9% 200 51.9% 200 51.9% 200 51.9% 200 51.9% 200 51.9% 200 51.9% 200 51.9% 200 51.9% 200 51.9% 200 51.9% 200 51.9% 200 51.9% 200 51.9% 200 51.9% 200 51.9% 200 51.9% 200 51.9% 200 51.9% 200 51.9% 200 51.9% 200 51.9% 200 51.9% 200 51.9% 200 51.9% 200 51.9% 200 51.9% 200 51.9% 200 51.9% 200 51.9% 200 51.9% 200 51.9% 200 51.9% 200 51.9% 200 51.9% 200 51.9% 200 51.9% 200 51.9% 200 51.9% 200 51.9% 200 51.9% 200 51.9% 200 51.9% 200 51.9% 200 51.9% 200 51.9% 200 51.9% 200 51.9% 200 51.9% 200 51.9% 200 51.9% 200 51.9% 200 51.9% 200 51.9% 200 51.9% 200 51.9% 200 51.9% 200 51.9% 200 51.9% 200 51.9% 200 51.9% 200 51.9% 200 51.9% 200 51.9% 200 51.9% 200 51.9% 200 51.9% 200 51.9% 200 51.9% 200 51.9% 200 51.9% 200 51.9% 200 51.9% 200 51.9% 200 51.9% 200 51.9% 200 51.9% 200 51.9% 200 51.9% 200 51.9% 200 51.9% 200 51.9% 200 51.9% 200 51.9% 200 51.9% 200 51.9% 200 51.9% 200 51.9% 200 51.9% 200 51.9% 200 51.9% 200 51.9% 200 51.9% 200 51.9% 200 51.9% 200 51.9% 200 51.9% 200 51.9% 200 51.9% 200 51.9% 200 51.9% 200 51.9% 200 51.9% 200 51.9% 200 51.9% 200 51.9% 200 51.9% 200 51.9% 200 51.9% 200 51.9% 200 51.9% 200 51.9% 200 51.9% 200 51.9% 200 51.9% 200 51.9% 200 51.9% 200 51.9% 200 51.9% 200 51.9% 200 51.9% 200 51.9% 200 51.9% 200 51.9% 200 51.9% 200 51.9% 200 51.9% 200 51.9% 200 51.9% 200 51.9% 200 51.9% 200 51.9% 200 51.9% 200 51.9% 200 51.9% 200 51.9% 200 51.9% 200 51.9% 200 51.9% 200 51.9% 200 51.9% 200 51.9% 200 51.9% 200 51.9% 200 51.9% 200 51.9% 200 51.9% 200 51.9% 200 51.9% 200 51.9% 200 51.9% 200 51.9% 200 51.9% 200 51.9% 200 51.9% 200 51.9% 200 51.9% 200 51.9% 200 51.9% 200 51.9% 200 51.9% 200 51.9% 200 51.9% 200 51.9% 200 51.9% 200 51.9% 200 51.9% 200 51.9% 200 51.9% 200 51.9% 200 51.9% 200 51.9% 200 51.9% 200 51.9% 200 51.9% 200 51.9% 200 51.9% 200 51.9% 200 51.9% 200 51.9% 200 51.9% 200 51.9% 200 51.9% 200 51.9% 200 51.9% 200 51.9% 200 51.9% 200 51.9% 200 51.9% 200	41.2% 27.3% 100.0% Total FG-FGA 1-3 0-5 1-1 10-24 6-8 1-1 0-0 8-12 0-1 0-0 0-1	3rd: 8-17 2-8 6-9  3-Ptr FG-FGA 0-2 0-3 0-0 5-16 0-0 0-0 0-2 0-0 0-1 0-1 0-0 0-0	47.1% 25.0% 66.7% 66.7% 67.7% FT-FTA 2-3 0-0 0-0 1-2 5-6 0-0 2-2 0-0 9-13 0-0 0-0 0-0 19-26	Ret Off 0 0 2 2 7 0 0 0 4 0 0 0 1 1 16	6-13 0-2 10-1 soun Def 2 1 3 1 7 1 1 0 3 2 0	36 ds Tot 2 1 5 3 14 1 1 0 7 2 0 1 4 4 41	PF 0 4 4 4 4 0 0 0 4 1 0 2 1	TP 4 0 0 2 26 17 2 2 0 0 0 0 78	A 1 3 0 0 0 1 0 0 0 0 0 0 0 0 0 0 0 0 0 0	TO 4 4 4 3 0 1 1 2 2 5 0 0 1 1 23 59	#1.8% 25.9% 0 0 0 0 0 0 0 0 0 0 0 0 1	Stil 0 0 0 0 0 0 0 0 0 0 0 0 0 0 0 0 0 0 0	Min 35 25 23 34 34 6

MYRTLE BEACH, S.C. -- The Auburn women's basketball team overcame foul trouble and a hot-shooting Coastal Carolina team to earn an 84-78 win Tuesday night in the Carolinas Challenge at the Myrtle Beach Convention Center.

Score by periods

Last FG - AU 4th-02:50, CCU 4th-00:17. Largest lead - AU by 8 4th-02:32, CCU by 7 2nd-05:34. AU led for 16:50, CCU led for 20:33. Game was tied for 02:30.

The Tigers (9-1) extended their winning streak to six games, but it was not without anxious moments as Auburn lost two post players to fouls in the fourth quarter and had to overcome the Chanticleers (7-2), who hovered near 50-percent shooting most of the night and had two players score 25-plus.

Janiah McKay led Auburn for the third straight game with 21 points, scoring 15 in the first half and salting the game away in the fourth quarter at the free-throw line. Emari Jones had 16 points, knocking down four 3-pointers, and Crystal Primm had a 14-point night, all coming in the second half.

The Tigers trailed at the half for the first time this season as CCU took a 39-38 lead to the break. The lead changed hands 10 times in a first half that saw Auburn attempt 17 3-pointers while Coastal drove to the basket, drew fouls, and made a living at the free-throw line (13of-16). McKay and Jones combined for 26 of Auburn's 38 points in the half while Thompson, Primm, Jackson and Benton dealt with foul trouble.

The lead changed hands seven more times in the second half with Coastal extending its lead to as many as seven points at 46-39 with 7:51 to play in the third quarter. But the Tigers kept chipping away, and a steal and fast-break layup by Emari Jones just before the buzzer gave Auburn a 62-61 lead after three periods.

Coastal hit a 3-pointer to move back ahead with 8:00 to play, but a layup from Primm and a pair of free throws from Robyn Benton gave the Tigers a 66-64 lead; Auburn would never trail again. With both teams in the bonus and multiple players dealing with foul trouble - Auburn had two players foul out, and Coastal had five players with four fouls when the game ended - free throws were at a premium. Auburn made 10-of-13 attempts in the final period while Coastal was just 4-of-8.

#### Game 11: Dec. 20, 2018 Auburn 86, North Carolina 81 (OT) **Myrtle Beach Convention Center** Myrtle Beach, S.C. **Carolinas Challenge**

Au	burn 86 • 10-1														
			Total	3-Ptr		Reb	oun	ds							
	Player		FG-FGA	FG-FGA	FT-FTA	Off	Def '	Tot	PF	TP	Α	TO	Blk	Stl	Min
00	Daisa Alexander	*	3-12	0-3	0-0	1	4	5	2	6	1	4	0	4	31
15	Emari Jones	*	3-12	1-8	0-0	3	0	3	0	7	1	2	1	2	38
0	Unique Thompson		10-18	0-0	1-3	11	7	18	2	21	1	1	1	3	43
13	Crystal Primm	*	9-12	0-0	0-0	4	2	6	2	18	0	4	1	4	30
33	Janiah McKay		5-18	1-4	10-13	1	3	4	3	21	4	2	0	4	37
01	Robyn Benton		1-5	0-1	0-0	0	0	0	2	2	1	0	0	1	11
12	Brooke Moore		2-5	2-4	0-0	0	0	0	0	6	0	0	0	0	8
3	Erica Sanders		0-0	0-0	2-2	1	2	3	4	2	0	1	0	0	11
04	Abigayle Jackson		0-1	0-0	0-0	0	0	0	2	0	0	1	0	0	2
24	Erin Howard		1-2	1-2	0-0	0	1	1	0	3	0	0	0	2	14
	Team					4	2	6							
	Totals		34-85	5-22	13-18	25	21	46	17	86	8	15	3	20	225
1st	- FG %: 8-21 38.1% 2nd: 3FG %: 2-6 33.3% FT %: 0-0 0.0%	1-5	30.0%	3rd: 6-17 1-7	14.3%	4th:	9-14 1-3		1.3%	Gam	e: 34-1 5-2		0.0%		Deadba eboun
		3-5	60.0%	0-0	0.0%		3-4	75	5.0%		13-	18 7	2.2%		2,1
No	rth Carolina 81 • 8-				0.0%				5.0%		13-	18 7			2,1
	orth Carolina 81 • 8-		Total	3-Ptr			oun	ds .			13-	18 7	2.2%		
,,	orth Carolina 81 • 8-9	5	Total FG-FGA	3-Ptr FG-FGA	FT-FTA	Off	ouni Def	ds Tot	PF	TP	13-	18 7 TO	2.2% Blk	Stl	Min
## 00	Player BENNETT, Shayla	5	Total FG-FGA 7-12	3-Ptr FG-FGA 2-6	FT-FTA 3-3	Off 0	ouni Def	ds Tot	PF 2	19	13- A 8	TO 8	2.2% Blk 0	1	Min 43
00	Player BENNETT, Shayla KOENEN, Taylor		Total FG-FGA 7-12 6-11	3-Ptr FG-FGA 2-6 1-3	FT-FTA 3-3 0-0	Off 0 3	Def 3	ds Tot 3	PF 2 3	19 13	A 8 2	TO 8 6	2.2% Blk 0 1	1 2	Min 43 45
## 00 01 04	Player BENNETT, Shayla KOENEN, Taylor JONES, Jocelyn	•	Total FG-FGA 7-12 6-11 0-2	3-Ptr FG-FGA 2-6 1-3 0-0	FT-FTA 3-3 0-0 0-0	Off 0 3 1	Def 3	fot 3 6 4	PF 2 3 2	19 13 0	A 8 2 1	TO 8 6 2	Blk 0 1	1 2 0	Min 43 45 16
00 01 04 05	Player BENNETT, Shayla KOENEN, Taylor JONES, Jocelyn WATTS, Stephanie	•	Total FG-FGA 7-12 6-11 0-2 6-13	3-Ptr FG-FGA 2-6 1-3 0-0 4-9	FT-FTA 3-3 0-0 0-0 0-0	Off 0 3 1 2	Def 3 3 3 3	Tot 3 6 4 9	PF 2 3 2 4	19 13 0 16	A 8 2 1 3	TO 8 6 2 5	2.2% Blk 0 1 0	1 2 0 2	Min 43 45 16 45
00 01 04 05	Player BENNETT, Shayla KOENEN, Taylor JONES, Jocelyn WATTS, Stephanie BAILEY, Janelle	•	Total FG-FGA 7-12 6-11 0-2 6-13 4-7	3-Ptr FG-FGA 2-6 1-3 0-0 4-9 0-1	FT-FTA 3-3 0-0 0-0 0-0 0-0	Off 0 3 1 2 2	Def 3 3 3 3 7 2	ds Tot 3 6 4 9	PF 2 3 2 4 5	19 13 0 16 8	A 8 2 1 3 0	TO 8 6 2 5 0	Blk 0 1 0 1	1 2 0 2	Min 43 45 16 45 23
00 01 04 05 44	Player BENNETT, Shayla KOENEN, Taylor JONES, Jocelyn WATTS, Stephanie BAILEY, Janelle CHURCH, Leah	•	Total FG-FGA 7-12 6-11 0-2 6-13 4-7 1-2	3-Ptr FG-FGA 2-6 1-3 0-0 4-9 0-1 1-2	FT-FTA 3-3 0-0 0-0 0-0 0-0 0-0 2-2	Off 0 3 1 2 2	3 3 3 7 2	ds Tot 3 6 4 9 4	PF 2 3 2 4 5 3	19 13 0 16 8 5	A 8 2 1 3 0 2	TO 8 6 2 5 0 1	2.2% Blk 0 1 0 1 1	1 2 0 2 0	Min 43 45 16 45 23 18
00 01 04 05 44 20	Player BENNETT, Shayla KOENEN, Taylor JONES, Jocelyn WATTS, Stephanie BAILEY, Janelle CHURCH, Leah KEA, Paris	•	Total FG-FGA 7-12 6-11 0-2 6-13 4-7 1-2 6-12	3-Ptr FG-FGA 2-6 1-3 0-0 4-9 0-1 1-2 1-5	5T-FTA 3-3 0-0 0-0 0-0 0-0 2-2 3-4	Off 0 3 1 2 2 0 0	3 3 3 7 2 0 4	ds Tot 3 6 4 9 4 0 4	PF 2 3 2 4 5 3 0	19 13 0 16 8 5 16	A 8 2 1 3 0 2 4	TO 8 6 2 5 0 1 3	Blk 0 1 0 1 1 0 0	1 2 0 2 0 0 2	Min 43 45 16 45 23 18 25
00 01 04 05 14 20	Player BENNETT, Shayla KOENEN, Taylor JONES, Jocelyn WATTS, Stephanie BAILEY, Janelle CHURCH, Leah KEA, Paris MURRAY, Jaelynn	•	Total FG-FGA 7-12 6-11 0-2 6-13 4-7 1-2	3-Ptr FG-FGA 2-6 1-3 0-0 4-9 0-1 1-2	FT-FTA 3-3 0-0 0-0 0-0 0-0 0-0 2-2	Off 0 3 1 2 2 0 0	Def 3 3 3 7 2 0 4	ds Tot 3 6 4 9 4 0 4	PF 2 3 2 4 5 3	19 13 0 16 8 5	A 8 2 1 3 0 2	TO 8 6 2 5 0 1	2.2% Blk 0 1 0 1 1	1 2 0 2 0	Min 43 45 16 45 23 18
00 01 04 05 44 20	Player BENNETT, Shayla KOENEN, Taylor JONES, Jocelyn WATTS, Stephanie BAILEY, Janelle CHURCH, Leah KEA, Paris	•	Total FG-FGA 7-12 6-11 0-2 6-13 4-7 1-2 6-12	3-Ptr FG-FGA 2-6 1-3 0-0 4-9 0-1 1-2 1-5	5T-FTA 3-3 0-0 0-0 0-0 0-0 2-2 3-4	Off 0 3 1 2 2 0 0	Def 3 3 3 7 2 0 4 4 3	3 6 4 9 4 0 4 6	PF 2 3 2 4 5 3 0	19 13 0 16 8 5 16	A 8 2 1 3 0 2 4	TO 8 6 2 5 0 1 3	Blk 0 1 0 1 1 0 0	1 2 0 2 0 0 2	Min 43 45 16 45 23 18 25
88 000 001 004 005 44 220 222 330	Player BENNETT, Shayla KOENEN, Taylor JONES, Joceline BAILEY, Janelle CHURCH, Leah KEA, Paris MURRAY, Jaelynn Team Totals	•	Total FG-FGA 7-12 6-11 0-2 6-13 4-7 1-2 6-12 2-3	3-Ptr FG-FGA 2-6 1-3 0-0 4-9 0-1 1-2 1-5 0-0	FT-FTA 3-3 0-0 0-0 0-0 0-0 2-2 3-4 0-0 8-9	Off 0 3 1 2 2 0 0 0 3 11	Def 3 3 3 7 2 0 4 4 3	3 6 4 9 4 4 6 40	PF 2 3 2 4 5 3 0 1	19 13 0 16 8 5 16 4	A 8 2 1 3 0 2 4 0	TO 8 6 2 5 0 1 3 2 27	2.2% Blk 0 1 0 1 1 0 0	1 2 0 2 0 0 2 0	Min 43 45 16 45 23 18 25 10
000 001 004 005 44 20 22 30 1st	Player BENNETT, Shayla BENNETT, Shayla KOENEN, Taylor JONES, Jocelyn WATTS, Stephanie BAILEY, Janelle CHURCH, Leah KEA, Paris MURRAY, Jaelynn Team Totals  150 48 1-15 65 50 50 206.	4-10 0-2 0-0	Total FG-FGA 7-12 6-11 0-2 6-13 4-7 1-2 6-12 2-3 32-62	3-Ptr FG-FGA 2-6 1-3 0-0 4-9 0-1 1-2 1-5 0-0 9-26 3rd: 7-14 2-6 1-1	FT-FTA 3-3 0-0 0-0 0-0 0-0 2-2 3-4 0-0 8-9	Off 0 3 1 2 2 0 0 0 3 11	3 3 3 7 2 0 4 4 3 29	3 6 4 9 4 4 6 40	PF 2 3 2 4 5 3 0 1 20 20 3.3%	19 13 0 16 8 5 16 4	A 8 2 1 3 0 2 4 0 0 20 e: 32-4 9-2	TO 8 6 2 5 0 1 3 2 27	Blk 0 1 0 1 1 0 0 1 1 4	1 2 0 2 0 0 2 0	Min 43 45 16 45 23 18 25 10
1st Office (01)	Player BENNETT, Shayla KOENEN, Taylor JOHN SAN SAN SAN SAN SAN SAN SAN SAN SAN SA	4-10 0-2 0-0 oorris 8	Total FG-FGA 7-12 6-11 0-2 6-13 4-7 1-2 6-12 2-3 32-62 40.0% 0.0% carolina-h	3-Ptr FG-FGA 2-6 1-3 0-0 4-9 0-1 1-2 1-5 0-0 9-26 3rd: 7-14 2-6 1-1	FT-FTA 3-3 0-0 0-0 0-0 0-0 0-0 2-2 3-4 0-0 8-9 50.0% 33.3% 100.0%	Off 0 3 1 2 2 2 0 0 0 3 11 4th:	00uni 00uni 3 3 3 7 2 0 4 4 3 29 8-15 3-4	ds Tot 3 6 4 9 4 0 4 4 6 40	PF 2 3 2 4 5 5 3 0 1 1 20 8.3% 5.0%	19 13 0 16 8 5 16 4 81 Gam	A 8 2 1 3 0 2 4 0 0 20 8-1 32-1 8-1	TO 8 6 2 5 0 1 3 2 27 6 6 8 6 8	Blk 0 1 0 1 1 0 0 1 1 4 4 4.6% 8.9%	1 2 0 2 0 0 2 0 7	Min 43 45 16 45 23 18 25 10 225 Deadbacebouni 0
1st Office Sco	Player BENNETT, Shayla BENNETT, Shayla KOENEN, Taylor JONES, Jocelyn WATTS, Stephanie BAILEY, Janelle CHURCH, Leah MURRAY, Jaellyn Team Team Team 1, 15 60 50 50 20 20 20 20 20 20 20 20 20 20 20 20 20	4-10 0-2 0-0 orris 8	Total FG-FGA 7-12 6-11 0-2 6-13 4-7 1-2 6-12 2-3 32-62 40.0% 0.0% carolina-N	3-Ptr FG-FGA 2-6 1-3 0-0 4-9 0-1 1-2 1-5 0-0 9-26 3rd: 7-14 1-1 2-1-1 2-1-1 3-1-1 3-1-1 3-1-1 3-1-1 3-1-1 3-1-1 3-1-1 3-1-1 3-1-1 3-1-1 3-1-1 3-1-1 3-1-1 3-1-1 3-1-1 3-1-1 3-1-1 3-1-1 3-1-1 3-1-1 3-1-1 3-1-1 3-1-1 3-1-1 3-1-1 3-1-1 3-1-1 3-1-1 3-1-1 3-1-1 3-1-1 3-1-1 3-1-1 3-1-1 3-1-1 3-1-1 3-1-1 3-1-1 3-1-1 3-1-1 3-1 3	FT-FTA 3-3 0-0 0-0 0-0 0-0 2-2 3-4 0-0 8-9 50.0% 100.0%	Off 0 3 1 2 2 2 0 0 0 3 11 4th:	3 3 3 7 2 0 4 4 3 29	ds Tot 3 6 4 9 4 0 4 4 6 40	PF 2 3 2 4 5 5 3 0 1 1 20 20 8.3%	19 13 0 16 8 5 16 4 81 Gam	A 8 2 1 3 0 2 4 0 20 at 32-4 9-2 8-4	TO 8 6 2 5 0 1 3 2 27 27 82 53 6 3	Blk 0 1 0 0 1 1 1 0 0 1 1 4 4.6% 8.9%	1 2 0 2 0 0 2 0 7	Min 43 45 16 45 23 18 25 10

MYRTLE BEACH, S.C. -- Janiah McKay and Unique Thompson both scored 21 points, and the Auburn women's basketball team fought back from a late deficit to earn an 86-81 overtime victory over North Carolina Thursday night in the Carolinas Challenge.

Trailing for most of the fourth quarter, Auburn hit their final four shots of the half and forced the extra period when McKay found Robyn Benton for a layup with 10 seconds to play to tie the score at 69-69. The Tigers (10-1) never trailed in overtime, getting nine points and a huge late steal from McKay to win their seventh in a row.

Auburn led by as many as 11 points in the third quarter, but the Tar Heels (8-5) chipped away, including a 7-0 run to end the quarter, to bring the deficit down to one point headed to the fourth. UNC took its first lead of the half with 5:26 to play on a 3-pointer to make it 56-54.

Auburn never led again in regulation, but after a missed UNC free throw led to Benton's lavup with 10 seconds left, the Tigers never trailed in overtime. UNC threatened late, hitting a pair of 3-pointers in the final minute, but McKay sank five free throws over the final 44 seconds to salt away the win.

Thompson had 18 rebounds to go along with her 21 points, picking up her sixth double-double of the season. Crystal Primm - the Duke transfer playing against her former team's archrival – scored a career-high 18 points on 9-of-12 shooting while adding six rebounds and four steals.

Senior Erica Sanders also scored her first two points of the season on a pair of free throws in overtime. She missed the first nine games with an injury but made her presence felt on the defensive end in this game with three rebounds in 11 minutes of action.

Auburn saw its trademark high-intensity defense pay dividends as the Tigers turned 27 North Carolina turnovers into 38 points. None was bigger than a steal by McKay with 47 seconds left that turned into a fast-break layup, plus a foul, to give the Tigers an 80-75 lead.

#### Game 12: Dec. 22, 2018 Auburn 96, Elon 44 **Schar Center** Elon, N.C.

**			Total	3-Ptr			ound	s .						
	Player		FG-FGA	FG-FGA	FT-FTA	Off	Def T	ot I	PF	TP	Α	TO	Blk	1
20	Unique Thompson	f	6-7	0-0	2-2	3	3	6	1	14	2	3	0	Π
00	Daisa Alexander	9	2-5	1-3	1-2	0	1	1	1	6	0	1	0	
05	Emari Jones	9	2-4	1-2	0-0	2	1	3	2	5	2	1	0	
23	Crystal Primm	9	7-10	0-0	3-3	5	2	7	2	17	2	1	0	
33	Janiah McKay		6-8	1-2	0-0	1	2	3	1	13	4	1	0	
01	Robyn Benton		5-5	5-5	0-0	0	1	1	3	15	2	0	0	
02	Brooke Moore		5-11	4-10	0-0	0	3	3	2	14	3	2	0	
03	Erica Sanders		0-0	0-0	0-0	0	0	0	0	0	0	0	0	
04	Abigayle Jackson		3-4	0-0	0-0	ō	1	1	4	6	ō	1	1	
10	Kivae' White		0-1	0-0	0-0	1	2	3	2	0	0	1	0	
24	Erin Howard		2-5	2-4	0-0	2	5	7	2	6	3	1	2	
35	Natalie Kelly		0-0	0-0	0-0	0	0	0	0	ō	0	0	0	
	Team					0	2	2						
	Totals		38-60	14-26	6-7	14	23 :		20	96	18	12	3	1
1st	FG %: 10-16 62.5% 2 3FG %: 3-7 42.9% FT %: 3-3 100.0%	vd: 9-17 4-8 3-4	52.9% 50.0% 75.0%	3rd: 8-12 2-4 0-0	66.7% 50.0% 0.0%	4th:	11-15 5-7 0-0	73.3 71.4 0.0	456	Game	14- 6-	26 5	63.3% 53.8% 85.7%	
Eld	on 44 • 5-6													
			Total	3-Ptr			ound							
**	Player		FG-FGA	FG-FGA	FT-FTA	Off	Def T	ot I	PF	TP	Α	TO	Blk	9
03	Popovic, Anna	f	0-2	0-1	0-0	0	1	1	1	0	1	1	0	
42	Maupin, Emily	f	7-10	0-1	0-0	3	2	5	0	14	2	2	0	
00	Perpignan, Brie	g	0-1	0-1	0-0	1	0	1	0	0	1	5	0	
21	Colon, Ariel	g	1-6	0-1	0-0	1	1	2	0	2	1	0	0	
22	Mercer, Lexi	9	3-3	2-2	3-4	0	2	2	1	11	1	3	0	
01	Munford, Saadia		0-4	0-2	1-2	0	0	0	0	1	2	3	0	
02	Liles, Kayla		0-4	0-1	2-3	1	1	2	3	2	0	2	0	
04	Tasman, Duru		0-1	0-0	0-0	0	0	0	0	0	0	0	0	
13	Powell, Jaylin		1-6	1-1	2-2	0	1	1	2	5	0	1	0	
23	Nance, Ariana		0-6	0-3	2-5	1	0	1	0	2	0	3	0	
30	Traore, Tyja		0-1	0-0	0-0	0	1	1	1	0	0	0	0	
52	Ryan, Micaela		3-5	1-2	0-0	1	0	1	1	7	1	0	0	
	Team					2	2	4						
	Totals		15-49	4-15	10-16	10		21	9	44	9	20	0	
		nd: 3-12 0-5	25.0% 0.0% 100.0%	3rd: 7-10 2-2 0-0		4th:	2-15 0-3 5-10	13.3 0.0 50.0	256	Game	15- 4-: 10-	15 :	30.6% 26.7% 62.5%	
		0-5	0.0%	2-2 0-0	100.0%	4th:	0-3	0.0	256	Game	4-3	15 :	26.7%	
Offic	3FG %: 2-5 40.0% FT %: 3-4 75.0% cials: Tiara Cruse, Mark B nnical fouls: Auburn-None indance: 368	2-2 esch, Jel . Elon-N	frey Smit one.	th										
Offic Tecl Atte	FT %: 3-4 75.0% cials: Tiara Cruse, Mark B nnical fouls: Auburn-None	esch, Jei Elon-N	one.	d 4th	Total				In	Of		2nd	Fa	
Offic Tecl Atte	FT %: 3-4 75.0% cials: Tiara Cruse, Mark B nnical fouls: Auburn-None indance: 368 ore by periods	esch, Jei . Elon-N	one.	d 4th 3 27	Total 96 44		Points All	. 1	In Paint	Of T// 27	0 0		e Bro	

ELON, N.C.-- For the second time this month, Auburn set a school record for 3-pointers, cruising to its eighth straight win with a 96-44 victory over Elon Saturday afternoon.

The Tigers (11-1) hit 14 3-pointers, breaking a 20-dayold Auburn record of 13 that was set Dec. 2 vs. Oklahoma. But it wasn't just the longball for Auburn Saturday -Auburn shot a season-best 63.3 percent from the field, including 70 percent in the second half, to pull away early and sprint to a 52-point victory.

Five players finished in double-figures for the Tigers, led by junior Crystal Primm with 17 points, who shared the team lead with seven rebounds. Freshman Robyn Benton hit five 3-pointers to finish with 15 points, while Unique Thompson and Brooke Moore added 14 and Janiah McKay had 13. Freshman Erin Howard also had a career-high seven rebounds to share the team lead.

Eleven of the Tigers' record-setting 14 treys were made by freshmen - five for Benton, four by Moore and two from Howard. The record-breaker was hit by Howard with 20 seconds to play.

The Tigers completely dominated the first half, taking a 51-19 halftime lead, their largest of the season. Auburn shot 58 percent from the field in the opening 20 minutes, including a 63-percent clip in the first quarter. A 16-6 run over the first 4:42 gave the Tigers an early double-digit lead, and Elon would get no closer the rest of the way. Auburn's defense carried the day in the early-going as the Tigers forced seven first-quarter turnovers, turning those into 15 points.

A comparatively slow third quarter saw the Tigers only increase their lead by two as Elon shot 70 percent in the period, giving Auburn a 69-35 lead. But Auburn hit 11-of-15 shots in the fourth - 5-of-7 on 3-pointers - and outscored the Phoenix 27-9 to finish off the 52-point win, Auburn's largest margin of victory of the Coach Flo era.

The Tigers out-rebounded Elon 37-21 and scored 27 points off 20 Phoenix turnovers. Auburn also got a season-high 41 points off its bench, which played the majority of the fourth quarter. In addition to the 14 3-pointers, Auburn scored 40 points in the paint.

# Game 13: Dec. 29, 2018 Auburn 83, Alabama State 50 Auburn Arena Auburn, Ala.

,	bama State vs Auburi /29/18 12:00 pm at A		urn Are	na A	uburn,	Ala.									
Ala	bama State 50 • 1-10	)													
			Total	3-Ptr		Reb	ounc	ds							
	Player		FG-FGA	FG-FGA	FT-FTA	Off	Def 1	Tot	PF	TP	Α	TO	Blk	Stl	Min
00	Emmanuel, Avana	f	2-5	2-3	4-4	0	2	2	2	10	2	4	Ω	1	20
05	Nelson, Aliyah	f	0-4	0-0	0-0	2	0	2	3	ō	0	1	ō	0	16
21	Ward, Shmya	f	5-12	0-0	2-3	3		10	1	12	Ö	5	ō	0	31
02	Smith, Amani	g	0-0	0-0	0-0	0	0	ol	2	0	0	4	ō	0	8
03	Crawford, Jayla	9	1-6	1-3	3-4	1	2	3	3	6	1	2	o	0	16
01	Rudolph, Tyeisha	9	1-4	0-1	0-0	0	5	5	1	2	0	2	0	0	15
10	Lee, Courtney		1-3	0-2	0-0	0	1	1	4	2	3	2	0	1	23
15	Berry, Kaeani		1-3	0-0	2-2	0	0	ô	2	4	0	0	0	Ô	7
22	Aikerson, Taylor		2-4	1-3	3-3	0	2	2	1	8	1	2	0	0	15
23	Gipson, Areleatha		1-3	1-2	2-2	0	0	ō	3	5	1	0	0	0	18
35	Clark, Zomoria		0-1	0-0	1-2	2	3	5	4	1	1	1	0	0	20
54	Calhoun, Tatyana		0-2	0-0	0-0	1	1	5	2	ô	Ô	1	1	0	11
34	Team		0-2	0-0	0-0	3	3	6	-	٧	0	-	-	-	- 11
	Totals		14-47	5-14	17-20				28	50	9	24	1	2	200
	- FG %: 2-15 13.3% 2nd:		40.0%	3rd: 1-7	14.3%	4th			7%	0	: 14-		896		Deadb
150	3FG %: 1-3 33.3%	2-6	33.3%	0-2	0.0%	wen:	2-3	66	.7%	Garrie	5-1	4 3	5.7%		eboun
	FT %: 0-0 0.0%	5-5	100.0%	7-10	70.0%		5-5	100	1.0%		17-	20 8	5.0%		2,1
	Player		Total FG-FGA	3-Ptr FG-FGA			ounc		PF	1		то		1	Mir
										TP				Stl	
20	Unique Thompson	f	2-3	0-0	2-2	4	4	8	2	6	2	1	3	3	20
	Daisa Alexander	f g	3-9	0-0 2-5	2-2 1-3	4	4	8	2	6	2	1	3	3	20 19
00	Daisa Alexander Emari Jones	9	3-9 0-1	0-0 2-5 0-1	2-2 1-3 0-0	4 0 1	4 1 0	1 1	2 0 0	6 9 0	2 0 0	1 0 1	3 1 0	3 2 0	20 19 2
00	Daisa Alexander Emari Jones Crystal Primm	g	3-9 0-1 3-4	0-0 2-5 0-1 0-0	2-2 1-3 0-0 6-8	4 0 1 2	4 1 0 2	8 1 1 4	2 0 0	6 9 0 12	2 0 0 2	1 0 1	3 1 0 0	3 2 0 3	20 19 2 24
00 05 23	Daisa Alexander Emari Jones Crystal Primm Janiah McKay	9	3-9 0-1 3-4 0-6	0-0 2-5 0-1 0-0 0-0	2-2 1-3 0-0 6-8 7-7	4 0 1 2 0	4 1 0 2 1	8 1 1 4 1	2 0 0 1 2	6 9 0 12 7	2 0 0 2 3	1 0 1 1	3 1 0 0 0	3 2 0 3 2	20 19 2 24 18
00 05 23 33	Daisa Alexander Emari Jones Crystal Primm Janiah McKay Robyn Benton	9 9	3-9 0-1 3-4 0-6 3-10	0-0 2-5 0-1 0-0 0-0 2-7	2-2 1-3 0-0 6-8 7-7 3-4	4 0 1 2 0 1	4 1 0 2 1	8 1 1 4 1 2	2 0 0 1 2	6 9 0 12 7 11	2 0 0 2 3 0	1 0 1 1 0 0	3 1 0 0 0	3 2 0 3 2 0	20 19 2 24 18 22
00 05 23 33	Daisa Alexander Emari Jones Crystal Primm Janiah McKay Robyn Benton Brooke Moore	9 9	3-9 0-1 3-4 0-6 3-10 6-15	0-0 2-5 0-1 0-0 0-0 2-7 5-13	2-2 1-3 0-0 6-8 7-7 3-4 6-6	4 0 1 2 0 1 0	4 1 0 2 1 1	8 1 1 4 1 2 1	2 0 0 1 2 1	6 9 0 12 7 11 23	2 0 0 2 3 0 2	1 0 1 1 0 0 0	3 1 0 0 0 0	3 2 0 3 2 0 1	20 19 24 18 22 23
00 05 23 33 01 02	Daisa Alexander Emari Jones Crystal Primm Janiah McKay Robyn Benton Brooke Moore Erica Sanders	9 9	3-9 0-1 3-4 0-6 3-10 6-15 0-0	0-0 2-5 0-1 0-0 0-0 2-7 5-13 0-0	2-2 1-3 0-0 6-8 7-7 3-4 6-6 0-0	4 0 1 2 0 1 0 4	4 1 0 2 1 1 1 2	8 1 1 4 1 2 1 6	2 0 0 1 2 1 1	6 9 0 12 7 11 23 0	2 0 0 2 3 0 2	1 0 1 1 0 0 0	3 1 0 0 0 0 0 0	3 2 0 3 2 0 1 3	20 19 2 24 18 22 23 11
00 05 23 33 01 02 03	Daisa Alexander Emari Jones Crystal Primm Janiah McKay Robyn Benton Brooke Moore Erica Sanders Abigayle Jackson	9 9	3-9 0-1 3-4 0-6 3-10 6-15 0-0 2-5	0-0 2-5 0-1 0-0 0-0 2-7 5-13 0-0 0-0	2-2 1-3 0-0 6-8 7-7 3-4 6-6 0-0 1-1	4 0 1 2 0 1 0 4 1	4 1 0 2 1 1 1 2 2	8 1 1 4 1 2 1 6 3	2 0 0 1 2 1 1 1	6 9 0 12 7 11 23 0 5	2 0 0 2 3 0 2 1 0	1 0 1 1 0 0 0 0	3 1 0 0 0 0 0 0	3 2 0 3 2 0 1 3	20 19 2 24 18 22 23 11
00 05 23 33 01 02 03 04	Daisa Alexander Emari Jones Crystal Primm Janiah McKay Robyn Benton Brooke Moore Erica Sanders Abigayle Jackson Kiyae' White	9 9	3-9 0-1 3-4 0-6 3-10 6-15 0-0 2-5 1-4	0-0 2-5 0-1 0-0 0-0 2-7 5-13 0-0 0-0	2-2 1-3 0-0 6-8 7-7 3-4 6-6 0-0 1-1 2-3	4 0 1 2 0 1 0 4 1 3	4 1 0 2 1 1 1 2 2	8 1 1 4 1 2 1 6 3 4	2 0 0 1 2 1 1 1 4 2	6 9 0 12 7 11 23 0 5 4	2 0 0 2 3 0 2 1 0	1 0 1 1 0 0 0 0 1 0	3 1 0 0 0 0 0 0 0	3 2 0 3 2 0 1 3 1	20 19 2 24 18 22 23 11 13
000 05 23 333 01 02 03 04 10 24	Daisa Alexander Emari Jones Crystal Primm Janiah McKay Robyn Benton Brooke Moore Erica Sanders Abigayle Jackson Kiyae' White Erin Howard	9 9	3-9 0-1 3-4 0-6 3-10 6-15 0-0 2-5 1-4 2-13	0-0 2-5 0-1 0-0 0-0 2-7 5-13 0-0 0-0 0-0	2-2 1-3 0-0 6-8 7-7 3-4 6-6 0-0 1-1 2-3 0-0	4 0 1 2 0 1 0 4 1 3 2	4 1 0 2 1 1 1 2 2 1 5	8 1 1 4 1 2 1 6 3 4 7	2 0 0 1 2 1 1 1 4 2 3	6 9 0 12 7 11 23 0 5 4 5	2 0 0 2 3 0 2 1 0 0 2	1 0 1 1 0 0 0 0 1 0 0	3 1 0 0 0 0 0 0 0 2 0 2	3 2 0 3 2 0 1 3 1 0 2	20 19 2 24 18 22 23 11 13 11 29
000 05 23 333 01 02 03 04 10 24	Daisa Alexander Emari Jones Crystal Primm Janiah McKay Robyn Benton Brooke Moore Erica Sanders Abigayle Jackson Kiyae' White Erin Howard Natalie Kelly	9 9	3-9 0-1 3-4 0-6 3-10 6-15 0-0 2-5 1-4	0-0 2-5 0-1 0-0 0-0 2-7 5-13 0-0 0-0	2-2 1-3 0-0 6-8 7-7 3-4 6-6 0-0 1-1 2-3	4 0 1 2 0 1 0 4 1 3 2 3	4 1 0 2 1 1 1 2 2 1 5 0	8 1 4 1 2 1 6 3 4 7	2 0 0 1 2 1 1 1 4 2	6 9 0 12 7 11 23 0 5 4	2 0 0 2 3 0 2 1 0	1 0 1 1 0 0 0 0 1 0	3 1 0 0 0 0 0 0 0	3 2 0 3 2 0 1 3 1	20 19 2 24 18 22 23 11 13 11 29
000 05 23 333 01 02 03 04 10 24	Daisa Alexander Emari Jones Crystal Primm Janiah McKay Robyn Benton Brooke Moore Erica Sanders Abigayle Jackson Kiyae' White Erin Howard Natalie Kelly Team	9 9	3-9 0-1 3-4 0-6 3-10 6-15 0-0 2-5 1-4 2-13 0-0	0-0 2-5 0-1 0-0 0-0 2-7 5-13 0-0 0-0 1-9 0-0	2-2 1-3 0-0 6-8 7-7 3-4 6-6 0-0 1-1 2-3 0-0 1-2	4 0 1 2 0 1 0 4 1 3 2 3 0	4 1 0 2 1 1 1 2 2 1 5 0	8 1 4 1 2 1 6 3 4 7 3	2 0 0 1 2 1 1 1 4 2 3 1	6 9 0 12 7 11 23 0 5 4 5	2 0 0 2 3 0 2 1 0 0 2	1 0 1 1 0 0 0 0 1 0 0	3 1 0 0 0 0 0 0 2 0 2	3 2 0 3 2 0 1 3 1 0 2 0	20 19 2 24 18 22 23 11 13 11 29
000 05 23 333 01 02 03 04 10 24	Daisa Alexander Emari Jones Crystal Primm Janiah McKay Robyn Benton Brooke Moore Erica Sanders Abigayle Jackson Kiyae' White Erin Howard Natalie Kelly	9 9	3-9 0-1 3-4 0-6 3-10 6-15 0-0 2-5 1-4 2-13 0-0	0-0 2-5 0-1 0-0 0-0 2-7 5-13 0-0 0-0 0-0	2-2 1-3 0-0 6-8 7-7 3-4 6-6 0-0 1-1 2-3 0-0 1-2	4 0 1 2 0 1 0 4 1 3 2 3 0	4 1 0 2 1 1 1 2 2 1 5 0	8 1 4 1 2 1 6 3 4 7 3	2 0 0 1 2 1 1 1 4 2 3	6 9 0 12 7 11 23 0 5 4 5	2 0 0 2 3 0 2 1 0 0 2	1 0 1 1 0 0 0 0 1 0 0	3 1 0 0 0 0 0 0 2 0 2	3 2 0 3 2 0 1 3 1 0 2	20 19 2 24 18 22 23 11 13 11 29
000 005 23 333 001 002 003 004 110 224 335	Daisa Alexander Emari Jones Crystal Primm Janiah McKay Robyn Benton Brooke Moore Erica Sanders Abigayle Jackson Kiyae' White Erin Howard Natalie Kelly Team Totals	9 9 9 9 q	3-9 0-1 3-4 0-6 3-10 6-15 0-0 2-5 1-4 2-13 0-0 22-70	0-0 2-5 0-1 0-0 0-0 2-7 5-13 0-0 0-0 0-0 1-9 0-0	2-2 1-3 0-0 6-8 7-7 3-4 6-6 0-0 1-1 2-3 0-0 1-2 29-36	4 0 1 2 0 1 0 4 1 3 2 3 0	4 1 0 2 1 1 1 2 2 1 5 0 1 21 	8 1 1 4 1 2 1 6 3 4 7 7 3 1 4 4 2 1 5 3 1 4 4 7 7 7 8 7 8 7 8 7 8 7 8 7 8 7 8 7 8	2 0 0 1 2 1 1 1 4 2 3 1	6 9 0 12 7 11 23 0 5 4 5 1	2 0 0 2 3 0 2 1 0 0 2 0 2	1 0 1 1 0 0 0 0 1 0 0 1 1 0 0 0 1 1	3 1 0 0 0 0 0 0 0 2 0 2 1	3 2 0 3 2 0 1 3 1 0 2 0 1	20 19 2 24 18 22 23 11 13 11 29 8
	Daisa Alexander Emari Jones Crystal Primm Janiah McKay Robyn Benton Brooke Moore Erica Sanders Abigayle Jackson Kiyae' White Erin Howard Natalie Kelly Team Totals	9 9 9 9 9	3-9 0-1 3-4 0-6 3-10 6-15 0-0 2-5 1-4 2-13 0-0 22-70 41.2% 87.5%	0-0 2-5 0-1 0-0 0-0 2-7 5-13 0-0 0-0 1-9 0-0	2-2 1-3 0-0 6-8 7-7 3-4 6-6 0-0 1-1 2-3 0-0 1-2	4 0 1 2 0 1 0 4 1 3 2 3 0	4 1 0 2 1 1 1 2 2 1 5 0 1	8 1 1 4 1 2 1 6 3 4 7 7 3 1 4 4 2 1 5 3 1 4 4 7 7 7 8 7 8 7 8 7 8 7 8 7 8 7 8 7 8	2 0 0 1 2 1 1 4 2 3 1	6 9 0 12 7 11 23 0 5 4 5 1	2 0 0 2 3 0 2 1 0 0 2 0 2	1 0 1 1 0 0 0 0 1 0 0 1 1 0 0 0 1 1	3 1 0 0 0 0 0 0 0 2 0 2 1	3 2 0 3 2 0 1 3 1 0 2 0 1	200 199 2 244 188 222 233 111 133 111 299 8 2000 Deadbire ebourn 7,1
00 05 23 33 01 02 03 04 110 224 335	Daisa Alexander Emari Jones Crystal Primm Janiah McKay Robyn Benton Brooke Moore Erica Sanders Abigayle Jackson Kiyae' White Erin Howard Natalie Kelly Team Totals	9 9 9 9 9 9 7-17 3-11 7-8 tain,	3-9 0-1 3-4 0-6 3-10 6-15 0-0 2-5 1-4 2-13 0-0 22-70 41.2% 27.3% 87.5% Frank Ste	0-0 2-5 0-1 0-0 2-7 5-13 0-0 0-0 1-9 0-0 10-35 3rd: 6-21 3-10 7-9	2-2 1-3 0-0 6-8 7-7 3-4 6-6 0-0 1-1 2-3 0-0 1-2 29-36	4 0 1 2 0 1 0 4 1 3 2 3 0	4 1 0 2 1 1 1 2 2 1 5 0 1 21 	8 1 1 4 1 2 1 6 3 4 7 7 3 1 4 4 2 1 5 3 1 4 4 7 7 7 8 7 8 7 8 7 8 7 8 7 8 7 8 7 8	2 0 0 1 2 1 1 1 4 2 3 1	6 9 0 12 7 11 23 0 5 4 5 1	2 0 0 2 3 0 2 1 0 0 2 0 2	1 0 1 1 0 0 0 0 1 0 0 1 1 0 0 0 1 1	3 1 0 0 0 0 0 0 0 2 0 2 1	3 2 0 3 2 0 1 3 1 0 2 0 1	20 19 2 24 18 22 23 11 13 11 29 8
00 05 23 33 01 02 03 04 10 24 35	Daisa Alexander Emari Jones Crystal Primm Janiah McKay Robyn Benton Brooke Moore Erica Sanders Abigayle Jackson Kyae' White Abigayle Jackson Kyae' White Totals 15 000th 2015 15 00th 201	9 9 9 9 q 7-17 3-11 7-8 tain, lark,	3-9 0-1 3-4 0-6 3-10 6-15 0-0 2-5 1-4 2-13 0-0 22-70 41.2% 87.5% Frank Ste Zomoria.	0-0 2-5 0-1 0-0 0-0 2-7 5-13 0-0 0-0 1-9 0-0 10-35 3rd: 6-21 3-10 7-9 eratore Auburn-P	2-2 1-3 0-0 6-8 7-7 3-4 6-6 0-0 1-1 2-3 0-0 1-2 29-36	4 0 1 2 0 1 0 4 1 3 2 3 0	4 1 0 2 1 1 1 2 2 1 5 0 1 2 1 5 0 1 1 2 1 5 0 1 1 1 1 1 1 1 1 1 1 1 1 1 1 1 1 1	8 1 1 4 1 2 1 6 3 4 7 3 1 4 2 1 3 4 7 8 1 8 1 8 1 8 1 8 1 8 1 8 1 8 1 8 1 8	2 0 0 1 2 1 1 1 4 2 3 1 1 18 3.5% 8.8%	6 9 0 12 7 11 23 0 5 4 5 1	2 0 0 2 3 0 2 1 0 0 2 0 0 1 2 1 0 0 2 1 0 0 1 0 0 1 0 0 1 0 0 1 0 1	1 0 1 1 0 0 0 0 1 0 0 1 1 0 0 0 1 1 1 0 0 0 1 1 1 1 0 0 1 1 1 1 1 1 1 1 1 1 1 1 1 1 1 1 1 1 1 1	3 1 0 0 0 0 0 0 2 0 2 1 1 9	3 2 0 3 2 0 1 3 1 0 2 0	200 19 24 18 22 23 11 13 11 29 8 200 Deadbis eboun 7,1
00 05 23 33 01 02 03 04 10 224 35	Daisa Alexander Emari Jones Crystal Primm Janiah McKay Robyn Benton Brooke Moore Erica Sanders Abigayle Jackson Kyae' White Abigayle Jackson Kyae' White Totals 15 000th 2015 15 00th 201	9 9 9 q q	3-9 0-1 3-4 0-6 3-10 6-15 0-0 2-5 1-4 2-13 0-0 22-70 41.2% 27.3% 87.5% Frank Ste	0-0 2-5 0-1 0-0 0-0 2-7 5-13 0-0 0-0 1-9 0-0 10-35 3rd: 6-21 3-10 7-9	2-2 1-3 0-0 6-8 7-7 3-4 6-6 0-0 1-1 2-3 0-0 1-2 29-36	4 0 1 2 0 1 0 4 1 3 2 3 0	4 1 0 2 1 1 1 2 2 1 5 0 1 21 	8 1 1 4 1 2 1 6 3 4 7 3 1 4 42	2 0 0 1 2 1 1 1 4 2 3 1 1 1 8 3 1 1 1 8 1 8 1 8 1 1 8 1 8 1	6 9 0 12 7 11 23 0 5 4 5 1	2 0 0 2 3 0 2 1 0 0 2 0	1 0 1 1 1 0 0 0 0 1 1 0 0 0 1 1 1 0 0 0 0 1 1 1 0 0 0 1 1 1 0 0 0 0 0 0 0 0 0 0 0 0 0 0 0 0 0 0 0 0	3 1 0 0 0 0 0 0 2 0 2 1 1 9	3 2 0 3 2 0 1 3 1 0 2 0	20 19 2 24 18 22 23 11 13 11 29 8

**AUBURN** -- Freshman Brooke Moore scored a career-high 23 points, and the Auburn women's basketball team pulled away early and cruised to an 83-50 victory over Alabama State to close out non-conference play Saturday at Auburn Arena.

The Tigers (12-1), who entered Saturday's game at No. 20 in the latest NCAA RPI with a pair of top-50 wins, will enter SEC play on a nine-game winning streak, their longest since 2012-13. Auburn also finished off a perfect month of December for the second straight season.

Despite shooting a season-low 31.4 percent from the field, the Tigers hit 10 3-pointers and found other ways to score, going 29-of-36 (80.6%) at the free-throw line. It marked the most free throws made in a game by Auburn since 2008

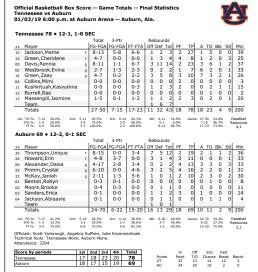
Moore's 23 points – the most by an Auburn player this season – came on five 3-point field goals, one two-pointer and six free throws. Crystal Primm added 12 points, and Robyn Benton scored 11 off the bench. Unique Thompson pulled down a team-leading eight rebounds despite playing just 20 minutes. Freshman Erin Howard tied a career-high with seven rebounds for the second straight game.

Auburn scored 34 points off 24 Alabama State turnovers and got 49 points from the bench, which played its most minutes of the season. The Tigers out-rebounded ASU 42-38 and had 17 steals – three apiece from Thompson, Primm and Erica Sanders.

For the second straight game, Auburn never trailed. The Tigers jumped out to a quick 8-0 lead and led 13-5 at the end of one quarter. That turned into a 37-20 halftime lead after a half-court heave from Moore beat the buzzer.

Auburn would outscore the Hornets 22-9 in the third quarter to take a 59-29 lead to the final period. The Tigers would then empty the bench in the fourth, getting double-digit minutes from six of seven bench players.

#### Game 14: Jan. 3, 2019 #10 Tennessee 78, Auburn 69 Auburn Arena Auburn, Ala.



Last FG - UT 4th-02:33, AU 4th-01:01. Largest lead - UT by 9 4th-00:09, AU by 3 1st-09:14. UT led for 27:36. AU led for 06:23. Game was tied for 06:01. Score tied - 8 times. Lead changed - 9 times.

**AUBURN** -- Auburn sophomore Unique Thompson picked up her seventh double-double of the season, but the Tigers came up short in a 78-69 loss to No. 10 Tennessee Thursday night in the SEC opener for both teams at Auburn Arena.

The Tigers (12-2, 0-1 SEC) had trouble getting shots to fall, despite having 20 more attempts from the floor than the Lady Vols (12-1, 1-0). Meanwhile, Tennessee shot 54 percent from the field and pulled away late to secure the win.

Thompson finished with 19 points and 12 rebounds along with two assists, two steals and a block in 36 minutes of action. All five Auburn starters scored in double figures. Crystal Primm had 16 points, Daisa Alexander added 13, and Janiah McKay had 10.

Freshman Erin Howard, making her first career start in place of injured senior Emari Jones, scored a career-high 11 points, including three 3-pointers, to go along with four rebounds.

Auburn forced Tennessee into 23 turnovers but was only able to convert those into 20 points. Neither bench was effective – Auburn's bench was held scoreless while the Lady Vols got just three points from their reserves. The Lady Vols also outrebounded Auburn 43-29.

Tennessee went on a 9-3 run over the last four minutes of the third quarter to take a 58-50 lead into the fourth. But Auburn answered quickly with back-to-back 3-pointers from Howard in less than a minute to cut the lead to two and force a quick UT timeout. The Lady Vols would push their lead back to five points, but a 6-0 run with a pair of baskets from Primm gave Auburn a 62-61 lead with 5:41 to play. From there, though, Tennessee would never trail again, going on a 9-2 run over the next three minutes.

Auburn shot 34.3 percent from the field, the second-lowest percentage of the season, while Tennessee hit 54 percent of its shots, including a 7-for-15 (46.7%) clip from 3-point range.

Tennessee's Meme Jackson led all scorers with 27 points, including a 5-for-8 night from beyond the 3-point arc. Rennia Davis added 23 points and 14 rebounds.

# Game 15: Jan. 6, 2019 Auburn 64, Florida 56 Stephen C. O'Connell Center Gainesville, Fla.

Official Basketball Box Score -- Game Totals -- Final Statistics

Au	burn 64 • 13-2, 1-1														
			Total	3-Ptr			ound								
00	Player			FG-FGA					PF	TP			Blk		
00	Daisa Alexander	f	8-15	3-7	3-5	0	2	2	2	22	0	2	0	5	35
20	Unique Thompson	f	4-6	0-0	0-0	3	6	9	2	8	1	5	0	2	31
24	Erin Howard	f	1-3	1-3	0-0	0	5	5	1	3	2	0	1	0	31
23	Crystal Primm	g	3-8	0-0	3-4	1	6	7	4	9	0	3	0	0	33
33	Janiah McKay	9	6-11	0-1	4-5	1	5	6	2	16	6	3	0	3	30
01	Robyn Benton		0-0	0-0	0-0	0	0	0	2	0	0	1	0	0	4
02	Brooke Moore		2-9	2-7	0-0	1	1	2	0	6	0	0	0	0	17
03	Erica Sanders		0-1	0-0	0-0	0	1	1	1	0	0	0	0	1	14
04	Abigayle Jackson		0-1	0-0	0-0	0	0	0	3	0	0	1	0	0	4
10	Kiyae' White		0-0	0-0	0-0	0	0	0	2	0	0	0	0	0	1
	Team					1	1	2							
	Totals		24-54	6-18	10-14	7	27	34	19	64	9	15	1	11	200
1st	- FG %: 6-13 46.2% 2nd: 3FG %: 1-3 33.3%	3-14	21.4%	3rd: 10-16		4th:	5-11		.5%	Game			4.4%		Deadba
Flo	FT %: 3-5 60.0%	1-2	28.6% 50.0%	3-5 0-0	60.0% 0.0%		0-3 6-7		0.0% 5.7%		6-1 10-	8 3	13.3%	F	tebound 2
Flo	FT %: 3-5 60.0%					Reb		85			6-1	8 3	13.3%	F	
	FT %: 3-5 60.0%		50.0% Total	0-0	0.0%		6-7	ds		трІ	6-1	8 3	13.3% 11.4%	Sti	2
	FT%: 3-5 60.0% prida 56 • 4-11, 0-2		50.0% Total	3-Ptr	0.0%		6-7	ds	5.7%	TP 6	6-1	8 3	13.3% 11.4%		
## 14 44	FT%: 3-5 60.0% orida 56 • 4-11, 0-2  Player	1-2	Total FG-FGA	3-Ptr FG-FGA	FT-FTA	Off	6-7 lound	ds Tot	.7% PF		6-1 10-	TO	13.3% 11.4% Blk	Stl	2 Min
ss 14	orida 56 • 4-11, 0-2  Player  Moore,Kristina	1-2	Total FG-FGA 2-3	3-Ptr FG-FGA 1-1	0.0% FT-FTA 1-2	Off 2	6-7 lound Def ' 0 2 6	ds Tot 2	PF 0 3 2	6 0 3	A 0	TO 3	13.3% 11.4% Blk	Stl 0	Min 16
## 14 44	prida 56 • 4-11, 0-2  Player  Moore,Kristina  Robinson,Paige	1-2 f f	Total FG-FG/ 2-3 0-0	3-Ptr FG-FGA 1-1 0-0	0.0% FT-FTA 1-2 0-0	Off 2	ound Def 0	ds Tot 2	PF 0 3	6	A 0 0	TO 3	Blk 0	Sti 0 0	Min 16 13
## 14 44 00	prida 56 • 4-11, 0-2  Player  Moore, Kristina  Robinson, Paige  Washington, Delicia	1-2 f	Total FG-FGA 2-3 0-0 1-8	3-Ptr FG-FGA 1-1 0-0 1-4	0.0% FT-FTA 1-2 0-0 0-0	Off 2 1 0	6-7 lound Def ' 0 2 6	ds Tot 2 3 6	PF 0 3 2	6 0 3	A 0 0 2	TO 3 1 3	Blk 0 0	Stl 0 0 1	Min 16 13 30
## 14 44 00 01	prida 56 • 4-11, 0-2  Player  Moore,Kristina Robinson,Paige Washington,Delicia Smith,Kiara	f f g g	Total FG-FGA 2-3 0-0 1-8 4-11	3-Ptr FG-FGA 1-1 0-0 1-4 3-6	0.0% FT-FTA 1-2 0-0 0-0 4-4	Off 2 1 0 2	6-7 lound Def ' 0 2 6 2	ds Tot 2 3 6 4	PF 0 3 2 3	6 0 3 15	A 0 0 2 3	TO 3 1 3 4	Blk 0 0 0	Stl 0 0 1	Min 16 13 30 31
## 14 44 00 01 03	prida 56 • 4-11, 0-2  Player  Moore, Kristina Robinson, Paige Washington, Delicia Smith, Kiara Nakkasoglu, Funda	f f g g	Total FG-FGA 2-3 0-0 1-8 4-11 4-12	3-Ptr FG-FGA 1-1 0-0 1-4 3-6 3-9	0.0% FT-FTA 1-2 0-0 0-0 4-4 0-0	Off 2 1 0 2 0	0 2 6 2	ds Tot 2 3 6 4	PF 0 3 2 3 1	6 0 3 15 11	A 0 0 2 3 3	TO 3 1 3 4 4 4	Blk 0 0 0 1	Stl 0 0 1 0 3	Min 16 13 30 31 38
## 14 44 00 01 03	FT %: 3-5 60.0%  prida 56 • 4-11, 0-2  Player  Moore, Kristina  Robinson, Paige  Washington, Delicia  Smith, Kiara  Nakkasoglu, Funda  Rainey, Danielle	f f g g	Total FG-FGA 2-3 0-0 1-8 4-11 4-12 3-9	3-Ptr FG-FGA 1-1 0-0 1-4 3-6 3-9 2-7	0.0% FT-FTA 1-2 0-0 0-0 4-4 0-0 0-0	Off 2 1 0 2 0 0	0 2 6 2 1	ds Tot 2 3 6 4 1	PF 0 3 2 3 1 1 1	6 0 3 15 11 8	A 0 0 2 3 3	TO 3 1 3 4 4 4 3	Blk 0 0 0 1 0 0	Stl 0 0 1 0 3 0	Min 16 13 30 31 38 21
## 14 44 00 01 03 10 11	prida 3-5 60.0% prida 56 • 4-11, 0-2 Player Moore, Kristina Robinson, Paige Washington, Delicia Smith, Kiara Nakkasoglu, Funda Rainey, Danielle de Oliveira, Emanuely	f f g g	Total FG-FGA 2-3 0-0 1-8 4-11 4-12 3-9 2-4	3-Ptr FG-FGA 1-1 0-0 1-4 3-6 3-9 2-7 1-2	0.0% FT-FTA 1-2 0-0 0-0 4-4 0-0 0-0 2-2	Off 2 1 0 2 0 0 1	6-7 Def 0 2 6 2 1 3	ds Tot 2 3 6 4 1 3	PF 0 3 2 3 1 1 0	6 0 3 15 11 8 7	A 0 0 2 3 3 0 3	TO 3 1 3 4 4 4 3 1	Blk 0 0 0 1 0 0 0	Sti 0 0 1 0 3 0 2	Min 16 13 30 31 38 21 20
## 14 44 00 01 03 10 11	Ffw: 35 60.0%  rida 56 • 4-11, 0-2  Player  Moore, Kristina Robinson, Paige Washington, Delicia Smith, Klara Nakkasoglu, Funda Rainey, Danielle de Oliveira, Emanuely Williams, Zada Johnson, Ariel Team	f f g g	Total FG-FG/ 2-3 0-0 1-8 4-11 4-12 3-9 2-4 2-3 0-2	3-Ptr FG-FGA 1-1 0-0 1-4 3-6 3-9 2-7 1-2 0-0 0-2	0.0% FT-FTA 1-2 0-0 0-0 4-4 0-0 0-0 2-2 2-4 0-0	Off 2 1 0 2 0 0 1 2 0	6-7 0 2 6 2 1 3 3 6 0 1	ds Tot 2 3 6 4 1 3 4 8 0	PF 0 3 2 3 1 1 0 2 1	6 0 3 15 11 8 7 6 0	A 0 0 2 3 3 0 3 1	TO 3 1 3 4 4 4 3 1 0 1 1	Blk 0 0 0 0 0 0 0 0	Stil 0 0 1 1 0 3 3 0 2 1 0 0	Min 16 13 30 31 38 21 20 27 4
## 14 44 00 01 03 10	prida 56 • 4-11, 0-2  Player  Moore, Kristina Robinson, Paige Washington, Delicia Smith, Kiara Nakkasoglu, Funda Rainey, Danielle de Oliveira, Emanuely Williams, Zada Johnson, Ariel	f f g g	Total FG-FG/ 2-3 0-0 1-8 4-11 4-12 3-9 2-4 2-3	3-Ptr FG-FGA 1-1 0-0 1-4 3-6 3-9 2-7 1-2 0-0 0-2	0.0% FT-FTA 1-2 0-0 0-0 4-4 0-0 0-0 2-2 2-4	Off 2 1 0 2 0 0 1 2 0	6-7 0 2 6 2 1 3 6 0	ds Tot 2 3 6 4 1 3 4 8 0	PF 0 3 2 3 1 1 0 2	6 0 3 15 11 8 7 6	A 0 0 2 3 3 0 3 1	TO 3 1 3 4 4 3 1 0	Blk 0 0 0 1 0 0 0 0	Sti 0 0 1 0 3 0 2	Min 16 13 30 31 38 21 20 27 4
## 14 44 00 01 03 10 11 12 32	Ffw: 35 60.0%  John Scholler S	f f g g	Total FG-FG/ 2-3 0-0 1-8 4-11 4-12 3-9 2-4 2-3 0-2	3-Ptr FG-FGA 1-1 0-0 1-4 3-6 3-9 2-7 1-2 0-0 0-2	0.0% FT-FTA 1-2 0-0 0-0 4-4 0-0 0-0 2-2 2-4 0-0	Off 2 1 0 2 0 0 1 2 0 0 8	6-7 0 2 6 2 1 3 3 6 0 1	ds Tot 2 3 6 4 1 3 4 8 0 1 3 2 2 2 2 2 2 2 2	PF 0 3 2 3 1 1 0 2 1	6 0 3 15 11 8 7 6 0	A 0 0 2 3 3 0 3 1	TO 3 1 3 4 4 4 3 1 0 1 1 20	Blk 0 0 0 0 0 0 0 0	Stil 0 0 1 1 0 3 3 0 2 1 0 7	Min 16 13 30 31 38 21 20 27 4
14 44 00 01 03 10 11 12 32	Ff%: 35 60.0%  inda 56 • 4-11, 0-2  Player  Moore, Kristina Robinson, Paige Robinson, Paige Washington, Delicia Smith, Kiara Nakkasoglu, Funda Rainey, Danielle de Oliveira, Emanuely Williams, Zada Johnson, Ariel Team  Totals  16 54 44 18 26 54 26 56 56	f f f g g g g g	Total FG-FG/FG/FG/FG/FG/FG/FG/FG/FG/FG/FG/FG/FG/F	3-Ptr FG-FGA 1-1 0-0 1-4 3-6 3-9 1-2 0-0 0-2 11-31 3rd: 5-10 3-4 0-0 beerts	0.0% FT-FTA 1-2 0-0 0-0 4-4 0-0 2-2 2-4 0-0 9-12	Off 2 1 0 2 0 0 1 2 0 0 8 4th:	6-7 ound Def ' 0 2 6 2 1 3 3 6 0 1 24	ds Tot 2 3 6 4 1 3 4 8 0 1 3 2 2 2 2 2 2 2 2	PF 0 3 2 3 1 1 0 0 2 1 1 1 3 .0% (33%)	6 0 3 15 11 8 7 6 0	A 0 0 2 3 3 0 0 3 1 0 12	TO 3 1 3 4 4 4 3 1 0 1 1 20	Blk 0 0 0 0 0 0 1 1 0 0 0 1 1 1 14.6%	Stil 0 0 1 1 0 3 3 0 2 1 0 7	Min 16 13 30 31 38 21 20 27 4
14 44 00 01 03 10 11 12 32 1st Office Atte	priva 55 60.0% prida 56 • 4-11, 0-2  Player Moore, Kristina Robinson, Palige Washington, Delicia Smith, Klara Nakkasoglu, Funda Johnson, Ariel Team Totals Totals  1-6 % 4-14 28-6% 20-6 20-6 20-6 20-6 20-6 20-6 20-6 20-6	f f f g g g g g 9	Total FG-FGA 2-3 0-0 1-8 4-11 4-12 3-9 2-4 2-3 0-2 18-52 Metta Rc n. Florida	3-Ptr FG-FGA 1-1 0-0 1-4 3-6 3-9 2-7 1-2 0-0 0-2 11-31 3-4 3-4 8-8 Washingt d 4th	0.0% 1-2 0-0 0-0 4-4 0-0 0-0 2-2 2-4 0-0 9-12 50.0% 75.0% 0.0% 75.0% 0.0% 75.0% 0.0% 75.0% 0.0% 75.0% 0.0% 75.0% 0.0% 75.0% 0.0% 75.0% 0.0% 75.0% 0.0% 75.0% 0.0% 75.0% 0.0% 75.0% 0.0% 75.0% 0.0% 75.0% 0.0% 75.0% 0.0% 75.0% 0.0% 75.0% 0.0% 75.0% 0.0% 75.0% 0.0% 75.0% 0.0% 75.0% 0.0% 75.0% 0.0% 75.0% 0.0% 75.0% 0.0% 75.0% 0.0% 75.0% 0.0% 75.0% 0.0% 75.0% 0.0% 75.0% 0.0% 75.0% 0.0% 75.0% 0.0% 75.0% 0.0% 75.0% 0.0% 75.0% 0.0% 75.0% 0.0% 75.0% 0.0% 75.0% 0.0% 75.0% 0.0% 75.0% 0.0% 75.0% 0.0% 75.0% 0.0% 75.0% 0.0% 75.0% 0.0% 75.0% 0.0% 75.0% 0.0% 75.0% 0.0% 75.0% 0.0% 75.0% 0.0% 75.0% 0.0% 75.0% 0.0% 75.0% 0.0% 75.0% 0.0% 75.0% 0.0% 75.0% 0.0% 75.0% 0.0% 75.0% 0.0% 75.0% 0.0% 75.0% 0.0% 75.0% 0.0% 75.0% 0.0% 75.0% 0.0% 75.0% 0.0% 75.0% 0.0% 75.0% 0.0% 75.0% 0.0% 75.0% 0.0% 75.0% 0.0% 75.0% 0.0% 75.0% 0.0% 75.0% 0.0% 75.0% 0.0% 75.0% 0.0% 75.0% 0.0% 75.0% 0.0% 75.0% 0.0% 75.0% 0.0% 75.0% 0.0% 75.0% 0.0% 75.0% 0.0% 75.0% 0.0% 75.0% 0.0% 75.0% 0.0% 75.0% 0.0% 75.0% 0.0% 75.0% 0.0% 75.0% 0.0% 75.0% 0.0% 75.0% 0.0% 75.0% 0.0% 75.0% 0.0% 75.0% 0.0% 75.0% 0.0% 75.0% 0.0% 75.0% 0.0% 75.0% 0.0% 75.0% 0.0% 75.0% 0.0% 75.0% 0.0% 75.0% 0.0% 75.0% 0.0% 75.0% 0.0% 75.0% 0.0% 75.0% 0.0% 75.0% 0.0% 75.0% 0.0% 75.0% 0.0% 75.0% 0.0% 75.0% 0.0% 75.0% 0.0% 75.0% 0.0% 75.0% 0.0% 75.0% 0.0% 75.0% 0.0% 75.0% 0.0% 75.0% 0.0% 75.0% 0.0% 75.0% 0.0% 75.0% 0.0% 75.0% 0.0% 75.0% 0.0% 75.0% 0.0% 75.0% 0.0% 75.0% 0.0% 75.0% 0.0% 75.0% 0.0% 75.0% 0.0% 75.0% 0.0% 75.0% 0.0% 75.0% 0.0% 75.0% 0.0% 0.0% 0.0% 0.0% 0.0% 0.0% 0.0%	Off 2 1 0 2 0 0 1 2 0 0 8 4th:	6-7 sound Def ' 0 2 6 2 1 3 3 6 0 1 24	ds Tot 2 3 6 4 1 3 4 8 0 1 3 2 2 7 5	PF 0 3 2 3 1 1 0 2 1 1 1 3 .0%	6 0 3 15 11 8 7 6 0 0 Game	A 0 0 2 3 3 0 3 1 0 12 12 11 11 11 11 11 11 11 11 11 11 11	TO 3 1 3 4 4 4 3 1 0 0 1 1 20 20 2nd	Blk 0 0 0 0 0 1 1 0 0 0 0 0 0 0 0 0 0 0 0	Stil 0 0 1 0 3 0 2 1 0 7 F	Min 16 13 30 31 38 21 20 27 4 200 Deadba
14 44 00 01 03 10 11 12 32 1st Office Cech	FT% 35 60%  Trida 56 • 4-11, 0-2  Player  Moore, Kristaia  Robinson, Palage  Washington, Delicia  Smith, Klara  Nakkasogiu, Funda  Nakkasogiu, Funda  Nakkasogiu, Funda  Nakkasogiu, Funda  Nakkasogiu, Funda  Nakkasogiu, Funda  Team  Team  Team  Totals  -15% 41 38 56 20d.  Teit 68 750%  FT% 68 750%  FT% 68 750%  Teit 68 750%	f f g g g g g 6-13 2-8 0-0 cooks, Primm	Total FG-FG/2-3 0-0 1-8 4-11 4-12 3-9 2-4 2-3 0-2 18-52 46.2% 25.0% 0.0% Metta Ron. Florida	3-Ptr FG-FGA 1-1 0-0 1-4 3-6 3-9 2-7 1-2 0-0 0-2 11-31 3-4 3-4 8-8 Washingt d 4th	0.0% FT-FTA 1-2 0-0 0-0 4-4 0-0 0-0 2-2 4 0-0 9-12 50.0% con,Delicia	Off 2 1 0 2 0 0 1 2 0 0 8 4th:	6-7 ound Def ' 0 2 6 2 1 3 3 6 0 1 24	ds Tot 2 3 6 4 1 3 4 8 0 1 3 2 2 7 5	PF 0 3 2 3 1 1 0 0 2 1 1 1 3 0.0%	6 0 3 15 11 8 7 6 0 0 Game	A 0 0 2 3 3 0 3 1 0 12 12 11-19-1	TO 3 1 3 4 4 4 3 1 0 0 1 1 20 20 2nd	Blk 0 0 0 0 1 1 0 0 0 0 0 0 0 0 0 0 0 0 0	Stil 0 0 1 0 3 0 2 1 0 7 F	Min 16 13 30 31 38 21 20 27 4

**GAINESVILLE, Fla.** -- Auburn sophomore Unique Thompson picked up her seventh double-double of the season, but the Tigers came up short in a 78-69 loss to No. 10 Tennessee Thursday night in the SEC opener for both teams at Auburn Arena.

The Tigers (12-2, 0-1 SEC) had trouble getting shots to fall, despite having 20 more attempts from the floor than the Lady Vols (12-1, 1-0). Meanwhile, Tennessee shot 54 percent from the field and pulled away late to secure the win.

Thompson finished with 19 points and 12 rebounds along with two assists, two steals and a block in 36 minutes of action. All five Auburn starters scored in double figures. Crystal Primm had 16 points, Daisa Alexander added 13, and Janiah McKay had 10.

Freshman Erin Howard, making her first career start in place of injured senior Emari Jones, scored a career-high 11 points, including three 3-pointers, to go along with four rebounds.

Auburn forced Tennessee into 23 turnovers but was only able to convert those into 20 points. Neither bench was effective – Auburn's bench was held scoreless while the Lady Vols got just three points from their reserves. The Lady Vols also outrebounded Auburn 43-29.

Tennessee went on a 9-3 run over the last four minutes of the third quarter to take a 58-50 lead into the fourth. But Auburn answered quickly with back-to-back 3-pointers from Howard in less than a minute to cut the lead to two and force a quick UT timeout. The Lady Vols would push their lead back to five points, but a 6-0 run with a pair of baskets from Primm gave Auburn a 62-61 lead with 5:41 to play. From there, though, Tennessee would never trail again, going on a 9-2 run over the next three minutes.

Auburn shot 34.3 percent from the field, the second-lowest percentage of the season, while Tennessee hit 54 percent of its shots, including a 7-for-15 (46.7%) clip from 3-point range.

Tennessee's Meme Jackson led all scorers with 27 points, including a 5-for-8 night from beyond the 3-point arc. Rennia Davis added 23 points and 14 rebounds.

# Game 16: Jan. 10, 2019 Auburn 66, Alabama 56 Coleman Coliseum Tuscaloosa, Ala.

	10/19 7 p.m. CT at Ti														
Au	burn 66 • 14-2, 2-1	SEC	Total	3-Ptr		D-1-	ounc								
	Plaver			FG-FGA	ET-ETA		Def 1		PF	TP		то	DII	CH	Min
20	Unique Thompson	f	6-7	0-0	0-4	3	6	9	1	12	1	3	0	1	34
24	Erin Howard		1-7	0-4	0-0	1	1	2	2	2	5	0	1	3	30
00	Daisa Alexander		9-13	3-6	1-1	Ô	3	3	2	22	2	1	0	4	30
23	Crystal Primm	9	5-9	0-1	0-0	0	3	3	3	10	4	5	0	1	27
33	Janiah McKay	9	3-7	0-1	2-2	n	5	5	2	8	3	4	0	5	32
01	Robyn Benton	,	1-5	1-2	0-0	0	2	2	0	3	0	1	0	1	11
02	Brooke Moore		0-0	0-0	0-0	0	0	0	1	ol	0	1	0	1	7
03	Erica Sanders		3-3	0-0	0-0	0	0	0	3	6	1	0	0	2	21
04	Abigayle Jackson		1-1	0-0	1-1	0	0	0	1	3	0	2	1	1	7
10	Kiyae' White		0-0	0-0	0-0	0	0	0	0	0	0	0	0	0	1
	Team					1	2	3							
	Totals		29-52	4-14	4-8	5	22	27	15	66	16	17	2	16	200
1st		9.14	64 3%	3nt 5:11											Deadha
Ala	3FG %: 1-4 25.0% FT %: 2-2 100.0%	1-3 0-4 SEC	33.3%	2-5 1-1	45.5% 40.0% 100.0%	4th:	8-12 0-2 1-1	- (	5.7% 3.0% 3.0%	Gami	4-1 4-1	4 2	5.8% 8.6% 0.0%		
Ala	FT %: 2-2 100.0%	0-4	33.3%	2-5	40.0%		0-2	100	0.0%	Game	4-1	4 2	8.6%		eboun
	FT %: 2-2 100.0%	0-4	33.3% 0.0% Total	2-5 1-1	40.0% 100.0%	Reb	0-2 1-1	ioc is	0.0%	TP	4-1	4 2	8.6% 0.0%	R	ebouni 2
	FT%: 2-2 100.0% sbama 56 • 9-7, 1-2 \$	0-4	33.3% 0.0% Total	2-5 1-1 3-Ptr	40.0% 100.0%	Reb	0-2 1-1	is Tot	3.0% 3.0%		4-1	4 2	8.6% 0.0%	R	ebouni 2
22	FT%: 2-2 100.0% sbama 56 ● 9-7, 1-2 S Player	SEC	33.3% 0.0% Total FG-FGA 5-9 6-16	3-Ptr FG-FGA 0-0 4-8	FT-FTA 2-2 2-3	Reb Off I	0-2 1-1 lound Def 1	is Fot 8	PF 3	TP 12 18	A 0 3	TO 2 4	Blk 0.0%	Stl 1	Min 36 35
## 22 40	bama 56 • 9-7, 1-2 :  Player Copeland, Ariyah Walker, Jasmine Abrams, Megan	0-4 SEC	33.3% 0.0% Total FG-FGA 5-9 6-16 1-6	3-Ptr FG-FGA 0-0 4-8 0-2	FT-FTA 2-2 2-3 0-0	Reb Off I	0-2 1-1 10und Def 1 5 2	is Tot 8	PF 3 1 2	TP 12 18 2	A 0 3 3	TO 2 4 2	Blk 0.0%	Sti 1 3	Min 36 35 22
22 40 01 04	Player Copeland, Ariyah Walker, Jasmine Abrams, Megan Johnson, Cierra	SEC f	33.3% 0.0% Total FG-FGA 5-9 6-16 1-6 4-13	3-Ptr FG-FGA 0-0 4-8 0-2 0-6	FT-FTA 2-2 2-3 0-0 0-1	Reb Off I 3 3 0 2	0-2 1-1 100und Def 1 5 2 3 4	100 ds Tot 8 5 3 6	PF 3 1 2 2 2	TP 12 18 2 8	A 0 3 3 6	TO 2 4 2 6	Blk 0.0% 0.0%	Stl 1 3 1 2	Min 36 35 22 38
22 40 01 04 23	player Copeland, Ariyah Walker, Jasmine Abrams, Megan Johnson, Cierra Wade, Shaquera	o-4 SEC	33.3% 0.0% Total FG-FGA 5-9 6-16 1-6 4-13 5-9	3-Ptr FG-FGA 0-0 4-8 0-2 0-6 3-5	FT-FTA 2-2 2-3 0-0 0-1 0-1	Reb Off I 3 3 0 2	0-2 1-1 0ound Def 1 5 2 3 4	1s Tot 8 5 3 6	PF 3 1 2 2 3	TP 12 18 2 8 13	A 0 3 3 6 1	TO 2 4 2 6 6 6	Blk 0.0% 0.0%	Stl 1 3 1 2 1	Min 36 35 22 38 36
22 40 01 04 23 05	hama 56 • 9-7, 1-2 !  Player Copeland, Ariyah Walker, Jasmine Abrams, Megan Johnson, Cierra Wade, Shaquera Barber, Hannah	0-4 SEC	33.3% 0.0% Total FG-FGA 5-9 6-16 1-6 4-13 5-9 1-2	3-Ptr FG-FGA 0-0 4-8 0-2 0-6 3-5 1-2	FT-FTA 2-2 2-3 0-0 0-1 0-1 0-0	Reb Off I 3 3 0 2 0	0-2 1-1 10und Def 1 5 2 3 4 0	1s Tot 8 5 3 6 0	PF 3 1 2 2 3 2	TP 12 18 2 8 13 3	A 0 3 3 6 1 1	TO 2 4 2 6 6 2	Blk 0 0 0 0 0 0 0	Stl 1 3 1 2 1 1 1	Min 36 35 22 38 36 18
22 40 01 04 23 05	hama 56 • 9-7, 1-2 :  Player Copeland, Ariyah Walker, Jasmine Abrams, Megan Johnson, Cierra Wade, Shaquera Barber, Hannah Berry, Taylor	0-4 SEC	33.3% 0.0% Total FG-FGA 5-9 6-16 1-6 4-13 5-9 1-2 0-0	3-Ptr FG-FGA 0-0 4-8 0-2 0-6 3-5 1-2 0-0	FT-FTA 2-2 2-3 0-0 0-1 0-1 0-0 0-0	Reb Off I 3 3 0 2 0 0	0-2 1-1 5 2 3 4 0 1	100 100 100 100 100 100	PF 3 1 2 2 3 2 0	TP 12 18 2 8 13 3	A 0 3 3 6 1 1 0	TO 2 4 2 6 6 2 0	BIK 0.0% 0.0% 0 0 0 0	Stl 1 3 1 2 1 1 0	Min 36 35 22 38 36 18 2
22 40 01 04 23 05 10	hbama 56 • 9-7, 1-2 :  hbama 56 • 9-7, 1-2 :  Player Copeland, Ariyah Walker, Jasmine Abrams, Megan Johnson, Cierra Wade, Shaquera Barber, Hannah Berry, Taylor Cruce, Allie Craig	0-4 SEC	Total FG-FGA 5-9 6-16 1-6 4-13 5-9 1-2 0-0 0-0	3-Ptr FG-FGA 0-0 4-8 0-2 0-6 3-5 1-2 0-0 0-0	#0.0% 100.0% FT-FTA 2-2 2-3 0-0 0-1 0-1 0-0 0-0 0-0	Reb Off I 3 3 0 2 0 0 0	0-2 1-1 100und Def 1 5 2 3 4 0 1 0	100 ds Tot 8 5 3 6 0 1 0	PF 3 1 2 2 3 2 0 0	TP 12 18 2 8 13 3 0	A 0 3 3 6 1 1 0 0	TO 2 4 2 6 6 2 0 0	BIK 0.0% 0.0% 0 0 0 0 0	Stl 1 3 1 2 1 1 0 0	Min 36 35 22 38 36 18 2
222 40 01 04 23 05 10 12 24	hbama 56 • 9-7, 1-2:  bbama 56 • 9-7, 1-2:  Player Copeland, Ariyah Walker, Jasmine Abrams, Megan Johnson, Cierra Wade, Shaquera Barber, Hannah Berry, Taylor Cruce, Allie Craig Benjamin, De'Sha	0-4 SEC	33.3% 0.0% Total FG-FGA 5-9 6-16 1-6 4-13 5-9 1-2 0-0 0-0	3-Ptr FG-FGA 0-0 4-8 0-2 0-6 3-5 1-2 0-0 0-0 0-0	#0.0% 100.0% FT-FTA 2-2 2-3 0-0 0-1 0-1 0-0 0-0 0-0	Reb Off I 3 3 0 2 0 0 0 0	0-2 1-1 10 unc Def 1 5 2 3 4 0 1 0 0 2	ds Tot 8 5 3 6 0 1 0 0 2	PF 3 1 2 2 3 2 0 0 0 0	TP 12 18 2 8 13 3 0 0	A 0 3 3 6 1 1 0 0	TO 2 4 2 6 6 2 0 0 3	Blk 0.0% 0.0% 0.0% 0.00 0.00 0.00 0.00	Sti 1 3 1 2 1 1 0 0 0 0	Min 36 35 22 38 36 18 2 5 4
222 40 01 04 23 05 10 12 24	Ffw. 22 100.0% bbama 56 • 9-7, 1-2: Player Copeland, Ariyah Walker, Jasmine Abrams, Megan Johnson, Cierra Wade, Shaquera Barber, Hannah Berry, Taylor Cruce, Allie Craig Benjamin, De'Sha Knight, Ashley	0-4 SEC	Total FG-FGA 5-9 6-16 1-6 4-13 5-9 1-2 0-0 0-0	3-Ptr FG-FGA 0-0 4-8 0-2 0-6 3-5 1-2 0-0 0-0	#0.0% 100.0% FT-FTA 2-2 2-3 0-0 0-1 0-1 0-0 0-0 0-0	Reb Off I 3 3 0 2 0 0 0 0 0	0-2 1-1 5 2 3 4 0 1 0 2 0	ds Tot 8 5 3 6 0 1 0 0 2 1	PF 3 1 2 2 3 2 0 0	TP 12 18 2 8 13 3 0	A 0 3 3 6 1 1 0 0	TO 2 4 2 6 6 2 0 0	BIK 0.0% 0.0% 0 0 0 0 0	Stl 1 3 1 2 1 1 0 0	Min 36 35 22 38 36 18 2
Ala 222 40 001 004 23 005 10 12 24 25	hbama 56 • 9-7, 1-2:  bbama 56 • 9-7, 1-2:  Player Copeland, Ariyah Walker, Jasmine Abrams, Megan Johnson, Cierra Wade, Shaquera Barber, Hannah Berry, Taylor Cruce, Allie Craig Benjamin, De'Sha	0-4 SEC	33.3% 0.0% Total FG-FGA 5-9 6-16 1-6 4-13 5-9 1-2 0-0 0-0	3-Ptr FG-FGA 0-0 4-8 0-2 0-6 3-5 1-2 0-0 0-0 0-0	#0.0% 100.0% FT-FTA 2-2 2-3 0-0 0-1 0-1 0-0 0-0 0-0	Reb Off I 3 3 0 2 0 0 0 0 0 1 4	0-2 1-1 5 2 3 4 0 1 0 0 2 0 3	ds Tot 8 5 3 6 0 1 0 0 2	PF 3 1 2 2 3 2 0 0 0 0 0	TP 12 18 2 8 13 3 0 0 0	A 0 3 3 6 1 1 0 0 0 0	TO 2 4 2 6 6 2 0 0 3	Blk 0.0% 0.0% 0.0% 0.00 0.00 0.00 0.00	Stl 1 3 1 2 1 1 0 0 0 0 0	Min 36 35 22 38 36 18 2 5 4
222 40 001 004 23 005 10 112 224 225	Ffw: 22 100.0%  shama 56 • 9-7, 1-2:  Player  Copeland, Ariyah  Walker, Jasmine Abrams, Megan  Johnson, Cierra  Wade, Shaquera  Barber, Hannah  Berry, Taylor  Cruce, Allie Craig  Benjamin, De'Sha  Knight, Ashley  Team  Totals	0.4 SEC f f f g g q	33.3% 0.0% Total FG-FGA 5-9 6-16 4-13 5-9 1-2 0-0 0-0 0-0 22-55 33.3% 50.0%	3-Ptr FG-FGA 0-0 4-8 0-2 0-6 3-5 1-2 0-0 0-0 0-0 0-0 3-5 1-3 3-7 1-7 1-7 1-7 1-7 1-7 1-7 1-7 1-7 1-7 1	40.0% FT-FTA 2-2 2-3 0-0 0-1 0-0 0-0 0-0 0-0 0-0 4-7 41.2% 60.0%	Reb Off I 3 3 0 2 0 0 0 0 1 4 13	0-2 1-1 5 2 3 4 0 1 0 0 2 0 3	15 15 16 10 10 10 10 10 10 10 10 10 10	PF 3 1 2 2 3 2 0 0 0 0 0	TP 12 18 2 8 13 3 0 0 0 0	A 0 3 3 6 1 1 0 0 0	TO 2 4 2 6 6 6 2 0 0 3 3 0 25	Blk 0.0% 0.0% 0 0 0 0 0 0 0 1	Stil 1 3 1 1 2 1 1 1 0 0 0 0 0 9	Min 36 35 22 38 36 18 2 5 4 4
22 40 01 04 23 05 10 12 24 25	File: 22 1000% bbama 56 + 9-7, 1-2: Player Copeland, Ariyah Walker, Jasmine Abrams, Megan Johnson, Cierra Walker, Jasmine Abrams, Megan Johnson, Cierra Barber, Hannah Berry, Taylor Cruce, Alie Craig Berry, Mile Craig Berry, Mile Craig Berry, Mile Craig Berry, Mile Craig File: 30 20 20 20 20 20 20 20 20 20 20 20 20 20	9 9 9 9 9 v Ove	33.3% 0.0% Total FG-FGA 5-9 6-16 1-6 4-13 5-9 1-2 0-0 0-0 0-0 22-55 33.3% 50.0% rstreet, Roa-None.	3-Ptr FG-FGA 0-0 4-8 0-2 0-6 3-5 1-2 0-0 0-0 0-0 0-0 8-23 3rd: 7-17 3-5 3rd: 7-2-7 3-5 3rd: 7-2-7 3-5 3rd: 7-3-7 3-7 3-7 3-7 3-7 3-7 3-7 3-7 3-7 3-	60.0% FT-FTA 2-2 2-3 0-0 0-1 0-1 0-0 0-0 0-0 0-0 4-7 41.2% 60.0%	Reb Off I 3 3 0 2 0 0 0 0 1 4 13	0-2 1-1 100und Def 1 5 2 3 4 0 1 0 0 2 0 3 2 0 3 2 0 1 0 1 0 0 0 0 0 0 0 0 0 0 0 0 0 0 0	15 15 16 10 10 10 10 10 10 10 10 10 10	PF 3 1 2 2 3 2 0 0 0 0 133 2.0%	TP 12 18 2 8 13 3 0 0 0 0 0	A 0 3 3 6 1 1 0 0 0 0 14 4 4 4 4 4 4 4 4 4 4 4 4	TO 2 4 2 6 6 6 2 0 0 3 0 25 555 4 3 3 3 7 5	BIK 0.0% 0.0% 0.0% 0.0% 0.0% 4.8% 7.1%	Stl 1 3 1 2 1 1 1 0 0 0 0 0 9	Min 36 35 22 38 36 18 2 5 4 4
22 40 01 04 23 05 10 12 24 25	File: 22 1 1000% Dahma 56 4 9-7, 1-2: Player Copeland, Ariyah Walker, Jasmine Walker, Jasmine Johnson, Cierra Wade, Shaquera Barber, Hannah Berry, Taylor Gruce, Allie Craig Gruce, Allie Craig From State St	0.4 SEC f f f g g q	33.3% 0.0% Total FG-FGA 5-9 6-16 1-6 4-13 5-9 1-2 0-0 0-0 0-0 0-0 0-0 0-0 0-0 0-0 0-0 0	3-Ptr FG-FGA 0-0 4-8 0-2 0-6 3-5 1-2 0-0 0-0 0-0 0-0 8-23 3rd: 7-17 2-8 3-5 3-5 3-5 3-5 3-7 3-7 3-7 3-7 3-7 3-7 3-7 3-7 3-7 3-7	40.0% FT-FTA 2-2 2-3 0-0 0-1 0-0 0-0 0-0 0-0 0-0 4-7 41.2% 60.0%	Reb Off I 3 3 0 0 2 0 0 0 0 0 1 1 4 4th:	0-2 1-1 100und Def 1 5 2 3 4 0 1 0 0 2 0 3 2 0 3 2 0 1 0 1 0 0 0 0 0 0 0 0 0 0 0 0 0 0 0	ds Tot 8 5 3 6 0 1 0 0 2 1 7 3 3 3	PF 3 1 2 2 3 2 0 0 0 0 0 13 2.0%	TP 12 18 2 8 13 3 0 0 0 0	A 0 3 3 3 6 1 1 0 0 0 0 0 14 4 5 22 4 5 6 7 6 7 6 7 6 7 6 7 6 7 6 7 6 7 6 7 6	TO 2 4 2 6 6 6 2 0 0 3 3 0 25	Blk 0 1 1 0 0 0 0 0 1 1 2 0.0% 4.8% Fa	Stil 1 3 1 2 1 1 1 0 0 0 0 9 9 1 F F	Min 36 35 22 38 36 18 2 5 4 4

**TUSCALOOSA** -- Daisa Alexander scored 22 points and had four steals as Auburn used a strong defensive effort to earn a 66-56 win over Alabama Thursday night at Coleman Coliseum.

The Tigers (14-2, 2-1 SEC) scored 42 of their 66 points in the paint, hitting 25-of-38 two-point shots (65.7%). Auburn also forced Alabama (9-6, 1-2) into 25 turnovers that turned into 28 Auburn points.

Alexander scored 22 points for the second straight game, matching her season-high and coming within three points of a career high. Unique Thompson added 12 points along with a game-high nine rebounds, and Crystal Primm scored 10. Nine of the 10 Auburn players that saw playing time had at least one steal; Alexander's four swipes led the way while freshman Erin Howard had three steals along with a team-best five assists.

Janiah McKay added eight points, five rebounds, three assists and two steals, and senior Erica Sanders hit all three shots she took for a six-point night along with a pair of steals.

For the game, Auburn shot 55.8 percent from the floor, their second-best shooting night of the season. The Tigers got to the rim repeatedly in the fourth quarter, scoring 16 of their 17 fourth-quarter points in the paint as the high-low play worked well for Auburn.

The Tigers led 17-13 at the end of the first period. But Auburn turned up its defensive pressure in the second, going on an 11-3 run over the first four minutes to extend their advantage to as much as 15 points before Alabama cut it to a 13-point game at halftime, 36-23.

Auburn dealt with turnover troubles and a scoring drought in the third quarter, turning the ball over seven times in the period as Alabama cut the deficit to as few as five points. But Auburn's defensive pressure came alive in the fourth quarter as a pair of fast-break baskets off steals – one from Alexander and one from Primm – pushed Auburn's lead back to double-digits at 57-46 with 5:07 to play. The rest of the way, Auburn had just one possession without a basket as Alabama was unable to cut any further into the lead.

#### Game 17: Jan. 14, 2019 #7 Mississippi State 85, Auburn 59 Auburn Arena Auburn. Ala.

	sissippi State vs Aub /14/19 6:00 p.m. at /		urn Are	na A	uburn.	Ala.									
	ssissippi State 85 • 1				,										
7113	ssissippi State 65 • 1	0-1,	Total	3-Ptr		0-6	noun								
										1					
ŧ	Player			FG-FGA					PF	TP		TO		Stl	Min
15	Howard, Anriel	f	2-7	0-1	3-4	2	6	8	4	. 7	5	5	0	1	28
5	Bibby,Chloe	f	3-9	3-6	2-3	1	4	10	1	11	1	2	0	2	32
5	McCowan, Teaira	с	9-10	0-0	4-4	4	6	10	3	22	0	1 2	3	1	23
0	Holmes, Jazzmun	9	3-5 5-8	0-0	2-2 0-1	0	0		2	10	2	4	0	2	33 26
4	Danberry, Jordan	9	0-2	0-0	2-4	1	1	1	0	2	2	1	0	0	
12	Taylor, Myah		2-6	1-4	2-4	1	0	1	1	7	1	1	0	0	14
12	Espinoza-Hunte, Andra Carter, Jessika		4-4	0-0	6-6	3	3	6	2	14	0	0	0	0	17
1	Wiggins, Xaria		1-1	0-0	1-2	1	1	2	0	3	0	1	0	0	4
1	Tate,Nvah		0-1	0-0	0-0	0	0	0	0	0	0	0	0	0	1
20	Scott,Bre'Amber		0-1	0-0	1-2	1	2	3	2	1	0	3	1	1	15
.3	Team		0"2	0.0	1.2	0	2	2	_	1	U	٥	1	1	13
	Totals		29-55	4-12	23-30	15	28	43	17	85	16	20	5	8	200
1 st	- FG %: 6-12 50.0% 2nd: 3FG %: 1-2 50.0% FT %: 9-12 75.0%	6-10 2-4 2-2	60.0% 50.0% 100.0%	3rd: 11-11 1-3 3-4	3 61.1% 33.3% 75.0%	4th:	6-15 0-3 9-12		0.0% 0.0% 5.0%	Gami	a: 29- 4-: 23-	12 3	i2.7% i3.3% i6.7%		Deadbal ebound 4,1
lu	burn 59 • 14-3, 2-2 5	SEC													
			Total	3-Ptr		Ret	oun	ds .							
z	Player		FG-FGA	FG-FGA	FT-FTA	Off	Def	Tot	PF	TP	A	TO	Blk	Stl	Min
0	Unique Thompson	f	0-0	0-0	2-2	1	3	4	4	2	0	3	0	0	22
4	Erin Howard	f	0-0	0-0	0-0	0	0	0	2	0	0	0	0	0	15
10	Daisa Alexander	q	7-13	1-5	3-6	2	3	5	4	18	1	5	0	3	25
13	Crystal Primm	g	6-15	0-0	2-7	1	0	1	2	14	1	2	0	7	33
13	Janiah McKay	9	3-14	0-3	0-1	1	2	3	3	6	3	1	0	2	30
1	Robyn Benton		1-6	0-3	1-2	0	1	1	1	3	0	0	0	1	9
12	Brooke Moore		6-11	4-9	0-0	0	0	0	2	16	0	2	1	1	17
13	Erica Sanders		0-0	0-0	0-0	0	1	1	3	0	3	0	1	0	23
14	Abigayle Jackson		0-0	0-0	0-0	0	0	0	2	0	0	2	0	1	14
.0	Kiyae' White Team		0-0	0-0	0-0	0	1	1 8	2	0	0	1	0	0	12
	Totals		23-59	5-20	8-18	10	14	24	25	59	8	16	2	15	200
1/2	- FG %: 5-12 41.7% 2nd:	7-18	38 9%	3rd: 7:15	46.7%	400	4-14		8.6%	Com	e: 23-	co :	19.0%	- 1	Deadhal
	3FG %: 0-2 0.0% FT %: 2-5 40.0%	1-4	25.0% 50.0%	2-6 1-3	33.3% 33.3%	4011	2-8 4-8	2	5.0%		5-3	20 2	5.0%		ebound 7
ech	cials: Jesse Dickerson, Maj Fr nnical fouls: Mississippi State ndance: 1908		e. Auburn	-None.											
	re by periods	1st	2nd 3rd		Total				In	0	ff .	2nd	Fa		
	sissippi State	22	16 26		85		Point MS	s	Paint 44	T/	U C	hanci 18	Bro		Bench 27
				14											
Miss Aub	urn	12	16 17	14	59		AU		20	21		11	1		19

**AUBURN** -- Three Auburn players scored in double-figures, but No. 7/6 Mississippi State was too much for the Tigers in an 85-59 Bulldog win Monday night at Auburn Arena

The Tigers (14-3, 2-2 SEC) kept alive their streak of forcing at least 20 opponent turnovers and posted 15 steals, but Mississippi State (16-1, 4-0) took advantage of both size and transition opportunities to pull away in the second half.

Daisa Alexander led Auburn with 18 points and five rebounds; it was her third straight game as Auburn's leading scorer. Brooke Moore hit four 3-pointers and added 16 points off the bench, and Crystal Primm had 14 points and a career-high seven steals. Janiah McKay and Erica Sanders had three assists apiece.

Mississippi State shot 52.7 percent from the field with a combined 67 of their 85 points coming in the paint (44) or at the free-throw line (23). Auburn was 39 percent from the floor for the night and struggled at the charity stripe, hitting just 8-of-18 attempts.

Auburn scored 20 points off 20 MSU turnovers; the Tigers have forced at least 20 turnovers in nine straight games. Primm's seven steals were the most by an Auburn player since Alexander had seven at LSU last year.

The Tigers' defense kept things close for most of the first half as a 12-point Bulldog lead was whittled down to just four points after a steal and 3-pointer from Moore made it 28-24 with 4:37 left in the half. But a pair of late Bulldog 3-pointers and missed opportunities for Auburn at the free-throw line gave State a 38-28 halftime lead.

Auburn cut it to eight early in the third quarter, but State went on a 16-4 run, paced by transition baskets, to take a 54-36 lead. That would become a 64-45 lead at the end of the period, and Auburn would get no closer the rest of the way.

Teaira McCowan led Mississippi State with 22 points and 10 rebounds. Jessika Carter added 14 points off the hench.

# Game 18: Jan. 17, 2019 Auburn 72, Vanderbilt 70 Memorial Gym Nashville, Tenn.

		01	/17/	19 7 p.n	n. at Na	shvi	lle,	Ter	ın.						
Aul	burn 72 • 15-3 (3-2	SEC	)												
			Total				ooun								
	Player		FG-FG	A FG-FGA	FT-FTA	Off	Def	Tot	PF	TP	Α	TO	Blk	Stl	M
20	Unique Thompson	f	8-13	0-0	0-3	5	8	13	3	16	0	1	- 1	2	
24	Erin Howard	f	1-7	0-4	0-0	2	1	3	1	2	0	2	0	0	1
00	Daisa Alexander	g	5-15	2-6	2-2	2	1	3	1	14	0	1	0	2	1
23	Crystal Primm	a	3-6	0-0	2-3	3	1	4	3	8	4	2	0	4	1 3
33	Janiah McKay	9	9-18	1-5	0-0	0	0	0	3	19	6	2	0	4	
01	Robyn Benton		2-3	1-2	3-3	2	1	3	1	8	0	0	0	0	
02	Brooke Moore		0-1	0-0	0-0	0	0	0	1	0	0	1	0	0	
03	Erica Sanders		2-4	1-1	0-0	0	0	0	4	5	0	0	0	0	
04	Abigayle Jackson		0-0	0-0	0-0	0	0	0	1	0	0	0	0	0	
10	Kivae' White		0-0	0-0	0-0	0	0	0	0	0	0	0	0	0	0
	Team					1	0	1				1			
	Totals		30-6	7 5-18	7-11	15	12	27	18	72	10	10	1	12	21
		9-17	52.9%	3rd: 6-1		4th:	11-1		4.7%	Gam	e: 30		44.8%		Dea
	3FG %: 0-5 0.0% FT %: 2-2 100.0%	1-5	20.0%	3-5			1-3		3.3%				27.8%		Rebo
	nderbilt University 7			-											
	· · · · · · · · · · · · · · · · · · ·		Total				ooun								
	Player		FG-FG	A FG-FGA	FT-FTA	Off	Def	Tot	PF	TP	Α	TO	Blk	Stl	M
24	NEWBY, Autumn	f	3-3	0-0	1-2	3	7	10	4	7	3	7	0	1	
34	FASOULA, Mariella	f	5-10	0-0	2-2	2	5	7	2	12	3	3	2	0	
10	WALKER, Cierra	g	8-12	8-12	1-2	0	4	4	1	25	1	3	0	1	4
30	CARTER, LEALEA	g	4-7	0-0	6-6	0	2	2	2	14	6	6	0	1	1
35	CLEMONS-GREEN, Kal	lei g	3-6	1-1	1-1	0	2	2	3	8	5	2	0	1	
01	Sarah Gordon		0-1	0-0	0-0	1	0	1	0	0	1	0	0	0	
22	HORROCKS, Bree		2-2	0-0	0-2	0	1	1	2	4	0	0	0	0	1
	Team					0	3	3							
	Totals		25-4	9-13	11-15	6	24	30	14	70	19	21	2	4	21
		8-14	57.1%	3rd: 5-1		4th:			2.5%	Gam	e: 25		61.0%		Dea
	3FG %: 3-5 60.0% FT %: 3-4 75.0%	4-5	80.0%	1-3			6.9		6.7%				69.2%		Rebo
					3.0%		5-9		/4						-
	ials: Tina Napier, Joseph Va Inical fouls: Auburn-None, V														
	ndance: 1835	andel	DIIC UNIV	versity-Nor	ie.										
					Total				In	0		2nd		nst	
Aub	re by periods	1st 10		rd 4th	72		Poin	he .	In Paint				Fi e Br		Res
	urn derbilt University	20		1 17	70		AU		38	ż	4	19	-	4	1
vani	derbiit University	20	22	11/1	/0		VAN	DY	26	1	7	7		2	4
l set l	FG - AU 4th-00:09, VANDY 4th	-00-25								core t		2 41			

**NASHVILLE, Tenn.** -- Auburn completed one of the biggest comebacks in school history Thursday night, rallying from a 20-point third-quarter deficit to earn a 72-70 win over Vanderbilt at Memorial Gym.

Freshman Robyn Benton hit a jumper in the paint and drew a foul with 8.6 seconds to play to give Auburn the lead for just the second time in the game at 71-70. She sank the free throw to push the lead to two points, and Vandy's baseline jumper at the buzzer fell short.

Auburn (15-3, 3-2 SEC) fought back from a huge deficit for the second straight trip to Memorial Gym. In 2017, the Tigers trailed by 17 midway through the third quarter before rallying for a 64-59 win.

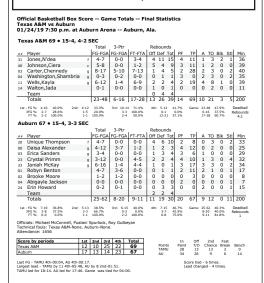
Janiah McKay led the Tigers with 19 points and six assists. Unique Thompson picked up her eighth double-double of the season with 16 points and 13 rebounds, and Daisa Alexander overcame a slow start to post a 14-point night; 12 of those came in the second half.

The Tigers overcame Vanderbilt shooting 61.0 percent from the floor, including a 69.2-percent clip on 3-pointers. The Commodores had made six total 3-pointers in SEC play before knocking down nine tonight; eight of those came from Cierra Walker, who scored a game-high 25 points.

Vanderbilt led 42-29 at halftime as the Tigers had no answer for Walker's outside shooting; she made six treys in the first half. Her seventh pushed the Vandy advantage to 18 points early in the third quarter, and the Commodores went up 49-29 with 7:53 to play.

A three-point play by Primm with 3:21 to play tied the game for the first time all night. The teams traded buckets on the next three possessions before a missed Vandy free throw gave Auburn its first opportunity to take the lead. McKay hit an 18-foot jumper with just over a minute to play to give the Tigers a 69-68 lead, its first of the night. After a Vanderbilt timeout, the Commodores went back up 70-69 on an Autumn Newby layup with 22 seconds left. But Benton drove into the paint, drew contact, and saw her shot fall after hitting the rim three times to give the Tigers their final lead.

#### Game 19: Jan. 24, 2019 #24 Texas Ac-M 69, Auburn 67 Auburn Arena Auburn, Ala.



AUBURN -- Auburn fought back from an 11-point fourth-quarter deficit to tie the game in the closing seconds, but No. 24 Texas A&M scored with four seconds to play to give the Aggies a 69-67 win Thursday night at Auburn Arena

The Tigers (15-4, 3-3 SEC) tied the game 67-67 on a runner by Janiah McKay with 17 seconds left, but the Aggies' Chennedy Carter scored the final two of her game-high 28 points on a jumper in the paint that proved to be the game-winner with four seconds left.

McKay led Auburn with 17 points while Daisa Alexander added 12. Robyn Benton scored 11 points, and Crystal Primm finished with 10 points and four steals. Unique Thompson led the Tigers with 10 rebounds.

The key stat in the second half was rebounding – the Aggies had 11 offensive rebounds in the second half that turned into 13 second-chance points. For the game, A&M out-rebounded Auburn 39-30.

Auburn shot 40.3 percent from the field and was 9-of-11 (81.8%) at the free-throw line. Texas A&M got to the line 28 times in the game, making 17 (60.7%); the Aggies shot 47.9 percent from the field.

The Tigers forced 21 turnovers – matching a season-high by Texas A&M – and converted those into 26 points. It was the 11th straight game for Auburn to force at least 20 opponent turnovers.

A6M extended their lead to as many as 11 points and led 63-52 with under four minutes to play. But the Tigers chipped away, cutting it to six and then to three on a pair of 3-pointers by Alexander. After her second triple, McKay stole the inbound pass and was fouled, making both free throws to cut the deficit to one point at 65-64. A second straight turnover led to a game-tying free throw by Primm.

Auburn missed a pair of scoring opportunities, but the Aggies missed the front end of two straight free-throw opportunities, giving McKay the chance to tie the game late. But with no timeouts left, Auburn was unable to stop Carter's game-winner, and Alexander's attempt at the buzzer fell short.

#### Game 20: Jan. 27, 2019 #25 Missouri 74, Auburn 65 Mizzou Arena Columbia, Mo.

Au	burn 65 • 15-5 (3-4 S	EC)	)												
		-	Total	3-Ptr		Ret	ounc	is							
	Player		FG-FGA	FG-FGA	FT-FTA	Off	Def 1	Tot	PF	TP	l A	то	Blk	StI	Min
00	Daisa Alexander	*	4-12	3-4	0-0	0	3	3	5	11	2	2	0	0	28
03	Frica Sanders	*	0-2	0-0	0-0	1	2	3	4	0	1	1	0	1	26
20	Unique Thompson		3-7	0-0	0-2	3	4	7	1	6	2	0	0	1	32
23	Crystal Primm		6-10	0-0	0-2	1	3	4	3	12	1	2	1	2	31
33	Janiah McKay		9-20	1-2	4-8	1	2	3	3	23	1	1	0	1	36
01	Robyn Benton		0-0	0-0	0-0	0	1	1	0	0	0	0	0	0	6
02	Brooke Moore		3-8	2-5	2-2	0	ô	ô	2	10	0	0	0	2	17
10	Kivae' White		1-1	0-0	1-2	1	1	2	1	3	0	0	0	0	8
24	Erin Howard		0-2	0-0	0-0	1	Ô	1	1	0	0	0	0	1	15
35	Natalie Kelly		0-0	0-0	0-0	0	0	ô	n	0	0	0	0	0	1
35	Team		0-0	0-0	0-0	4	0	4	U	U	U	U	U	U	,
	Totals		26-62	6-12	7-16	12		28	20	65	7	6	1	8	200
												_	-	-	
1st	1 - FG %: 1-14 7.1% 2nd: 1 3FG %: 0.1 0.0%	0-13	76.9% 100.0%	3rd: 8-15	53.3%	4th:	7-20	35	0.0%	Gam	e: 26	62	11.9%		Deadb tebou
	25 Mizzou 74 • 17-5 (5		Total FG-FGA	3-Ptr FG-FGA		Off	5-11 ound	is Tot	.5% PF	TP	7- A	TO	50.0% 43.8% Blk	Sti	4 Mi
#2	25 Mizzou 74 • 17-5 (5		SEC) Total	3-Ptr			5-11 iound	is .	5.5%	TP 30	7-:	16	13.8%		4 Mir
	25 Mizzou 74 • 17-5 (5	-3	SEC) Total FG-FGA	3-Ptr FG-FGA	FT-FTA	Off	5-11 lound Def 1	is Fot 4	PF 3 4	30 6	7- A	TO	13.8% Blk	Sti	Mir 39
## 03	25 Mizzou 74 • 17-5 (5  Player  Cunningham, Sophie	-3	SEC) Total FG-FGA 9-15	3-Ptr FG-FGA 6-12	FT-FTA 6-8	Off 0	5-11 lound Def 1 4 2 5	is fot 4	PF 3 4 2	30	A 1 2 1	TO 2	83.8% Blk 1	Stl 0	4 Mir 39 32
## 03 05	25 Mizzou 74 • 17-5 (5 Player Cunningham, Sophie Aldridge, Lauren Porter, Cierra Roundtree, Jordan	-3	SEC) Total FG-FGA 9-15 2-5 3-3 2-5	3-Ptr FG-FGA 6-12 2-4 0-0 1-2	FT-FTA 6-8 0-0 6-6 0-0	Off 0 0 2	5-11 00unc Def 1 4 2 5 4	1s Fot 4 2 7	PF 3 4 2 0	30 6 12 5	A 1 2 1 3	TO 2 1 2 1 1	Blk 1 0 3	Sti 0 0 1 1 0	Mir 39 32 23 20
## 03 05 21	25 Mizzou 74 • 17-5 (5 Player Cunningham, Sophie Aldridge, Lauren Porter, Cierra	-3	Total FG-FGA 9-15 2-5 3-3	3-Ptr FG-FGA 6-12 2-4 0-0	FT-FTA 6-8 0-0 6-6	Off 0 0 2	5-11 lound Def 1 4 2 5	is fot 4 2 7 4 8	PF 3 4 2 0 3	30 6 12	A 1 2 1	TO 2 1 2 1 1 1	Blk 1 0 3	Sti 0 0 1 0 0 0 0	Mir 39 32 23 20
## 03 05 21 22	25 Mizzou 74 • 17-5 (5 Player Cunningham, Sophie Aldridge, Lauren Porter, Cierra Roundtree, Jordan	-3	SEC) Total FG-FGA 9-15 2-5 3-3 2-5	3-Ptr FG-FGA 6-12 2-4 0-0 1-2	FT-FTA 6-8 0-0 6-6 0-0	Off 0 0 2	5-11 00unc Def 1 4 2 5 4	1s fot 4 2 7 4 8 2	PF 3 4 2 0	30 6 12 5	A 1 2 1 3	TO 2 1 2 1 1	Blk 1 0 3	Sti 0 0 1 1 0	Mir 39 32 23 20 34
## 03 05 21 22 23	Player Cunningham, Sophie Aldridge, Lauren Porter, Cierra Roundtree, Jordan Smith, Amber	-3	SEC) Total FG-FGA 9-15 2-5 3-3 2-5 4-8	3-Ptr FG-FGA 6-12 2-4 0-0 1-2 2-2	FT-FTA 6-8 0-0 6-6 0-0 4-5	Off 0 0 2 0 2	5-11 Def 1 4 2 5 4 6 1 2	1s fot 4 2 7 4 8 2	PF 3 4 2 0 3 3 0	30 6 12 5 14	A 1 2 1 3 4	TO 2 1 2 1 1 1	Blk 1 0 3 0	Sti 0 0 1 0 0 0 0	Mir 39 32 23 20 34
## 03 05 21 22 23 02	25 Mizzou 74 • 17-5 (5 Player Cunningham, Sophie Aldridge, Lauren Porter, Cierra Roundtree, Jordan Smith, Amber Levy, Akira	-3	Total FG-FGA 9-15 2-5 3-3 2-5 4-8 0-1	3-Ptr FG-FGA 6-12 2-4 0-0 1-2 2-2 0-0	6-8 0-0 6-6 0-0 4-5 1-2	Off 0 0 2 0 2	5-11 Def 1 4 2 5 4 6	1s fot 4 2 7 4 8 2	PF 3 4 2 0 3 3 0 2	30 6 12 5 14 1 1	A 1 2 1 3 4 4	TO 2 1 2 1 1 5	Blk 1 0 3 0 0	Sti 0 0 1 0 0 3	Mir 39 32 23 20 34
## 03 05 21 22 23 02 11	Player Cunningham, Sophie Aldridge, Lauren Porter, Cierra Roundtree, Jordan Smith, Amber Levy, Akira Troup, Haley	-3	SEC) Total FG-FGA 9-15 2-5 3-3 2-5 4-8 0-1 0-2	3-Ptr FG-FGA 6-12 2-4 0-0 1-2 2-2 0-0 0-2	6-8 0-0 6-6 0-0 4-5 1-2 1-2	Off 0 0 2 0 2 1	5-11 Def 1 4 2 5 4 6 1 2	1s fot 4 2 7 4 8 2	PF 3 4 2 0 3 3 0	30 6 12 5 14 1 1 0 3	A 1 2 1 3 4 4 2	TO 2 1 2 1 1 5 0	Blk 1 0 3 0 0 0	Sti 0 0 1 0 0 0 3 0	Mir 39 32 23 20 34 16
## 03 05 21 22 23 02 11 13	Player Cunningham, Sophie Aldridge, Lauren Porter, Cierra Roundtree, Jordan Smith, Amber Levy, Akira Troup, Haley Schuchts, Hannah	-3	SEC) Total FG-FGA 9-15 2-5 3-3 2-5 4-8 0-1 0-2 0-3	3-Ptr FG-FGA 6-12 2-4 0-0 1-2 2-2 0-0 0-2	FT-FTA 6-8 0-0 6-6 0-0 4-5 1-2 1-2 0-0	Off 0 2 0 2 1 0 2	5-11 Def 1 4 2 5 4 6 1 2	is fot 4 2 7 4 8 2 2 4 1 1	PF 3 4 2 0 3 3 0 2	30 6 12 5 14 1 1	A 1 2 1 3 4 4 2 0	TO 2 1 2 1 1 5 0 0	Blk 1 0 3 0 0 0	Sti 0 0 1 0 0 0 3 0	Mir 39 32 20 34 16
## 03 05 21 22 23 02 11 13 24	15 Mizzou 74 • 17-5 (5 Player Cunningham, Sophie Aldridge, Lauren Porter, Cierra Roundtree, Jordan Smith, Amber Levy, Akira Troup, Haley Schuchts, Hannah Chavis, Jordan Tahane, Emmanuelle Team	-3	Total FG-FGA 9-15 2-5 3-3 2-5 4-8 0-1 0-2 0-3 1-2 1-1	3-Ptr FG-FGA 6-12 2-4 0-0 1-2 2-2 0-0 0-2 0-2 0-2 0-0	FT-FTA 6-8 0-0 6-6 0-0 4-5 1-2 1-2 0-0 0-0	Off 0 0 2 0 2 1 0 2 0 2 1	5-11 10 Unio Def 1 4 2 5 4 6 1 2 2 1 0 2	is fot 4 2 7 4 8 2 2 4 1 1 3	PF 3 4 2 0 3 3 0 2 0 0	30 6 12 5 14 1 1 0 3	A 1 2 1 3 4 4 2 0 1 1	TO 2 1 2 1 1 5 0 0 1 2 2 2	Blk 1 0 3 0 0 0 0 0	Stl 0 0 1 1 0 0 0 0 0 0 0 0 0	Mir 39 32 23 20 34 16 9
## 03 05 21 22 23 02 11 13 24	Player Cunningham, Sophie Aldridge, Lauren Porter, Cierra Roundtree, Jordan Smith, Amber Levy, Akira Troup, Haley Schuchts, Hannah Chavis, Jordan Tahane, Emmanuelle	-3	Total FG-FGA 9-15 2-5 3-3 2-5 4-8 0-1 0-2 0-3 1-2	3-Ptr FG-FGA 6-12 2-4 0-0 1-2 2-2 0-0 0-2 0-2 1-2	6-8 0-0 6-6 0-0 4-5 1-2 1-2 0-0 0-0	Off 0 0 2 0 2 1 0 2 0 2	5-11 10 Unio Def 1 4 2 5 4 6 1 2 2 1 0 2	is fot 4 2 7 4 8 2 2 4 1 1	PF 3 4 2 0 3 3 0 2 0	30 6 12 5 14 1 1 0 3	A 1 2 1 3 4 4 2 0 1 1	TO 2 1 2 1 1 5 0 0 1 2 2	Blk 1 0 3 0 0 0 0	Stl 0 0 1 0 0 0 0 0 0 0 0	Min 39 32 20 34 16 9 8 10
98 03 05 21 22 23 02 11 13 24 34	Player Cunningham, Sophie Aldridge, Lauren Porter, Cierra Roundtree, Jordan Smith, Amber Levy, Akira Troup, Haley Schuchts, Hannah Chavis, Jordan Tahane, Emmanuelle Team	i-3	SEC) Total FG-FGA 9-15 2-5 3-3 2-5 4-8 0-1 0-2 0-3 1-2 1-1	3-Ptr FG-FGA 6-12 2-4 0-0 1-2 2-2 0-0 0-2 0-2 1-2 0-0	FT-FTA 6-8 0-0 6-6 0-0 4-5 1-2 0-0 0-0 0-0	Off 0 0 2 0 2 1 0 2 0 1 1 9	5-11 sound Def 1 4 2 5 4 6 1 2 2 1 0 2	is fot 4 2 7 4 8 2 2 4 1 1 3	PF 3 4 2 0 3 3 0 2 0 0 0	30 6 12 5 14 1 0 3 2	A 1 2 1 3 4 4 4 2 0 1 1 1 1 9	TO 2 1 2 1 1 5 0 0 1 2 2 17	Blk 1 0 3 0 0 0 0 1 0 0 0 5	Sti 0 0 1 1 0 0 0 3 0 0 0 0 0 0 4	Mir 39 32 23 20 34 16 9 8 10 200 200
98 03 05 21 22 23 02 11 13 24 34	Player  Cunningham, Sophie Cunningham, Sophie Cunningham, Sophie Cunningham, Sophie Cunningham, Sophie Cunningham Cunning	i-3	SEC) Total FG-FGA 9-15 2-5 3-3 2-5 4-8 0-1 0-2 0-3 1-2 1-1 22-45 60.0%	3-Ptr FG-FGA 6-12 2-4 0-0 1-2 2-2 0-0 0-2 0-2 1-2 0-0 12-26	FT-FTA 6-8 0-0 6-6 0-0 4-5 1-2 1-2 0-0 0-0 0-0 18-23	Off 0 0 2 0 2 1 0 2 0 1 1 9	5-11 100Und Def 1 4 2 5 4 6 1 2 2 1 0 2 2 9 3-10 0-4	ds fot 4 2 7 4 8 2 2 4 1 1 3 38	PF 3 4 2 0 3 3 0 2 0 0 0 17	30 6 12 5 14 1 0 3 2	A 1 2 1 3 4 4 2 0 1 1 1 1 1 1 9 1 2 2 1 2 1 2 1 2 1 2 1 2	TO 2 1 2 1 1 5 0 0 1 2 2 17 17	Blk 1 0 3 3 0 0 0 0 0 5 5 48.9%	Stil 0 0 0 1 1 0 0 0 0 0 0 0 0 0 0 0 0 0 0	4 Mir 39 32 23 20 34 16 9 8 10 Deadb
98 03 05 21 22 23 02 11 13 24 34	Player  Cunningham, Sophie Cunningham, Sophie Cunningham, Sophie Cunningham, Sophie Cunningham, Sophie Cunningham Cunning	i-3	SEC) Total FG-FGA 9-15 2-5 3-3 2-5 4-8 0-1 0-2 0-3 1-2 1-1 22-45	3-Ptr FG-FGA 6-12 2-4 0-0 1-2 2-2 0-0 0-2 0-2 1-2 0-0	6-8 0-0 6-6 0-0 4-5 1-2 1-2 0-0 0-0 18-23	Off 0 0 2 0 2 1 0 2 0 1 1 9	5-11 sound Def 1 4 2 5 4 6 1 2 2 1 0 2 2 3 3 1 1 1 1 1 1 1 1 1 1 1 1 1	ds fot 4 2 7 4 8 2 2 4 1 1 3 38	PF 3 4 2 0 3 3 0 0 2 0 0 0 17	30 6 12 5 14 1 0 3 2	A 1 2 1 3 4 4 4 2 0 1 1 1 1 1 9 e: 22	TO 2 1 2 1 1 5 0 0 1 2 2 17 17	Blk 1 0 3 3 0 0 0 0 0 0 0 5 18.9%	Stil 0 0 0 1 1 0 0 0 0 0 0 0 0 0 0 0 0 0 0	4 Mir 39 32 23 20 34 16 9 9 10 10 10 10 10 10 10 10 10 10 10 10 10
98 03 05 21 22 23 02 11 13 24 34	Player Cunningham, Sophie Adirdige, Lauren Adirdige, Lauren Adirdige, Lauren Adirdige, Lauren Adirdige, Lauren Roundtree, Jordan Smith, Amber Levy, Akira Troup, Haley Schuchts, Hannah Chavis, Jordan Tahane, Emmanuelle Team Totals Trian 45 50.0%, 2005 6 Trian 46 66.7%	5-10 5-10 2-2 , An	SEC) Total FG-FGA 9-15 2-5 3-3 2-5 4-8 0-1 0-2 0-3 1-2 1-1 22-45 60.0% 60.0% gelica Suf	3-Ptr FG-FGA 6-12 2-4 0-0 1-2 2-2 0-0 0-2 1-2 0-0 12-26 3rd: 6-11 1-2 6-8	FT-FTA 6-8 0-0 6-6 0-0 4-5 1-2 1-2 0-0 0-0 0-0 18-23	Off 0 0 2 0 2 1 0 2 0 1 1 9	5-11 100Und Def 1 4 2 5 4 6 1 2 2 1 0 2 2 9 3-10 0-4	ds fot 4 2 7 4 8 2 2 4 1 1 3 38	PF 3 4 2 0 3 3 0 2 0 0 0 17	30 6 12 5 14 1 0 3 2	A 1 2 1 3 4 4 2 0 1 1 1 1 1 1 9 1 2 2 1 2 1 2 1 2 1 2 1 2	TO 2 1 2 1 1 5 0 0 1 2 2 17 17	Blk 1 0 3 3 0 0 0 0 0 5 5 48.9%	Stil 0 0 0 1 1 0 0 0 0 0 0 0 0 0 0 0 0 0 0	4 Mir 39 32 23 20 34 16 9 8 10 Deadb
98 03 05 21 22 23 02 11 13 24 34	Player  Cunningham, Sophie Aldridge, Lauren Porter, Cierra Roundtree, Jordan Smith, Amber Levy, Akira Troup, Hales Schuchts, Idman Tahane, Emmanuelle Team Totals  1.6 % 2.7 4.8 50.0% 20.6 6.6 6.6 6.6 6.6 6.6 6.6 6.6 6.6 6.6	5-10 5-10 2-2 , An	SEC) Total FG-FGA 9-15 2-5 3-3 2-5 4-8 0-1 0-2 0-3 1-2 1-1 22-45 60.0% 60.0% gelica Suf	3-Ptr FG-FGA 6-12 2-4 0-0 1-2 2-2 0-0 0-2 1-2 0-0 12-26 3rd: 6-11 1-2 6-8	FT-FTA 6-8 0-0 6-6 0-0 4-5 1-2 1-2 0-0 0-0 0-0 18-23	Off 0 0 2 0 2 1 0 2 0 1 1 9	5-11 100Und Def 1 4 2 5 4 6 1 2 2 1 0 2 2 9 3-10 0-4	ds fot 4 2 7 4 8 2 2 4 1 1 3 38	PF 3 4 2 0 3 3 0 2 0 0 0 17	30 6 12 5 14 1 0 3 2	A 1 2 1 3 4 4 2 0 1 1 1 1 1 1 9 1 2 2 1 2 1 2 1 2 1 2 1 2	TO 2 1 2 1 1 5 0 0 1 2 2 17 17	Blk 1 0 3 3 0 0 0 0 0 5 5 48.9%	Stil 0 0 0 1 1 0 0 0 0 0 0 0 0 0 0 0 0 0 0	4 Mir 39 32 23 20 34 16 9 8 10 Deadb
98 03 05 21 22 23 02 11 13 24 34	Player Cunningham, Sophie Adirdige, Lauren Adirdige, Lauren Adirdige, Lauren Adirdige, Lauren Adirdige, Lauren Roundtree, Jordan Smith, Amber Levy, Akira Troup, Haley Schuchts, Hannah Chavis, Jordan Tahane, Emmanuelle Team Totals Trian 45 50.0%, 2005 6 Trian 46 66.7%	5-10 5-10 2-2 , An	SEC) Total FG-FGA 9-15 2-5 3-3 2-5 4-8 0-1 0-2 0-3 1-2 1-1 22-45 60.0% 60.0% gelica Suf	3-Ptr FG-FGA 6-12 2-4 0-0 1-2 2-2 0-0 0-2 1-2 0-0 12-26 3rd: 6-11 1-2 6-8	FT-FTA 6-8 0-0 6-6 0-0 4-5 1-2 1-2 0-0 0-0 0-0 18-23	Off 0 0 2 0 2 1 0 2 0 1 1 9	5-11 100Und Def 1 4 2 5 4 6 1 2 2 1 0 2 2 9 3-10 0-4	ds fot 4 2 7 4 8 2 2 4 1 1 3 38	PF 3 4 2 0 3 3 0 2 0 0 0 17	30 6 12 5 14 1 0 3 2	A 1 2 1 3 4 4 2 0 1 1 1 1 1 1 9 1 2 2 1 2 1 2 1 2 1 2 1 2	TO 2 1 2 1 1 5 0 0 1 2 2 17 17	Blk 1 0 3 3 0 0 0 0 0 5 5 48.9%	Stil 0 0 0 1 1 0 0 0 0 0 0 0 0 0 0 0 0 0 0	4 Mir 39 32 23 20 34 16 9 8 10 Deadb
98 03 05 21 22 23 02 11 13 24 34 1st Tecl Atte	Player  Player  Cunningham, Sophie Aldridge, Lauren Porter, Cierra Roundtree, Jordan Smith, Amber Levy, Akira Troup, Hale Troup, Hale Troup, Hale Team Thahane, Emmanuelle Team Tahane, Emmanuelle Team Team Team Team Team Team Team Tea	* * * * * * * * * * * * * * * * * * *	SEC) Total FG-FGA 9-15 2-5 3-3 2-5 4-8 0-1 0-2 0-3 1-2 1-1 22-45 60.0% 60.0% gelica Suf	3-Ptr FG-FGA 6-12 2-4 0-0 1-2 2-2 0-0 0-2 0-2 1-2 0-0 12-26 3rd: 6-11 6-8 fren e.	FT-FTA 6-8 0-0 6-6 0-0 4-5 1-2 0-0 0-0 0-0 18-23 54.5% 50.5%	Off 0 0 2 0 2 1 0 2 0 1 1 9	5-11 sound Def 1 4 2 5 4 6 1 2 2 1 0 2 2 2 3 	45 ds fot 4 2 7 4 8 2 2 4 1 1 3 38 8 8 8 8 8	PF 3 4 2 0 3 3 0 2 0 0 0 17 17 1.0% In	30 6 12 5 14 1 1 0 3 2	A 1 2 1 3 4 4 2 2 0 1 1 1 1 1 9 1 2 1 2 1 2 1 2 1 3 1 8 -	TO 2 1 2 1 1 5 0 0 1 2 2 17 17 45 45 23 2 2 2 2 2 2 2 2 2 2 2 2 2 2 2 2 2 2	Blk 1 0 3 0 0 0 0 0 1 0 0 0 5 148.9%	Stl 0 0 1 1 0 0 0 3 0 0 0 0 0 4 1 R	4 Mir 39 32 23 416 9 8 10 Deadbur 3
98 03 05 21 22 23 02 11 13 24 34 1st Tecl Atte	Player  Player  Player  Cunningham, Sophie  Aldridge, Lauren  Porter, Cierra  Roundtree, Jordan  Roundtree, Jordan  Roundtree, Jordan  Troup, Haley  Schuchts, Hannah  Chavis, Jordan  Trahane, Ermmanuelle  Teans	i-3	Total FG-FGA 9-15 2-5 3-3 2-5 4-8 0-1 0-2 0-3 1-2 1-1 22-45 60.0% 60.0% gelica Suff gizzou-Non	3-Ptr FG-FGA 6-12 2-4 0-0 1-2 2-2 0-0 0-2 0-2 1-2 0-0 12-26 3rd: 6-11 1-2 6-8 fren e.	FT-FTA 6-8 0-0 6-6 0-0 4-5 1-2 1-2 0-0 0-0 18-23 54.5% 75.0%	Off 0 0 2 0 2 1 0 2 0 1 1 9	5-11 100Und Def 1 4 2 5 4 6 1 2 2 1 0 2 2 9 3-10 0-4	45 ds fot 4 2 7 4 8 2 2 4 1 1 3 38 8 8 8 8 8	PF 3 4 2 0 3 3 0 0 0 17 17 1.0% 5.7%	30 6 12 5 14 1 1 0 3 2	A 1 2 1 3 4 4 2 0 1 1 1 1 1 9 e: 22-12 18 eff 0 0	TO 2 1 2 1 1 5 0 0 1 2 2 17 17 45 45 23 2 2 2 2 2 2 2 2 2 2 2 2 2 2 2 2 2 2	Blk 1 0 3 0 0 0 0 1 0 0 0 5 5 148.9%	Stl 0 0 1 1 0 0 0 3 0 0 0 0 0 4 1 R	4 Mir 39 32 23 20 34 16 9 8 10 Deadb

**COLUMBIA, Mo.** -- Janiah McKay scored a season-high 23 points, but Auburn was unable to overcome a big early deficit in a 74-65 loss at No. 25 Missouri Sunday afternoon.

Auburn (15-6, 3-4 SEC) cut what had been a 29-point Missouri lead to as few as eight points in the fourth quarter and outscored the host Tigers by 20 points over the final 14 minutes, but a difficult first quarter was too much for Auburn to overcome.

McKay's 23 led four Tigers in double figures. Crystal Primm added 12 points, Daisa Alexander had 11 and Brooke Moore scored 10.

After missing its first 11 shots, Auburn finished at 42% for the game. Missouri hit 11 3-pointers in the first half but was held to just one in the second half and finished at 49% from the field for the game. Auburn scored 20 points off 17 Missouri turnovers.

Mizzou led 23-2 after one quarter when Auburn went 1-of-14 from the field while Mizzou shot 50% (5-10) on 3-pointers alone. Auburn cut the deficit to as few as 16 late in the second quarter, but Mizzou kept hitting 3-pointers – 11 of them in the first half alone – and took a 43-23 lead at the break.

Missouri had its largest lead at 58-29 with 4:33 to play in the third quarter, but Auburn cut that to a 19-point deficit at the end of the quarter at 62-43. Auburn then outscored Mizzou 22-12 in the fourth, getting as close as eight points when a McKay 3-pointer made it 66-58 with 3:19 to play. But Missouri took care of business at the free-throw line down the stretch and Auburn could get no closer.

Sophie Cunningham led Missouri with 30 points.

# Game 21: Jan. 31, 2019 Auburn 64, Ole Miss 51 The Pavilion at Ole Miss Oxford, Miss.

Au	burn 64 • 16-5, 4-4	SEC													
			Total	3-Ptr		Reb	ound	ds							
	Plaver		FG-FGA	FG-FGA	FT-FTA	Off	Def '	Tot	PF	TP	Α	то	Blk	Stl	Min
20	Unique Thompson	f	5-8	0-0	10-12	2	10	12	2	20	2	0	1	2	31
24	Erin Howard	f	3-5	1-3	1-2	2	3	5	3	8	2	1	0	3	37
nn	Daisa Alexander	a	4-11	2-6	0-0	1	2	3	3	10	- 1	0	0	4	27
23	Crystal Primm	9	4-12	0-0	3-4	4	2	6	4	11	1	4	0	2	20
33	Janiah McKay	g	2-7	1-3	1-2	1	1	2	3	6	6	2	0	1	29
01	Robyn Benton		1-5	0-3	3-4	1	3	4	1	5	0	0	0	2	17
02	Brooke Moore		0-8	0-5	0-0	1	1	2	0	0	0	1	0	0	17
03	Erica Sanders		0-1	0-0	0-0	0	1	1	2	ol	2	0	0	0	12
34	Abigayle Jackson		0-0	0-0	0-0	0	0	0	0	0	0	0	0	0	1
10	Kiyae' White		2-3	0-0	0-0	1	1	2	0	4	2	0	1	0	8
35	Natalie Kelly		0-0	0-0	0-0	0	0	0	1	0	0	0	0	0	1
	Team					2	1	3				1			
	Totals		21-60	4-20	18-24	15	25	40	19	64	16	9	2	14	200
1st	3FG %: 1-4 25.0%	3-12 0-3	25.0%	3rd: 9-18 2-7	50.0%	4th:	4-14 1-6		1.6%	Game	21-	50 3	5.0%		Deadba
	FT%: 4-4 100.0% e Miss 51 • 8-14, 2-6	SEC	Total	5-6 3-Ptr	83.3%		3-4 ound	ds .	i.0%		4-2	24 7	0.0% 5.0%		2
	e Miss 51 • 8-14, 2-6	SEC	:	5-6 3-Ptr		Off	3-4 ound	ds .	i.0% PF	TP 4		24 7	8lk 0	StI	Min
Ole	e Miss 51 • 8-14, 2-6	SEC	Total FG-FGA	3-Ptr FG-FGA	83.3% FT-FTA		3-4 ound	ds Tot	i.0%		18-	14 7 TO	5.0% Blk	StI	Min
33	Player Salter, La'Karis	SEC	Total FG-FGA 2-5	3-Ptr FG-FGA 0-1	83.3% FT-FTA 0-0	Off I	3-4 lound Def 1	ds Tot 4 2	PF 2	4	18- A	TO 0	5.0% Blk 0	Stl 0	Min 13
## 33 02 05	e Miss 51 • 8-14, 2-6  Player  Salter, La'Karis  Reid, Mimi	SEC f	Total FG-FGA 2-5 1-3	3-Ptr FG-FGA 0-1 0-1	FT-FTA 0-0 0-0	Off I	ound Def 2 2	75 ds Tot 4 2 2	PF 2 3	4 2	A 1 5	TO 0 4	5.0% Blk 0 0	Stl 0	Min 13 27
33	Player Salter, La'Karis Reid, Mimi Allen, Crystal	SEC f	Total FG-FGA 2-5 1-3 3-14	3-Ptr FG-FGA 0-1 0-1 2-11	FT-FTA 0-0 0-0 8-8	Off 2 0 1 0 2	3-4 counce Def 2 2 2 1 0 6	ds Tot 4 2 2 0 8	PF 2 3 3 1 1 1	4 2 16 4 16	A 1 5 1 0 1	TO 0 4 8 1 4	5.0% Blk 0 0 0	Stl 0 1 0 1 1 1	Min 13 27 36 23 24
33 02 05 21 23	e Miss 51 • 8-14, 2-6  Player  Salter, La'Karis  Reid, Mimi  Allen, Crystal  Smith, Taylor	f g	Total FG-FGA 2-5 1-3 3-14 2-4 6-13 0-1	3-Ptr FG-FGA 0-1 0-1 2-11 0-0 4-10 0-0	83.3% FT-FTA 0-0 0-0 8-8 0-3 0-0 0-0	Off 0 1 0 2 0	3-4 lound Def 2 2 2 1 0 6	75 Tot 4 2 2 0 8	PF 2 3 3 1 1 0	4 2 16 4 16	A 1 5 1 0 1 0	TO 0 4 8 1 4 1	Blk 0 0 0 0	Stl 0 1 0 1 1 0 0	Min 13 27 36 23 24 8
33 02 05 21 23	e Miss 51 • 8-14, 2-6  Player Salter, La'Karis Reid, Mimi Allen, Crystal Smith, Taylor Sessom, Shandricka Crawford, Gabby Dunlap, Jhileiya	f g	Total FG-FGA 2-5 1-3 3-14 2-4 6-13 0-1 1-2	3-Ptr FG-FGA 0-1 0-1 2-11 0-0 4-10 0-0 0-0	83.3% FT-FTA 0-0 0-0 8-8 0-3 0-0 0-0 0-0	Off 2 0 1 0 2 0 1	3-4 counce Def ' 2 2 1 0 6 1	75 ds Tot 4 2 2 0 8 1	PF 2 3 3 1 1 0 1	4 2 16 4 16 0 2	A 1 5 1 0 1 0 0 0	TO 0 4 8 1 4 1 0	Blk 0 0 0 0 0	Stl 0 1 0 1 1 0 0 0	Min 13 27 36 23 24 8 6
33 02 05 21 23 00	e Miss 51 • 8-14, 2-6  Player Salter, La'Karis Reid, Mimi Allen, Crystal Smith, Taylor Sessom, Shandricka Crawford, Gabby	f g	Total FG-FGA 2-5 1-3 3-14 2-4 6-13 0-1	3-Ptr FG-FGA 0-1 0-1 2-11 0-0 4-10 0-0 0-0 0-0	83.3% FT-FTA 0-0 0-0 8-8 0-3 0-0 0-0	Off   2   0   1   0   2   0   1   1   1	3-4 Def 2 2 2 1 0 6 1 0 7	75 Tot 4 2 2 0 8 1 1	PF 2 3 3 1 1 0 1 3	4 2 16 4 16 0 2 2	A 1 5 1 0 1 0 0 2	TO 0 4 8 1 4 1 0 0	Blk 0 0 0 0 0 0	Stl 0 1 0 1 1 0 0 1 1 1 0 0 1 1	Min 13 27 36 23 24 8
## 33 02 05 21	e Miss 51 • 8-14, 2-6  Player Salter, La'Karis Reid, Mini Allen, Crystal Smith, Taylor Sessom, Shandricka Crawford, Gabby Dunlap, hilelya Muhate, Cecilia Matthews, Mahogany	f g	Total FG-FGA 2-5 1-3 3-14 2-4 6-13 0-1 1-2 1-3 0-1	3-Ptr FG-FGA 0-1 0-1 2-11 0-0 4-10 0-0 0-0 0-0 0-0	83.3% FT-FTA 0-0 0-0 8-8 0-3 0-0 0-0 0-0 0-0	Off   2	3-4 Def 2 2 2 1 0 6 1 0 7	75 ds Tot 4 2 2 0 8 1 1 8	PF 2 3 3 1 1 0 1 3 0	4 2 16 4 16 0 2 2	A 1 5 1 0 1 0 0 2 0	TO 0 4 8 1 4 1 0 0 0	Blk 0 0 0 0 0 0 0 1	Stl 0 1 1 0 0 1 1 1 1 1	Min 13 27 36 23 24 8 6 24 6
33 02 05 21 23 00 03	e Miss 51 • 8-14, 2-6  Player  Salter, La'Karis Reid, Mimi Allen, Crystal Smith, Taylor Sessom, Shandricka Crawford, Gabby Dunlap, Jhileiya Muhate, Cecilia Matthews, Mahogany Dozier, Shannon	f g	Total FG-FGA 2-5 1-3 3-14 2-4 6-13 0-1 1-2 1-3 0-1 1-4	3-Ptr FG-FGA 0-1 0-1 2-11 0-0 4-10 0-0 0-0 0-0 0-0 1-1	83.5% PT-FTA 0-0 0-0 8-8 0-3 0-0 0-0 0-0 0-0 0-0	Off   2	3-4 Def ' 2 2 1 0 6 1 0 7 1	75 ds Tot 4 2 2 0 8 1 1 8 1 4	PF 2 3 3 1 1 0 1 3 0 0 0	4 2 16 4 16 0 2 2 0 3	A 1 5 1 0 0 1 0 0 2 0 1	TO 0 4 8 1 4 1 0 0 0 1 1	Blk 0 0 0 0 0 0 0 0 0 0 0 0 0 0 0 0 0 0 0	Sti 0 1 1 0 0 1 1 1 1 1 1	Min 13 27 36 23 24 8 6 24 6 24
333 02 05 21 23 00 03 10 20 24	e Miss 51 • 8-14, 2-6  Player Salter, La'Karis Reid, Mimi Allen, Crystal Smith, Taylor Sessom, Shandricka Crawford, Gabby Dunlap, Jhileiya Muhate, Cecilia Matthews, Mahogany Dozier, Shannon Kitchens, Iyanla	f g	Total FG-FGA 2-5 1-3 3-14 2-4 6-13 0-1 1-2 1-3 0-1	3-Ptr FG-FGA 0-1 0-1 2-11 0-0 4-10 0-0 0-0 0-0 0-0	83.3% FT-FTA 0-0 0-0 8-8 0-3 0-0 0-0 0-0 0-0	Off 2 0 1 0 2 0 1 1 0 2 1 1 0 2 1 1	3-4 Def 2 2 1 0 6 1 0 7 1 2	75 ds Tot 4 2 2 0 8 1 1 8 1 4 3	PF 2 3 3 1 1 0 1 3 0	4 2 16 4 16 0 2 2	A 1 5 1 0 1 0 0 2 0	TO 0 4 8 1 4 1 0 0 0 1 0 0	Blk 0 0 0 0 0 0 0 1	Stl 0 1 1 0 0 1 1 1 1 1	Min 13 27 36 23 24 8 6 24 6
333 02 05 21 23 00 03 10 20 24	e Miss 51 • 8-14, 2-6  Player  Salter, La'Karis  Reid, Mimi  Allen, Crystal  Smith, Taylor  Sessom, Shandricka  Crawford, Gabby  Dunlap, Jhileiya  Muhate, Cecilia  Matthews, Mahoganu  Kitchens, Iyanla  Team	f g	Total FG-FGA 2-5 1-3 3-14 2-4 6-13 0-1 1-2 1-3 0-1 1-4 1-1	3-Ptr FG-FGA 0-1 0-1 2-11 0-0 4-10 0-0 0-0 0-0 0-0 1-1	83.3% PT-FTA 0-0 0-0 8-8 0-3 0-0 0-0 0-0 0-0 0-0 0-0	Off 2 0 1 0 2 0 1 1 0 2 1 0 0	3-4 sound Def " 2 2 1 0 6 1 0 7 1 2 2 4	75 ds Tot 4 2 2 0 8 1 1 8 1 4 3 4	PF 2 3 3 1 1 0 1 3 0 0 2	4 2 16 4 16 0 2 2 0 3 2	A 1 5 1 0 0 0 2 0 1 0	TO 0 4 8 1 4 1 0 0 0 1 0 1	Blk 0 0 0 0 0 0 0 0 0 0 0 0 0 0 0 0 0 0 0	Stl 0 1 1 1 0 0 1 1 1 1 0 0	Min 13 27 36 23 24 8 6 24 6 21 12
33 02 05 21 23 00 03 10	e Miss 51 • 8-14, 2-6  Player Salter, La'Karis Reid, Mimi Allen, Crystal Smith, Taylor Sessom, Shandricka Crawford, Gabby Dunlap, Jhileiya Muhate, Cecilia Matthews, Mahogany Dozier, Shannon Kitchens, Iyanla	f g	Total FG-FGA 2-5 1-3 3-14 2-4 6-13 0-1 1-2 1-3 0-1 1-4	3-Ptr FG-FGA 0-1 0-1 2-11 0-0 4-10 0-0 0-0 0-0 0-0 1-1	83.5% PT-FTA 0-0 0-0 8-8 0-3 0-0 0-0 0-0 0-0 0-0	Off 2 0 1 0 2 0 1 1 0 2 1 1 0 2 1 1	3-4 sound Def " 2 2 1 0 6 1 0 7 1 2 2 4	75 ds Tot 4 2 2 0 8 1 1 8 1 4 3	PF 2 3 3 1 1 0 1 3 0 0 0	4 2 16 4 16 0 2 2 0 3	A 1 5 1 0 0 1 0 0 2 0 1	TO 0 4 8 1 4 1 0 0 0 1 0 0	Blk 0 0 0 0 0 0 0 0 0 0 0 0 0 0 0 0 0 0 0	Sti 0 1 1 0 0 1 1 1 1 1 1	Min 13 27 36 23 24 8 6 24 6 24
33 02 05 21 23 00 03 10 20 24 32	e Miss 51 • 8-14, 2-6  Player Salter, La'Karis Reid, Mimi Allen, Crystal Smith, Taylor Sessom, Shandricka Crawford, Gabby Dunlap, Jhileiya Mathews, Sandon, Shandricka Statistics, Shandon Kitchens, Ivania Team Totals  180 84 647 35-35% 2061  2061 2068 1-75 20-35% 2061	f 9 9 9 9 9	Total FG-FGA 2-5 1-3 3-14 2-4 6-13 0-1 1-2 1-3 0-1 1-4 1-1 18-51	3-Ptr FG-FGA 0-1 0-1 2-11 0-0 4-10 0-0 0-0 0-0 0-0 1-1	83.3% PT-FTA 0-0 0-0 8-8 0-3 0-0 0-0 0-0 0-0 0-0 0-0	Off 2 0 1 0 2 0 1 1 0 2 1 0 1 0 1 0	3-4 sound Def " 2 2 1 0 6 1 0 7 1 2 2 4	75 ds Tot 4 2 2 0 8 1 1 8 1 4 3 4 3 3 3 3 3 3	PF 2 3 3 1 1 0 0 1 3 0 0 2 2 16 i.7%	4 2 16 4 16 0 2 2 0 3 2	A 1 5 1 0 0 0 2 0 1 1 0 0 1 1 1 1 1 1 1 1 1 1	TO 0 4 8 1 4 1 0 0 0 1 20 51 34 2	Blk 0 0 0 0 0 0 0 1 1 0 0 0 1 1 5.3% 9.2%	Sti 0 1 1 1 1 0 0 1 1 1 1 0 0 6	Min 13 27 36 23 24 8 6 24 6 21 12 200
133 33 32 35 21 23 30 30 30 30 20 24 32 1st	e Miss 51 • 8-14, 2-6  Player Salter, La'Karis Reid, Mimi Allen, Crystal Smith, Taylor Sessom, Shandricka Crawford, Gabby Dunlap, Jhileiya Mathews, Sandon, Shandricka Statistics, Shandon Kitchens, Ivania Team Totals  180 84 647 35-35% 2061  2061 2068 1-75 20-35% 2061	f 9 9 9 9 9 9 9 9 9 9 9 9 9 9 9 9 9 9 9	Total FG-FGA 2-5 1-3 3-14 2-4 6-13 0-1 1-2 1-3 0-1 1-4 1-1 18-51 33.3% 42.9% 0.0%	3-Ptr FG-FGA 0-1 0-1 2-11 0-0 4-10 0-0 0-0 0-0 1-1 0-0 7-24 3rd: 3-8 4-5	83.3% FT-FTA 0-0 0-0 8-8 0-3 0-0 0-0 0-0 0-0 0-0 8-11 37.5% 0.0%	Off 2 0 1 0 2 0 1 1 0 2 1 0 1 0 1 0	3-4 sound Def 2 2 1 0 6 1 0 7 1 2 2 4 28 5-14 3-9 3-9	75 ds Tot 4 2 2 0 8 1 1 8 1 4 3 4 3 3 3 3 3 3	PF 2 3 3 1 1 0 0 1 3 0 0 2 2 16	4 2 16 4 16 0 2 2 0 3 2	A 1 5 1 0 0 0 2 0 1 1 0 0 1 1 1 1 1 1 1 1 1 1	TO 0 4 8 1 4 1 0 0 0 1 20 51 34 2	Blk 0 0 0 0 0 0 0 0 1 1 0 0 0 0 1 1 5.3%	Sti 0 1 1 1 1 0 0 1 1 1 1 0 0 6	Min 13 27 36 23 24 8 6 24 6 21 12 200 Deadba
33 02 05 21 23 00 03 10 20 24 32	e Miss 51 * 8-14, 2-6  Salter, La'Karis Radi, Mimi Radi, Radi Radi, Radi Radi, Radi Radi, Radi Radi, Radi Radi Radi Radi Radi Radi Radi Radi	f SECC  f 9 9 9 9 9 9 9 14-12 3-7 0-2 0 Cross	Total FG-FGA 2-5 1-3 3-14 2-4 6-13 0-1 1-2 1-3 0-1 1-4 1-1 18-51 33.3% 42.9% 0.0% 5, Metta R s-None.	3-Ptr FG-FGA 0-1 0-1 2-11 0-0 4-10 0-0 0-0 1-1 0-0 7-24 3rd: 3-8 0-2 4-5 oberts	83.3%  FT-FTA  0-0 0-0 8-8 0-3 0-0 0-0 0-0 0-0 0-0 0-0 8-11 37.5% 0.0% 80.0%	Off 2 0 1 0 2 0 1 1 0 2 1 0 1 0 1 0	3-4 sound Def 2 2 1 0 6 1 0 7 1 2 2 4 3-9 4-4	75 ds Tot 4 2 2 0 8 1 1 8 1 4 3 4 4 3 3 1	PF 2 3 3 1 1 0 0 1 3 0 0 2 16 1.7% In In	4 2 16 4 16 0 2 2 0 3 2	A 1 5 1 0 0 0 2 0 0 1 1 0 0 1 1 1 8-1 18-1 18-1 18-1 18	TO 0 4 8 1 1 0 0 0 1 20 51 34 2 2 1 7	S.0%  Blk  0  0  0  0  1  5.3% 9.2% Fa	Stl 0 1 1 0 0 1 1 1 0 0 6 R	Min 13 27 36 23 24 8 6 24 6 21 12 200 Deadba ebounci 1
1st 1st 1st	Player Salter, La Yaris Reid, Mimi Allen, Crystal Sessom, Shandricka Crawford, Gabby Crawford, Gabby Muhabe, Cecilia Matthews, Mahogany Dozier, Shannon Kitchens, Iyanla Totals T	f g g g g g g g g g 4-12 3-7 0-2 c Cross	Total FG-FGA 2-5 1-3 3-14 2-4 6-13 0-1 1-2 1-3 0-1 1-4 1-1 18-51 33.3% 0.0% 0.0% 0.0% 8, Metta R s-None.	3-Ptr FG-FGA 0-1 0-1 2-11 0-0 4-10 0-0 0-0 1-1 0-0 7-24 3rd: 3-8 0-2 4-5 oberts	83.3% FT-FTA 0-0 0-0 8-8 0-3 0-0 0-0 0-0 0-0 0-0 0-0 8-11 37.5% 80.0%	Off 2 0 1 0 2 0 1 1 0 2 1 0 1 0 1 0	3-4 sound Def 2 2 1 0 6 1 0 7 1 2 2 4 28 5-14 3-9 3-9	75 ds Tot 4 2 2 0 8 1 1 8 1 4 3 4 4 3 3 1	PF 2 3 3 1 1 0 0 1 3 0 0 2 2 16 1.7% 1.3% 1.0%	4 2 16 4 16 0 2 2 0 3 2	A 1 5 1 0 0 0 0 2 0 1 1 0 0 1 1 1 1 1 1 1 1 1	TO 0 4 8 1 4 1 0 0 0 1 1 20 51 34 22 1 7	S.0%  Blk  0  0  0  0  1  5.3% 9.2% Fa	Sti 0 1 1 1 0 0 1 1 1 1 0 0 6 R	Min 13 27 36 23 24 8 6 24 6 21 12 200

**OXFORD, Miss.** -- Auburn sophomore Unique Thompson picked up her ninth double-double of the year to lead the Tigers to a 64-51 victory over Ole Miss Thursday night at The Pavilion at Ole Miss.

The Tigers (16-5, 4-4 SEC) struggled from the field early in the game, but outscored the Rebels (8-14, 2-6) 25-10 in the third quarter to break open what had been a three-point game at the half.

Thompson finished with 20 points and 12 rebounds and was a career-best 10-of-12 at the free-throw line. Daisa Alexander scored 10 points, all coming in that pivotal third quarter, and Crystal Primm finished with 11 points and six rebounds.

Freshman Erin Howard moved back into the starting lineup and filled the stat sheet with eight points, five rebounds, three steals and two assists. Janiah McKay finished with six points and six assists.

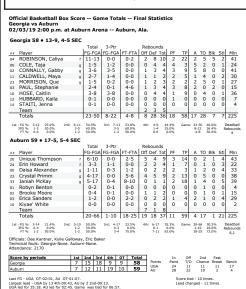
Both teams shot 35 percent from the field, but Auburn made up for a tough shooting night by hitting 18-of-24 free throws. The Tigers also out-rebounded the Rebels 40-38, snapping a string of five straight games losing the rebounding battle.

Auburn also forced Ole Miss into 20 turnovers with nine of those coming in the third quarter; the Tigers scored 15 points off those 20 turnovers.

Auburn worked the ball inside repeatedly in the opening few minutes as Thompson had 12 of Auburn's first 15 points. And despite Auburn struggling from outside the paint, the Tigers took a 27-24 lead to halftime, thanks in large part to hitting 10-of-14 free throws in the opening 20 minutes.

The Tigers opened the third quarter on a 9-0 run and held Ole Miss without a field goal for nearly nine minutes of the third quarter, extending the lead to as many as 20 points before taking a 52-34 lead to the final period. Meanwhile, the Tigers forced nine third-quarter turnovers, limiting Ole Miss to just eight shot attempts. Auburn led by as many as 22 midway through the fourth quarter before a few late Ole Miss baskets cut the final margin to 13.

# Game 22: Feb. 3, 2019 Auburn 59, Georgia 58 (OT) Auburn Arena Auburn, Ala.



**AUBURN** -- A furious rally to force overtime led and clutch free throws in the extra period led the Auburn women's basketball team to a 59-58 win over Georgia Sunday afternoon at Auburn Arena.

The Tigers (17-5, 5-4 SEC) snapped a four-game skid against Georgia that dated to 2016 and rallied from a double-digit deficit for the second time in SEC play.

After Auburn trailed by as many as 13 points in the fourth quarter, junior Crystal Primm hit a game-tying layup with 13 seconds left to send it to overtime at 49-49. The Tigers then went 6-for-6 at the free-throw line in overtime – including 4-for-4 from Primm in the final 34 seconds – and held off a last-second shot from Georgia to secure their first home SEC win of the season.

With 15.6 seconds left in overtime and Auburn trailing 58-57 with the ball in the frontcourt, Janiah McKay drove for what would have been the go-ahead layup. After she missed, Primm grabbed the rebound and was fouled on the put-back attempt. Both free throws were good, and after Georgia called timeout to advance, the Bulldogs' 3-point attempt missed and time expired to give the Tigers a stirring victory.

Auburn overcame its worst shooting game of the season (30.4%) by forcing 28 Georgia turnovers – 11 in the fourth quarter alone – converting those into 22 points. The Tigers had a season-high 21 steals and out-rebounded Georgia 37-36.

Janiah McKay led the Tigers with 18 points and scored her 1,500th career point in the first quarter. She also had a season-high five steals and was 8-of-10 at the freethrow line. Unique Thompson added 14 points and nine rebounds along with four steals, and Primm finished with 13 points and a career-high nine rebounds.

Four Auburn players had at least four steals – McKay led with five while Thompson, Alexander and Erica Sanders had four apiece. Erin Howard added three steals along with seven points and four rebounds.

#### Game 23: Feb. 7, 2019 #19 Kentucky 78, Auburn 68 Auburn Arena Auburn, Ala.

Official Basketball Box Score -- Game Totals -- Final Statistics Kentucky vs Auburn 02/07/19 6:00 p.m. at Auburn Arena -- Auburn, Ala. Kentucky 78 • 19-5, 6-4 SEC Player McKinney, KeKe Wyatt, Tatyana Morris, Maci Howard, Rhyne Murray, Taylor Green, Blair Paschal, Amanda Ropper, Laida 1-3 1-1 4-5 0-0 3-12 2-6 6-12 5-7 7-12 1-2 5-5 2-2 2-3 0-0 0-2 0-2 26 23 28 34 34 19 19 4 5 5 9 1 8 4 19 2 17 1 12 2 4 0 4 28-54 11-20 11-13 5 22 27 19 78 15 17 2 11 200 1st -FG %: 7-12 58.3% 2nd: 8-15 53.3% 3nd: 7-15 46.7% 4th: 6-12 50.0% Game: 28-54 51.9% Deadball 3rG %: 6-6 100.0% 3-6 50.0% 14 25.0% 1-4 25.0% 1-1 25.0% 81: 20 55.0% Rebound 7r %: 2-2 100.0% 1-2 50.0% 3-7 100.00% 1-2 50.0% 1-1 113 84.6% 3 Auburn 68 • 17-6, 5-5 SEC ### Player

Unique Thompson

Erin Howard

Daisa Alexander

Crystal Primm

Janiah McKay

Robyn Benton

Brooke Moore

Frica Sanders

Kivse' White

Team 7-11 2-3 0-2 3-7 3-12 3-5 2-8 2-3 0-1 22-52 4th: 6-11 54.5% 1-2 50.0% 7-10 70.0% Last FG - UK 4th-01:19, AU 4th-04:19. Largest lead - UK by 16 2nd-05:21, AU by 2 1st-09:36. UK led for 39:04, AU led for 00:32. Game was tied for 00:24

**AUBURN** -- Auburn's Unique Thompson scored a game-high 20 points, but a 3-point barrage in the first half by No. 19 Kentucky was the difference in a 75-65 loss Thursday night at Auburn Arena.

The Tigers (17-6, 5-5 SEC) led in most statistical categories and were able to control the paint most of the night, but the Wildcats (19-5, 6-4) hit their first eight 3-point attempts and used a 14-0 run in the second quarter to build a lead Auburn could not overcome.

Auburn shot 42.3 percent from the field and out-re-bounded Kentucky 29-27. It was the first time this season that Auburn fell when out-rebounding its opponent. The Tigers also scored 22 points off 17 Kentucky turnovers and controlled the inside game, scoring 36 points in the paint. Auburn also took advantage of free-throw opportunities, hitting 22-of-29 attempts at the line.

Kentucky, meanwhile, shot 51.9 percent for the game, including a 55-percent night (11-for-20) from beyond the arc. The Wildcats were 9-of-12 from 3-point range in the first half before Auburn was able to hold them to just 2-of-8 after halftime.

Thompson's 20 points led all scorers; she also led Auburn with six rebounds. Janiah McKay added 14 points, and Crystal Primm scored 11 and led the Tigers with six steals and five assists. Robyn Benton added eight points off the bench.

After a mostly even first quarter that saw Kentucky take a 22-18 lead, Auburn scored first in the second quarter to cut the lead to two with 8:44 left. But over the next three-plus minutes, the Wildcats forced three Auburn turnovers and hit a pair of 3s as part of a 14-0 run to give Kentucky a 36-20 lead. The Wildcats would finally miss on their ninth 3-point attempt of the night but took a 42-28 lead to the half.

Kentucky extended its lead to as much as 16 at 66-50 with 8:39 to play. Auburn would get as close as nine points midway through the quarter but could pull no closer.

# Game 24: Feb. 10, 2019 Auburn 75, Arkansas 72 Bud Walton Arena Fayetteville, Ark.

	ourn 75 • 18-6, 6-5 (	SEC	)												
			Total	3-Ptr		Reb	ound	ds .							
	Player		FG-FGA	FG-FGA	FT-FTA	Off I	Def '	Tot	PF	TP	Α	TO	Blk	Stl	Min
20	Unique Thompson	f	4-12	0-0	5-6	4	8	12	1	13	3	3	1	2	34
24	Erin Howard	f	3-9	1-5	0-0	2	6	8	0	7	3	1	3	2	30
0	Daisa Alexander	g	7-14	2-6	2-2	2	1	3	4	18	1	0	0	2	31
3	Crystal Primm	g	4-5	0-0	1-1	0	1	1	5	9	2	2	0	0	23
3	Janiah McKay	g	4-6	0-0	5-6	0	3	3	5	13	6	0	0	1	34
1	Robyn Benton		4-8	2-4	1-2	1	0	1	1	11	0	1	0	0	12
2	Brooke Moore		0-2	0-2	0-0	0	0	0	1	0	0	0	0	0	4
3	Erica Sanders		1-2	0-0	0-0	1	1	2	4	2	0	2	0	0	18
14	Abigayle Jackson		1-3	0-0	0-0	1	2	3	1	2	0	1	1	0	8
0	Kiyae' White		0-0	0-0	0-0	0	0	0	1	0	0	1	0	0	6
	Team					1	3	4							
	Totals		28-61	5-17	14-17	12	25	37	23	75	15	11	5	7	200
st	FG %: 7-15 46.7% 2nd: 3FG %: 2-6 33.3% FT %: 2-3 66.7%	8-17 3-5 1-2	47.1% 60.0% 50.0%	3rd: 10-19 0-5 2-2	0.0% 100.0%	4th:	3-10 0-1 9-10	-	0.0% 0.0% 0.0%	Game	28- 5-1 14-	7 2	5.9% 9.4% 12.4%		Deadba ebound
ırk	ansas 72 • 16-9, 5-6	5 (SI	EC)	3-Ptr		Reb	ounc	ds .							
ı	Player			FG-FGA					PF	TP		то		Stl	Min
_	Player WILLIAMS, KIARA	c	FG-FGA 1-5	0-0	FT-FTA 0-0	3	1	4	5	2	2	2	0	1	Min 18
0		c 9		0-0 0-4		3	1	4	5	2	2	2	0	1	18 14
0	WILLIAMS, KIARA TOLEFREE, ALEXIS MONK, MALICA		1-5 0-4 1-7	0-0 0-4 0-2	0-0 1-2 0-0	3 0 1	1 1 4	4 1 5	5 0 1	2 1 2	0 4	0 4	0 0	1 0 1	18 14 29
0 2 3	WILLIAMS, KIARA TOLEFREE, ALEXIS MONK, MALICA MASON, JAILYN	g	1-5 0-4 1-7 3-10	0-0 0-4 0-2 1-4	0-0 1-2 0-0 2-2	3 0 1 0	1 1 4 2	4 1 5 2	5 0 1 2	2 1 2 9	2 0 4 1	2 0 4 1	0 0 0	1 0 1 2	18 14 29 30
0 2 3 4	WILLIAMS, KIARA TOLEFREE, ALEXIS MONK, MALICA MASON, JAILYN DUNGEE, CHELSEA	9 9 9	1-5 0-4 1-7 3-10 10-18	0-0 0-4 0-2 1-4 4-7	0-0 1-2 0-0 2-2 17-19	3 0 1 0	1 1 4 2 4	4 1 5 2 5	5 0 1 2 2	2 1 2 9 41	2 0 4 1	2 0 4 1	0 0 0 0	1 0 1 2	18 14 29 30 40
0 2 3 4	WILLIAMS, KIARA TOLEFREE, ALEXIS MONK, MALICA MASON, JAILYN DUNGEE, CHELSEA NORTHCROSS-BAKER	9 9 9	1-5 0-4 1-7 3-10 10-18 4-8	0-0 0-4 0-2 1-4 4-7 4-7	0-0 1-2 0-0 2-2 17-19 0-0	3 0 1 0 1 0	1 1 4 2 4 5	4 1 5 2 5 5	5 0 1 2 2 2	2 1 2 9 41 12	2 0 4 1 1	2 0 4 1 3 0	0 0 0 0 0	1 0 1 2 1	18 14 29 30 40 27
0 2 3 4 3 1	WILLIAMS, KIARA TOLEFREE, ALEXIS MONK, MALICA MASON, JAILYN DUNGEE, CHELSEA NORTHCROSS-BAKER ZIMMERMAN, BAILEY	9 9 9	1-5 0-4 1-7 3-10 10-18 4-8 1-3	0-0 0-4 0-2 1-4 4-7 4-7 0-1	0-0 1-2 0-0 2-2 17-19 0-0 1-1	3 0 1 0 1 0 2	1 1 4 2 4 5	4 1 5 2 5 4	5 0 1 2 2 2 2	2 1 2 9 41 12 3	2 0 4 1 1 0	2 0 4 1 3 0	0 0 0 0 0	1 0 1 2 1 1 0	18 14 29 30 40 27 20
0 2 3 4 3 1 1 2	WILLIAMS, KIARA TOLEFREE, ALEXIS MONK, MALICA MASON, JAILYN DUNGEE, CHELSEA NORTHCROSS-BAKER ZIMMERMAN, BAILEY THOMAS, TAYLAH	9 9 9	1-5 0-4 1-7 3-10 10-18 4-8 1-3 1-2	0-0 0-4 0-2 1-4 4-7 4-7 0-1 0-0	0-0 1-2 0-0 2-2 17-19 0-0 1-1 0-0	3 0 1 0 1 0 2	1 1 4 2 4 5 2 0	4 1 5 2 5 4 1	5 0 1 2 2 2 2 2 2	2 1 2 9 41 12 3 2	2 0 4 1 1 0 1	2 0 4 1 3 0 0 2	0 0 0 0 0 0 0	1 0 1 2 1 1 0 0	18 14 29 30 40 27 20 22
3 3 1 2 2 1	WILLIAMS, KIARA TOLEFREE, ALEXIS MONK, MALICA MASON, JAILYN DUNGEE, CHELSEA NORTHCROSS-BAKER ZIMMERMAN, BAILEY THOMAS, TAYLAH DOUMBIA, ROKIA	9 9 9	1-5 0-4 1-7 3-10 10-18 4-8 1-3	0-0 0-4 0-2 1-4 4-7 4-7 0-1	0-0 1-2 0-0 2-2 17-19 0-0 1-1	3 0 1 0 1 0 2 1	1 1 4 2 4 5 2 0 0	4 1 5 2 5 4 1 0	5 0 1 2 2 2 2 2 2 2	2 1 2 9 41 12 3	2 0 4 1 1 0	2 0 4 1 3 0	0 0 0 0 0	1 0 1 2 1 1 0	18 14 29 30 40 27 20
3 3 1 2 2 1	WILLIAMS, KIARA TOLEFREE, ALEXIS MONK, MALICA MASON, JAILYN DUNGEE, CHELSEA NORTHCROSS-BAKER ZIMMERMAN, BAILEY THOMAS, TAYLAH DOUMBIA, ROKIA Team	9 9 9	1-5 0-4 1-7 3-10 10-18 4-8 1-3 1-2 0-0	0-0 0-4 0-2 1-4 4-7 4-7 0-1 0-0 0-0	0-0 1-2 0-0 2-2 17-19 0-0 1-1 0-0 0-0	3 0 1 0 1 0 2 1 0 4	1 1 4 2 4 5 2 0 0	4 1 5 2 5 4 1 0 5	5 0 1 2 2 2 2 2 2 2 0 1	2 1 2 9 41 12 3 2 0	2 0 4 1 1 0 1 0 0	2 0 4 1 3 0 0 2	0 0 0 0 0 0 0 0	1 0 1 2 1 1 0 0	18 14 29 30 40 27 20 22 0+
0 2 3 4 3 1 1 2 4 2	WILLIAMS, KIARA TOLEFREE, ALEXIS MONK, MALICA MASON, JAILYN DUNGEE, CHELSEA NORTHCROSS-BAKER ZIMMERMAN, BAILEY THOMAS, TAYLAH DOUMBIA, ROKIA Team Totals	9 9 9	1-5 0-4 1-7 3-10 10-18 4-8 1-3 1-2 0-0	0-0 0-4 0-2 1-4 4-7 4-7 0-1 0-0 0-0	0-0 1-2 0-0 2-2 17-19 0-0 1-1 0-0 0-0	3 0 1 0 1 0 2 1 0 4	1 1 4 2 4 5 2 0 0 1	4 1 5 2 5 4 1 0 5	5 0 1 2 2 2 2 2 2 2 0 1	2 1 2 9 41 12 3 2 0	2 0 4 1 1 0 1 0 0	2 0 4 1 3 0 0 2 0	0 0 0 0 0 0 0 0 1	1 0 1 2 1 1 0 0	18 14 29 30 40 27 20 22 0+
0 2 3 4 3 1 2 4 2	WILLIAMS, KIARA TOLEFREE, ALEXIS MONK, MALICA MASON, JAILYN DUNGEE, CHELSEA NORTHCROSS-BAKER ZIMMERMAN, BAILEY THOMAS, TAYLAH DOUMBIA, ROKIA Team	9 9 9	1-5 0-4 1-7 3-10 10-18 4-8 1-3 1-2 0-0	0-0 0-4 0-2 1-4 4-7 4-7 0-1 0-0 0-0	0-0 1-2 0-0 2-2 17-19 0-0 1-1 0-0 0-0	3 0 1 0 1 0 2 1 0 4	1 1 4 2 4 5 2 0 0	4 1 5 2 5 5 4 1 0 5 32	5 0 1 2 2 2 2 2 2 2 0 1	2 1 2 9 41 12 3 2 0	2 0 4 1 1 0 1 0 0	2 0 4 1 3 0 0 2 0	0 0 0 0 0 0 0 0	1 0 1 2 1 1 0 0	18 14 29 30 40 27 20 22 0+
0 2 3 4 3 1 2 4 2 2	WILLIAMS, KIARA TOLEFREE, ALEXIS MONK, MALICA MASON, JAILYN DUNGEE, CHELSEA NORTHCROSS-BAKER ZIMMERNAN, BAILEY THOMAS, TAYLAH DOUMBIA, ROKIA Team Totals 76 % 16 16 37.5% 2nd: 76 % 16 0 0.0% 77 % 10 0 0.0%	9 9 9 9 , 4-15 0-5 1-1	1-5 0-4 1-7 3-10 10-18 4-8 1-3 1-2 0-0 21-57 26.7% 0.0% 100.0% zac, Brian	0-0 0-4 0-2 1-4 4-7 4-7 0-1 0-0 0-0 9-25 3rd: 5-12 4-6 9-11 Garland	0-0 1-2 0-0 2-2 17-19 0-0 1-1 0-0 0-0	3 0 1 0 1 0 2 1 0 4	1 1 4 2 4 5 2 0 0 1 20	4 1 5 2 5 5 4 1 0 5 32	5 0 1 2 2 2 2 2 2 2 1 17	2 1 2 9 41 12 3 2 0	2 0 4 1 1 0 1 0 0 0	2 0 4 1 3 0 0 2 0	0 0 0 0 0 0 0 0 1 0	1 0 1 2 1 1 0 0	18 14 29 30 40 27 20 22 0+ 200 2200
0 2 3 4 3 1 2 4 2 1st	WILLIAMS, KIARA TOLEFREF, ALEXIS MONK, MALICA MASON, JAILYN DUNGEE, CHELSEA NORTHCROSS-BAKER ZIMMERMAN, BAILEY THOMAS, TAYLAH DOUMBIA, ROKIA Team Totals	9 9 9 9 , 4-15 0-5 1-1	1-5 0-4 1-7 3-10 10-18 4-8 1-3 1-2 0-0 21-57 26.7% 0.0% 100.0% zac, Brian	0-0 0-4 0-2 1-4 4-7 4-7 0-1 0-0 0-0 9-25 3rd: 5-12 4-6 9-11 Garland	0-0 1-2 0-0 2-2 17-19 0-0 1-1 0-0 0-0	3 0 1 0 1 0 2 1 0 4	1 1 4 2 4 5 2 0 0 1 20	4 1 5 2 5 5 4 1 0 5 32	5 0 1 2 2 2 2 2 2 2 1 17	2 1 2 9 41 12 3 2 0	2 0 4 1 1 0 1 0 0 0	2 0 4 1 3 0 0 2 0	0 0 0 0 0 0 0 0 1 0	1 0 1 2 1 1 0 0	18 14 29 30 40 27 20 22 0+ 200 2200
0 2 3 4 3 1 2 4 2 2 1st	WILLIAMS, KIARA TOLEFREE, ALEXIS MONK, MALICA MASON, JAILYN DUNGEE, CHELSEA NORTH/CROSS-BAKER ZIMMERMAN, BAILEY HOMAS, TAYALH DOUMBIA, ROKIA Team Totals Team Totals Fig. 16, 27, 5%, 2nd; Fig. 17, 20, 2nd; Fig. 17, 20, 2nd; Fig. 17, 2nd; Fig. 17	9 9 9 7 4-15 0-5 1-1 fer Re. Primm	1-5 0-4 1-7 3-10 10-18 4-8 1-3 1-2 0-0 21-57 26.7% 10.0% zac, Briann	0-0 0-4 0-2 1-4 4-7 4-7 0-1 0-0 0-0 9-25 3rd: 5-12 4-6 9-11 Garland	0-0 1-2 0-0 2-2 17-19 0-0 1-1 0-0 0-0	3 0 1 0 1 0 2 1 0 4	1 1 4 2 4 5 2 0 0 1 20	4 1 5 2 5 5 4 1 0 5 32	5 0 1 2 2 2 2 2 2 2 1 17	2 1 2 9 41 12 3 2 0	2 0 4 1 1 0 1 0 0 0	2 0 4 1 3 0 0 2 0	0 0 0 0 0 0 0 0 1 0	1 0 1 2 1 1 0 0	18 14 29 30 40 27 20 22 0+ 200 2200
D 2 3 4 3 1 2 4 2 2 1 1 1 2 1 1 1 1 1 1 1 1 1 1 1	WILLIAMS, KIARA TOLEFREE, ALEXIS MONK, MALICA MASON, JAILYN DUNGEE, CHELSEA NORTHCROSS-BAKER ZIMMERMAN, BALLEY THOMAS, TAYLAH DOUMBLA, ROKIA Team Totals 150 % 6 16 32.5% 2nd: 170 % 9 8 37.5% 17 % 0 0 0.0% Side: Frank Stratore, Jennificial fouls: Auburn-Crystal indance: 2455	9 9 9 9 7 4-15 0-5 1-1 ier Re.	1-5 0-4 1-7 3-10 10-18 4-8 1-3 1-2 0-0 21-57 26.7% 0.0% 100.0% 22ec, Brian h. Arkansa	0-0 0-4 0-2 1-4 4-7 0-1 0-0 0-0 9-25 3rd: 5-12 4-6 9-11 Garland s-TEAM.	0-0 1-2 0-0 2-2 17-19 0-0 1-1 0-0 21-24 41.7% 81.8%	3 0 1 0 1 0 2 1 0 4	1 1 4 2 4 5 2 0 0 1 20	4 1 5 2 5 5 4 1 0 5 32	5 0 1 2 2 2 2 2 2 2 1 17	2 1 2 9 41 12 3 2 0	2 0 4 1 1 0 1 0 0 0	2 0 4 1 3 0 0 2 0	0 0 0 0 0 0 0 0 1 0	1 0 1 2 1 1 0 0	18 14 29 30 40 27 20 22 0+ 200 2200
ffic ech tter ckr oul	WILLIAMS, KIARA TOLEFRER, JALEXIS MONK, MALICA MASON, JALICA MASON, JALICA MASON, JALICA MASON, JALICA MASON, JALICA MASON, JALICA MASON, MALICA THOMAS, TAYLAH DOUMBLA, ROKIA TEAM TOTAL TOTAL TEAM TOTAL T	9 9 9 9 7 7 4-15 0-5 1-1 1-1 1-1 1-1 1-1 1-1 1-1 1-1 1-1 1	1-5 0-4 1-7 3-10 10-18 4-8 1-3 1-2 0-0 21-57 26.7% 0.0% 100.0% 22c, Brian 2. Arkansa 2:40 Q4) ); #33 M	0-0 0-4 0-2 1-4 4-7 4-7 0-1 0-0 9-25 3rd: 5-12 4-6 9-11 Garland is-TEAM.	0-0 1-2 0-0 2-2 17-19 0-0 1-1 0-0 0-0 21-24 41.7% 66.7% 81.8%	3 0 1 0 1 0 2 1 0 4	1 1 4 2 4 5 2 0 0 1 1 20 6-14 2-16 11-12	4 1 5 2 5 5 4 1 0 5 32	5 0 1 2 2 2 2 2 2 2 2 1 17 2.9% 3.3% 17%	2 1 2 9 41 12 3 2 0	2 0 4 1 1 0 0 0 0 0 9 21-21-21-21-21-21-21-21-21-21-21-21-21-2	2 0 4 1 3 0 0 2 0 12 12 12 24 8	0 0 0 0 0 0 0 0 1 0 1 1 66.8%	1 0 1 2 1 1 0 0 0 6 R	18 14 29 30 40 27 20 22 0+ 200 ceadba ebounc 2,1
0 2 3 4 3 1 2 4 2 2 1st eichettericke	WILLIAMS, KIARA TOLEFREE, ALEXIS MONK, MALICA MASON, JALLYN DUNGEE, CHELSEA NORTHCKOSS-BAKER TONORTHCKOSS-BAKER THOMASON, JALLY DOUMBLA, ROKA TOLIA TEAM TOLIA TOLIA TEAM TOLIA	9 9 9 9 9 7 7 4-15 0-5 1-1 ier Re. Primm	1-5 0-4 1-7 3-10 10-18 4-8 1-3 1-2 0-0 21-57 26.7% 0.0% 100.0% 22c, Brian 2:40 Q4) ); #33 Mr.	0-0 0-4 0-2 1-4 4-7 4-7 0-1 0-0 0-0 9-25 3rd: 5-12 4-6 9-11 Garland is-TEAM.	0-0 1-2 0-0 2-2 17-19 0-0 1-1 0-0 0-0 21-24 41.7% 66.7% 81.8%	3 0 1 0 1 0 2 1 0 4	1 1 4 2 4 5 2 0 0 1 20	4 1 5 2 5 5 4 1 0 5 32	5 0 1 2 2 2 2 2 2 2 2 0 1 17 2.3% 1.2% 1.2% 1.2% 1.2% 1.2% 1.2% 1.2% 1.2	2 1 2 9 41 12 3 2 0	2 0 4 1 1 0 0 0 9 2 21 21 21 21 21 21 21 21 21 21 21 21 2	2 0 4 1 3 0 0 2 0 12	0 0 0 0 0 0 0 0 1 0 1 1 66.8%	1 0 1 2 1 1 0 0 0 6 R	18 14 29 30 40 27 20 22 0+ 200 Seadba

**FAYETTEVILLE, Ark.** -- Four Tigers scored in double-figures, and the Auburn women's basketball team held off a late Arkansas rally to earn a thrilling 75-72 win Sunday afternoon at Bud Walton Arena.

The Tigers (18-6, 6-5 SEC) saw a 17-point third-quarter lead evaporate as Arkansas' Chelsea Dungee scored 41 points – 32 of them in the second half – but got two late defensive stops and made clutch free throws to hold on for their fifth SEC road win of the year.

Arkansas took a 71-70 lead with 1:39 to play after Dungee hit four straight free throws. But a steal by Unique Thompson, a subsequent Arkansas foul and two free throws gave the Tigers the lead back at 72-71. Thompson then blocked a Dungee jumper at the other end, Daisa Alexander got the rebound, then hit two more free throws with 4.2 left to make it 74-71.

Auburn would foul Dungee before she could attempt a tying 3-pointer, and she missed the first and made the second to give Auburn the ball back with a 2-point lead. Robyn Benton was fouled before the clock started, made one of two, and Arkansas could not get a shot off before the buzzer.

Thompson picked up her 10th double-double of the season with 13 points and 12 rebounds, including the two clutch free throws in the final seconds. Alexander led the Tigers with 18 points, Janiah McKay added 13 along with six assists, and Benton scored 11. Erin Howard had one of her best all-around games of the season with 7 points, a career-high 8 rebounds, 3 assists, 3 blocks and 2 steals.

Auburn shot 45.9 percent from the field and held Arkansas to a 36.8-percent day. The Tigers forced just 12 turnovers, tied for the fewest this season, but took advantage of the few with 20 points off the Razorbacks' giveaways. Auburn also controlled the inside game, scoring 42 points in the paint to Arkansas' 16. The Tigers also won the rebounding battle 37-32.

The Tigers extended a 14-point halftime lead to as many as 17 early in the third quarter. But from that point, Dungee caught fire and took advantage of numerous free-throw opportunities – she was 17-of-19 for the game – but Auburn still led 60-47 at the end of three.

#### 2018-19 Auburn Women's Basketball Auburn Combined Team Statistics (as of Feb 10, 2019) All games

RECORD:	OVERALL	HOME	AWAY	NEUTRAL
ALL GAMES	18-6	7-4	9-2	2-0
CONFERENCE	6-5	1-4	5-1	0-0
NON-CONFERENCE	12-1	6-0	4-1	2-0

					Total		3-Poir	nt	F-Thro	W		Rebou	ınds									
##	Player	gp-gs	min	avg	fg-fga	fg%	3fg-fga	3fg%	ft-fta	ft%	off	def	tot	avg	pf	dq	а	to	blk	stl	pts	avg
33	Janiah McKay	24-24	760	31.7	115-280	.411	15-59	.254	99-122	.811	13	47	60	2.5	56	1	103	58	2	58	344	14.3
20	Unique Thompson	24-24	740	30.8	124-216	.574	0-0	.000	62-103	.602	93	155	248	10.3	54	1	27	54	19	45	310	12.9
00	Daisa Alexander	24-24	652	27.2	107-267	.401	39-111	.351	34-49	.694	21	55	76	3.2	52	1	41	46	2	55	287	12.0
23	Crystal Primm	24-24	680	28.3	103-210	.490	0-5	.000	68-93	.731	45	52	97	4.0	69	2	38	63	5	53	274	11.4
05	Emari Jones	13-13	384	29.5	46-118	.390	26-74	.351	10-12	.833	26	33	59	4.5	23	0	20	27	3	17	128	9.8
01	Robyn Benton	24-0	359	15.0	54-132	.409	30-73	.411	18-27	.667	12	19	31	1.3	31	0	15	12	2	22	156	6.5
02	Brooke Moore	18-0	233	12.9	36-117	.308	27-86	.314	8-8	1.000	5	15	20	1.1	11	0	9	10	1	9	107	5.9
24	Erin Howard	23-9	444	19.3	32-98	.327	14-62	.226	3-4	.750	24	44	68	3.0	34	0	28	15	13	23	81	3.5
04	Abigayle Jackson	21-0	164	7.8	19-37	.514	1-3	.333	5-5	1.000	13	21	34	1.6	40	1	4	14	12	6	44	2.1
03	Erica Sanders	14-2	251	17.9	12-23	.522	1-1	1.000	4-4	1.000	9	19	28	2.0	35	0	14	6	1	12	29	2.1
10	Kiyae' White	21-0	136	6.5	12-30	.400	0-0	.000	5-8	.625	18	14	32	1.5	19	0	8	8	1	2	29	1.4
35	Natalie Kelly	11-0	47	4.3	1-4	.250	0-0	.000	3-8	.375	6	3	9	0.8	4	0	0	8	2	1	5	0.5
	Team										44	48	92					3				
	Total	24	4850		661-1532	.431	153-474	.323	319-443	.720	329	525	854	35.6	428	6	307	324	63	303	1794	74.8
	Opponents	24	4850		540-1293	.418	191-530	.360	291-404	.720	266	575	841	35.0	407	-	334	508	51	177	1562	65.1

TEAM STATISTICS	AU	OPP
SCORING	1794	1562
Points per game	74.8	65.1
Scoring margin	+9.7	-
FIELD GOALS-ATT	661-1532	540-1293
Field goal pct	.431	.418
3 POINT FG-ATT	153-474	191-530
3-point FG pct	.323	.360
3-pt FG made per game	6.4	8.0
FREE THROWS-ATT	319-443	291-404
Free throw pct	.720	.720
F-Throws made per game	13.3	12.1
REBOUNDS	854	841
Rebounds per game	35.6	35.0
Rebounding margin	+0.5	-
ASSISTS	307	334
Assists per game	12.8	13.9
TURNOVERS	324	508
Turnovers per game	13.5	21.2
Turnover margin	+7.7	-
Assist/turnover ratio	0.9	0.7
STEALS	303	177
Steals per game	12.6	7.4
BLOCKS	63	51
Blocks per game	2.6	2.1
ATTENDANCE	20423	31405
Home games-Avg/Game	11-1857	11-2736
Neutral site-Avg/Game	-	2-656

Score by Periods	1st	2nd	3rd	4th	OT	Totals
Auburn	414	414	444	495	27	1794
Opponents	365	329	428	419	21	1562

_	Date	Opponent		Score	Att.
	11/06/18	GRAMBLING STATE	W	97-48	1657
٨	11/09/18	NICHOLLS	W	80-59	2316
٨	11/11/18	at New Mexico	W	79-76	4419
٨	11/13/18	at Iowa State	L	64-67	9274
	11/25/18	LOUISIANA	W	71-59	1488
	11/28/18	at Xavier (N.O.)	W	77-58	201
	12/02/18	OKLAHOMA	W	95-79	1877
	12/06/18	at Saint Joseph's	W	81-70	443
	12/16/18	SAMFORD	W	73-46	1675
&	12/18/18	vs Coastal Carolina	W	84-78	517
&	12/20/18	vs North Carolina	Wot	86-81	794
	12/22/18	at Elon	W	96-44	368
	12/29/18	ALABAMA STATE	W	83-50	1868
*	01/03/19	TENNESSEE	L	69-78	2204
*	01/06/19	at Florida	W	64-56	2109
*	01/10/19	at Alabama	W	66-56	2575
*	01/14/19	MISSISSIPPI STATE	L	59-85	1908
*	01/17/19	at Vanderbilt	W	72-70	1835
*	01/24/19	TEXAS A&M	L	67-69	1656
*	01/27/19	at Missouri	L	65-74	5119
*	01-31-19	at Ole Miss	W	64-51	1296
*	02/03/19	GEORGIA	Wot	59-58	2170
*	02/07/19	KENTUCKY	L	68-78	1604
*	02/10/19	at Arkansas	W	75-72	2455

<sup>\* =</sup> Conference game

<sup>^ =</sup> Preseason WNIT

<sup>&</sup>amp; = Carolinas Challenge (Myrtle Beach, S.C.)

#### 2018-19 AUBURN WOMEN'S BASKETBALL

#### 2016-19 Auburn Women's Basketball Auburn Combined Team Statistics (as of Feb 10, 2019) Conference games only

RECORD:	OVERALL	HOME	AWAY	NEUTRAL
ALL GAMES	6-5	1-4	<b>5</b> -1	
CONFERENCE	6-5	1-4	<b>5</b> -1	<b>⊶</b> 0
HON-CONFERENCE	<b>⊶</b> 0	<b>0</b> −0	<b>⊶</b> 0	<b>⊶</b> 0

					Teda	ı	3 <b>P</b> -		F-Three													
*	Player	<b>T</b> T	Ė	-	<del>1</del> 4	43	3qiq	34	146	15		#4	<b>±</b>		-	4		<b>b</b>		4		
33	Janish McCay	11-11	33	335	<del>52-100</del>	374	5-2	.175	41-52	.788	7	7	27	25	28	1	•	Z	a	3	150	13.6
00	Daisa Alexander	11-11	310	28.2	53-135	.393	21-59	.356	18-26	.692	9	22	31	2.8	33	1	11	19	1	27	145	13.2
7	Urique Thompson	11-11	34	335	55-55	573	0-1	.000	<b>25</b> -48	.583	35	H	10	54	24		11	26	5	15	135	125
23	Crystal Primm	11-11	341	31.0	47-111	.423	0-1	.000	29-45	.644	19	27	46	4.2	38	1	21	33	1	27	123	11.2
<b>Q1</b>	Robyn Berton	11-6	118	18.7	16-44	34	8-25	320	5-13	600	4	•	13	12	10		2	6	a	6	-	45
24	Erin Howard	11-9	267	24.3	18-49	.367	7-29	.241	1-2	.500	15	24	39	3.5	17	0	15	8	5	14	44	4.0
Œ	Biodie Moore	11-8	134	122	14-57	.245	10-35	25	2-2	1.5	3	5		<b>D</b> 7	7			6	1	7	•	36
03	Erica Sanders	11-2	226	20.5	12-23	.522	1-1	1.000	2-2	1.000	4	15	19	1.7	30	0	13	4	1	9	27	2.5
1	Kipar' White	94	42	4.7	3-5		04	.000	1-2	.500	4	4		0.0	6		2	3	1		7	DB
04	Abigayle Jackson	8-0	48	6.0	2-6	.333	0-0	.000	1-1	1.000	1	3	4	0.5	10	0	0	7	3	3	5	0.6
35	Matalie Kelly	24	2	1.	<b>G-D</b>	gran (	0-1	.000	D-0	.000	a			DĐ	1			D	a		D	DD
	Team										27	17	44					2				
	Total	11	W.		272-665	AUS	52·102	285	122-153	.684	132	<i>2</i> 18	342	31.1	204	3	115	135	18	131	725	66.2
	Opponents	11	2225		256-558	.459	92-227	.405	143-194	.737	110	281	391	35.5	176		160	224	33	76	747	67.9

TOW SIMILAR		OPP.
SCORMS	725	747
Points pergame	<b>E</b> 2	679
Soring margin	-1.7	-
FIELD CONLS-ATT	772-85	255 55B
Field goal put	.409	.459
3 POORT FG-ATT	52-102	92-227
3-paint FG pcl	.76	.405
3-pl FG made per game	4.7	8.4
FREETHROWS-ALT	152-153	143-194
Free Prior pul	.884	.737
F-Throus made per game	12.D	13.0
REBOUNDS	342	391
Rebounds per game	31.1	35.5
Rebounding margin	-45	-
A55615	115	<b>16</b> 0
Assists per game	125	14.5
TURNEMERS	135	224
Turnous pergene	12.6	20.4
Turnous margin	+7.7	-
Assistant over ratio	ш	D.7
STEALS	135	76
Skals pergame	12.5	69
BLOCKS	15	33
Histopergane	1.6	3.0
ATTENDANCE	50	15389
Hume games Ang/Game	5-1998	6-2565

Score by Periods						Totals
Aubum	150	18	75	702	10	778
Opponents	111	165	<b></b>	140	9	747

Neutral site Aug/Game

_	Carlos .	Opportuni		Sure	Att_
•	11/03/19	TENNESSEE	L	69-71	22
•	11,06(19)	at Florida	W	64-55	216
•		at Alabama	W	66-55	23/3
•	11/14/19	MSSSSS PASIATE	L	59-65	1500
•	11/7/79	at Vanderbit	W	72-71	1435
•	1/24/19	TEERSALL	L	67-E8	125
•	1/2/119	at Missouri	L	65-74	5119
•	M-81-18-	at Cile Més	W	64-51	12.5
•	6,04(3)	GEORGIA	The last	59-5	217
•	20110	KEKTUCKY	L	68-71	1664
•	E-1019	at Arterese	W	75-72	계도

t = Conference game

<sup>\* =</sup> Preseason White

<sup>&</sup>amp;= Cardinas Challerge (Myrle Beach, S.C.)



Daisa Alexander
Junior • G • 5-8
Decatur, Ga.
Southwest DeKalb HS



Robyn Benton Freshman • G • 5-9 Conyers, Ga. Greater Atlanta Christian School



Brooke Moore Freshman • G • 5-7 McDonough, Ga. Henry County HS



Erica Sanders
Senior • G • 5-10
San Antonio, Texas
Johnson HS



Abigayle Jackson Sophomore • F • 6-3 Little Rock, Ark. Little Rock Central HS



Emari Jones
Senior • G • 6-2
Chicago, Ill.
Shawnee CC



**Kiyae' White**RS Freshman • F • 6-2
Macungie, Pa. *Emmaus HS* 



Unique Thompson Sophomore • F • 6-3 Theodore, Ala. Faith Academy



Crystal Primm
RS Junior • G • 5-11
West Palm Beach, Fla.

Duke



Erin Howard
Freshman • F/G • 6-1
Madison, Wis.
Madison East HS



Janiah McKay Senior • G • 5-6 Gainesville, Fla. Gainesville HS



Natalie Kelly Freshman • F • 6-3 Albany, La. Albany HS



Terri Williams-Flournoy Head Coach Penn State (1991) Seventh Season



Ty Evans
Associate Head Coach
Wisconsin-Whitewater (1995)
Seventh Season



Adrian Walters
Assistant Coach
St. Francis (Pa.) (1987)
Seventh Season



Clarisse Garcia Assistant Coach Villanova (2007) Third Season