

TOURNAMENT NOTES



2022|23 AUBURN MEN'S BASKETBALL GAME NOTES

SCHEDINE | RESULTS

Overall: 20-12 | Home: 14-2 | Away: 4-8 | Neutral: 2-2 SEC: 10-8 | Home: 7-2 | Away: 3-6

DATE	OPPONENT (TV)	TIME (CT)/RESULT
Nov. 2	UAH (exh.)	W, 87-69
Nov. 7	GEORGE MASON (SEC Netw	ork+) W, 70-52
Nov. 11	USF (SEC Network+)	W, 67-59
Nov. 15	WINTHROP \$ (SEC Network)	W, 89-65
Nov. 18	TEXAS SOUTHERN (SEC Netv	vork+) W, 72-56
Nov. 22	vs. Bradley \$ (CBS Sports Netw	ork) W, 85-64
Nov. 23	vs. Northwestern	W, 43-42
Nov. 27	SAINT LOUIS (SEC Network)	W, 65-60
Dec. 2	COLGATE (SEC Network+)	W, 93-66
Dec. 10	vs. Memphis! (ESPN2)	L, 73-82
Dec. 14	GEORGIA STATE (SEC Netwo	rk+) W, 72-64
Dec. 18	at USC (ESPN)	L, 71-74
Dec. 21	at Washington (Pac-12 Networ	ks) W, 84-61
Dec. 28	FLORIDA* (ESPN2)	W, 61-58
Jan. 4	at Georgia* (SEC Network)	L, 64-76
Jan. 7	#13/13 ARKANSAS* (SEC Netv	vork) W, 72-59
Jan. 10	at Ole Miss* (ESPNU)	W, 82-73
Jan. 14	MISSISSIPPI STATE* (SEC Net	work) W, 69-63
Jan. 18	at LSU* (ESPN2)	W, 67-49
Jan. 21	at South Carolina* (SEC Netwo	ork) W, 81-66
Jan. 25	TEXAS A&M (ESPN2)	L, 63-79
Jan. 28	at West Virginia% (ESPN)	L, 77-80
Feb.1	GEORGIA* (SEC Network)	W, 94-73
Feb. 4	at #2/2 Tennessee* (ESPN)	L, 43-46
Feb.7	at Texas A&M* (ESPN2)	L, 78-83
Feb. 11	#3/3 ALABAMA* (ESPN)	L, 69-77
Feb. 14	MISSOURI* (ESPN2)	W, 89-56
Feb. 18	at Vanderbilt* (SEC Network)	L, 65-67
Feb. 22	OLE MISS* (SEC Network)	W, 78-74
Feb. 25	at Kentucky* (CBS)	L, 54-86
Mar. 1	at Alabama* (ESPN2)	L, 85-90 (OT)
Mar. 4	#12/14 TENNESSEE* (ESPN)	W, 79-70
Mar. 9	vs. Arkansas ^ (SEC Network)	L, 73-76
Mar. 16	vs. Iowa & (TNT)	5:50 p.m.

- \$ Cancun Challenge (Cancun, Mexico)
- ! Holiday Hoopsgiving (Atlanta, Ga.)
- % Big 12/SEC Challenge
- * Southeastern Conference Game
- ^ SEC Tournament (Nashville, Tenn.)
- $\&\,\text{-}\,\text{NCAA}\,\text{Tournament}\,\text{First/Second}\,\text{Rounds}$ (Birmingham, Ala.)

NCAA TOURNAMENT F**i**rst rouni



#9 AUBURN TIGERS (20-12, 10-8 SEC)

Head Coach: Bruce Pearl, 28th Season (634-255), 9th Season at Auburn (172-110)



100

¦8 IOWA HAWKEYES (19-13, 11-9 BIG TEN)

Head Coach: Fran McCaffery, 27th Season (510-352), 13th Season at Iowa (258-173)

Date Time Venue Site	March 16, 2023 5:50 p.m. (CT) Legacy Arena (17,654) Birmingham, Ala.	SERIES HIS	STORY
TV	Bill Raftery and Grant Hill Tracy Wolfson	Overall at Auburn, Ala. at Iowa City, Iowa Neutral Site Last Meeting Streak	First Meeting 0-0 0-0 0-0 None None

- » March Madness is here and No. 9-seeded Auburn (20-12) has unpacked its shoes ready to dance. The Tigers have a challenging first-round draw in No. 8-seeded Iowa (19-13) as both teams square off in a first-time meeting on Thursday at Legacy Arena in Birmingham. The winner will face either top-seeded Houston (31-3) or No. 16 Northern Kentucky (22-12) in the second round on Saturday.
- » Iowa and Auburn are two of the winningest programs in NCAA Division I over the last four years along with the likes of Kansas, Baylor, Arizona, UCLA, Duke, USC, Arkansas, Purdue, Alabama, Creighton, Villanova and Illinois. The Hawkeyes are tied with Virginia with the 13th-most wins in that span (87), while the Tigers are 15th (86).
- » With a week's rest to prepare for their first-round matchup, the Tigers look to get over the hump after a tough stretch to end SEC regular season and postseason play. It's evident with eight teams from the league punching their NCAA ticket.
- » In the team's last 12 contests, seven have come down-to-the-wire and decided in single digits (average margin of -4.3) including a 3-point loss to Arkansas, 76-73, in the second round of the SEC Tournament on March 9.
- » The Tigers turned in a 20-win campaign for the 14th time in program history and in back-to-back seasons under Head Coach Bruce Pearl. Auburn has now recorded 20-win seasons in five out of the last six years. It was also only the second time in program history to record 10-or-more wins in SEC play in five out of six years next to Joel Eaves-coached squads during the 1957-58 to 1962-63 seasons.

	PROBABLE AUBURN STARTERS												
Pos.	No.	Name	Ht.	Wt.	CI.	Hometown (Last School)	PPG	RPG	APG	Stl	Blk	FG%	FT%
G	1	Wendell Green Jr.	5-11	175	Jr.	Detroit, Mich. (Eastern Kentucky)	13.8	3.3	4.2	1.7	0.0	.363	.835
G	12	Zep Jasper	6-1	185	Gr.	Augusta, Ga. (College of Charleston)	2.9	0.9	0.5	0.5	0.0	.327	.692
G	22	Allen Flanigan	6-6	220	Sr.	Little Rock, Ark. (Parkview Magnet HS)	10.1	4.7	1.4	8.0	0.3	.447	.767
F	2	Jaylin Williams	6-8	230	Sr.	Nahunta, Ga. (Brantley County HS)	11.1	4.8	2.3	1.1	0.8	.468	.768
F	4	Johni Broome	6-10	235	So.	Plant City, Fla. (Morehead State)	14.0	8.4	1.4	0.9	2.3	.529	.583
G	0	K.D. Johnson	6-0	185	Jr.	Atlanta, Ga. (Georgia)	8.8	1.9	1.3	1.1	0.0	.383	.696
F	5	Chris Moore	6-6	230	Jr.	West Memphis, Ark. (West Memphis HS)	3.7	2.1	0.6	0.5	0.3	.507	.714
С	44	Dylan Cardwell	6-11	256	Jr.	Augusta, Ga. (McEachern HS)	3.8	3.9	1.1	0.3	1.4	.750	.318
G	24	Lior Berman	6-4	215	Sr.	Birmingham, Ala. (Mountain Brook HS)	2.3	1.2	0.1	0.3	0.0	.442	.600
G	3	Tre Donaldson	6-2	190	Fr.	Tallahassee, Fla. (Florida State Univ. School)	2.1	1.4	1.2	0.7	0.0	.343	.563
F	21	Yohan Traore	6-10	225	Fr.	Tours, France (Dream City Christian School)	2.2	1.5	0.3	0.0	0.1	.400	.348
						PROBABLE IOWA STARTERS							
Pos.	No.	Name	Ht.	Wt.	CI.	Hometown (Last School)	PPG	RPG	APG	Stl	Blk	FG%	FT%
G	1	Ahron Ulis	6-3	190	Jr.	Chicago, III. (Marian Catholic School)	6.2	1.6	2.2	0.5	0.1	.401	.707
G	11	Tony Perkins	6-4	205	Jr.	Indianapolis, Ind. (Lawrence North HS)	12.5	4.1	2.8	1.5	0.4	.444	.763
G	30	Connor McCaffery	6-6	215	Gr.	Iowa City, Iowa (West HS)	6.5	4.0	3.7	1.4	0.0	.378	.865
F	24	Kris Murray	6-8	220	Jr.	Cedar Rapids, Iowa (DME Sports Academy)	20.4	7.9	2.0	1.0	1.2	.484	.737
F	0	Filip Rebraca	6-9	230	5th	Sombor, Serbia (North Dakota)	14.1	7.6	2.1	0.5	1.0	.571	.671
													_

2022 23 TV / RADIO ROSTER



K.D. JOHNSON
G • 6-0 • 185 • Jr.
Atlanta, Ga.



WENDELL GREEN JR. G • 5-10 • 175 • Jr. Detroit, Mich.



JAYLIN WILLIAMS
F · 6 - 8 · 230 · Sr.
Nahunta, Ga.



TRE DONALDSON
G • 6-2 • 190 • Jr.
Tallahassee, Fla.



JOHNI BROOME F • 6-10 • 235 • So. Plant City, Fla.



CHRIS MOOREF · 6 - 6 · 230 · Jr.
West Memphis, Ark.



CHANCE WESTRYG • 6 - 6 • 190 • Fr.
Harrisburg, Pa.



G · 6-1 · 190 · Gr. Augusta, Ga.



4 PRESLEY PATTERSON
G • 5-11 • 175 • Fr.
Knoxville, Tenn.



CARTER SOBERA
G · 6 - 5 · 200 · Jr.
Birmingham, Ala.



YOHAN TRAORE
F • 6-10 • 225 • Fr.
Tours, France




22 ALEN FLANIGAN
G • 6 - 6 • 220 • Sr.
Little Rock, Ark.



BABATUNDE AKINGBOLA C • 6-10 • 245 • Sr. Ogun, Nigeria



24 LIOR BERMANG • 6-4 • 215 • Sr.
Birmingham, Ala.



CHANDLER LEOPARD
G • 6-3 • 195 • Sr.
Athens, Ala.



42 HASTON ALEXANDER
C • 6-10 • 230 • Fr.
Tuscumbia, Ala.



DYLAN CARDWELL
C · 6-11 · 256 · Jr.
Augusta, Ga.



JALEN HARPER
G • 6-0 • 175 • Sr.
Mableton, Ga.



BRUCE PEARL
Head Coach
Ninth Season

2022 23 TV / RADIO PLAYER NOTES

0	K.D. JOHNSON GP-GS PPG RPG APG FG% FT% 2022-23 31-0 8.8 1.9 1.3 .383 .696 Career 81-31 11.2 2.5 1.4 .393 .685	JR. G 6-0 185 Atlanta, Ga. Georgia • Plays with so much passion. • Fifth-leading scorer on the team averaging 8.8 ppg off the bench. • Has recorded 50 career double-figure games, 13 this season including game-high 20 pts vs. Arkansas.	Career Highs Pts 27 Reb 8 Ast 7 Stl 5 (2x) Min 37
1	WENDELL GREEN JR. GP-GS PPG RPG APG FG% FT% 2022-23 32-32 13.8 3.3 4.2 .363 .835 Career 95-62 13.8 3.5 4.7 .375 .817	JR. G 5-11 175 Detroit, Mich. Eastern Kentucky All-SEC Second Team, 6th AU guard in past 15 years to be honored. Has dished out 451 career assists including 133 this season. One free throw away from tying school record for consecutive FTs made (26-for-26).	Career Highs Pts30 Reb10 (2x) Ast15 Stl6 Min39
2	JAYLIN WILLIAMS GP-GS PPG RPG APG FG% FT% 2022-23 31-31 11.1 4.8 2.3 .468 .768 Career 105-58 8.2 3.7 1.4 .490 .740	SR. F 6-8 230 Nahunta, Ga. Brantley County • An inside-outside threat for the Tigers. • Has scored in double figures in 5 of the team's last 6 contests. • Averaged 10.0 ppg, 2.5 rpg, while shooting 72.7 FG% (8-11) & 80.0 3PT% (4-5) in last year's NCAA Tourney.	Career Highs Pts 24 Reb 11 Ast 8 StI 4 Min 37
3	TRE DONALDSON GP-GS PPG RPG APG FG% FT% 2022-23 30-0 2.1 1.4 1.2 .343 .563 Career 30-0 2.1 1.4 1.2 .343 .563	FR. G 6-2 190 Tallahassee, Fla. Florida St. Univ. School • Averaging 10.5 minutes per game as a true frosh/back-up point guard. • Has dished out 37 assists to 18 turnovers this season (2.06). • Saw 16 minutes of action with conference career-best 7 pts at Alabama.	Career Highs Pts 12 Reb 5 Ast 7 Stl 4 Min 18 (2x)
4	JOHNI BROOME GP-GS PPG RPG APG FG% FT% 2022-23 31-31 14.0 8.4 1.4 .529 .583 Career 95-92 14.9 9.3 1.0 .551 .614	SO. F 6-10 235 Plant City, Fla. Morehead State	Career Highs Pts 32 Reb 18 (2x) Ast 5 (3x) Stl 4 Min 37
5	CHRIS MOORE GP-GS PPG RPG APG FG% FT% 2022-23 29-16 3.7 2.1 0.6 .507 .409 Career 79-16 2.8 1.9 0.4 .506 .667	JR. F 6-6 230 West Memphis, Ark. West Memphis • Sparked team's 2nd-half comeback vs. Arkansas. • Missed 3 games due to injury. • Started first 16 games of the season averaging most pts of his career (6.0). • Back on court this summer after having shin surgery.	Career Highs Pts
10	CHANCE WESTRY GP-GS PPG RPG APG FG% FT% 2022-23 11-0 2.5 0.7 1.0 .316 .429 Career 11-0 2.5 0.7 1.0 .316 .429	FR. G 6-6 190 Harrisburg, Pa. AZ Compass Prep (Ariz.) • Team's best player during summer practices. • Can play all guard spots. • Missed preseason and first two games, due to arthroscopic knee surgery. • Played in 11 games. • Has sat out the remainder of the season.	Career Highs Pts 8 Reb 2 (2x) Ast 3 (2x) StI 3 Min 17 (2x)
12	ZEP JASPER GP-GS PPG RPG APG FG% FT% 2022-23 32-32 2.9 0.9 0.5 .327 .692 Career 147-127 6.6 1.8 1.6 .394 .830	GR. G 6-1 190 Augusta, Ga. College of Charleston • Is 35 points away from recording his 1,000th career point (965). • One of the best defenders in the country and in the SEC. • One of the oldest players (25 years old) in Division I. • Nicknamed "Honey Badger."	Career Highs Pts
21	YOHAN TRAORE GP-GS PPG RPG APG FG% FT% 2022-23 24-0 2.2 1.5 0.3 .400 .348 Career 24-0 2.2 1.5 0.3 .400 .348	FR. F 6-10 225 Tours, France Dream City School (Ariz.) • Averaged 16.0 ppg and 4.7 rpg on the team's foreign tour to Israel. • 2nd-highest ranked 5-star recruit (No. 8) to sign w/ Auburn in program history behind Jabari Smith (No. 6). • Has played in 24 games this season.	Career Highs Pts
22	ALLEN FLANIGAN GP-GS PPG RPG APG FG% FT% 2022-23 32-17 10.1 4.7 1.4 .447 .767 Career 112-67 8.4 4.1 1.5 .434 .712	 SR. G 6-6 220 Little Rock, Ark. Parkview Magnet Invited to the NBA G-League Elite Camp this summer in Chicago. Son of Auburn legend and current assistant coach Wes Flanigan. Reached double figures in 15 games this season including 15 pts vs. Ark. 	Career Highs Pts 24 Reb 10 (3x) Ast 6 (2x) Stl 4 Min 37
23	BABATUNDE AKINGBOLA GP-GS PPG RPG APG FG% FT% 2022-23 4-0 0.3 0.5 0.0 .000 .500 Career 50-0 1.1 1.6 0.2 .390 .360	SR. C 6-10 245 Ogun, Nigeria McEachern (Ga.) • Went home to Nigeria this summer for the first time since coming to the U.S. to play basketball and attend high school in Georgia. • Great shot blocker. • One of six seniors being honored on Senior Day against UT.	Career Highs Pts
24	Career S6-0 1.9 0.8 0.2 .406 .571	SR. G 6-4 215 Birmingham, Ala. Mountain Brook • Won Gold with Team USA at the 2022 World Maccabi Games in Israel, the fourth-straight Gold medal for the U.S. at the Games. • Honored on Academic All-District Team with cumulative 3.83 GPA.	Career Highs Pts 8 (4x) Reb 4 (2x) Ast 1 (9x) Stl 1 (12x) Min 19
44	DYLAN CARDWELL GP-GS PPG RPG APG FG% FT% 2022-23 30-1 3.8 3.9 1.1 .750 .318 Career 91-1 3.5 3.5 0.7 .716 .450	JR. C 6-11 256 Augusta, Ga. McEachern · Honored on Academic All-District Team with cumulative 3.8 GPA. · Shooting team-best 75.0% (54-of-72) from the floor this season. · Made his first career start vs. Texas Southern on Nov. 18. · Second on team in blocked shots (42). • Turned in 7 pts vs. Arkansas.	Career Highs Pts 10 (2x) Reb 10 Ast 3 (3x) Stl 4 Min 29

(probable starters in orange)

2022 23 QUICK FACTS | GAME NOTES

University I	nformation
Location	Auburn, Ala.
Founded	1856
Enrollment	31,764
Nickname	Tigers
Nickname Burnt (Orange and Navy Blue
Conference	Southeastern (SEC)
Adminis	
President Dr. (Christopher B. Roberts
Director of Athletics	, John Cohen
Director of Athletics Athletics Phone	855-282-2010
Coachin	g Staff
Head Coach Alma Mater Career Record	Bruce Pearl
Alma Mater	Boston College '82
Career Record	634-255
Seasons	20
Record at Auburn	172-110
Seasons	9
Seasons Assistant Coach	Wes Flanigan
Alma Mater	Auburn '97
Assistant Coach	Ira Bowman
Alma Mater	Penn '96
Assistant Coach Alma Mater Assistant Coach Alma Mater	Steven Pearl
Alma Mater	Tennessee '10
Director of Operations	Chiet at Statt
Alma Mater Recruiting Coordinator	Chad Prewett
Alma Mater	Troy State '94
Recruiting Coordinator	Mike Burgomaster
Alma Mater	Miami '16
Alma Mater Athletic Trainer	Clark Pearson
Alma Mater	Kentucky 96
Strength & Conditioning	Coach _ Damon Davis
Alma Mater Director of Player Develor	Western Illinois '03
Director of Player Develor	oment_Marquis Daniels
Alma Mater	Auburn '03
Video Coordinator	lan Borders
Video Coordinator Alma Mater	Louisville '07
Program First Year of Basketball_ All-Time Recon	History
First Year of Basketball_	1905-06
All-Time Record	1441-1244-1 (.536)
All-Time SEC Record	648-//1(.45/)
SEC Championships	4
(I ^c	960, 1999, 2018, 2022)
SEC Tournament Titles_	2 (1985, 2019)
NCAA Tournament App	earances11
NCAA Tournament Rec	ord18-11
All-Americans	15
All-SEC Selections	95
Team Info	rmation
2021-22 Record SEC Record (Finish	28-0
SEC Record (Finish	n)15-3 (IST)
Associated Press Final F USA TODAY/Coaches F	Ranking8
USA TODAY/Coaches F	inai Ranking14
Letterwinners Returning	g/Lost11/5
Starters Returning/Lost	
Newcomers	4
Athletics Com	. m. unications
Director (MBB Contact)	IMariene INavor
Alma Mater	Washington State '00
Cell	334-750-2381 mnavor@auburn.edu
E-Mall	mnavor@auburn.edu

TALE OF THE TAPE





Scoring Offense Scoring Defense Scoring Margin Field Goal Pct. Field Goal Pct. Def. 3-pt. FG Per Game 3-pt. FG Pct. 3-pt. FG Pct. Tree Throw Pct. Free Throws Made Rebounds Rebound Margin Assists Assist/Turnover Ratio	+5.7 441 407 6.5 314 288 702 14.6 36.2 +1.2 14.2	80.2 74.4 +5.8 .454 .474 8.1 .343 .366 .739 15.1 36.3 +1.8 16.6
Turnover MarginStealsBlocks	+0.9 8.0 5.1	+3.1 6.6 3.4

SERIES HISTORY (FIRST MEETING)

Date	H/A/N	Result
None		

SERIES HISTORY

- » The Tigers meet lowa for the first time in program history. Auburn is 1-0 when facing an opponent for the first time this season, which ironically was against another Big Ten team in Northwestern (W, 43-42) on Nov. 23 in the Riviera Division championship game at the Cancun Challenge in Cancun, Mexico.
- » Should Auburn advance to the next round, it is 1-6 versus Houston in the all-time series between both schools, but have never faced Northern Kentucky. The Tigers last went head-to-head with the Cougars, a.k.a. Phi Slama Jama, during the 1982-83 season in Houston (L, 65-77).

TIGERS IN THE NCAA TOURNAMENT

- » The Tigers earned an at-large bid and their 12th all-time NCAA Tournament appearance in 117 seasons of Auburn Basketball next to 1984, 1985, 1986, 1987, 1988, 1999, 2000, 2003, 2018, 2019 and 2022. It was the program's fourth berth in the last five tournaments.
- $\,$ » AU is 18-11 (.621) all-time in NCAA Tournament games including 6-3 under Coach Pearl.
- » This is the first time for the Tigers to be a No. 9 seed playing a No. 8 seed.
- » Last season, Auburn reached the second round of the tournament with a first-round victory over Jacksonville State (W, 80-61) on March 18, 2022 in Greenville, S.C.

AUBURN IN THE NATIONAL POLLS

- » The Tigers were previously ranked a program-best 32-consecutive weeks in The Associated Press Top 25 Poll this season. The previous school record was 30 weeks from Dec. 19, 1998 to Feb. 29, 2000 under then head coach Cliff Ellis. The all-time school record (AP Poll or Coaches Poll) is 33-consecutive weeks from Dec. 8, 1998 to March 14, 2000 in the Coaches Poll. AU is the 41st program to have two-or-more streaks of at least 30-consecutive AP Poll appearances.
- » AU was one of 10 schools to be ranked in the AP Top 25 throughout the 2022 calendar year – one of the goals Auburn Head Coach Bruce Pearl hoped the program and team would achieve as it continues to "Make History."

2021-22 Season

2021-22 Jeason	
Preseason	No. 22
Week 2	No. 21
Week 3	No. 19
Week 4	No. 21
Week 5	No. 18
Week 6	No. 13
Week 7	No. 12
Week 8	No. 11
Week 9	No. 9
Week 10	No. 4
Week 11	No. 2
Week 12	No.1
Week 13	No. 1
Week 14	No. 1
Week 15	No.2
Week 16	No. 3
Week 17	No. 5
Week 18	No. 4
Final	No. 8

2022-23 Seasor

2022-23 Season	
Preseason	No. 15
Week 2	No. 13
Week 3	No. 13
Week 4	No. 15
Week 5	No. 11
Week 6	No. 19
Week 7	No. 23
Week 8	No. 20
Week 9	No. 22
Week 10	No. 21
Week 11	No. 16
Week 12	No. 15
Week 13	No. 25
Week 14	
Week 15	
Week 16	
Week 17	
Week 18	
Week 19	

BIRMINGHAM, HERE WE COME!

» After logging more than 31,000 travel miles since August, and first-and second-round sites as far as Denver and Sacramento, Auburn landed in its own backyard on Selection Sunday – just a short two-hour drive North to Birmingham.



- » Auburn's "Road Witnesses" will have another chance to watch the Tigers in-person this season as droves of die-hard fans have filled the arenas of opposing schools in the SEC as well as neutral-site and road games in Cancun, Mexico, Atlanta, Seattle, Los Angeles, Morgantown, W.Va. and Nashville.
- » Tiger Walk gatherings at the team hotel this season have stretched from the hotel elevator straight to the team bus. Birmingham will be no exception.
- » This will be the fourth time in recent seasons for the Tigers to play in Birmingham at Legacy Arena next to the Mike Slive Invitational versus Middle Tennessee (W, 76-70) in December of 2017, UAB (W, 75-71) in December 2018 and Saint Louis (W, 67-61) in December 2019 respectively.

PEARL AMONG THE DEANS OF COLLEGE BASKETBALL

- » Auburn Head Coach Bruce Pearl (15th, 634) ranks among the Top 15 NCAA Division I active coaches with most career wins one of three coaches in the SEC to top the list next to Kentucky Head Coach John Calipari (4th, 789) and Tennessee Head Coach Rick Barnes (6th, 777).
- » Pearl is a three-time SEC Coach of the Year honoree and is the fourth-winningest coach in program history with 172 victories behind Joel Eaves (213), Cliff Ellis (186) and Sonny Smith (173).
- » Pearl also ranks eighth amongst the winningest coaches all-time in the SEC having coached at Tennesse (145) and Auburn (172) for 317 victories combined.

Top 15 NCAA Division I Active Coaches With Most Career Wins

Top 15 NCAA Division I Active Coaches	SVVIT
1. Jim Boeheim, Syracuse	1,015
2. Bob Huggins, West Virginia	935
3. Cliff Ellis, Coastal Carolina	828
4. John Calipari, Kentucky	789
5. Bill Self, Kansas	786
6. Rick Barnes, Tennessee	777
7. Kelvin Sampson, Houston	730
8. Dana Altman, Oregon	729
9. Jim Larranaga, Miami (Fla.)	721
10. Rick Pitino, Iona	711
11T. Tom Izzo, Michigan State	685
11T. Mark Few, Gonzaga	685
13. Greg Kampe, Oakland	675
14. Steve Alford, Nevada	657
15. Bruce Pearl, Auburn	634

Auburn Men's Basketball Career Coaching Wins

1. Joel Eaves (1949-1963)	213
2. Cliff Ellis (1994-2004)	186
3. Sonny Smith (1978-1989)	173
4. Bruce Pearl (2014-Present)	172
5. Bill Lynn (1963-1973)	130

Winningest SEC Coaches (All Games - SEC Schools Only)

Willingest SEC Couches (All Culles	9-0
1. Adolph Rupp, Kentucky	875
2. Billy Donovan, Florida	467
3. Dale Brown, LSU	448
4. John Calipari, Kentucky	386
5T. C.M. Newton, Alabama/Vanderbilt	340
5T. Harry Rabenhorst, LSU	340
7. Kevin Stallings, Vanderbilt	332
8. Bruce Pearl, Tennessee/Auburn	317

A LOOK AT IOWA

- » The Hawkeyes are making their fourth-straight NCAA Tournament appearance in the last four tournaments held. They received an at-large bid and finished tied for fifth in the Big Ten Conference regular-season standings with an 11-9 mark.
- » Iowa handles the ball well averaging just 9.9 turnovers per game, which ranks 12th nationally. Led by graduate guard Connor McCaffery and his nation-leading 3.93 assist-to-turnover ratio, the Hawkeyes are third in the country in assist-to-turnover ratio (1.67) and No. 13 assists per game (16.6).
- » The Hawkeyes also boast one of the nation's top scoring offenses (No. 18) averaging 80.2 points per game, which leads the Big Ten. They are 15-1 this season when scoring more than 80 points in a contest.
- » They are one win away from their 5th-straight 20-win season under Head Coach Fran McCaffery.



TIGERS IN THE NBA

- » Auburn has six former players currently playing in the NBA or NBA G League including No. 3 overall draft pick Jabari Smith, who recorded his first career double-double with 13 points and 11 rebounds with the Houston Rockets versus the Milwaukee Bucks on Oct. 22. Meanwhile, Utah Jazz big man Walker Kessler tallied 20 points, 21 rebounds and two blocks against the Minnesota Timberwolves on Jan. 16 to become the first rookie in franchise history to record a 20-20 double-double. Kessler is also the first rookie in the NBA to achieve that feat since 2014.
- » Jabari Smith and Walker Kessler recently played in the Jordan Rising Stars Game during NBA All-Star Weekend in Salt Lake City, Utah.

HOW THEY GOT THERE

- » The Tigers tied Indiana, Iowa State, TCU, West Virginia and Arkansas with the fourth-most head-to-head meetings (17) with NCAA Tournament teams this season including 6 in non-conference (Memphis, Colgate, Texas Southern, USC, West Virginia and Northwestern) and 11 during SEC play. School-record 13 teams besting 10 in 2021. Only Kansas (21), Texas (18) and Baylor (18) had more head-to-head matchups against NCAA squads.
- » Although Auburn went 7-10 against the tournament field, it locked up two key Quad 1 wins against nationally-ranked foes in No. 13 Arkansas (W, 72-59) on Jan. 7 and No. 12 Tennessee (W, 79-70) on March 4, to secure a spot in the Big Dance.
- » The Tigers beat two automatic qualifiers in Colgate (Patriot League regular-season and tournament champion) and Texas Southern (SWAC tournament champion). They also defeated Northwestern (Big Ten), Washington (Pac-12) and Saint Louis (Atlantic 10).



» Prior to Selection Sunday, Auburn was No. 32 in the NET rankings with 20 games against Quad 1 (13) and Quad 2 (7) opponents. It was the second-most behind 21 games versus Quad 1 and Quad 2 in 2021-23 and the program's highest ever NET ranking (13).

TOURNAMENT SIDEBARS

- » This is just the second time that Pearl and McCaffery have coached against each other on the sidelines. Pearl led No. 12-ranked Tennessee to a 78-64 win over McCaffery and Siena College on Nov. 27, 2008, in the first round of the Old Spice Classic in Lake Buena Vista, Fla.
- » Pearl served as an assistant coach at Iowa under his mentor Tom Davis from 1986-1992. During their time together in Iowa City, the Hawkeyes made five trips to the NCAA Tournament including an Elite Eight run in 1987 and Sweet 16 appearance in 1988.
- » Iowa Assistant Coach Matt Gatens, a four-year starter for the Hawkeyes from 2009-12, previously served as a graduate assistant on Pearl's staff during the 2017-18 season. The Tigers reached the NCAA Tournament for the first time in 15 years and won a SEC Championship title during his time on the Plains. Gatens aided in the development of the team's guards including All-SEC selections in Bryce Brown and Jared Harper.

WHAT 2 WATCH 4

» Wendell Green Jr. is currently on a career-best consecutive-free throw streak having made 26 of his last 26 attempts from the charity stripe since making his last 9-for-9 against Ole Miss on Feb. 22. He previously made 25-straight free throws from Jan. 7 through Jan. 21. Former Tigers Danjel Purifoy (2016-20) and Frankie Sullivan (2009-10) hold the school record with 27-consecutive made free throws.

THE AUBURN MEN OF MARCH

- » Lior Berman, Dylan Cardwell, Allen Flanigan, Wendell Green Jr., Zep Jasper, K.D. Johnson, Chris Moore and Jaylin Williams are all making their second NCAA Tournament appearance having played minutes in last year's historic season. Johnson paces the group averaging 11.0 points, 4.0 rebounds, 4.0 assists and 0.5 steals in two career NCAA games followed by Williams (10.0 ppg, 2.5 rpg, 72.7 FG%), Green Jr. (10.0 ppg, 3.0 rpg, 5.5 apg) and Flanigan (7.5 ppg, 6.5 rpg).
- » Johni Broome is making his second NCAA Tournament appearance, but with two different schools. Broome previously faced West Virginia during his freshman season at Morehead State in the 2021 NCAA Tournament First Round (L, 67-84) notching 10 points and nine rebounds in the No. 3 vs. No. 14 game.



BACK-TO-BACK 20-WIN SEASONS

- » Auburn turned in back-to-back 20-win campaigns under Head Coach Bruce Pearl. The Tigers have now turned in 20-win seasons in five of the last six years including the program's 30-10 Final Four run. It was just the 14th time in 117 seasons of Auburn Basketball.
- » Prior to Pearl's arrival on The Plains, Auburn had not posted a 20-win season since a 24-12 campaign under former head coach Jeff Lebo in 2008-09 (nine years in-between).
- » Pearl (5) boasts the most 20-win seasons of any head coach in program history ahead of Sonny Smith (3), Cliff Ellis (3), Lebo (1), Joel Eaves (1) and Mike Papke (1).

LAST TIME OUT

- » Auburn's bench outscored Arkansas' bench, 28-25, in the second round of the SEC Tournament.
- » The Tigers made 12 steals versus Arkansas. It was the seventh time this season to make 10-or-more steals in a ballgame and third time against a SEC opponent.
- » K.D. Johnson registered a game-high 20 points on 7-of-10 shooting from the field against Arkansas. It marked his 13th game this season in double figures and best career scoring output in a SEC Tournament game. It was also his ninth career 20-point game.
- » Johni Broome extended his double-digit scoring streak to seven-consecutive contests with 13 points including 10 in the second half of play against Arkansas.

TOP OF THE PACK

» Over the last six years, Auburn has won the most games of any SEC school with 142 victories against non-conference and conference opponents combined. Tennessee (141) and Kentucky (137) are second and third.

1. Auburn	142-56
2. Tennessee	141-56
3. Kentucky	137-59
4. Alabama	135-73
5. Arkansas	134-69

TAKING CARE OF THE BASKETBALL

- » The Tigers dished out 18 assists with just 6 turnovers (3.0 assist-to-turnover ratio) versus the Volunteers behind seven assists with zero turnovers from senior forward Jaylin Williams on March 4 the team's second-best assist-to-turnover ratio behind 4.4 (22-to-5) against Georgia on Feb. 1.
- » It was the seventh time this season that Williams had a flawless game behind 7-to-0 against Texas A&M on Jan. 25.
- » Auburn is 7-1 this season when making single-digit miscues on the floor.

TOP WINS IN THE BRUCE PEARL ERA

» The Tigers' upset of No. 12-ranked Tennessee on March 4 was among the top home wins against a Top 25 opponent in the Bruce Pearl Era. AU also beat No. 13 Arkansas, 72-59, on Jan. 7. It was the largest margin of victory (+13) of those victories against Top 15 opposition.

W, 79-70 (+9) vs. No. 12 Tennessee on 3/4/23 W, 80-71 (+9) vs. No. 12 Kentucky on 1/22/22 W, 88-82 (+6) vs. No. 12 Missouri on 1/26/21 W, 72-59 (+13) vs. No. 13 Arkansas on 1/7/23 W, 75-66 (+9) vs. No. 13 Kentucky on 2/1/20 W, 75-70 (+5) vs. No. 13 Kentucky on 1/16/16

WINNING WITH (SENIOR) CLASS

- » This year's senior class comprised of Allen Flanigan, Jaylin Williams, Zep Jasper, Babatunde Akingbola, Lior Berman and Chandler Leopard are one of the winningest in program history.
- » 'Make History,' they did, being crowned 2021-22 SEC regular-season champions, securing a NCAA Tournament berth and earning the program's first No. 1 national ranking in 2022.
- » This year's senior class has also compiled an impressive 86-38 overall record and went 44-28 in SEC play over the last four seasons. This ranks as the fifth-most league wins in a four-year span behind 50 from 1958-62, 49 from 1957-61, 46 from 1959-63 and 45 from 2018-2022.

AGAINST THE TOP 25

- » Auburn is 77-222 all-time against teams ranked in the Associated Press Top 25 Poll and 2-3 this season. The Tigers last beat a team ranked inside of the Top 5 during their 2019 NCAA Final Four Run No. 7 Kentucky (77-71) in overtime in the Elite Eight on March 31, 2019.
- » The program's highest win over a ranked opponent was an upset of No. 1 Kentucky (W, 53-52) on Jan. 9, 1988.

SWEET HOME ALABAMA ... AND AUBURN

- » The state of Alabama is not only known for football, but also basketball. Over the last four years, Auburn has compiled an impressive 86-38 overall record, 44-28 SEC mark under Bruce Pearl and was ranked as high as No. 1 in the nation in 2021-22. Meanwhile, Alabama has posted an 90-41 overall record, 49-23 SEC mark and has been ranked as high as No. 1 this season under Nate Oats.
- » The Tigers and Crimson Tide have won a combined five SEC Championship titles over the last six years Auburn in 2018 (co-regular season champions), 2019 (tournament champions) and 2022 (regular season champions). Alabama in 2021 (regular season and tournament champions) and 2023 (regular season and tournament champions).
- » Minus the COVID 2019-20 season, both teams have gone dancing twice in the last five years including a memorable 2019 Final Four run for the Tigers and 2021 Sweet 16 appearance for the Crimson Tide.

DENY THE THREE

- » Auburn held Mississippi State to O-for-18 shooting from beyond the arc on Jan. 14. It was the first time this season to hold an opponent to zero threes made
- » The Tigers currently rank No. 5 nationally in 3-point field-goal percentage defense holding opponents to 28.8% from beyond the arc behind Tennessee (26.2%), Houston (27.8%), Alabama (28.1%) and St. Bonaventure (28.7%).
- » They also denied No. 13-ranked Arkansas to just 2-of-16 from three (12.5%) on Jan. 7 as well as USF (2-of-14, 14.3%) and Texas Southern (1-of-11, 9.1%) in non-conference play.

HOME SWEET HOME

- » Auburn had 16-straight capacity crowds of 9,121 during the 2022-23 season. The Tigers have now seen 39-consecutive regular-season capacity crowds (minus the COVID season in 2020-21) at Neville Arena.
- » The Tigers have sold out season tickets every season under Coach Pearl making a seat in Neville Arena the toughest and hottest ticket in town.
- » For the first time in Neville Arena history, Auburn sold out 16-of-16 regular-season home games during the 2021-22 season. The Tigers were one of only nine schools to sell out all of its home games next to Arkansas, Dayton, Duke, Gonzaga, Grand Canyon, Michigan State, Purdue and Villanova.

MAKING CHARITY COUNT

- » Junior guard Wendell Green Jr. (83.5%) is one of four players shooting 70 percent or better when going to the line this season along with Allen Flanigan (76.7%), Jaylin Williams (76.8%) and Chris Moore (71.4%).
- » The Tigers shot a season-best 91.7 percent from the charity stripe versus Ole Miss (22-of-24) on Feb. 22 their best percentage of the season next to the Alabama (84.6%), Ole Miss (81.8%), Missouri (80.0%), Memphis (79.2%), USC and Arkansas (77.3%) games.

STRENGTH IN NUMBERS

- » With an 11-to-12 player rotation, the Tigers are one of the top teams in the nation in bench points per game (84th, 22.4 ppg) showing their depth.
- » Ten players are averaging double-digit minutes, including one true freshman in Tre Donaldson (10.5 min.).

Bench Points		Opponent
34	(51%)	USF
39	(44%)	Winthrop
41	(48%)	Bradley
23	(53%)	Northwestern
44	(47%)	Colgate
34	(48%)	USC
34	(40%)	at #2 Alabama

BLOCK PARTY

- » Auburn ranks No. 12 nationally and third in the SEC in blocks per game (5.1) behind its two-headed monster: Johni Broome (11th, 2.3 bpg) and Dylan Cardwell (76th, 1.4 bpg).
- » The Tigers finished the 2020-21 (163) and 2021-22 seasons (272) as the NCAA Division I statistical leaders in the category. They are looking to defend that title in 2022-23.

WILLIAMS ON SEC COMMUNITY SERVICE TEAM

- » Jaylin Williams was named to the SEC Community Service Team for his volunteer work off-the-court. Throughout his four-year career, he has been active in team-and Student-Athlete Advisory Committee (SAAC)-led community service projects. Last summer, he and his teammates volunteered at Our House, a local mission outreach program that assists children and families who live in Auburn Public Housing.
- » Williams also spent time at Oak Park Retirement Home visiting and playing bingo with residents as part of Tigers Give Back Community Service Day. Through the Jason Dufner Foundation, he helped stuff backpacks to aid in the organization's mission to end child hunger in Lee County, Alabama. Every week, volunteers pack over 1,400 bags of food for children in the county.
- » In addition to his involvement in the surrounding community, Williams had the unique opportunity to serve the campus community as an intern with Auburn Wheelchair Basketball, a wheelchair basketball team developed through a collaboration between the Auburn University Office of Accessibility and School of Kinesiology, which is his major. Every week during the fall semester, Williams would coach and motivate wheelchair student-athletes, who named the "J-Will Drill," after him.

REST OF THE RES

» Auburn is the winningest program, by wins and percentage, over the last six years in the SEC with an impressive 74-15 overall record (.831) versus non-conference opponents. AU (15th) is among an elite list of schools that have won the most games (86) over the last four seasons.

Top of the SEC (by wins and winning percentage since 2017-18)

Auburn	74-15 (.831)
Arkansas	74-20 (.787)
Mississippi State	70-22 (.761)
Tennessee	69-21 (.767)

Most Wins Last Four Seasons

Baylor 103 Arizona 99 UCLA 96 Duke 96 USC 95 Arkansas 93 Purdue 92 Alabama 90 Creighton 89 Villanova 89 Illinois 88 Iowa 87 Virginia 87 Auburn 86	Kansas	108
UCLA 96 Duke 96 USC 95 Arkansas 93 Purdue 92 Alabama 90 Creighton 89 Villanova 89 Illinois 88 Iowa 87 Virginia 87	Baylor	103
Duke 96 USC 95 Arkansas 93 Purdue 92 Alabama 90 Creighton 89 Villanova 89 Illinois 88 Iowa 87 Virginia 87	Arizona	99
USC 95 Arkansas 93 Purdue 92 Alabama 90 Creighton 89 Villanova 89 Illinois 88 Iowa 87 Virginia 87	UCLA	96
Arkansas 93 Purdue 92 Alabama 90 Creighton 89 Villanova 89 Illinois 88 Iowa 87 Virginia 87	Duke	96
Purdue 92 Alabama 90 Creighton 89 Villanova 89 Illinois 88 Iowa 87 Virginia 87	USC	95
Alabama 90 Creighton 89 Villanova 89 Illinois 88 Iowa 87 Virginia 87	Arkansas	93
Creighton 89 Villanova 89 Illinois 88 Iowa 87 Virginia 87	Purdue	92
Villanova 89 Illinois 88 Iowa 87 Virginia 87	Alabama	90
Illinois 88 Iowa 87 Virginia 87	Creighton	89
lowa 87 Virginia 87	Villanova	89
Virginia 87	Illinois	88
	lowa	87
Auburn 86	Virginia	87
	Auburn	86

FREQUENT FLYERS

- » The Tigers have racked up lots of frequent flyer miles this year including Cancun (880 miles), Los Angeles (1,946 miles) and Seattle (2,182 miles). The Cancun Challenge was the team's second international trip after taking a preseason foreign tour to Israel in August (6,437 miles).
- » Auburn is one of only six Power 5 schools to play three true road games on campus of a non-conference opponent this season (USC, Washington and West Virginia). AU the only school of those six to play against another Power 5 foe in each of those three contests.

ATLANTA A HOTRFO FOR AURURN TALFNT

» If you build it, they will come ... from Atlanta. Since 2019 and Auburn's Final Four run, Atlanta has been a recruiting hotbed for the Tigers with five being developed into next-level players. It all started with Chuma Okeke, currently a power forward with the Orlando Magic, who was drafted 16th overall in the 2019 NBA Draft. He signed with Auburn out of Westlake High School in Atlanta.

Atlanta Tigers Over The Last Five Years

Chuma Okeke
Jared Harper
Isaac Okoro
JT Thor
Sharife Cooper
Jabari Smith
Walker Kessler
K.D. Johnson

r The Last Five Years
Westlake High School
Pebblebrook High School
McEachern High School
Norcross High School
McEachern High School
Sandy Creek High School
Woodward Academy
SW DeKalb High School

16th Overall Pick (2019) Undrafted (2019) 5th Overall Pick (2020) 37th Overall Pick (2021) 48th Overall Pick (2021) 3rd Overall Pick (2022) 22nd Overall Pick (2022)

PLAYER TO WATCH: LIOR BERMAN

» It will be a homecoming for senior guard and Birmingham native, Lior Berman, who has risen from walk-on player to a regular member in the Tigers' rotation this season. Berman previously starred at Mountain Brook High School, where he won three state championship titles under Head Coach Bucky McMillan, now the head coach at Samford. During his senior year, he led his alma mater to a No. 5 national ranking. Berman is a three-time SEC Academic Honor Roll and Academic All-District student majoring in industrial design. He has played in 23 of the team's 32 games this season averaging a career-best 2.3 points and 1.2 rebounds, while shooting 40.7 percent from behind the 3-point arc.



TIGERS INK HOLLOWAY

Charlotte, North Carolina, native Aden Holloway became the first recruit in the Class of 2023 to sign his NLI continuing the five-star recruiting pipeline that Head Coach Bruce Pearl and his staff have successfully installed on the Plains. The Tigers have consistently nabbed top-rated talent on the recruiting trail including NBA Lottery picks in the 2019 and 2021 classes, three ESPN 100 prospects in the 2020 class and two ESPN 100 prospects in the 2022 class. The 6-foot-1, 165-pound point guard currently attends Prolific Prep in Napa, Calif. He is ranked No. 21 overall in the Class of 2023 by ESPN and No. 33 overall by Rivals.

COLLEGE GAMEDAY COMES TO THE PLAINS AGAIN

- » For the third time in program history, Auburn hosted ESPN's College GameDay on The Plains for its in-state rivalry game versus Alabama on Feb. 11
- » Auburn, Duke and Kansas are the only three basketball schools to host College GameDay the last three seasons of the show in 2020, 2022 and 2023. The show did not air during the 2020-21 COVID season.
- » The Tigers are now 2-1 in their College GameDay campus visits which include victories over then No. 13-ranked Kentucky (W, 75-66) on Feb. 1, 2020, and Texas A&M (W, 75-58) on Feb. 12, 2022, as the No. 1 team in the land.
- » Auburn is tied for ninth all-time with UConn, Arizona, Memphis, Notre Dame and Baylor, as a College GameDay host school (3) in basketball.

1,000 POINT CLUB WATCH

» Johni Broome collected his 1,000th career point versus Winthrop on Nov. 15. He also recorded his 36th career double-double with 18 points and 13 rebounds. He reached that milestone in 67 career games played for Morehead State and Auburn combined. Wendell Green Jr. joined Broome by reaching the 1,000-point benchmark against Georgia State on Dec. 14.

Name	Career Points	Auburn Career Points
Johni Broome	1,418	434
Wendell Green Jr.	1,307	850
Zep Jasper	965	254

PRESEASON NOTABLES

- » Preseason All-SEC Second Team selections K.D. Johnson and Wendell Green Jr. are the team's top two returning scorers averaging 12.3 points and 12.0 points per game respectively in 2021-22. For the second year in a row, Green Jr. is on the watch list for the Bob Cousy Point Guard of the Year Award.
- » Auburn, picked to finish fourth behind Kentucky, Arkansas and Tennessee in the preseason SEC Poll, was also ranked in the Preseason Top 25 by CBS Sports (No. 14), Blue Ribbon College Yearbook (No. 15), Rothstein 45 (No. 17), The Almanac (No. 18), Andy Katz Preseason Power 36 (No. 24).
- » Rookies Yohan Traore and Chance Westry were among an elite short list of Top 30 Impact Freshmen and Top 20 Under-the-Radar Freshmen selected by college basketball analyst Jon Rothstein in the preseason. Traore averaged 16.0 ppg and 4.7 rpg on the team's foreign tour to Israel, while Westry had a breakout game with 18 points and seven steals against the Israeli All-Star Select Team on that same trip.
- » The Tigers went 2-1 on their preseason foreign tour to Israel become the first Power 5 school to travel on a foreign tour to Israel. Auburn was also one of only two schools next to Kentucky to have its preseason foreign tour games televised nationally on the ESPN Networks.

2021–22 SEASON HIGHLIGHTS

- » 2022 SEC Regular-Season Champions.
- » First-ever No. 1 ranking in the national polls.
- » Third-most wins in school history.
- » First undefeated season at home at Neville Arena (16-0).
- » 11th overall NCAA Tournament berth (No. 2 seed).
- » Finished No. 8 in the final Associated Press Poll and No. 14 in the final USA TODAY/Coaches Poll.
- » Finished No. 13 overall in the final NCAA Men's Basketball NET Rankings.
- » Two NBA First-Round Draft Picks with All-American Jabari Smith being selected No. 3 overall by the Houston Rockets and All-American Walker Kessler selected No. 22 overall by the Memphis Grizzlies (traded to Minnesota Timberwolves and Utah Jazz).
- » The Tigers have led the nation and SEC in blocked shots two years in a row: 163 in 2020-21 and 272 in 2021-22.
- » Auburn one of six NCAA Division I men's basketball programs to finish in the Top 25 of the Final Associated Press Top 25 Poll and achieve a 3.0 or higher team GPA during the 2021-22 season.
- » 31 Graduates (including Preston Cook and Chase Maasdorp) since 2014 the most in the SEC.

MISCELLANEOUS STATISTICS

AUBURN'S RECORD IN BRUCE PEARL ERA

Overall (On-Court)		186-110
Home		112-31
Away Neutral	4-8	42-61 33-18
Conference (On-Court)		
Home	7-2	53-28
Away	3-6	31-50
Non-Conference (On-Court)		
Home		
Away		9-11 32-18
NeutralOvertime	2-2 0-1	32-10 12-6
Ranked opponents		18-25
Unranked opponents		156-85
Wearing white uniforms	14-4	109-41
Wearing navy uniforms		
Wearing orange uniforms	5-4	27-21
Leading at half Trailing at half	14-2	131-23 38-83
Tied at half		
Leading with 5:00 remaining in second half	 15-1	152-6
Trailing with 5:00 remaining in second half		20-100
Tied with 5:00 remaining in second half	1-0	4-4
Has more rebounds than opponent		
Has fewer rebounds than opponent		
Same rebounds as opponent Commits more turnovers than opponent		2-8 43-68
Causes more turnovers than opponent	5-0 11-5	43-00 116-44
Same turnovers as opponent	1 3 4-1	15-8
Has more FT attempts than opponent		
Has fewer FT attempts than opponent	7-8	52-66
Same FT attempts as opponent	0-1	3-3
Shoots 40% or better from field	17-7	146-49
Shoots less than 40% from field Opponent shoots 40% or better from field		
Opponent shoots less than 40% from field	7-10 13-2	70-15
Shoots better than opponent	18-4	125-19
Opponent shoots better	2-8	
Same FG percentage	0-0	2-1
Auburn bench outscores opponent's bench	14-7	109-36
Opponent's bench outscores Auburn bench		
Same points off the benchAuburn scores 100 or more	0-2 	
Auburn scores between 90-99		
Auburn scores between 80-89		
Auburn scores between 70-79	6-5	52-25
Auburn scores between 60-69	4-4	19-38
Auburn scores less than 60	1-2	3-27
Opponent scores 100 or moreOpponent scores between 90-99		
Opponent scores between 80-89		
Opponent scores between 70-79		20 33 57-31
Opponent scores between 60-69	10-1	60-17
Opponent scores less than 60	6-1	33-5
On Sunday		6-3
On Monday	1-0	6-5
On Tuesday On Wednesday	4-1 7-2	34-23 36-24
On Thursday	7-3 0-1	
On Friday		23-6
On Saturday	4-6	59-46
In November	7-0	41-9
In December	4-2	42-13
In January	5-3	
In February		28-40 22-16
In March In April	0-0	
Five-plus players score in double-figures		
Four players score in double figures	6-5	63-21
Three players score in double figures		49-43
Two players score in double figures	4-6	22-29
One player scores in double figures	U-0	1-8

MISCELLANEOUS

Largest margin of victory	33 vs. Missouri (2/14/23)
· · · · · · · · · · · · · · · · · · ·	
Smallest margin of victory	1 vs. Northwestern (11/23/22)
Largest margin of defeat	32 at Kentucky (2/25/23)
Smallest margin of defeat	2 at Vanderbilt (2/18/23)
Biggest rebound margin	+22 vs. Missouri (2/14/23)
Biggest rebound deficit	18 vs. Arkansas (3/9/23), at Kentucky (2/25/23)
Average margin of victory/defeat	+14.0/-8.4
Largest halftime lead	+27 (45-18) vs. Missouri (2/14/23)
Largest halftime lead blown	+7 (40-33) at Alabama (3/1/23)
Largest halftime deficit	16 (45-29) at West Virginia (1/28/23)
Largest halftime deficit overcome to	win8 vs. USF (11/11/22)
Largest overall lead	39 vs. Missouri, 2nd Half (2/14/23)
Largest overall lead blown	17 at Alabama, 2nd Half (3/1/23)
Largest overall deficit	40 at Kentucky, 2nd Half (2/25/23)
Largest deficit overcome to win	9 at USF, 1st Half (11/11/22)

TEAM EXTREMES

Most points scored	94 vs. Georgia (2/1/23)
Fewest points scored	43 at Tennessee (2/4/23), vs. Northwestern (11/23/22)
Most rebounds	53 vs. Winthrop (11/15/22)
Fewest rebounds	19 vs. Arkansas (3/9/23)
Most assists	22 vs. Georgia (2/1/23), at Washington (12/21/22)
Fewest assists	4 at Kentucky (2/25/23)
Most turnovers	23 at USC (12/18/22)
	5 vs. Georgia (2/1/23)
Most steals	_14 vs. Texas Southern (11/18/22), vs. George Mason (11/7/22)
Fewest steals	4 vs. Ole Miss (2/22/23)
	11 (three times)
	O at Alabama (3/1/23)
	e563 (36-64) vs. Georgia (2/1/23)
	ge236 (13-55) at Tennessee (2/4/23)
Best 3-pt. percentage	.600 (12-20) at Alabama (3/1/23)
Worst 3-pt. percentage_	.111 (3-27) at Tennessee (2/4/23)
Best FT percentage	917 (22-24) vs. Ole Miss (2/22/23)
	.563 (9-16) vs. Colgate (12/2/22)
Most points (1st half)	
	19 at Tennessee (2/4/23), vs. Northwestern (11/23/22)
Most points (2nd half)	53 at Washington (12/21/22)
Fewest points (2nd half)	19 at Tennessee (2/4/23), 24 vs. Northwestern (11/23/22)
	10 at Alabama (3/1/23)
	10 at Alabama (3/1/23)

STARTING LINEUPS

Record when starting lineup is:

Green Jr., Jasper, Moore, Williams and Broome	11-3
Green Jr., Jasper, Flanigan, Williams and Broome	_7-9
Green Jr., Jasper, Moore, Flanigan and Broome	1-0
Green Jr., Jasper, Moore, Williams and Cardwell	_1-0

Record when starts (Career):

record when starts (Career).	
Zep Jasper	20-12 (85-42)
Johni Broome	19-12 (63-31)
Wendell Green Jr.	20-12 (42-20)
Allen Flanigan	8-9 (37-30)
Jaylin Williams	19-12 (32-26)
Chris Moore	13-3 (13-3)
Dylan Cardwell	1-0 (1-0)

HEAD COACH BRUCE PEARL

CAREER HONORS

- Three-Time SEC Coach of the Year (2006, 2008 and 2022)
- Three-Time Horizon League Coach of the Year (2002, 2003 and 2005)
- Two-Time GLVC Coach of the Year (1993 and 1994)
- 2019 NCAA Final Four appearance
- · 2009 Maccabi Games Gold Medalist (Team USA)
- 2008 Adolph Rupp Cup Award recipient
- 2006 Sporting News Coach of the Year
- 1995 NABC Division II Coach of the Year
- 1995 NCAA Division II National Championship

Auburn Head Coach Bruce Pearl is in his ninth season on The Plains.

He has guided the Tigers to over 150+ wins in eight seasons, the program's first-ever No. 1 ranking in both national polls and a memorable run to the NCAA Final Four in 2019.

Pearl's accomplishments also include three Southeastern Conference Regular Season Championships, one SEC Tournament Championship and four NCAA Tournament berths with the Tigers.

Last season, Auburn posted a 28-6 overall record - the third-most wins in school history, turned in the program's first-ever undefeated season at home at Neville Arena (16-0) and earned a No. 2 seed in the NCAA Tournament.

The Tigers finished the historic campaign ranked No. 8 in the final Associated Press Poll and No. 14 in the final USA TODAY/Coaches Poll. They also finished No. 13 overall in the final NCAA Men's Basketball NET Rankings.

The postseason saw two of its very own drafted in the NBA First Round with All-American Jabari Smith being selected No. 3 overall by the Houston Rockets and All-American Walker Kessler selected No. 22 overall by the Memphis Grizzlies (traded to Minnesota Timberwolves and Utah Jazz).

Smith took home National Freshman of the Year honors, while Kessler was tabbed National Defensive Player of the Year. Both joined Chuma Okeke (No. 16 overall in 2019), Isaac Okoro (No. 5 overall in 2020), JT Thor (No. 37 overall in 2021) and Sharife Cooper (No. 48 overall in 2021) as Tigers drafted into the NBA and developed by Pearl and his coaching staff.

Off-the-court, Auburn was one of six NCAA Division I men's basketball programs to finish in the Top 25 of the Final Associated Press Top 25 Poll and achieve a 3.0 or higher team grade-point average. during the 2021-22 season.

The Tigers were among nine schools to sell out all of its home games during the 2021-22 season.

Since he arrived at Auburn for the 2014-15 season, Pearl has produced one of the biggest turnarounds in the college basketball landscape. Prior to his arrival, Auburn has an average RPI of 191.8.

In the past four seasons, the Tigers finished their campaign 16th, 13th, 27th and 11th respectively in the final RPI.

His teams have been just as successful off the court as Auburn has had 31 graduates since 2014 - the most in the SEC.

The 2018-19 season was arguably the greatest season in Auburn basketball history. The Tigers won 30 games for the first time ever en route to becoming the first team from the state of Alabama to reach the Final Four.



HEAD COACHING RECORD			
Year	School	Record	Postseason
1992-93	Southern Indiana	22-7	NCAA Region 3rd Place
1993-94	Southern Indiana	28-4	NCAA Runner-Up
1994-95	Southern Indiana	29-4	NCAA Champions
1995-96	Southern Indiana	25-4	NCAA Sweet 16
1996-97	Southern Indiana	23-5	NCAA First Round
1997-98	Southern Indiana	27-6	NCAA Sweet 16
1998-99	Southern Indiana	26-6	NCAA Sweet 16
1999-00	Southern Indiana	25-6	NCAA Sweet 16
2000-01	Southern Indiana	26-4	NCAA First Round
2000 0.	Total	231-46	
2001-02	Milwaukee	16-13	_
2002-03	Milwaukee	24-8	NCAA First Round
2003-04	Milwaukee	20-11	NIT First Round
2004-05	Milwaukee	26-6	NCAA Sweet 16
	Total	86-38	
2005-06	Tennessee	22-8	NCAA Second Round
2006-07	Tennessee	24-11	NCAA Sweet 16
2007-08	Tennessee	31-5	NCAA Sweet 16
2008-09	Tennessee	21-13	NCAA First Round
2009-10	Tennessee	28-9	NCAA Elite Eight
2010-11	Tennessee	19-15	-
	Total	145-61	
2014-15	Auburn	15-20	-
2015-16	Auburn	11-20	-
2016-17	Auburn	6-14#	-
2017-18	Auburn	26-8	NCAA Second Round
2018-19	Auburn	30-10	NCAA Final Four
2019-20	Auburn	25-6	(Canceled)
2020-21	Auburn	13-14	
2021-22	Auburn	26-6 %	NCAA Second Round
2022-23	Auburn	20-12	
	Total	172-110	
	Career	634-255 (.713)

denotes vacated games by the NCAA during the 2016-17 season % two wins credited to assistant coaches/then-acting head coaches Wes Flanigan and Steven Pearl during the 2021-22 season

In 27 seasons as a head coach, he has guided his teams to the NCAA Tournament 20 times (would have been 21 if not for the cancelation of 2020 season).

Pearl is the only head coach (football or men's basketball) in SEC history to lead two programs to a No. 1 national ranking (Auburn in 2022 and Tennessee in 2008).

A native of Boston, Mass., Pearl received his bachelor's degree in business administration from Boston College in 1982, graduating cum laude. He has two daughters: Jacqui and Leah, two sons: Steven and Michael, one granddaughter: Chaya and one grandson: Jaden.

Pearl is married to the former Brandy Miller of Sevierville, Tenn.

TOP PERFORMANCES UNDER BRUCE PEARL AT AUBURN

MOST POINTS TEAM

- 119, vs. Northwestern State (Nov. 27, 2015) 119, vs. Winthrop (Nov. 24, 2017)
- 3. 117, vs. Coastal Carolina (Dec. 15, 2016)
- 116, vs. CSUN (Nov. 15, 2019) 4.
- 109, vs. UConn (Nov. 24, 2021) 109, at South Carolina (Jan. 23, 2021)

MOST POINTS INDIVIDUAL

- 34, Bryce Brown vs. Dayton (Dec. 8, 2018) 33, Samir Doughty vs. CSUN (Nov. 15, 2019) 32, Samir Doughty at Tennessee (Mar. 7, 2020)
- 3.
- 31, Jabari Smith vs. Vanderbilt (Feb. 16, 2022
 - 31, Bryce Brown vs. Norfolk State (Nov. 10, 2017)
 - 31, Mustapha Heron vs. Winthrop (Nov. 24, 2017)
 - 31, Jared Harper at UAB (Dec. 15, 2018)

MOST REBOUNDS TEAM

- 66, vs. Mississippi College (Nov. 14, 2018)
- 2. 60, at Arkansas [OT] (Feb. 8, 2022) 60, vs. Alabama (Feb. 12, 2020)
- 56, vs. Saint Joseph's (Nov. 26, 2020) 4
- 53, vs. Winthrop (Nov. 15, 2022) 5.

MOST REBOUNDS INDIVIDUAL

- 19, Walker Kessler at Arkansas (OT) (Feb. 8, 2022)
 - 19, Cinmeon Bowers at Middle Tennessee (Dec. 12, 2015)
- 18, Johni Broome vs. Georgia (Feb. 1, 2023) 3.
 - 18, Cinmeon Bowers vs. Alabama (Jan. 19, 2016)
 - 18, Cinmeon Bowers vs. Ole Miss (Feb. 20, 2016)
 - 17, Cinmeon Bowers vs. Milwaukee (Nov. 14, 2014)
 - 17, Cinmeon Bowers vs. Winthrop (Dec. 17, 2014) 17, Cinmeon Bowers vs. Mississippi State (Jan. 21, 2015)
 - 17, Horace Spencer vs. Mississippi College (Nov. 14, 2018)

 - 17, Austin Wiley vs. Alabama (Feb. 12, 2020)

MOST 3-POINTERS TEAM

- 22, vs. South Alabama (Dec. 4, 2020) 21, vs. Coastal Carolina (Dec. 15, 2016)
- 18, vs. South Alabama (Nov. 6, 2018) 3.
 - 18, vs. LSU (Feb. 8, 2020)
- 17, vs. Northwestern State (Nov. 27, 2015)
 - 17, vs. Vanderbilt (Feb. 3, 2018)
 - 17, vs. Arkansas (Feb. 20, 2019)
 - 17, vs. North Carolina (Mar. 29, 2019)
 - 17, vs. CSUN (Nov. 15, 2019)

MOST 3-POINTERS INDIVIDUAL

- 9, Bryce Brown at Arkansas (Feb. 17, 2016)
- 8, Kareem Canty at Middle Tennessee (Dec. 12, 2015) 2.
 - 8, Bryce Brown vs. South Carolina (Mar. 3, 2018)
- 8, Samir Doughty at Tennessee (Mar. 7, 2020) 7, Jabari Smith vs. Vanderbilt (Feb. 16, 2022)
 - 7, KT Harrell vs. Coastal Carolina (Dec. 5, 2014)
 - 7, Bryce Brown at Ole Miss (Jan. 9, 2019)
 - 7, Bryce Brown vs. Kansas (Mar. 23, 2019)
 - 7, Justin Powell vs. South Alabama (Dec. 4, 2020)

MOST FT MADE TEAM

- 36, vs. Missouri (Jan. 26, 2021)
- 2. 33, vs. UConn (Nov. 24, 2021)
 - 33, vs. Kentucky (Feb. 1, 2020)
- 31, vs. Arkansas (Feb. 10, 2015) 4
 - 31, at Arkansas Feb. 27, 2018)

MOST FT MADE INDIVIDUAL

4.

- 18, Sharife Cooper vs. Missouri (Jan. 26, 2021)
- 15, KT Harrell vs. Georgia (Mar. 3, 2015) 2.
 - 15, Jared Harper at UAB (Dec. 15, 2018)
 - 14, Jared Harper vs. Ole Miss (Jan. 7, 2017) 14, Samir Doughty vs. Kentucky (Feb. 1, 2020)
 - 12, Jabari Smith vs. UConn (Nov. 24, 2001)
 - 12, Desean Murray vs. Ole Miss (Jan. 9, 2018)
 - 12, Jared Harper vs. South Carolina (Mar. 15, 2019)

MOST FT ATTEMPTED TEAM

- 46, at Missouri (Feb. 15, 2020)
- 44, vs. Kentucky (Feb. 1, 2020)
 - 44, vs. Missouri (Jan. 26, 2021)
- 43, vs. Saint Joseph's (Nov. 26, 2020)
- 42, vs. Eastern Kentucky (Nov. 17, 2016) 42, vs. Alabama (Jan. 21, 2017)

MOST FT ATTEMPTED INDIVIDUAL

- 21, Sharife Cooper vs. Missouri (Jan. 26, 2021)
- 2. 18, Cinmeon Bowers vs. Missouri (Jan. 10, 2015)
 - 18, KT Harrell vs. LSU (Mar. 13, 2015)
 - 18, Austin Wiley vs. Alabama (Jan. 21, 2017)
- 17, Jared Harper vs. Ole Miss (Jan. 7, 2017)
- 16, K.D. Johnson vs. UConn (Nov. 24, 2021)
 - 16, Cinmeon Bowers vs. LSU (Feb. 2, 2016)
 - 16, Jared Harper at UAB (Dec. 15, 2018)

MOST ASSISTS TEAM

- 27, vs. CSUN (Nov. 15, 2019)
- 26, vs. Nebraska (Dec. 11, 2021)
- 3. 25, vs. Saint Peter's (Nov. 28, 2018)
- 24, vs. South Alabama (Nov. 6, 2018)
 - 24, vs. South Alabama (Dec. 4, 2020)

MOST ASSISTS INDIVIDUAL

- 16, J'Von McCormick vs. CSUN (Nov. 15, 2019)
- 14, Jared Harper vs. Vanderbilt (Feb. 3, 2018) 13, Jared Harper vs. South Alabama (Nov. 6, 2018) 3.
- 13, Jared Harper vs. North Carolina (Mar. 29, 2019)
- 12, Wendell Green Jr. at South Carolina (Jan. 21, 2023)

MOST STEALS TEAM

- 20, vs. North Florida (Dec. 29, 2018)
- 18, vs. Tennessee (Feb. 22, 2020) 16, vs. Nebraska (Dec. 11, 2021) 3.
- 16, vs. Saint Peter's (Nov. 28, 2018)

14 vs. Texas Southern (Nov. 18, 2022) 14 vs. George Mason (Nov. 7, 2022)

- 14, vs. Georgia (Jan. 20, 2018) 14, vs. Alabama (Feb. 21, 2018)
- 14, vs. Mississippi College (Nov. 14, 2018)
- 14, vs. Florida (Mar. 16, 2019)
- 14, vs. Tennessee (Mar. 17, 2019)
- 14, vs. New Mexico (Nov. 25, 2019)

MOST STEALS INDIVIDUAL

- 5, Wendell Green Jr. at Mississippi State (March 2, 2022)
 - 5, Walker Kessler vs. Nebraska (Dec. 11, 2021)
 - 5, Zep Jasper vs. Nebraska (Dec. 11, 2021)
 - 5, K.D. Johnson vs. Syracuse (Nov. 26, 2021)
 - 5, K.D. Johnson vs. UConn (Nov. 24, 2021)
 - 5, K.C. Ross-Miller vs. Oregon State (Nov. 26, 2014)
 - 5, K.C. Ross-Miller vs. Middle Tennessee (Dec. 29, 2014)

 - 5, Antoine Mason at LSU (Feb. 5, 2015) 5, Malik Dunbar vs. UNC Asheville (Dec. 4, 2018)
 - 5, Chuma Okeke vs. Murray State (Dec. 22, 2018)
 - 5, Chuma Okeke vs. North Florida (Dec. 29, 2018) 5, J'Von McCormick vs. Tennessee (Feb. 22, 2020)

MOST BLOCKS TEAM

- 14, vs. Texas A&M (Feb. 12, 2022)
 - 14, vs. Yale (Dec. 4, 2021)
 - 14, vs. LSU (Dec. 29, 2021)
 - 14, at Georgia (Jan. 13, 2021)
 - 14, vs. Missouri (Jan. 26, 2021)

MOST BLOCKS INDIVIDUAL

- 12, Walker Kessler vs. Texas A&M (Feb. 12, 2022)
- 11, Walker Kessler vs. LSU (Dec. 29, 2021)
- 9, Walker Kessler vs. Jacksonville State (Mar. 18, 2022)
 - 8, Johni Broome vs. Saint Louis (Nov. 27, 2022) 8, Walker Kessler vs. Ole Miss (Feb. 23, 2022)
 - 8, Walker Kessler vs. Alabama (Feb. 1, 2022)

IN THE NATIONAL POLLS | LAST TIME TEAM

ASSOCIATED PRESS TOP 25 POLL

Rank	School	Record	Points
1	Alabama (48)	29-5	1508
2	Houston (9)	31-3	1404
3	Purdue (3)	29-5	1367
4	Kansas	27-7	1303
5	Texas	26-8	1276
6	Marquette	28-6	1244
7	UCLA (1)	29-5	1209
8	Arizona	28-6	1155
9	Gonzaga	28-5	1046
10	UConn	25-8	854
11	Baylor	22-10	779
12	Duke	26-8	763
13	Xavier	25-9	738
14	Virginia	25-7	711
15	Kansas State	23-9	709
16	Miami (Fla.)	25-7	581
17	Texas A&M	25-9	562
18	San Diego State	27-6	550
19	Saint Mary's	26-7	426
20	Tennessee	23-10	381
21	Indiana	22-11	332
22	TCU	21-12	254
23	Missouri	24-9	171
24	Memphis	26-8	110
25	Florida Atlantic	31-3	99

Others receiving votes: Creighton 94, Oral Roberts 58, Kentucky 39, Iowa State 32, VCU 26, Utah State 15, Penn State 11, Charleston 10, Kent State 2, Drake 2, West Virginia 2, Northwestern 2

COACHES TOP 25 POLL

	5.511.5111		
Rank	School	Record	Points
1	Houston (21)	31-3	777
2	Alabama (8)	29-5	759
3	Purdue (2)	29-5	728
4	Marquette	28-6	654
5	Kansas (1)	27-7	652
6	UCLA	29-5	649
7	Texas	26-8	647
8	Arizona	28-6	608
9	Gonzaga	28-5	546
10	Virginia	25-7	418
11	Baylor	22-10	399
12	UConn	25-8	391
13	Kansas State	23-9	370
14	Xavier	25-9	369
15	Miami (Fla.)	25-7	342
16	Duke	26-8	334
17	Texas A&M	25-9	289
18	San Diego State	27-6	266
19T	Saint Mary's	26-7	240
19T	Indiana	22-11	240
21	Tennessee	23-10	153
22	Creighton	21-12	118
23	TCU	21-12	117
24	Missouri	24-9	65
25	Florida Atlantic	31-3	54

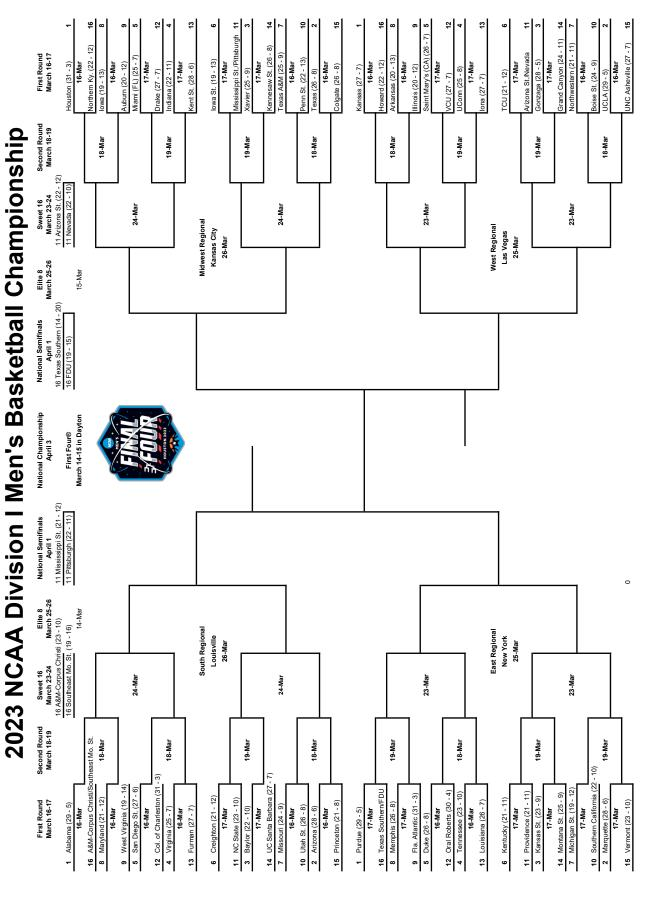
Others receiving votes: Iowa State 47, Kentucky 29, Penn State 24, Northwestern 23, Providence 21, Oral Roberts 20, Utah State 14, VCU 9, Kent State 6, Maryland 6, NC State 5, Memphis 4, Charleston 3, Pittsburgh 3, Michigan State 1

Defeated a ranked team at home	vs. #12 Tennessee (3/4/23)
Defeated a ranked team on the road	
Defeated a ranked team at a neutral site	
Defeated a top-10 team at home	
Defeated a top-10 team on the road	
Defeated a top-10 team at a neutral site	vs. #7 Kentucky (3/31/19)
Won in overtime at Mi	ississippi State, 81-68 (OT) (3/2/22)
Lost in overtime at a	#2 Alabama, 90-85 (OT) (3/1/23)
Won in double overtime	at Ole Miss, 83-82 (2OT) (1/28/20)
Lost in double overtimevs.#2	22 UConn, 115-109 (2OT) (11/24/21)
Played back-to-back overtime gamesa	at Arkansas, W 79-76 (OT) (2/5/20)
	vs. LSU, W 91-90 (OT) (2/8/20)
VS	s. Alabama, W 95-91 (OT) (2/12/20)
Played in three-straight overtime games _a	at Arkansas, W /9-/6 (OT) (2/5/20)
	vs. LSU, W 91-90 (OT) (2/8/20)
	s. Alabama, W 95-91 (OT) (2/12/20)
Played at least three overtimes	
Shot 70% for a half72.4% (21-29	
Shot 70% for a half (SEC)70.8% (1)	7-24) vs. vanderbiit (2nd) (2/10/22)
Shot 60% for a game61.	41.1% (32. E.4) at Arkanaga (2./17/14)
Shot loss than 30% for game (SEC)	3.6% (13-55) at Tannossoo (2/1/10)
Shot less than 30% for game2 Shot 100% from the FT line 100% (6	3.0% (13-55) at lennessee (2/4/23)
Shot 60% from 3-point line 60.09	% (12-20) at #2 Alahama (3/1/23)
Shot less than 30% in half 28.6% (10	
Shot less than 20% in half 18.5% (5-2	
Shot less than 10% in a half	
Attempted 50 free throws	
Attempted 40 free throws	
Attempted 30 free throws in half	_30 vs. #12 Missouri (2nd) (1/26/21)
Made 30 free throws	33 vs. #22 UConn (11/24/21)
Made 30 free throws (SEC)	
Made at least 10 3-point field goals	
Made at least 15 3-point field goals	
Failed to make 3-point field goal	
Had at least 60 rebounds	
Had at least 50 rebounds	
Had less than 20 rebounds	
Had at least 25 assists	20 Vs. Nebraska (12/11/21)
Had at least 20 assists Had at least 15 steals	
Had at least 10 blocks	
Had at least 15 blocks	17 vs. Nicholls State (11/25/11)
Failed to make a blocked shot	O at #2 Alabama (3/1/23)
Had at least 25 lead changes	27 at Arkansas (1/16/13)
Scored 50 points in a half	52 vs. Georgia (2nd) (2/1/23)
Scored 50 points in a half (SEC)	52 vs. Georgia (2nd) (2/1/23)
Scored 60 points in a half	66 vs. CSUN (1st) (11/15/19)
Scored 60 points in a half (SEC)	64 at Tennessee (2nd) (2/15/06)
Scored 70 points in a half72 vs. N	
Scored 100 points	100 vs. Alabama (2/1/22)
Scored 100 points (SEC)	100 vs. Alabama (2/1/22)
Scored under 20 points in 1st half	40
ve Newbyrestern	19 at Tennessee (2/4/23),
Scored under 20 points in 2nd half	(11/23/22), vs. Clemson (3/18/18)
Scored under 10 points in a half	
Scored 35 or under points in a game	
Scored under 50 points in game	
	vs. Northwestern (11/23/22)
Scored under 50 points in game (SEC)	

LAST TIME INDIVIDUAL

Scored at least 30 points	Jabari Smith (31) vs. Vanderbilt (2/16/22)
Scored at least 35 points	Toney Douglas (38) vs. Nicholls State (11/24/04)
Scored at least 40 points	Wesley Person (44) vs. UAB (12/16/93)
Had two players with at least 20 points	Jabari Smith (31), Walker Kessler (22) vs. Vanderbilt (2/16/22)
Had three players with at least 20 points	Jabari Smith (31), Walker Kessler (22) vs. Vanderbilt (2/16/22) Samir Doughty (26), J'Von McCormick (23), Devan Cambridge (21) vs. LSU (2/8/20)
	Bryce Brown (26), Jared Harper (25) vs. Xavier (OT) (11/19/18)
Had two players with 25 points (SEC)	Chris Denson (30), KT Harrell (26) vs. Mississippi State (2/14/14)
	Jabari Smith (20, 2nd) at Florida (2/19/22)
	Bryce Brown (20) at Texas A&M (1/16/19)
Scored 20 points in 2nd half	
Scored 25 points in a halfA player had back-to-back 20-point games	Johni Broome (20) vs. Missouri (2/14/23); (20) at Vanderbilt (2/18/23)
	Jabari Smith (27) at Tennessee (2/26/22); (27) at Mississippi State [OT] (3/2/22); vs. South Carolina (3/5/22)
A player had back-to-back 20-point SEC games	Johni Broome (20) vs. Missouri (2/14/23); (20) at Vanderbilt (2/18/23)
	Jabari Smith (27) at Tennessee (2/26/22); (27) at Mississippi State [OT] (3/2/22)
	Chris Denson (29) at LSU (2/8/14); (26) vs. Kentucky (2/12/14); (30) vs. Mississippi State (2/15/14)
A player had four straight 25-point SEC games	Chris Denson (25) at South Carolina (2/5/14); (29) at LSU (2/8/14);
. ,	(26) vs. Kentucky (2/12/14); (30) vs. Mississippi State (2/15/14)
A player had five straight 25-point SEC games	Keenan Carpenter (44) vs. LSU (1/8/89); (28) vs. Mississippi State (2/11/89);
	(33) at Florida (2/15/89); (32) at Ole Miss (2/18/89); (29) vs. Kentucky (2/20/89)
	pench Jamai Johnson (21) at Arkansas (12/30/20); (20) at Texas A&M (1/2/21)
Zero players scored in double figures	at Vanderbilt (1/7/12)
Only one player scored in double figures	at Vanderbilt (1/7/12) Jamal Johnson (18) at UCF (11/30/20)
Five players scored in double figures	
	ome (14), Wendell Green Jr. (14), K.D. Johnson (13), Allen Flanigan (12) vs. Bradley (11/22/22)
Five players scored in double figures (SEC)	
	, Jabari Smith (17), Walker Kessler (14), K.D. Johnson (13), Allen Flanigan (10) vs. Alabama (2/1/22)
All five starters scored in double figures	Allen Flanigan (23), Devan Cambridge (15),
	Allen Flanigan (23), Devan Cambridge (15), Jamal Johnson (14), Jaylin Williams (13), JT Thor (10) vs. Tennessee (2/27/21)
Six players scored in double figures	
J. Smith (12), W. Kes	sler (15), K.D. Johnson (12), A. Flanigan (10), W. Green Jr. (12), J. Williams (13) vs. Georgia (1/19/22)
Six players scored in double figures (SEC)	
	sler (15), K.D. Johnson (12), A. Flanigan (10), W. Green Jr. (12), J. Williams (13) vs. Georgia (1/19/22)
	Johni Broome (18) vs. Georgia (2/1/23)
	Johni Broome (18) vs. Georgia (2/1/23)
Had at least 20 rebounds	Kelvin Ardister (20) vs. Tennessee (1/4/89)
Had at least 25 rebounds	Rex Frederick (25) at Ole Miss (1/6/58)
Had at least 20 pts & 20 reb	Kelvin Ardister (22 pts, 20 reb) vs. Tennessee (1/4/89)
Had two players with at least 10 rebounds	
Had at least three players with 10 rebounds	Korvotney Barber (13), Quantez Robertson (10), Lucas Hargrove (10) at Virginia (12/20/08)
Had a double-double	Johni Broome (20 pts, 10 reb) vs. Missouri (2/14/23)
Had a double-double before halftime	Johni Broome (13 pts, 12 reb) vs. Georgia (2/1/23)
Had two straight double-doubles	Johni Broome (22 pts, 12 reb) at Georgia (1/4/23); (10 pts, 10 reb) vs. Arkansas (1/7/23)
Had three straight double-doubles	Johni Broome (14 pts, 11 reb) vs. Florida (12/28/22); (22 pts, 12 reb) at Georgia (1/4/23);
	(10 pts, 10 reb) vs. Arkansas (1/7/23)
Had four straight double-doubles	Johni Broome (14 pts, 11 reb) vs. Florida (12/28/22); (22 pts, 12 reb) at Georgia (1/4/23);
	(10 pts, 10 reb) vs. Arkansas (1/7/23); (19 pts, 11 reb) at Ole Miss (1/10/23)
Had five straight double-doubles	Jeff Moore (26 pts, 11 reb) vs. Ole Miss (3/2/88); (20 pts, 11 reb) at LSU (3/5/88);
	vs. Georgia (3/11/88); (13 pts, 13 reb) vs. Bradley (3/17/88); (22 pts, 11 reb) vs. Oklahoma (3/19/88)
	_ Johni Broome (27 pts, 11 reb); Wendell Green Jr. (16 pts, 12 ast) at South Carolina (1/21/23)
	Wendell Green Jr. (16 pts, 12 ast) at South Carolina (1/21/23)
Had a triple-double	
	Wendell Green Jr. (12) at South Carolina (1/21/23)
	J'Von McCormick (16) vs. CSUN (11/15/19)
	Devan Cambridge (5) and Jaylin Williams (5) at Georgia (1/13/21)
Had 10 blocks	
Had five steals	Walker Kessler (11) vs. LSU (12/29/21)
	Zep Jasper (5), Walker Kessler (5) vs. Nebraska (12/11/21)
Had five steals (SEC)	Zep Jasper (5), Walker Kessler (5) vs. Nebraska (12/11/21)J'Von McCormick (5) vs. Tennessee (2/22/20)
Had five steals (SEC)	Zep Jasper (5), Walker Kessler (5) vs. Nebraska (12/11/21) J'Von McCormick (5) vs. Tennessee (2/22/20) Wendell Green Jr. (26) (2/22/23-Present)
Had five steals (SEC)	Zep Jasper (5), Walker Kessler (5) vs. Nebraska (12/11/21)

2023 NCAA DIVISION I TOURNAMENT BRACKET



First- and second-round sites for March 16 and 18 include Birmingham, Des Moines, Orlando and Sacramento. First- and second-round sites for March 17 and 19 include Albary, Columbus, Deriver and Greensboro. Regional sites for March 23 and 25 are Las Vegas and New York. Regional sites for March 24 and 26 are Kansas City and Louisville.

© 2023 National Collegiate Athletic Association. No commercial use without the NCAA's written permission

AUBURN NCAA TOURNAMENT HISTORY

1984 | NO. 5 SEED | EAST REGION

Date	Opponent	Location	Resul t
Feb. 24	Richmond (No. 12 Seed)	Charlotte, N.C.	L. 71-72

1985 | NO. 11 SEED | SOUTHEAST REGION

Date	Opponent	Location	Result
March 14	Purdue (No. 6 Seed)	South Bend, Ind.	W, 59-58
March 16	Kansas (No. 3 Seed)	South Bend, Ind.	W, 66-64
March 22	North Carolina (No. 2 Seed)	Birmingham, Ala.	L, 56-62

1986 | NO. 8 SEED | WEST REGION

Date	Opponent	Location	Result
March 14	Arizona (No. 9 Seed)	Long Beach, Calif.	W, 73-63
March 16	St. John's (No. 1 Seed)	Long Beach, Calif.	W, 81-65
March 20	UNLV (No. 4 Seed)	Houston, Texas	W, 70-63
March 22	Louisville (No. 2 Seed)	Houston, Texas	L, 76-84

1987 | NO. 8 SEED | MIDWEST REGION

Date	Opponent	Location	Result
March 12	San Diego (No. 9 Seed)	Indianapolis, Ind.	W, 62-61
March 14	Indiana (No. 1 Seed)	Indianapolis, Ind.	L, 90-107

1988 | NO. 8 SEED | SOUTHEAST REGION

Date	Opponent	Location	Result
March 17	Bradley (No. 9 Seed)	Atlanta, Ga.	W, 90-86
March 19	Oklahoma (No. 1 Seed)	Atlanta, Ga.	L, 87-107

1999 | NO. 1 SEED | SOUTH REGION

Date	Opponent	Location	Result
March 11	Winthrop (No. 16 Seed)	Indianapolis, Ind.	W, 80-41
March 13	Oklahoma State (No. 9 Seed)	Indianapolis, Ind.	W, 81-74
March 18	Ohio State (No. 4 Seed)	Knoxville, Tenn.	L, 64-72

2000 | NO. 7 SEED | MIDWEST REGION

Date	Opponent	Location	Result
March 16	Creighton (No. 10 Seed)	Minneapolis, Minn.	W, 72-69
March 17	Iowa State (No. 2 Seed)	Minneapolis, Minn.	L, 60-79

2003 | NO. 10 SEED | EAST REGION

Date	Opponent	Location	Result
March 21	St. Joe's (No. 7 Seed)	Tampa, Fla.	W, 65-63 (OT)
March 23	Wake Forest (No. 2 Seed)	Tampa, Fla.	W, 68-62
March 28	Syracuse (No. 3 Seed)	Albany, N.Y.	L, 78-79

2018 | NO. 4 SEED | MIDWEST REGION

Date	Opponent	Location	Result
March 16	College of Charleston (No. 13 Seed) San Diego, Calif.	W, 62-58
March 18	Clemson (No. 5 Seed)	San Diego, Calif	1 53-84

2019 | NO. 5 SEED | MIDWEST REGION

Date	Opponent	Location	Result
March 21	New Mexico State (No. 12 Seed)	Salt Lake City, Utah	W, 78-77
March 23	Kansas (No. 4 Seed)	Salt Lake City, Utah	W, 89-75
March 29	North Carolina (No. 1 Seed)	Kansas City, Mo.	W, 97-80
March 31	Kentucky (No. 2 Seed)	Kansas City, Mo.	W, 77-71 (OT)
April 6	Virginia (No. 1 Seed)	Minneapolis, Minn.	L, 62-63

2022 | NO. 2 SEED | MIDWEST REGION

Date	Opponent	Location	Result
March 18	Jacksonville State (No. 15 Seed)	Greenville, S.C.	W, 80-61
March 20	Miami, Fla. (No. 10 Seed)	Greenville, S.C.	L, 61-79

AUBURN RECORD BY SEED AND VS. SEED

18-11	Overall	18-11
2-1	vs.1seed	2-3
1-1	vs. 2 seed	2-3
0-0	vs. 3 seed	1-1
1-1	vs. 4 seed	2-1
4-2	vs. 5 seed	0-1
0-0	vs. 6 seed	1-0
1-1	vs. 7 seed	1-0
5-3	vs. 8 seed	0-0
0-0	vs. 9 seed	4-0
2-1	vs. 10 seed	1-1
2-1	vs. 11 seed	0-0
0-0	vs. 12 seed	1-1
0-0	vs. 13 seed	1-0
0-0	vs. 14 seed	0-0
0-0	vs. 15 seed	1-0
0-0	vs. 16 seed	1-0
	2-1 1-1 0-0 1-1 4-2 0-0 1-1 5-3 0-0 2-1 2-1 0-0 0-0 0-0 0-0	2-1 vs. 1 seed vs. 2 seed vs. 3 seed vs. 4 seed vs. 5 seed vs. 6 seed vs. 6 seed vs. 8 seed vs. 8 seed vs. 9 seed vs. 10-0 vs. 9 seed vs. 10 seed vs. 10 seed vs. 11 seed vs. 12 seed vs. 13 seed vs. 13 seed vs. 13 seed vs. 13 seed vs. 14 seed vs. 15 seed vs.

AUBURN'S RECORD VS. OPPONENTS

Arizona	1-0
Bradley	1-0
College of Charleston	
Clemson	0-1
Creighton	
Indiana	
Iowa State	
Jacksonville State	
Kansas	2-0
Kentucky	1-0
Louisville	0-1
Miami (Fla.)	
New Mexico State	1-0
North Carolina	1-1

Ohio State	0-1
Oklahoma	0-1
Oklahoma State	
Purdue	
Richmond	0-1
St. John's	
Saint Joseph's	
San Diego	
Syracuse	
UNLV	
Virginia	0-1
Wake Forest	
Winthrop	1-0

AUBURN IN MARCH MADNESS BY REGION

Region	App.	Games	Record	Season(s)
East	2	4	2-2	1984, 2003
Midwest	6	13	8-5	1987, 2000, '18, '19, '22, '23
South	1	3	2-1	1999
Southeast	2	5	3-2	1985, 1988
West	1	4	3-1	1986

AUBURN COACHES IN NCAA TOURNAMENT

			Sweet	Elite	Final	
Coach	App.	Record	16	8	4	Season(s)
Bruce Pearl	4	6-3	1	1	1	2018, '19, '22, '23
Cliff Ellis	3	5-3	2			1999, 2000, '03
Sonny Smith	5	7-5	2	1		1984, '85, '86, '87, '88

AUBURN NCAA TOURNAMENT RECORDS | INDIVIDUAL SINGLE GAME

	וווטעטו	N 11	ו החטו	UUIIII	MITTELL	IILU	JII	וו ן טעו	IVI	חטעוז	L UIII	OLL OAI	
Po	oints						Fie	eld Goals Made					
	Player	Pts	Opponent	Date	Location	Round		Player	FGM	Opponent	Date	Location	Round
1.	Chris Morris	36	Bradley	3/17/1988	Atlanta, GA	First	1.	Marquis Daniels		Syracuse	3/28/2003	Albany, NY	Sweet 16
2.	Mike Jones	30	Indiana	3/14/1987	Indianapolis, IN	Second		Chuck Person	12	UNLV	3/20/1986	Houston, TX	Sweet 16
3.	Scott Pohlman	28	Oklahoma St.	3/13/1999	Indianapolis, IN	Second		Chuck Person	12	St. John's	3/16/1986	Long Beach, CA	Second
4.		26	Kentucky (OT)	3/31/2019	Kansas City, MO	Elite 8	4.	Scott Pohlman	11	Oklahoma State		Indianapolis, IN	Second
	Marquis Daniels	27	Syracuse	3/28/2003	Albany, NY	Sweet 16		Chris Morris	11	Bradley	3/17/1988	Atlanta, GA	First
	Chuck Person	27	St. John's	3/16/1986	Long Beach, CA	Second		Jeff Moore	11	Indiana	3/14/1987	Indianapolis, IN	Second
7.	Bryce Brown	25	Kansas	3/23/2019	Salt Lake City, UT	Second		Mike Jones	11	San Diego	3/12/1987	Indianapolis, IN	First
	Marquis Daniels	25	St. Joseph's	3/21/2003	Tampa, FL	First		Chuck Person	11	Louisville	3/22/1986	Houston, TX	Elite 8
	Chuck Person	25	UNLV	3/20/1986	Houston, TX	Sweet 16	9.	Marquis Daniels		St. Joseph's	3/21/2003	Tampa, FL	First
10	. Bryce Brown	24	Kentucky (OT)	3/31/2019	Kansas City, MO	Elite 8		Mike Jones	10	Indiana	3/14/1987	Indianapolis, IN	Second
	Jeff Moore	24	Indiana	3/14/1987	Indianapolis, IN	Second		Chuck Person	10	Kansas	3/16/1985	South Bend, IN	Second
	Mike Jones	24	San Diego	3/12/1987	Indianapolis, IN	First		01140111 010011		ranous	0,10,1700	00411.20114,111	0000
13	Chuck Person	23	Louisville	3/22/1986	Houston, TX	Elite 8	Fie	eld Goals Attemp	ted				
	Frank Ford	23	Kansas	3/16/1985	South Bend, IN	Second		Player	FGA	Opponent	Date	Location	Round
	Charles Barkley	23	Richmond	3/15/1984	Charlotte, NC	First	1.	•	25	North Carolina	3/22/1985	Birmingham, AL	Sweet 16
	Charles Darkley	25	Memmona	3/13/1704	Chanotte, NC	1 1130	2.	Chuck Person	24	Louisville	3/22/1786	Houston TX	Elite 8
D	bounds						3.	Chris Morris	23	Bradley	3/17/1988	Atlanta, GA	First
I Ne	Player	Reb	Oppopent	Date	Location	Round		Mike Jones	22	Indiana	3/14/1987	Indianapolis, IN	Second
- 1	•		Opponent Richmond			First	4.		22				
	Charles Barkley	17		3/15/1984	Charlotte, NC			Chuck Person		UNLV	3/20/1986	Houston, TX	Sweet 16
2.	Chuck Person	15	St. John's	3/16/1986	Long Beach, CA	Second		Chuck Person	22	St. John's	3/16/1986	Long Beach, CA	Second
	Jabari Smith	15	Miami (Fla.)	3/20/2022	Greenville, SC	Second		Chuck Person	22	Arizona	3/14/1986	Long Beach, CA	First
	Jabari Smith	14	Jacksonville St.		Greenville, SC	First		Marquis Daniels		Syracuse	3/28/2003	Albany, NY	Sweet 16
5.	Jeff Moore	14	San Diego	3/12/1987	Indianapolis, IN	First		Jeff Moore	20	Indiana	3/14/1987	Indianapolis, IN	Second
6.	Jeff Moore	13	Bradley	3/17/1988	Atlanta, GA	First	10.	. Marquis Daniels		St. Joseph's	3/21/2003	Tampa, FL	First
7.	Anfernee McLemo		Virginia	4/6/2019	Minneapolis, MN	Final 4		Chuck Person	19	Kansas	3/16/1985	South Bend, IN	Second
	Chris Morris	12	Bradley	3/17/1988	Atlanta, GA	First							
	Jeff Moore	12	Arizona	3/14/1986	Long Beach, CA	First	3-	Point Field Goals					
	Chuck Person	12	North Carolina	3/22/1985	Birmingham, AL	Sweet 16		Player	3FGM	Opponent	Date	Location	Round
11.	Chuma Okeke	11	North Carolina	3/29/2019	Kansas City, MO	Sweet 16	1.	Bryce Brown	7	Kansas	3/23/2019	Salt Lake City, UT	Second
	Mamadou N'diay	/e 11	Creighton	3/16/2000	Minneapolis, MN	First	2.	Jabari Smith	4	Jacksonville St.	3/18/2022	Greenville, SC	First
	Chris Porter	11	Ohio State	3/18/1999	Knoxville, TN	Sweet 16		Bryce Brown	4	Virginia	4/6/2019	Minneapolis, MN	Final 4
	Mamadou N'diay	/e 11	Ohio State	3/18/1999	Knoxville, TN	Sweet 16		Bryce Brown	4	Kentucky (OT)	3/31/2019	Kansas City, MO	Elite 8
	Jeff Moore	11	Oklahoma	3/19/1988	Atlanta, GA	Second		Danjel Purifoy	4	North Carolina	3/29/2019	Kansas City, MO	Sweet 16
	Chris Morris	11	San Diego	3/12/1987	Indianapolis, IN	First		Jared Harper	4	New Mexico St.	3/21/2019	Salt Lake City, UT	First
	Chuck Person	11	UNLV	3/20/1986	Houston, TX	Sweet 16		Daymeon Fishba	ck 4	Creighton	3/16/2000	Minneapolis, MN	First
				, ,				Nathan Watson	4	Syracuse	3/28/2003	Albany, NY	Sweet 16
As	sists							Gerald White	4	Indiana	3/14/1987	Indianapolis, IN	Second
	Player	Ast	Opponent	Date	Location	Round	10.	. 11 times	3	most recent occ			
1.	Jared Harper	11	North Carolina		Kansas City, MO	Sweet 16		Chuma Okeke	3	North Carolina		Kansas City, MO	Sweet 16
2.	Gerald White	10	Indiana	3/14/1987	Indianapolis, IN	Second		Malik Dunbar	3	North Carolina		Kansas City, MO	Sweet 16
	Gerald White	10	UNLV	3/20/1986	Houston, TX	Sweet 16		r rame b arribar	•		0/2//201/	ranous only, i ro	01100110
Δ	Gerald White	9	Louisville	3/22/1986	Houston, TX	Elite 8							
٦.	Gerald White	9	St. John's	3/16/1986	Long Beach, CA	Second	3-	Point Field Goals	Attom	nted			
6.	Terrance Howard		Oklahoma	3/19/1988	Atlanta, GA	Second	"	Player	3FGA	Opponent	Date	Location	Round
	K.D. Johnson	7	Jacksonville St.		Greenville, SC	First	1.	•	11	Kansas	3/23/2019	Salt Lake City, UT	Second
/.		7		3/10/2022	Atlanta, GA	First	ı	Bryce Brown	10			**	Final 4
9.	Johnny Lynn		Bradley Jacksonville St.			First	۷.		10	Virginia	4/6/2019 3/16/2018	Minneapolis, MN San Diego, CA	First
7.	Wendell Green J				Greenville, SC			Bryce Brown	9	Charleston		9 .	
	Jared Harper	6	Kansas	3/23/2019	Salt Lake City, UT	Second	4.	Bryce Brown	9	Clemson	3/18/2018	San Diego, CA	Second
	Doc Robinson	6	Creighton	3/16/2000	Minneapolis, MN	First		Derrick Bird		Syracuse	3/28/2003	Albany, NY	Sweet 16
	Doc Robinson	6	Ohio State	3/18/1999	Knoxville, TN	Sweet 16		Gerald White	9	Indiana	3/14/1987	Indianapolis, IN	Second
	Gerald White	6	Arizona	3/14/1986	Long Beach, CA	First	7.		8	Miami (Fla.)	3/20/2022	Greenville, SC	Second
								Daymeon Fishba		Iowa State	3/18/2000	Minneapolis, MN	Second
St	eals	Cal		D. t.	Lander	D- 1	_	Doc Robinson	8	Iowa State	3/18/2000	Minneapolis, MN	Second
	Player	Stl	Opponent	Date	Location	Round	J 9.	Jabari Smith	/	Jacksonville St.		Greenville, SC	First
1.	Frank Ford	5	UNLV	3/20/1986	Houston, TX	Sweet 16		Bryce Brown	7	Kentucky (OT)	3/31/2019	Kansas City, MO	Elite 8
2.	Chuma Okeke	4	Kansas	3/23/2019	Salt Lake City, UT	Second		Malik Dunbar	7	North Carolina	3/29/2019	Kansas City, MO	Sweet 16
	Chris Porter	4	Winthrop	3/11/1999	Indianapolis, IN	First		Nathan Watson	7	Syracuse	3/28/2003	Albany, NY	Sweet 16
	Jay Heard	4	Winthrop	3/11/1999	Indianapolis, IN	First							
	Gerald White	4	St. John's	3/16/1986	Long Beach, CA	Second	Fre	ee Throws Made		_			
	Chris Morris	4	Louisville	3/22/1986	Houston, TX	Elite 8		Player	FTM	Opponent	Date	Location	Round
7.	8 times	3	most recent occ				1.	Chris Morris	12	Bradley	3/17/1988	Atlanta, GA	First
	Jared Haper	3	Kentucky (OT)		Kansas City, MO	Elite 8		Jeff Moore	12	Oklahoma	3/19/1988	Atlanta, GA	Second
	Bryce Brown	3	Kentucky (OT)	3/31/2019	Kansas City, MO	Elite 8	ı	Jared Harper	11	Kentucky (OT)	3/31/2019	Kansas City, MO	Elite 8
	Chuma Okeke	3	New Mexico St.	3/21/2019	Salt Lake City, UT	First	4.	Mike Jones	9	Indiana	3/14/1987	Indianapolis, IN	Second
							5.	Mamadou N'dia	ye 7	Creighton	3/16/2000	Minneapolis, MN	First
BI	ocks							Gerald White	7	Kansas	3/16/1985	South Bend, IN	Second
	Player	Blks	Opponent	Date	Location	Roun d		Charles Barkley	7	Richmond	3/15/1984	Charlotte, NC	First
1.	Walker Kessler	9	Jacksonville St.		Greenville, SC	First	8.	Lewis Monroe	6	Wake Forest	3/23/2003	Tampa, FL	Second
	Kyle Davis	4	Syracuse	3/28/2003	Albany, NY	Sweet 16		Jeff Moore	6	San Diego	3/12/1987	Indianapolis, IN	First
	Kyle Davis	4	Wake Forest	3/23/2003	Tampa, FL	Second		Gerald White	6	UNLV	3/20/1986	Houston, TX	Sweet 16
	Kyle Davis	4	St. Joseph's	3/21/2003	Tampa, FL	First			-		,,,,	, , , , ,	
5	Jabari Smith	3	Miami (Fla.)	3/20/2022	Greenville, SC	Second							
٠.	Horace Spencer		North Carolina		Kansas City, MO	Sweet 16							
	Mamadou N'diay		Creighton	3/16/2000	Minneapolis, MN	First							
	. idinidada in dia)	,	Sicigniton	5,15,2000	. minicapons, min	1 1131	I						

3/18/1999 3/19/1988 3/17/1988

Knoxville, TN

Atlanta, GA

Atlanta, GA

Sweet 16

Second

First

Ohio State

Oklahoma

Bradley

Mamadou N'diaye 3

Chris Morris

Chris Morris

3

3

AUBURN NCAA TOURNAMENT RECORDS | TEAM SINGLE GAME

	ועטו	או אוווע	UAA		MIVILIVI	IILUL	JIII	JU		.AIII UII	IULL	UMITIL	
Fre	e Throws	Attempted				1	Field	d Goals	Made				
	Player	FTA	Opponent	Date	Location	Round		FGM	Oppon	ent	Date	Location	Round
1.	Jeff Moo	re 13	Oklahoma	3/19/1988	Atlanta, GA	Second	1.	36	North C	Carolina	3/29/2019	Kansas City, MO	Sweet 16
	Chris Mo		Bradley	3/17/1988	Atlanta, GA	First		36	Indiana		3/14/1987	Indianapolis, IN	Second
	Jared Ha		Kentucky (O		Kansas City, MO	Elite 8	3.	35	St. Johr		3/16/1986	Long Beach, CA	Second
4.		ou N'diaye 9 nes 9	Creighton	3/16/2000	Minneapolis, MN	First	4.	33		ma State	3/13/1999	Indianapolis, IN	Second
	Mike Jon Charles E		Indiana Richmond	3/14/1987 3/15/1984	Indianapolis, IN Charlotte, NC	Second First	6.	33 32	Lousivil Kansas	ie	3/22/1986 3/23/2019	Houston, TX Salt Lake City, UT	Elite 8 Second
6	Carey Ho		North Carolir		Birmingham, AL	Sweet 16	7.	30	Bradley	,	3/17/1988	Atlanta, GA	First
0.	Gerald W		Kansas	3/16/1985	South Bend, IN	Second		30	Arizona		3/14/1986	Long Beach, CA	First
8.	Marquis I		Wake Forest	3/23/2003	Tampa, FL	Second	9.	29	Oklaho		3/19/1988	Atlanta, GA	Second
	Jeff Moo	re 7	San Diego	3/12/1987	Indianapolis, IN	First		29	Richmo	ond	3/15/1984	Charlotte, NC	First
	Gerald W	Vhite 7	UNLV	3/20/1986	Houston, TX	Sweet 16							
Do.	ints						Field	Goals : FGM	Attempt Oppon		Date	Location	Round
		Opponent	Da	ate	Location	Round	1.	86	Indiana		3/14/1987	Indianapolis, IN	Second
1.	97	North Carolin		29/2019	Kansas City, MO	Sweet 16	2.	84	Oklaho		3/19/1988	Atlanta, GA	Second
2.	90	Bradley		17/1988	Atlanta, GA	First	3.	74	Winthro		3/11/1999	Indianapolis, IN	First
	90	Indiana	3/	14/1987	Indianapolis, IN	Second	4.	72	Bradley	,	3/17/1988	Atlanta, GA	First
4.	89	Kansas		23/2019	Salt Lake City, UT	Second	5.	69	Miami (3/20/2022	Greenville, SC	Second
5.	87	Oklahoma		19/1988	Atlanta, GA	Second	6.	66	North C		3/29/2019	Kansas City, MO	Sweet 16
6.	81	Oklahoma Sta	,	13/1999	Indianapolis, IN	Second	0	66	St. Johr		3/16/1986	Long Beach, CA	Second
8.	81 80	St. John's Jacksonville S	,	16/1986 18/2022	Long Beach, CA	Second First	8. 9.	65 64	Kentuc	ma State	3/31/2019 3/13/1999	Kansas City, MO Indianapolis, IN	Elite 8 Second
0.	80	Winthrop		11/1999	Greenville, SC Indianapolis, IN	First	9. 10.	63		nville State	3/18/2022	Greenville, SC	First
10.	78	New Mexico S		21/2019	Salt Lake City, UT	First	10.	63	Syracus		3/28/2003	Albany, NY	Sweet 16
10.	78	Syracuse		28/2003	Albany, NY	Sweet 16		63	Iowa St		3/18/2000	Minneapolis, MN	Second
		•	,	,	*						, ,	, ,	
Re	bounds Reb	Opponent	D	ite	Location	Round	Field	Goal P 3FG P	ercentag	ge Opponent	Dete	Location	Round
1.	57	Oklahoma		19/1988	Atlanta, GA	Second	1.		36-66	North Carolina	Date 3/29/2019		Sweet 16
2.	55	Winthrop	- /	11/1999	Indianapolis, IN	First	2.	.532	33-62	Louisville	3/22/1986	Houston, TX	Elite 8
3.	50	Jacksonville S	,	18/2022	Greenville, SC	First	3.	.531	26-49	Kansas	3/16/1985	South Bend, IN	Second
4.	47	Miami (Fla.)		20/2022	Greenville, SC	Second	4.		35-66	St. John's	3/16/1986	Long Beach, CA	Second
5.	44	Bradley		17/1988	Atlanta, GA	First	5.	.526	30-57	Arizona	3/14/1986	Long Beach, CA	First
6.	42	San Diego		12/1987	Indianapolis, IN	First	6.	.525	32-61	Kansas	3/23/2019		Second
7.	41	UNLV		20/1986	Houston, TX	Sweet 16	7.	.519	27-52	Purdue	3/14/1985	South Bend, IN	First
	41	Ohio State		18/1999	Knoxville, TN	Sweet 16	8.	.516	33-64	Oklahoma State	, ,	Indianapolis, IN	Second
9. 10.	40 38	Syracuse		28/2003	Albany, NY	Sweet 16	9. 10.	.500 .483	25-50 28-58	Creighton	3/16/2000		First
10.	38	Saint Joseph's Creighton		21/2003 16/2000	Tampa, FL Minneapolis, MN	First First	10.		29-60	UNLV Richmond	3/20/1986 3/15/1984	Houston, TX Charlotte, NC	Sweet 16 First
	38	St. John's		16/1986	Long Beach, CA	Second		.403	29-00	Richinona	3/13/1904	Chanotte, NC	FIISt
			-/	,			3-Po	int Fiel	d Goals I	Made			
As	sists		_						Oppon		Date	Location	Round
1		s Opponent		ate	Location	Round	1. 2.	17 13	North C	Carolina	3/29/2019	Kansas City, MO	Sweet 16
1.	23 23	Jacksonville S Bradley	,	18/2022 17/1988	Greenville, SC Atlanta, GA	First First	2. 3.	12	Kansas Now M	exico State	3/23/2019 3/21/2019	Salt Lake City, UT Salt Lake City, UT	Second First
3.	21	North Carolin		29/2019	Kansas City, MO	Sweet 16	3. 4.	11	Virginia		4/6/2019	Minneapolis, MN	Final 4
4.	20	Louisville		22/1986	Houston, TX	Elite 8	٦.	11	Creight		3/16/2000	Minneapolis, MN	First
5.	18	Oklahoma		19/1988	Atlanta, GA	Second	6.	10	Syracus		3/28/2003	Albany, NY	Sweet 16
6.	17	Kansas	3/	23/2019	Salt Lake City, UT	Second		10	Winthro	ор	3/11/1999	Indianapolis, IN	First
	17	UNLV		20/1986	Houston, TX	Sweet 16	8.	9		nville State	3/18/2022	Greenville, SC	First
8.	16	St. John's		16/1986	Long Beach, CA	Second	9.	8	Ohio St		3/18/1999	Knoxville, TN	Sweet 16
9.	15 15	Syracuse		28/2003	Albany, NY	Sweet 16 Second		8	Oklaho	ma	3/19/1988	Atlanta, GA	Second
	15	Indiana Arizona		14/1987 14/1986	Indianapolis, IN Long Beach, CA	First	3-Po	int Fiel	d Goals	Attempted			
			-/	,					Oppon		Date	Location	Round
Ste	als						1.	37		Carolina	3/29/2019	Kansas City, MO	Sweet 16
		Opponent		ate	Location	Round	2.	32	Clemso		3/18/2018	San Diego, CA	Second
1. 2.	16 10	Winthrop Kentucky (OT		11/1999 31/2019	Indianapolis, IN Kansas City, MO	First Elite 8	3. 4.	31 30	New Me Kansas	exico State	3/21/2019	Salt Lake City, UT Salt Lake City, UT	First Second
۷.	10	Charleston		31/2019 16/2018	San Diego, CA	First	4. 5.	26	Miami (Ela \	3/23/2019 3/20/2022	Greenville, SC	Second
	10	UNLV		20/1986	Houston, TX	Sweet 16	6.	24		nville State	3/18/2022	Greenville, SC	First
5.	9	Kansas		23/2019	Salt Lake City, UT	Second	0.	24	Charles		3/16/2018	San Diego, CA	First
٥.	9	New Mexico S		21/2019	Salt Lake City, UT	First		24	Iowa Sta		3/18/2000	Minneapolis, MN	Second
	9	Wake Forest		23/2003	Tampa, FL	Second		24	Oklaho	ma	3/19/1988	Atlanta, GA	Second
	9	Bradley		17/1988	Atlanta, GA	First	10.	23	Kentuc	ky (OT)	3/31/2019	Kansas City, MO	Elite 8
9.	8	North Carolin		29/2019	Kansas City, MO	Sweet 16		23	Winthro	op	3/11/1999	Indianapolis, IN	First
10.	7	St. John's	3/	16/1986	Long Beach, CA	Second	3-Da	int Fiel	d Goal P	ercentage			
Blo	cks						3 F0	3FG P		Opponent	Date	Location	Round
		S Opponent		ate	Location	Round	1.	.524		Creighton	3/16/2000	Minneapolis, MN	First
1.	10	Jacksonville S	,	18/2022	Greenville, SC	First	2.		17-37	North Carolina	3/29/2019		Sweet 16
2.	8	Miami (Fla.)		20/2022	Greenville, SC	Second	3.		10-22	Syracuse	3/28/2003		Sweet 16
3.	7	Kentucky (OT		31/2019	Kansas City, MO	Elite 8	4.		10-23	Winthrop	3/11/1999	Indianapolis, IN	First
4.	6 6	North Carolin Wake Forest	,	29/2019 23/2003	Kansas City, MO Tampa, FL	Sweet 16 Second	5. 6.	.433 .429	13-30 6-14	Kansas Indiana	3/23/2019	Salt Lake City, UT Indianapolis, IN	Second Second
		Creighton		23/2003 16/2000	Minneapolis, MN	First	o. 7.		7-18	Saint Joseph's	3/14/1987 3/21/2003		Second First
	0		3/				· ·	.389					
7.	6 5	Syracuse	3/	28/2003	Albany, NY	Sweet 16		.309	7-18	bradiey	3/1//1988	Atlanta, GA	First
7.	6 5 5			28/2003 21/2003	Albany, NY Tampa, FL	Sweet 16 First	9.		12-31	Bradley New Mexico St.	3/17/1988 3/21/2019	Salt Lake City, UT	First First
7. 9.	5	Syracuse Saint Joseph's	3/2 recent occurar	21/2003			9. 10.	.387				Salt Lake City, UT	

AUBURN NCAA TOURNAMENT RECORDS | TEAM SINGLE GAME

Free	e Throw	s Made				
	FTM	Oppor	nent	Date	Location	Round
1.	23	Bradle	y	3/17/1988	Atlanta, GA	First
2.	21	Oklaho	oma	3/19/1988	Atlanta, GA	Second
3.	18	Kentud	cky (OT)	3/31/2019	Kansas City, MO	Elite 8
4.	16	Wake I	Forest	3/23/2003	Tampa, FL	Second
5.	15	Jackso	nville State	3/18/2022	Greenville, SC	First
	15	Colleg	e of Charleston	3/16/2018	San Diego, CA	First
7.	14	Miami	(Fla.)	3/20/2022	Greenville, SC	Second
	14	New M	lexico State	3/21/2019	Salt Lake City, UT	First
	14	Syracu	se	3/28/2003	Albany, NY	Sweet 16
	14	Winth	op	3/11/1999	Indianapolis, IN	First
	14	UNLV		3/20/1986	Houston, TX	Sweet 16
	14	Kansas	;	3/16/1985	South Bend, IN	Second
Free	e Throw	Attemp	ts			
	FTM	Oppor	nent	Date	Location	Round
1.	32	Colleg	e of Charleston	3/16/2018	San Diego, CA	First
2.	27	Bradle	y3/17/1988	Atlanta, GA	First	
3.	24	Kentud	cky (OT)	3/31/2019	Kansas City, MO	Elite 8
4.	23	Oklaho	oma	3/19/1988	Atlanta, GA	Second
5.	22	Jackso	nville State	3/18/2022	Greenville, SC	First
	22	Winth	rop	3/11/1999	Indianapolis, IN	First
7.	21	New M	lexico State	3/21/2019	Salt Lake City, UT	First
8.	20	Wake I	Forest	3/23/2003	Tampa, FL	Second
9.	19	Miami	(Fla.)	3/20/2022	Greenville, SC	Second
	19	Richm	ond	3/15/1984	Charlotte, NC	First
11.	18	UNLV		3/20/1986	Houston, TX	Sweet 16
	18	Kansas	;	3/16/1985	South Bend, IN	Second
Free		Percent	age			
	FT Po	t.	Opponent	Date	Location	Round
1.	.923	12-13	Indiana	3/14/1987	Indianapolis, IN	Second
2.	.913	21-23	Oklahoma	3/19/1988	Atlanta, GA	Second
3.	.852	23-27	Bradley	3/17/1988	Atlanta, GA	First
4.	.846	11-13	St. John's	3/16/1986	Long Beach, CA	Second
5.	.833	10-12	Oklahoma State	3/13/1999	Indianapolis, IN	Second
6.	.824	14-17	Syracuse	3/28/2003	Albany, NY	Sweet 16
7.	.800	16-20	Wake Forest	3/23/2003	Tampa, FL	Second
	.800	12-15	Kansas	3/23/2019	Salt Lake City, UT	Second
	.800	12-15	Clemson	3/18/2018	San Diego, CA	Second
10.	.786	11-14	Virginia	4/6/2019	Minneapolis, MN	Final 4

ALL-TIME NCAA TOURNAMENT RECORDS

40, Chris Morris vs. Kansas, 3/16/85

Single-Game Records	
Points	36, Chris Morris vs. Bradley, 3/17/88
Field Goals	12, Marquis Daniels vs. Syracuse, 3/28/03
	12, Chuck Person vs. St. Johns, 3/16/86
	12, Chuck Person vs. UNLV, 3/20/86
Field Goal Attempts	25, Chuck Person vs. North Carolina , 3/22/85
Field Goal Pct. (Min. 10)_	727 (8-11), Chuma Okeke vs. North Carolina, 3/29/19
3-Point Field Goals	7, Bryce Brown vs. Kansas, 3/23/19
3-Point Field Goal Att	11, Bryce Brown vs. Kansas, 3/23/19
3-Point Field Goal Pct. (M	lin. 5)800 (4-5), D. Fishback vs. Creighton, 3/16/00
Free Throws Made	12, Jeff Moore vs. Oklahoma, 3/19/88
	12, Chris Morris vs. Bradley, 3/17/88
	13, Jeff Moore vs. Oklahoma, 3/19/88
	13, Chris Morris vs. Bradley, 3/17/88
	_1.000 (11-11), Jared Harper vs. Kentucky, 3/31/19 (OT)
Rebounds	17, Charles Barkley vs. Richmond, 3/15/84
Assists	11, Jared Harper vs. North Carolina, 3/29/19
Blocked Shots	9, Walker Kessler vs. Jacksonville State, 3/22/22
Steals	5, Frank Ford vs. UNLV, 3/20/86
Minutes42	, Marquis Daniels vs. Saint Joseph's, 3/21/03 (OT)
Minutes (Regulation)	40, Frank Ford vs. San Diego, 3/12/87

Tournament Records

Points	95, Chuck Person, 1986 (4 games)
Field Goals	44, Chuck Person, 1986 (4 games)
Field Goal Attempts	90, Chuck Person, 1986 (4 games)
Field Goal Percentage (Min. 15)	700 (21-30), Frank Ford, 1985 (3 games)
3-Point Field Goals	19, Bryce Brown, 2019 (5 games)
	42, Bryce Brown, 2019 (5 games)
3-Point Field Goal Pct. (Min. 6)	571 (4-7), Johnny Lynn, 1988 (2 games)
Free Throws Made	19, Jared Harper, 2019 (5 games)
Free Throws Attempts	22, Jared Harper, 2019 (5 games)
Free Throw Pct. (Min. 15)	.941 (16-17), Chris Morris, 1988 (2 games)
Rebounds	38, Chuck Person, 1986 (4 games)
Assists	34, Gerald White, 1986 (4 games)
Blocked Shots	12, Kyle Davis, 2003 (3 games)
Steals	9, Chuma Okeke, 2019 (3 games)
Minutes	165, Bryce Brown, 2019 (5 games)

Career Records

Points	162, Chuck Person, 1984-86 (8 games)
Field Goals	
Field Goal Attempts	167, Chuck Person, 1984-86 (8 games)
Field Goal Pct. (Min. 25 FGA	a): .564 (31-55), Mike Jones, 1986-87 (6 games)
3-Point Field Goals	25, Bryce Brown, 2018-19 (7 games)
3-Point Field Goals Attempt	s 61, Bryce Brown, 2018-19 (7 games)
3-Point Field Goal Pct. (Min.	. 10)538 (7-13), Nathan Watson, 2003 (3
games)	
Free Throws Made	30, Jeff Moore, 1985-88 (11 games)
Free Throws Attempted	35, Jeff Moore, 1985-88 (11 games)
Free Throw Pct. (Min. 20)	857 (30-35), Jeff Moore, 1985-88 (11 games)
Rebounds	94, Jeff Moore, 1985-88 (11 games)
Assists	
	14, Chris Morris, 1985-88 (11 games)
Steals	13, Frank Ford, 1984-87 (10 games)
Minutes	375, Chris Morris, 1985-88 (11 games)
Games Played	_11, Jeff Moore, 1985-88; Chris Morris, 1985-88
Games Started	_11, Jeff Moore, 1985-88; Chris Morris, 1985-88

Team Single-Game Records

- Tealii Siligle-Galile Recolds	
	97 vs. North Carolina, 3/29/19
Fewest Points	53 vs. Clemson, 3/18/18
Winning Margin	39 (80-41) vs. Winthrop, 3/11/99
0 0	(78-77) vs. New Mexico State, 3/21/19
	1 (62-61) vs. San Diego, 3/12/87
	1 (59-58) vs. Purdue, 3/14/85
	36 vs. North Carolina, 3/29/19
	21 vs. Miami (Fla.), 3/20/23
	86 vs. Indiana, 3/14/87
Fewest Field Goal Attempts	49 vs. Kansas, 3/16/85
	15 (36-66) vs. North Carolina, 3/29/19
	258 (17-66) vs. Clemson, 3/18/18
3-Point Field Goals	17 vs. North Carolina, 3/29/19
Fewest 3-Point Field Goals	1 vs. San Diego, 3/12/87 37 vs. North Carolina, 3/29/19
3-Point Field Goal Attempts	37 vs. North Carolina, 3/29/19
Fewest 3-Point Field Goal Attempts	9 vs. San Diego, 3/12/87
	7)524 (11-21) vs. Creighton, 3/16/00
	5)111 (1-9) vs. San Diego, 3/12/87
Free Throws Made	23 vs. Bradley, 3/17/88
Fewest Free Throws Made	5 vs. Purdue, 3/14/85
Free Throws Attempts	_ 32 vs. College of Charleston, 3/16/18
Fewest Free Throws Attempts	9 vs. Purdue, 3/14/85 913 (21-23) vs. Oklahoma, 3/19/88
Lowest Free Throw Percentage469	(15-32) vs. Col. of Charleston, 3/16/18
Rebounds	57 vs. Oklahoma, 3/19/88
Fewest Rebounds	24 vs. New Mexico State, 3/21/19
	(50-32) vs. Jacksonville State, 3/18/22
	+18 (57-39) vs. Oklahoma, 3/19/88
Assists	23 vs. Bradley, 3/17/88
Fewest Assists	8 vs. Kentucky, 3/31/19
	8 vs. Purdue, 3/14/85
Turnovers	
Fewest Turnovers	5 vs. Virginia, 4/6/19
Blocked Shots	5 vs. North Carolina, 3/22/85 10 vs. Jacksonville State, 3/22/22
Fewest Blocked Shots1, 3x mo	st recent vs. Oklahoma State, 3/13/99
Steals	16 vs. Winthrop, 3/11/99
Fewest Steals	
	1 vs. Creighton, 3/16/00
	1 vs. Kansas, 3/16/85
Personal Fouls	25 vs. Indiana, 3/14/87
Fewest Personal Fouls	9 vs. Creighton, 3/16/00

ALL-TIME NCAA TOURNAMENT PLAYER CAREER STATISTICS

Piper																		
Select Chicken																		
Sarkey, Charles Sarkey, Charle																		
Semmin, Liper 2002																		
Sind Demok 2003 3-3 08 9-00 9-28 321 4-21 260 7-8 075 1 0 7 23 7-0 6 5 1 0 7 33 73 505 504 504 50 20 1 0 3 103 505 504 504 50 1 0 1 0 1 0 0 0 0 0 0 0 0 0 0 0 0 0								0-0	.000									
Server, American 2000																		
Sown, Proyect 2018-199 77 229 827 35-80 A58 25-81 A10 12-18 A59 1 2 18 28 5-0 13 6 0 8 107 65 A50 A50 A50 A50 A50 A50 A50 A50 A50 A5	Blackstock, Cole	2018-19	3-0	4	1.3	0-0	.000	0-0	.000	0-0	.000	0 0 0 0.0	2-0	0 0	0	0	0	0.0
Celton Chemy 2003 1-9 0 0 0 0 0 0 0 0 0 0 0 0 0 0 0 0 0 0 0	Brewer, Jamison	2000	1-0	3	3.0	0-1	.000	0-0	.000	4-5	.800	0 0 0 0.0	0-0	0 1	0	0	4	
Cembring-Devent 2022 9-0 89 448 3-6 3-75 C-4 000 1-2 500 3 8 9 45 5-0 0 0 1 0 7 3 2 0 Cembring-Devent 1989 1-2 500 80 20 3 3-1 2 500 0 5-0 000 1-2 500 0 2 2 8 2 8 3 5 0 0 0 1 0 7 2 10 Cembrind-Develorement 1989 1-2 50 0 5 50 0 5 3-1 2 500 0 5 5 0 0 0 1 1 1 1 1 1 1 1 1 1 1 1	Brown, Bryce	2018-19		229		35-80		25-61						13 6	0	8	107	
Cardent Myles 2022 2-0																		
Capter Note Note Note PRISE 2-0 40 201 5-18 278 0-5 2000 2-2 1000																		
Capical Capical Norm 1987-88 4-2 M 185 19-20 59-0 59-1 485 5-6 833 18 53 9-1 4 8 0 4 32 20 0 0 0 0 0 0 0 0																		
Collected Agreemen 9999 3-0 146 427 1-2 500 0-9-0 000 0-9-0 0000 0-7 - 7 0.0 1-0 0 0 0 0 0 0 0 0 0 0 0 0 0 0 0 0 0																		
Cook Prefetch 2029																		
Damais Marques 2000-000 5-3 50 30 30 36 64 54 54 7 10-18 55 10 18 56 10 10 12 10 14 40 20 20 10 10 32 32 1 10 4 40 20 20 20 31 10 10 4 40 20 20 20 20 20 20																		
Dameis Figure 1984																		
Demonits Demonits 1887-888 3-2 42 140 4-16 250 2-3 667 2-3 667 2-6 8 27 5-0 3 5 0 2 12 40																0		
Doughts Marie 2014 97-5 102 24 24 11-55 440 11-55 440 363 5-9 256 4 10 14 25 26 4 26 26		2003	3-3	79	26.3	5-14	.357	0-0	.000	1-2	.500	7 12 19 6.3	9-0	2 8	12	1	11	
Dumbar Malek 2018-19	Dennison, Derrick	1987-88	3-2	42	14.0	4-16	.250	2-3	.667	2-3	.667	8 2.7	5-0	3 5	0	2	12	4.0
Finderson Primage Pr		2019		123		11-25		5-11	.455				6-0					
Finalpsin, Allen 7003 7004 7005																2		
Ford Frenck 1984-66-66-78 10-10 362 352 43-94 552 1-14 250 15-52 681 43 43 20-12 21 1 1 31 00 102 Cancent. Tray 2003 1-0 10 0 0 0-0 0-0 0 0-0 0 0-0 0 0 0 0																		
General Froy 2003 1-0 0 0.0																		
Geger Marit 1988 2-0 22 110 1-4 250 0-0 000 3-5 600 6 30 6-0 2 2 0 0 1 5 2 2 0 0 1 5 2 2 0 0 0 0 Genery, Lewroll 1982 1-0 13 0 0-0 000 0 0 000 6 30 6-0 2 2 0 0 1 0 0 0 0 0 0 0 0 0 0 0 0 0 0																		
Gerfferg Argy P\$60																		
Green F., Wenderl Ober S. D. 198																		
Guest Darren 1985 3-0 12 40 0-4 000 0-0 000 0 20 0-0 0 1 1 1 0 0 0 0 0								2-8										
Harshan, Melwin 1986															1	1		
Heard, Jay 1999-00 5-2 73 146 9-23 391 5-14 357 2-5 400 0 2 14 28 5-0 7 3 1 8 25 50 Heister Dustin 1988 1-0 1 10 0-0 000 0-0 000 0-0 000 0-0 000 0-0 000 0-0 000 0-0 000 0-0 000 0-0															0	0	0	
Henor, Mustrapha 2018		2018-19	7-7	212	30.3	29-79	.357	12-42	.286	22-28	.786	2 10 12 1.7	18-1	32 17	2	5	92	13.1
Hester Destrict 1988	Heard, Jay	1999-00	5-2	73	14.6	9-23	.391	5-14	.357	2-5	.400	0 2 14 2.8	6-0	7 3	1	8	25	5.0
Holland, Carvey 1984-85 8-9 3 133 9-44 1000	Heron, Mustapha	2018	2-2	61	30.5	9-25		1-7		9-12		0 6 6 3.0			0	3	28	
Howard, France 1986-87-88 8-2 136 170 9-30 300 1-8 125 0-0 0.00 0-1 15 19 14-0 20 13 0 2 19 24 24 208 3-8 375 375 0-3 0.00 4-4 10.00 0-4 10.00 0-5 0								0-0	.000						0			
Japanse, Rep. 2022 2-2 41 208 3-8 375 0-3 000 4-1 000 1 0.5 0-0 4 2 0 0 10 5.0 0 10 10, 10 0.0 0-10, 10 0.0 0																		
Johnse, Michael 1986-87 6-2 63 319 7-18 389 3-12 250 5-6 833 1 7 8 40 3-0 8 5 1 1 22 110 10 10 10 10																		
Jones Nike 1986-87																		
Johns Rob 1986																		
Keim. Patrick 2018																		
Kessler Walker 2022																		
Killingworth Marco 2003 3-3 86 28.7 11-28 393 0-3 000 6-7 85.7 7 13 20 6.7 6-0 4 11 0 2 28 9.3 0 20 15 25 0-0 000 0-0 000 0-0 000 0-0 0																		
Lynn, Johnny 1985-86-87-88 8-0 80 10.0 5-18 277 4-8 500 3-4 750 6 0.8 5-0 10 7 0 3 17 2.1		2003	3-3	86	28.7	11-28	.393	0-3	.000	6-7	.857	7 13 20 6.7	6-0	4 11	0	2	28	
MacBee, Pete 1988	Lollar, Chris	2003	2-0	5	2.5	0-0	.000	0-0	.000	0-0	.000	0 0 0 0.0	0-0	1 0	0	0	0	0.0
McGene 1988 1-0 1 10 0-0 0.00 0-0 0	Lynn, Johnny	1985-86-87-88	8-0	80	10.0	5-18		4-8	.500	3-4	.750	6 0.8	5-0	10 7	0	3	17	
McCadney, Mack 1999-00 5-0 80 16.0 16-34 471 1-4 250 7-8 875 3 4 7 14 7-0 6 3 1 4 40 80 McCadney, Markel 1999-00 5-5 80 16.0 13-32 406 2-9 222 13 333 4 5 16 32 9-1 3 1 1 1 29 58 McLemore, Anfernee 2019 5-5 110 22.0 13-25 520 5-12 417 3-5 600 3 25 28 5.6 13-0 1 0 4 4 34 6.8 McLemore, Anfernee 2019 5-5 110 22.0 13-25 520 5-12 417 3-5 600 3 25 28 5.6 13-0 1 0 4 4 34 6.8 Michell, Davion 2018 2-0 37 18.5 3-8 3.75 0-3 000 0-2 000 0 1 1 0.5 5-0 2 0 0 2 6 3.0 Moore, Jeff 1985-86-87-88 11-11 375 341 63-125 504 411 364 26-32 813 - 7 74 8.6 80-0 15 6.7 2-2 16 20 14 10 156 142 Moore, Chris 1985-86-87-88 11-11 375 341 63-125 504 4-11 364 2-32 813 - 7 74 8.6 80-0 15 6.7 2-2 16 20 14 10 156 142 Moore, Chris 2022 2-0 2 0.7 0-1 .000 0-0 .000 0-0 .000 1 0.5 0-0 0 0 0 0 0 0 0 0																		
McCaenory, Marck McCaenory, Andrewe 2019 5-5 110 220 13-25 2520 5-12 417 3-5 .600 3 2 5 28 5.6 13-0 1 0 4 4 34 6.8 Mitchell, Davion 2018 2-0 37 18.5 3-8 3.75 0-3 .000 0-2 .000 0 1 1 0.5 .5-0 2 0 0 2 6 3.0 Morroe, Lewis 2003 3-3 113 3.77 6-17 3.53 5-12 417 7-8 .875 1 6 7 2.3 8-0 8-0 8 4 0 3 2 4 8.0 Morroe, Lewis 2003 3-3 113 3.77 6-17 3.53 5-12 417 7-8 .875 1 6 7 2.3 8-0 8-0 8 4 0 3 2 4 8.0 Morroe, Lewis 2003 3-3 113 3.77 6-17 3.53 5-12 417 7-8 .875 1 6 7 2.3 8-0 8-0 8-0 8 4 0 3 2 4 8.0 Morroe, Lewis 2003 3-3 113 3.77 6-17 3.53 5-12 417 7-8 .875 1 6 7 2.3 8-0 8-0 8-0 8-0 3 2 4 8.0 Morroe, Lewis 2003 3-3 113 3.77 6-17 3.53 5-12 417 7-8 .875 1 6 7 2.3 8-0 8-0 8-0 8-0 3 2 4 8.0 Morroe, Lewis 2003 3-3 113 3.77 6-17 3.53 5-12 417 7-8 .875 1 6 7 2.3 8-0 8-0 8-0 8-0 3 2 4 8.0 Morroe, Lewis 2004 5-8-8-8 11-11 323 25-0 5-0 4 411 3.44 2 5-0 5-0 4 10 10 10 5 0-0 6 8-0 8-0 4 0 1 5 15 5 4 5 132 12.0 Morris, Chris 2002 2-0 2 0 7 0-1 0.00 0-0 0-0 0.00 1-0 1 0 1 0.5 0-0 0 0 0 0 0 0 0 0 0 0 0 0 0 0 0 0 0																		
Mitchell, Davion		-																
Michell, Davion 2018 2-0 37 18.5 3-8 37.5 0-3 0.00 0-2 0.00 0 1 1 0.5 5-0 2 0 0 2 6 3.0 Morroe, Lewis 2003 3-3 113 37.7 6-17 3.53 5-12 417 7-8 8.75 1 6 7 2.3 8-0 8 4 0 3 24 8.0 Morroe, Lewis 2003 3-3 113 37.7 6-17 3.53 5-12 417 7-8 8.75 1 6 7 2.3 8-0 8 4 0 3 24 8.0 Morroe, Lewis 1985-86-87-88 11-11 323 29.4 51-122 418 0-0 0.00 30-35 857 74 8.6 30-0 15 15 4 5 132 12.0 Morris, Chris 1985-86-87-88 11-11 375 34.1 63-125 5.04 4-11 3.04 26-32 813 7 74 6.7 29-2 16 20 14 10 156 14.2 Morris, Chris 2022 2-0 2 0.7 0-1 0.00 0-0 0.00 0-0 0.00 0-1 0 1 0.5 0-0 0 0 0 0 0 0 0 0 0 0 0 0 0 0 0 0 0																		
Monre, Lewis 2003 3-3 113 377 6-17 353 5-12 417 7-8 875 1 6 7 2.3 8-0 8 4 0 3 24 80																		
Moore, Chris 1985-86-87-88 11-11 323 29.4 51-122 418 0-0 0.00 30-35 857 94 86 30-0 15 15 4 5 132 12.0																		
Mors, Chris 1985-86-87-88 11-11 375 341 63-125 5.04 4-11 3.64 26-32 8.13																		
Murray, Desean 2018 2-2 55 27.5 4-15 26.7 1-6 1.67 2-4 1.500 6 4 10 5.0 7-1 2 3 0 2 11 5.5		1985-86-87-88	11-11	375			.504	4-11	.364			74 6.7	29-2			10		
N'diaye, Mamadou 1999-00 5-5 153 30.6 14-29 .483 0-0 .000 12-18 .667 5 9 .42 8.4 13-0 3 9 .11 4 .40 8.0 0 0 0 0 0 0 0 0 0 0 0 0 0 0 0 0 0	Moore, Chris	2022	2-0	2	0.7		.000	0-0	.000	0-0			0-0		0		0	0.0
Okeke, Chuma 2018-19 5-3 142 28.4 18-43 A19 8-22 36.4 10-14 71.4 10 28 38 7.6 10-0 11 6 7 9 54 10.8 Parker, Myles 2019 2-0 2 1.0 1-1 1.000 1-1 0.0 0	Murray, Desean	2018	2-2	55	27.5	4-15	.267	1-6	.167	2-4	.500	6 4 10 5.0	7-1	2 3	0	2	11	5.5
Parker, Myles 2019 2-0 2 1.0																		
Person, Adrian 1999 1-0 6 6.0 1-3 .333 1-2 .500 0-0 .000 2 2.0 2-0 0 0 0 3 3.0 Person, Chuck 1984-85-86 8-8 292 36.5 76-167 .455 10-14 .714 -7 2 9.0 24-1 8 15 2 9 162 20.3 Porter, Chris 1999 3-3 89 29.7 14-27 .519 2-3 .667 3-5 .600 26 8.7 9-1 3 9 0 6 33 11.0 Purify, Danjel 2019 5-1 89 17.8 10-26 .385 6-18 .333 3-4 .750 5 11 6 5.2 11-0 3 0 0 6 7.857 6 10 6 5.3 7.0 2 2 2																		
Person, Chuck 1984-85-86 8-8 292 36.5 76-167 .455 10-14 .714 72 9.0 .24-1 8 15 2 9 162 20.3																		
Pohlman, Scott 1999-00 5-3 128 25.6 20-45 .444 8-20 .400 10-12 .833 1 2 8 1.6 9-0 9 8 0 2 58 11.6																		
Porter, Chris 1999 3-3 89 29.7 14-27 .519 2-3 .667 3-5 .600 2 6 8.7 9-1 3 9 0 6 33 11.0 Purifoy, Danjel 2019 5-1 89 17.8 10-26 .385 6-18 .333 3-4 .750 5 11 16 3.2 11-0 3 0 0 3 29 5.8 Robinson, Brandon 2003 3-0 63 21.0 7-18 .389 0-1 .000 6-7 .857 6 10 16 3.2 6 2 2 0 5.5 146 29.2 25-59 .424 8-21 .381 2-5 .800 0 9 13 2.6 10-0 2 6 12.4 Sharp, Reggie 1999-00 5-0 3 1.5 0-0 .000 0-0 .000 0-0 .000 0-0 <td< td=""><td></td><td></td><td></td><td></td><td></td><td></td><td></td><td></td><td></td><td></td><td></td><td></td><td></td><td></td><td></td><td></td><td></td><td></td></td<>																		
Purifoy, Danjel 2019 5-1 89 17.8 10-26 .385 6-18 .333 3-4 .750 5 11 16 3.2 11-0 3 0 0 3 29 5.8																		
Robinson, Brandon 2003 3-0 63 21.0 7-18 .389 0-1 .000 6-7 .857 6 10 16 5.3 7-0 2 6 2 2 20 6.7 Robinson, Doc 1999-00 5-5 146 29.2 25-59 424 8-21 .381 2-5 800 0 9 13 2.6 10-0 21 9 0 2 62 12.4 Sharp, Reggie 1999-00 5-0 50 10.0 2-9 .222 0-3 .000 1-2 .500 1 3 6 1.2 4-0 7 4 0 1 5 1.0 Smith, Abe 1999 2-0 3 1,5 0-0 .000 0-0 .000 1 1.0 0-0 0 0 0 0 0 0 0 0 0 0 0 0 0 0 0																		
Robinson, Doc 1999-00 5-5 146 29.2 25-59 .424 8-21 .381 2-5 .800 0 9 13 2.6 10-0 21 9 0 2 62 12.4 Sharp, Reggie 1999-00 5-0 50 10.0 2-9 222 0-3 .000 1-2 .500 1 3 6 1.2 4-0 7 4 0 1 5 1.0 Smith, Abe 1999 2-0 3 1.5 0-0 .000 0-0 .000 1 1.0 0-0 0 0 0.00 1 1.0 0 0 1 0 <td></td>																		
Sharp, Reggie 1999-00 5-0 50 10.0 2-9 .222 0-3 .000 1-2 .500 1 3 6 1.2 4-0 7 4 0 1 5 1.0 Smith, Abe 1999 2-0 3 1.5 0-0 .000 0-0 .000 1 1.0 0-0 0 1 0																		
Smith, Bryant 1999 3-3 95 31.7 13-31 .419 2-7 .286 8-10 .800 -15 5.0 4-0 4 5 0 4 36 12.0 Smith, Jabari 2022 2-2 67 33.5 9-29 .310 5-15 .333 7-12 .583 8 21 29 14.5 7-0 8 6 3 0 30 15.0 Spencer, Horace 2018-19 7-3 112 16.0 8-23 .348 0-2 .000 8-15 .533 7 16 23 3.3 22-2 6 8 8 8 24 .34 Strickland, Vern 1984 1-0 21 21.0 5-10 .500 1-2 .500 10 .0 .0 .0 .0 .0 .0 .0 .0 .0 .0 .0 .0 .0		1999-00		50					.000		.500		4-0		0			
Smith, Jabari 2022 2-2 67 33.5 9-29 .310 5-15 .333 7-12 .583 8 21 29 14.5 7-0 8 6 3 0 30 15.0 Spencer, Horace 2018-19 7-3 112 16.0 8-23 .348 0-2 .000 8-15 .533 7 16 23 3.3 22-2 6 8 8 8 24 .34 Strickland, Vern 1984 1-0 21 21.0 5-10 .500 1-2 .500 1 1.0 3-0 1 1 0 2 11 1.0 Tollert, Jimbo 2000 1-0 0 0.00 0-0 .000 0-0 .000 0 0 0 0 0 0 0 0 0 0 0 0 0 0 0 0 0 0 0 <t< td=""><td>Smith, Abe</td><td>1999</td><td>2-0</td><td>3</td><td></td><td>0-0</td><td>.000</td><td>0-0</td><td>.000</td><td>0-0</td><td>.000</td><td> 1 1.0</td><td>0-0</td><td>0 1</td><td>0</td><td>0</td><td>0</td><td></td></t<>	Smith, Abe	1999	2-0	3		0-0	.000	0-0	.000	0-0	.000	1 1.0	0-0	0 1	0	0	0	
Spencer, Horace 2018-19 7-3 112 16.0 8-23 .348 0-2 .000 8-15 .533 7 16 23 3.3 22-2 6 8 8 24 3.4 Strickland, Vern 1984 1-0 21 210 5-10 .500 1-2 .500 1 1.0 3-0 1 1 0 2 11 11.0 Tolbert, Jimbo 2000 1-0 0 0.0 0-0 .000 0-0 .000 0-0 .000 0 <td></td>																		
Strickland, Vern 1984 1-0 21 21.0 5-10 .500 1-2 .500 1 1.0 3-0 1 1 0 2 11 11.0 Tolbert, Jimbo 2000 1-0 0 0.0 0-0 .000 0-0 .000 0-0 .000 0																		
Tolbert, Jimbo 2000 1-0 0 0.0 0-0 0.00 0-0 0.00 0-0 0.00 0 0 0																		
Tucker, Rodney 2003 1-0 2 2.0 0-0 .000 0-0 .000 0 <t< td=""><td></td><td></td><td></td><td></td><td></td><td></td><td></td><td></td><td></td><td></td><td></td><td></td><td></td><td></td><td></td><td></td><td></td><td></td></t<>																		
Turner, Greg 1984 1-1 32 32.0 4-9 .444 4-6 .667 3 3.0 2-0 1 3 1 0 12 12.0 Walker, John 1988 1-0 1 1.0 0-3 .000 0-0 .000 0-0 .000 0-0 .000 1 1.0 0-0 0 0 0 0 0 0 0 0 0 0 0 0 0 0 0 0 0																		
Walker, John 1988 1-0 1 1.0 0-3 .000 0-0 .000 0-0 .000 1 1.0 0-0 0																		
Watkins, Corey 1999 1-0 1 1.0 0-0 .000 0-0 .000 0-0 .000 0-0 .000 0-0 .000 0-0 .000 0-0 .000 0-0 .0 0-0																		
Watson, Nathan 2003 3-0 63 21.0 9-16 .563 7-13 .538 2-2 1.000 2 7 9 3.0 5-0 4 1 0 3 27 9.0 White, Gerald 1984-85-86-87 10-10 345 34.5 31-61 .508 4-13 .308 26-33 .788 -2 4 23-0 63 28 1 10 92 9.2 Wiley, Austin 2019 5-0 55 11.0 9-15 .600 0-0 .000 2-6 .333 4 7 11 2.2 8-0 0 3 5 0 20 4.0																		
White, Gerald 1984-85-86-87 10-10 345 34.5 31-61 .508 4-13 .308 26-33 .788 24 2.4 23-0 63 28 1 10 92 9.2 Wiley, Austin 2019 5-0 55 11.0 9-15 .600 0-0 .000 2-6 .333 4 7 11 2.2 8-0 0 3 5 0 20 4.0																		
Wiley, Austin 2019 5-0 55 11.0 9-15 .600 0-0 .000 2-6 .333 4 7 11 2.2 8-0 0 3 5 0 20 4.0																		

ALL-TIME NGAA TOURNAMENT GAME-BY-GAME

						AUBURN GA	(ME-B	/-GAME							
Opponent	Date	PTS	W/L	FG-FGA	Pct	3FG-FGA	Pct	FT-FTA	Pct	O-D-TOT	PF	Α	то	Blk	St
Richmond	3/15/84	71	Ĺ	29-60	.483			13-19	.684	34	21	14	15	4	5
Purdue	3/14/85	59	W	27-52	.519			5-9	.555	35	11	8	11	4	5
Kansas	3/16/85	66	W	26-49	.531			14-18	.778	33	14	9	11	3	1
North Carolina	3/22/85	56	L	25-59	.424			6-12	.500	33	18	9	5	2	4
Arizona	3/14/86	73	W	30-57	.526			13-17	.733	37	12	15	12	3	4
St. John's	3/16/86	81	W	35-66	.530			11-13	.846	38	11	16	15	1	7
UNLV	3/20/86	70	W	28-58	.483			14-18	.778	41	12	17	20	2	10
Louisville	3/22/86	76	L	33-62	.532			10-14	.714	27	21	20	10	2	6
San Diego	3/12/87	62	W	25-59	.424	1-9	.111	11-16	.688	42	14	12	9	4	5
Indiana	3/14/87	90	L	36-86	.419	6-14	.429	12-13	.923	34	25	15	11	1	6
Bradley	3/17/88	90	W	30-72	.417	7-18	.389	23-27	.852	44	17	23	12	4	9
Oklahoma	3/19/88	87	L	29-84	.345	8-24	.333	21-23	.913	57	24	18	25	4	5
Winthrop	3/11/99	80	W	28-74	.378	10-23	.435	14-22	.636	55	13	14	14	2	16
Oklahoma State	3/13/99	81	W	33-64	.516	5-17	.294	10-12	.833	35	17	12	9	1	6
Ohio State	3/18/99	64	L	23-59	.390	8-22	.364	10-15	.667	41	17	14	18	3	5
Creighton	3/16/00	72	W	25-50	.500	11-21	.524	11-16	.688	10-28-38	9	12	15	5	1
Iowa State	3/18/00	60	L	24-63	.381	6-24	.250	6-10	.600	12-19-31	21	11	11	2	3
Saint Joseph's	3/21/03	65	W (OT)	25-57	.439	7-18	.389	8-13	.615	14-24-38	16	11	15	5	4
Wake Forest	3/23/03	68	W	24-56	.429	4-19	.211	16-20	.800	12-21-33	18	11	14	6	9
Syracuse	3/28/03	78	L	27-63	.429	10-22	.455	14-17	.824	14-26-40	19	15	17	5	5
Col. of Charleston	3/16/18	62	W	21-59	.356	5-24	.208	15-32	.469	12-24-36	18	10	12	4	10
Clemson	3/18/18	53	L	17-66	.258	7-32	.219	12-15	.800	7-25-32	19	9	6	3	4
New Mexico State	3/21/19	78	W	26-57	.456	12-31	.387	14-21	.667	6-18-24	24	13	10	2	9
Kansas	3/23/19	89	W	32-61	.525	13-30	.433	12-15	.800	6-21-27	21	17	7	3	9
North Carolina	3/29/19	97	W	36-66	.545	17-37	.459	8-17	.471	10-26-36	17	21	11	6	8
Kentucky	3/31/19	77	W (OT)	26-65	.400	7-23	.304	18-24	.750	12-25-37	21	8	9	7	10
Virginia	4/06/19	62	L	21-55	.382	9-31	.290	11-14	.786	9-24-33	12	9	5	3	3
Jacksonville State	3/18/22	80	W	28-63	.444	9-24	.375	15-22	.682	19-31-50	17	23	11	10	2
Miami (Fla.)	3/20/22	61	L	21-69	.304	5-26	.192	14-19	.737	17-30-47	19	11	13	8	1

						ODDONENT C		W CALLE							
						OPPONENT O	AME-E	SY-GAME							
Opponent	Date	PTS	W/L	FG-FGA	Pct	3FG-FGA	Pct	FT-FTA	Pct	O-D-TOT	PF	Α	то	Blk	Stl
Richmond	3/15/84	72	Ĺ	29-55	.527			14-20	.700	31	18	15	13	2	9
Purdue	3/14/85	58	W	27-59	.457			4-9	.444	29	15	9	7	2	7
Kansas	3/16/85	64	W	30-64	.469			4-7	.571	30	18	9	5	0	7
North Carolina	3/22/85	62	L	25-49	.510			12-18	.667	32	12	16	8	3	2
Arizona	3/14/86	63	W	30-60	.500			3-7	.429	23	17	20	10	2	5
St. John's	3/16/86	65	W	29-59	.492			7-8	.875	22	16	15	16	1	9
UNLV	3/20/86	63	W	29-61	.475			5-10	.500	28	19	25	12	0	6
Louisville	3/22/86	84	L	34-63	.540			16-20	.800	37	15	20	12	2	5
San Diego	3/12/87	61	W	25-54	.463	4-14	.286	7-12	.583	30	15	15	10	3	7
Indiana	3/14/87	107	L	38-63	.603	7-13	.538	24-28	.857	45	14	24	18	2	<u>5</u> 7
Bradley	3/17/88	86	W	34-66	.515	8-17	.471	10-21	.476	39	23	25	15	2	7
Oklahoma	3/19/88	107	L	41-76	.539	9-17	.529	16-23	.696	39	23	31	13	4	16
Winthrop	3/11/99	41	W	14-55	.255	6-19	.316	7-16	.438	41	19	7	25	5	6
Oklahoma State	3/13/99	74	W	26-52	.500	8-20	.400	14-20	.700	28	17	18	16	2	5
Ohio State	3/18/99	72	L	27-62	.435	6-17	.353	12-23	.522	37	16	11	9	3	7
Creighton	3/16/00	69	W	27-65	.415	12-32	.375	3-7	.429	12-17-29	18	16	6	3	8
Iowa State	3/18/00	79	L	25-48	.521	4-13	.308	25-31	.806	7-31-38	15	16	11	3	5
Saint Joseph's	3/21/03	63	W (OT)	22-59	.373	6-24	.250	13-16	.813	15-21-36	19	11	12	4	8
Wake Forest	3/23/03	62	W	18-49	.367	8-23	.348	18-21	.857	12-23-35	23	5	18	7	7
Syracuse	3/28/03	79	L	29-66	.439	5-14	.357	16-21	.762	15-21-36	17	14	10	7	9
Col. of Charleston	3/16/18	58	W	23-51	.451	5-22	.227	7-14	.500	6-34-40	23	10	21	0	6
Clemson	3/18/18	84	L	29-61	.475	10-26	.385	16-23	.696	9-41-50	16	19	7	6	4
New Mexico State	3/21/19	77	W	25-51	.490	7-25	.280	20-27	.741	11-28-39	19	14	16	2	6
Kansas	3/23/19	75	W	27-59	.458	6-19	.316	15-18	.833	13-25-38	17	13	16	1	4
North Carolina	3/29/19	80	W	28-65	.431	7-28	.250	17-22	.773	14-26-40	16	16	14	2	7
Kentucky	3/31/19	71	W (OT)	27-61	.443	5-21	.238	12-21	.571	11-30-41	19	14	14	5	5
Virginia	4/06/19	63	L_	25-51	.490	7-19	.368	6-12	.500	5-26-31	12	15	8	9	1
Jacksonville State	3/18/22	61	W	19-61	.311	8-25	.320	15-18	.833	11-21-32	21	9	8	1	7
Miami (Fla.)	3/20/22	79	L	32-66	.485	3-15	.200	12-15	.800	6-33-39	11	19	4	6	10

TEAM GAME-BY-GAME

Opponent	PTS	FG-A	Pct.	3FG-A	Pct.	FT-A	Pct.	O-D-TOT	PF	A	ТО	STL	BLK
Auburn	70	24-71	.338	4-25	.160	18-29	.621	22-26-48	16	12	9	14	10
vs. George Mason	52	21-56	.375	7-20	.350	3-8	.375	10-27-37	23	9	19	3	4
Auburn	67	21-52	.404	5-25	.200	20-32	.625	15-26-41	22	12	20	11	7
vs. USF	59	22-62	.355	2-14	.143	13-25	.520	20-23-43	23	7	17	10	1
Auburn	89	34-73	.466	9-23	.391	12-20	.600	25-28-53	18	17	8	7	11
vs. Winthrop	65	22-61	.361	6-21	.286	15-23	.652	16-17-33	13	9	11	5	3
Auburn	72	25-56	.446	7-27	.259	15-20	.750	12-25-37	21	20	20	14	8
vs. Texas Southern	56	22-61	.361	1-11	.091	11-16	.688	14-20-34	17	8	20	14	3
Auburn	85	31-55	.564	8-17	.471	15-20	.750	8-25-33	19	18	14	8	5
vs. Bradley	64	24-56	.429	8-24	.333	8-13	.615	9-17-26	18	14	15	6	1
Auburn	43	13-50	.260	5-21	.238	12-18	.667	13-31-44	18	7	14	4	6
vs. Northwestern	42	14-56	.250	2-24	.083	12-16	.750	9-27-36	16	4	8	8	8
Auburn	65	24-59	.407	3-16	.188	14-22	.636	7-34-41	17	10	12	6	11
vs. Saint Louis	60	25-65	.385	6-21	.286	4-14	.286	11-31-42	20	13	12	5	2
Auburn	93	37-67	.552	10-22	.455	9-16	.563	13-26-39	17	14	8	10	8
vs. Colgate	66	25-57	.439	8-18	.444	8-19	.421	11-22-33	15	11	12	6	3
Auburn	73	24-63	.381	6-24	.250	19-24	.792	11-21-32	23	11	15	6	2
vs. Memphis	82	30-60	.500	4-11	.364	18-25	.720	14-29-43	23	14	19	9	2
Auburn	72	25-49	.510	3-12	.250	19-30	.633	7-19-26	17	12	11	9	11
vs. Georgia State	64	22-58	.379	5-17	.294	15-20	.750	15-20-35	25	11	16	4	2
Auburn	71	22-47	.468	8-23	.348	19-24	.792	10-22-32	25	15	23	7	4
at USC	74	24-52	.462	4-13	.308	22-27	.815	8-11-19	15	12	12	13	1
Auburn	84	33-59	.559	8-17	.471	10-16	.625	11-31-42	19	22	15	9	2
at Washington	61	21-57	.368	5-20	.250	14-18	.778	6-18-24	13	7	14	8	4
Auburn	61	21-55	.382	3-14	.214	16-24	.667	17-23-40	16	16	15	8	3
vs. Florida	58	19-47	.404	3-19	.158	17-19	.895	5-23-28	18	9	12	9	6
Auburn	64	24-69	.348	6-28	.214	10-16	.625	21-23-44	20	14	11	6	4
at Georgia	76	24-53	.453	6-15	.400	22-32	.688	11-28-39	19	11	11	10	3
Auburn	72	24-55	.436	7-21	.333	17-22	.773	7-25-32	20	13	8	8	7
vs. Arkansas	59	19-56	.339	2-16	.125	19-32	.594	17-28-45	21	9	14	4	5
Auburn	82	30-61	.492	4-14	.286	18-22	.818	12-26-38	17	19	10	8	1
at Ole Miss	73	24-55	.436	9-25	.360	16-18	.889	6-22-28	17	14	11	6	8
Auburn	69	24-55	.436	11-25	.440	10-13	.769	10-22-32	22	11	20	10	1
vs. Mississippi State	63	21-56	.375	0-18	.000	21-28	.750	15-23-38	14	7	16	9	4
Auburn	67	26-59	.441	8-24	.333	7-11	.636	11-30-41	16	11	10	8	7
at LSU	49	17-58	.293	4-20	.200	11-17	.647	14-24-38	13	7	11	5	5
Auburn	81	30-60	.500	3-17	.176	18-25	.720	10-25-35	16	20	9	8	4
at South Carolina	66	20-56	.357	7-28	.250	19-24	.792	12-23-35	23	8	14	6	2
Auburn	63	21-49	.429	3-16	.188	18-24	.750	7-21-28	18	14	13	3	10
vs. Texas A&M	79	26-55	.473	7-19	.368	20-24	.833	9-24-33	18	11	9	8	1
Auburn	77	29-59	.492	6-19	.316	13-18	.722	9-22-31	21	15	13	7	3
at West Virginia	80	25-54	.463	9-20	.450	21-25	.840	8-22-30	13	16	12	9	2
Auburn	94	36-64	.563	9-25	.360	13-21	.619	13-24-37	16	22	5	8	3
vs. Georgia	73	23-53	.434	14-34	.412	13-19	.684	11-17-28	20	14	13	4	0
Auburn	43	13-55	.23.6	3-27	.111	14-19	.737	8-34-42	18	5	12	9	4
at Tennessee	46	17-63	.270	2-21	.095	10-17	.588	15-32-47	14	11	9	5	3
Auburn	78	30-64	.469	9-24	.375	9-14	.643	11-23-34	27	16	10	10	5.
at Texas A&M	83	23-54	.426	6-18	.333	31-39	.795	13-25-38	17	12	12	5	4
Auburn	69	20-62	.323	7-24	.292	22-26	.846	16-20-36	20	11	11	9	2
vs. Alabama	77	29-49	.592	6-21	.286	13-23	.565	6-28-34	16	14	14	7	5
Auburn	89	32-66	.485	9-18	.500	16-20	.800	16-32-48	19	21	15	9	5
vs. Missouri	56	18-57	.316	5-22	.227	15-18	.833	7-19-26	16	10	16	6	4
Auburn	65	27-62	.435	6-19	.316	5-10	.500	10-25-35	18	13	9	6	2
at Vanderbilt	67	20-56	.357	7-18	.389	20-27	.741	13-28-41	11	14	10	6	6
Auburn	78	25-52	.481	6-17	.353	22-24	.917	7-21-28	20	15	12	4	10
vs. Ole Miss	74	24-58	.414	6-18	.333	20-32	.625	17-21-38	20	9	12	9	1
Auburn	54	19-56	.339	7-21	.333	9-14	.643	10-13-23	17	4	13	5	1
at Kentucky	86	32-57	.561	8-13	.615	14-15	.933	12-29-41	17	16	12	10	1
Auburn	85	29-63	.460	12-20	.600	15-24	.625	13-26-39	29	13	18	7	0
at Alabama	90	29-66	.439	8-31	.258	24-31	.774	13-25-38	20	16	14	10	5
Auburn	79	28-57	.491	8-22	.364	15-20	.750	7-22-29	16	18	6	6	5
vs. Tennessee	70	25-53	.472	8-17	.471	12-19	.632	10-25-35	20	16	11	3	3
Auburn	73	25-51	.490	5-16	.313	18-27	.667	6-13-19	18	13	10	12	2
vs. Arkansas	76	28-50	.560	3-11	.273	17-23	.739	13-24-37	19	15	19	8	2

TEAM GAME-BY-GAME | SPECIALTY STATISTICS

Opponent	P.O.T.	PAINT	2ND CH PTS	FTBRK	BENCH	DUNKS	TIME LEADING	TIME TRAILING	TIME TIED
Auburn	25	32	25	5	25	1	38:50	1:10	0
vs. George Mason	9	28	10	4	21	3	1:10	38:50	0
Auburn	16	30	15	6	34	3	14:20	23:57	0
vs. USF	16	36	19	16	18	4	23:57	14:20	0
Auburn	12	50	19	17	39	3	39:14	00:26	0
vs. Winthrop	13	32	17	3	35	0	00:26	39:14	0
Auburn	17	36	4	28	26	5	36:28	0:53	3
vs. Texas Southern	25	36	16	7	16	2	0:53	36:28	3
Auburn	17	46	13	7	41	4	39:30	0:00	1
vs. Bradley	12	26	12	13	12	0	0:00	39:30	1
Auburn	9	14	10	4	23	2	26:51	7:15	4
vs. Northwestern	9	18	11	4	13	1	7:15	26:51	4
Auburn	8	36	10	10	18	2	23:43	7:23	11
vs. Saint Louis	12	32	8	11	14	2	7:23	23:43	11
Auburn	17	48	24	18	44	8	37:28	1:05	1
vs. Colgate	6	32	17	3	9	0	1:05	37:28	1
Auburn	11	24	9	18	26	3	5:49	33:05	2
vs. Memphis	19	50	11	19	19	4	33:05	5:49	2
Auburn	18	44	11	7	18	3	25:14	8:49	5
vs. Georgia State	15	28	15	8	20	1	8:49	25:14	5
Auburn	18	24	16	13	34	1	9:04	27:44	6
at USC	23	34	9	14	13	3	27:44	9:04	6
Auburn	16	48	15	12	22	7	38:43	0:00	1
at Washington	15	28	3	4	21	1	0:00	38:43	1
Auburn	13	30	12	6	12	4	20:47	12:30	10
vs. Florida	16	28	8	4	27	5	12:30	20:47	10
Auburn	11	28	19	4	18	2	00:14	38:28	1
at Georgia	10	36	17	10	18	6	38:28	00:14	1
Auburn	25	32	11	5	27	3	39:46	0:00	0
vs. Arkansas	6	32	8	5	8	5	0:00	39:46	Ö
Auburn	13	46	<u></u>	<u>J</u> 	25	5	23:00	13:54	4
at Ole Miss	9	26	10	11	27	4	13:54	23:00	4
Auburn	14	24	9	11	12	2	37:55	00:56	0
vs. Mississippi State	17	40	17	3	11	4	00:56	37:55	0
Auburn	15	32	7	<u>5</u>	22	3	39:47	0:00	0
at LSU	2	20	9	3	17	0	0:00	39:47	0
Auburn	22	46	12	<u>3</u> 27	14	8	38:40	0:00	1
at South Carolina	5	20	7	9	10	1	0:00	38:40	1
Auburn	6	34	6	9	9	2	9:33	29:42	2
vs. Texas A&M	16	34	8	5	13	1	29:42	9:33	2
Auburn	13	42	10	13	22	2	0:00	38:52	0
				13 9					
at West Virginia	17 20	24 48	11 12		17 31	<u> </u>	38:52	0:00	0
Auburn				6		=	37:33	1:07	2
vs. Georgia	10	18	8	9	39	0	1:07	37:33	2
Auburn	8	20	2	13	10	0	10:17	27:14	2
at Tennessee	6	20	10	0	10	0	27:14	10:17	2
Auburn	12	38	12	8	10	4	22:38	13:26	7
at Texas A&M	6	32	13	<u> </u>	22	0	13:26	22:38	7
Auburn	17	20	8	7	14	4	24:55	10:11	7
vs. Alabama	9	44	7	14	25	7	10:11	24:55	7
Auburn	23	42	17	8	33	6	38:21	0:00	0
vs. Missouri	21	24	8	5	21	1	0:00	38:21	0
Auburn	11	40	13	8	18	0	12:42	21:14	12
at Vanderbilt	10	22	9	4	13	0	21:14	12:42	12
Auburn	14	32	7	16	8	6	30:23	5:49	6
vs. Ole Miss	10	34	16	10	20	3	5:49	30:23	6
Auburn	16	22	7	17	13	0	2:49	36:43	0
at Kentucky	23	36	14	27	5	0	36:43	2:49	0
Auburn	13	22	17	10	34	2	36:53	5:30	3
at Alabama	18	42	14	16	29	2	5:30	36:53	3
Auburn	21	34	5	15	7	0	20:17	14:34	7
	4	28	13	0	26	Ō	14:34	20:17	7
vs. Tennessee									
vs. Iennessee Auburn	19	40	6	12	28	1	00:42	36:36	1

G | 6-0 | 185 | Jr.
Atlanta, Ga.
(Hargrave Military Academy (Va.))



CAREER HONORS

- 2022-23 Preseason All-SEC Second Team
- 2020-21 SEC All-Freshman Team
- SEC Freshman of the Week (Jan. 18, 2021)

SOPHOMORE (2021-22)

Played in all 34 games of the season with 31 starts ... Averaged 12.3 points per game, which was second most on the team ... Led the Tigers in steals (64) ... Ranked eighth in the SEC in steals (1.88) and 18th in scoring (12.3) ... Scored in double figures on 24 occasions ... Had a nine-game doubledigit scoring streak from Jan. 8 to Feb. 5 ... Scored Auburn's last five points including the go-ahead bucket in a 55-54 road win at Missouri (1/25/22) ... Made his first career start and registered a career-high 27 points versus No. 21 UConn at the Battle 4 Atlantis (11/24/21) ... Emotional leader of team ... Notched a team-high 20 points at Georgia to mark his third 20-point game of season (2/5/22) ... Knocked down 18 points on 7-of-13 shooting from the field at Tennessee (2/26/22) ... Tallied 12 of his 14 points in overtime to spark the Tigers to a big road win at Mississippi State to clinch the SEC regular-season championship title (3/2/22) ... His 12 points in overtime was the most by a Tiger since Jared Harper's 12 versus Kentucky in the 2019 NCAA Elite Eight ... Registered 10 points, a careerhigh seven assists and five rebounds in the team's NCAA Tournament first-round win over Jacksonville State (3/18/22).

CAREER SUPERLATIVES

Points: 27 vs. UConn (11/24/21)

Field Goals Made: 9 at Tennessee (2/10/21), vs. Auburn (1/13/21)

Field Goals Attempted: 22 at Georgia (2/5/22)

3-Point Field Goals Made: 4 (five times)

3-Point Field Goals Attempted: 9 vs. George Mason (11/7/22)

Free Throws Made: 11 vs. UConn (11/24/21) Free Throws Attempted: 16 vs. UConn (11/24/21)

Rebounds: 8 at Alabama (1/11/22) Assists: 7 vs. Jacksonville State (3/18/22)

Blocks: 2 vs. Auburn (1/13/21)

Steals: 5 vs. UConn (11/24/21), vs. Syracuse (11/26/21)

Minutes Played: 37 vs. UConn (11/24/21)

Double-Figure Games: 50 20-Point Games: 9

10-Rebound Games: None

5-Steal Games: 2

Double-Doubles: None

Dunks: 6

PERSONAL

Son of Jada Johnson ... Born on May 25, 2001 ... Goes by the nickname, K.D., which is short for Kadarius ... Enrolled in the College of Liberal Arts.

Орр.	GS	Min.	FG-A	3FG-A	FT-A	O-D-T	PF	Α	ТО	STL	BLK	PTS
George Mason		22	4-13	2-9	2-4	0-3-3	3	3	2	4	0	12
USF		19	0-4	0-2	0-0	1-0-1	4	0	2	- 1	0	0
Winthrop		19	2-6	1-3	1-1	1-3-4	2	3	- 1	0	0	6
Texas Southern	1	22	4-8	2-5	6-7	1-1-2	3	- 1	3	- 1	0	16
vs. Bradley		19	5-8	1-2	2-3	0-2-2	2	0	2	- 1	0	13
vs. Northweste	rn	25	2-8	1-5	7-7	0-1-1	3	- 1	- 1	- 1	0	12
Saint Louis		24	3-7	0-2	3-4	0-1-1	- 1	2	- 1	0	0	9
Colgate		18	5-9	4-5	2-2	0-0-0	- 1	2	0	0	0	16
vs. Memphis		25	5-15	1-7	3-4	1-1-2	2	0	3	2	0	14
Georgia State		DNP										
at USC		26	0-5	0-3	6-7	0-3-3	4	4	6	- 1	- 1	6
at Washington		14	2-4	1-1	0-0	0-1-1	3	- 1	0	2	0	5
Florida		23	2-8	0-3	4-7	0-1-1	2	3	- 1	0	0	8
at Georgia		18	1-5	1-2	0-0	1-1-2	2	1	- 1	- 1	0	3
Arkansas		20	2-10	0-4	0-0	1-1-2	- 1	- 1	0	- 1	0	4
at Ole Miss		20	2-5	0-1	0-2	0-1-1	2	- 1	0	1	0	4
Miss. State		17	2-5	1-2	0-0	0-0-0	- 1	0	- 1	- 1	0	5
at LSU		22	2-7	2-4	2-2	0-1-1	- 1	- 1	0	2	0	8
at S. Carolina		17	1-4	0-1	0-0	0-1-1	4	0	0	0	0	2
Texas A&M		18	2-6	0-2	1-1	2-1-3	3	- 1	3	0	0	5
at West Va.		24	4-9	1-5	1-3	1-2-3	3	- 1	2	3	0	10
Georgia		25	4-7	1-3	4-5	0-1-1	2	- 1	- 1	2	0	13
at Tennessee		23	2-6	0-3	6-8	0-2-2	2	0	2	0	0	10
at Texas A&M		18	2-5	1-2	0-0	1-2-3	3	2	- 1	0	0	5
Alabama		26	3-9	0-3	6-6	2-5-7	2	3	0	2	0	12
Missouri		20	5-9	4-6	1-4	1-3-4	3	0	2	3	0	15
at Vanderbilt		23	2-5	1-3	1-4	0-1-1	3	2	0	- 1	0	6
Ole Miss		19	1-4	1-2	1-2	0-1-1	0	0	4	0	0	4
at Kentucky		21	3-5	1-1	0-1	0-1-1	2	- 1	4	1	0	7
at Alabama		36	5-13	4-5	7-12	1-2-3	- 1	3	2	2	0	21
Tennessee		15	1-3	1-3	0-0	0-1-1	2	0	0	0	0	3
vs. Arkansas		29	7-10	1-2	5-6	1-1-2	2	3	2	2	0	20

				Field G	oals	3-Poi	nt	F-Thro	ws		Rebo	unds							Sco	ring
SEASON	TEAM	GP-GS	MIN/AVG	FG-FGA	FG%	3FG-3FGA	3FG%	FT-FTA	FT%	OFF	DEF	тот	AVG	PF-FO	Α	то	BLK	STL	PTS	AVG
2020-21	UGa	16-0	362/22.6	68-161	.422	24-62	.387	56-91	.615	11	33	44	2.8	45-0	19	34	3	29	216	13.5
2021-22	AUB	34-31	941/27.7	133-345	.386	45-155	.290	106-147	.721	19	78	97	2.9	87-0	53	62	2	64	417	12.3
2022-23	AUB	31-0	677/21.8	85-222	.383	33-101	.327	71-102	.696	15	45	60	1.9	69-0	41	47	1	35	274	8.8
TOTAL FO	R AUB	65-31	1618/24.9	218-567	.384	78-256	.305	177-249	.711	34	123	157	2.4	156-0	94	109	3	99	691	10.6
тот	4L	81-31	1979/24.4	286-728	.393	102-318	.321	233-340	.685	45	156	201	2.5	201-0	113	143	6	128	907	11.2

1

WENDELL GREEN JR.

G | 5-11 | 175 | Jr. Detroit, Mich. (La Lumiere School (Ind.))



CAREER HONORS

- · 2022-23 All-SEC Second Team
- · 2022-23 Preseason All-SEC Second Team
- 2022-23 Preaseason Bob Cousy Award Watch List
- 2021-22 Bob Cousy Point Guard of the Year Award Candidate
- SEC Player of the Week (Feb. 7, 2022)
- 2020-21 All-Ohio Valley Conference First Team
- 2020-21 OVC All-Newcomer Team
- · 2020-21 OVC All-Tournament Team
- Five-Time OVC Freshman of the Week

SOPHOMORE (2021-22)

Played in all 34 games of the season with five starts ... Team's third-leading scorer averaging 12.0 points per game ... Dished out a team-leading 172 assists, the eighth most in a single season in program history ... Ranked No. 35 nationally and No. 3 in the SEC in assists per game (5.1) ... Also ranked in the Top 50 with a 2.26 assist-to-turnover ratio ... Was third on the team in rebounding with 3.7 per contest, while being the shortest player on team ... In SEC play, led Auburn in assists (5.4 apg) and was second in scoring (12.7 ppg) ... Averaged 12.9 ppg while coming off the bench during an 18-game stretch from Nov. 24-Feb. 1 ... Turned in 23 doubledigit efforts including two double-doubles ... Made a season-high 11 assists to along with 12 points against Georgia (1/19/22) ... Ranked second in the conference in assists (5.4), third in assist-to-turnover ratio (2.3) and fourth in free-throw percentage (.860) in conference only games ... His 98 assists in SEC play was the most by an AU player in league play over the last 22 years ... Had a 17-consecutive game streak with a 3-pointer during the season ... Registered 23 points, eight rebounds, six assists including 13 points and five boards in the second half against Alabama (2/3/22) ... Named SEC Player of the Week (2/7/22) ... Hit the game-winning layup with three seconds left in the Tigers' 74-72 road win at Georgia (2/5/22) ... Had one of his most complete games of season with 12 points, nine assists, seven rebounds and two steals in 31 minutes off the bench versus Vanderbilt (2/16/22) ... Ranked first nationally in assists off the bench with 155 and seventh in points off the bench with 335 ... In the last 22 years of Auburn Basketball, he had more bench points than any other player, passing Chuma Okeke, (255 pts, 2017-18) ... Hit 76 of his 90 free-throw attempts (.844) - the 11th-best percentage in a single season in program history ... Had three-or-more assists in 33-of-34 games ... AD Honor Roll student.

PERSONAL

Son of Wendell Green Sr. and Rhonda Dalton-Green ... Born on August 7, 2002 ... Enrolled in the College of Liberal Arts.

CAREER SUPERLATIVES

Points: 30 at Austin Peay (1/2/21)

Field Goals Made: 12 vs. Morehead State (3/5/21)

Field Goals Attempted: 22 at Eastern Illinois (1/16/21)

3-Point FG Made: 5 vs. Texas A&M (3/11/12), at Austin Peay (1/2/21)

3-Point FG Attempted: 10 at Alabama (1/11/12), at Jacksonville St. (2/2/21)

Free Throws Made: 12 vs. Tennessee State (2/27/21)

Free Throws Attempted: 15 vs. Georgia State (12/14/22)

Rebounds: 10 vs. Northwestern (11/23/22), vs. Murray State (12/22/21)

Assists: 15 vs. Tennessee Tech (1/9/21)

Blocks: 1 (four times)

Steals: 6 at Austin Peay (1/2/21)

Minutes Played: 39 at Austin Peay (1/2/21)

Double-Figure Games: 65 20-Point Games: 19

10-Rebound Games: 2 10-Assist Games: 3 Double-Doubles: 4

Орр.	GS	Min.	FG-A	3FG-A	FT-A	O-D-T	PF	Α	TO	STL E	BLK	PTS
George Mason	*	26	5-14	1-4	5-6	0-4-4	2	4	3	- 1	0	16
USF	*	23	5-11	1-5	9-11	1-3-4	2	4	3	1	0	20
Winthrop	*	22	6-10	4-6	0-0	0-4-4	0	5	0	0	0	16
Texas Southern	*	19	2-6	0-2	0-0	0-3-3	3	3	5	0	0	4
vs. Bradley	*	24	5-10	2-4	2-3	0-3-3	- 1	6	4	3	0	14
vs. Northwester		30	1-9	0-3		0-10-10	2	3	4	1	0	2
Saint Louis	*	33	7-14	2-6	6-8	0-4-4	2	- 1	3	1	0	22
Colgate	*	21	5-8	2-4	1-1	1-1-2	3	4	2	1	- 1	13
vs. Memphis	*	32	3-9	0-4	8-9	0-2-2	5	5	4	1	0	14
Georgia State	*	27	3-9	0-2	11-15	0-3-3	1	3	2	2	0	17
at USC	*	12	0-4	0-2	2-2	0-2-2	1	2	3	1	0	2
at Washington	*	21	2-9	1-5	6-7	0-3-3	2	4	5	1	0	11
Florida	*	27	3-8	2-4	6-8	2-3-5	2	2	3	- 1	0	14
at Georgia	*	25	2-12	0-6	3-3	1-2-3	1	3	4	3	0	7
Arkansas	*	28	5-8	2-4	7-9	0-3-3	- 1	5	3	3	0	19
at Ole Miss	*	32	5-15	2-5	11-11	2-3-5	0	7	2	3	0	23
Miss. State	*	31	4-11	2-6	7-7	0-0-0	3	3	3	4	0	17
at LSU	*	29	5-14	1-6	3-3	0-4-4	0	4	0	2	0	14
at S. Carolina	*	31	5-11	1-4	5-7	0-2-2	- 1	12	4	2	0	16
Texas A&M	*	33	4-10	1-4	7-9	0-1-1	4	5	4	2	0	16
at West Va.	*	29	2-10	1-5	4-4	0-2-2	2	5	4	- 1	0	9
Georgia	*	25	6-11	3-5	3-4	0-2-2	2	6	2	2	0	18
at Tennessee	*	33	2-10	2-9	3-5	0-7-7	- 1	3	3	4	0	9
at Texas A&M	*	32	8-18	1-5	3-6	1-3-4	3	6	2	1	0	20
Alabama	*	32	7-19	4-9	6-8	2-1-3	- 1	2	2	2	0	24
Missouri	*	24	0-4	0-1	5-5	0-4-4	3	9	0	1	0	5
at Vanderbilt	*	30	2-14	0-3	1-2	1-7-8	2	- 1	2	3	0	5
Ole Miss	*	33	6-12	0-1	11-12	0-2-2	3	4	2	2	0	23
at Kentucky	*	27	3-12	1-4	2-2	0-2-2	3	2	2	- 1	0	9
at Alabama	*	30	2-10	1-2	4-4	0-4-4	3	2	2	1	0	9
Tennessee	*	33	8-14	2-4	6-6	1-0-1	2	4	2	2	0	24
vs. Arkansas	*	33	2-8	2-5	5-5	0-0-0	2	4	3	2	0	11

				Field Go	oals	3-Poi	nt	F-Thro	WS		Rebo	unds							Sco	ing
SEASON	TEAM	GP-GS	MIN/AVG	FG-FGA	FG%	3FG-3FGA	3FG%	FT-FTA	FT%	OFF	DEF	TOT	AVG	PF-FO	Α	то	BLK	STL	PTS	AVG
2020-21	EKU	29-25	882/30.4	158-399	.396	48-132	.364	93-121	.769	18	81	99	3.4	57-0	146	80	3	47	457	15.8
2021-22	AUB	34-5	906/26.6	136-373	.365	59-186	.317	76-90	.844	19	108	127	3.7	69-1	172	76	0	50	407	12.0
2022-23	AUB	32-32	900/28.1	125-344	.363	41-139	.295	152-182	.835	12	94	106	3.3	63-1	133	87	1	55	443	13.8
TOTAL FO	R AUB	66-37	1806/27.4	261-717	.364	100-325	.308	228-272	.838	31	202	233	3.5	132-2	305	163	1	105	850	12.9
TOTA	AL	95-62	2688/28.3	419-1116	.375	148-457	.324	321-393	.817	49	283	332	3.5	189-2	451	243	4	152	1307	13.8

2

JAYLIN WILLIAMS

F | 6-8 | 230 | Sr. Nahunta, Ga. (Brantley County HS)



CAREER HONORS

- 2022-23 SEC Community Service Team
- Two-Time SEC Academic Honor Roll (2020-21 and 2021-22)

JUNIOR (2021-22)

One of the team's top reserves seeing action in 31 games of the season averaging 5.6 points, 2.7 rebounds and 0.5 blocks per game ... Connected on 27-of-33 free-throw attempts (.818) ... Had six double-digit scoring efforts including a season-high 14 points against Florida (1/8/22) ... Snagged nine points and seven boards in a win over Syracuse in the Battle 4 Atlantis (11/26/21) ... Tallied 4.4 points and 2.6 rebounds per game in SEC play ... Turned in 13 points and five rebounds in 16 minutes of play in the team's first meeting with Georgia (1/19/22) ... Tied his career high with 11 rebounds in just 16 minutes versus Texas A&M (2/12/22) ... Netted eight points in just 12 minutes off the bench against Vanderbilt (2/16/22) ... Scored eight points including two 3-pointers before suffering a mouth injury early in the second half versus Jacksonville State in the NCAA First Round (3/18/22) ... Recorded a team-high 12 points on 5-of-8 shooting from the field before fouling out against Miami (Fla.) in the NCAA Second Round (3/20/22) ... Named to the SEC Academic Honor Roll.

PERSONAL

Son of Shantel Williams \dots Is an only child \dots Enrolled in the College of Education.

CAREER SUPERLATIVES

Points: 24 at Ole Miss (1/6/21)

Field Goals Made: 9 vs. Georgia (2/2/21)

Field Goals Attempted: 15 vs. Mississippi State (1/14/23)

3-Point Field Goals Made: 6 at Ole Miss (1/6/21)

3-Point Field Goals Attempted: 10 at Ole Miss (1/6/21)

Free Throws Made: 8 vs. Tennessee (2/27/21)

Free Throws Attempted: 10 vs. Tennessee (2/27/21)

Rebounds: 11 vs. Texas A&M (2/12/22), vs. Saint Joseph's (11/26/20)

Assists: 8 vs. Memphis (12/12/20) Blocks: 5 at Georgia (1/13/21)

Steals: $4 \, vs. \, Texas \, Southern \, (11/18/22)$

Minutes Played: 37 vs. Saint Joseph's (11/26/20)

Double-Figure Games: 40

20-Point Games: 4

10-Rebound Games: 3

Double-Doubles: 1

Dunks: 44


Орр.	GS	Min.	FG-A	3FG-A	FT-A	O-D-T	PF	Α	ТО	STL I	BLK	PTS
George Mason	*	23	2-5	0-2	3-4	2-4-6	- 1	- 1	- 1	3	0	7
USF	*	27	1-5	0-4	1-2	2-6-8	4	3	- 1	1	- 1	3
Winthrop	*	23	2-7	0-1	0-0	2-1-3	2	3	- 1	0	2	4
Texas Southern	ነ *	25	4-8	2-5	4-6	3-5-8	1	4	2	4	2	14
vs. Bradley	*	18	4-6	2-3	1-2	1-3-4	3	3	- 1	0	0	11
vs. Northweste	rn *	28	4-10	3-6	0-0	1-3-4	0	0	- 1	- 1	2	11
Saint Louis	*	32	4-9	0-1	1-3	2-5-7	3	2	2	3	- 1	9
Colgate		DNP										
vs. Memphis	*	20	2-6	1-1	0-0	1-4-5	3	2	- 1	1	0	5
Georgia State	*	27	8-11	2-3	2-2	0-8-8	0	- 1	0	1	3	20
at USC	*	27	3-5	1-2	1-2	1-0-1	3	- 1	- 1	0	0	8
at Washington		30	6-10	2-3	4-5	2-6-8	3	- 1	- 1	1	0	18
Florida	*	30	5-11	1-3	2-2	0-2-2	2	- 1	4	1	0	13
at Georgia	*	30	1-9	1-5	2-2	2-5-7	2	4	0	0	- 1	5
Arkansas	*	20	2-4	1-2	4-4	1-0-1	3	2	0	0	- 1	9
at Ole Miss	*	30	5-8	0-2	2-3	1-2-3	3	5	3	2	0	12
Miss. State	*	30	8-15	5-7	0-0	3-4-7	5	2	- 1	1	0	21
at LSU	*	32	6-13	1-4	1-1	3-4-7	2	2	2	0	3	14
at S. Carolina	*	30	5-11	0-2	2-3	4-2-6	3	- 1	- 1	1	0	12
Texas A&M	*	27	3-5	0-2	2-3	1-2-3	2	7	0	0	- 1	8
at West Va.	*	32	7-11	1-3	3-4	1-4-5	2	- 1	- 1	1	- 1	18
Georgia	*	25	2-6	0-1	0-0	2-3-5	2	4	0	0	- 1	4
at Tennessee	*	32	1-10	0-4	2-2	1-8-9	3	- 1	- 1	1	- 1	4
at Texas A&M	*	31	4-8	3-5	1-2	0-4-4	3	4	- 1	3	2	12
Alabama	*	28	5-8	3-6	3-4	0-0-0	4	0	- 1	2	0	16
Missouri	*	25	3-8	0-2	3-3	2-5-7	2	3	2	- 1	0	9
at Vanderbilt	*	30	8-12	1-3	0-0	0-6-6	- 1	2	0	0	- 1	17
Ole Miss	*	33	4-7	2-5	2-2	0-1-1	3	- 1	2	1	0	12
at Kentucky	*	29	5-14	3-7	0-0	2-2-4	0	0	- 1	1	- 1	13
at Alabama	*	27	6-11	2-5	1-2	0-2-2	5	1	4	2	0	15
Tennessee	*	31	5-10	1-5	2-2	0-8-8	2	7	0	1	1	13
vs. Arkansas	*	29	1-6	0-2	4-4	0-1-1	0	1	1	2	0	6

				Field G	oals	3-Poi	nt	F-Thro	ows		Rebo	unds							Sco	ring
SEASON	TEAM	GP-GS	MIN/AVG	FG-FGA	FG%	3FG-3FGA	3FG%	FT-FTA	FT%	OFF	DEF	TOT	AVG	PF-FO	Α	то	BLK	STL	PTS	AVG
2019-20	AUB	14-0	100/7.1	15-28	.536	1-9	.111	3-3	1.000	8	17	25	1.8	12-0	6	6	5	6	34	2.4
2020-21	AUB	27-27	713/26.4	116-224	.518	32-94	.340	31-49	.633	36	91	127	4.7	66-0	54	49	39	18	295	10.9
2021-22	AUB	33-0	462/14.0	72-151	.477	15-51	.294	27-33	.818	33	55	88	2.7	57-1	27	30	16	8	186	5.6
2022-23	AUB	31-31	870/28.1	126-269	.468	38-106	.358	53-69	.768	40	110	150	4.8	72-2	70	37	25	35	343	11.1
тот	AL	105-58	2145/20.4	329-672	.490	86-260	.331	114-154	.740	117	273	390	3.7	207-3	157	122	85	67	858	8.2

Ŋ

TRE DONALDSON

G | 6-2 | 190 | Fr. Tallahassee, Fla. (Florida State University School)



"Tre is like having another coach on the floor. He has a very high basketball IQ and is a great communicator. He brings a football toughness and mentality to the game and is a great leader." – Head Coach Bruce Pearl

HIGH SCHOOL

One of the top two-sport athletes in the Class of 2022 ... Played quarterback and defensive back for Florida State University High School in Tallahassee, Fla. ... Coached by former Heisman Trophy winner Charlie Ward ... The No. 20-ranked safety and No. 33 overall football prospect in the state of Florida ... Completed 68 percent of his passes for 1,765 yards with 15 touchdowns ... Earned Tallahassee Democrat Big Bend Offensive Player of the Year honors following the 2020 football season ... On the hardwood, averaged 11.1 points, 3.9 rebounds and 3.6 assists and led his team to a 19-2 overall record during his junior campaign ... A four-star recruit by 247 Sports and ESPN ... The No. 133 overall prospect in the nation in the 247 Sports Composite Rankings and No. 18 point guard in the country ... Named the 2022 Florida Dairy Farmers Association Player of the Year after leading the Seminoles to a state championship title as a senior ... Honored on the Class 3A All-State First Team ... Averaged 16.4 points, 5.3 rebounds, 3.7 assists and 2.4 steals per game.

CAREER SUPERLATIVES

Points: 12 at USC (12/18/22)

Field Goals Made: 4 at USC (12/18/22)

Field Goals Attempted: 8 at USC (12/18/22)

3-Point Field Goals Made: 2 at USC (12/18/22) 3-Point Field Goals Attempted: 4 at USC (12/18/22)

Free Throws Made: 2 vs. Texas A&M (1/25/23), at USC (12/18/22)

Free Throws Attempted: 3 at USC (12/18/22)

Rebounds: 5 vs. Winthrop (11/15/22)

Assists: 7 at Washington (12/21/22)

Blocks: None

Steals: 4 at USC (12/18/22)

Minutes Played: 18 at Washington (12/21/22), vs. Georgia State (12/14/22)

Double-Figure Games: 1 20-Point Games: None 10-Rebound Games: None Double-Doubles: None

Double-Do

PERSONAL

Son of Rhodney Donaldson and Stacie Symonds ... Goes by the nickname, Tre, which is short for Rhodney Donaldson III ... Has five sisters: McKenzie Woodard, Preslee Donaldson, Jordan Rosier, Chelsey Rosier and Taylor Rosier ... His father played basketball at Troy University from 1993–97 and ranks 11th all-time in career scoring (1,363 points) for the Trojans ... His uncle, Duke Donaldson, played football at Auburn from 1984–87 and led the team in receptions his senior year ... Enjoys working out and hanging out with his teammates and friends ... Enrolled in the Harbert College of Rusiness

Орр.	GS	Min.	FG-A	3FG-A	FT-A	O-D-T	PF	Α	ТО	STL I	BLK	PTS
George Mason		13	0-4	0-2	1-2	0-3-3	- 1	- 1	0	0	0	1
USF		10	2-3	0-1	0-0	0-2-2	- 1	2	0	- 1	0	4
Winthrop		12	2-4	0-0	1-2	0-5-5	- 1	- 1	- 1	2	0	5
Texas Southern	1	- 11	0-3	0-2	0-0	1-0-1	- 1	2	2	1	0	0
vs. Bradley		5	0-0	0-0	0-0	0-0-0	2	0	- 1	0	0	0
vs. Northweste	rn	3	0-0	0-0	0-0	0-0-0	0	0	- 1	0	0	0
Saint Louis		DNP										
Colgate		3	0-0	0-0	0-0	0-1-1	0	0	0	0	0	0
vs. Memphis		DNP										
Georgia State		18	2-3	1-1	1-2	0-2-2	3	3	- 1	3	0	6
at USC		16	4-8	2-4	2-3	1-1-2	5	- 1	2	4	0	12
at Washington		18	1-2	0-1	0-0	1-3-4	- 1	7	- 1	- 1	0	2
Florida		12	0-1	0-0	0-0	0-2-2	- 1	- 1	- 1	0	0	0
at Georgia		14	0-3	0-3	1-2	0-2-2	- 1	- 1	0	1	0	1
Arkansas		- 11	1-3	1-1	0-0	0-0-0	- 1	0	0	0	0	3
at Ole Miss		7	0-0	0-0	0-0	0-0-0	- 1	0	0	0	0	0
Miss. State		8	0-2	0-1	0-0	0-0-0	0	- 1	0	0	0	0
at LSU		10	0-1	0-1	0-0	0-4-4	0	- 1	0	- 1	0	0
at S. Carolina		9	0-1	0-1	1-2	0-1-1	2	- 1	- 1	1	0	1
Texas A&M		7	0-0	0-0	2-2	0-0-0	0	0	0	0	0	2
at West Va.		10	3-4	1-1	0-1	0-2-2	0	- 1	0	0	0	7
Georgia		14	1-3	1-1	0-0	0-1-1	0	5	0	0	0	3
at Tennessee		6	0-1	0-1	0-0	0-1-1	0	0	0	0	0	0
at Texas A&M		11	0-3	0-1	0-0	0-0-0	0	1	1	3	0	0
Alabama		7	0-1	0-0	0-0	0-2-2	- 1	- 1	- 1	0	0	0
Missouri		16	1-3	0-0	0-0	0-1-1	3	2	- 1	2	0	2
at Vanderbilt		9	0-1	0-0	0-0	0-2-2	2	2	- 1	0	0	0
Ole Miss		7	1-3	0-1	0-0	0-0-0	- 1	- 1	0	0	0	2
at Kentucky		10	1-3	1-2	0-0	0-2-2	0	0	- 1	0	0	3
at Alabama		16	3-4	1-2	0-0	0-0-0	1	0	1	1	0	7
Tennessee		6	1-1	0-0	0-0	0-2-2	0	0	1	0	0	2
vs. Arkansas		7	0-2	0-0	0-0	0-1-1	1	2	0	0	0	0

			Field G	ioals	3-Poi	nt	F-Thr	ows	Re	bound	s						Scor	ring
SEASON TEAM	GP-GS	MIN/AVG	FG-FGA	FG%	3FG-3FGA	3FG%	FT-FTA	FT%	OFF DE	F TO	AVG	PF-FO	Α	то	BLK	STL	PTS A	AVG
2022-23 AUB	30-0	315/10.5	23-67	.343	8-27	.296	9-16	.563	3 4	0 43	1.4	30-1	37	18	0	21	63	2.1
TOTAL	30-0	315/10.5	23-67	.343	8-27	.296	9-16	.563	3 4	0 43	1.4	30-1	37	18	0	21	63	2.1

F | 6-10 | 235 | So. Plant City, Fla. (Morehead State)



CAREER HONORS

- 2022-23 All-SEC Second Team
- 2022-23 Preseason Karl Malone Award Watch List
- Two-Time CollegeInsider.com Lou Henson All-America Team
- Two-Time NABC All-District 18 First Team (2020-21 and 2021-22)
- 2021-22 CollegeInsider.com Lefty Driesell Defensive All-American
- 2021-22 Ohio Valley Conference Defensive Player of the Year
- 2020-21 OVC Freshman of the Year
- Two-Time All-OVC First Team (2020-21 and 2021-22)
- Two-Time OVC All-Tournament Team (2020-21 and 2021-22)
- 2020-21 OVC Tournament MVP
- 2020-21 OVC All-Newcomer Team
- Two-Time OVC Player of the Week
- Nine-Time OVC Freshman of the Week
- Morehead State's single-season record holder for blocks (131)

MOREHEAD STATE (2021-22)

Named Ohio Valley Conference Defensive Player of the Year becoming only the second player in program history to earn that award ... All-OVC First Team and NABC All-District 18 First Team selection ... Lefty Driesell National Defensive Player of the Year finalist Named to the Lou Henson All-American Team and was a finalist for Lou Henson Mid-Major National Player of the Year ... Honored on the OVC All-Tournament Team ... Set the school's single-season blocked shot record with 131 ... Played in all 34 games of season averaging 28.3 minutes per game ... One of seven players in program history to have more than 500 points and 300 rebounds in one season ... Led the OVC with 358 rebounds and ranked in the Top 5 nationally in rebounds ... Finished with a .555 fieldgoal shooting percentage ... Led the OVC in blocked shots averaging 3.9 per game, which ranked No. 3 nationally ... Led the team in scoring (16.0) and rebounding (10.5) ... Finished in the Top 5 nationally with 23 doubledoubles - the second most in program history behind the school record of 28 ... Knocked down a career-high 32 points versus Murray State in the OVC Championship Game (3/5/22) ... Set a career high of 18 rebounds versus Belmont (1/20/22) ... Turned in a near triple-double performance with 19 points, 12 blocks and nine rebounds at UT Martin (2/16/22) ... COVID year as a true freshman in 2020-21.

PERSONAL

Son of John and Julie Broome ... First name, Johni, pronounced JUH-Nye (like Dye) ... Has one older brother, John Broome Jr., who played football at FIU, and one older sister, Jade'a ... Enjoys hanging out with friends, going to the beach and playing video games ... Enrolled in the College of

CAREER SUPERLATIVES

Points: 32 vs. Murray State (3/5/22) Field Goals Made: 13 vs. Murray State (3/5/22)

Field Goals Attempted: 21 at Xavier (12/15/21)

3-Point FG Made: 2 vs. Tennessee (3/4/23), at Georgia (1/4/23)

3-Point FG Att: 5 at Georgia (1/4/23)

Free Throws Made: 9 vs. Presbyterian (12/6/21)

Free Throws Attempted: 14 at SIUE (2/22/21)

Rebounds: 18 vs. Georgia (2/1/23), vs. Belmont (1/20/22) Assists: 5 (three times)

Blocks: 12 vs. UT Martin (2/16/22)

Steals: 4 vs. Colgate (12/2/22)

Minutes Played: 37 at Murray State (1/29/22)

Double-Figure Games: 81

20-Point Games: 22

10-Rebound Games: 45 Double-Doubles: 45

Dunks: 69

Орр.	GS	Min.	FG-A	3FG-A	FT-A	O-D-T	PF	Α	TO	STL	BLK	PTS
George Mason	*	24	5-11	0-1	2-4	4-2-6	2	- 1	- 1	2	4	12
USF	*	22	0-6	0-1	3-7	2-6-8	3	- 1	3	2	0	3
Winthrop	*	19	9-17	0-0	0-0	8-5-13	2	0	0	2	5	18
Texas Southern		DNP										
vs. Bradley	*	17	5-8	0-1	4-5	2-7-9	2	2	- 1	1	3	14
vs. Northwester	rn *	24	1-3	0-0	3-4	2-6-8	2	0	3	1	2	5
Saint Louis	*	23	4-14	0-1	3-4	2-6-8	3	0	- 1	0	8	- 11
Colgate	*	22	6-13	0-1	1-4	2-7-9	3	0	1	4	2	13
vs. Memphis	*	23	5-9	0-0	1-3	3-3-6	2	0	2	0	0	- 11
Georgia State	*	27	6-8	0-0	1-4	4-3-7	3	- 1	2	0	4	13
at USC	*	30	7-8	1-1	1-2	3-5-8	5	- 1	4	0	2	16
at Washington	*	28	9-17	0-0	0-0	0-8-8	3	5	3	- 1	- 1	18
Florida	*	27	6-13	0-0	2-3	5-6-11	3	4	- 1	0	- 1	14
at Georgia	*	29	9-17	2-5	2-4	6-6-12	3	0	4	- 1	- 1	22
Arkansas	*	30	5-12	0-1	0-1	1-9-10	3	2	2	- 1	6	10
at Ole Miss	*	30	8-13	0-0	3-4	3-8-11	4	3	- 1	- 1	- 1	19
Miss. State	*	24	2-5	0-1	2-4	1-3-4	4	- 1	4	2	0	6
at LSU	*	22	2-5	0-0	0-2	1-5-6	3	0	3	2	2	4
at S. Carolina	*	30	12-17	0-0	3-3	2-9-11	- 1	0	- 1	0	2	27
Texas A&M	*	33	6-12	0-0	4-7	2-5-7	3	0	2	0	7	16
at West Va.	*	27	7-12	0-0	1-1	1-6-7	5	5	- 1	0	- 1	15
Georgia	*	21	8-11	0-2	3-3	7-11-18	0	- 1	0	1	- 1	19
at Tennessee	*	31	5-13	0-1	1-2	3-6-9	4	0	0	2	3	- 11
at Texas A&M	*	28	8-11	0-0	2-2	5-5-10	5	- 1	- 1	0	3	18
Alabama	*	28	3-11	0-0	2-2	3-6-9	4	2	0	- 1	- 1	8
Missouri	*	20	8-13	0-0	4-5	5-5-10	2	2	4	0	- 1	20
at Vanderbilt	*	29	8-15	1-3	3-4	2-4-6	4	2	4	1	0	20
Ole Miss	*	29	8-13	1-2	2-2	2-6-8	2	3	0	1	6	19
at Kentucky	*	26	4-10	1-3	3-5	1-0-1	4	- 1	2	0	0	12
at Alabama	*	23	5-9	0-0	0-0	2-3-5	5	4	2	0	0	10
Tennessee	*	31	6-11	2-4	3-6	3-4-7	2	0	- 1	1	4	17
vs Arkansas	*	26	6-9	0-1	1-6	2-5-7	3	0	0	2	- 1	13

				Field G	oals	3-Poi	nt	F-Thro	ws		Rebo	unds							Sco	ring
SEASON	TEAM	GP-GS	MIN/AVG	FG-FGA	FG%	3FG-3FGA	3FG%	FT-FTA	FT%	OFF	DEF	TOT	AVG	PF-FO	Α	то	BLK	STL	PTS	AVG
2020-21	More	30-27	776/25.9	172-302	.570	0-0	.000	68-110	.618	91	179	270	9.0	61-0	20	57	56	18	412	13.7
2021-22	More	34-34	961/28.3	244-440	.555	0-5	.000	84-132	.636	112	246	358	10.5	84-1	41	81	131	24	572	16.8
2022-23	AUB	31-31	813/26.2	183-346	.529	8-29	.276	60-103	.583	89	170	259	8.4	94-4	42	54	72	29	434	14.0
TOTAL FO	OR AUB	31-31	813/26.2	183-346	.529	8-29	.276	60-103	.583	89	170	259	8.4	94-4	42	54	72	29	434	14.0
тот	AL	95-92	2550/26.8	599-1088	.551	8-34	.235	212-345	.614	292	595	887	9.3	239-5	103	192	259	71	1418	14.9

F | 6-6 | 230 | Jr. West Memphis, Ark. (West Memphis HS)



SOPHOMORE (2021-22)

Saw action in 25 contests averaging 1.7 points and 1.4 rebounds per game as a reserve ... Registered a season-and career-high 16 points in the team's win over ULM (12/12/21) ... Tied his career high with six rebounds versus Yale (12/4/21) ... Played in 11 SEC games with his best outing scoring five points and four rebounds on the road at South Carolina (1/4/22) ... Tallied two points and an assist versus Vanderbilt (2/16/22) ... Nine of his 13 boards in SEC play were on the offensive end ... Played in all three postseason games against Texas A&M (3/11/22) in the SEC Tournament and Jacksonville State (3/18/22) and Miami (3/20/22) in the NCAA Tournament.

PERSONAL

Son of Chris and Shirley Moore ... Goes by the nickname, CMo ... Has one brother, Alvin Hawkins ... Enjoys playing NBA 2K and riding scooters ... Enrolled in the College of Liberal Arts.

CAREER SUPERLATIVES

Points: 16 vs. ULM (11/12/21)

Field Goals Made: 5 at Washington (12/21/22), vs. ULM (11/12/21)

Field Goals Attempted: 9 vs. ULM (11/12/21)

3-Point Field Goals Made:

3 vs. Texas Southern (11/18/22), vs. Missouri (1/26/21)

3-Point Field Goals Attempted:

4 vs. Georgia (2/1/23), vs. Texas Southern (11/18/22)

Free Throws Made: 6 vs. ULM (11/12/21)

Free Throws Attempted: 6 at USC (12/18/22), vs. ULM (11/12/21)

Rebounds: 7 vs. Texas Southern (11/18/22)

Assists: 4 vs. Missouri (2/14/23) Blocks: 2 vs. Yale (12/4/21)

Steals: 3 vs. Florida (12/28/22), vs. Troy (12/19/20)

Minutes Played: 25 at Alabama (3/1/23), vs. Florida (12/28/22)

Double-Figure Games: 5 20-Point Games: None 10-Rebound Games: None Double-Doubles: None

Dunks: 8

Орр.	GS	Min.	FG-A	3FG-A	FT-A	O-D-T	PF	Α	TO	STL	BLK	PTS
George Mason	*	18	3-5	1-1	1-1	2-1-3	1	0	0	2	0	8
USF	*	15	3-3	0-0	1-2	3-2-5	- 1	0	2	- 1	0	7
Winthrop	*	- 11	1-2	0-1	2-2	2-2-4	1	0	0	0	0	4
Texas Southern	*	22	4-7	3-4	3-3	1-6-7	2	3	2	- 1	- 1	14
vs. Bradley	*	17	1-2	0-1	0-0	0-0-0	3	- 1	0	0	- 1	2
vs. Northweste	rn *	15	0-4	0-1	0-0	1-0-1	3	0	- 1	0	0	0
Saint Louis	*	13	1-2	0-0	1-2	0-0-0	1	0	0	0	0	3
Colgate	*	21	3-6	0-1	2-3	2-1-3	1	0	- 1	0	0	8
vs. Memphis	*	20	3-6	2-2	4-4	2-1-3	3	0	0	- 1	0	12
Georgia State	*	18	2-2	0-0	0-0	0-0-0	3	2	2	- 1	- 1	4
at USC	*	19	0-1	0-0	5-6	2-1-3	2	0	- 1	- 1	0	5
at Washington	*	17	5-6	2-2	0-1	1-1-2	3	0	0	- 1	- 1	12
Florida	*	25	3-6	0-1	2-3	2-1-3	0	2	0	3	- 1	8
at Georgia	*	22	3-7	0-2	1-2	2-3-5	1	- 1	0	0	0	7
Arkansas	*	21	1-2	0-0	0-0	2-2-4	4	0	- 1	0	0	2
at Ole Miss	*	2	0-1	0-0	0-0	0-0-0	1	0	0	- 1	0	0
Miss. State		DNP										
at LSU		DNP										
at S. Carolina		DNP										
Texas A&M		12	0-0	0-0	0-0	0-1-1	1	0	- 1	0	0	0
at West Va.		8	0-0	0-0	0-0	2-0-2	1	0	- 1	0	- 1	0
Georgia		13	2-5	1-4	0-0	0-0-0	2	- 1	0	0	0	5
at Tennessee		- 11	0-1	0-1	0-0	0-1-1	2	0	- 1	- 1	0	0
at Texas A&M		8	0-0	0-0	0-0	0-1-1	2	0	1	0	0	0
Alabama		12	0-1	0-1	0-0	1-0-1	1	0	3	0	- 1	0
Missouri		12	0-0	0-0	0-0	0-2-2	2	4	2	0	0	0
at Vanderbilt		9	1-1	0-0	0-0	1-0-1	0	- 1	0	0	- 1	2
Ole Miss		7	0-0	0-0	0-0	1-0-1	2	0	0	0	- 1	0
at Kentucky		10	0-0	0-0	1-2	1-1-2	0	0	- 1	0	0	- 1
at Alabama		25	1-2	0-0	1-2	4-1-5	3	0	- 1	0	0	3
Tennessee		9	0-0	0-0	0-0	1-0-1	0	2	0	0	0	0
vs. Arkansas		9	0-1	0-0	1-2	1-0-1	0	1	0	1	0	1

				Field G	ioals	3-Poii	nt	F-Thr	ows		Rebo	ounds	3						Sco	ring
SEASON	TEAM	GP-GS	MIN/AVG	FG-FGA	FG%	3FG-3FGA	3FG%	FT-FTA	FT%	OFF	DEF	TOT	AVG	PF-FO	Α	то	BLK	STL	PTS	AVG
2020-21	AUB	25-0	281/11.3	27-48	.563	6-15	.400	11-19	.579	28	23	51	2.0	28-0	12	18	6	8	71	2.8
2021-22	AUB	25-0	185/7.4	16-37	.432	0-5	.000	10-15	.667	20	15	35	1.4	19-0	6	15	4	8	42	1.7
2022-23	AUB	29-16	431/14.9	37-73	.507	9-22	.409	25-35	.714	34	28	62	2.1	46-0	18	21	9	14	108	3.7
ТОТ	AL	79-16	897/11.4	80-158	.506	15-42	.357	46-69	.667	82	66	148	1.9	93-0	36	54	19	30	221	2.8

10

CHANCE WESTRY

G | 6-6 | 190 | Fr. Harrisburg, Pa. (AZ Compass Prep School [Ariz.])



"Chance is a long, active defender with a really high basketball IQ. He can get downhill and score through traffic, but is a really willing passer. Chance has tremendous upside and wants to be great." - Head Coach Bruce Pearl

HIGH SCHOOL

A consensus four-star prospect ranked No. 26 overall by Rivals, No. 32 by ESPN and No. 38 by 247Sports ... Averaged 13.8 points, 3.4 rebounds, 3.3 assists and 1.3 steals for No. 3 nationally-ranked AZ Compass Prep School in Phoenix, Ariz. ... Led the Dragons to the quarterfinals of the GEICO High School Nationals ... Transferred from Sierra Canyon School in Chatsworth, Calif., where he averaged 14.2 points per game as a junior ... Previously began his career at Trinity High School in Camp Hill, Penn. ... Averaged 24.1 points, 5.3 rebounds and 3.1 assists per game and earned Class 3A Player of the Year honors during his sophomore campaign ... Surpassed 1,000 career points in just two seasons at Trinity, leading the Shamrocks to a 22–3 overall record as a freshman ... One of 50 high school players nationally to be named to the 2022 Jersey Mike's Naismith High School Trophy Boys Watch List ... Received an invitation to play for the USA Basketball Junior National Team.

PERSONAL

Son of Ersell Westry and Carolyn Wallace ... Has four siblings: China, Cody, Chakka and Trenton ... Enjoys cooking, fashion and music ... Enrolled in the College of Liberal Arts.

CAREER SUPERLATIVES

Points: 8 vs. Colgate (12/2/22)

Field Goals Made: 4 vs. Colgate (12/2/22) Field Goals Attempted: 10 vs. Colgate (12/2/22)

3-Point Field Goals Made: None 3-Point Field Goals Attempted:

3 vs. Memphis (12/10/22), Colgate (12/2/22)

Free Throws Made: 1 (three times)

FT Attempted: 2 vs. Northwestern (11/23/22)

Rebounds: 2 vs. Colgate (12/2/22), vs. Winthrop (11/15/22) Assists: 3 vs. Memphis (12/10/22), vs. Texas Southern (11/18/22) Blocks: 1 vs. Colgate (12/2/22), vs. Texas Southern (11/18/22)

Steals: 3 vs. Texas Southern (11/18/22)

Minutes Played: 17 vs. Colgate (12/2/22), vs. Bradley (11/22/22)

Double-Figure Games: None 20-Point Games: None 10-Rebound Games: None Double-Doubles: None

Dunks: 1

CAME-BY-GAME STATISTICS n. fg-a 3fg-a ft-a 0-d-t pf

Орр.	GS	Min.	FG-A	3FG-A	FT-A	O-D-T	PF	Α	TO	STL E	3LK	PTS
George Mason		DNP										
USF		DNP										
Winthrop		16	2-6	0-2	1-1	0-2-2	3	2	2	0	0	5
Texas Southern	n .	16	2-5	0-2	1-1	0-0-0	- 1	3	- 1	3	- 1	5
vs. Bradley		17	2-4	0-1	0-1	0-0-0	3	- 1	0	2	0	5
vs. Northweste	rn	10	0-3	0-2	0-2	0-0-0	2	0	0	0	0	0
Saint Louis		7	1-1	0-0	0-1	0-1-1	- 1	0	0	0	0	2
Colgate		17	4-10	0-3	0-1	2-0-2	3	2	- 1	2	- 1	8
vs. Memphis		8	0-5	0-3	0-0	0-0-0	3	3	3	0	0	0
Georgia State		7	0-3	0-1	0-0	1-0-1	0	0	0	- 1	0	0
at USC		1	0-0	0-0	0-0	0-1-1	0	0	2	0	0	0
at Washington		- 1	1-1	0-0	0-0	1-0-1	0	0	0	0	0	2
Florida		DNP										
at Georgia		1	0-0	0-0	0-0	0-0-0	- 1	0	0	0	0	0
Arkansas		DNP										
at Ole Miss		DNP										
Miss. State		DNP										
at LSU		DNP										
at S. Carolina		DNP										
Texas A&M		DNP										
at West Va.		DNP										
Georgia		DNP										
at Tennessee		DNP										
at Texas A&M		DNP										
Alabama		DNP										
Missouri		DNP										
at Vanderbilt		DNP										
Ole Miss		DNP										
at Kentucky		DNP										
at Alabama		DNP										
Tennessee		DNP										
vs. Arkansas		DNP										

			Field G	ioals	3-Poi	nt	F-Thr	ows	ı	Rebo	unds						Sco	ring
SEASON TEAM	GP-GS	MIN/AVG	FG-FGA	FG%	3FG-3FGA	3FG%	FT-FTA	FT%	OFF	DEF	TOT AVG	PF-FO	Α	то	BLK	STL	PTS	AVG
2022-23 AUB	11-0	105/9.5	12-38	.316	0-14	.000	3-7	.429	4	4	8 0.7	17-0	11	9	2	8	27	2.5
TOTAL	11-0	105/9.5	12-38	.316	0-14	.000	3-7	.429	4	4	8 0.7	17-0	11	9	2	8	27	2.5

G | 6-1 | 190 | Gr. Augusta, Ga. (College of Charleston)



CAREER HONORS

- 2020-21 All-Colonial Athletic Association Second Team
- 2020-21 CAA All-Defensive Team
- 2020-21 NABC All-District 10 Second Team
- · CAA Player of the Week (Feb. 8, 2021)

SENIOR (2021-22)

One of the top on-ball defenders in the country ... Played and started in 32 games of the season averaging 5.1 points per game ... Shot .810 percent from the free throw line (34-42) and was tied for second on the team in assists per game (2.1) ... Had a team-best 2.72 assist-to-turnover ratio and led the nation in the category during the season ... Had no turnovers in 14 contests ... Committed just 25 turnovers in 736 minutes, which is one turnover every 29.4 minutes ... Missed two games during conference play due to a non-COVID illness ... Returned to the starting lineup against Texas A&M (2/12/22) ... Recorded double figures in five games including 13 points in road wins at South Florida (11/19/21) and at South Carolina (1/4/22) ... Equaled his career high dishing out six assists versus ULM (11/12/21) and Loyola Chicago (11/25/21) at the Battle 4 Atlantis ... Turned in six points, five steals and five assists in a win over Nebraska (12/11/22) ... Poured in nine points along with three rebounds and two steals versus Oklahoma in the Big 12/SEC Challenge (1/29/22) ... Had a streak of eightconsecutive SEC games without a turnover ... Scored a season-high 15 points on 4-of-5 shooting from long range against Ole Miss (2/23/22)

Points: 38 vs. Columbus State (2/20/21)

Field Goals Made: 13 vs. Columbus State (2/20/21)

Field Goals Attempted: 21 vs. Drexel (3/7/21)

3-Point FG Made: 5 vs. Drexel (3/7/21), vs. Limestone (11/28/20)

3-Point Field Goals Attempted: 10 vs. Drexel (3/7/21)

Free Throws Made: 10 vs. Towson (1/2/20)

Free Throws Attempted: 10 vs. Towson (1/2/20)

Rebounds: 7 vs. Towson (2/7/21), at Towson (2/1/20)

Assists: 6 (three times) Blocks: 1 (seven times)

Steals: 5 vs. Nebraska (12/11/21)

Minutes Played: 42 vs. Columbus State (2/20/21)

Double-Figure Games: 40

30-Point Games: 1

20-Point Games: 4

10-Rebound Games: None

10-Assist Games: None

Double-Doubles: None

Dunks: 1

... Registered 11 points on 3-of-4 shooting from three with three assists, three rebounds and two steals in an overtime win at Mississippi State (3/2/22) ... Tallied six points and four assists against Jacksonville State in the NCAA First Round (3/18/22).

PERSONAL

Son of William and Sandra Jasper ... Goes by the nickname, Zep, which is short for Zephaniah ... Has one brother, Vonte, and one sister, Latoya ... Nicknamed the "Honey Badger" for his on-ball defense ... Graduated from College of Charleston in Summer of 2021 with a bachelor's degree in general studies with minors in leadership, change and social responsibility and coaching ... Enrolled in the College of Liberal Arts.

Орр.	GS	Min.	FG-A	3FG-A	FT-A	O-D-T	PF	Α	ТО	STL E	BLK	PTS
George Mason	*	16	1-7	0-2	0-0	1-0-1	2	0	0	1	0	2
USF	*	23	0-4	0-3	0-0	0-0-0	2	0	0	3	0	0
Winthrop	*	18	3-6	2-4	0-0	1-0-1	3	0	- 1	0	0	8
Texas Southern	*	16	4-7	0-2	0-1	0-0-0	- 1	- 1	0	0	0	8
vs. Bradley	*	16	1-1	1-1	0-0	0-0-0	- 1	0	- 1	0	0	3
vs. Northwester	rn *	15	0-2	0-1	2-3	0-1-1	- 1	0	- 1	0	0	2
Saint Louis	*	16	1-2	0-1	0-0	0-0-0	- 1	- 1	0	- 1	0	2
Colgate	*	19	1-3	1-2	0-0	1-1-2	0	0	0	0	0	3
vs. Memphis	*	15	2-4	1-3	0-0	1-2-3	- 1	0	0	0	0	5
Georgia State	*	20	0-3	0-3	0-0	0-0-0	- 1	- 1	0	0	0	0
at USC	*	24	2-5	2-4	0-0	0-2-2	2	0	0	0	0	6
at Washington	*	19	1-2	1-2	0-0	0-1-1	0	- 1	0	1	0	3
Florida	*	16	0-2	0-2	0-0	0-0-0	2	- 1	0	3	0	0
at Georgia	*	18	2-3	1-2	0-1	2-0-2	5	2	0	0	0	5
Arkansas	*	20	2-5	0-2	1-2	0-1-1	4	- 1	0	- 1	0	5
at Ole Miss	*	19	1-2	1-2	0-0	0-1-1	3	1	- 1	0	0	3
Miss. State	*	23	1-4	1-3	0-0	0-2-2	- 1	0	0	0	0	3
at LSU	*	18	2-4	1-2	0-0	2-0-2	0	- 1	- 1	0	0	5
at S. Carolina	*	22	0-1	0-1	4-4	0-1-1	0	- 1	0	- 1	0	4
Texas A&M	*	21	2-4	2-4	0-0	0-1-1	2	0	0	0	0	6
at West Va.	*	16	0-1	0-0	0-0	0-0-0	0	0	0	- 1	0	0
Georgia	*	13	0-3	0-2	0-0	0-0-0	- 1	0	0	0	0	0
at Tennessee	*	16	0-1	0-1	0-0	0-0-0	2	0	0	0	0	0
at Texas A&M	*	18	2-6	2-5	0-0	0-2-2	- 1	0	0	- 1	0	6
Alabama	*	14	0-2	0-2	0-0	0-0-0	- 1	0	0	0	0	0
Missouri	*	17	2-5	2-3	0-0	0-0-2	2	0	0	0	- 1	6
at Vanderbilt	*	16	0-1	0-1	0-0	1-1-2	- 1	- 1	2	0	0	0
Ole Miss	*	20	1-2	1-2	2-2	0-0-0	2	0	- 1	0	0	5
at Kentucky	*	20	0-2	0-1	0-0	0-0-0	0	0	0	0	0	0
at Alabama	*	9	0-0	0-0	0-0	0-0-0	0	1	0	0	0	0
Tennessee	*	23	1-3	0-2	0-0	0-2-2	5	2	0	2	0	2
vs. Arkansas	*	11	0-1	0-1	0-0	0-0-0	4	0	1	0	0	0

				Field G	oals	3-Poir	nt	F-Thro	ws		Rebo	unds							Sco	ring
SEASON	TEAM	GP-GS	MIN/AVG	FG-FGA	FG%	3FG-3FGA	3FG%	FT-FTA	FT%	OFF	DEF	TOT	AVG	PF-FO	Α	то	BLK	STL	PTS	AVG
2018-19	CC	33-14	836/25.3	55-139	.396	36-90	.400	32-42	.762	12	59	71	2.2	60-0	42	25	1	24	178	5.4
2019-20	CC	31-30	943/30.4	76-189	.402	36-99	.364	49-55	.891	15	38	53	1.7	64-1	53	26	1	28	237	7.6
2020-21	CC	19-19	623/32.8	108-247	.437	38-110	.345	42-48	.875	15	56	71	3.7	40-1	50	25	2	15	296	15.6
2021-22	AUB	32-32	736/23.0	51-145	.352	26-71	.366	34-42	.810	13	27	40	1.3	58-0	68	25	2	23	162	5.1
2022-23	AUB	32-32	578/18.0	32-98	.327	19-66	.288	9-13	.692	9	20	29	0.9	51-2	15	9	1	15	92	2.9
TOTAL FO	R AUB	64-64	1314/20.5	83-243	.342	45-137	.328	43-55	.782	22	47	69	1.1	109-2	83	34	3	38	254	4.0
TOTA	\L	147-127	3716/25.3	322-818	.394	155-436	.356	166-200	.830	64	200	264	1.8	273-4	228	110	7	105	965	6.6

20

CARTER SOBERA

G | 6-5 | 200 | Jr. Birmingham, Ala. (Mountain Brook HS)



CAREER HONORS

• 2021-22 SEC Academic Honor Roll

SOPHOMORE (2021-22)

Member of the scout team ... Played in four games of the season including minutes against Nebraska (12/11/21) ... Made his collegiate debut grabbing one rebound versus UCF (12/1/21) ... Brought down a career-high two boards and went to the free throw line against Yale (12/4/21) ... Scored his first career points against rival Alabama (2/1/22) ... AD Honor Roll student ... Named to the SEC Academic Honor Roll.

FRESHMAN (2020-21)

Did not see any game action.

HIGH SCHOOL

Played at Mountain Brook High School ... Won a state championship during his junior year ... Team was runner-up during his senior year ... Honored on the all-metro, all-regional and all-state tournament team ... Played on the AAU circuit with the Birmingham Raptors.

PERSONAL

Son of Scott and Jenny Sobera ... Enrolled in the Harbert College of Business.

CAREER SUPERLATIVES

Points: 3 vs. Alabama (2/1/22)

Field Goals Made: 1 vs. Alabama (2/1/22) Field Goals Attempted: 1 vs. Alabama (2/1/22)

3-Point Field Goals Made: None

3-Point Field Goals Attempted: None Free Throws Made: 1 vs. Alabama (2/1/22)

Free Throws Attempted: 2 vs. Yale (12/4/21)

Rebounds: 2 vs. Yale (12/4/21)

Assists: None Blocks: None

Steals: 1 vs. Yale (12/4/21)

Minutes Played: 2 vs. Yale (12/4/21) Double-Figure Games: None

20-Point Games: None 10-Rebound Games: None

Double-Doubles: None Dunks: None

Орр.	GS	Min.	FG-A	3FG-A	FT-A	O-D-T	PF	Α	ТО	STL E	3LK	PTS
George Masor	ı	1	0-0	0-0	0-0	0-0-0	0	0	0	0	0	0
USF		DNP										
Winthrop		DNP										
Texas Southern	n	DNP										
vs. Bradley		DNP										
vs. Northweste	rn	DNP										
Saint Louis		DNP										
Colgate		1	0-0	0-0	0-0	0-0-0	0	0	0	0	0	0
vs. Memphis		DNP										
Georgia State		DNP										
at USC		DNP										
at Washington		DNP										
Florida		DNP										
at Georgia		DNP										
Arkansas		DNP										
at Ole Miss		DNP										
Miss. State		DNP										
at LSU		DNP										
at S. Carolina		DNP										
Texas A&M		DNP										
at West Va.		DNP										
Georgia		1	0-0	0-0	0-0	0-0-0	0	0	0	0	0	0
at Tennessee		DNP										
at Texas A&M		DNP										
Alabama		DNP										
Missouri		DNP										
at Vanderbilt		DNP										
Ole Miss		DNP										
at Kentucky		DNP										
at Alabama		DNP										
Tennessee		DNP										
vs. Arkansas		DNP										

			Field (Goals	3-Poir	nt	F-Thr	ows		Rebo	und	5						Sco	ring	
SEASON	TEAM	GP-GS	MIN/AVG	FG-FGA	FG%	3FG-3FGA	3FG%	FT-FTA	FT%	OFF	DEF	тот	AVG	PF-FO	Α	то	BLK	STL	PTS	AVG
2021-22	AUB	4-0	6/1.6	1-1	1.000	0-0	.000	1-3	.333	0	4	4	1.0	1-0	0	1	0	1	3	0.8
2022-23	AUB	3-0	2/0.6	0-0	.000	0-0	.000	0-0	.000	0	0	0	0.0	0-0	0	0	0	0	0	0.0
ТОТА	AL	7-0	8/1.1	1-1	1.000	0-0	.000	1-3	.333	0	4	4	0.6	1-0	0	1	0	1	3	0.4

21

YOHAN TRAORE

F | 6-10 | 225 | Fr. Tours, France (Dream City Christian School [Ariz.])



A TO STL BLK PTS

"I have great respect for players like Yohan, who come to the U.S. to pursue their academic and athletic dreams, far away from their families. Talk about a cultural fit to our program. Yohan is humble and hungry. He is incredibly disciplined, a hard worker and wants to be coached. He has tremendous upside because of his effort, his attitude, his size and his skill level." – Head Coach Bruce Pearl

HIGH SCHOOL

One of the nation's top prospects out of Dream City Christian School in Glendale, Ariz ... Ranked No. 8 overall in the Class of 2022 by Rivals and Sports Illustrated and No. 15 by 247Sports ... The top-ranked player in the state of Arizona ... Previously starred at Prolific Prep of Napa Christian High School in Napa, Calif. ... Played AAU Basketball with Dream Vision averaging 25 points and 14 rebounds per game as the team went on to win the adidas Boys 3SSB Championship in Summer of 2021 ... Member of the U15 and U16 French National Teams ... Received invitations to participate in the Nike Hoop Summit (2022), Allen Iverson Roundball Classic (2022), Pangos All-American Camp (2021) and NBPA Top 100 Camp (2021).

PERSONAL

Son of Mah Bana Traore ... Has three brothers, Marvynn, Aymerick and Christ Layvinn ... Has one sister, Yvanna ... Second-highest ranked recruit to sign with Auburn behind All-American Jabari Smith ... Moved to the U.S. in 2020 ... Enjoys hanging out with his friends and drawing ... Enrolled in the Harbert College of Business.

CAREER SUPERLATIVES

Points: 11 vs. Winthrop (11/15/22) Field Goals Made: 3 (four times)

Field Goals Attempted: 7 vs. Winthrop (11/15/22)

3-Point Field Goals Made: 2 at South Carolina (1/21/23)

3-Point Field Goals Attempted: 5 at South Carolina (1/21/23)

Free Throws Made: 4 vs. Winthrop (11/15/22)

Free Throws Attempted: 8 vs. Winthrop (11/15/22)

Rebounds: 5 vs. Colgate (12/2/22)

Assists: 2 vs. Tennessee (3/4/23), vs. Colgate (12/2/22)

Blocks: 1 at Georgia (1/4/23), vs. Colgate (12/2/22)

Steals: None

Minutes Played: 21 vs. Bradley (11/22/22)

Double-Figure Games: 1 20-Point Games: None 10-Rebound Games: None Double-Doubles: None

Dunks: 6

George Mason	17	3-0	0-2	0-2	3-1-4	2	U	U	U	U	0
USF	13	2-4	1-3	0-2	1-2-3	0	0	- 1	0	0	5
Winthrop	16	3-7	1-4	4-8	2-1-3	0	0	0	0	0	11
Texas Southern	12	0-1	0-1	0-0	0-1-1	4	0	3	0	0	0
vs. Bradley	21	2-5	0-1	1-2	0-2-2	0	- 1	0	0	0	5
vs. Northwestern	11	0-1	0-1	0-0	1-2-3	0	0	- 1	0	0	0
Saint Louis	7	0-0	0-0	0-0	1-1-2	0	1	- 1	0	0	0
Colgate	17	3-4	0-1	2-3	2-3-5	0	2	- 1	0	- 1	8
vs. Memphis	11	0-1	0-1	0-0	0-1-1	0	0	0	0	0	0
Georgia State	11	0-2	0-0	1-2	0-0-0	- 1	0	0	0	0	- 1
at USC	9	1-1	1-1	0-0	0-0-0	0	0	0	0	0	3
at Washington	10	1-2	0-1	0-2	2-0-2	0	0	0	0	0	2
Florida	7	0-0	0-0	0-0	0-1-1	0	0	0	0	0	0
at Georgia	8	0-0	0-0	0-0	0-0-0	0	0	0	0	- 1	0
Arkansas	6	0-1	0-1	0-0	0-0-0	- 1	0	- 1	0	0	0
at Ole Miss	9	1-2	0-1	0-0	0-0-0	- 1	0	- 1	0	0	2
Miss. State	5	0-0	0-0	0-0	1-0-1	- 1	0	- 1	0	0	0
at LSU	7	1-2	0-1	0-0	0-0-0	0	0	- 1	0	0	2
at S. Carolina	9	3-6	2-5	0-2	0-1-1	0	0	0	0	0	8
Texas A&M	DNP										
at West Va.	DNP										
Georgia	DNP										
at Tennessee	8	0-1	0-1	0-0	0-1-1	- 1	0	0	0	0	0
at Texas A&M	2	0-0	0-0	0-0	0-0-0	2	0	0	0	0	0
Alabama	DNP										
Missouri	5	0-3	0-1	0-0	1-2-3	0	0	0	0	0	0
at Vanderbilt	DNP										
Ole Miss	DNP										
at Kentucky	DNP										
at Alabama	DNP										

GS Min. FG-A 3FG-A FT-A O-D-T PF

	Field G	ioals	3-Point		F-Throws		Rebounds								Scoring				
SEASON TEAM	GP-GS	MIN/AVG	FG-FGA	FG%	3FG-3FGA	3FG%	FT-FTA	FT%	OFF	DEF	TOT A	١VG	PF-FO	Α	то	BLK	STL	PTS	AVG
2022-23 AUB	24-0	238/9.9	20-50	.400	5-26	.192	8-23	.348	15	20	35	1.5	16-0	6	11	2	0	53	2.2
TOTAL	24-0	238/9.9	20-50	.400	5-26	.192	8-23	.348	15	20	35	1.5	16-0	6	11	2	0	53	2.2

Tennessee vs. Arkansas

22

ALLEN FLANIGAN G | 6-6 | 220 | Sr.

G | 6-6 | 220 | Sr. Little Rock, Ark. (Parkview Magnet HS)



CAREER HONORS

- 2021-22 Preseason All-SEC First Team
- 2019-20 First-Year SEC Academic Honor Roll

JUNIOR (2021-22)

Played in 22 games of the season with 20 starts averaging the fifth-most minutes on the team (24.4) ... Coaches' Preseason All-SEC First Team selection ... Had successful procedure in early September to repair his right Achilles after suffering a non-basketball related trauma ... Made a return to the lineup versus Murray State (12/22/21) and started against No. 16 LSU (12/29/21) ... Averaged 6.6 points, 3.2 rebounds and 1.2 assists per game in SEC play ... Recorded 10 points and three assists in 24 minutes of action versus Georgia (1/19/22) ... Turned in six double-figure scoring games in 20 starts ...Registered a season-high 16 points with four rebounds and two assists against Texas A&M (2/12/22) ... Tallied 10 points, five rebounds and one assist in the team's NCAA Tournament First Round win over Jacksonville State (3/18/22) ... Grabbed a season-best eight boards including three on the offensive glass versus Miami (3/20/22).

CAREER SUPERLATIVES

Points: 24 at South Carolina (1/23/21)

Field Goals Made: 8 vs. Georgia (2/1/23), at Kentucky (2/13/21)

Field Goals Attempted: 14 (four times)

3-Point Field Goals Made: 4 (four times)

3-Point Field Goals Attempted: 7 (five times)

Free Throws Made: 8 vs. Kentucky (1/16/21)

Free Throws Attempted: 11 vs. Tennessee (2/27/21)

Rebounds: 10 (three times)

Assists: 6 at Baylor (1/30/21), vs. Appalachian State (12/22/20)

Blocks: 1 (19 times)

Steals: 4 at Arkansas (1/20/21)

Minutes Played: 37 vs. Tennessee (2/27/21)

Double-Figure Games: 42

20-Point Games: 6

10-Rebound Games: 3

Double-Doubles: 1

Dunks: 30

PERSONAL

Son of Wes and Katrina Flanigan ... Has two siblings, Collin and Mike ... His father, Wes, was a four-year starting point guard at Auburn from 1993-97 and ranks in the Top 25 in program history in career scoring with 1,228 points ... He was also an All-SEC selection in 1996 and is currently an assistant coach on Bruce Pearl's staff at Auburn ... Enrolled in the College of Liberal Arts.

GAME-BY-GAME STATISTICS

Орр.	GS	Min.	FG-A	3FG-A	FT-A	O-D-T	PF	Α	TO	STL	BLK	PTS
George Mason		22	0-5	0-2	3-4	1-1-2	0	0	- 1	1	- 1	3
USF		25	6-10	3-6	3-4	1-3-4	4	- 1	5	0	- 1	18
Winthrop		19	1-3	1-2	3-4	2-3-5	2	- 1	- 1	0	0	6
Texas Southern		22	2-5	0-3	1-2	1-4-5	0	3	- 1	3	0	5
vs. Bradley		21	3-7	2-3	4-4	1-2-3	- 1	- 1	3	- 1	- 1	12
vs. Northweste	rn	21	3-6	1-2	0-2	0-4-4	3	2	0	0	0	7
Saint Louis		27	3-9	1-5	0-0	1-9-10	2	2	- 1	0	- 1	7
Colgate	*	27	5-7	2-3	0-0	2-5-7	3	3	1	1	0	12
vs. Memphis		27	1-5	1-3	2-2	0-5-5	- 1	0	- 1	- 1	0	5
Georgia State		23	2-5	0-1	2-3	0-2-2	2	1	4	0	1	6
at USC		25	3-8	1-6	2-2	0-3-3	2	5	3	0	- 1	9
at Washington		18	1-2	0-1	0-1	1-3-4	1	0	4	0	0	2
Florida		17	1-4	0-1	0-0	2-1-3	2	0	3	0	0	2
at Georgia		18	5-10	0-2	1-2	2-1-3	2	1	1	0	0	11
Arkansas		32	5-9	3-6	5-6	1-7-8	0	2	- 1	2	0	18
at Ole Miss		34	6-12	1-3	2-2	0-5-5	1	2	0	0	0	15
Miss. State	*	31	4-8	2-4	0-0	0-7-7	3	3	7	2	- 1	10
at LSU	*	23	3-6	2-3	0-0	0-7-7	5	0	1	1	0	8
at S. Carolina	*	32	3-7	0-2	2-2	2-8-10	- 1	3	0	2	0	8
Texas A&M	*	29	3-10	0-3	2-2	1-3-4	1	0	0	0	0	8
at West Va.	*	30	4-9	1-4	4-5	2-2-4	4	0	4	- 1	0	13
Georgia	*	29	8-10	3-5	3-5	0-1-1	2	1	0	2	0	22
at Tennessee	*	28	3-11	1-6	2-2	1-7-8	2	- 1	3	- 1	0	9
at Texas A&M	*	33	4-8	1-3	3-3	1-5-6	2	1	2	2	0	12
Alabama	*	30	1-9	0-2	5-6	2-4-6	4	0	- 1	- 1	0	7
Missouri	*	24	6-7	1-2	3-3	0-3-3	1	0	2	2	0	16
at Vanderbilt	*	26	2-6	1-2	0-0	0-1-1	- 1	2	0	0	0	5
Ole Miss	*	30	3-9	1-4	4-4	0-6-6	3	5	2	0	1	11
at Kentucky	*	26	2-6	0-1	3-4	1-0-1	4	0	- 1	- 1	0	7
at Alabama	*	30	6-11	3-5	2-3	0-8-8	5	2	2	1	0	17
Tennessee	*	30	5-11	2-3	4-6	0-2-2	0	- 1	2	0	0	16
vs. Arkansas	*	34	6-11	2-5	1-3	1-2-3	2	1	2	2	0	15

				Field G	oals	3-Poir	nt	F-Thro	ws		Rebo	unds							Sco	ring
SEASON	TEAM	GP-GS	MIN/AVG	FG-FGA	FG%	3FG-3FGA	3FG%	FT-FTA	FT%	OFF	DEF	TOT	AVG	PF-FO	Α	то	BLK	STL	PTS	AVG
2019-20	AUB	31-3	424/13.7	39-99	.394	5-35	.143	17-37	.459	24	59	83	2.7	52-0	11	25	4	8	100	3.2
2020-21	AUB	27-27	821/30.4	122-268	.455	44-130	.338	97-125	.776	27	122	149	5.5	62-0	78	89	5	24	385	14.3
2021-22	AUB	22-20	537/24.4	49-124	.395	8-39	.205	33-51	.647	14	64	78	3.5	42-0	28	47	2	14	139	6.3
2022-23	AUB	32-17	853/26.7	110-246	.447	36-103	.350	66-86	.767	26	124	150	4.7	66-2	44	59	8	27	322	10.1
тоти	AL	112-67	2636/23.5	320-737	.434	93-307	.303	213-299	.712	91	369	460	4.1	222-2	161	220	19	73	946	8.4

<u>23</u>

BABATUNDE AKINGBOLA

C | 6-10 | 245 | Sr. Ogun, Nigeria (McEachern HS [Ga.])



CAREER HONORS

- Two-Time SEC Basketball Leadership Council (2021-22 and 2022-23)
- 2020-21 SEC Academic Honor Roll
- 2019-20 First-Year SEC Academic Honor Roll

JUNIOR (2021-22)

Saw action in six games of the season with limited minutes off the bench ... Scored two points against Nebraska (12/11/21) ... Checked into the Tigers' NCAA Tournament First Round win over Jacksonville State (3/18/22) after not having played since December ... Represented Auburn as a member of the 2021-22 Southeastern Conference Basketball Leadership Council.

PERSONAL

Son of Akintayo and Temitayo Akingbola ... Has four sisters: Yinka, Laide, Kemi and Lola ... Goes by the nickname, "Stretch" ... Enrolled in the Harbert College of Business.

CAREER SUPERLATIVES

Points: 7 vs. Saint Joseph's (11/26/20)

Field Goals Made: 2 (five times)

Field Goals Attempted: 4 vs. Tennessee (2/27/21), at UCF (11/30/20)

3-Point Field Goals Made: 1 vs. Saint Joseph's (11/26/20)

3-Point Field Goals Attempted: 2 vs. Yale (12/4/21)

Free Throws Made: 2 (three times)

Free Throws Attempted: 5 vs. Saint Joseph's (11/26/20)

Rebounds: 8 vs. Saint Joseph's (11/26/20)

Assists: 2 vs. Appalachian State (12/22/20)

Blocks: 5 vs. Missouri (1/26/21)

Steals: 2 vs. Saint Joseph's (11/26/20), vs. Memphis (12/12/10)

Minutes Played: 26 vs. Saint Joseph's (11/26/20)

Double-Figure Games: None 20-Point Games: None 10-Rebound Games: None Double-Doubles: None

Dunks: 11

GAME-BY-GAME STATISTICS

Орр.	GS			3FG-A	FT-A	O-D-T	PF	Α			BLK	
George Mason	1	1	0-0	0-0	1-2	1-0-1	0	0	0	0	0	1
USF		DNP										
Winthrop		4	0-2	0-0	0-0	1-0-1	0	0	0	- 1	0	0
Texas Southern	1	8	0-3	0-1	0-0	0-0-0	1	0	0	0	1	0
vs. Bradley		1	0-0	0-0	0-0	0-0-0	0	0	0	0	0	0
vs. Northweste	rn	DNP										
Saint Louis		DNP										
Colgate		DNP										
vs. Memphis		DNP										
Georgia State		DNP										
at USC		DNP										
at Washington		DNP										
Florida		DNP										
at Georgia		DNP										
Arkansas		DNP										
at Ole Miss		DNP										
Miss. State		DNP										
at LSU		DNP										
at S. Carolina		DNP										
Texas A&M		DNP										
at West Va.		DNP										
Georgia		DNP										
at Tennessee		DNP										
at Texas A&M		DNP										
Alabama		DNP										
Missouri		DNP										
at Vanderbilt		DNP										
Ole Miss		DNP										
at Kentucky		DNP										
at Alabama		DNP										
Tennessee		DNP										
vs. Arkansas		DNP										

SEASON	TEAM	GP-GS	MIN/AVG	FG-FGA	FG%	3FG-3FGA	3FG%	FT-FTA	FT%	OFF	DEF	тот	AVG	PF-FO	A	то	BLK	STL	PTS	AVG
2019-20	AUB	13-0	29/2.3	1-4	.250	0-1	.000	0-0	.000	1	3	4	0.3	7-0	2	3	5	0	2	0.2
2020-21	AUB	27-0	295/10.9	21-44	.477	1-4	.250	8-23	.348	35	34	69	2.6	49-0	5	16	25	9	51	1.9
2021-22	AUB	6-0	20/3.3	1-6	.167	0-3	.000	0-0	.000	0	5	5	0.8	2-0	1	2	3	0	2	0.3
2022-23	AUB	4-0	15/3.7	0-5	.000	0-1	.000	1-2	.500	2	0	2	0.5	1-0	0	0	1	1	1	0.3
TOTA	AL	50-0	359/7.2	23-59	.390	1-9	.111	9-25	.360	38	42	80	1.6	59-0	8	21	34	10	56	1.1

G | 6-4 | 215 | Sr. Birmingham, Ala. (Mountain Brook HS)



CAREER HONORS

- 2022-23 Academic All-District Team
- Two-Time SEC Academic Honor Roll (2020-21 and 2021-22)
- 2021 NABC Honors Court
- 2019-20 First-Year SEC Academic Honor Roll

JUNIOR (2021-22)

Played in 20 games of the season averaging 2.0 points and 0.7 rebounds per game ... Increased his role off the bench in the first half of the season, before missing seven games due to injury ... First action since early January came against Texas A&M (2/12/22) ... Connected on 8-of-17 three pointers (.471), the best percentage from long range on the team ... Reset his career high with eight points on 3-of-6 shooting from the field against Nebraska (12/11/21) ... Played 16 minutes with a crucial 3-pointer to lift the Tigers to a second-half comeback at Saint Louis (12/18/21) ... Hit multiple 3-pointers in three games ... Named to the SEC Academic Honor Roll ... AD Honor Roll student.

PERSONAL

Son of Elan and Jennifer Berman ... Has two siblings, Josie and Lev ... His grandfather, Floyd Berman, ran track and played lacrosse at Virginia ... His uncle, Dan Berman, played baseball at Brandeis ... His grandfather, Eddie Phillips, played football at East Mississippi ... Enrolled in the College of Architecture, Design and Construction.

Points: 8 (four times)

Field Goals Made: 3 (four times)

Field Goals Attempted: 6 vs. Nebraska (12/11/21)

3-Point Field Goals Made: 2 (six times)

3-Point Field Goals Attempted:

4 at Vanderbilt (2/18/23), at South Carolina (1/23/21)

Free Throws Made: 1 (four times)

Free Throws Attempted: 2 at South Carolina (1/21/23),

vs. Mississippi State (1/14/23)

Rebounds: 4 vs. Texas A&M (1/25/23), vs. North Alabama (12/14/21)

Assists: 1 (eight times)

Blocks: 1 vs. North Alabama (12/14/21)

Steals: 1 (11 times)
Minutes Played: 19 vs. Nebraska (12/11/21)

Double-Figure Games: None 20-Point Games: None 10-Rebound Games: None Double-Doubles: None

Dunks: None

Орр.	GS	Min.	FG-A	3FG-A	FT-A	O-D-T	PF	Α	ТО	STL	BLK	PTS
George Mason		2	0-0	0-0	0-0	0-0-0	0	0	0	0	0	0
USF		DNP										
Winthrop		DNP										
Texas Southern		2	0-0	0-0	0-0	0-1-1	1	0	0	0	0	0
vs. Bradley		DNP										
vs. Northwester	rn	DNP										
Saint Louis		DNP										
Colgate		11	1-3	1-2	0-0	0-0-0	0	0	0	1	0	3
vs. Memphis		DNP										
Georgia State		5	0-1	0-1	0-0	0-0-0	0	0	0	1	0	0
at USC		DNP										
at Washington		9	1-1	1-1	0-0	0-0-0	2	1	0	0	0	3
Florida		DNP										
at Georgia		3	1-1	1-1	0-0	0-1-1	1	0	0	0	0	3
Arkansas		DNP										
at Ole Miss		3	0-0	0-0	0-0	0-0-0	1	0	0	0	0	0
Miss. State		12	1-2	0-1	1-2	1-2-3	2	0	- 1	0	0	3
at LSU		16	3-4	1-2	1-1	1-0-1	2	0	0	0	0	8
at S. Carolina		8	0-1	0-1	1-2	2-0-2	2	0	- 1	0	0	1
Texas A&M		10	1-2	0-1	0-0	0-4-4	0	1	0	1	0	2
at West Va.		9	1-2	1-1	0-0	0-0-0	1	0	0	0	0	3
Georgia		11	1-3	0-2	0-0	1-0-1	1	0	1	1	0	2
at Tennessee		8	0-1	0-0	0-0	2-0-2	1	0	0	0	0	0
at Texas A&M		7	1-4	1-3	0-0	0-0-0	2	0	1	0	0	3
Alabama		9	0-1	0-1	0-0	0-0-0	2	- 1	0	1	0	0
Missouri		15	3-4	2-2	0-0	1-0-1	1	0	1	0	0	8
at Vanderbilt		13	3-5	2-4	0-0	1-0-1	2	0	0	0	0	8
Ole Miss		9	0-0	0-0	0-0	1-2-3	2	0	1	0	0	0
at Kentucky		13	0-3	0-2	0-0	0-0-0	1	0	0	1	0	0
at Alabama		15	1-2	1-1	0-0	0-3-3	2	0	- 1	0	0	3
Tennessee		9	1-3	0-1	0-0	1-1-2	1	0	0	0	0	2
vs. Arkansas		5	0-0	0-0	0-0	0-2-2	2	0	1	1	0	0

				Field G	ioals	3-Poir	nt	F-Thr	ows	l	Rebo	unds	5						Sco	ring
SEASON	TEAM	GP-GS	MIN/AVG	FG-FGA	FG%	3FG-3FGA	3FG%	FT-FTA	FT%	OFF	DEF	TOT	AVG	PF-FO	Α	то	BLK	STL	PTS	AVG
2019-20	AUB	2-0	3/1.4	0-1	.000	0-0	.000	0-0	.000	0	0	0	0.0	0-0	0	0	0	0	0	0.0
2020-21	AUB	11-0	29/2.7	4-12	.333	4-11	.364	1-1	1.000	0	2	2	0.2	1-0	0	0	0	0	13	1.2
2021-22	AUB	20-0	166/8.3	16-40	.400	8-17	.471	0-1	.000	8	6	14	0.7	18-0	6	3	1	5	40	2.0
2022-23	AUB	23-0	213/9.3	19-43	.442	11-27	.407	3-5	.600	11	16	27	1.2	29-0	3	8	0	7	52	2.3
TOTA	AL	56-0	411/7.3	39-96	.406	23-55	.418	4-7	.571	19	24	43	0.8	48-0	9	11	1	12	105	1.9

25

CHANDLER LEOPARD

G | 6-3 | 195 | Sr. Athens, Ala. (Athens HS)



CAREER HONORS

- Two-Time SEC Academic Honor Roll (2020-21 and 2021-22)
- 2021 NABC Honors Court

JUNIOR (2021-22)

Member of the scout team ... Played in nine games of the season including minutes against Yale (12/4/21) and North Alabama (12/14/21) ... Tied his career high with 3-pointers versus ULM (11/12/21) and Ole Miss (2/23/22) ... AD Honor Roll student ... Named to the SEC Academic Honor Roll.

SOPHOMORE (2020-21)

Appeared in three games off the bench ... Made his collegiate debut against Texas Southern (12/15/20) ... Scored his first career points on a 3-pointer versus Troy (12/19/20) ... Also added an offensive rebound ... Saw action versus Appalachian State (12/22/20) ... Named to the SEC Academic Honor Roll and NABC Honors Court.

PERSONAL

Son of Larry and Shane and Leopard \dots Has one sister, Emily \dots Enrolled in the Ginn College of Engineering.

CAREER SUPERLATIVES

Points: 3 (three times)

Field Goals Made: 1 (three times)
Field Goals Attempted: 2 (three times)
3-Point Field Goals Made: 1 (three times)

3-Point Field Goals Attempted: 2 vs. Troy (12/19/20), vs. Yale (12/4/21)

Free Throws Made: None Free Throws Attempted: None Rebounds: 1 (three times)

Assists: None Blocks: None Steals: None

Minutes Played: 3 vs. Troy (12/19/20) Double-Figure Games: None 20-Point Games: None 10-Rebound Games: None

Double-Doubles: None

Dunks: None

GAME-BY-GAME STATISTICS

Орр.	GS	Min.	FG-A	3FG-A	FT-A	O-D-T	PF	Α	ТО	STL E	BLK	PTS
George Mason		1	0-0	0-0	0-0	0-0-0	0	0	0	0	0	0
USF		DNP										
Winthrop		DNP										
Texas Southern	n	1	0-0	0-0	0-0	0-0-0	0	0	0	0	0	0
vs. Bradley		DNP										
vs. Northweste	rn	DNP										
Saint Louis		DNP										
Colgate		1	0-0	0-0	0-0	0-0-0	0	0	0	0	0	0
vs. Memphis		DNP										
Georgia State		DNP										
at USC		DNP										
at Washington		DNP										
Florida		DNP										
at Georgia		DNP										
Arkansas		DNP										
at Ole Miss		DNP										
Miss. State		DNP										
at LSU		DNP										
at S. Carolina		DNP										
Texas A&M		DNP										
at West Va.		DNP										
Georgia		1	0-0	0-0	0-0	0-0-0	0	0	0	0	0	0
at Tennessee		DNP										
at Texas A&M		DNP										
Alabama		DNP										
Missouri		2	0-2	0-1	0-0	1-0-1	0	0	0	0	0	0
at Vanderbilt		DNP										
Ole Miss		DNP										
at Kentucky		DNP										
at Alabama		DNP										
at Tennessee		DNP										
vs. Arkansas		DNP										

				Field G	ioals	3-Poir	nt	F-Thr	ows	l	Rebo	unds							Sco	ring
SEASON	TEAM	GP-GS	MIN/AVG	FG-FGA	FG%	3FG-3FGA	3FG%	FT-FTA	FT%	OFF	DEF	TOT A	١VG	PF-FO	Α	то	BLK	STL	PTS	AVG
2020-21	AUB	3-0	4/1.4	1-2	.500	1-2	.500	0-0	.000	1	0	1	0.3	0-0	0	0	0	0	3	1.0
2021-22	AUB	9-0	13/1.5	2-5	.400	2-5	.400	0-0	.000	0	1	1	0.1	0-0	0	0	0	0	6	0.7
2022-23	AUB	6-0	4/0.7	0-2	.000	0-1	.000	0-0	.000	1	0	1	0.2	0-0	0	0	0	0	0	0.0
ТОТ	AL	18-0	22/1.2	3-9	.333	3-8	.375	0-0	.000	2	1	3 (0.2	0-0	0	0	0	0	9	0.5

44

DYLAN CARDWELL

C | 6-11 | 256 | Jr. Augusta, Ga. (McEachern HS)



CAREER HONORS

- 2022-23 Academic All-District Team
- 2021-22 SEC Community Service Team
- 2021-22 SEC Academic Honor Roll
- 2020-21 First-Year SEC Academic Honor Roll

SOPHOMORE (2021-22)

Played in all 34 games of the season averaging 11.6 minutes off the bench ... Also averaged 3.0 points, 3.0 rebounds and 1.2 blocks per game ... Ranked second on the team in blocked shots (42) and third in offensive rebounds (53) ... Shot .735 (25-of-34) from the field in his last 14 contests ... Brought down a season-high seven rebounds against ULM (11/12/21) and Florida (1/8/22) ... Recorded four points, four boards and three blocks in the team's first meeting of the season versus Georgia (1/19/22) ... Streak of 14-consecutive games with a blocked shot snapped at Missouri ... Tallied six points, two assists and two steals in overtime win at Mississippi State (3/2/22) ... Named to the SEC Community Service Team and SEC Academic Honor Roll ... AD Honor Roll student.

PERSONAL

Enrolled in the Harbert College of Business.

CAREER SUPERLATIVES

Points: 10 vs. Ole Miss (2/6/21), vs. Yale (12/4/21)

Field Goals Made: 5 vs. Ole Miss (2/6/21), vs. Yale (12/4/21)

Field Goals Attempted: 8 vs. Missouri (2/14/23)

3-Point Field Goals Made: 1 vs. Mississippi State (3/6/21)

3-Point Field Goals Attempted: 1 (three times)

Free Throws Made: 6 vs. Missouri (1/26/21)

Free Throws Attempted: 7 vs. Missouri (1/26/21)

Rebounds: 10 vs. Missouri (2/14/23)

Assists: 3 (three times)

Blocks: 5 vs. USF (11/11/22), vs. George Mason (11/7/22)

Steals: 4 at South Carolina (1/4/22)

Minutes Played: 29 vs. Ole Miss (2/6/21)

Double-Figure Games: 2 20-Point Games: None

10-Rebound Games: 1

Double-Doubles: None

Dunks: 66

GAME-BY-GAME STATISTICS

Орр.	GS	Min.	FG-A	3FG-A	FT-A	O-D-T	PF	Α	ТО	STL	BLK	PTS
George Mason		14	1-1	0-0	0-0	5-4-9	2	2	- 1	0	5	2
USF		18	2-2	0-0	3-4	1-1-2	- 1	1	1	1	5	7
Winthrop		16	3-3	0-0	0-2	4-2-6	2	2	0	2	4	6
Texas Southern	*	20	3-3	0-0	0-0	1-2-3	3	0	- 1	- 1	3	6
vs. Bradley		20	3-4	0-0	0-0	3-5-8	1	3	0	0	0	6
vs. Northweste	rn	15	2-4	0-0	0-0	3-2-5	2	- 1	- 1	0	2	4
Saint Louis		17	0-1	0-0	0-0	1-4-5	3	- 1	2	- 1	- 1	0
Colgate		18	4-4	0-0	1-2	0-6-6	3	- 1	- 1	- 1	3	9
vs. Memphis		16	3-3	0-0	1-2	3-2-5	2	- 1	- 1	0	2	7
Georgia State		12	2-2	0-0	1-2	2-1-3	3	0	0	0	2	5
at USC		10	2-2	0-0	0-0	2-3-5	1	- 1	0	0	0	4
at Washington		12	3-3	0-0	0-0	2-2-4	1	2	1	1	0	6
Florida		13	1-2	0-0	0-1	1-2-3	2	2	- 1	0	- 1	2
at Georgia		8	0-2	0-0	0-0	0-2-2	- 1	- 1	0	0	- 1	0
Arkansas		10	1-1	0-0	0-0	1-0-1	2	0	0	0	0	2
at Ole Miss		10	2-3	0-0	0-0	1-3-4	0	0	- 1	0	0	4
Miss. State		15	2-3	0-0	0-0	2-0-2	2	- 1	0	0	0	4
at LSU		17	2-3	0-1	0-2	3-4-7	3	2	0	0	2	4
at S. Carolina		9	1-1	0-0	0-0	0-0-0	2	2	0	- 1	2	2
Texas A&M		6	0-0	0-0	0-0	0-0-0	2	0	3	0	2	0
at West Va.		12	1-1	0-0	0-0	0-3-3	3	2	0	0	0	2
Georgia		18	4-5	0-0	0-4	1-4-5	4	3	1	0	- 1	8
at Tennessee		DNP										
at Texas A&M		9	1-1	0-0	0-1	3-0-3	4	- 1	0	0	0	2
Alabama		11	1-1	0-0	0-0	3-0-3	0	2	2	0	0	2
Missouri		16	4-8	0-0	0-0	5-5-10	0	- 1	- 1	0	3	8
at Vanderbilt		11	1-2	0-0	0-0	1-1-2	2	0	0	- 1	0	2
Ole Miss		10	1-2	0-0	0-0	1-1-2	2	- 1	0	0	2	2
at Kentucky		14	1-1	0-0	0-0	2-3-5	3	0	0	0	0	2
at Alabama		11	0-1	0-0	0-1	2-2-4	4	0	2	0	0	0
Tennessee		DNP										
vs. Arkansas		14	3-3	0-0	1-1	1-0-1	1	1	0	0	1	7

			Field G	oals	3-Poi	nt	F-Thr	ows		Rebo	unds							Sco	ring
SEASON TEAM	GP-GS	MIN/AVG	FG-FGA	FG%	3FG-3FGA	3FG%	FT-FTA	FT%	OFF	DEF	TOT	AVG	PF-FO	Α	то	BLK	STL	PTS	AVG
2020-21 AUB	27-0	409/15.1	43-61	.705	1-1	1.000	16-28	.571	49	49	98	3.6	57-1	13	41	17	12	103	3.8
2021-22 AUB	34-0	394/11.6	49-71	.690	0-1	.000	4-10	.400	53	49	102	3.0	60-0	18	9	42	18	102	3.0
2022-23 AUB	30-1	410/13.7	54-72	.750	0-1	.000	7-22	.318	54	64	118	3.9	61-0	34	20	42	9	115	3.8
TOTAL	91-1	1213/13.3	146-204	.716	1-3	.333	27-60	.450	156	162	318	3.5	178-1	65	70	101	39	320	3.5

222 | 23 OVERALL STATISTICS

Game Records

Record	Overall	Home	Away	Neutral
ALL GAMES	20-12	14-2	4-8	2-2
CONFERENCE	10-8	7-2	3-6	0-0
NON-CONFERENCE	10-4	7-0	1-2	2-2

Score by Periods

Team	1st	2nd	ОТ	тот
Auburn	1058	1259	10	2327
Opponents	976	1155	15	2146

Team Box Score

					Tota		3-Poir	nt	F-Thre	ow		Reb	ounds									
No.	Player	GP-GS	MIN	AVG	FG-FGA	FG%	3FG-3FGA	3FG%	FT-FTA	FT%	OFF	DEF	тот	AVG	PF	DQ	Α	то	BLK	STL	PTS	AVG
4	BROOME, Johni	31-31	813:00	26.2	183-346	.529	8-29	.276	60-103	.583	89	170	259	8.4	94	4	42	54	72	29	434	14.0
1	GREEN JR., Wendell	32-32	900:13	28.1	125-344	.363	41-139	.295	152-182	.835	12	94	106	3.3	63	1	133	87	1	55	443	13.8
2	WILLIAMS, Jaylin	31-31	870:17	28.1	126-269	.468	38-106	.358	53-69	.768	40	110	150	4.8	72	2	70	37	25	35	343	11.1
22	FLANIGAN, Allen	32-17	853:24	26.7	110-246	.447	36-103	.350	66-86	.767	26	124	150	4.7	66	2	44	59	8	27	322	10.1
0	JOHNSON, K.D.	31-0	676:53	21.8	85-222	.383	33-101	.327	71-102	.696	15	45	60	1.9	69	0	41	47	1	35	274	8.8
44	CARDWELL, Dylan	30-1	409:45	13.7	54-72	.750	0-1	.000	7-22	.318	54	64	118	3.9	61	0	34	20	42	9	115	3.8
5	MOORE, Chris	29-16	430:42	14.9	37-73	.507	9-22	.409	25-35	.714	34	28	62	2.1	46	0	18	21	9	14	108	3.7
12	JASPER, Zep	32-32	577:34	18.0	32-98	.327	19-66	.288	9-13	.692	9	20	29	0.9	51	2	15	9	1	15	92	2.9
10	WESTRY, Chance	11-0	104:53	9.5	12-38	.316	0-14	.000	3-7	.429	4	4	8	0.7	17	0	11	9	2	8	27	2.5
24	BERMAN, Lior	23-0	213:17	9.3	19-43	.442	11-27	.407	3-5	.600	11	16	27	1.2	29	0	3	8	0	7	52	2.3
21	TRAORE, Yohan	24-0	237:46	9.9	20-50	.400	5-26	.192	8-23	.348	15	20	35	1.5	16	0	6	11	2	0	53	2.2
3	DONALDSON, Tre	30-0	315:14	10.5	23-67	.343	8-27	.296	9-16	.563	3	40	43	1.4	30	1	37	18	0	21	63	2.1
23	AKINGBOLA, Babatunde	4-0	14:56	3.7	0-5	.000	0-1	.000	1-2	.500	2	0	2	0.5	1	0	0	0	1	1	1	0.3
55	HARPER, Jalen	2-0	00:55	0.5	0-0	.000	0-0	.000	0-0	.000	0	0	0	0.0	0	0	0	0	0	0	0	0.0
20	SOBERA, Carter	3-0	01:45	0.6	0-0	.000	0-0	.000	0-0	.000	0	0	0	0.0	0	0	0	0	0	0	0	0.0
25	LEOPARD, Chandler	6-0	04:28	0.7	0-2	.000	0-1	.000	0-0	.000	1	0	1	0.2	0	0	0	0	0	0	0	0.0
Tea	ım										60	49	109					19				
Tot	tal	32	6425		826-1875	.441	208-663	.314	467-665	.702	375	784	1159	36.2	615	12	454	399	164	256	2327	72.7
Op	ponents	32	6445		735-1807	.407	178-618	.288	498-706	.705	370	752	1122	35.1	567	11	358	427	104	230	2146	67.1

Team Statistics

	AUB	OPP
Scoring	2327	2146
Points per game	72.7	67.1
Scoring margin	+5.7	-
Field goals-att	826-1875	735-1807
Field goal pct	.441	.407
3 point fg-att	208-663	178-618
3-point FG pct	.314	.288
3-pt FG made per game	6.5	5.6
Free throws-att	467-665	498-706
Free throw pct	.702	.705
F-Throws made per game	14.6	15.6
Rebounds	1159	1122
Rebounds per game	36.2	35.1
Rebounding margin	+1.2	-
Assists	454	358
Assists per game	14.2	11.2
Turnovers	399	427
Turnovers per game	12.5	13.3
Turnover margin	+0.9	-
Assist/turnover ratio	1.1	0.8
Steals	256	230
Steals per game	8.0	7.2
Blocks	164	104
Blocks per game	5.1	3.3
Winning streak	0	-
Home win streak	3	-
Attendance	145936	146138
Home games-Avg/Game	16-9121	12-12178
Neutral site-Avg/Game	-	4-2476

Team Results

ream Results				
Date	Opponent		Score	Att.
11/07/2022	George Mason	W	70-52	9121
11/11/2022	South Fla.	W	67-59	9121
11/15/2022	Winthrop	W	89-65	9121
11/18/2022	Texas Southern	W	72-56	9121
11/22/2022	vs Bradley	W	85-64	951
11/23/2022	vs Northwestern	W	43-42	1156
11/27/2022	Saint Louis	W	65-60	9121
12/02/2022	Colgate	W	93-66	9121
12/10/2022	vs Memphis	L	73-82	7795
12/14/2022	Georgia St.	W	72-64	9121
12/18/2022	at Southern California	L	71-74	4517
12/21/2022	at Washington	W	84-61	8502
12/28/2022	Florida	W	61-58	9121
01/04/2023	at Georgia	L	64-76	10232
01/07/2023	Arkansas	W	72-59	9121
01/10/2023	at Ole Miss	W	82-73	5973
01/14/2023	Mississippi St.	W	69-63	9121
01/18/2023	at LSU	W	67-49	9967
01/21/2023	at South Carolina	W	81-66	13048
01/25/2023	Texas A&M	L	63-79	9121
01/28/2023	at West Virginia	L	77-80	14116
02/01/2023	Georgia	W	94-73	9121
02/04/2023	at Tennessee	L	43-46	21678
02/07/2023	at Texas A&M	L	78-83	10248
02/11/2023	Alabama	L	69-77	9121
02/14/2023	Missouri	W	89-56	9121
02/18/2023	at Vanderbilt	L	65-67	14030
02/22/2023	Ole Miss	W	78-74	9121
02/25/2023	at Kentucky	L	54-86	20353
03/01/2023	at Alabama	Lot	85-90	13474
03/04/2023	Tennessee	W	79-70	9121
03/09/2023	vs Arkansas	L	73-76	0



Game Records

Record	Overall	Home	Away	Neutral
ALL GAMES	10-8	7-2	3-6	0-0
CONFERENCE	10-8	7-2	3-6	0-0
NON-CONFERENCE	0-0	0-0	0-0	0-0

Score by Periods

Team	1st	2nd	ОТ	тот
Auburn	599	684	10	1293
Opponents	543	687	15	1245

Team Box Score

	III DOX SCOIE				Takal	1	2 Dai:		F-Thro			Daba										
No.	Player		:	:	Total		3-Poir						unds							-		
	,	GP-GS	MIN	AVG	FG-FGA	FG%	3FG-3FGA	3FG%	FT-FTA	FT%	OFF	DEF	TOT	AVG	PF	DQ	Α	то	BLK	STL	PTS	AVG
1	GREEN JR., Wendell	18-18	542:16	30.1	77-213	.362	25-82	.305	93-111	.838	10	50	60	3.3	35	0	80	42	0	39	272	15.1
4	BROOME, Johni	18-18	498:21	27.7	113-211	.536	7-22	.318	39-59	.661	54	101	155	8.6	56	2	26	32	39	14	272	15.1
2	WILLIAMS, Jaylin	18-18	526:25	29.2	78-170	.459	24-70	.343	29-35	.829	22	60	82	4.6	47	2	47	23	13	17	209	11.6
22	FLANIGAN, Allen	18-14	508:06	28.2	70-154	.455	21-57	.368	41-50	.820	13	76	89	4.9	39	2	24	28	2	17	202	11.2
0	JOHNSON, K.D.	18-0	387:40	21.5	42-116	.362	18-50	.360	33-54	.611	9	26	35	1.9	36	0	20	22	0	17	135	7.5
12	JASPER, Zep	18-18	329:53	18.3	16-50	.320	11-37	.297	7-9	.778	5	13	18	1.0	32	2	11	5	1	8	50	2.8
44	CARDWELL, Dylan	16-0	192:33	12.0	22-36	.611	0-1	.000	0-9	.000	26	27	53	3.3	33	0	16	11	14	2	44	2.8
24	BERMAN, Lior	16-0	167:36	10.5	16-36	.444	8-22	.364	3-5	.600	11	13	24	1.5	23	0	2	7	0	4	43	2.7
5	MOORE, Chris	15-4	203:38	13.6	11-26	.423	1-9	.111	5-9	.556	15	13	28	1.9	21	0	11	11	4	5	28	1.9
3	DONALDSON, Tre	18-0	186:31	10.4	9-34	.265	4-15	.267	4-6	.667	0	20	20	1.1	14	0	17	9	0	9	26	1.4
21	TRAORE, Yohan	11-0	77:18	7.0	5-16	.313	2-10	.200	0-2	.000	3	6	9	0.8	8	0	2	4	1	0	12	1.1
20	SOBERA, Carter	1-0	00:50	0.8	0-0	.000	0-0	.000	0-0	.000	0	0	0	0.0	0	0	0	0	0	0	0	0.0
25	LEOPARD, Chandler	3-0	02:58	1.0	0-2	.000	0-1	.000	0-0	.000	1	0	1	0.3	0	0	0	0	0	0	0	0.0
10	WESTRY, Chance	1-0	00:55	0.9	0-0	.000	0-0	.000	0-0	.000	0	0	0	0.0	1	0	0	0	0	0	0	0.0
Tea	am										37	30	67					13				
Tot	tal	18	3625		459-1064	.431	121-376	.322	254-349	.728	206	435	641	35.6	345	8	256	207	74	132	1293	71.8
Op	ponents	18	3645		410-1002	.409	108-373	.290	317-434	.730	206	444	650	36.1	314	4	208	221	66	122	1245	69.2

Team Statistics

	AUB	OPP
Scoring	1293	1245
Points per game	71.8	69.2
Scoring margin	+2.7	-
Field goals-att	459-1064	410-1002
Field goal pct	.431	.409
3 point fg-att	121-376	108-373
3-point FG pct	.322	.290
3-pt FG made per game	6.7	6.0
Free throws-att	254-349	317-434
Free throw pct	.728	.730
F-Throws made per game	14.1	17.6
Rebounds	641	650
Rebounds per game	35.6	36.1
Rebounding margin	-0.5	-
Assists	256	208
Assists per game	14.2	11.6
Turnovers	207	221
Turnovers per game	11.5	12.3
Turnover margin	+0.8	-
Assist/turnover ratio	1.2	0.9
Steals	132	122
Steals per game	7.3	6.8
Blocks	74	66
Blocks per game	4.1	3.7
Winning streak	1	-
Home win streak	3	-
Attendance	82089	119003
Home games-Avg/Game	9-9121	9-13223
Neutral site-Avg/Game	_ [0-0

Team Results

	leam Results				
	Date	Opponent		Score	Att.
1	12/28/2022	Florida	W	61-58	9121
l	01/04/2023	at Georgia	L	64-76	10232
l	01/07/2023	Arkansas	w	72-59	9121
1	01/10/2023	at Ole Miss	w	82-73	5973
l	01/14/2023	Mississippi St.	W	69-63	9121
1	01/18/2023	at LSU	W	67-49	9967
l	01/21/2023	at South Carolina	W	81-66	13048
İ	01/25/2023	Texas A&M	L	63-79	9121
1	02/01/2023	Georgia	W	94-73	9121
l	02/04/2023	at Tennessee	L	43-46	21678
İ	02/07/2023	at Texas A&M	L	78-83	10248
1	02/11/2023	Alabama	L	69-77	9121
l	02/14/2023	Missouri	w	89-56	9121
l	02/18/2023	at Vanderbilt	L	65-67	14030
ı	02/22/2023	Ole Miss	w	78-74	9121
l	02/25/2023	at Kentucky	L	54-86	20353
ł	03/01/2023	at Alabama	Lot	85-90	13474
	03/04/2023	Tennessee	W	79-70	9121

TEAM AND OPPONENT SUPERLATIVES

	AUBURN G	AMŁ	HIGHS	
POINTS	94		Georgia (02/01/2023)	
	93		Colgate (12/02/2022)	
	89		Missouri (02/14/2023)	
	89		Winthrop (11/15/2022)	
	85		at Alabama (03/01/2023)	
FIELD GOALS MADE	85		vs Bradley (N) (11/22/2022)	
FIELD GOALS MADE	37		Colgate (12/02/2022) Georgia (02/01/2023)	
FIELD GOAL ATTEMPTS	73		Winthrop (11/15/2022)	
FIELD GOAL ATTEMPTS	71		George Mason (11/07/2022)	
FIELD GOAL PERCENTAGE	.564	(31-55)		_
TIELD GOAL I ENGLINAGE	.563			
3 PT FG MADE	12	(000)	at Alabama (03/01/2023)	_
	11		Mississippi St. (01/14/2023)	
3 PT FG ATTEMPTS	28		at Georgia (01/04/2023)	
	27		at Tennessee (02/04/2023)	
	27		Texas Southern (11/18/2022)	
3 PT FG PERCENTAGE	.600			
	.500	(9-18)	Missouri (02/14/2023)	
FREE THROWS MADE	22		Ole Miss (02/22/2023)	
	22		Alabama (02/11/2023)	
FREE THROW ATTEMPTS	32		South Fla. (11/11/2022)	
	30	(00.04)	Georgia St. (12/14/2022)	
FREE THROW PERCENTAGE	.917	(22-24)		
REBOUNDS	.840	(22-20)	Alabama (02/11/2023) Winthrop (11/15/2022)	
REBOUNDS	48		Missouri (02/14/2023)	
	48		George Mason (11/07/2022)	
ASSISTS	22		Georgia (02/01/2023)	
A331313	22		at Washington (12/21/2022)	
STEALS	14		Texas Southern (11/18/2022)	_
	14		George Mason (11/07/2022)	
BLOCKED SHOTS	11		Georgia St. (12/14/2022)	
	11		Saint Louis (11/27/2022)	
	11		Winthrop (11/15/2022)	
TURNOVERS	23		at Southern California (12/18/2022)	
	20		Mississippi St. (01/14/2023)	
	20		Texas Southern (11/18/2022)	
	20		South Fla. (11/11/2022)	
FOULS	29		at Alabama (03/01/2023) at Texas A&M (02/07/2023)	

0	PPONENT (SAME	HIGHS
POINTS	90		at Alabama (03/01/2023)
	86		at Kentucky (02/25/2023)
	83		at Texas A&M (02/07/2023)
	82		vs Memphis (N) (12/10/2022)
	80		at West Virginia (01/28/2023)
FIELD GOALS MADE	32		at Kentucky (02/25/2023)
	30		vs Memphis (N) (12/10/2022)
FIELD GOAL ATTEMPTS	66		at Alabama (03/01/2023)
	65		Saint Louis (11/27/2022)
FIELD GOAL PERCENTAGE	.592	(29-49)	Alabama (02/11/2023)
	.561	(32-57)	at Kentucky (02/25/2023)
3 PT FG MADE	14		Georgia (02/01/2023)
	9		at West Virginia (01/28/2023)
	9		at Ole Miss (01/10/2023)
PT FG ATTEMPTS	34		Georgia (02/01/2023)
	31		at Alabama (03/01/2023)
PT FG PERCENTAGE	.615	(8-13)	at Kentucky (02/25/2023)
	.471	(8-17)	Tennessee (03/04/2023)
FREE THROWS MADE	31	1	at Texas A&M (02/07/2023)
	24		at Alabama (03/01/2023)
FREE THROW ATTEMPTS	39		at Texas A&M (02/07/2023)
	32		Ole Miss (02/22/2023)
	32		Arkansas (01/07/2023)
	32		at Georgia (01/04/2023)
FREE THROW PERCENTAGE	.933	(14-15)	
	.895	(17-19)	
REBOUNDS	47	(=: ==;	at Tennessee (02/04/2023)
	45		Arkansas (01/07/2023)
ASSISTS	16		Tennessee (03/04/2023)
	16		at Alabama (03/01/2023)
	16		at Kentucky (02/25/2023)
	16		at West Virginia (01/28/2023)
STEALS	14		Texas Southern (11/18/2022)
	13		at Southern California (12/18/2022)
BLOCKED SHOTS	8		at Ole Miss (01/10/2023)
SECONED SHOTS	8		vs Northwestern (N) (11/23/2022)
TURNOVERS	20		Texas Southern (11/18/2022)
	19		vs Arkansas (N) (03/09/2023)
	19		vs Memphis (N) (12/10/2022)
	19		George Mason (11/07/2022)
FOULS	25		Georgia St. (12/14/2022)
OULS	23		at South Carolina (01/21/2023)
	23		vs Memphis (N) (12/10/2022)
	23		South Fla. (11/11/2022)
	23		30UUI FId. (11/11/2022)

IIII	ח וגחוו	AME	IOMO
AUBI	UKN 6	AMŁ	LOWS
POINTS	43		at Tennessee (02/04/2023)
	43		vs Northwestern (N) (11/23/2022)
	54		at Kentucky (02/25/2023)
	61		Florida (12/28/2022)
	63		Texas A&M (01/25/2023)
FIELD GOALS MADE	13		at Tennessee (02/04/2023)
	13		vs Northwestern (N) (11/23/2022)
FIELD GOAL ATTEMPTS	47		at Southern California (12/18/2022)
	49		Texas A&M (01/25/2023)
	49		Georgia St. (12/14/2022)
FIELD GOAL PERCENTAGE	.236	(13-55)	at Tennessee (02/04/2023)
	.260	(13-50)	vs Northwestern (N) (11/23/2022)
3 PT FG MADE	3		at Tennessee (02/04/2023)
	3		Texas A&M (01/25/2023)
	3		at South Carolina (01/21/2023)
	3		Florida (12/28/2022)
	3		Georgia St. (12/14/2022)
	3		Saint Louis (11/27/2022)
3 PT FG ATTEMPTS	12		Georgia St. (12/14/2022)
	14		at Ole Miss (01/10/2023)
	14		Florida (12/28/2022)
3 PT FG PERCENTAGE	.111	(3-27)	at Tennessee (02/04/2023)
	.160	(4-25)	George Mason (11/07/2022)
FREE THROWS MADE	5		at Vanderbilt (02/18/2023)
	7		at LSU (01/18/2023)
FREE THROW ATTEMPTS	10		at Vanderbilt (02/18/2023)
	11		at LSU (01/18/2023)
FREE THROW PERCENTAGE	.500	(5-10)	at Vanderbilt (02/18/2023)
	.563	(9-16)	Colgate (12/02/2022)
REBOUNDS	19		vs Arkansas (N) (03/09/2023)
	23		at Kentucky (02/25/2023)
ASSISTS	4		at Kentucky (02/25/2023)
	5		at Tennessee (02/04/2023)
STEALS			Texas A&M (01/25/2023)
	4		Ole Miss (02/22/2023)
			vs Northwestern (N) (11/23/2022)
BLOCKED SHOTS	0		at Alabama (03/01/2023)
	1		at Kentucky (02/25/2023)
	1		Mississippi St. (01/14/2023) at Ole Miss (01/10/2023)
TURNOVERS	5		Georgia (02/01/2023)
IONNOVENS	6		Tennessee (03/04/2023)
FOULS	16		Tennessee (03/04/2023)
1000	16		Georgia (02/01/2023)
	16		at South Carolina (01/21/2023)
	16		at LSU (01/18/2023)
	16		Florida (12/28/2022)
	16		George Mason (11/07/2022)
	10		

OPPOI	VENT	GAMI	ELOWS
POINTS	42		vs Northwestern (N) (11/23/2022)
	46		at Tennessee (02/04/2023)
	49		at LSU (01/18/2023)
	52		George Mason (11/07/2022)
	56		Missouri (02/14/2023)
	56		Texas Southern (11/18/2022)
FIELD GOALS MADE	14		vs Northwestern (N) (11/23/2022)
	17		at Tennessee (02/04/2023)
	17		at LSU (01/18/2023)
FIELD GOAL ATTEMPTS	47		Florida (12/28/2022)
	49		Alabama (02/11/2023)
FIELD GOAL PERCENTAGE	.250	(14-56)	vs Northwestern (N) (11/23/2022)
	.270	(17-63)	at Tennessee (02/04/2023)
3 PT FG MADE	0		Mississippi St. (01/14/2023)
	1		Texas Southern (11/18/2022)
3 PT FG ATTEMPTS	11		vs Arkansas (N) (03/09/2023)
	11		vs Memphis (N) (12/10/2022)
	11		Texas Southern (11/18/2022)
3 PT FG PERCENTAGE	.000	(0-18)	Mississippi St. (01/14/2023)
	.083	(2-24)	vs Northwestern (N) (11/23/2022)
FREE THROWS MADE	3		George Mason (11/07/2022)
	4		Saint Louis (11/27/2022)
FREE THROW ATTEMPTS	8		George Mason (11/07/2022)
	13		vs Bradley (N) (11/22/2022)
FREE THROW PERCENTAGE	.286	(4-14)	Saint Louis (11/27/2022)
	.375	(3-8)	George Mason (11/07/2022)
REBOUNDS	19		at Southern California (12/18/2022)
	24		at Washington (12/21/2022)
ASSISTS	4		vs Northwestern (N) (11/23/2022)
	7		at LSU (01/18/2023)
	7		Mississippi St. (01/14/2023)
	7		at Washington (12/21/2022)
	7		South Fla. (11/11/2022)
STEALS	3		Tennessee (03/04/2023)
	3		George Mason (11/07/2022)
BLOCKED SHOTS	0		Georgia (02/01/2023)
	1		at Kentucky (02/25/2023)
	1		Ole Miss (02/22/2023)
	1		Texas A&M (01/25/2023)
	1		at Southern California (12/18/2022)
	1		vs Bradley (N) (11/22/2022)
TUDNOVEDS	1		South Fla. (11/11/2022)
TURNOVERS	8		vs Northwestern (N) (11/23/2022)
	9		at Tennessee (02/04/2023)
FOULC	9		Texas A&M (01/25/2023)
FOULS	11		at Vanderbilt (02/18/2023)
	13		at West Virginia (01/28/2023)
	13		at LSU (01/18/2023)
	13		at Washington (12/21/2022)
	13		Winthrop (11/15/2022)

INDIVIDUAL AND OPPONENT SUPERLATIVES

AURIU	RN INDI	VIDII	AL HIGHS
POINTS	27		Johni Broome at South Carolina (01/21/2023)
POINTS	24		Wendell Green Jr. vs Tennessee (03/04/2023)
	24		Wendell Green Jr. vs Alabama (02/11/2023)
	23		Wendell Green Jr. vs Ole Miss (02/22/2023)
	23		Wendell Green Ir. at Ole Miss (02/22/2023)
FIELD GOALS MADE	12		Johni Broome at South Carolina (01/21/2023)
TILLD GOALS MADE	9		Johni Broome at Georgia (01/04/2023)
	9		Johni Broome at Washington (12/21/2022)
	9		Johni Broome vs Winthrop (11/15/2022)
FIELD GOAL ATTEMPTS	19		Wendell Green Jr. vs Alabama (02/11/2023)
	18		Wendell Green Jr. at Texas A&M (02/07/2023)
FIELD GOAL PERCENTAGE (min 5 made)	.875	(7-8)	Johni Broome at Southern California (12/18/2022)
	.857	(6-7)	Allen Flanigan vs Missouri (02/14/2023)
3 PT FG MADE	5	(= .,	Jaylin Williams vs Mississippi St. (01/14/2023)
	4		K.D. Johnson at Alabama (03/01/2023)
	4		K.D. Johnson vs Missouri (02/14/2023)
	4		Wendell Green Jr. vs Alabama (02/11/2023)
	4		K.D. Johnson vs Colgate (12/02/2022)
	4		Wendell Green Jr. vs Winthrop (11/15/2022)
3 PT FG ATTEMPTS	9		Wendell Green Jr. vs Alabama (02/11/2023)
	9		Wendell Green Jr. at Tennessee (02/04/2023)
	9		K.D. Johnson vs George Mason (11/07/2022)
3 PT FG PERCENTAGE (min 2 made)	1.000	(2-2)	Lior Berman vs Missouri (02/14/2023)
	1.000	(2-2)	Chris Moore at Washington (12/21/2022)
	1.000	(2-2)	Chris Moore vs Memphis (N) (12/10/2022)
FREE THROWS MADE	11		Wendell Green Jr. vs Ole Miss (02/22/2023)
	11		Wendell Green Jr. at Ole Miss (01/10/2023)
	11		Wendell Green Jr. vs Georgia St. (12/14/2022)
FREE THROW ATTEMPTS	15		Wendell Green Jr. vs Georgia St. (12/14/2022)
	12		K.D. Johnson at Alabama (03/01/2023)
	12		Wendell Green Jr. vs Ole Miss (02/22/2023)
FREE THROW PERCENTAGE (min 3 made)	1.000	(11-11)	Wendell Green Jr. at Ole Miss (01/10/2023)
	1.000	(7-7)	Wendell Green Jr. vs Mississippi St. (01/14/2023)
	1.000	(7-7)	K.D. Johnson vs Northwestern (N) (11/23/2022)
	1.000	(6-6) (6-6)	Wendell Green Jr. vs Tennessee (03/04/2023)
	1.000	(5-5)	K.D. Johnson vs Alabama (02/11/2023)
	1.000	(5-5)	Wendell Green Jr. vs Arkansas (N) (03/09/2023)
	1.000	(4-4)	Wendell Green Jr. vs Missouri (02/14/2023) Jaylin Williams vs Arkansas (N) (03/09/2023)
	1.000	(4-4)	Wendell Green Jr. at Alabama (03/01/2023)
	1.000	(4-4)	Allen Flanigan vs Ole Miss (02/22/2023)
	1.000	(4-4)	Wendell Green Jr. at West Virginia (01/28/2023)
	1.000	(4-4)	Zep Jasper at South Carolina (01/21/2023)
	1.000	(4-4)	Jaylin Williams vs Arkansas (01/07/2023)
	1.000	(4-4)	Chris Moore vs Memphis (N) (12/10/2022)
	1.000	(4-4)	Allen Flanigan vs Bradlev (N) (12/20/2022)
	1.000	(3-3)	Allen Flanigan vs Missouri (02/14/2023)
	1.000	(3-3)	Jaylin Williams vs Missouri (02/14/2023)
	1.000	(3-3)	Allen Flanigan at Texas A&M (02/07/2023)
	1.000	(3-3)	Johni Broome vs Georgia (02/01/2023)
	1.000	(3-3)	Johni Broome at South Carolina (01/21/2023)
REBOUNDS	18	, , ,	Johni Broome vs Georgia (02/01/2023)
	13		Johni Broome vs Winthrop (11/15/2022)
ASSISTS	12		Wendell Green Jr. at South Carolina (01/21/2023)
	9		Wendell Green Jr. vs Missouri (02/14/2023)

	TIND	IVIDI	UAL HIGHS
POINTS	31		Erik Stevenson at West Virginia (01/28/2023)
	30		Tyrece Radford vs Texas A&M (01/25/2023)
	30		Gregory "GG" Jackson II at South Carolina (01/21/2023)
	28		Boogie Ellis at Southern California (12/18/2022)
	27		Kendric Davis vs Memphis (N) (12/10/2022)
FIELD GOALS MADE	10		Erik Stevenson at West Virginia (01/28/2023)
	10		Gregory "GG" Jackson II at South Carolina (01/21/2023)
FIELD GOAL ATTEMPTS	21		Gregory "GG" Jackson II at South Carolina (01/21/2023)
	19		Kendric Davis vs Memphis (N) (12/10/2022)
FIELD GOAL PERCENTAGE (min 5 made)	.833	(5-6)	Jaden Bradley vs Alabama (02/11/2023)
	.800	(8-10)	Oscar Tshiebwe at Kentucky (02/25/2023)
3 PT FG MADE	7		Erik Stevenson at West Virginia (01/28/2023)
	6		Mardrez McBride vs Georgia (02/01/2023)
3 PT FG ATTEMPTS	10		Wade Taylor IV at Texas A&M (02/07/2023)
	10		Erik Stevenson at West Virginia (01/28/2023)
3 PT FG PERCENTAGE (min 2 made)	1.000	(2-2)	Cason Wallace at Kentucky (02/25/2023)
	1.000	(2-2)	James White vs Ole Miss (02/22/2023)
	1.000	(2-2)	Kalik Brooks vs Georgia St. (12/14/2022)
FREE THROWS MADE	17		Liam Robbins at Vanderbilt (02/18/2023)
	13		Anthony Black vs Arkansas (01/07/2023)
FREE THROW ATTEMPTS	20		Liam Robbins at Vanderbilt (02/18/2023)
	16		Anthony Black vs Arkansas (01/07/2023)
FREE THROW PERCENTAGE (min 3 made)	1.000	(8-8)	DeAndre Gholston vs Missouri (02/14/2023)
	1.000	(8-8)	Matthew Murrell at Ole Miss (01/10/2023)
	1.000	(7-7)	Kendric Davis vs Memphis (N) (12/10/2022)
	1.000	(6-6)	Julian Phillips vs Tennessee (03/04/2023)
	1.000	(6-6)	Oscar Tshiebwe at Kentucky (02/25/2023)
	1.000	(6-6)	Meechie Johnson at South Carolina (01/21/2023)
	1.000	(6-6)	Kobe Johnson at Southern California (12/18/2022)
	1.000	(5-5)	Jimmy Bell Jr. at West Virginia (01/28/2023)
	1.000	(4-4)	Tyreke Key vs Tennessee (03/04/2023)
	1.000	(4-4)	Solomon Washington at Texas A&M (02/07/2023)
	1.000	(4-4)	Josiah-Jordan James at Tennessee (02/04/2023)
	1.000	(4-4)	Joe Toussaint at West Virginia (01/28/2023)
	1.000	(4-4)	Colin Castleton vs Florida (12/28/2022)
	1.000	(4-4)	Kyle Lofton vs Florida (12/28/2022)
	1.000	(4-4)	Cole Bajema at Washington (12/21/2022)
	1.000	(4-4)	Ty Berry vs Northwestern (N) (11/23/2022)
	1.000	(4-4)	Brooks Barnhizer vs Northwestern (N) (11/23/2022)
	1.000	(4-4)	Malevy Leons vs Bradley (N) (11/22/2022)
	1.000	(4-4)	Davon Barnes vs Texas Southern (11/18/2022)
	1.000	(4-4)	Sin'Cere McMahon vs Winthrop (11/15/2022)
REBOUNDS	17		Oscar Tshiebwe at Kentucky (02/25/2023)
	14		Josiah-Jordan James at Tennessee (02/04/2023)
			Kelton Talford vs Winthrop (11/15/2022)
ASSISTS	9		Cason Wallace at Kentucky (02/25/2023)
STEALS	9		Yuri Collins vs Saint Louis (11/27/2022)
SIEALS	6		Myles Burns vs Ole Miss (02/22/2023)
	6		Kobe Johnson at Southern California (12/18/2022)
BLOCKED SHOTS	5		Theo Akwuba at Ole Miss (01/10/2023)
	4		Colin Castleton vs Florida (12/28/2022)

GAME ONE | NO. 15 AUBURN 70, GEORGE MASON 52



Official Basketball Box Score - Final **George Mason at Auburn** 11/07/22 Neville Arena, Auburn Auburn Men's Basketball vs. George Mason

Officials: Doug Shows, Wil Howard, Shaun Seales	Officials:	Doug	Shows.	wi	Howard.	Shaun	Seales
---	------------	------	--------	----	---------	-------	--------

Georg	je Mason - 52																	
				FG	3P	FT	Rebounds			Fouls		TP	AS	то	от	Blocks		+/-
NO.	Name		Min	M-A	M-A	M-A	OR	DR	TOT	PF	FD	11-	АЗ	10	31	BS	BA	+/-
13	Josh Oduro	F	22:24	3-7	1-1	1-3	1	3	4	4	4	8	1	3	0	0	3	-21
0	DeVon Cooper	G	22:28	2-9	2-6	0-0	1	2	3	1	3	6	0	2	0	0	2	-20
2	Victor Bailey Jr.	G	37:16	4-17	1-5	0-0	0	5	5	2	2	9	1	4	1	0	1	-18
3	Davonte Gaines	G	23:28	1-4	1-4	0-0	0	4	4	4	1	3	0	3	0	1	0	-8
15	Saquan Singleton	G	16:06	2-3	0-0	1-2	0	2	2	2	2	5	2	3	0	0	0	-9
1	Ronald Polite III		29:52	4-9	2-4	0-0	1	3	4	3	2	10	4	2	1	0	3	-10
20	Ginika Ojiako		18:10	2-4	0-0	1-2	2	1	3	2	1	5	0	0	0	2	1	-6
5	Devin Dinkins		04:43	0-0	0-0	0-1	0	1	1	1	1	0	1	1	0	0	0	-5
4	Justyn Fernandez		03:12	0-0	0-0	0-0	0	0	0	1	0	0	0	0	0	0	0	-1
35	Malik Henry		13:57	2-2	0-0	0-0	1	1	2	2	0	4	0	0	1	1	0	7
23	Elvis Nnaji		08:10	1-1	0-0	0-0	1	2	3	1	0	2	0	1	0	0	0	1
12	Peter Oduro		00:14	0-0	0-0	0-0	0	0	0	0	0	0	0	0	0	0	0	0
Tean	Team .						3	3	6			0		0				
Totals 21-56 7-20 3-					3-8	10	27	37	23	16	52	9	19	3	4	10	-18	

Shooti	ng By Pe	eriod									
1 st FG%	10-27	37.0%									
3PT%	3-10	30.0%									
FT%	1-2	50%									
2 nd FG%	11-29	37.9%									
3PT%	4-10	40.0%									
FT%	2-6	33.3%									
GM FG%	21-56	37.5%									
3PT%	7-20	35.0%									
FT%	3-8	37.5%									
Dead Ball Rebounds: 3, 1											

						Т	echi	nical
ıburn - 70	Record: 1-0)						

Auburn - 70	
NO. Nam	е

			FG	3P	FT	Rebounds		Fo	uls	TP	AS	τ0	от.	Blocks		+/-	
NO.	Name	Min	M-A	M-A	M-A	OR	DR	TOT	PF	FD	IP	AS	10	51	BS	BA	+/-
2	Jaylin Williams F	22:51	2-5	0-2	3-4	2	4	6	1	3	7	1	1	3	0	0	18
4	Johni Broome F	24:35	5-11	0-1	2-4	4	2	6	2	3	12	1	1	2	4	1	6
5	Chris Moore F	17:58	3-5	1-1	1-1	2	1	3	1	1	8	0	0	2	0	0	10
1	Wendell Green Jr. G	25:52	5-14	1-4	5-6	0	4	4	2	3	16	4	3	1	0	0	13
12	Zep Jasper G	16:26	1-7	0-2	0-0	1	0	1	2	0	2	0	0	1	0	0	18
0	K.D. Johnson	22:10	4-13	2-9	2-4	0	3	3	3	4	12	3	2	4	0	0	6
22	Allen Flanigan	22:11	0-5	0-2	3-4	1	1	2	0	3	3	0	1	1	1	1	4
21	Yohan Traore	16:55	3-6	0-2	0-2	3	1	4	2	1	6	0	0	0	0	0	0
44	Dylan Cardwell	14:30	1-1	0-0	0-0	5	4	9	2	3	2	2	1	0	5	0	10
3	Tre Donaldson	12:46	0-4	0-2	1-2	0	3	3	1	1	1	1	0	0	0	2	4
24	Lior Berman	02:09	0-0	0-0	0-0	0	0	0	0	0	0	0	0	0	0	0	-1
23	Babatunde Akingbola	00:55	0-0	0-0	1-2	1	0	1	0	1	1	0	0	0	0	0	2
20	Carter Sobera	00:14	0-0	0-0	0-0	0	0	0	0	0	0	0	0	0	0	0	0
25	Chandler Leopard	00:14	0-0	0-0	0-0	0	0	0	0	0	0	0	0	0	0	0	0
55	Jalen Harper	00:14	0-0	0-0	0-0	0	0	0	0	0	0	0	0	0	0	0	0
Tear	Team Team						3	6			0		0				
Tota	als 24-71 4-25 18-2					22	26	48	16	23	70	12	9	14	10	4	18

	Shootii	ng By Pe	eriod
1 st	FG%	13-41	31.7%
	3PT%	2-17	11.8%
	FT%	3-9	33.3%
2 ^{no}	FG%	11-30	36.7%
	3PT%	2-8	25.0%
	FT%	15-20	75%
GN	IFG%	24-71	33.8%
1	3PT%	4-25	16.0%
	FT%	18-29	62.1%

	GMU	AUB	ı
Biggest lead	0 (1 st 20:00)	20 (2 nd 2:09)	ľ
Best Scoring Run	8(2 nd 18:58)	7(1st 17:29)	ħ
Lead Changes		0	1
Times Tied		0	Ī
Time with I ead	00:00	38:50	ī

Points from	GMU	AUB	Period by Period Scoring										
Turnovers	9	21		1st	2nd	TOT							
Paint	28	32											
Second Chance	10	25	GMU	24	28	52							
Fast Breaks	4	5	AUB	31	39	70							
Bench	21	25	AUB	31	39	70							

GAME TWO | NO. 15 AUBURN 67, USF 59



South Fla. at Auburn 11/11/22 Neville Arena, Auburn Auburn vs. USF

																Of	ficials	: Mike h	lance, Garrick S	Shannon, Li	ucas Santos
South	n Fla 59		Re	cord: 0-	2																
				FG	3P	FT	Re	bou	nds	Fo	uls	Ŧ	AS	т0	от.	Blo	cks	+/-	Shooti	ng By Pe	riod
NO.	Name		Min	M-A	M-A	M-A	OR	DR	TOT	PF	FD	11	AS	10	31	BS	BA	+/-	1st FG%	12-30	40.0%
20	Sam Hines Jr.	F	29:29	4-11	0-0	1-3	5	5	10	4	4	9	0	1	1	0	2	3	3PT%	2-7	28.6%
23	Keyshawn Bryant	F	26:25	4-11	0-3	2-2	4	5	9	3	1	10	2	4	4	0	0	-11	FT%	4-7	57.1%
54	Russel Tchewa	С	27:48	2-5	0-0	1-4	1	2	3	4	4	5	0	1	1	0	0	-8	2 nd FG%	10-32	31.3%
2	Tyler Harris	G	29:03	2-12	0-5	3-4	2	2	4	4	2	7	3	2	0	0	0	12	3PT%	0-7	0.0%
24	Jamir Chaplin	G	27:41	4-7	0-2	2-5	2	3	5	2	5	10	1	4	1	0	1	-3	FT%	9-18	50%
1	Selton Miguel		28:08	5-9	2-3	1-3	1	1	2	3	3	13	1	1	1	0	2	-10	GM FG%	22-62	35.5%
15	Corey Walker Jr.		16:34	1-5	0-0	2-2	1	0	1	3	2	4	0	2	1	1	2	-11	3PT%	2-14	14.3%
0	Ryan Conwell		13:39	0-1	0-1	1-2	0	2	2	0	1	1	0	1	1	0	0	-14	FT%	13-25	52.0%
5	Jake Boggs		01:13	0-1	0-0	0-0	0	0	0	0	0	0	0	0	0	0	0	2	Dead	Ball Rebo	unds: 5, 1
Tear	n						4	3	7			0		1							
Tota	le			22-62	2-14	12.25	20	23	43	23	22	50	7	17	10	1	7	- 22			

-	17	10		-	-0
T	achn	ical	Eou	le::N	ONE

Auburn - 67 Record: 2-0																		
				FG	3P	FT	Rebounds		Fouls				ѕ то		Blocks			
NO.	Name		Min	M-A	M-A	M-A	OR	DR	тот	PF	FD	TP	AS	10	SI	BS	BA	+/-
2	Jaylin Williams	F	27:04	1-5	0-4	1-2	2	6	8	4	2	3	3	1	1	1	0	12
4	Johni Broome	F	21:51	0-6	0-1	3-7	2	6	8	3	4	3	1	3	2	0	0	-2
5	Chris Moore	F	15:39	3-3	0-0	1-2	3	2	5	1	1	7	0	2	1	0	0	2
1	Wendell Green Jr.	G	27:08	5-11	1-5	9-11	1	3	4	2	9	20	4	3	1	0	0	8
12	Zep Jasper	G	23:31	0-4	0-3	0-0	0	0	0	2	0	0	0	0	3	0	1	4
0	K.D. Johnson		18:57	0-4	0-2	0-0	1	0	1	4	1	0	0	2	1	0	0	1
22	Allen Flanigan		24:51	6-10	3-6	3-4	1	3	4	4	2	18	1	5	0	1	0	7
44	Dylan Cardwell		17:39	2-2	0-0	3-4	1	1	2	1	2	7	1	1	1	5	0	9
21	Yohan Traore		12:56	2-4	1-3	0-2	1	2	3	0	2	5	0	1	0	0	0	-4
3	Tre Donaldson		10:24	2-3	0-1	0-0	0	2	2	1	0	4	2	0	1	0	0	3
Tear	n						3	1	4			0		2				
Tota	ls			21-52	5-25	20-32	15	26	41	22	23	67	12	20	11	7	1	8
Tota	ıls			21-52	5-25	20-32	15	26	41	22	23	67		_	• •	7 Foul	s::	N

-/-	Shootii	ng By Pe	riod
-/-	1st FG%	6-24	25.0%
2	3PT%	2-14	14.3%
2	FT%	7-13	53.8%
	2 nd FG%	15-28	53.6%
В	3PT%	3-11	27.3%
4	FT%	13-19	68.4%
1	GM FG%	21-52	40.4%
7	3PT%	5-25	20.0%
9	FT%	20-32	62.5%
4	Dead	Ball Rebo	unds: 4, 1
3			

11 7 1 8	
----------	--

	USF	AUB	Points fro
Biggest lead	9 (1 st 1:08)	10 (2 nd 0:17)	Turnovers
Best Scoring Run	9(1st 13:35)	7(2 nd 12:21)	Paint
Lead Changes		2	Second C
Times Tied		0	Fast Brea
Time with Lead	23:57	14:20	Bench

					10	CHILICE	ii i ouia
Points from	USF	AUB		Period	by Pe	eriod S	coring
Turnovers	16	16	ľ		1st	2nd	TOT
Paint	36	30					
Second Chance	19	15		USF	30	29	59
Fast Breaks	16	6		AUB	21	46	67
Bench	18	34		AUB	21	46	67

GAME THREE | NO. 13 AUBURN 89, WINTHROP 65



Winthrop at Auburn

op						
	Officials:	Tony	Greene,	Rob	Rorke,	Todd Au

				FG	3P	FT	Re	bοι	ınds	Fo	uls	TP	TP AS	TD AC	то	ст	Blo	cks	+/-
NO.	Name		Min	M-A	M-A	M-A	OR	DR	TOT	PF	FD	ir.	AS	10	31	BS	BA	+/-	
4	Kelton Talford	F	30:14	6-9	0-0	4-8	6	8	14	2	4	16	1	4	0	1	1	-22	
12	Cory Hightower	F	18:11	0-5	0-3	0-1	2	1	3	1	1	0	1	1	0	0	0	-24	
33	Chase Claxton	F	21:49	2-7	1-2	0-0	3	1	4	5	1	5	1	1	0	1	3	-22	
0	Sin'Cere McMahon	G	22:42	1-6	1-5	4-4	0	1	1	0	3	7	3	1	0	0	0	-13	
21	Isaiah Wilson	G	17:58	0-3	0-0	2-4	0	1	1	1	3	2	1	3	1	0	1	-2	
1	Toneari Lane		25:17	6-13	3-7	3-4	2	2	4	2	1	18	0	0	1	0	0	2	
11	Kasen Harrison		24:46	5-11	1-1	0-0	1	0	1	2	1	11	0	0	1	0	4	-1	
23	Michael Moore		09:46	1-1	0-0	0-0	1	1	2	0	0	2	0	0	0	1	0	-2	
5	Howard Fleming Jr.		23:06	0-4	0-2	2-2	0	2	2	0	3	2	2	1	1	0	2	-6	
2	Xavier McKelvy		06:11	1-2	0-1	0-0	0	0	0	0	0	2	0	0	1	0	0	8	
Tear	n						1	0	1			0		0					
T-4-	1-			00.04	0.04	45.00	40	47	00	40	47	OF.	^	44	r	^	44	0	

S	hooti	ng By Pe	riod
1 st F	G%	9-29	31.0%
3	PT%	4-11	36.4%
F	T%	4-9	44.4%
2 nd F	G%	13-32	40.6%
3	PT%	2-10	20.0%
F	T%	11-14	78.6%
GM F	G%	22-61	36.1%
3	PT%	6-21	28.6%
F	T%	15-23	65.2%

													Τe	chn	ical	Foul	s::N	ONE
Aubu	rn - 89		Re	cord: 3-)													
				FG	3P	FT	Re	bou	ınds	Fouls		TP	AS		от	Blocks		+/-
NO.	Name		Min	M-A	M-A	M-A	OR	DR	TOT	PF	FD	11-	AS	10	31	BS	BA	+/-
2	Jaylin Williams	F	23:29	2-7	0-1	0-0	2	1	3	2	0	4	3	1	0	2	0	22
4	Johni Broome	F	19:37	9-17	0-0	0-0	8	5	13	2	0	18	0	0	2	5	2	24
5	Chris Moore	F	11:32	1-2	0-1	2-2	2	2	4	1	1	4	0	0	0	0	0	12
1	Wendell Green Jr.	G	22:00	6-10	4-6	0-0	0	4	4	0	0	16	5	0	0	0	0	28
12	Zep Jasper	G	18:45	3-6	2-4	0-0	1	0	1	3	0	8	0	1	0	0	0	6
0	K.D. Johnson		19:14	2-6	1-3	1-1	1	3	4	2	1	6	3	1	0	0	0	17
22	Allen Flanigan		19:49	1-3	1-2	3-4	2	3	5	2	2	6	1	1	0	0	0	14
10	Chance Westry		16:33	2-6	0-2	1-1	0	2	2	3	2	5	2	2	0	0	0	-4
21	Yohan Traore		16:31	3-7	1-4	4-8	2	1	3	0	4	11	0	0	0	0	0	2
44	Dylan Cardwell		16:10	3-3	0-0	0-2	4	2	6	2	2	6	2	0	2	4	0	0
3	Tre Donaldson		12:07	2-4	0-0	1-2	0	5	5	1	1	5	1	1	2	0	0	-1
23	Babatunde Akingbola		04:13	0-2	0-0	0-0	1	0	1	0	0	0	0	0	1	0	1	0
Tear	n						2	0	2			0		1				
Tota	otals 34-73 9-23 12-20						25	28	53	18	13	89	17	8	7	11	3	24

S	hooti	ng By Pe	riod
1 st F	G%	15-37	40.5%
3	PT%	4-12	33.3%
F	T%	5-8	62.5%
2 nd F	G%	19-36	52.8%
3	PT%	5-11	45.5%
F	T%	7-12	58.3%
GM F	G%	34-73	46.6%
3	PT%	9-23	39.1%
F	T%	12-20	60.0%

	WIN	AUB								
Biggest lead	0 (48] 40-40)	34 (2 nd 8:01)			AUB	Period	eriod S	d Scoring		
	,	- (/	Turriovers	13	12		1st	2nd	TOT	
Best Scoring Run	7(2 nd 4:24)	12(1 st 16:20)	Paint	32	50				0.5	
Lead Changes		1	Second Chance	17	19	WIN	26	39	65	
Times Tied		0	Fast Breaks	3	17	AUB	39	50	89	
Time with Lead	00:26	39:14	Bench	35	39	AUB	39	30	09	

GAME FOUR | NO. 13 AUBURN 72, TEXAS SOUTHERN 56



Biggest lead

Lead Changes

Texas Southern at Auburn
11/18/22 Neville Arena, Auburn
2022-23 Men's Basketbal

Texas	s Southern - 56		Red	cord: 1-	5													
		7		FG	3P	FT	Re	bou	ınds	Fo	uls	TD	40	то	СТ	Blo	cks	+/-
NO.	. Name		Min	M-A	M-A	M-A	OR	DR	TOT	PF	FD	IP	AS	10	51	BS	BA	+/-
2	Davon Barnes	F	33:02	4-8	0-1	4-4	1	1	2	2	3	12	1	4	2	0	1	-18
24	John Walker III	F	36:16	3-9	0-2	2-4	1	2	3	4	3	8	2	2	3	1	2	-17
25	Grayson Carter	F	05:24	0-0	0-0	0-0	0	1	1	2	0	0	0	0	0	0	0	-4
3	PJ Henry	G	33:19	4-18	1-6	2-2	2	1	3	1	3	11	2	4	4	0	2	-21
12	Zytarious Mortle	G	25:50	4-6	0-0	1-2	2	4	6	4	2	9	2	4	2	0	1	-16
5	Joirdon Karl Nicholas		34:36	6-15	0-0	1-2	5	8	13	2	6	13	0	3	1	2	1	-12
0	Isaiah Marin		10:54	0-1	0-0	0-0	0	0	0	0	0	0	1	0	1	0	1	1
23	Shaqir O'Neal		06:58	0-2	0-2	0-0	0	0	0	1	1	0	0	1	0	0	0	2
14	Kolby Granger		09:57	0-0	0-0	1-2	1	0	1	0	3	1	0	0	1	0	0	4
20	Kehlin Farooq		03:44	1-2	0-0	0-0	1	0	1	1	0	2	0	1	0	0	0	1
Tear	m						1	3	4			0		1				

•	+/-		Shooti	ng By Pe	eriod
		1 st	FG%	13-30	43.3%
	-18		зрт%	1-7	14.3%
	-17		FT%	0-2	0%
	-4	2 nd	FG%	9-31	29.0%
	-21		3РТ%	0-4	0.0%
	-16		FT%	11-14	78.6%
	-12	GM	FG%	22-61	36.1%
	1		3PT%	1-11	9.1%
	2		FT%	11-16	68.8%
	4		Dead	Ball Rebo	unds: 5, 0
	1				

Shooting By Period

FG% 11-31 35.5%
3PT% 3-15 20.0%
FT% 4-5 80%
de GG% 14-25 56.0%
3PT% 11-15 73.3%
FT% 11-15 73.3%
M FG% 25-56 44.6%
3PT% 4-72 25.9%
FT% 15-20 75.0%

												ieci	IIIICa	II FU	uis.i	ченн	y 2	0.00
Aubu	rn - 72		Re	cord: 4-	0													
				FG	3P	FT	Re	bou	ınds	Fo	uls	ТР		то	от	Blo	cks	+/-
NO.	Name		Min	M-A	M-A	M-A	OR	DR	TOT	PF	FD	11-	AS	10	31	BS	BA	+/-
2	Jaylin Williams	F	25:22	4-8	2-5	4-6	3	5	8	1	4	14	4	2	4	2	0	16
5	Chris Moore	F	22:07	4-7	3-4	3-3	1	6	7	2	3	14	3	2	1	1	0	8
44	Dylan Cardwell	С	19:50	3-3	0-0	0-0	1	2	3	3	1	6	0	1	1	3	0	26
1	Wendell Green Jr.	G	18:53	2-6	0-2	0-0	0	3	3	3	0	4	3	5	0	0	1	6
12	Zep Jasper	G	16:36	4-7	0-2	0-1	0	0	0	1	1	8	1	0	0	0	1	17
0	K.D. Johnson		22:49	4-8	2-5	6-7	1	1	2	3	4	16	1	3	1	0	1	0
21	Yohan Traore		11:53	0-1	0-1	0-0	0	1	1	4	0	0	0	3	0	0	0	-4
22	Allen Flanigan		22:40	2-5	0-3	1-2	1	4	5	0	1	5	3	1	3	0	0	6
10	Chance Westry		16:44	2-5	0-2	1-1	0	0	0	1	3	5	3	1	3	1	0	8
23	Babatunde Akingbola		08:17	0-3	0-1	0-0	0	0	0	1	0	0	0	0	0	1	0	-7
3	Tre Donaldson		11:32	0-3	0-2	0-0	1	0	1	1	0	0	2	2	1	0	0	8
24	Lior Berman		02:42	0-0	0-0	0-0	0	1	1	1	0	0	0	0	0	0	0	-3
25	Chandler Leopard		00:35	0-0	0-0	0-0	0	0	0	0	0	0	0	0	0	0	0	-1
Tear	n						4	2	6			0		0				
Tota	ls			25-56	7-27	15-20	12	25	37	21	17	72	20	20	14	8	3	16

TSU AUB

2 (2nd 18:24) 21 (2nd 3:49) Best Scoring Run 6(1st 11:32) 11(2nd 16:20)

Time with Lead 00:53 36:28 Bench

5	7-27	15-20	12	25	37	21	1/	/2	20	20	14	8	3	16
									Te	ch	nical	Foul	۸::e	IONE
1				-			1 -						_	
1	Poin	ts from		TS	U	AUB] F	erio	d by	Per	riod S	Scori	ng	
1	Turn	overs		25	5	17	۱r		15	st	2nd	TO	T	
ı	Pain	t		36	ì	36	۱t		١	_				
1	Seco	nd Cha	nce	16	ì	4	Ш	TSU	2	-	29	56	١	
1	Fast	Breaks		7	T	28	lt	AUB	29	_	43	72		
1	Bend	h		16	ò	26	11	AUB	2	9	43	12		
•				•					•			•		

GAME FIVE | NO. 13 AUBURN 85, BRADLEY 64



Bradley at Auburn

11/22/22 Hard Rock Cancun, Cancún
2022-23 Men's Basketbal

			_														•	J	. Dil Lin, Lundo	i Li wildes,	Aurea anne
Bradi	ey - 64		Re	cord: 3-	2																
				FG	3P	FT	Re	bou	ınds	Fo	uls	TD	40	то	от	Blo	cks	+/-	Shooti	ng By Pe	riod
NO.	Name		Min	M-A	M-A	M-A	OR	DR	TOT	PF	FD	11-	AS	10	31	BS	BA	+/-	1st FG%	12-26	46.2%
14	Malevy Leons	F	31:44	3-6	1-2	4-4	1	2	3	0	4	11	0	0	1	1	1	-24	3PT%	5-14	35.7%
35	Darius Hannah	F	23:30	2-5	0-0	0-0	1	2	3	4	2	4	0	2	1	0	0	-22	FT%	3-6	50%
10	Connor Hickman	G	28:06	6-12	3-5	0-0	0	1	1	2	1	15	3	3	0	0	1	-18	2 nd FG%	12-30	40.0%
21	Duke Deen	G	31:44	6-15	3-9	0-0	1	0	1	3	2	15	4	3	2	0	2	-15	3PT%	3-10	30.0%
23	Ville Tahvanainen	G	29:46	3-10	1-8	0-0	2	3	5	2	2	7	1	1	0	0	0	-19	FT%	5-7	71.4%
34	Connor Linke		16:44	0-0	0-0	0-0	0	3	3	5	0	0	1	2	0	0	0	-10	GM FG%	24-56	42.9%
1	James "Pop" Weathers		17:37	1-4	0-0	2-5	1	1	2	1	5	4	4	2	2	0	1	-9	3PT%	8-24	33.3%
5	Christian Davis		08:14	2-2	0-0	0-0	0	1	1	0	0	4	0	0	0	0	0	-3	FT%	8-13	61.5%
25	Goanar Biliew		10:53	1-1	0-0	2-4	0	2	2	1	3	4	1	0	0	0	0	10	Dead	Ball Rebo	unds: 2, 1
12	Cade Hardtke		01:42	0-1	0-0	0-0	1	0	1	0	0	0	0	0	0	0	0	5			
Tear	n						2	2	4			0		2							
Tota	ils			24-56	8-24	8-13	9	17	26	18	19	64	14	15	6	1	5	-21			

1 st FG%	12-26	46.2%
3PT%	5-14	35.7%
FT%	3-6	50%
2 nd FG%	12-30	40.0%
3PT%	3-10	30.0%
FT%	5-7	71.4%
GM FG%	24-56	42.9%
3PT%	8-24	33.3%
FT%	8-13	61.5%
Dead	Ball Rebo	unds: 2, 1

													16	CIIII	icai	roui	S::N	JINE	
Aubu	rn - 85		Re	cord: 5-	0														
				FG	3P	FT	Re	bou	ınds	Fo	uls	ΤP	AS	τ0		Blo	cks	+/-	ı
NO.	Name		Min	M-A	M-A	M-A	OR	DR	TOT	PF	FD	IP	AS	10	51	BS	BA	+/-	
2	Jaylin Williams	T	18:40	4-6	2-3	1-2	1	3	4	3	1	11	3	1	0	0	0	12	l
4	Johni Broome	F	16:56	5-8	0-1	4-5	2	7	9	2	5	14	2	1	1	3	0	9	l
5	Chris Moore	F	17:14	1-2	0-1	0-0	0	0	0	3	0	2	1	0	0	1	0	27	
1	Wendell Green Jr.	G	23:56	5-10	2-4	2-3	0	3	3	1	3	14	6	4	3	0	0	15	l
12	Zep Jasper	G	16:06	1-1	1-1	0-0	0	0	0	1	0	3	0	1	0	0	0	29	ı
0	K.D. Johnson		19:42	5-8	1-2	2-3	0	2	2	2	3	13	0	2	1	0	1	-4	
22	Allen Flanigan		21:05	3-7	2-3	4-4	1	2	3	1	2	12	1	3	1	1	0	-1	l
44	Dylan Cardwell		20:48	3-4	0-0	0-0	3	5	8	1	0	6	3	0	0	0	0	15	l
10	Chance Westry		17:12	2-4	0-1	1-1	0	0	0	3	2	5	1	0	2	0	0	-4	l
21	Yohan Traore		21:20	2-5	0-1	1-2	0	2	2	0	2	5	1	0	0	0	0	9	ı
3	Tre Donaldson		05:30	0-0	0-0	0-0	0	0	0	2	0	0	0	1	0	0	0	2	l
23	Babatunde Akingbola		01:31	0-0	0-0	0-0	0	0	0	0	0	0	0	0	0	0	0	-4	l
Tear	n						1	1	2			0		1					l
Tota	ıls			31-55	8-17	15-20	8	25	33	19	18	85	18	14	8	5	1	21	l

Shootii	ng By Pe	riod
1st FG%	17-29	58.6%
3PT%	6-13	46.2%
FT%	5-6	83.3%
2 nd FG%	14-26	53.8%
3PT%	2-4	50.0%
FT%	10-14	71.4%
GM FG%	31-55	56.4%
3PT%	8-17	47.1%
FT%	15-20	75.0%
Dead	Ball Rebo	unds: 3, 1

3-20	٥	20	55	13	10	3	9	1	٥	,		~
							Te	chn	ical	Foul	s::N	10

	BRD	AUB							
E			Points from	BRD	AUB	Period	by Pr	eriod S	corina
		26 (2 nd 2:04)	Turnovers	12	17		1st	2nd	TOT
Best Scoring Run	7(1st 2:10)	10(1st 17:38)	Paint	26	46				
Lead Changes		0	Second Chance	12	13	BRD	32	32	64
Times Tied		1	Fast Breaks	13	7	AUB	45	40	85
Time with Lead	00:00	39:30	Bench	12	41	AUB	45	40	00

GAME SIX | NO. 13 AUBURN 43, NORTHWESTERN 42



ıbu	rn - 43	Re	cord: 6-	0													
			FG	3P	FT	Re	bou	nds	Fo	uls	TP	**	то		Blo	cks	+/-
10.	Name	Min	M-A	M-A	M-A	OR	DR	TOT	PF	FD	IP	AS	10	51	BS	BA	+/-
2	Jaylin Williams F	28:23	4-10	3-6	0-0	1	3	4	0	1	11	0	1	1	2	1	4
4	Johni Broome F	24:18	1-3	0-0	3-4	2	6	8	2	4	5	0	3	1	2	0	4
5	Chris Moore F	15:17	0-4	0-1	0-0	1	0	1	3	0	0	0	1	0	0	0	-3
1	Wendell Green Jr. G	30:16	1-9	0-3	0-0	0	10	10	2	0	2	3	4	1	0	1	2
12	Zep Jasper G	14:55	0-2	0-1	2-3	0	1	1	1	1	2	0	1	0	0	1	-4
0	K.D. Johnson	25:05	2-8	1-5	7-7	0	1	1	3	8	12	1	1	1	0	2	5
22	Allen Flanigan	21:13	3-6	1-2	0-2	0	4	4	3	1	7	2	0	0	0	1	7
44	Dylan Cardwell	15:42	2-4	0-0	0-0	3	2	5	2	0	4	1	1	0	2	0	-3
10	Chance Westry	10:23	0-3	0-2	0-2	0	0	0	2	1	0	0	0	0	0	2	-2
21	Yohan Traore	11:37	0-1	0-1	0-0	1	2	3	0	0	0	0	1	0	0	0	-3
3	Tre Donaldson	02:51	0-0	0-0	0-0	0	0	0	0	0	0	0	1	0	0	0	-2
ear	n					5	2	7			0		0				
ota	ls		13-50	5-21	12-18	13	31	44	18	16	43	7	14	4	6	8	1
												Τe	chn	ical	Foul	s::NC	ONE

Shootii	ng By Pe	riod
1st FG%	5-27	18.5%
3PT%	2-11	18.2%
FT%	7-11	63.6%
2 nd FG%	8-23	34.8%
3PT%	3-10	30.0%
FT%	5-7	71.4%
GM FG%	13-50	26.0%
3PT%	5-21	23.8%
FT%	12-18	66.7%
Dead	Ball Rebo	unds: 3, 1

North	western - 42		Re	cord: 5-	1															
				FG	3P	FT	Rebounds		Rebounds		Fouls		Fouls	TP	AS	то	ст	Blo	cks	+/-
NO.	Name		Min	M-A	M-A	M-A	OR	DR	TOT	PF	FD	115	AS	10	31	BS	BA	+/-		
10	Tydus Verhoeven	F	20:51	1-2	0-1	0-2	0	4	4	2	1	2	0	0	1	2	0	-3		
31	Robbie Beran	F	36:58	1-9	0-5	0-0	2	6	8	2	4	2	0	1	1	1	1	-1		
0	Boo Buie	G	37:05	3-13	0-6	0-0	1	4	5	2	1	6	3	3	2	0	3	-3		
1	Chase Audige	G	31:32	4-14	1-4	1-2	1	2	3	3	1	10	0	1	2	3	0	-5		
3	Ty Berry	G	26:07	2-9	1-6	4-4	1	2	3	2	3	9	0	1	1	0	1	-3		
13	Brooks Barnhizer		28:20	1-6	0-2	4-4	1	5	6	2	4	6	1	0	0	0	0	8		
34	Matthew Nicholson		19:07	2-3	0-0	3-4	2	2	4	3	4	7	0	2	1	2	1	2		
Tean	n						1	2	3			0		0						
Tota	ls			14-56	2-24	12-16	9	27	36	16	18	42	4	8	8	8	6	-1		
													Τe	chn	ical	Foul	s::N	ONE		

lΓ		Shooti	ng By Pe	eriod							
Н	1 st	FG%	4-24	16.7%							
П		3PT%	0-12	0.0%							
Ш		FT%	11-14	78.6%							
Н	2 nd	FG%	10-32	31.3%							
П		3PT%	2-12	16.7%							
П		FT%	1-2	50%							
H	GM	FG%	14-56	25.0%							
Ш		3PT%	2-24	8.3%							
Ш		FT%	12-16	75.0%							
1 -	Dead Ball Rebounds: 5, 0										

	AUB	NW	Po
Biggest lead	9 (1 st 11:55)	6 (2 nd 12:02)	Tu
Best Scoring Run	10(2 nd 9:23)	7(1 st 2:35)	Pa
Lead Changes		6	Se
Times Tied		4	Fa
Time with Lead	26:51	07:15	Ве

Points from	AUB	NW	Period	by Pe	eriod S	corina
Turnovers	9	9		1st	2nd	TOT
Paint	14	18				
Second Chance	10	11	AUB	19	24	43
Fast Breaks	4	4	NW	19	23	42
Bench	23	13	1444	19	23	42

GAME SEVEN | NO. 13 AUBURN 65, SAINT LOUIS 60



Saint Louis at Auburn

Saint	Louis - 60		Re	cord: 5-	2													
				FG	3P	FT	Re	eboι	nds	Fo	uls	TP	40	то	ОТ	Blo	ocks	+/-
NO.	Name		Min	M-A	M-A	M-A	OR	DR	TOT	PF	FD	IP	AS	10	51	BS	BA	+/-
3	Javonte Perkins	F	19:32	2-8	0-2	0-2	0	1	1	2	3	4	0	0	0	0	1	-10
5	Francis Okoro	F	28:51	1-5	0-0	2-2	1	6	7	3	2	4	0	5	1	0	1	-5
1	Yuri Collins	G	33:54	5-13	0-3	0-2	0	2	2	2	3	10	9	4	0	0	3	-1
4	Javon Pickett	G	31:51	7-14	2-4	0-2	1	4	5	5	1	16	0	0	0	0	3	-8
24	Gibson Jimerson	G	33:19	4-11	4-9	0-0	0	6	6	1	1	12	0	0	1	0	0	-10
10	Jake Forrester		08:23	2-3	0-0	1-3	2	2	4	4	2	5	1	2	0	2	0	-2
20	Fred Thatch Jr.		24:13	2-6	0-1	0-2	2	5	7	2	2	4	2	0	3	0	2	-1
21	Sincere Parker		09:02	1-3	0-1	1-1	0	0	0	1	3	3	0	0	0	0	1	7
22	Terrence Hargrove Jr.		10:55	1-2	0-1	0-0	1	1	2	0	0	2	1	1	0	0	0	5
Tea	n		•	•	•	•	4	4	8			0		0				
Tota	ıls			25-65	6-21	4-14	11	31	42	20	17	60	13	12	5	2	11	-5
				•		•							-			F	d = h	ONE

Shooti	ng By Pe	eriod
1st FG%	13-33	39.4%
3PT%	4-10	40.0%
FT%	3-3	100%
2 nd FG%	12-32	37.5%
3PT%	2-11	18.2%
FT%	1-11	9.1%
GM FG%	25-65	38.5%
3PT%	6-21	28.6%
FT%	4-14	28.6%
Dead	Ball Rebo	unds: 4, 0

Aubu	m - 65	Re	cord: 7-	0													
			FG	3P	FT	Re	bοι	ınds	Fo	Fouls		40	то	от	Blo	cks	+/-
NO.	Name	Min	M-A	M-A	M-A	OR	DR	TOT	PF	FD	TP	AS	10	31	BS	BA	+/-
2	Jaylin Williams F	32:39	4-9	0-1	1-3	2	5	7	3	2	9	2	2	3	1	0	6
4	Johni Broome F	23:04	4-14	0-1	3-4	2	6	8	3	2	11	0	1	0	8	0	7
5	Chris Moore F	13:01	1-2	0-0	1-2	0	0	0	1	1	3	0	0	0	0	0	-3
1	Wendell Green Jr. G	32:55	7-14	2-6	6-8	0	4	4	2	6	22	1	3	1	0	1	9
12	Zep Jasper G	15:52	1-2	0-1	0-0	0	0	0	1	1	2	1	0	1	0	0	2
22	Allen Flanigan	26:59	3-9	1-5	0-0	1	9	10	2	1	7	2	1	0	1	0	8
0	K.D. Johnson	24:08	3-7	0-2	3-4	0	1	1	1	5	9	2	1	0	0	1	3
44	Dylan Cardwell	16:56	0-1	0-0	0-0	1	4	5	3	0	0	1	2	1	1	0	-2
10	Chance Westry	07:05	1-1	0-0	0-1	0	1	1	1	1	2	0	0	0	0	0	-4
21	Yohan Traore	07:21	0-0	0-0	0-0	1	1	2	0	1	0	1	1	0	0	0	-1
Tear	n					0	3	3			0		1				
Tota	ls		24-59	3-16	14-22	7	34	41	17	20	65	10	12	6	11	2	5

Shooting By Period											
1st FG%	14-30	46.7%									
3PT%	3-10	30.0%									
FT%	5-6	83.3%									
2 nd FG%	10-29	34.5%									
3PT%	0-6	0.0%									
FT%	9-16	56.3%									
GM FG%	24-59	40.7%									
3PT%	3-16	18.8%									
FT%	14-22	63.6%									

	SLU	AUB
Biggest lead	5 (2 nd 4:43)	9 (1 st 14:39)
Best Scoring Run	6(1st 13:20)	11(2 nd 0:30)
Lead Changes		8
Times Tied	1	1
Time with Lead	07:23	23:43

Points from	SLU	AUB	Period by Period Scorie							
Turnovers	12	8		1st	2nd	TOT				
Paint	32	36								
Second Chance	8	10	SLU	33	27	60				
Fast Breaks	11	10	AUE	36	29	or.				
Bench	14	18	AUE	36	29	65				

GAME EIGHT | NO. 15 AUBURN 93, COLGATE 66



Colgate at Auburn

				FG	3P	FI	He	DOL	ınas	FO	uis	TD	40	то	от	BIC	CKS	+/-
NO.	Name		Min	M-A	M-A	M-A	OR	DR	TOT	PF	FD	11-	AS	10	31	BS	BA	+/-
4	Ryan Moffatt	F	25:03	3-4	1-1	0-0	1	1	2	1	0	7	1	1	1	0	1	-12
14	Keegan Records	F	22:26	5-7	0-0	3-7	5	1	6	3	5	13	1	1	0	0	0	-10
2	Braeden Smith	G	35:53	7-10	1-2	2-3	0	7	7	2	6	17	1	1	2	0	0	-23
15	Tucker Richardson	G	32:06	3-14	1-7	2-4	0	3	3	1	2	9	1	1	1	0	2	-20
33	Oliver Lynch-Daniels	G	28:45	4-10	3-4	0-0	0	3	3	4	1	11	2	1	1	0	2	-16
12	Sam Thomson		15:34	0-0	0-0	0-2	0	0	0	1	1	0	0	0	0	1	0	-15
55	Jeff Woodward		20:27	1-6	0-0	1-3	3	4	7	1	2	3	5	3	0	2	2	-17
10	Chandler Baker		14:11	1-3	1-2	0-0	0	1	1	1	0	3	0	3	1	0	1	-21
1	Brady Cummins		02:27	0-0	0-0	0-0	0	0	0	1	0	0	0	1	0	0	0	-2
5	Nicolas Louis-Jacques		02:27	1-2	1-1	0-0	0	1	1	0	0	3	0	0	0	0	0	-2
34	Alex Capitano		00:41	0-1	0-1	0-0	0	0	0	0	0	0	0	0	0	0	0	3
Team							2	1	3			0		0				
Tota	ls			25-57	8-18	8-19	11	22	33	15	17	66	11	12	6	3	8	-27
													т	echr	nical	Fou	le··N	IONE

1 🗆	Shooti	ng By Pe	riod
1 st	FG%	12-24	50.0%
11	3PT%	4-7	57.1%
	FT%	5-9	55.6%
2 ⁿ	FG%	13-33	39.4%
Ш	3PT%	4-11	36.4%
	FT%	3-10	30%
GN	IFG%	25-57	43.9%
	3PT%	8-18	44.4%
П	FT%	8-19	42.1%
I —	Dead	Ball Rebo	unds: 6, 0

														Cilli	icai	· ou	v	OIVE				
Aubu	rn - 93		Re	cord: 8-	_														_			
				FG	3P	FT	Re	bou	ınds	Fo	uls	тп		то	от	Blo	cks	+/-		Shootii	ng By Pe	riod
NO.	Name		Min	M-A	M-A	M-A	OR	DR	TOT	PF	FD	11-	AS	10	31	BS	BA	+/-	1 st	FG%	18-32	56.3%
4	Johni Broome	F	21:52	6-13	0-1	1-4	2	7	9	3	3	13	0	1	4	2	0	9		3PT%	7-12	58.3%
5	Chris Moore	F	21:30	3-6	0-1	2-3	2	1	3	1	2	8	0	1	0	0	-1	8		FT%	4-7	57.1%
1	Wendell Green Jr.	G	21:45	5-8	2-4	1-1	1	1	2	3	3	13	4	2	1	1	0	14	2 ^{no}	FG%	19-35	54.3%
12	Zep Jasper	G	19:20	1-3	1-2	0-0	1	1	2	0	0	3	0	0	0	0	0	9		3PT%	3-10	30.0%
22	Allen Flanigan	G	27:14	5-7	2-3	0-0	2	5	7	3	1	12	3	1	1	0	0	17		FT%	5-9	55.6%
0	K.D. Johnson		18:25	5-9	4-5	2-2	0	0	0	1	1	16	2	0	0	0	-1	17	GN	I FG%	37-67	55.2%
10	Chance Westry		17:34	4-10	0-3	0-1	2	0	2	3	1	8	2	1	2	1	0	16		3PT%	10-22	45.5%
21	Yohan Traore		17:49	3-4	0-1	2-3	2	3	5	0	3	8	2	1	0	1	0	22		FT%	9-16	56.3%
44	Dylan Cardwell		18:08	4-4	0-0	1-2	0	6	6	3	1	9	1	1	1	3	0	18	_	Dead	Ball Rebo	unds: 2. 0
24	Lior Berman		10:53	1-3	1-2	0-0	0	0	0	0	0	3	0	0	1	0	-1	8				
3	Tre Donaldson		03:27	0-0	0-0	0-0	0	1	1	0	0	0	0	0	0	0	0	6				
20	Carter Sobera		00:41	0-0	0-0	0-0	0	0	0	0	0	0	0	0	0	0	0	-3				
25	Chandler Leopard		00:41	0-0	0-0	0-0	0	0	0	0	0	0	0	0	0	0	0	-3				
55	Jalen Harper		00:41	0-0	0-0	0-0	0	0	0	0	0	0	0	0	0	0	0	-3				
Tear	n						1	1	2			0		0								
Tota	ls			37-67	10-22	9-16	13	26	39	17	15	93	14	8	10	8	3	27				
							_			_		•	Te	echn	ical	Foul	s::N	ONE				
													Te	echn	ical	Foul	s::N	ONE				

•	1 st FG%	18-32	56.3%
1	3PT%	7-12	58.3%
	FT%	4-7	57.1%
4	2 nd FG%	19-35	54.3%
	3PT%	3-10	30.0%
7	FT%	5-9	55.6%
7	GM FG%	37-67	55.2%
6	3PT%	10-22	45.5%
2	FT%	9-16	56.3%
3	Dead	Ball Rebi	ounds: 2, 0

	001	4110							
	COL	AUB	Points from	COL	AUB	Period	b D.		
Biggest lead	2 (181 10-14)	30 (2 nd 0:41)			705	Period	by Pe	erioa s	
33	,	30 (2 0.41)	Turnovers	6	17		1st	2nd	TOT
Best Scoring Run	6(1st 1:58)	8(1st 11:00)	Paint	32	48				
Lead Changes		1	Second Chance	17	24	COL	33	33	66
Times Tied		1	Fast Breaks	3	18	AUB	47	46	93
Time with Lead	01:05	37:28	Bench	9	44	AUB	4/	46	93

GAME NINE | MEMPHIS 82, NO. 11 AUBURN 73



Memphis at Auburn

12/10/22 State Farm Arena, Atlanta
2022-23 Men's Basketball

Memp	his - 82		Re	cord: 8-	2													
				FG	3P	FT	Re	bou	ınds	Fo	uls	TD	40	то	ст	Blo	cks	+/-
NO.	Name		Min	M-A	M-A	M-A	OR	DR	TOT	PF	FD	ir.	AS	10	31	BS	BA	+/-
4	Chandler Lawson	F	14:40	0-1	0-0	2-2	1	1	2	3	1	2	1	3	1	0	1	-17
12	DeAndre Williams	F	25:04	7-13	0-1	2-5	4	7	11	4	5	16	3	3	2	0	0	8
2	Alex Lomax	G	28:40	4-8	0-0	5-6	1	3	4	3	3	13	1	3	1	0	0	0
3	Kendric Davis	G	37:44	9-19	2-6	7-7	0	9	9	2	7	27	6	5	2	0	1	13
25	Jayden Hardaway	G	24:01	2-10	1-3	0-1	2	0	2	0	1	5	0	0	0	1	0	6
1	Keonte Kennedy		31:30	4-4	1-1	0-0	0	3	3	4	1	9	1	4	2	0	0	16
0	Elijah McCadden		20:37	2-3	0-0	0-2	4	2	6	2	3	4	1	1	1	0	0	5
23	Malcolm Dandridge		08:26	2-2	0-0	2-2	1	1	2	5	1	6	1	0	0	1	0	7
5	Kaodirichi Akobundu- Ehiogu		09:18	0-0	0-0	0-0	0	1	1	0	0	0	0	0	0	0	0	7
Tean	n						1	2	3			0		0				
Tota	ls			30-60	4-11	18-25	14	29	43	23	22	82	14	19	9	2	2	9

Shooting By Period

1st FG% 15-31 48.4%
3PT% 37 42.9%
FT% 5-8 62.5%
3PT% 15-29 51.7%
3PT% 13-17 76.5%
3M FG% 30-60 50.0%
3PT% 14.1 36.4%
FT% 18-25 72.0%
Deat Ball Rehoundre 2
Deat Ball Rehoundre 2
Deat Ball Rehoundre 2

Technical Fouls: Dandridge 1st 13:33

				FG	3P	FT	Do	hou	ınds	Eο	uls					Rio	cks	
NO.	Name		Min	M-A	M-A	M-A			TOT		FD	TP	AS	то	ST	BS	BA	+/-
2	Jaylin Williams	F	20:02	2-6	1-1	0-0	1	4	5	3	0	5	2	1	1	0	0	0
4	Johni Broome	F	23:31	5-9	0-0	1-3	3	3	6	2	4	11	0	2	0	0	0	-1
5	Chris Moore	F	20:31	3-6	2-2	4-4	2	1	3	3	3	12	0	0	1	0	1	7
1	Wendell Green Jr.	G	32:05	3-9	0-4	8-9	0	2	2	5	5	14	5	4	1	0	1	-2
12	Zep Jasper	G	15:08	2-4	1-3	0-0	1	2	3	1	2	5	0	0	0	0	0	2
22	Allen Flanigan		27:43	1-5	1-3	2-2	0	5	5	1	2	5	0	1	1	0	0	-9
0	K.D. Johnson		24:52	5-15	1-7	3-4	1	1	2	2	3	14	0	3	2	0	0	-11
44	Dylan Cardwell		16:29	3-3	0-0	1-2	3	2	5	2	2	7	1	1	0	2	0	-8
10	Chance Westry		07:55	0-5	0-3	0-0	0	0	0	3	1	0	3	3	0	0	0	-7
21	Yohan Traore		11:44	0-1	0-1	0-0	0	1	1	0	0	0	0	0	0	0	0	-16
Tear	n						0	0	0			0		0				_
Tota	ls			24-63	6-24	19-24	11	21	32	23	22	73	11	15	6	2	2	-9

10-28 4-14 8-10 3PT% FT% 28.6% 40.0% 20.0% 78.6% 38.1% 25.0% 79.2% PT%

3PT%

FT%

IM FG%

3PT%

FT% 14-35 2-10 11-14 24-63 6-24 19-24

Technical Fouls:Coach 2nd1:30

	MEM	AUB	Poir
Biggest lead	15 (2 nd 7:55)	3 (1 st 19:08)	Turi
Best Scoring Run	9(1 st 1:40)	8(1 st 9:35)	Pair
Lead Changes	9)	Sec
Times Tied	2	2	Fast
Time with Lead	33:05	05:49	Ben

Points from	MEM	AUB	Period	by Pe	riod S	coring
Turnovers	19	11		1st	2nd	TOT
Paint	50	24				
Second Chance	11	9	MEM	38	44	82
Fast Breaks	19	18	AUB	32	41	73
Bench	19	26	AUB	32	41	73

GAME 10 | NO. 18 AUBURN 72, GEORGIA STATE 64



Georgia St. at Auburn 12/14/22 Neville Arena, Auburn 2022-23 Men's Basketball

Geor	gia St 64		Re	cord: 5-	5																-
				FG	3P	FT	Re	bou	ınds	Fo	uls	TP	40	то	от	Blo	cks	+/-	Shoo	ting By Pe	eriod
NO.	Name		Min	M-A	M-A	M-A	OR	DR	TOT	PF	FD	11	AS	10	31	BS	BA	+/-	1st FG%	13-29	44.8%
15	Ja'Heim Hudson	F	35:54	3-12	0-4	2-2	5	6	11	2	1	8	2	2	1	0	2	-5	3PT%	4-8	50.0%
4	Edward Nnamoko	С	19:01	2-3	0-0	1-2	1	2	3	3	1	5	0	0	0	0	0	-1	FT%	1-2	50%
1	Dwon Odom	G	38:05	4-16	1-3	4-6	3	2	5	1	4	13	5	3	1	0	3	-8	2 nd FG%	9-29	31.0%
5	Brenden Tucker	G	26:38	4-10	1-1	1-2	0	3	3	4	1	10	0	1	0	0	4	1	3PT%	1-9	11.1%
21	Kalik Brooks	G	22:53	3-4	2-2	0-0	1	2	3	5	1	8	1	5	1	0	1	-3	FT%	14-18	77.8%
23	Joe Jones III		04:00	0-0	0-0	0-0	0	0	0	3	0	0	0	0	0	1	0	-5	GM FG%	22-58	37.9%
0	Evan Johnson		28:07	3-10	1-7	7-8	1	1	2	4	6	14	2	2	1	0	1	-10	3PT%	5-17	29.4%
30	Kaleb Scott		16:59	3-3	0-0	0-0	1	1	2	2	2	6	1	0	0	1	0	-2	FT%	15-20	75.0%
20	Danny Stubbs		08:23	0-0	0-0	0-0	0	0	0	1	0	0	0	0	0	0	0	-7	Dear	Ball Rebo	unds: 6, 0
Tea	n					-	3	3	6			0		3							
Tota	le			22.58	5.17	15.20	15	20	25	25	16	64	11	16	4	2	11	- 22			

Aubu	rn - 72		Re	cord: 9-	1													
	··· ·-			FG	3P	FT	Re	bou	ınds	Fo	uls					Blo	cks	Π.
NO.	Name		Min	M-A	M-A	M-A	OR	DR	тот	PF	FD	TP	AS	то	ST	BS	ВА	+/-
2	Jaylin Williams	F	26:53	8-11	2-3	2-2	0	8	8	0	1	20	1	0	1	3	0	6
4	Johni Broome	F	27:19	6-8	0-0	1-4	4	3	7	3	5	13	1	2	0	4	1	6
5	Chris Moore	F	18:26	2-2	0-0	0-0	0	0	0	3	1	4	2	2	1	1	0	13
1	Wendell Green Jr.	G	27:39	3-9	0-2	11-15	0	3	3	1	9	17	3	2	2	0	0	5
12	Zep Jasper	G	20:32	0-3	0-3	0-0	0	0	0	1	1	0	1	0	0	0	0	8
22	Allen Flanigan		22:52	2-5	0-1	2-3	0	2	2	2	4	6	1	4	0	1	0	-6
44	Dylan Cardwell		12:41	2-2	0-0	1-2	2	1	3	3	1	5	0	0	0	2	0	2
10	Chance Westry		07:42	0-3	0-1	0-0	1	0	1	0	0	0	0	0	1	0	0	3
21	Yohan Traore		11:49	0-2	0-0	1-2	0	0	0	1	1	1	0	0	0	0	0	3
3	Tre Donaldson		18:39	2-3	1-1	1-2	0	2	2	3	2	6	3	1	3	0	1	1
24	Lior Berman		05:28	0-1	0-1	0-0	0	0	0	0	0	0	0	0	1	0	0	-1
Tean	n						0	0	0			0		0				
Tota	ls			25-49	3-12	19-30	7	19	26	17	25	72	12	11	9	11	2	8

+/-	Shootii	ng By Pe	eriod
+/-	1st FG%	7-22	31.8%
6	3PT%	1-6	16.7%
6	FT%	13-19	68.4%
13	2 nd FG%	18-27	66.7%
5	3PT%	2-6	33.3%
8	FT%	6-11	54.5%
-6	GM FG%	25-49	51.0%
2	3PT%	3-12	25.0%
3	FT%	19-30	63.3%
3	Dead	Ball Rebo	unds: 8,

	GSU	AUB
Biggest lead	6 (1 st 0:38)	10 (2 nd 10:13)
Best Scoring Run	5(1st 0:38)	9(2 nd 10:13)
Lead Changes		2
Times Tied		5
Time with Lead	08:49	25:14

s from	GSU	AUB	Period	by Pe	eriod S	coring
vers	15	18			2nd	TOT
	28	44	GSU	31	33	64
nd Chance	15	11	G50	31	33	64
Breaks	8	7	AUB	00	44	72
1	20	18	AUB	28	44	12

3	Period	by Pe	eriod S	coring
1		1st	2nd	TOT
1	GSU	31	33	64

GAME 11 | USC 74, NO. 18 AUBURN 71



Auburn at USC

m - 71		Re	cord: 9-	2													
			FG	3P	FT	Re	bou	nds	Fo	uls	7	•	τ0	ОТ.	Blo	cks	.,
Name		Min	M-A	M-A	M-A	OR	DR	TOT	PF	FD	IP	AS	10	51	BS	BA	+/-
Jaylin Williams	F	26:50	3-5	1-2	1-2	1	0	1	3	1	8	1	1	0	0	0	8
Johni Broome	F	30:05	7-8	1-1	1-2	3	5	8	5	1	16	1	4	0	2	0	-8
Chris Moore	F	18:46	0-1	0-0	5-6	2	1	3	2	3	5	0	1	1	0	0	-5
Wendell Green Jr.	G	12:00	0-4	0-2	2-2	0	2	2	1	3	2	2	3	1	0	0	-10
Zep Jasper	G	24:10	2-5	2-4	0-0	0	2	2	2	1	6	0	0	0	0	0	-3
Allen Flanigan		24:53	3-8	1-6	2-2	0	3	3	2	1	9	5	3	0	1	0	1
K.D. Johnson		26:20	0-5	0-3	6-7	0	3	3	4	4	6	4	6	1	1	0	0
Tre Donaldson		16:03	4-8	2-4	2-3	1	1	2	5	1	12	1	2	4	0	1	9
Dylan Cardwell		09:55	2-2	0-0	0-0	2	3	5	1	0	4	1	0	0	0	0	5
Yohan Traore		09:31	1-1	1-1	0-0	0	0	0	0	0	3	0	0	0	0	0	-10
Chance Westry		01:27	0-0	0-0	0-0	0	1	1	0	0	0	0	2	0	0	0	-2
n						1	1	2			0		1				
ls			22-47	8-23	19-24	10	22	32	25	15	71	15	23	7	4	1	-3
	Jaylin Williams Johni Broome Chris Moore Wendell Green Jr. Zep Jasper Allien Flanigan K.D. Johnson Tre Donaldson Dylan Cardwell Yohan Traore Chance Westry	Jaylin Williams F John Broome F Chris Moore F Wendell Green F Wendell Green F G Allen Flanigan K.D. Johnson Tre Donaldson Joylan Cardwell Yohan Traore Chance Westry	Jaylin Williams F 28:50 Johni Broome F 93:05 Chris Moore F 18:46 Wendell Green Jr. G 12:00 Zep Jasper G 24:10 Allen Flanigan 24:53 K K D. Johnson 26:20 20 Tre Donaldson 16:30 20 Yohan Cardwell 09:55 Yohan Traore 09:31 Chance Westry 01:27 10:27	Name Min #A. Juylin Williams F 265 0 Johni Broome F 3005 78. Johni Broome F 1840 78. Korris Moore F 1840 0 Legal Jasper 6 12200 04. Legal Jasper 2410 0 25 K.D. Johnson 2620 0-5 3-8 K.D. Johnson 1803 4-8 48 Dylan Cardwell 0955 2-2 20 Vohan Tracre 0931 1-1 10-1 Chance Westry 0127 0 0-1	Name Min IAs. IAs. Julyin Williams F 656 0.55 1.2 Johni Broone F 93.05 7.8 1.1 Johni Broone F 18.0 1.0 1.0 Wendelf Green Jr. G 12.00 0.4 0.2 Zep Jasper Q 41.0 2.5 2.4 Allon Flarigian 2453 3.8 1.6 K.D. Johnson 2620 0.5 0.3 Dylan Cardwell 09.55 2.2 0.0 Vohan Tracre 09.31 1.1 1.1 Chance Westry 01.27 0.0 0.0	Name Min us.h us.h	Name Min Is.A Is.A Us.D 01 Jughir Williams F 265 3.5 1.2 1.2 1.0 1.1 1.2 3.5 1.2 1.1 1.2 3.2 1.1 1.2 3.2 1.1 1.2 3.2 1.1 1.2 3.5 1.2 1.0 1.0 0.5 5.2 2.0 0.0 5.6 2.2 2.0 2.0 2.2 2.0 2.0 2.2 2.0 2.0 2.2 2.0 2.0 2.2 2.0 2.0 2.2 2.0 2.0 2.2 2.0 2.0 2.2 2.0 2.0 2.2 2.0 2.0 2.2 2.0 2.0 2.2 2.0 2.0 2.2 2.0 2.0 2.2 2.0 2.0 2.2 2.0 2.0 2.2 2.0 2.2 2.0 2.0 2.2 2.0 2.0 2.2 2.0 2.0 2.2 2.0 2.2 2.0 2.0	Name Min MA MA Des. Lore Jurylin Williams F 285 3.5 1.2 1 1 1.2 1 0 1.0 1.1 1.2 3 0 1.1 1.2 3 5 1.2 1 1.1 1.2 3 5 1.2 1 1 1.2 3 5 1.2 1 1.2 3 8 1.6 2 2 6 2 1 Windle 2 2 0 2 2 0 0 2 2 0 0 0 2 2 0 0 0 2 2 0 <td< td=""><td>Name Min Ms Ms Ms oe nos rot rot Jurylin Williams F 250 3.5 1.2 1 1 1.2 1 0 1 1.0 2.2 1 0 1 2.0 1 1.0 2.5 8 8 1.6 1 1.0 3.5 8 1.6 2 1 8 8 1.6 2</td><td>Name Nin that that</td><td>Name Min teA Ms ost ost professor profess</td><td>Name Min MA MA Los Ora TO F For For<td> Man</td><td>Name Min IAA MA OR 08 TOT For 50 TP PAS TOT Julyin Williams F 265 03 5 1.2 1.2 1 0.1 1.8 1 1.0 1.0 1.8 1 1.1 1.2 3 5 1.2 1.0 1 8 1 1.0 1.0 1.0 1.0 1.0 1.0 1.0 2.0 2 2 1 3 3 5 1.0 1.0 1.0 1.0 2.0 2 2 1 3 3 5 5 1.0</td><td>Name Min teA Ma ost ost ost rot re p 19 AS 10 \$1 31 Jan as 1 10 ost rot 12 1 1 1 1 1 1 1 1 2 1 8 1 1 4 0 0 5 1 1 1 2 3 8 1 1 4 0 0 6 6 2 1 3 1 1 4 0 0 6 6 2 1 3 5 1 1 4 0 0 0 6 6 2 1 3 6 2 2 2 1 3 2 1 3 0</td><td>Name Min MA MA MA DA OR NOT OF PERO IP AS TO ST IS TO ST</td><td> Name</td></td></td<>	Name Min Ms Ms Ms oe nos rot rot Jurylin Williams F 250 3.5 1.2 1 1 1.2 1 0 1 1.0 2.2 1 0 1 2.0 1 1.0 2.5 8 8 1.6 1 1.0 3.5 8 1.6 2 1 8 8 1.6 2	Name Nin that that	Name Min teA Ms ost ost professor profess	Name Min MA MA Los Ora TO F For For <td> Man</td> <td>Name Min IAA MA OR 08 TOT For 50 TP PAS TOT Julyin Williams F 265 03 5 1.2 1.2 1 0.1 1.8 1 1.0 1.0 1.8 1 1.1 1.2 3 5 1.2 1.0 1 8 1 1.0 1.0 1.0 1.0 1.0 1.0 1.0 2.0 2 2 1 3 3 5 1.0 1.0 1.0 1.0 2.0 2 2 1 3 3 5 5 1.0</td> <td>Name Min teA Ma ost ost ost rot re p 19 AS 10 \$1 31 Jan as 1 10 ost rot 12 1 1 1 1 1 1 1 1 2 1 8 1 1 4 0 0 5 1 1 1 2 3 8 1 1 4 0 0 6 6 2 1 3 1 1 4 0 0 6 6 2 1 3 5 1 1 4 0 0 0 6 6 2 1 3 6 2 2 2 1 3 2 1 3 0</td> <td>Name Min MA MA MA DA OR NOT OF PERO IP AS TO ST IS TO ST</td> <td> Name</td>	Man	Name Min IAA MA OR 08 TOT For 50 TP PAS TOT Julyin Williams F 265 03 5 1.2 1.2 1 0.1 1.8 1 1.0 1.0 1.8 1 1.1 1.2 3 5 1.2 1.0 1 8 1 1.0 1.0 1.0 1.0 1.0 1.0 1.0 2.0 2 2 1 3 3 5 1.0 1.0 1.0 1.0 2.0 2 2 1 3 3 5 5 1.0	Name Min teA Ma ost ost ost rot re p 19 AS 10 \$1 31 Jan as 1 10 ost rot 12 1 1 1 1 1 1 1 1 2 1 8 1 1 4 0 0 5 1 1 1 2 3 8 1 1 4 0 0 6 6 2 1 3 1 1 4 0 0 6 6 2 1 3 5 1 1 4 0 0 0 6 6 2 1 3 6 2 2 2 1 3 2 1 3 0	Name Min MA MA MA DA OR NOT OF PERO IP AS TO ST IS TO ST	Name

Shooting By Period

1st FG% 15:28 53.6%

3PT% 5:13 38.5%

FF% 45 80%

2nd FG% 7:19 38.8%

FF% 15:19 78.9%

GM FG% 22:47 46.8%

3PT% 8:23 34.8%

FF% 19:24 79.2%

Dead Ball Rebounds: 6,0

Dead Ball Rebounds: 6,0

USC -	74		Re	cord: 9-	3													
				FG	3P	FT	Re	bou	ınds	Fo	uls	ΤP	AS	то	СТ	Blo	cks	+/-
NO.	Name		Min	M-A	M-A	M-A	OR	DR	TOT	PF	FD	11-	АЗ	10	31	BS	BA	+/-
24	Joshua Morgan	F	30:42	3-4	0-0	4-6	1	3	4	1	5	10	0	1	0	0	0	17
0	Kobe Johnson	G	34:30	2-3	0-1	6-6	1	4	5	2	4	10	4	3	6	0	0	3
5	Boogie Ellis	G	35:24	9-15	2-5	8-10	0	1	1	4	10	28	2	2	2	0	1	11
13	Drew Peterson	G	37:17	2-10	0-2	2-2	0	1	1	1	4	6	4	2	2	0	0	6
22	Tre White	G	26:09	2-7	1-2	2-2	3	1	4	5	1	7	1	1	1	1	0	6
33	Kijani Wright		09:17	1-3	0-0	0-0	2	1	3	1	0	2	0	0	0	0	0	-13
2	Reese Dixon-Waters		19:19	2-6	0-1	0-0	1	0	1	1	0	4	1	0	2	0	3	-5
1	Malik Thomas		07:22	3-4	1-2	0-1	0	0	0	0	1	7	0	2	0	0	0	-10
Tear	Team								0			0		1				
Tota	ls		24-52	4-13	22-27	8	11	19	15	25	74	12	12	13	1	4	3	

Shooting By Period 15-28 3-6 2-2 53.6% 50.0% 100% 100% 37.5% 14.3% 80% 46.2% 30.8% 81.5%

	AUB	USC	Points from	ALID	USC	F			
Biggest lead	st lead 6 (2 nd 18:28) 8 (1 st 6:20			_		Period	by Pe	eriod S	scoring
33	- (/	. (/	Turriovers	18	23		1st	2nd	TOT
Best Scoring Run	12(2 nd 18:28)	9(2 nd 14:21)	Paint	24	34				
Lead Changes	8		Second Chance	16	9	AUB	39	32	71
Times Tied	6		Fast Breaks	13	14	USC	35	39	74
Time with Lead	09:04	27:44	Bench	34	13	USC	35	39	74

GAME 12 | NO. 23 AUBURN 84, WASHINGTON 61



Auburn at Washington

			FG	3P	FT	Re	bou	nds	Fo	uls	тр	AS	то	ет	Blo	cks	+/-
NO.	Name	Min	M-A	M-A	M-A	OR	DR	TOT	PF	FD		~3	.0	31	BS	BA	T/-
2	Jaylin Williams F	29:52	6-10	2-3	4-5	2	6	8	3	3	18	1	1	1	0	0	24
4	Johni Broome F	27:55	9-17	0-0	0-0	0	8	8	3	0	18	5	3	1	1	2	15
5	Chris Moore F	17:44	5-6	2-2	0-1	1	1	2	3	1	12	0	0	1	1	0	11
1	Wendell Green Jr. G	20:55	2-9	1-5	6-7	0	3	3	2	6	11	4	5	1	0	0	19
12	Zep Jasper G	19:17	1-2	1-2	0-0	0	1	1	0	0	3	1	0	1	0	0	3
0	K.D. Johnson	14:34	2-4	1-1	0-0	0	1	1	3	0	5	1	0	2	0	1	3
44	Dylan Cardwell	12:05	3-3	0-0	0-0	2	2	4	1	1	6	2	1	1	0	0	8
3	Tre Donaldson	17:56	1-2	0-1	0-0	1	3	4	1	0	2	7	1	1	0	1	9
22	Allen Flanigan	18:46	1-2	0-1	0-1	1	3	4	1	1	2	0	4	0	0	0	13
21	Yohan Traore	10:08	1-2	0-1	0-2	2	0	2	0	1	2	0	0	0	0	0	-1
24	Lior Berman	09:25	1-1	1-1	0-0	0	0	0	2	0	3	1	0	0	0	0	12
10	Chance Westry	01:23	1-1	0-0	0-0	1	0	1	0	0	2	0	0	0	0	0	-1
Tear	n					1	3	4			0		0				
Tota	ls		33-59	8-17	10-16	11	31	42	19	13	84	22	15	9	2	4	23

										- 1	ecn	nica	I FO	uis:L	ona	Idsoi	115	13:12
Wash	ington - 61		Re	cord: 9-	4													
				FG	3P	FT	Re	bou	nds	Fo	uls	TD	40	то	ст	Blo	cks	+/-
NO.	Name		Min	M-A	M-A	M-A	OR	DR	тот	PF	FD	ir.	АЗ	10	31	BS	ВА	+/-
1	Keion Brooks Jr.	F	35:22	6-16	1-5	2-2	1	4	5	1	2	15	1	4	0	1	0	-18
34	Braxton Meah	С	24:35	2-5	0-0	4-6	3	6	9	3	6	8	0	2	2	1	1	-13
4	PJ Fuller II	G	24:10	2-6	0-3	2-3	0	2	2	1	4	6	0	3	2	1	0	-25
5	Jamal Bey	G	23:39	1-5	1-3	1-2	1	1	2	1	2	4	0	2	0	0	0	-9
22	Cole Bajema	G	32:55	1-5	1-4	4-4	0	4	4	2	2	7	0	1	1	0	0	-21
23	Keyon Menifield		25:00	4-9	1-2	0-0	0	1	1	0	0	9	3	0	2	0	1	-18
0	Koren Johnson		21:42	5-9	1-3	1-1	0	0	0	4	2	12	2	2	1	0	0	-5
12	Jackson Grant		04:51	0-0	0-0	0-0	0	0	0	0	0	0	0	0	0	0	0	-1
13	Langston Wilson		07:46	0-2	0-0	0-0	0	0	0	1	1	0	1	0	0	1	0	-5
Tean	n			-			1	0	1			0		0				
Totals 21-57 5-2							6	18	24	13	19	61	7	14	8	4	2	-23

Shooting By Pe FG% 7-33 3PT% 2-13 FT% 7-8 and FG% 14-24 21.2% 15.4% 87.5% 58.3% 42.9% 70% 36.8% 25.0% 77.8% 3-7 7-10 21-57 5-20 14-18 3PT% FT%

							ecili	iicai r	ouis
	AUB	WASH	Points from	ALID	WASH		_		
Biggest lead	27 (2 nd 4:39)	0 (1st 50:00)		_	_	Period b			
	,	,	Turriovers	16	15		1st	2nd	TOT
Best Scoring Run	14(1st 4:16)	9(1st 0:22)	Paint	48	28	ALID	31		-
Lead Changes	()	Second Chance	15	3	AUB	31	53	84
Times Tied	1		Fast Breaks	12	4	WASH	23	38	61
Time with Lead	38:43	00:00	Bench	22	21	WASH	23	38	ы

GAME 13 | NO. 20 AUBURN 61, FLORIDA 58



Floric	ia - 58		Re	cord: 7-	6 (0-1)														
				FG	3P	FT	Re	bou	ınds	Fo	uls	ΤP	AS	то.	ОТ	Blo	cks	+/-	ı
NO.	Name		Min	M-A	M-A	M-A	OR	DR	TOT	PF	FD	IP	AS	10	51	BS	BA	+/-	ı
3	Alex Fudge	F	33:01	4-6	1-1	0-0	1	3	4	3	0	9	1	1	1	1	0	-6	ı
12	Colin Castleton	F	32:41	1-6	0-0	4-4	0	8	8	2	4	6	4	3	2	4	2	-2	ı
2	Trey Bonham	G	21:56	2-5	0-3	2-3	0	4	4	3	3	6	0	2	2	0	0	-5	ı
5	Will Richard	G	15:07	0-5	0-4	2-2	1	1	2	1	1	2	1	2	1	0	0	-8	ı
11	Kyle Lofton	G	28:58	2-4	0-1	4-4	0	1	1	1	3	8	2	1	1	0	0	-8	ı
0	Myreon Jones		27:43	2-5	1-4	5-6	0	1	1	2	5	10	1	0	2	0	0	8	ı
14	Kowacie Reeves		26:16	7-14	1-5	0-0	2	2	4	2	0	15	0	2	0	0	1	4	ı
1	CJ Felder		06:59	1-2	0-1	0-0	1	1	2	2	0	2	0	0	0	0	0	3	ı
33	Jason Jitoboh		07:19	0-0	0-0	0-0	0	0	0	2	0	0	0	1	0	1	0	-1	ı
Tear	n				•		0	2	2			0		0					l
Tota	ls			19-47	3-19	17-19	5	23	28	18	16	58	9	12	9	6	3	-3	ı

ks	. /	Shoot	ing By Pe	riod
ВА	+/-	1 st FG%	8-22	36.4%
0	-6	3PT%	1-8	12.5%
2	-2	FT%	9-10	90%
0	-5	2 nd FG%	11-25	44.0%
0	-8	3PT%	2-11	18.2%
0	-8	FT%	8-9	88.9%
0	8	GM FG%	19-47	40.4%
1	4	3PT%	3-19	15.8%
0	3	FT%	17-19	89.5%
0	-1	Dead	Ball Rebo	unds: 2, 0

ubu	m - 61		Re	cord: 11	-2 (1-0)												
				FG	3P	FT	Re	bou	ınds	Fo	uls	TD	AS	то	от	Blo	cks	+/-
NO.	Name		Min	M-A	M-A	M-A	OR	DR	TOT	PF	FD	11-	АЗ	10	31	BS	BA	+/-
2	Jaylin Williams	П	30:12	5-11	1-3	2-2	0	2	2	2	2	13	1	4	1	0	0	8
4	Johni Broome	F	26:51	6-13	0-0	2-3	5	6	11	3	3	14	4	1	0	1	2	10
5	Chris Moore	F	24:56	3-6	0-1	2-3	2	1	3	0	2	8	2	0	3	1	1	9
1	Wendell Green Jr.	G	27:42	3-8	2-4	6-8	2	3	5	2	4	14	2	3	1	0	1	5
12	Zep Jasper	G	16:28	0-2	0-2	0-0	0	0	0	2	0	0	1	0	3	0	0	9
0	K.D. Johnson		23:32	2-8	0-3	4-7	0	1	1	2	5	8	3	1	0	0	1	-6
3	Tre Donaldson		12:18	0-1	0-0	0-0	0	2	2	1	0	0	1	1	0	0	0	-2
22	Allen Flanigan		17:31	1-4	0-1	0-0	2	1	3	2	1	2	0	3	0	0	1	-5
44	Dylan Cardwell		13:09	1-2	0-0	0-1	1	2	3	2	1	2	2	1	0	1	0	-7
21	Yohan Traore		07:21	0-0	0-0	0-0	0	1	1	0	0	0	0	0	0	0	0	-2
Tear	n			•		•	5	4	9			0		1				
Tota	ls			21-55	3-14	16-24	17	23	40	16	18	61	16	15	8	3	6	3

Shooti	ng By Pe	riod
1st FG%	8-28	28.6%
3PT%	2-6	33.3%
FT%	5-8	62.5%
2 nd FG%	13-27	48.1%
3PT%	1-8	12.5%
FT%	11-16	68.8%
GM FG%	21-55	38.2%
3PT%	3-14	21.4%
FT%	16-24	66.7%
Dead	Ball Rebo	unds: 2, 0

İ	FLA	AUB	Б
Biggest lead	6 (1st 0:23)	7 (1 st 17:20)	<u> </u>
Best Scoring Run	8(1 st 0:23)	7(1st 17:20)	P
Lead Changes		12	S
Times Tied		10	F
Time with Lead	12:30	20:47	10

Points from	FLA	AUB	Period by Period Scoring								
Turnovers	16	13		1st	2nd	TOT					
Paint	28	30				50					
Second Chance	8	12	FLA	26	32	58					
Fast Breaks	4	6	AUB	23	38	61					
Bench	27	12	AUB	23	38	ы					

GAME 14 | GEORGIA 76, NO. 20 AUBURN 64



`											Offici	ials: D	oug St	ow				
ubu	m - 64	Re	cord: 11	1-3 (1-1)													
			FG	3P	FT	Re	bou	nds	Fo	uls	TD	AS	то	СТ	Blo	cks	+/-	П
NO.	Name	Min	M-A	M-A	M-A	OR	DR	TOT	PF	FD	11-	AS	10	31	BS	BA	+/-	П
2	Jaylin Williams F	30:28	1-9	1-5	2-2	2	5	7	2	4	5	4	0	0	1	0	-8	П
4	Johni Broome F	29:24	9-17	2-5	2-4	6	6	12	3	3	22	0	4	1	1	0	-18	П
41	Chris Moore F	22:38	3-7	0-2	1-2	2	3	5	1	2	7	1	0	0	0	1	0	П
1	Wendell Green Jr. G	25:42	2-12	0-6	3-3	1	2	3	1	5	7	3	4	3	0	1	-10	П
12	Zep Jasper G	18:49	2-3	1-2	0-1	2	0	2	5	1	5	2	0	0	0	0	-4	П
0	K.D. Johnson	18:39	1-5	1-2	0-0	1	1	2	2	0	3	1	1	1	0	0	-6	П
3	Tre Donaldson	14:18	0-3	0-3	1-2	0	2	2	1	3	1	1	0	1	0	0	-2	П
22	Allen Flanigan	18:46	5-10	0-2	1-2	2	1	3	2	1	11	1	1	0	0	1	-9	П
44	Dylan Cardwell	08:36	0-2	0-0	0-0	0	2	2	1	0	0	1	0	0	1	0	1	ľ
21	Yohan Traore	08:06	0-0	0-0	0-0	0	0	0	0	0	0	0	0	0	1	0	-3	ì
24	Lior Berman	03:39	1-1	1-1	0-0	0	1	1	1	0	3	0	0	0	0	0	0	ì
10	Chance Westry	00:55	0-0	0-0	0-0	0	0	0	1	0	0	0	0	0	0	0	-1	ì
ear	n					5	0	5			0		1					ı
ot:	le		24-60	6.28	10-16	21	23	44	20	10	64	1/	11	6	4	3	-12	

Shooti	Shooting By Period										
1st FG%	10-33	30.3%									
3PT%	3-11	27.3%									
FT%	7-11	63.6%									
2 nd FG%	14-36	38.9%									
3PT%	3-17	17.6%									
FT%	3-5	60%									
GM FG%	24-69	34.8%									
3PT%	6-28	21.4%									
FT%	10-16	62.5%									
Dead	Ball Rebo	unds: 1, 0									

	Technical Fouls:Flanig
76	Record: 11-3 (1-0)

Georg	seorgia - 76 Record: 11-3 (1-0)																	
				FG	3P	FT	Re	bou	ınds	Fo	uls	TP	AS	то	от	Blo	cks	+/-
NO.	Name		Min	M-A	M-A	M-A	OR	DR	TOT	PF	FD	115	AS	10	31	BS	BA	+/-
12	Matthew-Alexander Moncrieffe	Т	31:21	3-5	0-0	3-4	3	6	9	4	3	9	3	2	2	0	0	15
23	Braelen Bridges	С	18:43	2-8	0-0	0-0	2	2	4	3	0	4	1	0	4	0	0	2
0	Terry Roberts	G	29:45	8-16	1-4	9-12	0	0	0	2	8	26	2	2	3	0	0	15
3	Kario Oquendo	G	30:56	6-10	3-5	2-2	0	4	4	0	2	17	1	1	1	1	1	14
13	Mardrez McBride	G	17:04	1-2	0-1	0-0	0	0	0	2	0	2	1	2	0	0	0	-9
5	Frank Anselem		20:04	2-3	0-0	0-4	2	3	5	2	3	4	1	0	0	2	0	10
1	Jabri Abdur-Rahim		14:32	1-2	1-2	5-6	1	2	3	3	2	8	0	1	0	0	0	13
4	Jusaun Holt		09:04	0-1	0-0	0-0	0	3	3	2	0	0	0	0	0	0	1	-2
11	Justin Hill		19:52	1-3	1-1	3-4	0	5	5	1	2	6	0	2	0	0	1	5
15	Jailyn Ingram		08:39	0-3	0-2	0-0	0	1	1	0	0	0	2	0	0	0	1	-3
Tear	n			-			3	2	5			0		1				
Tota	ls			24-53	6-15	22-32	11	28	39	19	20	76	11	11	10	3	4	12
													Τe	chn	ical	Foul	s::N	ONE

/-	Shooti	ng By Pe	riod
-/-	1st FG%	13-31	41.9%
5	3PT%	4-9	44.4%
1	FT%	7-8	87.5%
2	2 nd FG%	11-22	50.0%
5	3PT%	2-6	33.3%
4	FT%	15-24	62.5%
0	GM FG%	24-53	45.3%
	3PT%	6-15	40.0%
3	FT%	22-32	68.8%
2	Dead	Rall Reho	unds: 5. 1
5	Deud		

	AUB	UGA	Points from	ALID	UGA				
Biggest lead	4 (48] 4 400	13 (2 nd 6:01)				Period	by Pe	eriod S	cori
99	, ,	,	Turriovers	11	10		1st	2nd	TO
Best Scoring Run	11(1st 6:08)	10(1st 10:08)	Paint	28	36				
Lead Changes		2	Second Chance	19	17	AUB	30	34	64
Times Tied		1	Fast Breaks	4	10				76
Time with Lead	00:14	38:28	Bench	18	18	UGA	37	39	/6
	•	•							

GAME 15 | NO. 20 AUBURN 72, NO. 13 ARKANSAS 59



Arkansas at Auburn

irkan	sas - 59		Re	cord: 12	2-3 (1-2													
				FG	3P	FT	Re	bou	nds	Fo	uls	TP	40	то	СТ	Blo	cks	+/-
NO.	Name		Min	M-A	M-A	M-A	OR	DR	TOT	PF	FD	11-	AS	10	31	BS	BA	+/-
13	Jordan Walsh	F	32:01	2-10	0-3	2-4	4	6	10	4	3	6	2	2	0	1	2	-5
15	Makhi Mitchell	F	22:22	3-4	0-0	0-3	1	6	7	2	3	6	0	1	0	2	1	-5
0	Anthony Black	G	30:11	5-11	0-3	13-16	3	4	7	4	7	23	4	4	1	1	0	-10
1	Ricky Council IV	G	36:05	5-15	2-6	2-2	1	1	2	1	1	14	1	3	0	1	1	-3
4	Davonte Davis	G	24:43	1-5	0-2	0-0	0	2	2	2	0	2	2	1	0	0	0	-6
20	Kamani Johnson		19:55	0-2	0-0	1-2	3	2	5	3	2	1	0	0	2	0	2	-5
22	Makhel Mitchell		06:43	1-1	0-0	0-0	0	2	2	1	0	2	0	1	0	0	0	-8
5	Joseph Pinion		14:24	0-1	0-1	0-0	0	1	1	2	0	0	0	0	1	0	0	-15
11	Jalen Graham		12:16	2-6	0-0	1-5	3	3	6	2	3	5	0	1	0	0	1	-4
12	Barry Dunning Jr.		00:40	0-1	0-1	0-0	0	0	0	0	0	0	0	0	0	0	0	-2
23	Derrian Ford		00:40	0-0	0-0	0-0	0	0	0	0	0	0	0	0	0	0	0	-2
Tear	n						2	1	3			0		1				
Tota	ls			19-56	2-16	19-32	17	28	45	21	19	59	9	14	4	5	7	-13

	Shooti	ng By Pe	riod
1 st	FG%	8-24	33.3%
	3PT%	1-6	16.7%
	FT%	8-17	47.1%
2 nd	FG%	11-32	34.4%
	3PT%	1-10	10.0%
	FT%	11-15	73.3%
GM	FG%	19-56	33.9%
	3PT%	2-16	12.5%
	FT%	19-32	59.4%

Tea	m		-			-	2	1	3			0		1					
Tota	als			19-56	2-16	19-32	17	28	45	21	19	59	9	14	4	5	7	-13	
													Te	echn	ical	Foul	s::N	ONE	
Aubu	rn - 72		Re	cord: 12	2-3 (2-1)													
				FG	3P	FT	FT Rebounds Fo		Fo	uls	TD	AS	то	ет	Blo	cks	+/-	П	
NO.	Name		Min	M-A	M-A	M-A	OR	DR	TOT	PF	FD		73		٥.	BS	BA	T/-	ı
2	Jaylin Williams	F	20:22	2-4	1-2	4-4	1	0	1	3	4	9	2	0	0	1	0	11	ı
4	Johni Broome	F	29:58	5-12	0-1	0-1	1	9	10	3	2	10	2	2	1	6	2	14	ı
5	Chris Moore	F	21:11	1-2	0-0	0-0	2	2	4	4	2	2	0	1	0	0	0	10	ı
1	Wendell Green Jr.	G	28:38	5-8	2-4	7-9	0	3	3	1	7	19	5	3	3	0	1	15	ı
12	Zep Jasper	G	20:05	2-5	0-2	1-2	0	1	1	4	1	5	1	0	1	0	0	2	ı
0	K.D. Johnson		19:55	2-10	0-4	0-0	1	1	2	1	2	4	1	0	1	0	1	11	ı
22	Allen Flanigan		32:24	5-9	3-6	5-6	1	7	8	0	3	18	2	1	2	0	0	3	ı
44	Dylan Cardwell		10:02	1-1	0-0	0-0	1	0	- 1	2	0	2	0	0	0	0	0	-1	ı
21	Yohan Traore		06:03	0-1	0-1	0-0	0	0	0	1	0	0	0	1	0	0	0	2	ı
3	Tre Donaldson		11:22	1-3	1-1	0-0	0	0	0	1	0	3	0	0	0	0	1	-2	ı
Too	m		•	•	•	•	Λ	2	2			Λ		Λ		•			ı

	Shooting By Period									
1 st	FG%	12-29	41.4%							
	3PT%	5-12	41.7%							
	FT%	7-9	77.8%							
2 nd	FG%	12-26	46.2%							
	3PT%	2-9	22.2%							
	FT%	10-13	76.9%							
GM	FG%	24-55	43.6%							
	3PT%	7-21	33.3%							
	FT%	17-22	77.3%							

32 20 21 72 13 8 8 7 5 13

	ARK	AUB		
			Points from	1
Biggest lead	0 (1st 20:00)	15 (2 nd 17:26)	Turnovers	t
Best Scoring Run	5(1st 8:56)	6(1st 10:53)	Paint	t
Lead Changes		0	Second Chance	T
Times Tied		0	Fast Breaks	T
Time with Lead	00:00	39:46	Bench	T

Points from	ARK	AUB	l	Period	by Pe	eriod S	coring
Turnovers	6	25	l		1st	2nd	TOT
Paint	32	32			25	34	59
Second Chance	8	11	ĺ	ARK	25	34	59
Fast Breaks	5	5	ĺ	AUB	36	36	72
Bench	8	27	ĺ	AUB	36	36	12

GAME 16 | NO. 21 AUBURN 82, OLE MISS 73



Official basketball lox Score - Final Auburn at Ole Miss 01/10/23 The Sandy and John Black Pavilon at Ole Miss, Oxford, Miss. 2022-23 Men's Basketball

			FG	3P	FT	Re	bou	ınds	Fo	uls	TD	AS	τ0	от.	Blo	cks	+/-
NO.	Name	Min	M-A	M-A	M-A	OR	DR	TOT	PF	FD	IP	AS	10	51	BS	BA	+/-
2	Jaylin Williams F	30:42	5-8	0-2	2-3	1	2	3	3	3	12	5	3	2	0	0	0
4	Johni Broome F	30:08	8-13	0-0	3-4	3	8	11	4	3	19	3	1	1	1	2	3
5	Chris Moore F	02:24	0-1	0-0	0-0	0	0	0	1	0	0	0	0	1	0	1	-4
1	Wendell Green Jr. G	32:32	5-15	2-5	11-11	2	3	5	0	8	23	7	2	3	0	2	4
12	Zep Jasper G	19:40	1-2	1-2	0-0	0	1	1	3	0	3	1	1	0	0	0	8
22	Allen Flanigan	34:06	6-12	1-3	2-2	0	5	5	1	1	15	2	0	0	0	2	11
0	K.D. Johnson	20:20	2-5	0-1	0-2	0	1	1	2	1	4	1	0	1	0	0	1
3	Tre Donaldson	07:28	0-0	0-0	0-0	0	0	0	1	1	0	0	0	0	0	0	5
44	Dylan Cardwell	09:52	2-3	0-0	0-0	1	3	4	0	0	4	0	1	0	0	1	6
21	Yohan Traore	09:18	1-2	0-1	0-0	0	0	0	1	0	2	0	1	0	0	0	9
24	Lior Berman	03:30	0-0	0-0	0-0	0	0	0	1	0	0	0	0	0	0	0	2
Tear	n		-			5	3	8			0		1				
Tota	ls		30-61	4-14	18-22	12	26	38	17	17	82	19	10	8	1	8	9
												Te	chn	ical	Foul	s::N	ONE

Shoot	ing By Pe	eriod
1st FG%	13-33	39.4%
3PT%	1-8	12.5%
FT%	7-8	87.5%
2 nd FG%	17-28	60.7%
3PT%	3-6	50.0%
FT%	11-14	78.6%
GM FG%	30-61	49.2%
3PT%	4-14	28.6%
FT%	18-22	81.8%
Dead	Ball Rebo	unds: 1, 0

Ole M	liss - 73		Re	cord: 8-	8 (0-4)													
				FG	3P	FT	Re	bou	ınds	Fo	uls	TP	AS	то	от	Blo	cks	+/-
NO.	Name		Min	M-A	M-A	M-A	OR	DR	TOT	PF	FD	11-	АЗ	10	31	BS	BA	+/-
3	Myles Burns	F	20:10	3-5	0-0	0-0	1	2	3	0	3	6	2	2	2	1	0	3
4	Jaemyn Brakefield	F	32:08	4-9	2-5	2-2	0	4	4	2	1	12	3	1	1	1	0	-6
10	Theo Akwuba	F	25:47	1-3	0-0	0-2	1	3	4	4	1	2	0	1	0	5	0	-9
2	TJ Caldwell	G	22:40	1-4	0-2	0-0	0	1	1	3	0	2	1	1	2	0	0	-3
11	Matthew Murrell	G	38:52	7-16	2-8	8-8	1	5	6	0	8	24	4	1	0	0	0	-9
12	Malique Ewin		10:13	0-1	0-0	2-2	1	2	3	0	1	2	0	0	0	0	0	0
1	Amaree Abram		12:04	2-5	1-3	0-0	0	3	3	4	0	5	1	2	1	1	0	-8
21	Robert Allen		08:30	1-2	0-0	0-0	1	0	1	1	0	2	2	0	0	0	1	-2
24	Daeshun Ruffin		10:39	1-4	1-3	2-2	0	0	0	2	1	5	0	2	0	0	0	-9
00	Jayveous McKinnis		04:00	0-1	0-0	0-0	1	0	1	1	0	0	0	0	0	0	0	0
14	Tye Fagan		13:06	4-5	3-4	2-2	0	2	2	0	2	13	1	1	0	0	0	-2
5	James White		01:51	0-0	0-0	0-0	0	0	0	0	0	0	0	0	0	0	0	0
Tear	n						0	0	0			0		0				
Tota	İs			24-55	9-25	16-18	6	22	28	17	17	73	14	11	6	8	1	-9

Shoo	oting By P	eriod
1 st FG%	12-31	38.7%
3PT9	6 4-13	30.8%
FT%	7-7	100%
2 nd FG%	12-24	50.0%
3PT9	6 5-12	41.7%
FT%	9-11	81.8%
GM FG%	24-55	43.6%
3PT	6 9-25	36.0%
FT%	16-18	88.9%
Dea	ad Ball Reb	ounds: 1, 0

	Auburn	OM	Points from	Auburn	014				
Biggest lead	14 (2 nd 9:29)	7 (48] 40.07)				Period by	Per	od So	coring
	,	,	Turnovers	13	9		1st	2nd	TOT
Best Scoring Run	9(2 nd 17:16)	7(1 st 15:29)	Paint	46	26				
Lead Changes	1	1	Second Chance	7	10	Auburn	34	48	82
Times Tied	4	ļ	Fast Breaks	-11	11	ОМ	35	38	73
Time with Lead	23:00	13:54	Bench	25	27	OW	35	38	/3

GAME 17 | NO. 21 AUBURN 69, MISSISSIPPI STATE 63



Mississippi St. at Auburn 01/14/23 Neville Arena, Auburn

22-23 Men's Basketball	
	Officials: Don Daily, Mike Nance, Vladimir

Mississippi St 63 Record: 12-5 (1-4) FG 3P FT Rebounds Fouls TP AS TO ST Blocks +-																		
				FG	3P	FT	Re	bou	nds	Fo	uls	ΤP	40	то	СТ	Blo	cks	+/-
NO.	Name		Min	M-A	M-A	M-A	OR	DR	TOT	PF	FD	115	АЗ	10	31	BS	BA	+/-
0	D.J. Jeffries	F	36:27	4-13	0-4	4-5	5	3	8	5	3	12	0	1	3	2	0	1
1	Tolu Smith	F	32:18	8-13	0-0	4-6	5	5	10	2	7	20	1	5	0	0	0	-7
4	Cameron Matthews	F	20:57	3-4	0-0	1-2	1	4	5	3	2	7	0	1	0	0	1	1
10	Dashawn Davis	G	32:45	1-5	0-3	11-13	0	3	3	1	6	13	4	4	2	0	0	-4
11	Eric Reed, Jr.	G	19:10	0-4	0-3	0-0	2	1	3	1	0	0	0	1	0	0	0	-10
12	KeShawn Murphy		11:20	1-3	0-2	0-0	0	0	0	1	0	2	1	0	0	0	0	-12
3	Shakeel Moore		24:58	3-10	0-5	1-2	1	3	4	1	3	7	1	1	2	1	0	0
13	Will McNair Jr.		07:01	1-1	0-0	0-0	0	0	0	0	0	2	0	1	0	1	0	-1
30	Shawn Jones, Jr.		05:42	0-1	0-1	0-0	0	1	1	0	1	0	0	1	2	0	0	-1
14	Tyler Stevenson		08:56	0-2	0-0	0-0	1	1	2	0	0	0	0	0	0	0	0	2
21	Martavious Russell		00:26	0-0	0-0	0-0	0	0	0	0	0	0	0	0	0	0	0	1
Tear	n						0	2	2			0		1				
Tota	ls			21-56	0-18	21-28	15	23	38	14	22	63	7	16	9	4	1	-6
lota	IS			21-56	0-18	21-28	15	23	38	14	22	63	/ Te			÷	ls::N	

iod 39.3% 0.0% 11-28 0-6 0-0 10-28 st FG% 11-28 3PT% 0-6 FT% 0-0 ond FG% 10-28 3PT% 0-12 FT% 21-28 IM FG% 21-56 3PT% 0-18 FT% 21-28 0.0% 0% 35.7% 0.0% 75% 37.5% 0.0% 75.0%

۱ubu	m - 69		Re	cord: 14	1-3 (4-1)													
				FG	3P	FT	Re	bοι	ınds	Fo	uls	TP	40	то	от	Blo	cks	+/-
NO.	Name		Min	M-A	M-A	M-A	OR	DR	TOT	PF	FD	11-	AS	10	31	BS	BA	+/-
2	Jaylin Williams	F	30:30	8-15	5-7	0-0	3	4	7	5	2	21	2	1	1	0	0	10
4	Johni Broome	F	24:43	2-5	0-1	2-4	1	3	4	4	4	6	1	4	2	0	0	7
1	Wendell Green Jr.	G	31:45	4-11	2-6	7-7	0	0	0	3	6	17	3	3	4	0	2	4
12	Zep Jasper	G	23:06	1-4	1-3	0-0	0	2	2	1	0	3	0	0	0	0	0	5
22	Allen Flanigan	G	31:18	4-8	2-4	0-0	0	7	7	3	0	10	3	7	2	1	0	4
0	K.D. Johnson		16:54	2-5	1-2	0-0	0	0	0	1	1	5	0	1	1	0	0	1
44	Dylan Cardwell		15:17	2-3	0-0	0-0	2	0	2	2	0	4	1	0	0	0	1	-1
3	Tre Donaldson		08:15	0-2	0-1	0-0	0	0	0	0	0	0	1	0	0	0	1	2
21	Yohan Traore		05:42	0-0	0-0	0-0	1	0	1	1	0	0	0	1	0	0	0	-5
24	Lior Berman		12:30	1-2	0-1	1-2	1	2	3	2	1	3	0	1	0	0	0	3
Tear	n						2	4	6			0		2				
Tota	ıls			24-55	11-25	10-13	10	22	32	22	14	69	11	20	10	1	4	6
				•		•							т	ohni	anl I	Eaul	ou Mi	201

Shooti	ng By Pe	riod
1 st FG%	12-29	41.4%
3PT%	6-14	42.9%
FT%	0-0	0%
2 nd FG%	12-26	46.2%
3PT%	5-11	45.5%
FT%	10-13	76.9%
GM FG%	24-55	43.6%
3PT%	11-25	44.0%
FT%	10-13	76.9%
Dead	Ball Rebo	unds: 1, 0

	MSU	AUB	Points from	MOII	AUB	1			
Biggest lead	2 (1 st 18:51)	13 (2 nd 13:12)	Turnovers	17	14	Period			
Best Scoring Run	, , , ,	7(1 st 15:02)	Paint	17			1st	2nd	TOT
	6(15,5:26)	/(1 st 15:02)		40	24	MSU	22	41	63
Lead Changes		3	Second Chance	17	9	00			00
Times Tied		0	Fast Breaks	3	11	AUB	30	39	69
Time with Lead	00:56	37:55	Bench	11	12	AUB	30	39	69

GAME 18 | NO. 16 AUBURN 67, LSU 49

NC44

Auburn at LSU

01/18/23 Maravich Assembly Center, Baton Rouge
2022-23 Men's Basketbal

																JITICIE	iis: Do	ug Sno	ws, Steven And	erson, Cou	rtney Green
Aubu	rn - 67		Red	ord: 15	-3 (5-1)																
				FG	3P	FT	Re	bou	nds	Fo	uls	ΤP	40	то	от	Blo	cks	+/-	Shootii	ng By Pe	riod
NO.	Name		Min	M-A	M-A	M-A	OR	DR	TOT	PF	FD	11-	AS	10	31	BS	BA	+/-	1st FG%	12-25	48.0%
2	Jaylin Williams	F	32:44	6-13	1-4	1-1	3	4	7	2	1	14	2	2	0	3	0	14	3PT%	5-11	45.5%
4	Johni Broome	F	22:41	2-5	0-0	0-2	1	5	6	3	3	4	0	3	2	2	0	5	FT%	3-7	42.9%
1	Wendell Green Jr.	G	29:12	5-14	1-6	3-3	0	4	4	0	3	14	4	0	2	0	2	13	2 nd FG%	14-34	41.2%
12	Zep Jasper	G	18:05	2-4	1-2	0-0	2	0	2	0	0	5	1	1	0	0	0	4	3PT%	3-13	23.1%
22	Allen Flanigan	G	23:27	3-6	2-3	0-0	0	7	7	5	0	8	0	1	1	0	1	10	FT%	4-4	100%
0	K.D. Johnson		21:55	2-7	2-4	2-2	0	1	1	1	1	8	1	0	2	0	2	14	GM FG%	26-59	44.1%
44	Dylan Cardwell		17:19	2-3	0-1	0-2	3	4	7	3	2	4	2	0	0	2	0	13	3PT%	8-24	33.3%
21	Yohan Traore		07:16	1-2	0-1	0-0	0	0	0	0	0	2	0	1	0	0	0	4	FT%	7-11	63.6%
3	Tre Donaldson		10:48	0-1	0-1	0-0	0	4	4	0	2	0	1	0	1	0	0	5	Dead	Ball Rebo	unds: 2, 0
24	Lior Berman		16:33	3-4	1-2	1-1	1	0	1	2	1	8	0	0	0	0	0	8			
Tear	n						1	1	2			0		2							
Tota	ils			26-59	8-24	7-11	11	30	41	16	13	67	11	10	8	7	5	18			

Technical Fouls::NONE

LSU -	49	Re	cord: 12	2-6 (1-5)												
			FG	3P	FT	Re	bou	nds	Fo	uls	TP	46	то	ет	Blo	cks	+/-
NO.	Name	Min	M-A	M-A	M-A	OR	DR	TOT	PF	FD		73	.0	٥.	BS	BA	T/-
12	KJ Williams F	35:32	7-15	2-5	0-1	3	5	8	0	2	16	0	3	2	2	2	-12
20	Derek Fountain F	25:47	1-6	0-1	0-0	4	1	5	2	1	2	0	2	1	1	2	-17
1	Cam Hayes G	26:25	1-6	0-3	0-0	0	3	3	0	0	2	2	0	0	0	1	-3
11	Justice Williams G	31:33	3-7	1-1	0-0	1	5	6	3	1	7	1	1	0	0	1	-14
44	Adam Miller G	36:34	2-11	1-8	0-0	1	2	3	3	1	5	3	4	1	0	1	-17
0	Trae Hannibal	23:26	3-11	0-1	10-12	1	1	2	2	8	16	1	1	0	1	0	-16
4	Kendal Coleman	05:40	0-0	0-0	1-2	0	1	1	1	1	1	0	0	0	0	0	-1
15	Tyrell Ward	03:21	0-1	0-1	0-0	0	0	0	1	0	0	0	0	0	0	0	-6
13	Jalen Reed	08:46	0-1	0-0	0-2	1	4	5	1	2	0	0	0	1	1	0	-1
34	Shawn Phillips Jr.	02:56	0-0	0-0	0-0	0	0	0	0	0	0	0	0	0	0	0	-3
Tean	n					3	2	5			0		0				
Tota	ls		17-58	4-20	11-17	14	24	38	13	16	49	7	11	5	5	7	-18

25.9% 18.2% 71.4% 32.3% 22.2% 60% 29.3% 20.0% 64.7% 5-7 10-31 2-9 6-10 17-58 4-20 11-17

Technical Fouls::NONE

	AUB	LSU							
			Points from	AUB	LSU	Period	by Pe	eriod S	coring
	19 (2 nd 6:44)			15	2		1st	2nd	TOT
Best Scoring Run	12(1st 2:29)	9(2 nd 15:50)	Paint	32	20				
Lead Changes	C		Second Chance	7	9	AUB	32	35	67
Times Tied	C)	Fast Breaks	5	3	LSU	21	28	49
Time with Lead	39:47	00:00	Bench	22	17	LSU	21	28	49

GAME 19 | NO. 16 AUBURN 81, SOUTH CAROLINA 66



#16/17 Auburn at South Carolina

#16/1	7 Auburn - 81		Re	cord: 16	-3 (6-1)												
				FG	3P	FT	Re	bou	ınds	Fo	uls	ΤP	AS	то	от	Blo	cks	+/-
NO.	Name		Min	M-A	M-A	M-A	OR	DR	TOT	PF	FD	115	AS	10	31	BS	BA	+/-
2	Jaylin Williams	F	30:19	5-11	0-2	2-3	4	2	6	3	4	12	1	1	1	0	1	16
4	Johni Broome	F	30:21	12-17	0-0	3-3	2	9	11	1	4	27	0	1	0	2	1	16
1	Wendell Green Jr.	G	31:02	5-11	1-4	5-7	0	2	2	1	5	16	12	4	2	0	0	23
12	Zep Jasper	G	22:29	0-1	0-1	4-4	0	1	1	0	4	4	1	0	1	0	0	12
22	Allen Flanigan	G	32:04	3-7	0-2	2-2	2	8	10	1	1	8	3	0	2	0	0	22
0	K.D. Johnson		17:31	1-4	0-1	0-0	0	1	1	4	1	2	0	0	0	0	0	3
44	Dylan Cardwell		09:39	1-1	0-0	0-0	0	0	0	2	1	2	2	0	1	2	0	-1
3	Tre Donaldson		08:58	0-1	0-1	1-2	0	1	1	2	1	1	1	1	1	0	0	-8
24	Lior Berman		07:56	0-1	0-1	1-2	2	0	2	2	1	1	0	1	0	0	0	-7
21	Yohan Traore		09:41	3-6	2-5	0-2	0	1	1	0	1	8	0	0	0	0	0	-1
Tear	n					•	0	0	0			0		1				
Tota	ıls			30-60	3-17	18-25	10	25	35	16	23	81	20	9	8	4	2	15

Shoo	ting By Pe	riod
1 st FG%	16-28	57.1%
3PT%	2-9	22.2%
FT%	5-8	62.5%
2 nd FG%	14-32	43.8%
3PT%	1-8	12.5%
FT%	13-17	76.5%
GM FG%	30-60	50.0%
3PT%	3-17	17.6%
FT%	18-25	72.0%

South	Carolina - 66		Re	cord: 8-	11 (1-5	5)												
				FG	3P	FT	Re	bοι	nds	Fo	uls	TP	40	то	от	Blo	cks	+/-
NO.	Name		Min	M-A	M-A	M-A	OR	DR	TOT	PF	FD	ir.	AS	10	31	BS	BA	+/-
10	Hayden Brown	F	19:29	1-4	1-3	4-6	1	2	3	4	3	7	2	5	3	0	0	-1
23	Gregory "GG" Jackson II	F	33:37	10-21	4-8	6-8	3	5	8	2	4	30	0	2	1	2	1	-25
1	Jacobi Wright	G	19:18	0-1	0-0	0-0	0	2	2	1	1	0	0	1	0	0	1	-21
2	Chico Carter, Jr.	G	38:22	3-8	1-6	1-2	0	2	2	5	1	8	0	0	2	0	0	-13
5	Meechie Johnson	G	37:57	2-11	1-9	6-6	0	6	6	3	3	11	5	1	0	0	1	-19
33	Josh Gray		21:02	2-4	0-0	2-2	5	3	8	1	2	6	0	1	0	0	0	12
12	Zachary Davis		19:05	1-4	0-2	0-0	0	0	0	4	0	2	1	1	0	0	1	3
31	Benjamin Bosmans- Verdonk		06:13	0-0	0-0	0-0	0	2	2	2	1	0	0	2	0	0	0	-3
30	Daniel Hankins-Sanford		04:57	1-3	0-0	0-0	1	0	1	1	1	2	0	0	0	0	0	-8
Tear	n		2	1	3			0		1								
Tota	ils			20-56	7-28	19-24	12	23	35	23	16	66	8	14	6	2	4	-15

Shooti	ng By Pe	riod
1 st FG%	8-31	25.8%
3PT%	2-14	14.3%
FT%	4-6	66.7%
2 nd FG%	12-25	48.0%
3PT%	5-14	35.7%
FT%	15-18	83.3%
GM FG%	20-56	35.7%
3PT%	7-28	25.0%
FT%	19-24	79.2%

ALIR	HISC		_
-		Points from	Α
26 (2 nd 15:16)	0 (1 st 20:00)	Turnovers	**
7(1 st 17:09)	8(2 nd 10:35)	Paint	•
0		Second Chance	•
1		Fast Breaks	4
38:40	00:00	Bench	•
	7(1 st 17:09) 0	26 (2 nd 15:16) 0 (1 st 20:00) 7(1 st 17:09) 8(2 nd 10:35) 0	26 (2 nd 15:16) 0 (1 st 20:00) Turnovers 7(1 st 17:09) 8(2 nd 10:35) 0 Paint Second Chance Fast Breaks

	USC	Period	by Pe	riod S	coring
22	5		1st	2nd	TOT
46 12	20 7	AUB	39	42	81
27	9	USC	22	44	66
14	10				

GAME 20 | TEXAS A&M 79, NO. 15 AUBURN 63



Texas A&M at Auburn

															U	Ticiais	: Joe L	indsay, Unuck	Jones, Mici	naei Hobert
Texas	A&M - 79	Re	cord: 14	l-6 (6-1)															
			FG	3P	FT	Re	bou	nds	Fo	uls	T	AS	τ0	ОТ	Blo	cks		Shooti	ng By Pe	riod
NO.	Name	Min	M-A	M-A	M-A	OR	DR	тот	PF	FD	IP	AS	10	51	BS	BA	+/-	1st FG%	17-29	58.6%
15	Henry Coleman III F	30:26	2-5	0-0	3-4	0	5	5	4	2	7	1	1	2	0	3	10	3PT%	6-11	54.5%
34	Julius Marble F	22:25	4-7	0-0	1-2	1	2	3	3	1	9	0	2	1	0	1	-3	FT%	5-6	83.3%
0	Dexter Dennis G	25:42	2-7	1-4	0-0	2	2	4	4	0	5	1	0	1	0	2	-5	2 nd FG%	9-26	34.6%
4	Wade Taylor IV G	20:49	6-9	3-5	0-0	0	2	2	4	0	15	4	4	1	0	1	10	3PT%	1-8	12.5%
23	Tyrece Radford G	37:31	8-17	3-7	11-12	3	6	9	1	7	30	2	1	1	0	2	9	FT%	15-18	83.3%
11	Andersson Garcia	25:59	2-3	0-0	3-3	2	4	6	2	3	7	0	0	1	1	1	21	GM FG%	26-55	47.3%
20	Andre Gordon	22:19	1-4	0-1	2-3	0	1	1	0	3	4	2	0	1	0	0	14	3PT%	7-19	36.8%
2	Hayden Hefner	13:48	1-3	0-2	0-0	0	1	1	0	2	2	1	1	0	0	0	21	FT%	20-24	83.3%
1	Khalen Robinson	01:01	0-0	0-0	0-0	0	0	0	0	0	0	0	0	0	0	0	3	Dead	Ball Rebo	unds: 2, 1
Tear	n					1	1	2			0		0							
Tota	ls		26-55	7-19	20-24	9	24	33	18	18	79	11	9	8	1	10	16			

Technical Fouls::NONE NO. Name

2 Jaylin Williams

4 Johni Broome

1 Wendell Green Jr.

12 Zep Jasper

22 Allen Flanigan

0 K.D. Johnson

44 Dylan Cardwell

5 Chris Moore

3 Tre Donaldson

24 Lior Berman

Team M-A 2-3 4-7 7-9 0-0 2-2 1-1 0-0 0-0 2-2 0-0 21-49 3-16 18-24 7 28 18 18 63 14 13 3 10 1 -16

	TAM	AUB							
			Points from	TAM	AUB	Period	by Pe	eriod S	Scoring
	16 (2 nd 0:03)	8 (1 st 17:41)	Turnovers	16	6			2nd	TOT
Best Scoring Run	9(1st 8:27)	10(1st 17:41)	Paint	34	34				
Lead Changes	4	\$	Second Chance	8	6	TAM	45	34	79
Times Tied	- 2	2	Fast Breaks	5	9	AUB	30	33	63
Time with Lead	29:42	09:33	Bench	13	9	AUB	30	33	63

GAME 21 | WEST VIRGINIA 80, NO. 15 AUBURN 77



Auburn at West Virginia

01/28/23 WVU Coliseum, Morgantown, W.Va.
2022-23 Men's Basketball

Officials: Gar	Maxwell,	Rick	Crawford,	Antinio	Petty
----------------	----------	------	-----------	---------	-------

uuuu	rn - 77		ne	cord: 16			_			_		_	_	_	_			_
				FG	3P	FT	Re	bou	ınds	Fo	uls	TP	۸e	то	ет	Blo	cks	+/-
NO.	Name		Min	M-A	M-A	M-A	OR	DR	TOT	PF	FD		~3		٥.	BS	BA	T/-
2	Jaylin Williams	F	32:07	7-11	1-3	3-4	1	4	5	2	2	18	1	1	1	1	0	-5
4	Johni Broome	F	27:33	7-12	0-0	1-1	1	6	7	5	1	15	5	1	0	1	1	8
1	Wendell Green Jr.	G	29:41	2-10	1-5	4-4	0	2	2	2	2	9	5	4	1	0	0	-3
12	Zep Jasper	G	16:00	0-1	0-0	0-0	0	0	0	0	0	0	0	0	1	0	0	-5
22	Allen Flanigan	G	30:18	4-9	1-4	4-5	2	2	4	4	3	13	0	4	1	0	1	-3
0	K.D. Johnson		24:00	4-9	1-5	1-3	1	2	3	3	3	10	1	2	3	0	0	2
5	Chris Moore		07:53	0-0	0-0	0-0	2	0	2	1	0	0	0	1	0	1	0	2
44	Dylan Cardwell		12:21	1-1	0-0	0-0	0	3	3	3	1	2	2	0	0	0	0	-10
24	Lior Berman		09:48	1-2	1-1	0-0	0	0	0	1	0	3	0	0	0	0	0	-1
3	Tre Donaldson		10:19	3-4	1-1	0-1	0	2	2	0	1	7	1	0	0	0	0	0
Tear	n						2	1	3			0		0				
Tota	ls			29-59	6-19	13-18	9	22	31	21	13	77	15	13	7	3	2	-3

Shootii	ng By Pe	riod
1st FG%	11-27	40.7%
3PT%	2-9	22.2%
FT%	5-8	62.5%
2 nd FG%	18-32	56.3%
3PT%	4-10	40.0%
FT%	8-10	80%
GM FG%	29-59	49.2%
3PT%	6-19	31.6%
FT%	13-18	72.2%
Dead	Ball Rebo	unds: 3, 0

st Virginia - 80	Record: 13-8

				FG	3P	FT	Re	bou	ınds	Fo	uls	ΤP	۸0	то	ет	Blo	cks	+/-	П
NO.	Name		Min	M-A	M-A	M-A	OR	DR	TOT	PF	FD	IP	AS	10	51	BS	BA	+/-	П
1	Emmitt Matthews Jr.	F	31:18	2-8	0-2	2-2	1	2	3	1	1	6	1	1	0	0	0	1	П
3	Tre Mitchell	F	29:05	2-8	0-1	0-0	0	1	1	3	1	4	2	2	0	0	2	4	ı
15	Jimmy Bell Jr.	F	29:00	5-7	0-0	5-5	3	4	7	1	3	15	0	1	3	0	0	4	ı
0	Kedrian Johnson	G	21:19	2-3	1-2	2-4	1	1	2	4	5	7	6	2	2	0	0	5	ı
10	Erik Stevenson	G	37:55	10-17	7-10	4-5	1	5	6	0	5	31	3	2	1	0	0	3	ı
11	Mohamed Wague		07:11	1-1	0-0	0-0	0	1	1	0	0	2	0	0	0	0	0	0	ı
5	Joe Toussaint		22:40	2-9	1-5	4-4	2	1	3	0	3	9	3	2	3	0	1	0	
14	Seth Wilson		01:00	0-0	0-0	0-0	0	0	0	2	0	0	0	0	0	0	0	0	ı
2	Kobe Johnson		05:48	0-0	0-0	0-0	0	1	1	0	0	0	0	1	0	0	0	0	ı
32	James Okonkwo		14:44	1-1	0-0	4-5	0	4	4	2	3	6	1	0	0	2	0	-2	
Tear	n						0	2	2			0		1					l
Tota	ls			25-54	9-20	21-25	8	22	30	13	21	80	16	12	9	2	3	3	ı

Shootii	ng By Pe	riod
1st FG%	15-27	55.6%
3PT%	3-7	42.9%
FT%	12-13	92.3%
2 nd FG%	10-27	37.0%
3PT%	6-13	46.2%
FT%	9-12	75%
GM FG%	25-54	46.3%
3PT%	9-20	45.0%
FT%	21-25	84.0%

Technical Fouls::NONE

	AUB	WVU	ĺг
Biggest lead	0 (1 st 20:00)	17 (2 nd 19:37)	ľ
Best Scoring Run	7(2 nd 5:16)	6(1 st 15:10)	İ
Lead Changes		0	Ī
Times Tied		0	Ħ
Time with Lead	00:00	38:52	Ħ

Points from	AUB	WVU	I	Period	by Pe	riod S	coring
Turnovers	13	17				2nd	TOT
Paint	42	24	Ī				
Second Chance	10	11	Ī	AUB	29	48	77
Fast Breaks	13	9	Ī	wvu	45	35	80
Bench	22	17	t	WVU	45	35	80

GAME 22 | NO. 23 AUBURN 94, GEORGIA 73



Georgia at Auburn 02/01/23 Neville Arena, Auburn 2022-23 Men's Basketball

-																Ott	icials:	P;
eor	gia - 73	Re	cord: 1	4-8 (4-5)														
			FG	3P	FT	Re	bοι	ınds	Fo	uls	TD	AS	то	ст	Blo	cks	+/-	ı
١٥.	Name	Min	M-A	M-A	M-A	OR	DR	TOT	PF	FD	115	АЗ	10	31	BS	BA	+/-	ı
12	Matthew-Alexander Moncrieffe F	17:57	3-7	0-0	0-1	2	1	3	3	1	6	1	1	1	0	1	-15	l
5	Frank Anselem C	16:23	0-0	0-0	2-2	1	2	3	3	1	2	0	0	0	0	0	-15	ı
0	Terry Roberts G	19:39	2-5	2-4	1-2	1	1	2	3	1	7	2	3	0	0	0	-17	ı
3	Kario Oquendo G	20:49	2-8	1-7	5-6	1	2	3	1	3	10	2	2	1	0	0	-10	ı
4	Jusaun Holt G	21:16	3-5	2-3	1-2	2	1	3	1	1	9	1	0	0	0	1	-16	ı
1	Jabri Abdur-Rahim	23:36	2-6	1-4	1-2	0	2	2	4	3	6	0	1	2	0	0	-9	ı
13	Mardrez McBride	25:25	6-9	6-8	2-2	0	0	0	1	1	20	3	2	0	0	1	-9	ı
23	Braelen Bridges	15:17	1-3	0-0	0-0	1	1	2	0	2	2	0	1	0	0	0	-3	ı
11	Justin Hill	20:21	2-6	0-4	1-2	0	4	4	2	1	5	4	3	0	0	0	-4	ı
15	Jailyn Ingram	16:06	2-4	2-4	0-0	0	3	3	2	2	6	1	0	0	0	0	-8	ı
10	Jaxon Etter	03:11	0-0	0-0	0-0	1	0	1	0	0	0	0	0	0	0	0	1	ı
ear	n					2	0	2			0		0					l
ota	ls		23-53	14-34	13-19	11	17	28	20	16	73	14	13	4	0	3	-21	ı

Shootii	ng By Pe	riod
1 st FG%	7-22	31.8%
3PT%	4-15	26.7%
FT%	6-9	66.7%
2 nd FG%	16-31	51.6%
3PT%	10-19	52.6%
FT%	7-10	70%
GM FG%	23-53	43.4%
3PT%	14-34	41.2%
FT%	13-19	68.4%
Dead	Ball Rebo	unds: 1, 1

Aubu	rn - 94		Re	cord: 17	-5 (7-2)												
				FG	3P	FT	Re	bou	ınds	Fo	uls	TP	••	то	ОТ.	Blo	cks	+/-
NO.	Name		Min	M-A	M-A	M-A	OR	DR	TOT	PF	FD	IP	AS	10	51	BS	BA	+/-
2	Jaylin Williams	F	25:28	2-6	0-1	0-0	2	3	5	2	2	4	4	0	0	1	0	12
4	Johni Broome	F	21:41	8-11	0-2	3-3	7	11	18	0	4	19	1	0	1	1	0	13
1	Wendell Green Jr.	G	25:48	6-11	3-5	3-4	0	2	2	2	2	18	6	2	2	0	0	18
12	Zep Jasper	G	13:34	0-3	0-2	0-0	0	0	0	1	1	0	0	0	0	0	0	9
22	Allen Flanigan	G	28:59	8-10	3-5	3-5	0	1	1	2	4	22	1	0	2	0	0	14
0	K.D. Johnson		25:36	4-7	1-3	4-5	0	1	-1	2	2	13	1	1	2	0	0	15
3	Tre Donaldson		14:12	1-3	1-1	0-0	0	1	1	0	0	3	5	0	0	0	0	3
44	Dylan Cardwell		18:19	4-5	0-0	0-4	1	4	5	4	3	8	3	1	0	1	0	8
5	Chris Moore		13:42	2-5	1-4	0-0	0	0	0	2	0	5	1	0	0	0	0	12
24	Lior Berman		11:01	1-3	0-2	0-0	1	0	1	1	2	2	0	1	1	0	0	7
20	Carter Sobera		00:50	0-0	0-0	0-0	0	0	0	0	0	0	0	0	0	0	0	-3
25	Chandler Leopard		00:50	0-0	0-0	0-0	0	0	0	0	0	0	0	0	0	0	0	-3
Tear	n						2	1	3			0		0				
Totals 36-64 9-25 13-21 13 24 37 16 20 94 22 5 8 3 0 21																		
Technical Fouls::NONE																		

1 🗆	Shootii	ng By Pe	eriod
15	t FG%	15-33	45.5%
11	3PT%	4-14	28.6%
Ш	FT%	8-11	72.7%
2 ⁿ	d FG%	21-31	67.7%
Ш	3PT%	5-11	45.5%
	FT%	5-10	50%
GI	M FG%	36-64	56.3%
Ш	3PT%	9-25	36.0%
١L	FT%	13-21	61.9%
	Dead	Ball Rebo	unds: 5, 0

Te	chn	ical	Foul	s::N	NC

	UGA	AUB							
				UGA	AUB	Period	by Pe	riod S	corina
Biggest lead	2 (1 st 19:16)	29 (2 nd 7:54)	Turnovers	10	20		1st	2nd	TOT
Best Scoring Run	6(2 nd 10:41)	17(1st 6:13)	Paint	18	48	T			
Lead Changes		1	Second Chance	8	12	UGA	24	49	73
Times Tied		2	Fast Breaks	9	6	AUB	42	52	94
Time with Lead	01:07	37:33	Bench	39	31	AUB	42	32	34

GAME 23 | NO. 2 TENNESSEE 46, NO. 23 AUBURN 43



Official Basketball Box Score - Final
Auburn at Tennessee

CAA					2022-23 Tennessi				un.			0
ourn - 43	Re	cord: 17	7-6 (7-3)								
		FG	3P	FT	Rebounds	Fouls	тп	40	то	ст	Block	c
0 Name	8.61				OD DD TOT	DE ED	115	MO	10	31		

			FG	3P	FT	Re	bou	ınds	Fo	uls	TD	40	то	от	Blo	cks	+/-
NO.	Name	Min	M-A	M-A	M-A	OR	DR	TOT	PF	FD	11-	АЗ	10	31	BS	BA	+/-
2	Jaylin Williams F	32:12	1-10	0-4	2-2	1	8	9	3	1	4	1	1	1	1	0	3
4	Johni Broome F	31:38	5-13	0-1	1-2	3	6	9	4	3	11	0	0	2	3	1	-4
1	Wendell Green Jr. G	33:43	2-10	2-9	3-5	0	7	7	1	3	9	3	3	4	0	1	7
12	Zep Jasper G	16:14	0-1	0-1	0-0	0	0	0	2	0	0	0	0	0	0	0	4
22	Allen Flanigan G	28:38	3-11	1-6	2-2	1	7	8	2	1	9	1	3	1	0	1	7
0	K.D. Johnson	23:46	2-6	0-3	6-8	0	2	2	2	4	10	0	2	0	0	0	-7
5	Chris Moore	11:09	0-1	0-1	0-0	0	1	1	2	0	0	0	1	1	0	0	-6
21	Yohan Traore	08:22	0-1	0-1	0-0	0	1	1	1	1	0	0	0	0	0	0	1
3	Tre Donaldson	06:17	0-1	0-1	0-0	0	1	1	0	0	0	0	0	0	0	0	-10
24	Lior Berman	08:01	0-1	0-0	0-0	2	0	2	1	0	0	0	0	0	0	0	-10
Tean	n					1	1	2			0		2				
Tota	ls		13-55	3-27	14-19	8	34	42	18	13	43	5	12	9	4	3	-3

Shooti	ng By Pe	riod
1 st FG%	6-26	23.1%
3PT%	1-11	9.1%
FT%	6-10	60%
2 nd FG%	7-29	24.1%
3PT%	2-16	12.5%
FT%	8-9	88.9%
GM FG%	13-55	23.6%
3PT%	3-27	11.1%
FT%	14-19	73.7%

Technical Fouls: Green Jr. 2nd16:40

enne	essee - 46		не	cord: 19														
				FG	3P	FT	Re	bou	ınds	Fo	uls	ТР	AS	то	от	Blo	cks	+/-
NO.	Name		Min	M-A	M-A	M-A	OR	DR	TOT	PF	FD	11-	AS	10	31	BS	BA	+/-
2	Julian Phillips	F	18:52	1-3	0-0	0-0	1	2	3	0	1	2	0	0	0	2	0	-2
13	Olivier Nkamhoua	F	23:05	4-16	0-0	1-2	1	1	2	1	1	9	2	2	2	0	4	-1
5	Zakai Zeigler	G	34:33	0-10	0-7	3-3	2	2	4	2	2	3	6	3	0	0	0	-4
25	Santiago Vescovi	G	31:47	2-7	1-6	2-3	0	3	3	2	3	7	1	1	2	0	0	2
30	Josiah-Jordan James	G	31:10	5-12	1-7	4-4	2	12	14	1	4	15	1	1	0	0	0	3
0	Jonas Aidoo		17:15	0-3	0-0	0-0	0	7	7	1	0	0	0	1	0	0	0	-1
4	Tyreke Key		08:58	1-2	0-1	0-0	0	0	0	1	0	2	1	0	1	0	0	3
15	Jahmai Mashack		07:28	2-5	0-0	0-0	3	0	3	2	1	4	0	0	0	0	0	2
11	Tobe Awaka		15:06	1-3	0-0	0-2	2	2	4	1	3	2	0	1	0	1	0	4
33	Uros Plavsic		11:46	1-2	0-0	0-3	1	2	3	3	3	2	0	0	0	0	0	9
Tear	n						3	1	4			0		0				
Tota	ls			17-63	2-21	10-17	15	32	47	14	18	46	11	9	5	3	4	3

	Shooti	ng By Pe	riod
1 st	FG%	10-34	29.4%
	3РТ%	1-9	11.1%
	FT%	2-4	50%
2 nd	FG%	7-29	24.1%
	3PT%	1-12	8.3%
	FT%	8-13	61.5%
GM	FG%	17-63	27.0%
	3PT%	2-21	9.5%
	FT%	10-17	58.8%

Technical Fouls:Playsic 1st9:16

	AUB	TENN	Points from	ALIR	TENN		_		
Biggest lead	8 (1 st 16:27)	8 (2 nd 9:09)	Turnovers	8	6	Period b			
Best Scoring Run			Paint	20	20		1st	2nd	TOT
	8(1** 16:27)	8(2 9:09)			-	AUB	19	24	43
Lead Changes	1		Second Chance		10				
Times Tied	2	2	Fast Breaks	13	0	TENN	23	23	46
Time with Lead	10:17	27:14	Bench	10	10	ILIMIA	20	20	40

GAME 24 | TEXAS A&M 83, AUBURN 78



Auburn at Texas A&M

			FG	3P	FT	Re	bou	nds	Fo	uls	тп	40	то	от	Blo	cks	+/-
NO.	Name	Min	M-A	M-A	M-A	OR	DR	TOT	PF	FD	11-	AS	10	31	BS	BA	+/-
2	Jaylin Williams F	31:32	4-8	3-5	1-2	0	4	4	3	1	12	4	1	3	2	0	-10
4	Johni Broome F	28:21	8-11	0-0	2-2	5	5	10	5	3	18	1	1	0	3	0	6
1	Wendell Green Jr. G	32:11	8-18	1-5	3-6	1	3	4	3	5	20	6	2	1	0	1	-5
12	Zep Jasper G	18:08	2-6	2-5	0-0	0	2	2	1	1	6	0	0	1	0	0	-2
22	Allen Flanigan G	33:15	4-8	1-3	3-3	1	5	6	2	3	12	1	2	2	0	0	-14
0	K.D. Johnson	18:05	2-5	1-2	0-0	1	2	3	3	1	5	2	1	0	0	1	-3
5	Chris Moore	08:28	0-0	0-0	0-0	0	1	1	2	0	0	0	1	0	0	0	5
3	Tre Donaldson	11:36	0-3	0-1	0-0	0	0	0	0	1	0	1	1	3	0	1	0
44	Dylan Cardwell	08:57	1-1	0-0	0-1	3	0	3	4	1	2	1	0	0	0	0	-7
24	Lior Berman	07:03	1-4	1-3	0-0	0	0	0	2	0	3	0	1	0	0	1	8
21	Yohan Traore	02:24	0-0	0-0	0-0	0	0	0	2	0	0	0	0	0	0	0	-3
Tear	n					0	1	1			0		0				
Tota	ils		30-64	9-24	9-14	11	23	34	27	16	78	16	10	10	5	4	-5

Shooting By Period

1st FG% 15-38 39.5%
3PT% 5-14 35.7%
FT% 1-1 100%
3PT% 4-10 40.0%
FT% 8-13 61.5%
GM FG% 30-64 46.9%
3PT% 9-24 37.5%
FT% 9-14 64.3%

Technical Fouls: Green Jr. 1st5:24Flanigan 1st4:37

Texas	A&M - 83		Re	cord: 17	7-7 (9-2)												
				FG	3P	FT	Re	bou	ınds	Fo	uls	TP	40	то	ст	Blo	cks	+/-
NO.	Name		Min	M-A	M-A	M-A	OR	DR	TOT	PF	FD	115	AS	10	31	BS	BA	+/-
15	Henry Coleman III	F	23:27	0-1	0-0	0-0	1	4	5	1	0	0	1	2	1	0	0	2
34	Julius Marble	F	25:20	8-13	0-0	4-9	5	2	7	3	6	20	0	3	0	0	1	2
0	Dexter Dennis	G	34:25	3-9	0-3	3-3	1	5	6	3	3	9	0	1	0	1	2	5
4	Wade Taylor IV	G	35:05	5-16	4-10	8-9	0	1	1	2	4	22	7	2	2	0	2	12
23	Tyrece Radford	G	34:05	3-6	1-2	3-4	1	3	4	0	2	10	3	3	2	0	0	8
11	Andersson Garcia		21:19	2-4	0-1	7-8	2	4	6	3	4	11	0	0	0	1	0	-1
20	Andre Gordon		11:29	1-2	1-2	2-2	0	0	0	1	1	5	0	1	0	0	0	3
2	Hayden Hefner		05:02	0-0	0-0	0-0	0	0	0	1	1	0	1	0	0	0	0	-12
13	Solomon Washington		09:48	1-3	0-0	4-4	3	2	5	3	4	6	0	0	0	2	0	6
Team									4			0		0				
Tota	ils			23-54	6-18	31-39	13	25	38	17	25	83	12	12	5	4	5	5
										-	Tech	nnica	al Fo	uls:\	Vas	hingt	on 1 ^s	15:24

	Shootii	ng By Pe	eriod
•	1st FG%	13-29	44.8%
	3PT%	4-12	33.3%
	FT%	7-12	58.3%
	2 nd FG%	10-25	40.0%
•	3PT%	2-6	33.3%
	FT%	24-27	88.9%
	GM FG%	23-54	42.6%
	3PT%	6-18	33.3%
2	FT%	31-39	79.5%
	Dead	Ball Rebo	ounds: 2. 1

	AUB	TAMU	ſ
Biggest lead	12 (1st 6:28)	7 (2 nd 0:07)	ł
Best Scoring Run	9(1 st 8:12)	12(1st 1:04)	İ
ead Changes	1	7	Ī
imes Tied	7	,	Ī
ime with Lead	22:38	13:26	П

Points from	AUB	TAMU	Period b	y Pe	riod S	coring
Turnovers	12	6		1st	2nd	TOT
Paint	38	32	AUD	36	42	70
Second Chance	12	13	AUB	36	42	78
Fast Breaks	8	1	TAMU	37	46	83
Bench	10	22	IAMU	3/	46	8

GAME 25 | NO. 3 ALABAMA 77, AUBURN 69



Alaba	ma - 77	Re	cord: 22	-3 (12-	0)													
			FG	3P	FT	Re	bou	ınds	Fo	uls	TP	40	то	ет	Blo	cks	+/-	łF
NO.	Name	Min	M-A	M-A	M-A	OR	DR	TOT	PF	FD	IP	AS	10	51	BS	ВА	+/-	1
15	Noah Clowney F	24:18	2-3	0-1	2-2	1	6	7	3	1	6	1	1	1	0	0	-4	Н
24	Brandon Miller F	37:17	5-12	0-7	3-4	2	4	6	1	4	13	3	3	1	0	0	10	Н
14	Charles Bediako C	27:55	3-4	0-0	0-2	1	4	5	3	3	6	2	1	1	2	0	4	12
0	Jaden Bradley G	21:38	5-6	0-0	2-6	0	1	1	2	4	12	2	0	1	0	0	-3	Н
1	Mark Sears G	33:22	5-7	2-3	3-4	0	6	6	3	3	15	3	4	3	0	1	4	Н
5	Jahvon Quinerly	10:54	1-1	0-0	0-0	0	1	1	2	0	2	0	2	0	0	0	3	l
25	Nimari Burnett	16:59	2-7	1-5	0-1	2	1	3	2	2	5	2	1	0	0	0	14	Н
4	Noah Gurley	02:48	0-1	0-0	0-0	0	0	0	0	0	0	0	0	0	0	0	-1	Н
3	Rylan Griffen	20:40	5-7	3-5	3-4	0	2	2	0	2	16	1	0	0	2	1	13	١-
23	Nick Pringle	04:09	1-1	0-0	0-0	0	2	2	0	1	2	0	0	0	1	0	0	
Tear	n					0	1	1			0		2					
Tota	ls		29-49	6-21	13-23	6	28	34	16	20	77	14	14	7	5	2	8	

\$\text{Shooting By Pe}\$

1st FG% 15-24

3PT% 3-9

FT% 4-6

2nd FG% 14-25

3PT% 3-12

FT% 9-17

GM FG% 29-49

3PT% 6-21

FT% 13-23

Dead Ball Rebo 33.3% 66.7% 56.0% 25.0% 52.9% 59.2% 28.6% 56.5%

aubu	m - 69		He	cora: 1/	-8 (/-:)												
				FG	3P	FT	Re	bou	ınds	Fo	uls	ΤP	40	то	от	Blo	cks	+/-
NO.	Name		Min	M-A	M-A	M-A	OR	DR	TOT	PF	FD	11-	AS	10	31	BS	BA	+/-
2	Jaylin Williams	F	28:23	5-8	3-6	3-4	0	0	0	4	4	16	0	1	2	0	0	0
4	Johni Broome	F	28:16	3-11	0-0	2-2	3	6	9	4	2	8	2	0	1	1	1	-4
1	Wendell Green Jr.	G	32:44	7-19	4-9	6-8	2	1	3	1	3	24	2	2	2	0	3	-2
12	Zep Jasper	G	13:53	0-2	0-2	0-0	0	0	0	1	0	0	0	0	0	0	0	-1
22	Allen Flanigan	G	30:07	1-9	0-2	5-6	2	4	6	4	4	7	0	1	1	0	0	-12
0	K.D. Johnson		26:07	3-9	0-3	6-6	2	5	7	2	3	12	3	0	2	0	1	-7
44	Dylan Cardwell		11:44	1-1	0-0	0-0	3	0	3	0	0	2	2	2	0	0	0	-4
5	Chris Moore		12:07	0-1	0-1	0-0	1	0	1	1	0	0	0	3	0	1	0	-8
24	Lior Berman		09:23	0-1	0-1	0-0	0	0	0	2	0	0	1	0	1	0	0	4
3	Tre Donaldson		07:16	0-1	0-0	0-0	0	2	2	1	0	0	1	1	0	0	0	-6
Tear	n			•		•	3	2	5			0		1				
Tota	ls			20-62	7-24	22-26	16	20	36	20	16	69	11	11	9	2	5	-8
				•		•							т.	oobn	iool	Earl	lau:NI	ON

Shoo	ting By Pe	eriod
1 st FG%	10-27	37.0%
3PT%	5-13	38.5%
FT%	12-14	85.7%
2 nd FG%	10-35	28.6%
3PT%	2-11	18.2%
FT%	10-12	83.3%
GM FG%	20-62	32.3%
3PT%	7-24	29.2%
FT%	22-26	84.6%

i	ALA	AUB	ı
Biggest lead	10 (2 nd 0:08)	8 (1 st 12:42)	
Best Scoring Run	8(1 st 0:54)	6(1 st 14:55)	
Lead Changes	10	3	
Times Tied	7	,	
Time with Lead	10:11	24:55	

ALA	AUB		Period	by Pe	eriod S	coring
9	17	l		1st	2nd	TOT
44	20					
7	8		ALA	3/	40	77
14	7		ALID	07	00	69
25	14		AUB	3/	32	69
	9 44 7 14	9 17 44 20 7 8 14 7	9 17 44 20 7 8 14 7	9 17 44 20 7 8 14 7	9 17 1st 44 20 7 8 ALA 37	9 17 44 20 7 8 ALA 37 40 14 7 AHB 37 32

GAME 26 | AUBURN 89, MISSOURI 56

Missouri at Auburn 02/14/23 Neville Arena, Auburn 2022-23 Men's Basketball

													Offic	ials: E	on Daily	, Vladimir Voya	rd-Tadal, J	eb Hartness		
Misso	ouri - 56	Re	cord: 19	-7 (7-6)															
			FG	3P	FT	Re	bou	nds	Fo	uls	TD	40	то	от	Blo	cks	+/-	Shooti	ng By Pe	riod
NO.	Name	Min	M-A	M-A	M-A	OR	DR	TOT	PF	FD	11-	АЗ	10	31	BS	BA	+/-	1st FG%	7-26	26.9%
24	Kobe Brown F	24:43	3-7	1-3	0-0	0	5	5	2	1	7	5	2	1	1	1	-14	3PT%	0-8	0.0%
35	Noah Carter F	17:32	1-7	0-2	2-2	2	3	5	1	2	4	0	1	0	0	0	-12	FT%	4-6	66.7%
4	DeAndre Gholston G	32:23	1-10	0-2	8-8	0	2	2	2	8	10	3	4	2	0	0	-18	2 nd FG%	11-31	35.5%
5	D'Moi Hodge G	20:35	2-6	1-3	2-2	0	3	3	4	1	7	0	0	1	0	1	-32	3PT%	5-14	35.7%
10	Nick Honor G	26:39	3-7	1-4	0-0	1	0	1	2	0	7	1	1	1	0	1	-27	FT%	11-12	91.7%
55	Sean East II	31:50	5-13	1-4	3-4	2	2	4	2	4	14	1	4	1	0	1	-25	GM FG%	18-57	31.6%
0	Mohamed Diarra	15:41	0-2	0-1	0-2	2	1	3	1	3	0	0	3	0	2	1	-23	3PT%	5-22	22.7%
23	Aidan Shaw	20:24	2-4	0-2	0-0	0	2	2	2	0	4	0	0	0	1	0	-8	FT%	15-18	83.3%
1	Kaleb Brown	10:13	1-1	1-1	0-0	0	0	0	0	0	3	0	0	0	0	0	-6	Dead	Ball Rebo	unds: 2, 1
Tear	n	•				0	1	1			0		1							
Tota	ls		18-57	5-22	15-18	7	19	26	16	19	56	10	16	6	4	5	-33			

Aubu	rn - 89	Re	cord: 18	-8 (8-5)												
	++		FG	3P	FT	Re	bou	ınds	Fo	uls					Blo	cks	
NO.	Name	Min	M-A	M-A	M-A	OR	DR	тот	PF	FD	TP	AS	то	SI	BS	BA	+/-
2	Jaylin Williams I	25:10	3-8	0-2	3-3	2	5	7	2	2	9	3	2	1	0	1	34
4	Johni Broome	20:32	8-13	0-0	4-5	5	5	10	2	4	20	2	4	0	1	2	14
1	Wendell Green Jr. 0	23:59	0-4	0-1	5-5	0	4	4	3	4	5	9	0	1	0	0	20
12	Zep Jasper C	17:45	2-5	2-3	0-0	0	2	2	2	0	6	0	0	0	1	1	17
22	Allen Flanigan (24:32	6-7	1-2	3-3	0	3	3	1	3	16	0	2	2	0	0	32
0	K.D. Johnson	20:14	5-9	4-6	1-4	1	3	4	3	3	15	0	2	3	0	0	21
5	Chris Moore	12:49	0-0	0-0	0-0	0	2	2	2	0	0	4	2	0	0	0	4
24	Lior Berman	15:28	3-4	2-2	0-0	1	0	1	1	0	8	0	1	0	0	0	1
44	Dylan Cardwell	16:38	4-8	0-0	0-0	5	5	10	0	0	8	1	1	0	3	0	13
3	Tre Donaldson	16:01	1-3	0-0	0-0	0	1	1	3	0	2	2	1	2	0	0	13
21	Yohan Traore	04:51	0-3	0-1	0-0	1	2	3	0	0	0	0	0	0	0	0	1
25	Chandler Leopard	02:01	0-2	0-1	0-0	1	0	1	0	0	0	0	0	0	0	0	-5
Tear	n					0	0	0			0		0				
Tota	ıls		32-66	9-18	16-20	16	32	48	19	16	89	21	15	9	5	4	33

+/-	Shooti	ng By Pe	eriod
+/-	1st FG%	17-34	50.0%
34	3PT%	6-12	50.0%
14	FT%	5-7	71.4%
20	2 nd FG%	15-32	46.9%
17	3PT%	3-6	50.0%
32	FT%	11-13	84.6%
21	GM FG%	32-66	48.5%
4	3PT%	9-18	50.0%
1	FT%	16-20	80.0%
13	Dead	Ball Rebo	unds: 2, 1

							Te	chnica	Fouls:
	MIZ	AUB	Points from	MIZ	AUB	Period	hy P	eriod S	coring
Biggest lead	0 (1 st 20:00)	39 (2 nd 2:10)	Turnovers	21	23		1st	2nd	TOT
Best Scoring Run	6(1st 6:53)	14(1st 13:06)	Paint	24	42				
Lead Changes		0	Second Chance	8	17	MIZ	18	38	56
Times Tied		0	Fast Breaks	5	8	AUB	45	44	89
Time with Lead	00:00	38:21	Bench	21	33	AUB	45	44	89

GAME 27 | VANDERBILT 67, AUBURN 65



Auburn at Vanderbilt

36.7% 20.0% 50% 50.0% 44.4% 50% 43.5% 31.6% 50.0%

9-30 5-11 8-12 11-26 2-7 12-15 20-56 7-18 20-27 30.0% 45.5% 66.7% 42.3% 28.6% 80% 35.7% 38.9% 74.1%

				FG	3P	FT			Fo	uls	TD	AS	то	ет	Blo	cks	+/-	
NO.	Name		Min	M-A	M-A	M-A	OR	DR	TOT	PF	FD	115	AS	10	31	BS	ВА	+/
2	Jaylin Williams	F	30:38	8-12	1-3	0-0	0	6	6	1	0	17	2	0	0	1	0	-6
4	Johni Broome	F	28:59	8-15	1-3	3-4	2	4	6	4	2	20	2	4	1	0	1	4
1	Wendell Green Jr.	G	30:07	2-14	0-3	1-2	1	7	8	2	3	5	1	2	3	0	4	-2
12	Zep Jasper	G	16:24	0-1	0-1	0-0	1	1	2	1	1	0	1	2	0	0	0	-7
22	Allen Flanigan	G	26:24	2-6	1-2	0-0	0	1	1	1	0	5	2	0	0	0	0	5
0	K.D. Johnson		23:47	2-5	1-3	1-4	0	1	1	3	4	6	2	0	1	0	0	3
3	Tre Donaldson		09:42	0-1	0-0	0-0	0	2	2	2	0	0	2	1	0	0	0	2
44	Dylan Cardwell		11:01	1-2	0-0	0-0	1	1	2	2	0	2	0	0	1	0	1	-6
24	Lior Berman		13:36	3-5	2-4	0-0	1	0	1	2	1	8	0	0	0	0	0	-7
5	Chris Moore		09:22	1-1	0-0	0-0	1	0	1	0	0	2	1	0	0	1	0	4
Tean	n						3	2	5			0		0				_
Total	ls			27-62	6-19	5-10	10	25	35	18	11	65	13	9	6	2	6	-2
													Te	echn	ical	Fou	s::N	40

11-30 2-10 3-6 16-32 4-9 2-4 27-62 6-19 5-10 Shoot 1st FG% 3PT% FT% 2nd FG% 3PT% FT% GM FG% 3PT% FT%

Vand	erbilt - 67		Re	cord: 15	i-12 (8	6)												
				FG	3P	FT	Re	bou	ınds	Fo	uls	TD	AS	то	от	Blo	cks	+/-
NO.	Name		Min	M-A	M-A	M-A	OR	DR	TOT	PF	FD	115	АЗ	10	31	BS	BA	+/-
10	Myles Stute	F	29:01	2-8	2-6	0-0	1	5	6	1	1	6	0	0	0	1	0	4
21	Liam Robbins	С	27:04	3-10	1-2	17-20	8	4	12	2	11	24	1	3	1	1	0	-4
0	Tyrin Lawrence	G	31:55	4-11	0-1	1-2	1	5	6	1	1	9	3	1	1	1	1	-2
5	Ezra Manjon	G	32:22	2-9	1-1	2-4	1	2	3	2	3	7	5	1	0	2	0	7
12	Trey Thomas	G	26:19	3-11	2-7	0-0	0	0	0	1	0	8	2	0	3	0	0	-3
4	Jordan Wright		21:18	3-4	1-1	0-1	0	7	7	1	1	7	1	4	1	1	1	6
42	Quentin Millora-Brown		12:56	2-2	0-0	0-0	0	2	2	2	0	4	2	0	0	0	0	6
3	Paul Lewis		02:57	0-0	0-0	0-0	0	1	1	1	0	0	0	1	0	0	0	-5
	0 11 0 14																	

1 st F		BA	BS					FD	PF	тот	
31	4	0	1	0	0	0	6	1	1	6	
F	-4	0	1	1	3	1	24	11	2	12	
2 nd F	-2	1	1	1	1	3	9	1	1	6	
3	7	0	2	0	1	5	7	3	2	3	
F	-3	0	0	3	0	2	8	0	1	0	
GM F	6	1	1	1	4	1	7	1	1	7	
31	6	0	0	0	0	2	4	0	2	2	
F	-5	0	0	0	1	0	0	0	1	1	
	1	0	0	0	0	0	2	1	0	2	
					0		0			2	
	2	2	6	6	10	14	67	18	11	41	
	ONIE	ou Mi	F			т.					

	AUB	Vandy	F
Biggest lead	6 (2 nd 7:58)	9 (1 st 11:43)	1
Best Scoring Run	9(2 nd 18:06)	10(1 st 11:43)	
Lead Changes	1	5	5
Times Tied	1	2	F
Time with Lead	12:42	21:14	E

oints from	AUB	Vandy	Period b	y Per	iod S	coring
urnovers	11	10		1st	2nd	TOT
aint	40	22	AUB	27	00	65
econd Chance	13	9	AUB	21	38	65
ast Breaks	8	4	Vandy	31	36	67
ench	18	13	vandy	31	36	6/

GAME 28 | AUBURN 78, OLE MISS 74



Ole Miss at Auburn 02/22/23 Neville Arena, Auburn 2022-23 Men's Basketball

41.4% 12.5% 66.7% 41.4% 50.0% 60% 41.4% 33.3% 62.5%

10-18 (2-13)

3P FT
M-A M-A
0-2 4-6
1-2 2-2
0-1 1-2
1-2 0-0
2-7 9-12
0-2 0-0
1-4 1-10
0-0 (1-2 1-2 1-2
0-1 1-2 1-0
1-0 2-4 1 NO. Name

3 Myles Burns
4 Jaemyn Brakefield
21 Robert Alen
1 Amaree Abram
11 Matthew Murrell
14 Tye Faga
00 Jayveous McKinnis
2 TJ Caldwell
5 James White
10 Theo Akwuba
Team FG M-A 5-10 3-7 1-4 2-5 6-15 0-2 2-6 0-0 5-9 0-0 Shooting By Pe st FG% 12-29 3PT% 1-8 FT% 8-12 nd FG% 12-29 3PT% 5-10 FT% 12-20 iM FG% 24-58 3PT% 6-18 FT% 20-32 F 39:00 F 34:48 F 17:50 G 14:21 0 2 0 1 0 1 0 0 0 3 0 0 1 3 0 0 0 0 -13 -2 -5 -3 -9 -8 -2 -6 36:55 04:34 18:03 02:17 22:53

												- 10	ecnn	ııcaı	rou	S::N	ONE		
lubu	rn - 78	Re	cord: 19	-9 (9-6	5)														
			FG	3P	FT	Re	bou	nds	Fo	uls	Τ.	•	то	ОТ.	Blo	cks	+/-	Ιſ	Ī
NO.	Name	Min	M-A	M-A	M-A	OR	DR	TOT	PF	FD	IP	AS	10	51	BS	BA	+/-	Н	1
2	Jaylin Williams F	33:04	4-7	2-5	2-2	0	1	1	3	1	12	1	2	1	0	0	16	Н	
4	Johni Broome F	29:49	8-13	1-2	2-2	2	6	8	2	2	19	3	0	1	6	0	9	Н	
1	Wendell Green Jr. G	32:52	6-12	0-1	11-12	0	2	2	3	9	23	4	2	2	0	0	9	Н	2
12	Zep Jasper G	20:13	1-2	1-2	2-2	0	0	0	2	2	5	0	1	0	0	0	13	Н	
22	Allen Flanigan G	30:15	3-9	1-4	4-4	0	6	6	3	2	11	5	2	0	1	0	10	Н	
0	K.D. Johnson	19:46	1-4	1-2	1-2	0	1	1	0	3	4	0	4	0	0	0	-9	Н	G
44	Dylan Cardwell	10:11	1-2	0-0	0-0	1	1	2	2	0	2	1	0	0	2	0	-5	Н	
24	Lior Berman	09:39	0-0	0-0	0-0	1	2	3	2	0	0	0	1	0	0	0	-8	Н	
3	Tre Donaldson	07:08	1-3	0-1	0-0	0	0	0	1	0	2	1	0	0	0	1	-5	١.	-
5	Chris Moore	07:03	0-0	0-0	0-0	1	0	1	2	1	0	0	0	0	1	0	-10		

| Shooting By Pet | 1st FG% | 13-27 | 3P1% | 3-9 | FT% | 11-13 | 2nd FG% | 12-25 | 3P1% | 3-8 | FT% | 11-11 | GM FG% | 25-52 | 3P1% | 6-17 | FT% | 22-24 | Dead Ball Rebo 48.1% 33.3% 84.6% 48.0% 37.5% 100% 48.1% 35.3% 91.7% 20 78 15 12 4 10 1 4

OLE AUB 4 (2nd 6:21) 12 (2nd 18:10) | Points from | OLE | AUB | Turnovers | 10 | 14 | Paint | 34 | 32 | Second Chance | 16 | 7 | Fast Breaks | 10 | 16 | Bench | 20 | 8 | Best Scoring Run 13(2nd 9:54) 7(1st 12:20) OLE 33 41 Lead Changes
Times Tied
Time with Lead AUB

GAME 29 | KENTUCKY 86, AUBURN 54



Micial Basketball Box Score - Fi Auburn at Kentucky 02/25/23 Rupp Arena, Lexington 2022-23 Men's Basketball

																U	miciais:	: Pat #
Aubu	rn - 54	Re	cord: 19	-10 (9-	7)													
			FG	3P	FT	Re	bou	ınds	Fo	uls	TP	40	то	ст	Blo	cks	+/-	
NO.	Name	Min	M-A	M-A	M-A	OR	DR	TOT	PF	FD	11-	AS	10	31	BS	BA	+/-	15
2	Jaylin Williams F	29:14	5-14	3-7	0-0	2	2	4	0	3	13	0	1	1	1	0	-33	11
4	Johni Broome F	26:04	4-10	1-3	3-5	1	0	1	4	3	12	1	2	0	0	0	-36	11
1	Wendell Green Jr. G	27:24	3-12	1-4	2-2	0	2	2	3	3	9	2	2	1	0	1	-19	2 ⁿ
12	Zep Jasper G	20:30	0-2	0-1	0-0	0	0	0	0	1	0	0	0	0	0	0	-23	Н
22	Allen Flanigan G	26:31	2-6	0-1	3-4	1	0	1	4	2	7	0	1	1	0	0	-30	
0	K.D. Johnson	21:22	3-5	1-1	0-1	0	1	1	2	2	7	1	4	1	0	0	-16	GI
44	Dylan Cardwell	14:13	1-1	0-0	0-0	2	3	5	3	0	2	0	0	0	0	0	3	11
3	Tre Donaldson	10:44	1-3	1-2	0-0	0	2	2	0	0	3	0	1	0	0	0	-6	11
5	Chris Moore	10:29	0-0	0-0	1-2	1	1	2	0	1	1	0	1	0	0	0	2	_
24	Lior Berman	13:29	0-3	0-2	0-0	0	0	0	1	2	0	0	0	1	0	0	-2	l
Tear	n					3	2	5			0		1					
Tota	ıls		19-56	7-21	9-14	10	13	23	17	17	54	4	13	5	1	1	-32	l

Shootii	ng By Pe	riod
1 st FG%	11-32	34.4%
3PT%	3-11	27.3%
FT%	4-5	80%
2 nd FG%	8-24	33.3%
3PT%	4-10	40.0%
FT%	5-9	55.6%
GM FG%	19-56	33.9%
3PT%	7-21	33.3%
FT%	9-14	64.3%
Dead	Ball Rebo	unds: 3, 0

ventu	ıcky - 86		ne	cord: 20			_			_			_	_	_			_
				FG	3P	FT	Re	bou	ınds	Fo	uls	TP	AS	т0	от	Blo	cks	+/-
NO.	Name		Min	M-A	M-A	M-A	OR	DR	TOT	PF	FD	11-	AS	10	31	BS	BA	+/-
0	Jacob Toppin	F	33:00	6-11	1-1	0-0	4	8	12	5	1	13	5	1	1	0	0	37
24	Chris Livingston	F	23:26	2-4	0-1	2-2	1	1	2	3	1	6	1	2	0	0	1	28
34	Oscar Tshiebwe	F	35:40	8-10	0-0	6-6	6	11	17	1	7	22	0	1	2	1	0	36
12	Antonio Reeves	G	36:16	8-13	4-7	1-1	0	1	1	3	3	21	0	0	1	0	0	40
22	Cason Wallace	G	37:07	6-12	2-2	5-6	0	3	3	2	5	19	9	3	4	0	0	42
1	CJ Fredrick		06:56	0-0	0-0	0-0	0	0	0	1	0	0	1	0	0	0	0	9
3	Adou Thiero		10:09	1-3	1-1	0-0	1	1	2	1	0	3	0	2	1	0	0	1
55	Lance Ware		04:58	1-1	0-0	0-0	0	0	0	1	0	2	0	0	0	0	0	3
4	Daimion Collins		03:10	0-0	0-0	0-0	0	1	1	0	0	0	0	0	0	0	0	-8
33	Ugonna Onyenso		03:12	0-2	0-0	0-0	0	0	0	0	0	0	0	0	1	0	0	-4
14	Brennan Canada		02:02	0-0	0-0	0-0	0	0	0	0	0	0	0	0	0	0	0	-8
21	Walker Horn		02:02	0-0	0-0	0-0	0	0	0	0	0	0	0	1	0	0	0	-8
25	Kareem Watkins		02:02	0-1	0-1	0-0	0	0	0	0	0	0	0	0	0	0	0	-8
Tear	n			•	•		0	3	3			0		2				
Tota	ls			32-57	8-13	14-15	12	29	41	17	17	86	16	12	10	1	1	32

	Shootii	ng By Pe	riod
1 st	FG%	15-27	55.6%
	зрт%	5-6	83.3%
	FT%	5-6	83.3%
2 nd	FG%	17-30	56.7%
	3PT%	3-7	42.9%
	FT%	9-9	100%
GN	FG%	32-57	56.1%
	3PT%	8-13	61.5%
	FT%	14-15	93.3%

16	12	10	1	1	32	
_			_			

	AUB	UKY							
	_			AUB	UKY	Period	by Pe	eriod S	coring
	,	40 (2 nd 2:30)	Turnovers	16	23		1st	2nd	TOT
Best Scoring Run	8(2 nd 0:37)	11(2 nd 6:12)	Paint	22	36				
Lead Changes		7	Second Chance	7	14	AUB	29	25	54
Times Tied		0	Fast Breaks	17	27	UKY	40	46	86
Time with Lead	02:49	36:43	Bench	13	5	UKT	40	46	80

GAME 30 | #2/2 ALABAMA 90, AUBURN 85 (OT)



описіаї Basketball Box Score - Final **Auburn at Alabama** 03/01/23 Coleman Coliseum, Tuscaloosa 2022-23 Men's Basketball

																Office	ciais: K	B. BU	raett Jr., D	on Daily, C	nuck Jones
ıbu	rn - 85	Re	ecord: 1	9-11 (9-8	3)																
			FG	3P	FT	Re	bou	nds	Fo	uls	TD	AS	то	от	Blo	cks	+/-		Shootin	ng By Pe	riod
10.	Name	Min	M-A	M-A	M-A	OR	DR	TOT	PF	FD	11-	АЗ	10	31	BS	BA	+/-	151	FG%	14-26	53.8%
2	Jaylin Williams F	26:57	6-11	2-5	1-2	0	2	2	5	1	15	1	4	2	0	1	2		3PT%	6-8	75.0%
4	Johni Broome F	23:44	5-9	0-0	0-0	2	3	5	5	2	10	4	2	0	0	1	10		FT%	6-9	66.7%
1	Wendell Green Jr. G	30:19	2-10	1-2	4-4	0	4	4	3	4	9	2	2	1	0	0	-6	2 ⁿ	FG%	12-29	41.4%
12	Zep Jasper G	09:10	0-0	0-0	0-0	0	0	0	0	0	0	1	0	0	0	0	1		3PT%	4-9	44.4%
		29:55		3-5	2-3	0	8	8	5	3	17	2	2	1	0	0	-1		FT%	7-11	63.6%
0	K.D. Johnson	36:00	5-13	4-5	7-12	1	2	3	1	6	21	3	2	2	0	3	-6	:0	ΓFG%	3-8	37.5%
44	Dylan Cardwell	11:02	0-1	0-0	0-1	2	2	4	4	1	0	0	2	0	0	0	-8		3PT%	2-3	66.7%
5	Chris Moore	25:29	1-2	0-0	1-2	4	1	5	3	2	3	0	1	0	0	0	-14		FT%	2-4	50%
24	Lior Berman	15:41	1-2	1-1	0-0	0	3	3	2	0	3	0	1	0	0	0	-4	GM	IFG%	29-63	46.0%
3	Tre Donaldson	16:43	3-4	1-2	0-0	0	0	0	1	0	7	0	1	1	0	0	1		3PT%	12-20	60.0%
ea	m					4	1	5			0		1						FT%	15-24	62.5%
ota	nls		29-63	12-20	15-24	13	26	39	29	19	85	13	18	7	0	5	-5		Dead	Ball Rebo	unds: 5, 0

Tecl	nnic	al Fo	uls:G	reen	Jr.	2 nd 7:	3

				FG	3P	FT	Do	hou	ınds	Ea	uls					Blo	aka	
NO	Name		Min	M-A	M-A	M-A			TOT	PF	FD	TP	AS	то	ST	RS	BA	+/-
_		F								• •								
15	Noah Clowney		37:17	7-11	1-4	2-4	3	5	8	3	4	17	0	0	1	2	0	11
24	Brandon Miller	F	38:53	3-12	1-6	10-11	4	4	8	3	8	17	2	6	1	3	0	5
14	Charles Bediako	С	13:10	2-2	0-0	0-2	2	2	4	3	5	4	1	1	2	0	0	-1
0	Jaden Bradley	G	26:33	1-5	0-0	4-5	1	4	5	4	4	6	4	3	0	0	0	9
1	Mark Sears	G	36:07	7-14	3-8	0-0	1	2	3	2	1	17	0	2	1	0	0	4
4	Noah Gurley		07:19	0-0	0-0	0-0	0	0	0	0	0	0	0	0	0	0	0	-1
5	Jahvon Quinerly		36:08	7-12	2-5	8-9	1	1	2	2	6	24	6	0	3	0	0	16
25	Nimari Burnett		10:47	2-5	1-4	0-0	0	0	0	1	0	5	1	1	1	0	0	-5
3	Rylan Griffen		10:26	0-3	0-3	0-0	0	1	1	1	0	0	2	1	1	0	0	-6
23	Nick Pringle		04:24	0-0	0-0	0-0	0	1	1	1	0	0	0	0	0	0	0	-4
10	Dom Welch		03:56	0-2	0-1	0-0	0	0	0	0	0	0	0	0	0	0	0	-3
Tean	n						1	5	6			0		0				
Tota	ls			29-66	8-31	24-31	13	25	38	20	28	90	16	14	10	5	0	5

	Shootii	ng By Pe	riod
1	1st FG%	11-28	39.3%
1	3PT%	3-13	23.1%
ı	FT%	8-11	72.7%
	2 nd FG%	14-28	50.0%
	3PT%	4-16	25.0%
Т	FT%	10-13	76.9%
ı	:OT FG%	4-10	40.0%
ı	3PT%	1-2	50.0%
ı	FT%	6-7	85.7%
1	GM FG%	29-66	43.9%
1	3PT%	8-31	25.8%
1	FT%	24-31	77.4%

	AUB	ALA
Biggest lead	17 (2 nd 10:49)	5 (1 ^{st OT} 4:23)
Best Scoring Run	8(2 nd 15:00)	16(2 nd 4:57)
Lead Changes		
Times Tied	3	3
Time with Lead	36:53	05:30

							,
oints from	AUB	ALA	Perio	d by	Peri	od Sc	oring
urnovers	13	18		1st	2nd	OT1	TOT
Paint	22	42	AUB	40	25	10	85
Second Chance	17	14	AUB	40	33	10	60
ast Breaks	10	16	ALA	22	42	15	90
Bench	34	29	ALA	3	*4	2	5

GAME 31 | AUBURN 79, #12/14 TENNESSEE 70



Tennessee at Auburn

enne	essee - 70		Re	cord: 22	2-9 (11	7)													
				FG	3P	FT	Re	bοι	ınds	Fo	uls	T	AS	то.	ОТ	Blo	cks		ı
NO.	Name		Min	M-A	M-A	M-A	OR	DR	TOT	PF	FD	IP	AS	10	51	BS	ВА	+/-	l
0	Jonas Aidoo	F	29:46	2-5	0-0	0-0	1	2	3	2	0	4	2	1	1	0	1	-15	ı
13	Olivier Nkamhoua	F	21:24	3-5	0-0	1-2	0	1	1	1	1	7	2	0	0	0	0	-3	ı
15	Jahmai Mashack	G	12:41	1-2	0-0	0-0	0	0	0	5	1	2	1	2	0	1	1	-10	ı
25	Santiago Vescovi	G	38:32	8-13	5-9	0-1	0	5	5	1	3	21	4	3	0	0	0	-7	l
30	Josiah-Jordan James	G	25:30	4-12	2-6	0-0	0	1	1	4	0	10	2	2	2	0	1	-17	l
2	Julian Phillips		21:41	2-5	0-1	6-6	2	4	6	1	4	10	1	0	0	0	0	5	l
4	Tyreke Key		22:48	4-9	1-1	4-4	0	1	1	2	2	13	1	0	0	0	2	-1	l
11	Tobe Awaka		18:04	0-0	0-0	1-2	3	7	10	2	2	1	2	0	0	1	0	-5	l
33	Uros Plavsic		09:34	1-2	0-0	0-4	2	1	3	2	3	2	1	1	0	1	0	8	l
Tear	n						2	3	5			0		2					l
Tota	ls			25-53	8-17	12-19	10	25	35	20	16	70	16	11	3	3	5	-9	ı

ı.	Shoot	ing By Pe	riod
	1st FG%	14-28	50.0%
5	3PT%	5-8	62.5%
3	FT%	1-5	20%
0	2 nd FG%	11-25	44.0%
7	3PT%	3-9	33.3%
7	FT%	11-14	78.6%
	GM FG%	25-53	47.2%
П	3PT%	8-17	47.1%
5	FT%	12-19	63.2%
	Dead	Ball Rebo	unds: 2, 0

	0		2				
16	70	16	11	3	3	5	-9
		Te	echn	ical	Fou	ls::N	ONE

ubu	m - 79		Re	cord: 20	-11 (10)-8)												
				FG	3P	FT	Re	bou	ınds	Fo	uls	TP	AS	то	от	Blo	cks	+/-
NO.	Name		Min	M-A	M-A	M-A	OR	DR	TOT	PF	FD	11-	АЗ	10	31	BS	BA	+/-
2	Jaylin Williams	F	30:55	5-10	1-5	2-2	0	8	8	2	2	13	7	0	1	1	0	16
4	Johni Broome	F	31:46	6-11	2-4	3-6	3	4	7	2	8	17	0	1	1	4	1	14
1	Wendell Green Jr.	G	33:36	8-14	2-4	6-6	1	0	1	2	5	24	4	2	2	0	1	10
12	Zep Jasper	G	23:43	1-3	0-2	0-0	0	2	2	5	0	2	2	0	2	0	0	16
22	Allen Flanigan	G	30:11	5-11	2-3	4-6	0	2	2	0	4	16	1	2	0	0	0	6
0	K.D. Johnson		15:48	1-3	1-3	0-0	0	1	1	2	0	3	0	0	0	0	0	-8
21	Yohan Traore		08:14	0-1	0-0	0-0	1	1	2	2	0	0	2	0	0	0	0	-5
3	Tre Donaldson		06:24	1-1	0-0	0-0	0	2	2	0	1	2	0	1	0	0	0	-1
5	Chris Moore		09:26	0-0	0-0	0-0	1	0	1	0	0	0	2	0	0	0	0	-7
24	Lior Berman		09:49	1-3	0-1	0-0	1	1	2	1	0	2	0	0	0	0	1	3
25	Chandler Leopard		80:00	0-0	0-0	0-0	0	0	0	0	0	0	0	0	0	0	0	1
Tear	n						0	1	1			0		0				
Tota	ls			28-57	8-22	15-20	7	22	29	16	20	79	18	6	6	5	3	9

Chard	ng By Pe	-14
5110011	ng by Pe	riou
1st FG%	12-28	42.9%
3PT%	4-13	30.8%
FT%	2-3	66.7%
2 nd FG%	16-29	55.2%
3PT%	4-9	44.4%
FT%	13-17	76.5%
GM FG%	28-57	49.1%
3PT%	8-22	36.4%
FT%	15-20	75.0%

	UTK	AUB							
			Points from	UTK	AUB	Period	by Pr	eriod S	corina
Biggest lead	7 (1 st 0:55)	9 (2 nd 0:07)	Turnovers	4	21		1st	2nd	TOT
Best Scoring Run	7(1 st 12:06)	9(2 nd 3:14)	Paint	28	34				
Lead Changes	1	1	Second Chance	13	5	UTK	34	36	70
Times Tied		7	Fast Breaks	0	15	AUB	30	49	79
Time with Lead	14:34	20:17	Bench	26	7	AUB	30	49	79

GAME 32 | ARKANSAS 76, AUBURN 73



			FG	3P	FT	Re	bou	nds	Fo	uls	ΤP	AS	то	ст	Blo	cks	+/-
NO.	Name	Min	M-A	M-A	M-A	OR	DR	TOT	PF	FD	115	AS	10	31	BS	BA	+/-
20	Kamani Johnson F	07:53	2-2	0-0	0-0	2	1	3	3	1	4	0	2	0	0	0	4
0	Anthony Black G	37:00	6-10	0-2	7-9	3	3	6	4	5	19	6	5	2	0	0	3
1	Ricky Council IV G	32:31	2-7	0-0	3-5	1	1	2	1	3	7	0	1	2	1	1	6
3	Nick Smith Jr. G	27:00	6-12	2-5	0-1	0	3	3	1	3	14	2	3	2	0	0	3
4	Davonte Davis G	39:35	2-6	1-4	2-2	1	9	10	3	1	7	3	3	1	0	0	4
15	Makhi Mitchell	23:39	5-7	0-0	2-2	4	2	6	3	2	12	2	1	1	0	0	4
13	Jordan Walsh	20:42	4-5	0-0	3-4	2	2	4	2	3	11	2	1	0	1	1	-2
11	Jalen Graham	03:25	1-1	0-0	0-0	0	0	0	1	0	2	0	1	0	0	0	-2
22	Makhel Mitchell	08:15	0-0	0-0	0-0	0	1	1	1	0	0	0	1	0	0	0	-5
Tear	n					0	2	2			0		1				
Tota	ls		28-50	3-11	17-23	13	24	37	19	18	76	15	19	8	2	2	3

+/-	Shootii	ng By Pe	riod
+/-	1 st FG%	13-24	54.2%
4	3PT%	1-7	14.3%
3	FT%	10-12	83.3%
6	2 nd FG%	15-26	57.7%
3	3PT%	2-4	50.0%
4	FT%	7-11	63.6%
4	GM FG%	28-50	56.0%
-2	3PT%	3-11	27.3%
-2	FT%	17-23	73.9%
-5	Dead	Ball Rebo	unds: 2, 1

Technical Fouls: Johnson 2nd 9:41

Aubu	m - 73		Re	cord: 20	1-12													
				FG	3P	FT	Re	bou	ınds	Fo	uls	тп	AS	то	от	Blo	cks	+/-
NO.	Name		Min	M-A	M-A	M-A	OR	DR	TOT	PF	FD	11-	AS	10	31	BS	BA	+/-
2	Jaylin Williams	F	29:40	1-6	0-2	4-4	0	1	1	0	2	6	1	1	2	0	0	-8
4	Johni Broome	F	26:02	6-9	0-1	1-6	2	5	7	3	4	13	0	0	2	1	0	-12
1	Wendell Green Jr.	G	32:52	2-8	2-5	5-5	0	0	0	2	4	11	4	3	2	0	0	-9
12	Zep Jasper	G	11:03	0-1	0-1	0-0	0	0	0	4	0	0	0	1	0	0	0	-17
22	Allen Flanigan	G	34:44	6-11	2-5	1-3	1	2	3	2	2	15	1	2	2	0	0	2
0	K.D. Johnson		28:57	7-10	1-2	5-6	1	1	2	2	2	20	3	2	2	0	1	14
44	Dylan Cardwell		13:58	3-3	0-0	1-1	1	0	1	1	1	7	1	0	0	1	0	9
3	Tre Donaldson		07:08	0-2	0-0	0-0	0	1	1	1	0	0	2	0	0	0	1	6
24	Lior Berman		05:16	0-0	0-0	0-0	0	2	2	2	0	0	0	1	1	0	0	-5
41	Chris Moore		09:26	0-1	0-0	1-2	1	0	1	0	3	1	1	0	1	0	0	6
21	Yohan Traore		00:54	0-0	0-0	0-0	0	0	0	1	0	0	0	0	0	0	0	-1
Tear	n						0	1	1			0		0				
Tota	ls			25-51	5-16	18-27	6	13	19	18	18	73	13	10	12	2	2	-3
													T	ochn	leal	Fou	le··N	ONE

Shooti	ng By Pe	eriod
1 st FG%	10-23	43.5%
3PT%	2-8	25.0%
FT%	11-14	78.6%
2 nd FG%	15-28	53.6%
3PT%	3-8	37.5%
FT%	7-13	53.8%
GM FG%	25-51	49.0%
3PT%	5-16	31.3%
FT%	18-27	66.7%

										•
	ARK	AU	Points from	ARK	AU					
ggest lead	15 (2 nd 14:04)	0 (48] 40-00)				Period by Period Scoring				
ggest lead	15 (2" 14:04)	2 (15.18:20)	Turnovers	15	19		1st	2nd	TOT	
est Scoring Run	10(1st 15:34)	9(2 nd 9:15)	Paint	48	40				70	
ad Changes	3		Second Chance	18	6	ARK	37	39	76	
mes Tied	1		Fast Breaks	12	12	AU	33	40	73	
me with Lead	36:36	00:42	Bench	25	28	AU	33	40	/3	

2022 23 ROSTER & PRONUNCIATION GUIDE

No.	Name	Pos.	Ht.	Wt.	CI.	Hometown (Last School)
0	K.D. Johnson	G	6-0	185	Jr.	Atlanta, Ga. (Georgia)
1	Wendell Green Jr.	G	5-11	175	Jr.	Detroit, Mich. (Eastern Kentucky)
2	Jaylin Williams	F	6-8	230	Sr.	Nahunta, Ga. (Brantley County HS)
3	Tre Donaldson	G	6-2	190	Fr.	Tallahassee, Fla. (Florida State Univ. School)
4	Johni Broome	F	6-10	235	So.	Plant City, Fla. (Morehead State)
5	Chris Moore	F	6-6	230	Jr.	West Memphis, Ark. (West Memphis HS)
10	Chance Westry	G	6-6	190	Fr.	Harrisburg, Pa. (AZ Compass Prep School [Ariz.])
12	Zep Jasper	G	6-1	190	Gr.	Augusta, Ga. (College of Charleston)
14	Presley Patterson	G	5-11	175	Fr.	Knoxville, Tenn. (Knoxville Catholic HS)
20	Carter Sobera	G	6-5	200	Jr.	Birmingham, Ala. (Mountain Brook HS)
21	Yohan Traore	F	6-10	225	Fr.	Tours, France (Dream City Christian School [Ariz.])
22	Allen Flanigan	G	6-6	220	Sr.	Little Rock, Ark. (Parkview Magnet HS)
23	Babatunde Akingbola	С	6-10	245	Sr.	Ogun, Nigeria (McEachern HS [Ga.])
24	Lior Berman	G	6-4	215	Sr.	Birmingham, Ala. (Mountain Brook HS)
25	Chandler Leopard	G	6-3	195	Sr.	Athens, Ala. (Athens HS)
42	Haston Alexander	С	6-10	230	Fr.	Tuscumbia, Ala. (Covenant Christian School)
44	Dylan Cardwell	С	6-11	256	Jr.	Augusta, Ga. (McEachern HS)
55	Jalen Harper	G	6-1	175	Sr.	Mableton, Ga. (Shelton State CC)

Head Coach: Bruce Pearl (Boston College '82) – Ninth Season **Assistant Coach:** Wes Flanigan (Auburn '97) – Fifth Season **Assistant Coach:** Ira Bowman (Penn '96) – Fifth Season **Assistant Coach:** Steven Pearl (Tennessee '10) – Ninth Season

Director of Operations/Chief of Staff: Chad Prewett (Troy State '94) - Ninth Season

Recruiting Coordinator/Assistant to the Head Coach: Mike Burgomaster (Miami '16) - Seventh Season

Director of Sports Performance: Damon Davis (Western Illinois '03) - 14th Season

Senior Athletic Trainer: Clark Pearson (Kentucky '96) - 14th Season

Director of Player Development: Marquis Daniels (Auburn '03) - Fourth Season

Video Coordinator: Ian Borders (Louisville '07) - Fifth Season

Executive Assistant to the Head Coach: Bridget Graba - 12th Season

Assistant Director of Operations: Maddux Jeffreys (Auburn '20) – First Season **Director of Creative Content:** Steven Leonard (Indiana '17) – First Season

Chaplain: Jeremy Napier (West Virginia State '07) – First Season **Graduate Assistant:** Geoff Gray (Emerson College '19) – First Season

Student Assistant: Bryant Smith - First Season

Pronunciation Guide

BABATUNDE AKINGBOLA (goes by Stretch)
HASTON Alexander
LIOR Berman
JOHNI Broome
WENDELL Green Jr.
YOHAN TRAORE
JAYLIN Williams

bah-bah-TOON-day AH-king-boh-luh HAY-stun LEE-oar JUH-nye (like dye) WEN-dull YO-WON Trey-OAR JAY-lynn

'It was tough' Inside Allen Flanigan's Recovery Process, Return to Auburn Basketball

RICHARD SILVA The Montgomery Advertiser December 20, 2022

AUBURN, Ala. – Ahead by six points with 1:24 left to play against Georgia State earlier this season, Jaylin Williams lofted an inbound pass down the court to a streaking Allen Flanigan that would've made Cam Newton proud.

Flanigan, who had a step on his defender like his name was Darvin Adams, caught the pass in stride and took one dribble from halfcourt before slamming it down at the rim with two hands, shutting the door on the Panthers and their would-be upset bid.

Less than a minute later, he forced a steal and punched a tomahawk dunk on the ensuing fast break with enough violence to make him lose his balance upon crashing to the Neville Arena floor. It wasn't his best game of the season – he scored just six points on 40% shooting from the field – but it showed the explosiveness Auburn basketball missed while he was recovering from a partially ruptured Achilles tendon.

"Al's dunk last night was an energy booster," teammate Chris Moore said the day after the game. "We needed that. The whole bench went crazy."

Flanigan ruptured his Achilles in an accident involving a scooter more than a year ago during the offseason between his sophomore and junior seasons. He was coming off a campaign in 2020-21 during which he averaged 14.3 points and 5.5 rebounds per game as Auburn's starting small forward.

There was NBA draft buzz around his name, and another season on the Plains like he had as a sophomore would've surely been enough to punch his ticket to the league, and maybe even garner some first-round attention.

But then the injury threw a wrench in his plans.

"It was tough," Flanigan said. "Just being in the spot where I wanted to be, and then having that taken away from me. But God doesn't make mistakes. You've got to trust him through everything, so just accept it as it is. It happened. I can't change it."

Flanigan began a long and tedious recovery process immediately after the injury. Dr. Norman Waldrop of Andrews Sports Medicine & Orthopaedic Center in Birmingham conducted his surgery and handed him off to Auburn's physical therapist, Dave Walsh, and the university's senior athletic trainer, Clark Pearson, upon the completion of the operation.

The path for Flanigan to get back on the floor had a few big checkpoints. First was surgery, then rehab, then strengthening his leg before finally getting cleared for on-court work. Seems simple enough, but the nature of Flanigan's rupture presented some unique challenges.

Instead of a complete tear of the Achilles, which is typically the case with athletes, Flanigan's tendon was approximately 75% ruptured. It allowed him to come back more quickly than most players who've suffered similar injuries, but it clouded what the recovery would look like.

"I have not dealt with a partial (tear) before," Pearson said. "In sports, they're just not common. That's more of a trauma-related type (of) injury that happens in car wrecks or farm accidents and things of that nature that we don't see a whole lot. All of my Achilles have been complete ruptures, and they're a little more streamlined. They're a little more regimented."

Pearson worked with Flanigan daily to get him in a good enough shape to be handed off to Damon Davis, the team's strength and conditioning coach, for the next step in the process. Pearson said his team essentially had to retrain Flanigan how to run.

They had him working on an AlterG treadmill, a device that uses air pressure to limit the impact on an athlete's lower body while running, and utilized force plates to determine the impact Flanigan was using to catch himself after jumping. It was an analytic- and technology-filled affair.

"We started at the bottom of his feet and went north," Pearson said.

Once Davis got ahold of Flanigan, he began the project of restrengthening his injured leg. After Flanigan could complete tasks like heel raises and have control while doing them, Davis had the exercises become more dynamic to get him comfortable exploding off that leg again.

Davis also worked on other parts of Flanigan's body before getting cleared to strengthen his leg. The two focused on his upper body and his uninjured leg, the latter due to a phenomenon called the "cross-transfer effect." The idea behind it, according to Davis, is that if you train a healthy limb that is opposite of an injured one, the nervous system will keep the injured limb stronger than it would if nothing was done at all.

"We all have some gray area that overlaps within there," Davis said. "But like I said, the docs have to hand it to the PTs, the PTs give it to Clark, Clark gives it to me and then once I've had him for a certain amount of time, that's when the on-court work starts to happen."

Flanigan returned to the floor roughly four months after his surgery. His first game back was a win against Murray State in which he played 12 minutes, but he followed that a week later with a 10-point performance against LSU. He also added six rebounds and three steals in that game.

"Everybody (was) thinking he's back, but at the end of the day that was all on adrenaline," said Wes Flanigan, Allen's father and an assistant coach on the team. "He was excited; it was all on adrenaline. Two or three weeks later, the real havoc hits us (and Allen was like), 'Hey man, my body is not where it was a year ago.'"

Flanigan would finish his truncated junior season averaging 6.3 points on 39.5% shooting from the field and 20.5% shooting from 3-point range, a far cry from the numbers he put up a year prior. He briefly tested the NBA waters and had a solid showing at the NBA G League Elite Camp – 15 points on 6-of-9 shooting over two games, as well as six rebounds and five assists – but ultimately decided to come back to Auburn for his senior season.

In a role off the bench so far in 2022, Flanigan has stepped up and flashed some of the talent he showed as a sophomore. He's proven to be one of the more reliable 3-point shooters on the team, as he knocked down shots from long range at a 36.7% clip through the first ten games of the season, and his length and reacquired lateral quickness makes him arguably the roster's most dynamic perimeter defender.

But Wes is still waiting for a defining game to signify his son has fully returned to form. He thinks he's been solid through the nonconference schedule but also believes he has another gear to tap into.

"That game to me would look like me going out and physically dominating ..." Flanigan said. "Just using my athleticism, speed, quickness and strength to the best of my ability. Just dominating the game, knocking down shots (and) getting stops defensively."

Although Flanigan conceded he had to clear a few mental hurdles when he first returned to play, he said the Achilles is no longer bothering him and isn't on his mind while on the court. Pearson, who would cringe at times when Flanigan first came back, said he doesn't worry anymore, either.

But if the Tigers are really lucky, that game Wes is waiting for to fully mark his son's return will come sooner rather than later. And if Flanigan has anything to say about it, those thundering dunks against Georgia State won't be his last highlight-reel plays of the season.

"I never wanted to change who I am (as a player) because it's like a part of my personality," Flanigan said. "I'm a downhill player. I like contact. I'm not going to shy away from contact. I want to feel you and then be able to jump into you and get contact finishes. When I first came back, I remember the first practice Clark let me in, the first or second play I went downhill and jumped into Jabari (Smith Jr.) and them.

"Seeing me run and jump, (Pearson) was like, 'Whoa. Slow down just a little bit."

Auburn's Bryant Smith Mentors Tigers: 'That's Why I'm Here'

JEFF SHEARER Auburn Athletics December 24, 2022

AUBURN, Ala. – When members of Auburn's men's basketball team started referring to Bryant Smith as "Smoove," the former Tigers hoop star knew he'd been accepted.

The progression from B. Smith to B. Smooth to "Smoove" came soon after Smith joined Auburn as a student assistant in September.

"I'm embracing it," Smith said. "When the team gives you a nickname, it says they're bringing you in the fold."

Smith serves as both a teacher and a student. Like the players he mentors, he's working on completing his Auburn University degree.

A four-year letterwinner on the Plains from 1996-99, Smith helped the Tigers go 29-4 and earn a No. 2 ranking while winning the program's second SEC championship as a senior in 1999.

"When they come in the locker room and see me on my computer doing my work, they'll call me by nickname: 'Hey Smoove. What are you doing? Why are you in school? You have everything.'

"I do but I don't," he said. "I think that helps them bring it all together. As a student-athlete, regardless of how old you are, the education part is a part you want to have."

Smith arrived at Auburn from Huntsville at age 17. He attributes his 14-year professional basketball career overseas to attributes he learned at Auburn: being humble, genuine, a hard worker, hospitable and keeping faith his top priority.

When his playing career ended, Smith returned to Huntsville and founded the Winning Foundation to help at-risk kids. Returning to Auburn in a new role, Smith says, allowed him to pursue his calling on a bigger stage.

"It was a step up," he said. "It was like I was being promoted.

"I've had a lot of mistakes and experiences when I was here on the Plains two decades ago. That's my role, to have those meaningful conversations with a young man to help him understand how to become a student-athlete.

"We have enough basketball minds. I have some input there but more so I keep my focus on the young men."

Smith encourages student-athletes to pursue their academics with the same zeal they have for on-court skill development, video study and weight training.

"That's the easy part for us because basketball is our passion," he said. "How do you motivate and have it make sense for a young man on the educational side? How do you help them

understand that you can play basketball for only so long? What are you going to do at the age of 40 when you walk away from the game? What is your plan?

"I try to have those conversations with these young men to plan for life after basketball. They have to buy into the Auburn Creed: hard work, education, your faith. To not just be conscious of it, but to live it. To help them understand this is the Auburn way.

"The things I learned at Auburn two decades ago carried over with me when I was traveling abroad."

That's why Smith, at age 45, is back on the Plains. To complete his degree, and to urge others to earn theirs.

"This whole opportunity to come back to Auburn, not only to pour into the young men but to obtain my education as well at Auburn University," he said. "It's special."

Scheduled to graduate in sociology in May, Smith began talking to head coach Bruce Pearl about the coming back to Auburn last year, shortly before Bryant's mother died of pancreatic cancer.

"It's going to be a hard moment, but it's going to be joyful," he said of Auburn's spring Commencement. "I always knew she wanted me to finish. She'll have to look down on me when I walk across that stage. I can see that being bittersweet."

Smith says sociology, the study of human society, is a great fit for him because he learned to respect other people's cultures while living and playing professionally in Italy, France, Bulgaria and Cyprus, among other stops.

"It's not just my major, it's part of my life," he said. "I like to say I'm a professional people watcher."

A listener more than a talker, Smith saves most of his conversations for one-on-one settings, preferring to lead by example and let his actions do most of the talking.

"Even when I don't think they're watching me, they're watching," he said. "Our young people are always watching us. I have a responsibility to carry myself in the right way and speak to them in the right way."

Smith appreciates Pearl's commitment to develop Auburn's student-athletes in all areas: athletically, academically, spiritually and in community involvement.

"That's what attracted me back to Auburn," said Smith, who has returned to the Plains the past five summers to work at Pearl's basketball camps. "I love how BP speaks to young men about their faith and their education.

"When you implement those two things within your program, you have a chance to develop the young man. After that, then your program takes off. I saw how he was a player's coach. That's what attracted me."

Pearl prioritizes the involvement of Auburn's former players, Smith says.

"That kept me coming back because I felt welcomed," Smith said. "He created that culture."

"I'm in a win-win situation. How can I not be? I'm at Auburn University. I'm learning from one of the best coaches in the nation, and his coaching staff. I'm still able to spend time with young adults because I love kids.

"I'm having fun. Even if it doesn't look like it, I'm enjoying myself. I'm still learning and I'm still able to pour out into our young people."

Smith stresses the importance of networking, leveraging student-athletes' platforms to make connections that will help them once they leave Auburn.

"I try to ensure that our young men have the information to be able to connect to what they want to do outside of basketball," Smith said. "BP wants the best for all his players. Let's help you navigate and overcome barriers so you can you become the success story we want you to be."

With his basketball exploits a quarter century ago, Bryant Smith played an important role in Auburn's past.

With his investment this season, he's filling a key role in its present while preparing studentathletes for their futures.

"Being able to live out my passion of mentoring and helping young people realize their potential," he said. "I couldn't ask for a better movie to play out than to be able to come back, be part of a great, growing men's basketball program, and show by example.

"I love Auburn. This is in my DNA. Any way I can help our young men become better, I feel like that's why I'm here."

Moments To Remember: Experience at EKU Key To Wendell Green Jr.'s Growth

ADAM COLE Opelika-Auburn News February 4, 2023

The essence of Wendell Green Jr., from Mike Allen's perspective, started with a struggle — although that can be hard to picture when charting Green's Auburn career.

Now in his second season on the Plains, Green was a model of consistency coming off the bench last year, logging splits that — whether home or away, or a win or loss — looked nearly identical. He's gone from key reserve to starter this year, and, as No. 25 Auburn gets set to face No. 2 Tennessee at 1 p.m. Saturday in Knoxville, he's been crucial to the Tigers' success.

Consistency has been vital in that, but the results weren't always so consistent.

Before he was the Tigers' feature guard and leading scorer, he was someone Allen — an Eastern Kentucky assistant men's basketball coach — had a direct hand in developing and recruiting, and Allen now remembers Green's beginning.

"Wendell, as you look at his stats," Allen said, "he had a rough shooting start to the beginning of the season. But mind you, when he came into the game, you could feel the difference, because he's a complete winner."

Then a freshman for Eastern Kentucky, Green tested positive for COVID-19 ahead of the 2020-21 season. His return to practice was a day prior to the Colonels' season-opener against North Florida. He logged 28 minutes against the Ospreys, but he shot 4 of 12 with 12 points.

It began a career-opening slump. Double-digit scoring lines were peppered throughout, but in his first 10 games, he only shot better than 40% four times. It wasn't until the New Year that he had a breakout performance, logging 30 points on 9-of-18 shooting, to help beat Austin Peay.

"Through that process of recovering, he never lost the identity of who he was," Allen said. "By all means, he was missing (shots). He was still trying to get his body back, but his confidence stayed, that air stayed, that competitiveness stayed, and that's where the turning point came.

"Once his body caught up, that's where it came, to where everything else started flourishing."

Green's time in Eastern Kentucky was crucial. He told the Opelika-Auburn News this week that it was instrumental in carrying his confidence to college. In discussing it with him and his coaches, the mindsets instilled there and throughout his career show up in how he has performed as a Tiger.

"I don't think I could have played at Auburn my freshman year, being who I was my freshman year at Eastern Kentucky," Green said. "So I think that (season) just transferred my confidence to the collegiate level, because they let me play. They saw what I could do in high school. I came in, they let me start from day one."

Both Allen and EKU head coach AW Hamilton remembered what Green did in high school vividly. He was tough and fiery, Allen said, and both he and Hamilton saw a distinct chip on Green's shoulder.

"I loved him from the moment I saw him," Hamilton said. "He was a high-major player when we got him."

At La Lumiere School in LaPorte County, Indiana, Green facilitated for one of the best teams in high school basketball. He played alongside high-major standouts and first-round NBA Draft picks in Isaiah Stewart and Jaden Ivey. He went toe-to-toe with them, too, whether it was Cole Anthony or Josh Green.

"There was a sense that he played big for the biggest moments, that he wanted the biggest shots, he wanted the ball in his hands when his team needed at the most," La Lumiere assistant Brian Tonino said. "The passes, the lobs, the stuff that he does at Auburn — where it's like, 'there's no way he's gonna escape out of this situation' and then, all of a sudden, it's a dunk — he had that kind of flare back playing in high school."

But high-major programs weren't beating down his door. Tonino, Allen and Hamilton all wonder why the case wasn't different, and so does Green. The guard goes back to his size, at 5-foot-11, or not playing on big-shoe AAU circuits growing up. In Green's eyes, the lack of interest went hand-in-hand with a lifelong narrative.

"I think that's probably been the story of my life, just being overlooked," Green said. "Probably because of my size, but, you know, I just find a way to still get the job done."

So, Green went where he was wanted and, again, got the job done.

After busting his early season slump, Green ended his lone season in Richmond, Kentucky, averaging 15.8 points, and he averaged 18.7 points from the Austin Peay win to the season's end. The All-Ohio Valley first-teamer finished second behind current teammate Johni Broome in conference Freshman of the Year voting.

Green hasn't had many slumps to bust since Eastern Kentucky. He has only logged five back-to-back scoring performances of fewer than 10 points in 85 career games. Four of those have come at Auburn, but none this season.

With five single-digit scoring nights this year, Green has yet to score less than 10 points in the following contest. That includes going from a nine-point outing against West Virginia to dropping 18 points on 6-of-11 shooting against Georgia on Wednesday.

After games like West Virginia, Green said it's easy to look back to his start.

"If I have bad games now, I can always relate it back to that (slump) and be like, 'It's just gonna work out." Green said. "Because I work out so much, I work on my game so much. So I don't think me shooting bad is like, 'Oh, I'm not working out, or I'm being lazy.' It's just like, 'It's just not going in right now.' It's just keeping my mind steady."

'Still Life to Live': Grandfather of Auburn's Cardwell AUTLIVES Cancer

GREG OSTENDORF Auburn Athletics February 10, 2023

AUBURN, **Ala.** – Dylan Cardwell has always been a fan favorite at Auburn. Whether he's taking his shirt off on the jumbotron at football games or chest bumping fans during basketball games, he's always having fun and bringing joy to others.

His grandfather, Thomas Johnson, is the exact same way.

Like Cardwell, Johnson is always dancing, always laughing, always joyful. He's the center of attention in any room he walks into. He has that same infectious personality.

"We're the same person," said Cardwell, the center of attention at any sporting event he attends. "I learned who I wanted to be by watching him. He's the leader of our family tree, and he's a great example of the man I want to be.

"I always tell people if he went to Auburn, he'd be a better Auburn Man than me."

The two even share a namesake as Cardwell's middle name is Thomas after his grandfather.

Growing up, Johnson was Cardwell's biggest fan. When Cardwell transferred to Oak Hill Academy in Virginia as a junior in high school, Johnson still made an effort to attend as many of his games as he could from his home in Augusta, Georgia. When Cardwell was a freshman at Auburn, Johnson traveled to every single home game and made it to any of the road games within driving distance.

Even at 80 years old, Johnson did not miss an opportunity to watch his grandson play.

It was supposed to be that way again last year with Johnson coming to see Cardwell play any and every chance he got, but Cardwell got a phone call the same day Auburn opened the season against Morehead State and found out Johnson had been diagnosed with pancreatic cancer. It was crushing. Johnson was unable to attend any of Auburn's games.

For Cardwell, it was especially difficult at last year's AUTLIVE game against Texas A&M where held up one of the placards with Thomas Johnson's name on it.

"It was emotional because I wanted my grandfather to be at that game," Cardwell said. "It's just hard. From going to all my games to missing all my games, it was tough for me. I sent a picture to him at halftime and said, 'Hey, I've got you covered."

It's been over a year since Johnson got the initial diagnosis, and he's still battling the disease. He's got more radiation treatments this week. However, while Johnson has not been able to see Cardwell play in person since the 2020-21 season, the two talk almost every day.

"Our relationship has always been strong, but with him having cancer, it's grown a whole lot more because I get to be more intentional with the time I spend with him," Cardwell said. "Now

I know how fragile life is. I'm grateful I have a grandfather like my own and that I can talk to him each and every day and that he's still here on this earth. He's not gone."

This year's AUTLIVE game is Saturday. Cardwell will once again have his grandfather's name written on his placard, but there's a chance, if all goes well this week, that Johnson will be there in Neville Arena when Auburn hosts Alabama. Not because it's a rivalry game. Not because College Gameday will be in town. But because it's the AUTLIVE game.

"I honestly don't think my grandfather would be trying to come to the Alabama game if it wasn't the AUTLIVE Cancer game," Cardwell said.

AUTLIVE itself started in 2009 (as OUTLIVE) with Bruce Pearl when he was the head coach at Tennessee. It was in recognition of former Volunteer Chris Lofton who beat testicular cancer through early diagnosis and local treatment. Pearl brought the initiative to Auburn with him, and it has grown every year with the emphasis on raising awareness of cancer prevention and detection.

"Cancer is such a scary term," Cardwell said. "I just love the term AUTLIVE because it says to go beyond that – to outlive it and outlive the circumstances that you're in. I just feel like it's such an inspirational thing to get behind because of the stories behind it with Chris (Lofton) from Tennessee. Having cancer shouldn't put you in a box. That's not the end-all, be-all. There's still life to live.

"The fact that we get to go on the court and raise up a sign about who we're fighting for and who we're playing for, it just reminds us of our reason why."

That "why" for Cardwell is his grandfather, his best friend. He hopes more than anything that Johnson will be able to attend Saturday. He wants his grandfather to truly experience The Jungle for the first time. He wants him to see Auburn shock the world. But more importantly, Cardwell simply wants his grandfather to watch him play in person again. Because tomorrow is not promised.

"If I see my grandfather in the stands, it's going to mean the world to me," Cardwell said. "I pray it's the best game I've ever played in my life. That's what he deserves."

He's Got Jared: Auburn's Jalen Harper Follows Brother's Path to the Plains

JEFF SHEARER Auburn Athletics February 22, 2023

AUBURN, Ala. – As a high school senior in 2019, Jalen Harper often drove to Auburn from his home in Atlanta to watch his favorite team play basketball.

While Auburn fans sang "We've Got Jared" during the Tigers' magical run to the Final Four, Jalen hummed a different tune.

"He Ain't Heavy, He's My Brother."

"That was amazing, seeing how big Auburn could be," said Jalen Harper, Jared's younger brother. "Seeing my brother's college on the large scale in that sold-out arena in Minneapolis, it was crazy."

Fast forward three years. Jalen Harper looked for a new college basketball program to join after beginning his career at Florida Gulf Coast then transferring to junior colleges in Indiana and Tuscaloosa.

Harper had another D-I scholarship opportunity but thought his playing time would be limited because of the team's backcourt depth.

Then, it hit him.

"If I'm going to sit the bench, I might as well go home and go to my family," Harper said.

That's how four years after Jared Harper helped make history at Auburn, there's another J. Harper on the Plains. No. 55, a 6-1 scout team point guard.

"For the first couple months I was in shock," Harper said. "I'm like, 'Wow, I'm in practice with Coach Bruce Pearl.' My brother was here, it was all crazy."

On the scout team, it's Harper's job to quickly learn and simulate the plays each Auburn opponent utilizes, a new role for Jalen but one that he's embracing.

"I remember seeing Pat Keim around all the time but I never knew how big of a role his scout team played in getting them prepared," Harrper said. "It was a different look for me.

"It can be the difference between winning and losing. It really gives the team a look and what they'll see. It's how we get so many turnovers on out of bounds. We scout that and we have to do that perfectly in order for them to get the steals in a game.

"Some people may look at scout team like, 'It's not that important, I'll never do that.' Now I'm doing it and it's actually very important. You definitely have to sacrifice yourself for the betterment of the team."

When he played at Shelton State Community College, fewer than 10 miles from the home venue of Auburn's in-state rival, Harper represented the Tigers at every opportunity.

"I still wore my orange there, loud and proud," he said.

Now that he's part of Auburn's basketball program, Jalen carries on a family tradition.

"Feeling like family, people knowing my name and knowing my family, I love that," he said.

Scheduled to graduate from Auburn University in December in sociology, Jalen hopes to make it to the NBA in a different way.

"Personnel and scouting, the inside of the game rather than playing," he said. "I definitely want to be around the game."

While Jared now plays professionally in Valencia, Spain, Jalen still communicates with his big brother multiple times each day.

"By the time I get out of practice, he's in bed, about to shut it down," Jalen said. "He's enjoying it, definitely a new experience. He's getting better. They're teaching him another way of playing the game. They call fewer fouls so he's becoming a better finisher, getting crafter."

Wendell Green Jr. has assumed Jared's PG1 role at Auburn, running the offense, making deep 3-pointers, finding teammates in transition, and earning a nickname from Jalen.

"I call him my nephew because I tell him that's my brother's son," Jalen said, noting that Green puts a twist on the compliment.

"He tries to call me his nephew," Jalen said.

His role differs from that of his legendary brother, but Jalen Harper, in his own way, contributes to Auburn's basketball program, helping the Tigers continue their quest to make history.

"This is big-time, getting this coaching and seeing how a top 25 team operates, how we practice," he said. "I wake up some mornings and say, 'Wow, I'm on a top 25 basketball team, helping them in practice every day. I have to be locked in.'

"I'm very hard-working and humble. Very grateful for this opportunity."

"Icy Wen" Helps Lead Auburn

DANIEL LOCKE Opelika Observer February 22, 2023

AUBURN, Ala. – Since arriving on The Plains last year, junior guard Wendell Green Jr. has wasted no time becoming a fan favorite on and off the court. From draining three-pointers from the logo to providing a clutch defensive presence, Green does a little bit of everything.

Basketball is something that runs deep for Green.

"I've been playing basketball mostly my whole life, as long as I can remember," he said. "With other sports too, but, you know, it came to a point where [I needed to] pick a sport. My dad was a coach; I was around it the most. Probably around (age) 10 or 11, I knew I wanted to take it seriously and was pretty good growing up."

Green began his college career at Eastern Kentucky but joined the Tigers last year for his sophomore season.

"At the end of the day, it's all basketball," Green said on the transition. "It wasn't too big of a challenge except learning the system and playing for a new coach. It was different at first; it took me a little while throughout the summer to learn how he (Bruce Pearl) wanted me to play. I guess the transition has been pretty smooth so far, especially last year playing with great players like that, but there was still a lot of learning curves. I think I'm still learning as we keep playing."

Green made the transition from coming off the bench last year to being the starting point guard this year. The increased role is not something that Green takes lightly.

"Just trying to do whatever it takes to win," Green said. "That's the main goal: winning and trying to get a high seed in the [NCAA] tournament and SEC tournament. I know I got to score, I got to pass it out, so just doing whatever it takes to win for that certain game."

Pearl has developed a reputation as one of the best coaches in college basketball, and Green said getting to play for such a high-caliber coach means a lot to him.

"It's great — you know he's a high-energy coach," Green said. "He lets me play with freedom and he trusts me. We're going to go out there and try to make a winning play or make a play for the team. He trusts me after all our history the past year and a half, two years. So it's just fun, it's free out there."

The SEC has turned into one of the toughest divisions in college basketball over the past few seasons. Each game presents a challenge, and there is not a lot of time to rest or dwell on a bad performance. Green talked about how he stays locked in throughout the grind of the season.

"Just taking it one game at a time," he said. "If you lose, don't worry about that loss too much. Don't beat yourself up on that loss too much. Just try and get to the next game because you can't let one loss lead to two or three, or one good win lead to you being cocky and then you

lose the next game. So you just got to take it game by game and take every opponent as serious as the next."

Like just about every athlete, Green looks up to some of the best in his sport.

"My team has always been the Detroit Pistons," Green said. "Growing up in Detroit, it's one of my main teams. I watched a lot of Isaiah Thomas from the Pistons, just a lot of tapes. ... Lebron James is probably my favorite player of all time."

Green is a big part of this Auburn team both on and off the court. Time will tell how he continues to impact the games he plays in, as well as the community that he has so quickly become a part of own just a little bit."

'Enjoy Every Moment': How Allen Flanigan Got His Bounce Back

GREG OSTENDORF Auburn Athletics February 23, 2023

AUBURN, Ala. – When Allen Flanigan gets a head of steam, it's best to get out of the way.

On Wednesday night against Ole Miss, Flanigan was dribbling the ball up the court in transition. He hesitated briefly at the 3-point line and then put his head down and took off toward the basket where he elevated and threw down one of his patented left-handed slams.

It was violent. It was angry. It was classic Al.

"I just thought he was going to lay the ball up," teammate Zep Jasper said. "I saw him go outside and just rear back with his left hand, and I was like, 'Oh my goodness.' I didn't know he was going to do that. Somebody must have made him mad. He only does that when somebody makes him mad."

"That feeling when I do get a chance to throw one down, it's like a roller coaster for me," Flanigan said. "It boosts my adrenaline. Any time I have the chance to showcase my athleticism, it's tremendous."

Flanigan does not take that feeling for granted. He went nearly an entire calendar year without experiencing it. In August 2022, prior to his junior season at Auburn, he injured his Achilles in a freak accident and was forced to have surgery. Immediately, doubt started to creep in. Will my leg ever be the same? Will I be able to explode off the floor and do the things I'm used to doing?

Not knowing the answers to those questions, Flanigan put his head down and went to work. He started rehab. He was in the gym getting shots up in a chair before he could walk. He went from the chair to walking with a boot to finally putting a regular shoe on. From there, he started jogging, then sprinting, and the final step before he was cleared – he started jumping again.

With him every step of the way was his father, Auburn assistant coach Wes Flanigan, who went through a similar setback when he was a player at Auburn. As a junior, Wes found out he had bone cancer. Like Allen, basketball was taken away from Wes. Just like that.

"The good thing about the whole scenario (with Allen) is that I had my situation to kind of draw from," Wes said. "I knew it was going to be a struggle. He didn't realize that. He was just like me. He thought that once he came back, the light was going to be switched back on, and he was going to be the same Allen Flanigan he was as a sophomore. I knew better than that."

Allen Flanigan made his 2021-22 debut on Dec. 22, 2021, against Murray State, nearly four months after he suffered the injury, but he wasn't 100 percent.

Over the next two months, Auburn would rise to No. 1 in the polls for the first time in program history behind guys like Jabari Smith, Walker Kessler and Wendell Green Jr. Flanigan, still fighting pain in his leg, saw his role diminish from what it was the year before.

"It was definitely a bittersweet feeling knowing that I wasn't one of the guys coming off the injury," he said. "Seeing guys like Jabari, Walker and Wendell step up and be able to deliver, it was really eye-opening for me just knowing I didn't have to do what I did the year before. I soaked into that role and tried to do what I could to help the team."

That team, Flanigan included, won a ring as the SEC regular season champion.

For Flanigan, this season has been even more meaningful because he's got his bounce back. In August, one full year after the injury, he was exploding off the floor, getting by guys in practice, knocking down shots – he felt like his old self again.

It's translated to the court. Through the first 15 SEC games, Flanigan is averaging 10.8 points and 5.2 rebounds per game. It might not be the same numbers he put up two years before the injury, but that has more to do with this team and his role on it.

"For me this year, I'm one of those guys when you insert me into the game, I'm just trying to find ways to win," Flanigan said. "I'm not really worried about numbers or anything. I just want to do whatever the team needs. If we need it more on the boards that night, I'm rebounding and blocking out and making defensive plays. If they need me to score, I can score the ball, too. It's really just picking up the pieces."

"We got through that moment (last year), and I think my child learned a lot from that situation moving forward," Wes Flanigan said. "For me, as a father, to see the growth and to see the maturation process. To see him out there being a better teammate, trying to lead from a vocal standpoint – which is really not Allen's characteristic – to see him being patient and not get as frustrated as maybe he did last year at times, you can see that whole scenario last year and what he went through has done a lot of things for him.

"I think as he moves forward with his career, whether it be pro or whatever he decides to do long term in life, he'll be able to draw from these situations he's learned here at Auburn."

A senior this year, Allen Flanigan's Auburn journey is nearing the end. He started some games as a freshman and then burst onto the scene as a sophomore where he led the team in scoring. Primed for another big season his junior year, Flanigan's trajectory changed with the injury. He missed the first half of the season and was never fully healthy.

Flanigan is healthy now and playing some of the best basketball he's played while at Auburn. He also has a new perspective on life because of what he went through.

"I cherish life more," Flanigan said. "I enjoy every moment, just knowing that one day basketball can be taken from you. The thing you've done all your life, worked for, and the thing you love the most – it can be gone in a split second.

"I want the Auburn Family to remember me as a kid who came in hard-nosed. He put the work in, he gave effort and energy night in and night out. A guy who was confident. He fought his battles, played through when he wasn't feeling the best, never gave up. I was a guy who played with heart."

'Just Don't Let Them Down:' Family Comes First For Auburn's Wendell Green Jr.

NATHAN KING Auburn Undercover February 24, 2023

AUBURN, Ala. – In the early stages of this season, Wendell Green Sr. was privy to a conversation between his son and a former teammate, Devan Cambridge, who opted to transfer following the Tigers' 2021-22 SEC championship campaign and landed at Arizona State, where he's playing with his brother.

The two were catching up on what things are like at Auburn, and how Cambridge is settling in the Pac-12. The athletic wing had high goals for himself this season, but there was one area of his game he knew wasn't going to be as prolific as it was with the Tigers.

"'Hey, man, thanks for throwing me all those lobs," Green Sr. heard Cambridge joke on the phone. "'I mean, maybe I get a few here or there. But they don't throw 'em up there like you did."

Not many do. Wendell Green Jr.'s passing prowess and offensive orchestration, as Auburn's now-veteran point guard, has been one of the major keys during his time with the program thus far. And it will continue to be this season, as the Tigers look to lock down an NCAA Tournament berth, faced with a daunting three-game stretch to close this season.

But as locked in as Green Jr. gets, especially during a crucial ending to the regular season, he tries not to forget his blessings.

"Now that I'm in this position, I just try to soak it in day by day," Green Jr. said in an sitdown with Auburn Undercover. "It's crazy, but it's something I've worked for my whole life."

It's easy for the junior point guard to reflect and be grateful, because he remembers quite vividly the feeling of uneasiness and doubt when he wasn't sure if he made the right decision to transfer from Eastern Kentucky.

The Detroit native had a big freshman campaign in the Ohio Valley Conference — at 15.8 points per game and 5.0 assists — but after he entered his name in the portal April 1 of 2021, his phone was more silent than he expected.

"My first couple weeks, I didn't really get any big schools," Green Jr. said. "Then it was a tough decision, too, because I didn't get to visit Auburn during COVID."

By the end of the transfer process, though, Green Jr.'s father, Wendell Green Sr., told Auburn Undercover that around 35-40 Division-I schools had shown major interest in his son. Green Jr.'s favorites were Auburn, Indiana and Marquette.

"It was all about fit," Green Sr. said. "It was a lot of Zoom meetings, but it got to the point where Auburn just made a lot of sense."

For the better part of the past decade, if Green Jr. is on the court playing, you could find Green Sr. in the stands. Usually rocking his son's NIL merch, it's not difficult to pinpoint Green Jr.'s contingent at games.

"You only have this experience one time, so we have to be there to support him," Green Sr. said.

After every road game, Green Jr. climbs the stands to find his supporters, which usually includes some of his extended family, as well. He's had a small pocket of the arena cheering him on in SEC country, along with other stops across the map.

"My dad has come to almost every game since he stopped coaching me in high school," Green Jr. said. "It doesn't matter where it is — USC, Washington, he always shows up. My mom works a lot behind the scenes. The support I get from those two, and my sister, my extended family, it's amazing."

Whenever Green Jr. gets down after a bad game, or needs a bit of extra juice to get motivated on a given day, it's his family and their unwavering support that he always circles back to in his mind.

"Me being here is bigger than myself," Green Jr. said. "One day I might wake up and not want to shoot as much that day or not want to work out as hard. But it's not about me. It's about everyone's expectations of me and me needing to exceed that and represent my family.

"I always say to myself, 'Just don't let them down.' That's the No. 1 thing."

Some of the passes that end up on Auburn's highlight reels are just old tricks for Green Jr.

"His vision was always there," Green Sr. said. "He was throwing lobs when he was 8, 9, 10 years old."

As flashy as they appear, Green Jr.'s passing style is mostly out of necessity, he said.

Whether it's a no-look or a wrap-around, most of the time, Green Jr. said with a laugh, it's because he has to account for the fact that he knows he won't always be able to easily see his targets on the court. He's listed at a generous 5-foot-11.

"I've always been able to make those passes — they end up being highlight passes, but it's not intentional," Green Jr. said. "I'm a smaller guy, so if I see someone jumping in the air, I can't get over them so I have to throw a baseball pass. It's just about feel for the game. I feel like my patience in the paint has gotten better as the season has gone on."

Sitting at No. 4 in the SEC with 4.3 assists per game, Green Jr. said it isn't as simple as tossing a lob up high for his teammates, and putting a pass ahead of them in transition.

That's why mistakes happen early in the season, and he attributed it to Auburn's respectable turnover rate (10.7 per game in SEC competition) as the season has progressed.

"Over time it's just about figuring out how guys like the ball and where they want it," Green Jr. said. "Johni (Broome) is very different from Walker (Kessler). Walker you could just throw it as high as you can, but Johni isn't 7-1. That's just chemistry. It looks like you can build it over the summer but it takes real games and real time for it to happen."

Green Jr. sometimes had an unstoppable connection with Kessler in their high ball-screen action, and his rapport with Broome has become highly productive, too. Another transplant from the Ohio Valley Conference — where Green Jr. was edged by Broome at Murray State for freshman of the year in the league in 2020-21 — Broome gives Auburn a consistent interior presence to complement Green Jr.'s play in the backcourt.

The junior center remains the only player in the SEC who's top 5 in the conference in field-goal percentage (52.8), rebounds (8.9) and blocks (2.5).

As Auburn has faced one of the toughest schedules in college basketball, sometimes a good game from both Green Jr. and Broome still isn't enough for a victory. But the Tigers rarely have much of a chance at all if they're now playing well.

"If we turn it over or it's a bad play, we try to never get frustrated at each other," Green Jr. said. "We just talk it through real quick, right there on the court. That's just our maturity level. We try to talk about it during games, after games, before games and just try to make sure we're always on the same page."

That mindset permeates to the rest of the team, who have kept their heads high and been able to impressively wipe the slate clean during a string of losses against their elite competition — six defeats in their last night games, to be exact, with three of their toughest matchups of the entire year still approaching.

They know Green Jr. isn't going to blink because of a bad game, or even a rough stretch during a game. That was evident Wednesday night against Ole Miss, when the point guard bounced back from a 2-of-18 shooting stretch over his previous two games and was the reason the Tigers avoided a disastrous loss, with 23 points, including 14 points and 8-of-8 shooting at the foul line over the last eight minutes of the game.

"Wen's a baller," senior wing Allen Flanigan said Thursday. "You're going to miss shots, you're going to make shots. The best players in the world, they have games where they struggle and they shoot it worse. They come back the next night and they shoot it again. So him just trusting his stroke and trusting who he is as a player, just coming back out here and going at it again."

Auburn's players repeated this week that they need another win before the regular season is up, with games at Kentucky this Saturday, at Alabama next Wednesday, and against Tennessee at home the following weekend. Green Jr. has to play well for them to get it.

He and Auburn are more than okay with that. That's what he envisioned when he took that leap of faith in the transfer portal.

"I think Wendell is okay with as he goes, we go," Bruce Pearl said this week. "That's a great compliment. I trust him. I have confidence in him."

The Jay-Will Drill: Auburn's Williams Interns With Wheelchair Basketball Team

JEFF SHEARER Auburn Athletics March 7, 2023

AUBURN, Ala. – When the coach of Auburn's wheelchair basketball team wants his guys to pick up the pace in practice, Robb Taylor knows what to run.

The Jay-Will Drill.

Four possessions up and down the court, a minute on the clock.

"It helps us get into our offense and run our offense quickly," Taylor said. "I think Coach Pearl does it where it's four or five passes and then a shot. It's the same thing with us."

Taylor named the drill after an Auburn student who interned with the wheelchair team during the fall semester, senior forward Jaylin Williams.

Needing an internship to graduate in kinesiology, Williams emailed Taylor last summer.

"It was nice to have a member of the basketball team want to come and help us out," Taylor said. "I thought it was going to be good for our guys to see him every morning."

Williams showed up promptly at 7 a.m. during the fall semester, even on days when he played non-conference games that evening.

"At first it was tough but as the semester went on, it became normal," Williams said. "It was a great experience. Probably my best semester. I'm close friends with them now."

"He was always here in the morning to help us out," Taylor said. "He did a lot of great stuff, helped us out in practice, rebounded and worked with some of the guys individually and in the weight room as well. Really pushed our guys. It was great to have him there."

Williams' quiet demeanor served him well during the internship. When he did speak, the wheelchair team listened.

"Once he does start talking, you want to listen because what he has to say is usually pretty spot on," Taylor said. "They did a better job at times listening to him than they would to me. That was nice. He's got the experience of playing on the men's team and being part of an SEC championship last year that he's been able to bring some of that to our program."

Williams appreciated the effort the wheelchair athletes expend.

"They play hard," he said. "No handouts. Very intense. They train just like the rest of us. They're athletes just like anyone else in the world."

Williams' internship ended in December when the fall semester concluded and SEC play began. Though he's no longer "Coach Williams," he still tracks the wheelchair team's progress via Instagram.

Williams has played key roles in two Auburn basketball teams this season, helping his team win 20 games by ranking second in rebounds and assists, and third in scoring, while also making a lasting impression on the wheelchair team.

In addition to coaching Auburn's wheelchair team, Taylor serves as head coach of the U.S. Paralympic Team, taking information gleaned from Jaylin Williams and the Auburn Tigers with him to Paris next summer in pursuit of a gold medal at the 2024 Paralympic Games.

"There are guys on the U.S. team who know the Jay-Will Drill and a little bit of the history behind it," Taylor said. "It's a way for Auburn wheelchair basketball to get up to that next level and what Jaylin's been able to do for us."

'Bruce is Bruce': Impact of Bruce Pearl's Southern Indiana Tenure Runs Deep 30 Years Later

ADAM COLE Opelika-Auburn News March 8, 2023

Butter dripped from Bruce Pearl's chin when he first met the Gilbert family almost 30 years ago.

Chad Gilbert, a forward at Indiana State, had decided to transfer following the 1992-93 season. During his recruitment, Gilbert and his parents hosted Pearl, then head men's basketball coach at the University of Southern Indiana, for an in-home visit.

Gilbert's father liked to cook and crab legs were on the menu that night.

So, much like he's always done with any recruiting pitch, halftime speech, or questionable whistle, Pearl attacked the crab legs with the intensity he's always brought to his job.

"I saw Coach Pearl kill about five pounds of crab legs," Gilbert says with a laugh. "I knew on the spot, man. I want to play for this guy."

Gilbert grew up two hours west of Southern Indiana, and he'd known the basketball program's lackluster history. But the past wasn't in Pearl's selling points.

Instead, he pitched what the program was becoming. He pitched who he was, and the impact he could make on Gilbert — albeit while cracking crab husk and slurping shellfish.

"He's got me sold," Gilbert continues. "From that point over, he's not been my coach, but he's been part of my family."

It's been 30 years since Pearl became a head men's basketball coach. Long before Milwaukee, Tennessee, or Auburn, he started his career in Evansville, Indiana. It was there he took over then-Division II Southern Indiana after a decade as a Division I assistant.

During his USI tenure, Pearl led a turnaround that left a deeply felt impact on the program and his players. It's been a blueprint the rest of his career.

"I needed to cut my teeth, and learn how to coach and be a head coach," Pearl told the Opelika-Auburn News last month. "I think to some, it would be considered sort of a step down. It wasn't for me."

The Screaming Eagles only won 10 games the season before Pearl's arrival. They went on to average nearly 29 wins a year with him. They reached the NCAA Division II Tournament each year during his nine seasons. They advanced to six Sweet 16s, appeared in two national title games, and won the school's lone men's basketball National Championship in 1995.

Since he departed, neither Pearl nor USI have slacked. Pearl has been a head coach at three Division I stops. He's led all three to conference titles and NCAA Tournament bids, his most recent project being the turnaround of a disrepaired Auburn program, akin to what he came into at Southern Indiana.

USI has averaged more than 20 wins a season and made another 14 NCAA Division II Tournament appearances since Pearl left. This year, the Screagles moved up to Division I and the Ohio Valley Conference under Stan Gouard, who was a standout forward for his alma mater under Pearl.

"He was my coach, but he also felt like a father, felt like a brother," Gouard says. "You could talk to him about anything. He'll laugh and joke with you, but he'd push you to extreme measures to get the best out of you. ... He did that years ago and he's still doing it to this day."

Jon Mark Hall pulled up to his office early Monday after a big weekend.

Hall, the men's tennis coach at Southern Indiana, led the Screagles to their first-ever Great Lakes Valley Conference Tournament title in men's tennis that weekend in Indianapolis.

Carrying the tournament trophy in from his car, Hall stepped into the lobby of USI's athletics offices to see one person waiting on him. It was Bruce Pearl.

"I mean, he's not there by chance, right?" Hall says. "Like, he is waiting on me to come in."

A bear hug ensued — "I knew you guys were going to do it!" Hall recalls Pearl saying. "I knew it was going to happen! I knew you were going to kick their rear!"

Now USI's athletics director, Hall is more than two decades removed from that Monday morning in 1999. But that's always one of the stories he tells to describe Pearl's character.

"That was real and I'll never forget it," Hall says. "When you see these pictures of him on the sidelines at a women's basketball game or a baseball game or at a softball game at Auburn ... that's who he is. That's pretty real.

"There was no social media at that time to get some kind of pat on the back for being a great colleague. I mean, he was there first thing on Monday morning to make sure that ... we knew that he was proud of that group."

That moment is emblematic of an approach Pearl's had at every coaching stop: "Don't rent. Buy."

"Jump in with both feet," Pearl says. "Our first houses — we couldn't afford very big houses, but — we bought. Every place I've been, I've planned to be there forever, and worked like it. It's hard because in coaching, when you're winning, they're worried you're going to leave. When you're losing, they're packing your bags. You're always coming and going in coaching, but I've never treated it that way."

Pearl's career-long investment is evident at all his stops, especially in Evansville. During his tenure, Pearl made an effort to get himself and his players involved in Evansville and the greater USI community. His players partook in volunteer opportunities, reading at elementary schools and running kids' camps.

Pearl also got involved with USI's Varsity Club, which still helps fund scholarships for the program's athletes. According to department spokesperson Ray Simmons, both the club's membership and revenue totals more than doubled within the first few years of Pearl's tenure.

"Without Coach Pearl, I don't think we're where we are today," Stan Gouard says.

Gouard starred on the court for Pearl. The former NCAA Division II Player of the Year helped lead USI to its 1995 National Championship. But in his current role, Gouard still sees his former coach's stamp.

There's pictures aplenty of Pearl hanging in Screaming Eagles Arena, the school's years-old \$66 million arena. Gouard walks past him hoisting the program's 1995 national title trophy daily, and sees his face again hanging in the team locker room. Gouard is also one of the many who attests Pearl Drive, a street about two miles east of campus, is named for his former coach.

"And I think in the years to come, you may see his name on the court," Gouard says. "They may name it 'Pearl Court' or 'Pearl Arena.' He's definitely put USI on the map by what he's done here. His legacy will never go away."

Even if Bruce Pearl wasn't able to attend, his presence was felt.

Pearl's second-ever USI team was honored with hall-of-fame status for its efforts during the 1993-94 season Feb. 3 in Evansville. The event drew former players and managers, among others.

Chad Gilbert made the drive from his hometown of Charlestown, Indiana. Stan Gouard was, of course, in attendance, as was Chris Bowles, Pearl's high-scoring stretch forward from his first two USI seasons. Tyrone Tate, a premier transfer who came to USI from Utah and played facilitator on those squads, made the commute from Chicago.

Time has moved on. Their faces are longer; more wrinkly. Hairs are thinning, grayed, or nonexistent. They're not the athletes they once were. These are men, some with children and families, whose college-aged faces live on only in the program's media guides and record books.

But they're still Pearl's players.

Their faces pack youthful smiles as they celebrate what they achieved. A prerecorded video message from Pearl plays before they take a stage to be recognized.

"You guys made history," Pearl says. "You took that Southern Indiana program in basketball and put it on the map."

Pearl's hair, including a beard on his once clean-shaven face, is gray now, too. While wearing an Auburn polo and sitting in front of an AU backdrop, he thanks them for their success, in spite of his youth and inexperience.

"I would venture to say," Pearl adds, "that USI wouldn't be where it is right now if it wasn't for moments like what we had."

And as much is true in the other direction.

If it wasn't for USI, Pearl wouldn't be where he is now, helming an Auburn program that's making its own history, soon to notch its fourth NCAA Tournament berth in six seasons.

Perhaps without Pearl, the Tigers never go from Southeastern Conference bottom-dweller to powerhouse.

"Bruce is Bruce," Brent Baker, an assistant on Pearl's first two USI staffs, says. "He kind of pretty much wears his emotions on his sleeve. He's not gonna back down from anyone," Baker adds. "He's gonna get all over the refs. He's gonna expect things out of his players, but he does out of — I mean, he does it out of love, right?

"He is as passionate about winning and losing as anyone, and it just seems like he really hasn't changed a lot in terms of how he approaches the game."

'The Most Underrated Guy:' Tigers Can't Overstate Value of Zep Jasper's Defense

NATHAN KING Auburn Undercover March 8, 2023

NASHVILLE, **Tenn.** – There's a reason opponents hate to see No. 12 in orange and blue on the floor. It's the same reason the sixth-year senior has been such an important piece to Auburn's success over the past two seasons.

His full impact rarely shows up in the stat sheet, but as the Tigers enter this postseason this week at the SEC Tournament in Nashville, Zep Jasper's defensive value can't be overstated for Bruce Pearl's defense-first squad.

Chatting with reporters after the team's shootaround Wednesday at Bridgestone Arena, Jasper's teammates lauded his impact as the spearhead of their defensive game plans.

"Zep's a huge key to what we do," senior wing Allen Flanigan said. "... Just slowing the game down for us so we can get back and get matched up. He plays a huge piece in that."

After serving as Auburn's starting point guard during the team's SEC championship run last year, Jasper moved off the ball in the starting lineup this season. That allowed Wendell Green Jr. to elevate to a full-time starting role running point.

"The most underrated guy on our team," Green said. "He gives me a break off the ball sometimes, just guarding their best player. ... He's not selfish offensively at all. He wants me to shoot before he shoots."

What Jasper succeeds so highly in isn't always the most noticeable aspect of the game — but occasionally his tenacious on-ball defense goes on full display, whenever he's matched up with the opposition's best player in the backcourt.

That was the case late in Auburn's all-important win over Tennessee on the final day of the regular season. Santiago Vescovi led the Volunteers with 21 points, including makes on five of his first seven looks from beyond the arc. In a tight game, Vescovi was easily Tennessee's best offensive option, and Auburn needed stops down the stretch.

Jasper was given the assignment when he checked in with 5:07 remaining. Vescovi didn't score for the rest of the game.

"He doesn't take a possession off," Bruce Pearl said Wednesday. "And that's infectious. He was in there at the end against Tennessee, and he'll be there at the end against Arkansas."

Jasper contributes just 3.0 points per night, but he rarely hunts for his shot, at an average of just 3.1 attempts. His teammates applauded the fact that Jasper, in his sixth season of college ball, has embraced his role and doesn't force shots or play above the game plan.

"A lot of guys go out there and try to be Kyrie Irving" senior forward Jaylin Williams said. "Zep is more like a Marcus Smart: He's looking to lock down the best player on the court. He's going

to whatever he takes to win — that's all he's out there to do. I know it's his last year, so he's always going to go out there and give it his all."

Jasper's assignment Thursday in the SEC Tournament should be one of his toughest of the season. Arkansas guard Nick Smith Jr. was out with an injury the last time the teams met in January — a 72-59 Auburn win — and is averaging 19.4 points per night since fully returning to the starting lineup five games ago.

"I've got my hands full with Nick Smith Jr.," Jasper said. "But it's nothing that I can't handle. Tomorrow will be a great game, and I look forward to guarding him and doing the best I can to stop him."