

2021-22 AUBURN MEN'S BASKETB

SCHFOULF/RFSUITS

Overall: 14-1 • Home: 8-0 • Away: 3-0 • Neutral: 3-1 SEC: 3-0 • Home: 2-0 • Away: 1-0

DATE	OPPONENT	TIME (CT)/RESULT
Nov. 5	SOUTHERN INDIANA (EXH.)	W, 68-54
Nov. 9	MOREHEAD STATE (SEC Network	+) W, 77-54
Nov. 12	ULM (SEC Network+)	W, 93-65
Nov. 19	at USF (ESPN+)	W, 58-52
Nov. 24	! vs. #22/21 UConn (ESPN)	L, 109-115 (2OT)
Nov. 25	! vs. Loyola Chicago (ESPN2)	W, 62-53
Nov. 26	! vs. Syracuse (ESPN2)	W, 89-68
Dec. 1	UCF (SEC Network+)	W, 85-68
Dec. 4	YALE (ESPNU)	W, 86-64
Dec. 11	% Nebraska (ESPN2)	W, 99-68
Dec. 14	NORTH ALABAMA (SEC Network)	W, 70-44
Dec. 18	at Saint Louis (CBS Sports Network)	W, 74-70
Dec. 22	MURRAY STATE (SEC Network)	W, 71-58
Dec. 29	* #16/16 LSU (ESPN2)	W, 70-55
Jan. 4	* at South Carolina (SEC Network)	W, 81-66
Jan. 8	* FLORIDA (ESPN2)	W, 85-73
Jan. 11	* at Alabama (ESPN)	8 p.m.
Jan. 15	* at Ole Miss (SEC Network)	7:30 p.m.
Jan. 19	* GEORGIA (ESPNU)	8 p.m.
Jan. 22	* KENTUCKY (CBS)	12/12:30 p.m.
Jan. 25	* at Missouri (SEC Network)	7:30 p.m.
Jan. 29	\$ OKLAHOMA (ESPN/2)	1 p.m.
Feb. 1	* ALABAMA (ESPN/2)	8 p.m.
Feb. 5	* at Georgia (SEC Network)	12 p.m.
Feb. 8	* at Arkansas (ESPN/2)	6 p.m.
Feb. 12	* TEXAS A&M (SEC Network)	2:30 p.m.
Feb. 16	* VANDERBILT (SEC Network)	8 p.m.
Feb. 19	* at Florida (ESPN/2)	1/3 p.m.
Feb. 23	* OLE MISS (SEC Network)	7:30 p.m.
Feb. 26	* at Tennessee (ESPN/2)	11 a.m./3 p.m.
Mar. 2	* at Mississippi State (SEC Network)	8 p.m.
Mar. 5	* SOUTH CAROLINA (SEC Networ	k) 12 p.m.
Mar. 9-13	* at SEC Tournament	TBA

! - Battle 4 Atlantis (Paradise Island, Bahamas)

% - Holiday Hoopsgiving (Atlanta, Ga.)

\$ - Big 12/SEC Challenge

* - Southeastern Conference Game

GAME 16 NOTES

#4/4 Auburn Tigers (14-1, 3-0 SEC) Head Coach: Bruce Pearl, 27th Season (612-238), 8th Season at Auburn (150-93)



#24/25 Alabama Crimson Tide (11-4, 2-1 SEC) Head Coach: Nate Oats, 7th Season (149-69), 3rd Season at Alabama (53-26)

3	Date/Time_	Jan. 11, 2022, 8:00 p.m. (CT)	Ser	ies History
5 1 3 1 0 3 5 5 3	Site/Venue _ TV PxP Analyst Radio PxP Analyst		at Auburn, Ala at Tuscaloosa, Neutral Site Last Meeting	

» Behind an 11-game win streak and dominating 3-0 start to SEC play, Auburn moved up five spots to No. 4 in both The Associated Press and ESPN Coaches Top 25 Poll on Monday. It was the Tigers' third appearance in the Top 5 in the last three seasons under Head Coach Bruce Pearl. They were previously ranked No. 5 on Jan. 6, 2020 and No. 4 on Jan. 13, 2020.

» The Tigers travel in-state for a heated-rivalry road game at No. 24-ranked Alabama on Tuesday in Tuscaloosa, Ala. State bragging rights will be on the line as two of the nation's top scoring offenses go to battle on the hardwood. It will be a high-scoring affair as Auburn ranks No. 23 nationally averaging 80.6 points per game, while Alabama is No. 15 (82.5 ppg).

» AU has won 11 in a row which is the longest stretch of wins since 2019-20 when the Tigers won 15-straight games to open the season. It is tied with Davidson as the third-longest active win streak in the country behind defending national champion Baylor (21) and USC (13).

• The Tigers are off to a 3-0 start to SEC play for the third time in the last five years under Head Coach Bruce Pearl next to the 2017-18 and 2019-20 seasons.

• Auburn has won all three of its SEC games by double digits including No. 16 LSU (+15), South Carolina (+15) and Florida (+12).

• The Tigers shot a season-high 53.6 percent from the field versus Florida. They had their second-best shooting performance at South Carolina (51.8%) on Jan. 4.

• In the last two games, Auburn's bench has outscored the opponents' bench, 75-20, showing the team's depth this season with multiple weapons in its scoring arsenal.

(RASED ON LAST GAME)

Pos.	No.	Name	Ht.	Wt.	Cl.	Hometown (Last School)	PPG	RPG	APG	Blk	Stl	FG%	FT%
G	0	K.D. Johnson	6-0	204	So.	Atlanta, Ga. (Georgia)	12.8	2.3	1.3	0.0	2.2	.404	.696
G	12	Zep Jasper	6-0	185	Sr.	Augusta, Ga. (College of Charleston)	5.6	1.0	3.0	0.1	0.7	.342	.773
G	35	Devan Cambridge	6-6	210	Jr.	Nashville, Tenn. (Hillcrest Prep [Ariz.])	7.3	3.3	0.8	0.3	0.8	.452	.733
F	10	Jabari Smith	6-10	220	Fr.	Fayetteville, Ga. (Sandy Creek HS)	15.5	6.4	2.1	0.9	1.5	.445	.818
F/C	13	Walker Kessler	7-1	255	So.	Newnan, Ga. (North Carolina)	9.9	7.7	0.9	4.3	0.9	.579	.625
G	1	Wendell Green Jr.	5-11	175	So.	Detroit, Mich. (Eastern Kentucky)	12.7	4.1	4.6	0.0	1.3	.414	.841
F	2	Jaylin Williams	6-8	230	Jr.	Nahunta, Ga. (Brantley County HS)	7.4	2.8	1.1	0.7	0.4	.524	.706
G	22	Allen Flanigan	6-6	220	Jr.	Little Rock, Ark. (Parkview Magnet HS)	7.0	4.3	1.0	0.0	1.3	.474	.250
F	5	Chris Moore	6-6	230	So.	West Memphis, Ark. (West Memphis HS)	2.9	2.1	0.3	0.3	0.5	.455	.667
G	24	Lior Berman	6-4	215	Jr.	Birmingham, Ala. (Mountain Brook HS)	2.9	1.0	0.4	0.1	0.4	.432	.000
С	44	Dylan Cardwell	6-11	256	So.	Augusta, Ga. (McEachern HS)	2.5	3.3	0.7	1.5	0.8	.667	.250

PROBABLE ALABAMA STARTERS (BASED ON LAST GAME)

Pos.	No.	Name	Ht.	Wt.	Cl.	Hometown (Last School)	PPG	RPG	APG	Blk	Stl	FG%	FT%
G	13	Jahvon Quinerly	6-1	175	Jr.	Hackensack, N.J. (Villanova)	15.5	3.4	4.3	0.1	0.9	.447	.680
G	5	Jaden Shackelford	6-3	200	Jr.	Hesperia, Calif. (Hesperia HS)	16.3	5.9	1.3	0.3	0.7	.413	.706
G	14	Keon Ellis	6-6	175	Sr.	Eustis, Fla. (Florida Southwestern State)	12.2	6.2	2.1	0.6	1.7	.461	.878
F	4	Juwan Gary	6-6	218	So.	Columbia, S.C. (West Charlotte HS)	9.6	5.0	0.4	0.5	1.0	.552	.667
C	10	Charles Bediako	7-0	225	Fr.	Brampton, Ontario (IMG Academy)	6.8	4.5	0.8	1.7	0.9	.646	.529
F	0	Noah Gurley	6-8	215	Gr.	Fayetteville, Ga. (Furman)	7.3	3.7	0.5	0.6	0.5	.500	.632
G	3	JD Davison	6-3	195	Fr.	Letohatchee, Ala. (Calhoun HS)	8.3	4.9	4.3	0.3	0.7	.500	.711
F	2	Darius Miles	6-6	185	So.	Washington, D.C. (Theodore Roosevelt HS)	6.6	3.1	0.9	0.8	0.7	.407	.667
F	22	Keon Ambrose-Hylton	6-8	215	So.	Toronto, Ontario (Andrews Osborne Academy)	1.1	0.9	0.4	0.1	0.1	.455	.333

TV/RADIO CHART

(probable starters in orange)

		(prot	Sable starters in orange)	
		K.D. JOHNSON	SO » G » 6-0 » 204 » Atlanta, Ga. » Georgia	Career-Highs Pts 27
	\mathbf{O}	GP-GS PPG RPG APG FG% FT% 2021-22 15-12 12.8 2.3 1.3 .404 .696	• Averaged 13.5 points, 2.8 rebounds, 1.9 steals and Ī.2 assists per game at UGA last season. • Scored a game-high 23 points against Florida on Jan. 8.	Reb 7 Ast 4
	V	Career 31-12 13.2 2.5 1.2 .413 .650	• Team's steals leader averaging 2.2 per game, 3rd in SEC (thru all games).	Stl 5 (2x) Min 37
		WENDELL GREEN JR.	SO » G » 5-11 » 175 » Detroit, Mich. » Eastern Kentucky • 2020-21 CollegeInsider.com Kyle Macy Freshman All-America Team, All-	<u>Career-Highs</u> Pts 30 Reb 10
		GP-GS PPG RPG APG FG% FT% 2021-22 15-3 12.7 4.1 4.6 .414 .841	ASUN First Team & ASUN All-Newcomer Team selection. • On a 7-game	Reb 10 Ast 15 Stl 6
	•	Career 44-28 14.7 3.6 4.9 .401 .788	double-digit scoring streak including 13 points and four assists vs. Florida.	Min 39 Career-Highs
23	2	JAYLIN WILLIAMS GP-GS PPG RPG BPG FG% FT%	JR » F » 6-8 » 230 » Nahunta, Ga. » Brantley County HS • Started all 27 games last year and was one of team's go-to options offensively.	Pts 24 Reb 11
	2	2021-22 14-0 7.4 2.8 0.7 .524 .706 Career 55-27 7.9 3.5 1.0 .521 .667	• Has reached double figures four times this season including a season-high 14 points vs. Florida off the bench. • Team's fifth-leading scorer (7.4 ppg).	Ast8 Blk5
		CHRIS MOORE	SO » F » 6-6 » 230 » West Memphis, Ark. » West Memphis HS	Min 37
2.5	F	GP-GS PPG RPG APG FG% FT%	• Recorded a career-high 16 points off the bench against ULM on Nov. 12.	Pts 16 Reb 6
	С	2021-22 14-0 2.9 2.1 0.3 .455 .667 Career 39-0 2.8 2.1 0.4 .519 .618	Turned in five points, six rebounds and career-best two blocks vs. Yale.Great finisher around the rim.	Ast2 (3x) Blk2
		JABARI SMITH	FR » F » 6-10 » 220 »Fayetteville, Ga. » Sandy Creek HS	Min 21 <u>Career-Highs</u> Pts 23
	10	GP-GS PPG RPG APG FG% FT%	• Selected to the John R. Wooden Award Midseason Top 25 List. • Projected NBA Lottery Pick. • Currently on a 12-game double-digit scoring streak with	Reb 10 (3x) Ast 4 (4x)
1	10	2021-22 15-15 15.5 6.4 2.1 .445 .818 Career 15-15 15.5 6.4 2.1 .445 .818	13 points including a big 3-pointer in the second half against Florida.	Blk 2 (2x) Min 39
		ZEP JASPER	SR » G » 6-0 » 185 » Augusta, Ga. » Col. of Charleston • 2020-21 All-CAA Second Team and CAA All-Defensive Team selection	Career-Highs Pts 38
<u> 1960</u>	12	GP-GS PPG RPG APG FG% FT% 2021-22 15-15 5.6 1.0 3.1 .342 .773	averaging 15.6 ppg. • Nicknamed the "Honey Badger" for his on-ball	$\begin{array}{cccc} \text{Reb} & _ & 7 (2x) \\ \text{Ast} & _ & 6 (3x) \\ \end{array}$
		Career 98-78 8.1 2.1 1.9 .407 .838	defense. • Ranks No. 7 nationally in assist-to-turnover ratio (3.54, 46-to-13).	Stl 5 Min 42
2-	10	WALKER KESSLER	SO » F/C » 7-1 » 255 » Newnan, Ga. » North Carolina • Auburn's first-ever USBWA & ESPN National Player of the Week honoree.	<u>Career-Highs</u> Pts 20 Reb 14
	13	GP-GS PPG RPG BPG FG% FT% 2021-22 15-15 9.9 7.7 4.3 579 .625 2011-22 15-15 9.9 7.7 4.3 579 .625	• Earned SEC Player of the Week honors for the first time of his career on	Ast3 Blk11
		Career 44-15 6.3 4.8 2.0 .579 .575 PRESTON COOK	Jan. 3. • Currently leads the SEC and ranks No. 2 nationally avg. 4.3 bpg. SR » G » 6-4 » 200 » Auburn, Ala. » Auburn HS	Min 31 Career-Highs
29	1 /	GP-GS PPG RPG BPG FG% FT%	• Local product, who appeared in 9 games off the bench last season.	Pts 4 Reb 2
	14	2021-22 9-0 1.3 0.2 0.0 .800 .500 Career 28-0 0.7 0.4 0.0 .471 .500	Earned a scholarship spot on this year's roster.Registered a career-high four points against UCF on Dec. 1.	Ast2 Stl1 (3x)
		ALLEN FLANIGAN	JR » G » 6-6 » 220 » Little Rock, Ark. » Parkview Magnet HS	Min 3 (2x) Career-Highs Pts 24
	つつ	GP-GS PPG RPG APG FG% FT%	• 2021-22 Preseason All-SEC First Team selection. • Returned to the lineup vs. Murray St. after missing first 11 games due to surgery to his right Achilles.	Reb 10 Ast 6 (2x)
	ZZ	$\begin{array}{c ccccccccccccccccccccccccccccccccccc$	• Has played in three games this season including 8 points and 3 rebs vs. UF.	Blk1 (9x) Min37
		"STRETCH" AKINGBOLA	JR » C » 6-10 » 245 » Ogun, Nigeria » McEachern HS • Selected to participate in the SEC Basketball Leadership Council in	Career-Highs Pts7
	23	GP-GS PPG RPG BPG FG% FT% 2021-22 5-0 0.4 1.0 0.6 .167 .000	September. • Averaged 1.9 points, 2.6 rebounds, 0.9 blocks per game last	Reb 8 Ast 2
	23	Career 45-0 1.2 1.7 0.7 .426 .348	season. • Registered his first points of the season versus Nebraska on Dec. 11.	Stl 2 (2x) Min 26 Career-Highs
	~ 4	LIOR BERMAN	JR » G » 6-4 » 215 » Birmingham, Ala. » Mountain Brook HS • Hit a key 3-pointer in a 74-70 come-from-behind road victory at SLU.	Pts 8 Reb 4
F	24	GP-GS PPG RPG APG FG% FT% 2021-22 14-0 2.9 1.0 0.4 .432 .000 Career 27-0 2.0 0.6 0.2 .400 .500	• Came off the bench and registered a career-high 8 points in 19 minutes of action versus Nebraska on Dec. 11.	Ast 1 (5x) Stl 1 (4x)
		Career 27-0 2.0 0.6 0.2 .400 .500 CHANDLER LEOPARD	RS-JR » G » 6-3 » 195 » Athens, Ala. » Athens HS	Min 19 Career-Highs
22	75	GP-GS PPG RPG APG FG% FT%	• Works hard defensively and is a great part of the scout team.	Pts 3 (2x) Reb 1 (2x)
	23	$\frac{2021\text{-}22}{Career} \begin{array}{ccccccccccccccccccccccccccccccccccc$	• Tallied a career-high tying 3 points versus ULM on Nov. 12.	Ast Stl Min 3
		CHASE MAASDORP	SR » G » 6-0 » 170 » Lakewood Ranch, Fla. » Out-of-Door Academy	Career-Highs Pts4
25	33	GP-GS PPG RPG APG FG% FT%	• Veteran member on the team.	Reb1 (3x) Ast1
-	55	2021-22 6-0 0.0 0.0 0.2 .000 .000 Career 19-0 0.3 0.2 0.1 .286 .200	 Has seen action in five games of the season vs. Morehead State, ULM, UCF, Yale and Nebraska. 	Blk Min4
		DEVAN CAMBRIDGE	JR » G » 6-6 » 210 » Nashville, Tenn. » Hillcrest Prep	Career-Highs Pts 26
	35	GP-GS PPG RPG BPG FG% FT% 2021-22 14-14 7.3 3.3 0.3 .452 .733	 Appeared in all 27 games last season and earned 19 starts. Returned to the lineup after missing LSU game due to medical reasons.	Reb 10 (2x) Ast 3 (2x)
		Career 72-33 6.6 3.0 0.4 .404 .543	• Team's most explosive dunker. • Has scored in double digits on 5 occasions.	Stl 3 (3x) Min 38
		DYLAN CARDWELL	SO » C » 6-11 » 256 » Augusta, Ga. » McEachern HS • Brought down a season-high seven rebounds versus Florida.	<u>Career-Highs</u> Pts 10 (2x) Reb 8
	44	GP-GS PPG RPG BPG FG% FT% 2021-22 15-0 2.5 3.3 1.5 .667 .250	Wants people to call him "RED" this year (which stands for Rebounding,	Ast3 Blk3 (2x)
- 100		Career 42-0 3.3 3.5 0.9 .693 .531	Energy and Defense).	Min 29

#WAREAGLE

2021-22 NUMERICAL ROSTER

No.	Name	Pos.	Ht.	Wt.	Cl.
0	K.D. Johnson	G	6-0	204	So.
1	Wendell Green Jr.	G	5-11	175	So.
2	Jaylin Williams	F	6-8	230	Jr.
5	Chris Moore	F	6-6	230	So.
10	Jabari Smith	F	6-10	220	Fr.
12	Zep Jasper	G	6-0	185	Sr.
13	Walker Kessler	F/C	7-1	255	So.
14	Preston Cook	G	6-4	200	Sr.
20	Carter Sobera	G	6-5	200	So.
21	Ty Cressman	F	6-7	237	Jr.
22	Allen Flanigan	G	6-6	220	Jr.
23	Babatunde Akingbola	С	6-10	245	Jr.
24	Lior Berman	G	6-4	215	Jr.
25	Chandler Leopard	G	6-3	195	RS-Jr.
31	Michael Whitmore	G	5-10	160	So.
33	Chase Maasdorp	G	6-0	170	Sr.
35	Devan Cambridge	G	6-6	210	Jr.
44	Dylan Cardwell	С	6-11	256	So.

Head Coach: Bruce Pearl (8th Season)

Assistant Coach: Ira Bowman (4th Season)

Assistant Coach: Wes Flanigan (4th Season)

Assistant Coach: Steven Pearl (8th Season)

Director of Operations/Chief of Staff: Chad Prewett (8th Season)

Recruiting Coordinator/Assistant to the Head Coach: Mike Burgomaster (6th Season)

Athletic Trainer: Clark Pearson (12th Season)

Strength & Conditioning Coach: Damon Davis (12th Season)

Director of Player Development: Marquis Daniels (3rd Season)

Video Coordinator: Ian Borders (4th Season)

2021-22 ALPHABETICAL ROSTER

No.	Name	Pos.	Ht.	Wt.	Cl.
23	Babatunde Akingbola	С	6-10	245	Jr.
24	Lior Berman	G	6-4	215	Jr.
35	Devan Cambridge	G	6-6	210	Jr.
44	Dylan Cardwell	С	6-11	256	So.
14	Preston Cook	G	6-4	200	Sr.
21	Ty Cressman	F	6-7	237	Jr.
22	Allen Flanigan	G	6-6	220	Jr.
1	Wendell Green Jr.	G	5-11	175	So.
12	Zep Jasper	G	6-0	185	Sr.
0	K.D. Johnson	G	6-0	204	So.
13	Walker Kessler	F/C	7-1	255	So.
25	Chandler Leopard	G	6-3	195	RS-Jr.
33	Chase Maasdorp	G	6-0	170	Sr.
5	Chris Moore	F	6-6	230	So.
20	Carter Sobera	G	6-5	200	So.
10	Jabari Smith	F	6-10	220	Fr.
31	Michael Whitmore	G	5-10	160	So.
2	Jaylin Williams	F	6-8	230	Jr.

ROSTER BY CLASS

Freshmen (1) - Jabari Smith

Sophomores (7) - Dylan Cardwell, Wendell Green Jr., K.D. Johnson, Walker Kessler, Chris Moore, Carter Sobera and Michael Whitmore

Juniors (7) - Babatunde Akingbola, Lior Berman, Devan Cambridge, Ty Cressman, Allen Flanigan, Chandler Leopard and Jaylin Williams

Seniors (3) - Preston Cook, Zep Jasper and Chase Maasdorp

Hometown (Last School) Ogun, Nigeria (McEachern HS [Ga.]) Birmingham, Ala. (Mountain Brook HS) Nashville, Tenn. (Hillcrest Prep [Ariz.]) Augusta, Ga. (McEachern HS) Auburn, Ala. (Auburn HS) Greensboro, N.C. (Bishop McGuinness HS) Little Rock, Ark. (Parkview Magnet HS) Detroit, Mich. (Eastern Kentucky) Augusta, Ga. (College of Charleston) Atlanta, Ga. (Georgia) Newnan, Ga. (North Carolina) Athens, Ala. (Athens HS) Lakewood Ranch, Fla. (The Out-of-Door Academy) West Memphis, Ark. (West Memphis HS) Birmingham, Ala. (Mountain Brook HS) Fayetteville, Ga. (Sandy Creek HS) College Park, Ga. (Lee University [Tenn.]) Nahunta, Ga. (Brantley County HS)

Hometown (Last School)

Athens, Ala. (Athens HS)

Detroit, Mich. (Eastern Kentucky) Nahunta, Ga. (Brantley County HS) West Memphis, Ark. (West Memphis HS) Fayetteville, Ga. (Sandy Creek HS) Augusta, Ga. (College of Charleston) Newnan, Ga. (North Carolina) Auburn, Ala. (Auburn HS)

Birmingham, Ala. (Mountain Brook HS) Greensboro, N.C. (Bishop McGuinness HS) Little Rock, Ark. (Parkview Magnet HS) Ogun, Nigeria (McEachern HS [Ga.]) Birmingham, Ala. (Mountain Brook HS)

College Park, Ga. (Lee University [Tenn.]) Lakewood Ranch, Fla. (The Out-of-Door Academy) Nashville, Tenn. (Hillcrest Prep [Ariz.]) Augusta, Ga. (McEachern HS)

Atlanta, Ga. (Georgia)

PRONUNCIATION GUIDE

BABATUNDE AKINGBOLA

bah-bah-TOON-day AH-king-boh-luh LIOR Berman LEE-oar DEVAN Cambridge DEV-in WENDELL Green Jr. WHEN-dull JAYLIN Williams JAY-lynn

QUICK FACTS

UNIVERSITY INFORMATION

Location	Auburn, Ala.
Founded	1856
Enrollment	30,737
Nickname	Tigers
Colors	Burnt Orange and Navy Blue
Conference	Southeastern (SEC)

ADMINISTRATION

President	Dr. Jay Gogue
Director of Athletics	Allen Greene
Athletics Phone	855-282-2010

BASKETBALL STAFF INFORMATION

Head Coach	Bruce Pearl
Alma Mater	Boston College '82
Career Record	
Seasons	
Record at Auburn	
Seasons	8
Assistant Coach	Ira Bowman
Alma Mater	Penn '96
Assistant Coach	
Alma Mater	
Record at Auburn	
Assistant Coach	Steven Pearl
Alma Mater	
Record at Auburn	1-0 (1.000)
Director of Operations / Chief of	Staff_ Chad Prewett
Alma Mater	Troy State '94
Recruiting Coordinator	_ Mike Burgomaster
Alma Mater	
Athletic Trainer	Clark Pearson
Alma Mater	Kentucky '96
Strength & Conditioning Coach	Damon Davis
Alma Mater	
Director of Player Development	Marquis Daniels
Alma Mater	Auburn '03
Video Coordinator	Ian Borders
Alma Mater	

PROGRAM INFORMATION

First Year of Basketball	1905-06
All-Time Record	_ 1419-1227-1 (.536)
All-Time SEC Record	632-759 (.454)
SEC Championships	3 (1960, 1999, 2018)
SEC Tournament Titles	2 (1985, 2019)
NCAA Tournament Appearance	s 10
NCAA Tournament Record	17-10
All-Americans	13
All-SEC Selections	93

TEAM INFORMATION

2020-21 Record	13-14
SEC Record / Finish	7-11 / 2nd
Home / Away / Neutral	8-5 / 3-8 / 2-1
Associated Press Final Ranking	N/A
USA Today Final Ranking	N/A
Letterwinners Returning / Lost	12/6
Starters Returning / Lost	3/2
Newcomers	6

ATHLETICS COMMUNICATIONS

Associate AD_____ Kirk Sampson Director of Communications (MBB Contact)

	Marlene Navor
Cell	334-750-2381
E-Mail	mnavor@auburn.edu

SOCIAL MEDIA

@AuburnMBB

#WarEagle

BRUCE PEARL

Head Coach 8th year at Auburn • 150-93 27th year overall • 612-238



• 7 National Coach of the Year Awards, 2006 Basketball Times, CBSsportsline, Sporting News National Coach of the Year

• 2006 & 2008 AP SEC Coach of the Year, 2008 SEC Co-Coach of the Year

• 2008 Rupp Cup Co-winner

• Has advanced to postseason play in 20 of 26 years as a head coach. In 2019-20, had a second-place finish in the SEC with a 25-6 record, including 12-6 in league play, that would be 21 of 25 years in the postseason not been canceled due to COVID

• Set single-season wins records at four different schools (29 at Southern Indiana in 1995; 26 at Wisconsin-Milwaukee in 2005; 31 at Tennessee in 2008; 30 at Auburn in 2019)

• Pearl has achieved a top-5 national ranking at Southern Indiana, Tennessee and Auburn. He has been in the top five in 10 seasons (1994-2001 at Southern Indiana, 2007-08 at Tennessee, 2019-20 at Auburn)

• Bruce Pearl's teams have led their conference in scoring 17 of the 26 years that he has been a head coach. His squads were the SEC's scoring champion in four of his six seasons at Tennessee, averaging 77.4 ppg while allowing 70.5 ppg

• One of 12 coaches to lead three different DI programs to the Sweet 16, joining Rick Barnes, Gene Bartow, John Calipari, Lon Kruger, Frank McGuire, Ralph Miller, Rick Pitino, Bill Self, Tubby Smith, Eddie Sutton and Bruce Weber. Including his stint at DII Southern Indiana, Pearl is one of only three coaches to take four programs (with three at the DI level) to the Sweet 16, joining Lon Kruger and Eddie Sutton

• With the win over Kentucky that sent Auburn to its first Final Four in program history, Pearl notched his 100th win as head coach of the Tigers. He is the first coach in Auburn history to have 100 wins in his first five seasons

• Bruce Pearl is the 11th coach in SEC history to win four conference crowns (overall or division) in a 10-year span. He is on the same list as Adolph Rupp (UK), Babe McCarthy (MSU), Billy Donovan (UF), Dale Brown (LSU), Joe Hall (UK), John Calipari (UK), Nolan Richardson (ARK), Rick Pitino (UK), Rick Stansbury (MSU) and Tubby Smith (UK)

• Auburn sold out of season tickets for the seventh consecutive year in 2021-22 (excluding COVID restricted seating season of 2020-21), all under Pearl, to continue the school record streak. Prior to Pearl, the only other time the Tigers sold out of season tickets came was 1999-2000

• In 26 full years as a head coach, Bruce Pearl's teams have finished either first or second in conference play 17 times

• At the Division I level, Pearl's teams have topped the 100-point mark 22 times, including a high of 124 in 2009 as well as 121 in the 2007 NCAA Tournament. In his second year as a coach at Southern Indiana the team averaged 101.7 ppg

• In the past five seasons, Auburn has the best non-conference record in the SEC during the regular season at 53-7 (.883), while scheduling regular NCAA Tournament teams in Arizona, Davidson, Dayton, Duke, Iowa State, Middle Tennessee, Murray State, Oklahoma, Texas Tech, UConn and Xavier

• His teams have been just as successful off the court as Auburn has had 32 graduates in six years – the most in the SEC. In 2018, Auburn received an Academic Progress Rate Public Recognition Award marking the first time the Tigers have been honored since the award began tracking data in 2004. The NCAA annually honors teams earning multiyear Academic Progress Rates in the top 10 percent of all squads in each sport

	HEAD COA	CHING RE	CORD
Year	School	Record	Postseason
1992-93	Southern Indiana	22-7	NCAA Region 3rd Place
1993-94	Southern Indiana	28-4	NCAA Runner-Up
1994-95	Southern Indiana	29-4	NCAA Champions
1995-96	Southern Indiana	25-4	NCAA Sweet 16
1996-97	Southern Indiana	23-5	NCAA First Round
1997-98	Southern Indiana	27-6	NCAA Sweet 16
1998-99	Southern Indiana	26-6	NCAA Sweet 16
1999-00	Southern Indiana	25-6	NCAA Sweet 16
2000-01	Southern Indiana	26-4	NCAA First Round
	Total	231-46	
2001-02	Milwaukee	16-13	-
2002-03	Milwaukee	24-8	NCAA First Round
2003-04	Milwaukee	20-11	NIT First Round
2004-05	Milwaukee	26-6	NCAA Sweet 16
	Total	86-38	
2005-06	Tennessee	22-8	NCAA Second Round
2006-07	Tennessee	24-11	NCAA Sweet 16
2007-08	Tennessee	31-5	NCAA Sweet 16
2008-09	Tennessee	21-13	NCAA First Round
2009-10	Tennessee	28-9	NCAA Elite Eight
2010-11	Tennessee	19-15	-
	Total	145-61	
2014-15	Auburn	15-20	-
2015-16	Auburn	11-20	-
2016-17	Auburn	18-14	-
2017-18	Auburn	26-8	NCAA Second Round
2018-19	Auburn	30-10	NCAA Final Four
2019-20	Auburn	25-6	(Canceled)
2020-21	Auburn	13-14	
2021-22	Auburn	11-1	(Suspended 2 Games)
	Total	150-93	
	Career	612-238	

• Auburn recently secured its fourth perfect APR score of 1,000 in mid-May, something that has never been accomplished in program history

• In the past five years, Auburn men's basketball has averaged an APR of 995 (out of 1,000). In the previous four seasons before Pearl and his staff arrived, Auburn's APR average score was 940

• Pearl started AUTLIVE at Auburn in 2015-16 to benefit cancer patients in the fight to beat cancer. AUTLIVE raises the awareness of cancer prevention and detection while t-shirt sales and donations raise money to benefit cancer patients. He initiated the OUTLIVE program in 2009 at Tennessee in recognition of former Vol Chris Lofton, who beat testicular cancer through early diagnosis and treatment and went on to play the entire 2007-08 season while recovering from his battle with the disease

• On Dec. 19, 2019, Children's Harbor in Birmingham, Ala. dedicated their on-site basketball court in honor of the charitible work done by Coach Pearl and the Pearl family over the last six years.

• Bruce Pearl has raised over \$1.2 million in only six golf tournaments at Auburn. Pearl and his wife, Brandy, have remarkably raised \$770,000 in the last three years benefitting Children's Harbor in Birmingham through the Bruce Pearl Fore the Children Golf Classic. The mission of Children's Harbor is to help children with serious illness and their families

• The Bruce Pearl Family Foundation in conjunction with L5 Foundation, an organization dedicated to addressing the essential and basic needs of cancer patients, donated \$20,000 to five charities in a ceremony in Knoxville in August 2015

• The Pearl family announced on Feb. 27, 2007, a \$100,000 donation to endow a scholarship in the name of former Tennessee player Dane Bradshaw. The Dane Bradshaw Athletic Scholarship Endowment is awarded to the male or female student-athlete at UT who best epitomizes the characteristics of the 2006-07 senior captain

TOP PERFORMANCES UNDER PEARL AT AUBURN

MOST POINTS TEAM

- 119, vs. Northwestern State (Nov. 27, 2015) 1. 119, vs. Winthrop (Nov. 24, 2017)
- 117, vs. Coastal Carolina (Dec. 15, 2016) 3.
- 116, vs. CSUN (Nov. 15, 2019) 4.
- 109, at South Carolina (Jan. 23, 2021) 5.
- 109, vs. UConn (Nov. 24, 2021)

MOST POINTS INDIVIDUAL

- 34, Bryce Brown vs. Dayton (Dec. 8, 2018) 1.
- 2. 33, Samir Doughty vs. CSUN (Nov. 15, 2019)
- 32, Samir Doughty at Tennessee (Mar. 7, 2020) 3.
- 31, Bryce Brown vs. Norfolk State (Nov. 10, 2017) 4. 31, Mustapha Heron vs. Winthrop (Nov. 24, 2017) 31, Jared Harper at UAB (Dec. 15, 2018)

MOST REBOUNDS TEAM

- 66, vs. Mississippi College (Nov. 14, 2018) 1.
- 2. 60, vs. Alabama (Feb. 12, 2020)
- 56, vs. Saint Joseph's (Nov. 26, 2020) 3.
- 52, vs. Gardner-Webb (Dec. 6, 2017) 4.
- 52, vs. CSUN (Nov. 15, 2019)

MOST REBOUNDS INDIVIDUAL

- 19, Cinmeon Bowers at Middle Tennessee (Dec. 12, 2015) 1.
- 2. 18, Cinmeon Bowers vs. Alabama (Jan. 19, 2016)
- 18, Cinmeon Bowers vs. Ole Miss (Feb. 20, 2016) 4.
 - 17, Cinmeon Bowers vs. Milwaukee (Nov. 14, 2014)
 - 17, Cinmeon Bowers vs. Winthrop (Dec. 17, 2014)
 - 17, Cinmeon Bowers vs. Mississippi State (Jan. 21, 2015)
 - 17, Horace Spencer vs. Mississippi College (Nov. 14, 2018)
 - 17, Austin Wiley vs. Alabama (Feb. 12, 2020)

MOST 3-POINTERS TEAM

- 22, vs. South Alabama (Dec. 4, 2020) 1.
- 21, vs. Coastal Carolina (Dec. 15, 2016) 2.
- 18, vs. South Alabama (Nov. 6, 2018) 3. 18, vs. LSU (Feb. 8, 2020)
- 5. 17, vs. Northwestern State (Nov. 27, 2015) 17, vs. Vanderbilt (Feb. 3, 2018) 17, vs. Arkansas (Feb. 20, 2019) 17, vs. North Carolina (Mar. 29, 2019) 17, vs. CSUN (Nov. 15, 2019)

MOST 3-POINTERS INDIVIDUAL

- 9, Bryce Brown at Arkansas (Feb. 17, 2016) 1.
- 8, Kareem Canty at Middle Tennessee (Dec. 12, 2015) 2. 8, Bryce Brown vs. South Carolina (Mar. 3, 2018) 8, Samir Doughty at Tennessee (Mar. 7, 2020)
 - 7, KT Harrell vs. Coastal Carolina (Dec. 5, 2014)
 - 7, Bryce Brown at Ole Miss (Jan. 9, 2019)
 - 7, Bryce Brown vs. Kansas (Mar. 23, 2019)
 - 7, Justin Powell vs. South Alabama (Dec. 4, 2020)

MOST FT MADE TEAM

5.

- 36, vs. Missouri (Jan. 26, 2021) 1.
- 2. 33, vs. UConn (Nov. 24, 2021)
- 33, vs. Kentucky (Feb. 1, 2020)
- 4. 31, vs. Arkansas (Feb. 10, 2015)
- 31, at Arkansas Feb. 27, 2018)

MOST FT MADE INDIVIDUAL

- 18, Sharife Cooper vs. Missouri (Jan. 26, 2021)
- 15, KT Harrell vs. Georgia (Mar. 3, 2015) 2.
- 15, Jared Harper at UAB (Dec. 15, 2018)
- 4. 14, Jared Harper vs. Ole Miss (Jan. 7, 2017) 14, Samir Doughty vs. Kentucky (Feb. 1, 2020)
- 12, Desean Murray vs. Ole Miss (Jan. 9, 2018) 6.
- 12, Jared Harper vs. South Carolina (Mar. 15, 2019) 12, Jabari Smith vs. UConn (Nov. 24, 2001)

MOST FT ATTEMPTED TEAM

- 46, at Missouri (Feb. 15, 2020) 44, vs. Kentucky (Feb. 1, 2020) 1.
- 2.
- 44, vs. Missouri (Jan. 26, 2021)
- 4. 43, vs. Saint Joseph's (Nov. 26, 2020)

5. 42, vs. Eastern Kentucky (Nov. 17, 2016) 42, vs. Alabama (Jan. 21, 2017)

MOST FT ATTEMPTED INDIVIDUAL

- 1. 21, Sharife Cooper vs. Missouri (Jan. 26, 2021)
- 18, Cinmeon Bowers vs. Missouri (Jan. 10, 2015) 18, KT Harrell vs. LSU (Mar. 13, 2015) 2.
- 18, Austin Wiley vs. Alabama (Jan. 21, 2017)
- 5. 17, Jared Harper vs. Ole Miss (Jan. 7, 2017)
- 6. 16, Cinmeon Bowers vs. LSU (Feb. 2, 2016)
- 16, Jared Harper at UAB (Dec. 15, 2018) 16, K.D. Johnson vs. UConn (Nov. 24, 2021)

MOST ASSISTS TEAM

- 27, vs. CSUN (Nov. 15, 2019) 1.
- 26, vs. Nebraska (Dec. 11, 2021) 2.
- 3. 25, vs. Saint Peter's (Nov. 28, 2018) 4.
- 24, vs. South Alabama (Nov. 6, 2018) 24, vs. South Alabama (Dec. 4, 2020)

MOST ASSISTS INDIVIDUAL

- 16, J'Von McCormick vs. CSUN (Nov. 15, 2019) 1.
- 2. 14, Jared Harper vs. Vanderbilt (Feb. 3, 2018)
- 3. 13, Jared Harper vs. South Alabama (Nov. 6, 2018)
- 13, Jared Harper vs. North Carolina (Mar. 29, 2019) 4.
- 5. 10, Kareem Canty vs. Northwestern State (Nov. 27, 2015) 10, Jared Harper vs. Gardner-Webb (Dec. 6, 2017) 10, Jared Harper vs. Murray State (Dec. 22, 2018) 10, Jared Harper vs. North Florida (Dec. 29, 2018) 10, J'Von McCormick vs. Texas A&M (Mar. 4, 2020)

MOST STEALS TEAM

- 20, vs. North Florida (Dec. 29, 2018) 1.
- 2. 18, vs. Tennessee (Feb. 22, 2020)
- 3. 16, vs. Saint Peter's (Nov. 28, 2018)
- 16, vs. Nebraska (Dec. 11, 2021)
- 14, vs. Georgia (Jan. 20, 2018) 5.
 - 14, vs. Alabama (Feb. 21, 2018)
 - 14, vs. Mississippi College (Nov. 14, 2018)
 - 14, vs. Florida (Mar. 16, 2019) 14, vs. Tennessee (Mar. 17, 2019)
 - 14, vs. New Mexico (Nov. 25, 2019)

MOST STEALS INDIVIDUAL

- 5, K.C. Ross-Miller vs. Oregon State (Nov. 26, 2014) 1.
 - 5, K.C. Ross-Miller vs. Middle Tennessee (Dec. 29, 2014) 5, Antoine Mason at LSU (Feb. 5, 2015)
 - 5, Malik Dunbar vs. UNC Asheville (Dec. 4, 2018)
 - 5, Chuma Okeke vs. Murray State (Dec. 22, 2018)
 - 5, Chuma Okeke vs. North Florida (Dec. 29, 2018)
 - 5, J'Von McCormick vs. Tennessee (Feb. 22, 2020)
 - 5, K.D. Johnson vs. UConn (Nov. 24, 2021)
 - 5, K.D. Johnson vs. Syracuse (Nov. 26, 2021)
 - 5, Walker Kessler vs. Nebraska (Dec. 11, 2021)
 - 5, Zep Jasper vs. Nebraska (Dec. 11, 2021)

14, vs. Missouri (Jan. 26, 2021)

12, at Missouri (Jan. 10, 2017)

12, vs. UNC Asheville (Dec. 4, 2018)

11, Walker Kessler vs. LSU (Dec. 29, 2021)

6, Walker Kessler vs. UCF (Dec. 1, 2021 6, Walker Kessler at Saint Louis (Dec. 18, 2021)

7, Horace Spencer at Arkansas (Feb. 17, 2016)

7, Walker Kessler vs. Murray State (Dec. 22, 2021)

6, Horace Spencer vs. Oklahoma State (Jan. 30, 2016)

6, Horace Spencer vs. Boston College (Dec. 12, 2016) 6, Anfernee McLemore vs. Gardner-Webb (Dec. 6, 2017)

6, Anfernee McLemore at Missouri (Jan. 24, 2018)

6, Anfernee McLemore vs. Lehigh (Dec. 21, 2019)

14, vs. Yale (Dec. 4, 2021) 14, vs. LSU (Dec. 29, 2021)

MOST BLOCKS INDIVIDUAL

MOST BLOCKS TEAM 14, at Georgia (Jan. 13, 2021)

1.

5.

1.

2.

4.

SCOUTING ALABAMA

» Junior guard Jaden Shackelford is one of the top 3-point shooters in the country averaging 3.27 per game (1st in the SEC and 21st in the nation).

• Through Jan. 9 games, Alabama boasts the No. 1 toughest schedule in the country, while LSU is No. 11 and Auburn is No. 14. The Crimson Tide have quality non-conference wins over Gonzaga, Houston and Miami (Fla.).

• In their four losses this season to Iona, Memphis, Davidson and Missouri, the Tide have given up 83.8 points per game. Their scoring defense season average is 74.0 points per game.

A LOOK IN THE SERIES

» Alabama has been a tough place to play throughout the 164-game, in-state rivalry series. The Tigers have only won 10 times on the road in Tuscaloosa and twice in the Bruce Pearl Era in 2017 and 2019.

» The Crimson Tide hold a commanding 99-65 lead in the all-time series with Auburn. They are winners of the last two meetings between the two schools including a 70-58 victory on March 2, 2021 in Tuscaloosa.


WELCOME TO THE JUNGLE

» For the eighth-straight home game this season and 48th time in Auburn Arena (2010-Present) history, The Tigers had a capacity crowd (9,121) against Florida on Jan. 8. A ticket to an Auburn Men's Basketball game is the toughest in town. Stubhub is Auburn Athletics' official secondary ticket market for fans looking to attend the game.

» Auburn is a perfect 8-0 on its home court this season. The Tigers are one of 100 NCAA Division I schools, who remain undefeated at home. They will play three of their next five games in the friendly confines of Auburn Arena.

PLAYER TO WATCH: JAYLIN WILLIAMS

Junior forward Jaylin Williams came off the bench and recorded a season-high 14 points as the Tigers won their third-straight SEC game on Jan. 8. He was one of four players in double figures against Florida. Williams was Auburn's leading scorer at the half along with teammate K.D. Johnson. He shot 5-of-6 from the field and a perfect 3-for-3 from the free throw line. Williams also grabbed three rebounds and made two of the team's nine blocks in 21 minutes of action versus the Gators. He is currently the team's fifth-leading scorer averaging 7.9 points per game.



AUBURN'S CONSISTENT RISE TO THE TOP 10

» Auburn has been ranked in the Top 10 in four of the last five years under Head Coach Bruce Pearl. The Tigers were previously ranked in the Top 10 seven times during the 1958-59 (2nd), 1960-61 (9th), 1962-63 (9th), 1985-86 (10th), 1986-87 (5th), 1998-99 (2nd) and 1999-00 (2nd) campaigns.

» Below are the highest national rankings achieved by the program in the Pearl Era.

2017-18: 8th 2018-19: 7th 2019-20: 4th 2021-22: 4th

BLOCK PARTY

» AU made a season-high tying 14 blocked shots versus LSU behind a career best 11 from Kessler. It tied as the most in the Bruce Pearl Era next to 14 at Georgia and versus Missouri during the 2020-21 season and against Yale this season.

» It was three off from the school single-game record (17 vs. Nicholls State in 2011 – SEC record is 18).

» One of the top shot blockers in the country, Walker Kessler has now tallied 64 stops this season. The school single-season record is 126 (51% of that record through 15 games).

Single Season Blocked Shots

1. Kyle Davis (2002-03)	126
2. Kyle Davis (2000-01)	84
3. Kyle Davis (2001-02)	78
4. Mamadou N'diaye (1998-99)	77
5. Mamadou N'diaye (1997-98)	73
5. Anfernee McLemore (2017-18)	73
7. Kyle Davis (2003-04)	72
8. Kenny Gabriel (2011-12)	71
9. Mamadou N'diaye (1999-00)	66
10. Horace Spencer (2015-16)	65
11. Asauhn Dixon-Tatum (2013-14)	64
11. Walker Kessler (2021-22)	64

TALE OF THE TAPE



Scoring Offense	_ 80.6	82.5
Scoring Defense		74.0
Scoring Margin		+8.5
Field Goal Pct		.465
Field Goal Pct. Def		.429
3-pt. FG Per Game	9.1	9.6
3-pt. FG Pct	353	.327
3-pt. FG Pct. Def		.304
Free Throw Pct.		.687
Free Throws Made		12.9
Rebounds	_ 39.5	40.3
Rebound Margin	_ +3.7	+4.5
Assists	_ 15.4	15.0
Assist/Turnover Ratio	1.3	1.1
Turnover Margin	_ +4.5	-0.4
Steals		7.1
Blocks		5.0

SERIES HISTORY

Date	H/A/N	Result
Jan. 30, 2014	H	W, 74-55
Mar. 1, 2014	A	L, 57-73
Jan. 24, 2015	A	L, 55-57
Feb. 17, 2015	H	L, 68-79
Jan. 19, 2016	Н	W, 83-77
Feb. 27, 2016	A	L, 57-65
Jan. 21, 2017	H	W, 84-64
Feb. 4, 2017	A	W, 82-77
Jan. 17, 2018	A	L, 71-76
Feb. 21, 2018	Н	W, 90-71
Mar. 9, 2018	N	L, 63-81
Feb. 2, 2019	Η	W, 84-63
Mar. 5, 2019	A	W, 66-60
Jan. 15, 2020	A	L, 64-83
Feb. 12, 2020	H	W, 95-91 (OT)
Jan. 9, 2021	H	L, 90-94
Mar. 2, 2021	A	L, 58-70

STRENGTH IN NUMBERS

» With an 10-player rotation, the Auburn bench has outscored its opponents' bench, 451-264, this season including 40-11 at South Carolina on Jan. 4 to ring in the New Year.

» The Tiger reserves have accounted for 37 percent of the team's scoring output behind sixth man Wendell Green Jr. (12.7 ppg), Jaylin Williams (7.4 ppg), Chris Moore (2.9 ppg), Lior Berman (2.9 ppg) and Dylan Cardwell (2.5 ppg).

CLEANING THE GLASS

» Auburn grabbed a season-high 50 rebounds including 16 on the offensive end against North Alabama on Dec. 14. It was the second-most offensive boards in a single game this season behind 17 at USF on Nov. 19.

» The Tigers are averaging 11.87 offensive rebounds per game which ranks in the Top 75 in NCAA Division I. Walker Kessler (30) and Dylan Cardwell (26) lead the team in that category.

AUBURN MEN'S BASKETBALL

FATHER-SON COACHING DUOS

» The Pearls are one of eight father-son duos coaching in college basketball this season.

Auburn - Bruce & Steve Pearl

Bellarmine – Scott & Doug Davenport CSU Bakersfield – Rod & Brandon Barnes CSUN – Trent & Terry Johnson Davidson – Bob & Matt McKillop Detroit Mercy – Mike Davis & Mike Davis Jr. High Point – Tubby & G.G. Smith Houston – Kelvin & Kellen Sampson

A PEARL FOR A PEARL

» A rarity, the North Alabama game was the fourth known time a son took over the head coaching reins for his father during the same season in the NCAA Division I coaching ranks:

UNLV – Charlie & Jay Spoonhour (2003-04 Season – 10 Games) Oklahoma State – Eddie & Sean Sutton (2005-06 Season – 9 Games) Texas Tech – Bob & Pat Knight (2007-08 Season – 11 Games) Auburn – Bruce & Steven Pearl (2021-22 Season – One Game)

ON TO THE LEAGUE

» Auburn lost four of its top six scorers from last season including a pair of NBA Draft picks in guard Sharife Cooper (20.2 ppg, 8.0 apg) and forward JT Thor (9.4 ppg, 5.0 rpg). Thor was a first round pick of the Charlotte Hornets, while Cooper was a second rounder to the Atlanta Hawks.

TRACKING THE TIGERS

» Auburn has the best overall record in the SEC since 2017 (108-39).

» From 2017-20, Auburn was one of four major programs to win at least 25 programs each year joining Duke, Kansas and Kentucky.

» Made its first NCAA Final Four appearance in 2019.

» Auburn has graduated 32 players in the last five years, the most of any SEC program.

» Auburn's 4 NBA Draft picks in last three years is tied for seventh most nationally and third in the Southeastern Conference.

» The four draft picks in last three years are the most for Auburn in the modern draft era (Chuma Okeke, Isaac Okoro, JT Thor, Sharife Cooper).

» Auburn one of two programs in the country to beat Kentucky in each of the last four years.

» Bruce Pearl is second among active SEC coaches in winning percentage as a head coach (.720).

39 IN A ROW

» Auburn has won 39 consecutive nonconference games at Auburn Arena. It's last non-conference home loss was Jan. 20, 2016 vs. Oklahoma State (63-74). Bruce Pearl is 49-3 at Auburn in non-conference home games.

TOP OF THE PACK

» In the last five seasons, no team in the SEC has won more than Auburn as the Tigers are one of just four programs to amass 100+ wins. Listed below are the records of all 14 SEC teams from the 2017-18 season until now.

Team	'17-18	'18-19	'19-20	'20-21	' 21-22	Total
Auburn	26-8	30-10	25-6	13-14	14-1	108-39
Tennessee	26-9	31-6	17-14	18-9	10-4	102-42
Kentucky	26-11	30-7	25-6	9-16	12-3	102-43
LSU	18-15	28-7	21-10	19-10	14-1	100-43
Arkansas	23-12	18-16	20-12	25-7	10-5	97-52
Miss. State	25-12	23-11	20-11	18-15	10-4	96-53
Alabama	20-16	18-16	16-15	26-7	11-4	91-58
Florida	21-13	20-16	19-12	15-10	9-5	84-56
Texas A&M	22-13	14-18	16-14	8-10	13-2	73-57
Missouri	20-13	15-17	15-16	16-10	7-7	73-63
Ole Miss	12-20	20-13	15-17	16-12	9-5	72-67
S. Carolina	17-16	16-16	18-13	6-15	10-4	67-64
Georgia	18-15	11-21	16-16	14-12	5-10	64-74
Vanderbilt	12-20	9-23	11-21	9-16	9-5	50-85

NON-CONFERENCE SUCCESS

» The Tigers have the best winning percentage (.876) among SEC schools in the last six years in non-conference games and are second in total non-SEC wins during that time with 64.

Team	'16-17	' 17-18	'18-19	'19-20	'20-21	' 21-22	Total (Pct.)
Auburn	11-2	12-1	11-2	13-0	6-3	11-1	64-9 (.876)
Arkansas	11-2	11-2	9-4	12-1	12-3	10-2	65-14 (.823)
Miss. State	9-3	12-1	12-1	9-4	10-5	9-3	61-17 (.782)
Tennessee	8-5	10-2	12-1	8-5	8-2	9-2	55-17 (.764)
LSU	8-4	9-3	10-3	9-4	8-4	12-0	56-18 (.757)
Kentucky	10-3	11-2	11-2	10-3	1-7	10-2	53-19 (.736)
Texas A&N	1 8-4	11-2	7-5	6-6	6-2	11-2	49-21 (.700)
Georgia	9-4	9-3	9-4	10-3	7-1	5-8	50-23 (.685)
Florida	10-3	9-4	8-5	8-5	6-3	9-3	50-23 (.685)
Alabama	7-5	9-4	9-4	8-5	10-5	9-3	53-25 (.679)
Ole Miss	9-4	7-6	10-3	9-4	6-4	8-4	49-25 (.662)
Missouri	5-7	10-3	9-3	8-5	8-2	6-6	46-26 (.639)
S. Carolina	10-3	9-4	5-8	8-5	2-3	9-3	43-26 (.623)
Vanderbilt	7-6	6-7	9-4	8-5	6-3	8-4	44-29 (.603)

CLASS OF THE SEC: MOST GRADUATES SINCE 2014

When it comes to graduating players, nobody in the SEC has done it better than Head Coach Bruce Pearl and Auburn. Since 2014, the Tigers have had 32 student-athletes walk across the graduation stage and earn their degrees, which is the highest number in the SEC. Pictured below is recent graduate Anfernee McLemore, who earned two degrees in his four seasons with the Tigers.



PEARL RISING IN SEC RECORD BOOK

» Through his tenures as head coach at two SEC schools - Auburn and Tennessee - Bruce Pearl is among the Top 15 coaches in conference history in terms of wins at SEC schools only and SEC regular season wins. Below is where he stands in the SEC coaching ranks all-time:

By Victories (SEC Schools Only)

	-/	,,	
8.	Tubby Smith	UGA/UK	308
9.	Joe B. Hall	UK	297
	Hugh Durham	UGA	297
11.	Bruce Pearl	AU/UT	295
12.	Rick Stansbury	MSU	293
13.	Ray Mears	UT	278
	Roy Skinner		278
15.	Wimp Sanderson	UA	265

John Mauer _____UK/UT/UF ____265

SEC Regular Season Games

12.	Kevin Stallings	VU	138
13.	Wimp Sanderson	UA	132
14.	Bruce Pearl	AU/UT	127
15.	Norm Sloan	UF	126
16.	Joel Eaves	AU	124
17.	Rick Stansbury	MS	122

AUBURN AS A RANKED TEAM

» Auburn enters 2021-22 ranked No. 22 in the preseason Associated Press Top 25 poll, marking the seventh time in school history it has appeared in the preseason poll. It is the third time in the Pearl Era, all in the last four years, that the Tigers have been ranked to begin the season.

» Under Bruce Pearl, the Tigers are 72-21 when ranked, including a 14-1 mark in 2021-22.

AUBURN VS. TOP-25 OPPONENTS

» Auburn is 73-218 against teams from the AP Top 25 all-time. Three years ago, the Tigers set a program record by defeating six top-25 teams, including five in a row from the SEC Tournament title to a trip to the Final Four.

BEST 5 YEAR RUN IN SCHOOL HISTORY

» Auburn won 112 games between 2016-17 and 2020-21, which is the best five-year win total in school history. The Tigers entered the 2021-22 season with 94 wins over the last four years, needing 19 wins this season to set the new mark.

Best 5-year win total in AU history

1. 112	2016-17 to 2020-21 (Pearl)
2. 110	2015-16 to 2019-20 (Pearl)
3. 105	1998-99 to 2002-03 (Ellis)
4. 104	1995-96 to 1999-00 (Ellis)
5. 103	1996-97 to 2000-01 (Ellis)
108	2017-18 to current

8 2017-18 to current (B. Pearl, Flanigan, S. Pearl)

FLANIGAN RETURNS TO LINEUP

#WAREAGLE

» Auburn junior guard Allen Flanigan, the SEC's fourth leading returning scorer, had a successful procedure in early September to repair his right Achilles after suffering a non-basketball related trauma. He made a return to the lineup versus Murray State on Dec. 22 and started against No. 16 LSU on Dec. 29.

» He and his father, Wes, an alum and assistant coach for the Tigers, are one of 24 known father-son coach-player combos currently in NCAA Division I. The list also includes Dan and Andrew Hurley (UConn), Mike and Antoine Davis (Detroit Mercy), Penny and Jayden Hardaway (Memphis), Juwan and Jace Howard (Michigan), Tom and Steven Izzo (Michigan State) and Frank and Brandon Martin (South Carolina) to name a few notable father-sons.

PRESEASON HONORS AND WATCH LIST

» A pair of Tigers appear on some of the nation's top watch lists. Freshman Jabari Smith is a member of the John Wooden Preseason Top 50 Watch List which identifies 50 players for national player of the year and all-America honors. Smith also is on the Karl Malone Award Watch List which is presented each year to the country's top power forward. Sophomore center Walker Kessler is on the Kareem Abdul-Jabbar Award Watch List, given annually to the nation's top center.

» Allen Flanigan was named to the Coaches' Preseason All-SEC first team while Jabari Smith was named to the second team. Smith, the highest rated player ever signed at Auburn, was the only freshman to be voted on either team.

NABC TABS TIGERS FOR ACADEMICS

» The 2020-21 Auburn men's basketball team was named a recipient of the National Association of Basketball Coaches (NABC) Team Academic Excellence Award. The award, created by the NABC Committee on Academics, recognizes outstanding academic achievement by a team with a cumulative grade point average (GPA) of 3.0 or better. The Tigers earned the award for the first time since its inception in 2013 and were one of only two Southeastern Conference teams to garner recognition, in addition to Tennessee.

SEC IN STRETCH

» Babatunde "Stretch" Akingbola represented Auburn at this year's Southeastern Conference Basketball Leadership Council that was held in September. The council consisted of one male representative and one female representative from each of the SEC's 14 institutions. The goal of the leadership council is for student-athletes to serve as a conduit of communication from their teams to the conference office on issues related to student-athlete experience, student-athlete wellness, and to provide feedback on proposed rules governing the SEC and NCAA.



CURRENT STREAKS

Overall	Won 11
vs. Unranked	
vs. Ranked	Won 1
Home	Won 8
vs. SEC	
vs. Non-SEC	
vs. Ranked	
vs. Unranked	
Road	
vs. SEC	Won 1
vs. Non-SEC	Won 2
vs. Ranked	
vs. Unranked	
Neutral	Won 3
vs. Ranked	
vs. Unranked	

CONSECUTIVE GAMES WITH A 3-POINTER

Wendell Green Jr.	12
Jabari Smith	10
K.D. Johnson	1
Jaylin Williams	1

CONSECUTIVE GAMES WITH 10+ POINTS

Jabari Smith	12
Wendell Green Jr.	7
K.D. Johnson	1
Jaylin Williams	1

AUBURN IN THE RANKINGS

Date	AP	Coaches	NET
Preseason	22	22	-
Week 2	21	22	-
Week 3	19	22	-
Week 4	21	20	-
Week 5	18	21	16
Week 6	13	14	11
Week 7	12	12	9
Week 8	11	11	10
Week 9	9	9	6
Week 10	4	4	6

AP POLL

Rank	School	Record	Points
1	Baylor (61)	15-0	1525
2	Gonzaga	12-2	1440
3	UCLA	10-1	1376
4	Auburn	14-1	1193
5	USC	13-0	1152
6	Arizona	12-1	1144
7	Purdue	13-2	1139
8	Duke	12-2	1130
9	Kansas	12-2	1031
10	Michigan State	13-2	1011
11	Houston	14-2	949
12	LSU	14-1	889
13	Wisconsin	13-2	784
14	Villanova	11-4	682
15	Iowa State	13-2	648
16	Ohio State	10-3	510
17	Xavier	12-2	453
18	Kentucky	12-3	438
19	Texas Tech	11-3	373
20	Seton Hall	11-3	342
21	Texas	12-3	282
22	Tennessee	10-4	277
23	Providence	14-2	250
24	Alabama	11-4	237
25	Illinois	11-3	208

Others receiving votes: Oklahoma 122, Loyola Chicago 96, Miami 65, West Virginia 20, UConn 17, Indiana 12, Colorado State 10, San Diego State 9, Davidson 5, San Francisco 2, Iowa 2, BYU 2.

USA TODAY COACHES POLL			
Rank	School	Record	Points
1	Baylor (32)	15-0	800
2	Gonzaga	13-2	693
3	UCLA	10-1	657
4	Auburn	14-1	512
5	Purdue	13-2	713
6	Arizona	12-1	559
7	USC	13-0	517
8	Duke	12-2	760
9	Michigan State	13-2	507
10	Kansas	12-2	654
11	Houston	14-2	328
12	LSU	14-1	208
13	Wisconsin	13-2	156
14	Villanova	11-4	286
15	Ohio State	10-3	412
16	Iowa State	13-2	450
17	Kentucky	12-3	344
18	Seton Hall	11-3	160
19	Texas Tech	11-3	110
20	Providence	14-2	284
21	Xavier	12-2	136
22	Texas	12-3	285
23	Tennessee	10-4	253
24	Illinois	11-3	108
25	Alabama	11-4	223

Others receiving votes: Miami 75, Colorado State 64, Oklahoma 39, Loyola Chicago 34, UConn 13, Davidson 6, Indiana 6, BYU 5, West Virginia 4, Belmont 1.

i

AUBURN'S RECORD

Overall	14-1
Home	8-0
Away	
Neutral Conference	
Home	
Away	
Non-Conference	
Home	
Away	
Neutral Overtime	
Ranked opponents	
Unranked opponents	
Wearing white uniforms	9-1
Wearing navy uniforms	1-0
Wearing orange uniforms	
Leading at half Trailing at half	
Tied at half	
Leading with 5:00 remaining in second half	13-0
Trailing with 5:00 remaining in second half	1-1
Tied with 5:00 remaining in second half	0-0
Has more rebounds than opponent	
Same rebounds as opponent	2-1
Commits more turnovers than opponent	3-0
Causes more turnovers than opponent	
Same turnovers as opponent	
Has more FT attempts than opponent	
Has fewer FT attempts than opponentSame FT attempts as opponent	8-0
Shoots 40% or better from field	12-1
Shoots less than 40% from field	2-0
Opponent shoots 40% or better from field	
Opponent shoots less than 40% from field	
Shoots better than opponent Opponent shoots better	
Same FG percentage	
Auburn bench outscores opponent's bench	13-0
Opponent's bench outscores Auburn bench	
Same points off the bench	
Auburn scores 100 or moreAuburn scores between 90-99	
Auburn scores between 80-89	
Auburn scores between 70-79	
Auburn scores between 60-69	
Auburn scores less than 60	
Opponent scores 100 or more Opponent scores between 90-99	0-1
Opponent scores between 80-89	
Opponent scores between 70-79	
Opponent scores between 60-69	
Opponent scores less than 60	
On Sunday	
On Monday On Tuesday	
On Wednesday	
On Thursday	
On Friday	
On Saturday	
In November In December	
In January	
In February	
In March	
In April	
Five-plus players score in double-figures	
Four players score in double figures Three players score in double figures	/-0 4-0
Two players score in double figures	
One player scores in double figures	

MISCELLANEOUS STATISTICS

Largest margin of victory	31 vs. Nebraska (12/11/21)
Smallest margin of victory	4 at Saint Louis (12/18/21)
Largest margin of defeat	6 vs. #22 UConn (11/24/21)
Smallest margin of defeat	6 vs. #22 UConn (11/24/21)
Biggest rebound margin	
Biggest rebound deficit	-19 at Saint Louis (12/18/21)
Average margin of victory/defeat	+17.3/-6.0
Largest halftime lead	
Largest halftime lead blown	
Largest halftime deficit	-11 vs. #22 UConn (11/24/21)
Largest halftime deficit overcome to win	7 at USF (11/19/21)
Largest overall lead	34 vs. Yale, 2nd Half (12/4/21)
Largest overall lead blown	
Largest overall deficit	15 at USF, 1st Half (11/19/21)
-	15 vs. #22 UConn, 1st Half (11/24/21)
Largest deficit overcome to win	-15 at USF, 1st Half (11/19/21)

TEAM EXTREMES

Most points scored	109 vs. #22 UConn (11/24/21)
	58 at USF (11/19/21)
Most rebounds	50 vs. North Alabama (12/14/21)
Fewest rebounds	27 at Saint Louis (12/18/21)
Most assists	26 vs. Nebraska (12/11/21)
Fewest assists	12 (three times)
Most turnovers	16 at South Carolina (1/4/22), vs. Florida (1/8/22)
Fewest turnovers	6 vs. Morehead State (11/9/21)
Most steals	16 vs. Nebraska (12/11/21)
Fewest steals	6 at USF (11/19/21), vs. Murray State (12/22/21)
Most blocks	14 vs. Yale (12/4/21), vs. #16 LSU (12/29/21)
Fewest blocks	3 vs. Nebraska (12/11/21)
Best shooting percentage	.536 (30-56), vs. Florida (1/8/22)
Worst shooting percentage	.344 (21-61) at USF (11/19/21)
Best 3-pt. percentage	452 (14-31) vs. Nebraska (12/11/21)
Worst 3-pt. percentage	192 (5-26) at USF (11/19/21)
Best FT percentage	.781 (25-32) vs. ULM (11/12/21)
Worst FT percentage	.571 (4-7) vs. Morehead State (11/9/21)
Most points (1st half)	47 vs. Yale (12/4/21)
Fewest points (1st half)	26 at USF (11/19/21)
Most points (2nd half)	56 vs. ULM (11/12/21)
Fewest points (2nd half)	32 at USF (11/19/21)
Most points (OT)	14 vs. #22 UConn (2OT) (11/24/21)
Fewest points (OT)	12 vs. #22 UConn (1OT) (11/24/21)

STARTING LINEUPS

Record when starting lineup is:

J. Smith, Kessler, Green Jr., Jasper, Cambridge	3-0
J. Smith, Kessler, K. Johnson, Jasper, Cambridge	10-1
J. Smith, Kessler, K. Johnson, Jasper, Flanigan	1-0

Record when starts (Career):

Devan Cambridge	13-1 (21-11)
Allen Flanigan	1-0 (15-16)
Wendell Green Jr.	3-0 (24-7)
Zep Jasper	14-1 (52-26)
Walker Kessler	14-1 (14-1)
Jabari Smith	14-1 (14-1)
K.D. Johnson	11-1 (11-1)
Jaylin Williams	0-0 (13-14)

AUBURN INDIVIDUAL GAME HIGHS

Points	27, K.D. Johnson vs. UConn (11/24/21)
	8, four players
	17, Wendell Green Jr. vs. Morehead State (11/9/21)
	17, Jabari Smith vs. Syracuse (11/26/21)
FG Pct	.833 (5-6), Dylan Cardwell vs. Yale (12/4/21)
	4, four players
	8, five players
	.800 (4-5) K.D. Johnson vs. ULM (11/12/21)
Free Throws Made_	12, Jabari Smith vs. UConn (11/24/21)
Free Throw Att.	16, K.D. Johnson vs. UConn (11/24/21)
FT Pct	1.000 (12-12), Jabari Smith vs. UConn (11/24/21)
Rebounds	14, Walker Kessler vs. UCF (12/1/21)
Assists	8, Wendell Green Jr. at Saint Louis (12/18/21)
Steals	5, four players
Blocked Shots	11, Walker Kessler vs. LSU (12/29/21)
Turnovers	5, Wendell Green Jr. vs. LSU (12/29/21), vs. Florida (1/8/22)
Minutes	39, Jabari Smith vs. UConn (11/24/21)
	39, Zep Jasper vs. UConn (11/24/21)
+/	29, Zep Jasper vs. ULM (11/12/21)
	29, Wendell Green Jr. vs. North Alabama (12/14/21)

OPPONENT INDIVIDUAL GAME HIGHS

Points	30, Adama Sanogo vs. UConn (11/24/21)
Field Goals Made	12, Adama Sanogo vs. UConn (11/24/21)
Field Goal Att.	25, Adama Sanogo vs. UConn (11/24/21)
FG Pct	1.000 (5-5), Wildens Leveque at South Carolina (1/4/22)
3-Point FG Made	6, Tyler Polley vs. UConn (11/24/21)
3-Point FG Att.	12, Darius Days vs. LSU (12/29/21)
	1.000 (3-3), Jordan Hawkins vs. UConn (11/24/21)
Free Throws Made	9, Buddy Boeheim vs. Syracuse (11/26/21)
Free Throw Att.	9, Buddy Boeheim vs. Syracuse (11/26/21)
	9, Isaiah Adams vs. UCF (12/1/21)
FT Pct	1.000 (9-9), Buddy Boeheim vs. Syracuse (11/26/21)
Rebounds	12, Yuri Collins at Saint Louis (12/18/21)
Assists	8, Yuri Collins at Saint Louis (12/18/21)
Steals	
Blocked Shots	4, Isaiah Whaley vs. UConn (11/24/21)
Turnovers	8, Adama Sanogo vs. UConn (11/24/21)
	8, Darius Perry vs. UCF (12/1/21)
Fouls	5, nine players
Minutes	47, RJ Cole vs. UConn (11/24/21)

THE LAST TIME - TEAM

Defeated a ranked team at home	vs. #16 LSU (12/29/21)
Defeated a ranked team on the road	at #23 Tennessee (1/2/18)
	evs. #7 Kentucky (3/31/19)
Defeated a top-10 team at home	vs. #5 Tennessee (3/9/19)
Defeated a top-10 team on the road	at #8 Arkansas (1/23/93)
Defeated a top-10 team at a neutral site	evs. #7 Kentucky (3/31/19)
	vs. Saint Joseph's, 96-91 (OT) (11/26/20)
	vs. Ole Miss, 86-84 (OT) (2/6/21)
Won in double overtime	at Ole Miss, 83-82 (2OT) (1/28/20)
	_vs.#22 UConn, 115-109 (2OT) (11/24/21)
	at Arkansas, W 79-76 (OT) (2/5/20)
	vs. LSU, W 91-90 (OT) (2/8/20)
	vs. Alabama, W 95-91 (OT) (2/12/20)
Played in three straight overtime games _	at Arkansas, W 79-76 (OT) (2/5/20)
	vs. LSU, W 91-90 (OT) (2/8/20)
	vs. Alabama, W 95-91 (OT) (2/12/20)
Played at least three overtimes	vs. Georgia (SECT) (4OT) (3/1/79)
Shot 70% for a half	75.0% (18-24) vs. Troy (1st) (12/19/20)
Shot 70% for a half (SEC)	72.7% (16-22) at Ole Miss (2/22/03)
	61.8% (42-68) vs. Winthrop (11/24/17)
	61.1% (33-54) at Arkansas (2/17/16)
Shot less than 30% for game	25.8% (17-66) vs. Clemson (3/18/18)
	100% (6-6) vs. Long Beach State (12/23/11)
Shot 60% from 3-point line	65.4% (17-26) vs. Vanderbilt (2/3/18)
Shot less than 30% in half	24.2% (8-33) vs. Kentucky (1st) (1/16/21)
Shot less than 20% in half	18.2% (6-33) vs. Clemson (1st) (3/18/18)
	8.3% (2-24) vs. LSU (1st) (1/8/11)
Attempted 50 free throws	52 vs. Vanderbilt (2/6/54)
	41 vs. #22 UConn (11/24/21)
Attempted 30 free throws in half	30 vs. #12 Missouri (2nd) (1/26/21)
	33 vs. #22 UConn (11/24/21)
Made 30 free throws (SEC)	36 vs. #12 Missouri (1/26/21)
	14 vs. Nebraska (12/11/21)
	15 vs. Arkansas (12/30/20)
	vs. Kentucky (0-15) (1/19/13)
Had less than 20 rebounds	17 vs. Florida (3/16/19)
	20 vs. Nebraska (12/11/21) 23 vs. Syracuse (11/26/21)
Had at least 15 steals	25 vs. Syfactuse (11/26/21) 16 vs. Nebraska (12/11/21)
	10 vs. http://diska (12/11/21)
Had at least 15 blocks	17 vs. Nicholls State (11/25/11)
	17 vs. Nicholis State (11/25/11) 27 at Arkansas (1/16/13)
Flad at least 25 lead changes	2/ at Arkansas (1/16/15)
	54 vs. Nebraska (2nd) (12/11/21)
Scored 50 points in a half (SEC)	50 at Vanderbilt (2nd) (2/9/21)
Scored 60 points in a half	66 vs. CSUN (1st) (11/15/19)
Scored 60 points in a half (SEC)	64 at Tennessee (2nd) (2/15/06)
	72 vs. Northwestern State (2nd) (11/27/15)
	109 vs. #22 UConn (11/24/21)
	109 at South Carolina (1/23/21)
Scored under 20 points in 1st half	19 vs. Clemson (3/18/18)
	14 vs. Tulsa (11/24/14)
	6 vs. LSU (1st) (1/8/11)
	35 vs. Tulsa (11/24/14)
	45 at Tennessee (2/9/16)
Scored under 50 points in game (SEC)	45 at Tennessee (2/9/16)

THE LAST TIME - INDIVIDUAL

Scored at least 30 points	Samir Doughty (32) at Tennessee (3/7/20)
Scored at least 35 points	
	Torky Douglas (30) vs. (Methous State (11/24/04) Wesley Person (44) vs. UAB (12/16/93)
Had two players with at least 20 points	K D Johnson (27) Jahari Smith (22) vs. #22 UConn (11/24/21)
Had three players with at least 20 points	K.D. Johnson (27), Jabari Smith (22) vs. #22 UConn (11/24/21) Samir Doughty (26), J'Von McCormick (23), Devan Cambridge (21) vs. LSU (2/8/20)
Had two players with 25 points	
Had two players with 25 points (SEC)	Dryce Down (20); Jaced Halper (25) vs. Advict (01) (11/17) 10) Chris Denson (30), KT Harrell (26) vs. Mississippi State (2/14/14)
	Sharife Cooper (21, 2nd) vs. #12 Missouri (1/26/21)
Scored 20 points in 1st half	
Scored 20 points in 2nd half	
Scored 25 points in a half	Bryce Brown (25, 2nd) vs. Kentucky (1/19/19)
A player had back-to-back 20-point games	Jabari Smith (20) vs. UCF (12/1/21); (22) vs. Syracuse (11/26/21)
A player had back-to-back 20-point SEC games	
A player had back-to-back 25-point SEC games	
	Chris Denson (29) at LSU (2/8/14);
	(26) vs. Kentucky (2/12/14); (30) vs. Mississippi State (2/15/14)
	Chris Denson (25) at South Carolina (2/5/14); (29) at LSU (2/8/14);
	(26) vs. Kentucky (2/12/14); (30) vs. Mississippi State (2/15/14)
A player had five straight 25-point SEC games	Keenan Carpenter (44) vs. LSU (1/8/89); (28) vs. Mississippi State (2/11/89);
	(33) at Florida (2/15/89); (32) at Ole Miss (2/18/89); (29) vs. Kentucky (2/20/89)
A player had back-to-back 20-point games off the bench	Jamal Johnson (21) at Arkansas (12/30/20); (20) at Texas A&M (1/2/21)
Zero players scored in double figures	
Only one player scored in double figures	Jamal Johnson (18) at UCF (11/30/20)
	Vendell Green Jr. (19), Devan Cambridge (14), K.D. Johnson (12), Jaylin Williams (10) vs. Nebraska (12/11/21)
Five players scored in double figures (SEC)	Allen Flanigan (23), Devan Cambridge (15), Jamal Johnson (14), Jaylin Williams (13), JT Thor (10) vs. Tennessee (2/27/21)
All five starters scored in double figures	Allen Flanigan (23), Devan Cambridge (15),
	Alter Frangar (25), Devan Cambridge (15), Jamal Johnson (14), Jaylin Williams (13), JT Thor (10) vs. Tennessee (2/27/21)
Six players scored in double figures	
	JT Thor (11), Jaylin Williams (11), Jamal Johnson (10) at Georgia (1/13/21)
Six players scored in double figures (SEC)	Sharife Cooper (28), Devan Cambridge (14), Allen Flanigan (11),
TT 1 . 1 . 1 . 1	JT Thor (11), Jaylin Williams (11), Jamal Johnson (10) at Georgia (1/13/21)
	Austin Wiley (17) vs. Alabama (2/12/20)
	Austin Wiley (17) vs. Alabama (2/12/20)
	Kelvin Ardister (20) vs. Tennessee (1/4/89)
Had at least 25 rebounds	Rex Frederick (25) at Ole Miss (1/6/58)
Had at least 20 pts & 20 reb	Kelvin Ardister (22 pts, 20 reb) vs. Tennessee (1/4/89)
Had two players with at least 10 rebounds	Jabari Smith (10) and Wendell Green Jr. (10) vs. Murray State (12/22/21) Korvotney Barber (13), Quantez Robertson (10), Lucas Hargrove (10) at Virginia (12/20/08)
Had a deuble double	Jabari Smith (12 pts, 10 rebs), Wendell Green Jr. (13 pts, 10 rebs) vs. Murray State (12/22/21)
Had two straight double doubles	Walker Kessler (16 pts, 10 rebs, 11 blocks vs. #16 LSU ($12/29/21$), 12 pts, 10 rebs at South Carolina ($1/4/22$)
	Austin Wiley (10 pts, 10 rebs, 10 rebs, 11 blocks vs. #10 L50 (12/25/21), 12 pts, 10 rebs at 50uth Carolina (1/4/22)
	(18 pts, 17 reb) vs. Alabama (2/12/20); (22 pts, 10 reb) at Missouri (2/15/20)
Had four straight double-doubles	(10 pts, 17 reb) vs. Middle Tennessee (12/12/25); (13 pts, 12 reb) vs. Mercer (12/15/15);
	(12 pts, 11 reb) at Xavier (12/19/15); (12 pts, 12 reb) vs. New Mexico (12/22/15) (12 pts, 11 reb) at Xavier (12/19/15); (12 pts, 12 reb) vs. New Mexico (12/22/15)
Had five straight double-doubles	Jeff Moore (26 pts, 11 reb) vs. Ole Miss (3/2/88); (20 pts, 11 reb) at LSU (3/5/88);
(22 r	ts, 11 reb) vs. Georgia (3/11/88); (13 pts, 13 reb) vs. Bradley (3/17/88); (22 pts, 11 reb) vs. Oklahoma (3/19/88)
	Jabari Smith (12 pts, 10 rebs) and Wendell Green Jr. (13 pts, 10 rebs) vs. Murray State (12/22/21)
Had a double-double with points and assists	Sharife Cooper (15 pts, 14 ast) vs. Ole Miss (OT) (2/6/21)
Had a triple-double	Walker Kessler (16 pts, 10 reb, 11 blk) vs. LSU (12/29/21)
Had 10 assists	Sharife Cooper (14) vs. Ole Miss (OT) (2/6/21)
Had 15 assists	
Had two players with at least five blocks	Devan Cambridge (5) and Jaylin Williams (5) at Georgia (1/13/21)
Had 10 blocks	
Had five steals	Zep Jasper (5), Walker Kessler (5) vs. Nebraska (12/11/21)
	J'Von McCormick (5) vs. Tennessee (2/22/20)
	Danjel Purifoy (27) (11/23/16-12/18/16)
Hit buzzer-beater shot to win a game	T.J. Dunans vs. Mercer (3-pt FG, 76-74) (12/18/16)
	Samir Doughty (41) vs. Alabama (OT) (2/12/20)

AUBURN MEN'S BASKETBALL

					'EAM GA	ME-BY-GA	ME						
Opponent	PTS	FG-A	Pct.	3FG-A	Pct.	FT-A	Pct.	O-D-TOT	PF	Α	то	BLK	STL
Auburn	77	32-69	.464	9-31	.290	4-7	.571	9-26-35	12	12	6	8	12
vs. Morehead State	54	22-59	.373	5-18	.278	5-8	.625	11-28-39	9	6	17	3	6
Auburn vs. ULM	93 65	29-60 23-55	.483 .418	10-25 5-20	.400 .250	25-32 14-24	.781 .583	10-29-39 7-23-30	22 25	17 8	10 16	10 3	9 6
Auburn	58	23-33	.344	5-26	.192	11-16	.688	17-23-30	15	12	10	6	6
at USF	52	21-60	.350	6-18	.333	4-10	.400	12-21-33	16	8	11	5	7
Auburn	109	32-74	.432	12-30	.400	33-41	.805	12-23-35	24	14	14	1	13
vs. UConn	115	34-69	.493	15-26	.577	32-38	.842	14-34-48	26	23	24	8	4
Auburn	62	24-55	.436	5-18	.278	9-14	.643	13-23-36	18	12	13	7	12
vs. Loyola Chicago	53	21-47	.447	7-23	.304	4-9	.444	5-21-26	17	11	18	2	4
Auburn	89	34-67	.507	12-30	.400	9-13	.692	11-27-38	20	23	7	5	11
<u>vs. Syracuse</u> Auburn	<u>68</u> 85	20-48 29-64	.417 .453	7-19 10-32	.368	21-26 17-22	.808	5-23-28 12-28-40	10 21	13 16	15 15	1 8	5 10
vs. UCF	68	29-04 21-59	.435	4-24	.167	22-29	.7759	12-26-38	18	9	13	8 4	10
Auburn	86	33-75	.440	12-34	.353	8-13	.615	15-33-48	18	17	7	14	8
vs. Yale	64	21-65	.323	9-25	.360	13-22	.591	13-30-43	15	11	12	1	5
Auburn	99	39-76	.513	14-31	.452	7-11	.636	12-24-36	15	26	8	3	16
vs. Nebraska	68	23-54	.426	7-22	.318	15-17	.882	9-24-33	14	12	20	5	6
Auburn	70	25-69	.362	9-25	.360	11-16	.688	16-34-50	15	13	10	11	7
vs. North Alabama	44	18-61	.295	6-25	.240	2-3	.667	10-30-40	17	7	18	6	7
Auburn	74	28-60	.467	9-23	.391	9-15	.600	8-19-27	21	16	11	6	8
at Saint Louis	70	25-60	.417	4-17	.235	16-24	.667	19-27-46	14	12	17	3	8
Auburn	71	27-64	.422	8-25	.320	9-12	.750	14-34-48	18	12 9	13	11	6
vs. Murray State Auburn	58 70	<u>19-56</u> 23-53	.339	7-18 7-23	.389	<u>13-21</u> 17-26	.619	9-24-33 11-32-43	13 20	<u> </u>	13 21	1 14	10 10
vs. LSU	55	23-33 18-63	.434	6-29	.304	17-20	.650	11-32-43	20	4	21 17	2	9
Auburn	81	29-56	.518	6-14	.429	17-23	.739	9-25-34	15	14	16	7	9
at South Carolina	66	24-58	.414	10-24	.417	8-13	.615	11-21-32	20	16	20	3	6
Auburn	85	30-56	.536	8-18	.444	17-22	.773	9-30-39	21	15	16	9	9
vs. Florida	73	24-58	.414	6-22	.273	19-28	.679	11-20-31	18	12	12	5	12
Auburn													
at Alabama													
Auburn at Ole Miss													
Auburn													
vs. Georgia													
Auburn													
vs. Kentucky													
Auburn													
at Missouri													
Auburn													
vs. Oklahoma													
Auburn													
<u>vs. Alabama</u> Auburn													
at Georgia													
Auburn													
at Arkansas													
Auburn													
vs. Texas A&M													
Auburn													
vs. Vanderbilt													
Auburn at Florida													
at Florida Auburn													
vs. Ole Miss													
Auburn													
at Tennessee													
Auburn													
at Mississippi State													
Auburn													
vs. South Carolina													

AUBURN MEN'S BASKETBALL

TEAM GAME-BY-GAME (SPECIALTY STATS)

Opponent	BENCH	PAINT	P.O.T.	2ND CH PTS	FTBRK	DUNKS	TIME LEADING	TIME TRAILING	TIME TIED
Auburn	32	38	19	13	16	3	38:46	0:00	1:24
vs. Morehead State	15	24	6	13	4	1	0:00	38:46	1:24
Auburn	45	36	19	12	18	3	25:27	12:44	2:29
vs. ULM	23	32	11	9	15	2	12:44	25:27	2:29
Auburn	25	28	6	17	19	6	9:51	27:33	0
at USF	11	16	15	16	4	1	27:33	9:51	0
Auburn	31	36	19	17	21	1	10:40	34:18	5:02
vs. UConn	46	36	17	18	18	2	34:18	10:40	5:02
Auburn	18	26	22	4	11	3	31:26	4:22	4:12
vs. Loyola Chicago	16	26	18	6	0	0	4:22	31:26	4:12
Auburn	33	42	20	9	11	2	31:28	4:40	3:52
vs. Syracuse	11	26	8	6	6	1	4:40	31:28	3:52
Auburn	26	38	19	11	15	9	35:35	1:18	3:07
vs. UCF	16	30	13	8	14	5	1:18	35:35	3:07
Auburn	30	34	15	13	19	3	40:00	0:00	0
vs. Yale	20	20	8	14	3	2	0:00	40:00	0
Auburn	41	48	30	17	27	6	38:50	0:47	0:23
vs. Nebraska	25	26	10	10	4	0	0:47	38:50	0:23
Auburn	18	30	19	13	16	4	39:01	0:59	0
vs. North Alabama	21	22	6	2	9	0	0:59	39:01	0
Auburn	26	32	15	12	7	4	16:18	18:09	5:33
at Saint Louis	12	40	11	11	11	2	18:09	16:18	5:33
Auburn	32	36	7	13	6	4	35:59	3:49	0:12
<u>vs. Murray State</u> Auburn	9 19	<u>24</u> 24	17 17	<u> </u>	11 12	0 4	3:49	35:59	0:12
							37:52	1:45	
<u>vs. LSU</u> Auburn	18 40	<u>22</u> 36	16 26	5	<u>12</u> 11	<u> </u>	1:45	37:52	0 1:04
at South Carolina	40 11	36 24	26 19	19	11	5	35:56 3:00	3:00 35:56	1:04
Auburn	35	44	19	2	10	1	37:49	00:59	0
vs. Florida	9	44 32	22	21	8	0	00:59	37:49	0
Auburn	2	52	22	21	0	0	00.39	57.49	0
at Alabama									
Auburn									
at Ole Miss									
Auburn									
vs. Georgia									
Auburn									
vs. Kentucky									
Auburn									
at Missouri									
Auburn									
vs. Oklahoma									
Auburn									
vs. Alabama									
Auburn									
at Georgia									
Auburn									
at Arkansas									
Auburn									
vs. Texas A&M									
Auburn									
vs. Vanderbilt									
Auburn									
at Florida									
Auburn									
vs. Ole Miss									
Auburn									
at Tennessee									
Auburn									
at Mississippi State									
Auburn									
vs. South Carolina									

C

K.D. JOHNSON 6-0 • 204 Sophomore • Guard Atlanta, Ga. Hargrave Military



2020-21 (Freshman, Georgia): Averaged 13.5 points, 2.8 rebounds, 1.9 steals and 1.2 assists per game while playing 22.5 minutes per contest in 16 games as a freshman at Georgia ... shot 42 percent from the floor, including 39 percent from downtown, and scored in double figures 12 times, including a team-best four 20-point outings in 2020-21 ... made his collegiate debut against Auburn on Jan. 13 and poured in 21 points, seven rebounds, four steals, two assists and two blocks in 29 minutes of action ... the 21 points were the third-most ever by a UGA freshman in his debut trailing only Dominque Wilkins (26) and Anthony Edwards (24) ... named the Southeastern Conference Freshman of the Week on Jan. 18 following a 14-point game at Ole Miss, which saw him go 4-of-5 from behind the arc ... posted career-high outputs in back-to-back road games vs. ranked teams, pouring in 22 points at No. 16 Tennessee and 24 points at No. 11 Alabama.

HIGH SCHOOL AND PERSONAL: Consensus top-100 player by 247 Sports, ESPN and Rivals ... labeled as a four-star by all major recruiting outlets ... ranked as high as 73rd nationally by ESPN ... averaged 26.2 points, 7.4 assists, 4.7 rebounds and 3.1 steals per game in one season at Hargrave Military Academy (Va.) ... helped the Tigers reach the Final Four of the National Prep Tournament ... played for three seasons at Southwest DeKalb High School (Ga.) where he was twice tabbed all-state for Class 5A by the Atlanta Journal Constitution ... selected as the Class 5A Player of the Year as a junior in 2019 ... amassed 1,302 points, 375 rebounds, 318 assists and 272 steals while shooting 47 percent from the floor while playing for the Panthers ... also posted 62 double-figure scoring outputs, 24 20-point outings, six 30-point outbursts and one 40-point showing in 84 games ... son of Jada Johnson.

		202	21-22 J	ohnso	N GAN	1E-BY-C	SAME	E _				
Opp.	GS	Min.	FG-A	3FG-A	FT-A	O-D-T	PF	А	TO	BLK	STL	PTS
Morehead State		25	5-14	2-7	0-0	1-3-4	1	0	0	0	2	12
ULM		22	4-7	4-5	6-8	0-1-1	4	3	1	0	2	18
at USF		22	4-9	2-5	5-8	0-2-2	4	1	1	0	2	15
vs. UConn	*	37	7-16	2-4	11-16	0-0-0	4	1	1	0	5	27
vs. Loyola Chicago	*	25	1-6	1-4	4-4	1-1-2	2	1	2	0	4	7
vs. Syracuse	*	28	6-14	1-5	2-2	0-3-3	1	1	2	0	5	15
UCF	*	29	3-11	1-6	4-5	0-2-2	3	2	0	0	1	11
Yale	*	21	7-12	3-7	2-2	0-2-2	3	0	0	0	1	19
vs. Nebraska	*	23	6-16	0-5	0-1	1-2-3	4	1	2	0	0	12
North Alabama	*	20	2-9	0-4	0-1	0-4-4	4	1	3	0	0	4
at Saint Louis	*	28	3-10	1-4	4-8	0-0-0	1	3	3	0	2	11
Murray State	*	25	3-6	1-2	0-0	2-2-4	2	1	4	0	0	7
LSU	*	24	2-4	1-3	4-6	0-3-3	3	2	2	0	4	9
at South Carolina	*	21	1-4	0-0	0-0	1-2-3	3	1	3	0	2	2
Florida	*	28	7-13	3-4	6-8	0-1-1	2	1	0	0	3	23
at Alabama												
at Ole Miss												
Georgia												
Kentucky												
at Missouri												
Oklahoma												
Alabama												
at Georgia												
at Arkansas												
Texas A&M												
Vanderbilt												
at Florida												
Ole Miss												
at Tennessee												
at Mississippi State												
South Carolina												

	CAREER HIGHS
Points	27 vs. UConn (11/24/21)
Rebounds	7 vs. Auburn (1/13/21)
Field Goals	9 (twice)
Field Goals Att.	19 at Auburn (1/13/21)
3-Pt. Field Goals	4 (twice)
3-Pt. Field Goals Att.	7 (four times)
	11 vs. UConn (11/24/21)
Free Throws Att.	16 vs. UConn (11/24/21)
Assists	4 vs. LSU (2/23/21)
Steals	5 (twice)
Blocks	2 vs. Auburn (1/13/21)
Minutes	

JOHNSON'S MISCELL	ANEOUS STAT	S	
	2020-21	2021-22	Career
Games with 10+ Pts	12	10	22
Games with 20+ Pts	4	2	6
Games 5+ 3s	0	0	0
Games with 5+ Reb	3	0	3
Games with 10+ Reb	0	0	0
Games with 5+ Ast	0	0	0
Games with 10+ Ast	0	0	0
Games with 5+ Blk	0	0	0
Games with 5+ Stl	0	2	2
Double-Doubles	0	0	0

SEASON	TEAM	GP-GS	MIN/AVG	FG-FGA	FG%	3FG-3FGA	3FG%	FT-FTA	FT%	OFF	DEF	тот	AVG	PF-FO	Α	то	BLK	STL	PTS	AVG
2020-21	UGa	16-0	362/22.6	68-161	.422	24-62	.387	56-91	.615	11	33	44	2.8	45-0	19	34	3	29	216	13.5
2021-22	AUB	15-12	381/25.4	61-151	.404	22-65	.338	48-69	.696	6	28	34	2.3	41-0	19	24	0	33	192	12.8
TOTAL FO	R AUB	15-12	381/25.4	61-151	.404	22-65	.338	48-69	.696	6	28	34	2.3	41-0	19	24	0	33	192	12.8
TOTA	\L	31-12	743/24.0	129-312	.413	46-127	.362	104-160	.650	17	61	78	2.5	86-0	38	58	3	62	408	13.2



5-11 • 175 Sophomore • Guard Detroit, Mich. La Lumiere School (Ind.)



2020-21 (Freshman, Eastern Kentucky): Averaged 15.8 points, 5.0 assists, 3.4 rebounds and 1.6 steals for the as a freshman at Eastern Kentucky during the 2020-21 season ... also shot 40 percent from the field, including 36 percent from behind the arc, and 77 percent from the charity stripe ... played in all 29 games, earning 25 starts, and led the team with 30.5 minutes per game ... guided the Colonels to a 22-7 record, including 15-5 in Ohio Valley Conference play ... the 15 conference wins were a program record ... tabbed First Team All-Ohio Valley Conference ... led the nation's eighth-best scoring offense at 81.8 points per game ... broke the program's freshman record with 146 assists, which also was the highest mark by any freshman in the country and the 15th-most by any player overall ... was one of only two freshman in the nation to have 400 points and 100 assists, joining Gonzaga's Jalen Suggs ... reached double figures 20 times, including his last five games of the season in which he averaged 24.0 points per contest ... was a five-time honoree as the OVC Freshman of the Week ... was also tabbed to the conference's all-tournament team after averaging 26.0 points, 4.5 assists, 3.0 rebounds and 3.0 steals per game in the postseason tournament.

HIGH SCHOOL AND PERSONAL: Rated as a three-star guard by Rivals ... tabbed as the No. 16 point guard in the 2020 class by 247 Sports ... led La Lumiere School (Ind.) to a 38-1 record and an appearance in the Geico High School National Title Game in 2019 ... before transferring prior to his junior season, averaged 20 points, eight assists and seven rebounds at Detroit Country Day as a sophomore ... son of Wendell Green Sr. and Rhonda Dalton-Green.

		202	21-22 🤆	GREEN JI	R. GAN	1E-BY-G	SAME					
Орр.	GS	Min.	FG-A	3FG-A	FT-A	O-D-T	PF	А	TO	BLK	STL	PTS
Morehead State	*	29	8-17	3-8	0-0	0-5-5	1	3	0	0	1	19
ULM	*	27	4-10	1-4	6-8	0-7-7	2	3	3	0	0	15
at USF	*	27	0-8	0-4	0-0	1-3-4	2	3	3	0	0	0
vs. UConn		34	6-12	4-8	3-4	0-2-2	2	5	4	0	2	19
vs. Loyola Chicago		23	3-8	2-5	2-2	0-4-4	2	4	4	0	3	10
vs. Syracuse		20	2-6	1-5	0-0	1-2-3	0	7	1	0	1	5
UCF		19	2-6	1-4	4-4	0-1-1	1	4	3	0	0	9
Yale		18	2-6	1-3	0-0	1-1-2	2	6	0	0	1	5
vs. Nebraska		26	7-12	4-6	1-2	2-4-6	3	6	2	0	2	19
North Alabama		27	4-13	3-8	1-2	1-2-3	1	6	1	0	2	12
at Saint Louis		27	5-12	3-6	2-2	0-0-0	0	8	2	0	1	15
Murray State		19	4-7	1-3	4-4	1-9-10	2	2	2	0	2	13
LSU		29	4-10	1-3	6-7	1-5-6	4	3	5	0	2	15
at South Carolina		28	7-15	1-5	7-7	2-3-5	0	5	2	0	2	22
Florida		25	5-10	2-4	1-2	0-3-3	1	4	5	0	1	13
at Alabama												
at Ole Miss												
Georgia												
Kentucky												
at Missouri												
Oklahoma												
Alabama												
at Georgia												
at Arkansas												
Texas A&M												
Vanderbilt												
at Florida												
Ole Miss												
at Tennessee												
at Mississippi State												
South Carolina												


	CAREER HIGHS
Points	30 at Austin Peay (1/2/21)
Rebounds	10 vs. Murray State (12/22/21)
Field Goals	12 vs. Morehead State (3/5/21)
Field Goals Att.	22 at Eastern Illinois (1/16/21)
3-Pt. Field Goals	5 at Austin Peay (1/2/21)
3-Pt. Field Goals Att	10 at Jacksonville State (2/2/21)
Free Throws	12 vs. Tennessee State (2/27/21)
Free Throws Att.	13 vs. Tennessee State (2/27/21)
Assists	15 vs. Tennessee Tech (1/9/21)
Steals	6 vs. Austin Peay (3/4/21)
Blocks	1 (three times)
Minutes	39 vs. Austin Peay (3/4/21)

GREEN JR.'S MISCELLAN	EOUS STAT	S	
	2020-21	2021-22	Career
Games with 10+ Pts	20	11	31
Games with 20+ Pts	10	1	11
Games 5+ 3s	1	0	1
Games with 5+ Reb	9	5	14
Games with 10+ Reb	0	1	1
Games with 5+ Ast	15	7	22
Games with 10+ Ast	1	0	1
Games with 5+ Blk	0	0	0
Games with 5+ Stl	2	0	2
Double-Doubles	1	1	2

	Field Go						3-Point F-Throws				Rebo	unds							Scoring		
SEASON	TEAM	GP-GS	MIN/AVG	FG-FGA	FG%	3FG-3FGA	3FG%	FT-FTA	FT%	OFF	DEF	тот	AVG	PF-FO	Α	то	BLK	STL	PTS	AVG	
2020-21	EKU	29-25	882/30.4	158-399	.396	48-132	.364	93-121	.769	18	81	99	3.4	57-0	146	80	3	47	457	15.8	
2021-22	AUB	15-3	381/25.4	63-152	.414	28-76	.368	37-44	.841	10	51	61	4.1	23-0	69	37	0	20	191	12.7	
TOTAL FO	R AUB	15-3	381/25.4	63-152	.414	28-76	.368	37-44	.841	10	51	61	4.1	23-0	69	37	0	20	191	12.7	
TOTA	AL	44-28	1263/28.7	221-551	.401	76-208	.365	130-165	.788	28	132	160	3.6	80-0	215	117	3	67	648	14.7	



JAYLIN WILLIAMS 6-8 • 230 Junior • Forward Nahunta, Ga. Brantley County HS



2020-21 (Sophomore): Averaged 10.9 points, 4.7 rebounds, 2.0 assists and 1.4 blocks in 26.4 minutes per game ... started all 27 games and was one of team's go-to options offensively ... was among the SEC's most improved players after raising scoring output by 8.5 from 2.4 points per game as a freshman to 10.9 points per tile as a sophomore ... 1.44 blocks per game ranked sixth in the SEC ... was one of 12 players in the country to have 250 points, 50 assists, 35 blocks and 15 steals, including one of just three underclassmen ... scored in double figures 16 times, including two 20-point outings ... blocked two or more shots in 13 games, including nine of his last 16 ... averaged 10.7 points, 4.2 rebounds, 1.8 assists and 1.4 blocks per game in SEC play ... shot 51.8 percent from the floor overall, including 34.0 percent from 3 ... in first career start, posted first career double-double with 18 points and 11 rebounds against St. Joseph's (Nov. 26), leading Auburn to an overtime win ... the 11 rebounds was a career-best mark ... had a career-high 24 points at Ole Miss (Jan. 6), which included 6-of-10 from downtown ... produced a career-best five blocks at Georgia (Jan. 13) ... named to the SEC Academic Honor Roll.

2019-20 (Freshman): Averaged 2.4 points, 1.8 rebounds, 0.4 assists, 0.4 blocks and 0.4 assists in 7.1 minutes per game ... appeared in 14 games off the bench, including eight in SEC play ... was top contributor off the bench in the final five games of the season, averaging 4.2 points and three rebounds per game while shooting at 53 percent clip in 13 minutes per contest ... recorded first career block in first career game vs. Colgate (Nov. 18) ... made career-long outing with 16 minutes and pulled down six rebounds to go along with two steals and an assist at Georgia (Feb. 19) ... scored career-high eight points and added three steals vs. Tennessee (Feb. 22) ... knocked down first career 3-pointer at Kentucky (Feb. 29).

HIGH SCHOOL AND PERSONAL: Labeled as a four-star by both Rivals and 247Sports ... tabbed as the No. 109 prospect nationally by Rivals and No. 120 by 247Sports ... selected as the No. 4 player in the state of Georgia by 247Sports ... played for Brantley County High School where he was a First Team All-State selection as a junior and a senior ... averaged 25 points and 14 rebounds per game ... also played football as a wide receiver ... played for Game Elite on the adidas circuit, averaging 11.9 points, 4.9 rebounds and 1.9 assists while shooting 63 percent from the floor ... produced stat lines of 31 points, 14 assists and 11 rebounds, as well as 27 points, 13 rebounds and four blocks for Game Elite ... son of Shantel Williams ... is an only child ... enrolled in the College of Education.

		202	21-22 V	VILLIAM	IS GAN	IE-BY-G	iame					
Opp.	GS	Min.	FG-A	3FG-A	FT-A	O-D-T	PF	А	TO	BLK	STL	PTS
Morehead State		18	4-6	1-3	1-1	0-2-2	2	2	3	1	0	10
ULM		15	3-4	0-1	0-0	1-1-2	4	1	0	3	0	6
at USF		20	4-6	0-1	0-0	3-2-5	2	2	1	1	1	8
vs. UConn		32	4-10	1-4	3-4	0-5-5	1	0	3	0	2	12
vs. Loyola Chicago		16	1-2	0-0	0-0	0-1-1	2	0	2	1	0	2
vs. Syracuse		16	3-7	0-1	3-5	3-4-7	1	2	0	1	1	9
UCF		17	3-5	0-2	1-2	1-1-2	1	1	2	0	1	7
Yale		19	3-7	1-4	0-0	2-2-4	3	0	1	1	0	7
vs. Nebraska		18	4-7	1-2	1-2	2-2-4	0	0	1	2	0	10
North Alabam		DNP										
at Saint Louis		11	2-5	0-1	0-0	0-1-1	1	0	0	0	0	4
Murray State		13	4-10	1-3	0-0	1-0-1	3	2	0	0	0	9
LSU		11	0-2	0-0	0-0	0-0-0	2	1	1	0	0	0
at South Carolina		17	3-5	0-0	0-0	0-2-2	1	1	2	0	0	6
Florida		21	5-6	1-2	3-3	0-3-3	2	1	2	2	0	14
at Alabama												
at Ole Miss												
Georgia												
Kentucky												
at Missouri												
Oklahoma												
Alabama												
at Georgia												
at Arkansas												
Texas A&M												
Vanderbilt												
at Florida												
Ole Miss												
at Tennessee												
at Mississippi State												
South Carolina												

Points	24 at Ole Miss (1/6/21)
Rebounds	11 vs. Saint Joseph's (11/26/20)
Field Goals	9 vs. Georgia (2/2/21)
Field Goals Att.	
3-Pt. Field Goals	6 at Ole Miss (1/6/21)
3-Pt. Field Goals Att.	10 at Ole Miss (1/6/21)
Free Throws	8 vs. Tennessee (2/27/21)
Free Throws Att.	10 vs. Tennessee (2/27/21)
Assists	8 vs. Memphis (12/12/20)
Blocks	5 at Georgia (1/13/21)
Steals	3 vs. Tennessee (2/22/20)
Minutes	37 vs. Saint Joseph's (11/26/20)

١	WILLIAMS' MISCELLANE	OUS STATS	5	
	2019-20	2020-21	2021-22	Career
Games with 10+ Pts	0	15	4	19
Games with 20+ Pts	0	2	0	2
Games 5+ 3s	0	1	0	1
Games with 5+ Reb	2	11	3	16
Games with 10+ Reb	0	2	0	2
Games with 5+ Ast	0	2	0	2
Games with 10+ Ast	0	0	0	0
Games with 5+ Blk	0	1	0	1
Games with 5+ Stl	0	0	0	0
Double-Doubles	0	1	0	1

SEASON	TEAM	GP-GS	MIN/AVG	FG-FGA	FG%	3FG-3FGA	3FG%	FT-FTA	FT%	OFF	DEF	тот	AVG	PF-FO	Α	то	BLK	STL	PTS	AVG
2019-20	AUB	14-0	100/7.1	15-28	.536	1-9	.111	3-3	1.000	8	17	25	1.8	12-0	6	6	5	6	34	2.4
2020-21	AUB	27-27	713/26.4	116-224	.518	32-94	.340	31-49	.633	36	91	127	4.7	66-0	54	49	39	18	295	10.9
2021-22	AUB	14-0	248/17.7	43-82	.524	6-24	.250	12-17	.706	13	26	39	2.8	25-0	16	17	10	6	104	7.4
тот	AL	55-27	1061/19.3	174-334	.521	39-127	.307	46-69	.667	57	134	191	3.5	103-0	76	72	54	30	433	7.9

AUBURN MEN'S BASKETBALL

 $\#\,W\,A\,R\,E\,A\,G\,L\,E$

5

CHRIS MOORE 6-6 • 240 Sophomore • Forward West Memphis, Ark.

West Memphis HS



2020-21 (Freshman): Averaged 2.8 points, 2.0 rebounds and 0.5 assists in 11.2 minutes per game ... appeared in 25 games off the bench ... shot 56.3 percent from the floor, including 40 percent from beyond the arc ... field goal percentage was second-best on the team and ranked 10th in the SEC among players with 40 or more shot attempts ... scored in 18 of 25 games played in ... first career points came via an and-1 against St. Joseph's (Nov. 26) ... posted career-high 11 points in 14 minutes against Missouri (Jan. 26) after shooting 4-for-4 from the field, including 3-for-3 from downtown ... pulled down four-plus rebounds in four games, including career-best six boards against Troy (Dec. 19).

HIGH SCHOOL AND PERSONAL: Labeled as a four-star prospect by Rivals and a three-star prospect by 247Sports and ESPN ... ranked as the 103rd player in the country by Rivals and 122nd by 247Sports ... tabbed as the No. 3 player out of the state of Arkansas by 247Sports and No. 5 by ESPN ... named the Arkansas Player of the Year following senior season ... played at West Memphis High School ... voted all-state four times, including a first team nod in his final campaign ... became the school's all-time leader in points and rebounds ... is the only player in school history to play four seasons on the varsity squad ... guided West Memphis to the Arkansas state championship game, averaging 18.7 points and 16.3 rebounds per game during the playoffs ... guided team to the No. 1 overall rank in Arkansas ... is a four-time all-conference player ... named the 5A East Player of the Year following junior season in which he averaged 17.2 points, 13 rebounds, 4.9 assists and 1.5 blocks per game while shooting 63 percent ... played for Woodz Elite in the Nike EYBL ... averaged 17.7 points, 6.1 rebounds, 1.3 assists and 1.1 blocks per game on the AAU circuit ... led team to No. 1 national ranking as a sophomore.

		20)21-22	MOORE	GAM	E-BY-GA	٩ME					
Орр.	GS	Min.	FG-A	3FG-A	FT-A	O-D-T	PF	А	TO	BLK	STL	PTS
Morehead State		15	2-2	0-0	0-0	0-1-1	2	1	0	0	0	4
ULM		21	5-9	0-1	6-6	2-2-4	1	0	1	0	0	16
at USF		8	0-2	0-1	0-0	0-0-0	0	0	1	0	1	0
vs. UConn		13	0-0	0-0	0-0	1-0-1	3	0	0	0	0	0
vs. Loyola Chicago		13	1-3	0-0	0-0	3-1-4	1	0	1	0	0	2
vs. Syracuse		15	1-2	0-1	2-4	1-1-2	1	2	0	0	2	4
UCF		5	0-0	0-0	0-0	0-1-1	0	0	2	0	0	0
Yale		17	2-4	0-0	1-2	2-4-6	2	0	0	2	2	5
vs. Nebraska		DNP										
North Alabama		12	1-4	0-1	0-0	1-1-2	0	0	2	0	0	2
at Saint Louis		7	0-0	0-0	0-0	0-0-0	2	1	0	0	1	0
Murray State		3	0-1	0-1	0-0	0-0-0	1	0	0	0	0	0
LSU		8	1-2	0-0	0-0	2-2-4	1	0	1	0	0	2
at South Carolina		9	2-4	0-0	1-3	3-1-4	1	0	2	1	0	5
Florida		3	0-0	0-0	0-0	0-1-1	0	0	0	1	1	0
at Alabama												
at Ole Miss												
Georgia												
Kentucky												
at Missouri												
Oklahoma												
Alabama												
at Georgia												
at Arkansas												
Texas A&M												
Vanderbilt												
at Florida												
Ole Miss												
at Tennessee												
at Mississippi State												
South Carolina												

CAREER H	IGHS
Points	16 vs. ULM (11/12/21)
Rebounds	6 (twice)
Field Goals	5 vs. ULM (11/12/21)
Field Goals Att.	9 vs. ULM (11/12/21)
3-Pt. Field Goals	
3-Pt. Field Goals Att	3 vs. Missouri (1/26/21)
Free Throws	6 vs. ULM (11/12/21)
Free Throws Att.	6 vs. ULM (11/12/21)
Assists	2 (three times)
Blocks	2 vs. Yale (12/4/21)
Steals	3 vs. Troy (12/19/20)
Minutes	21 vs. ULM (11/12/21)

l	MOORE'S MISCELLANEOUS STATS	;	
	2020-21	2021-22	Career
Games with 10+ Pts	1	1	2
Games with 20+ Pts	0	0	0
Games 5+ 3s	0	0	0
Games with 5+ Reb	2	1	3
Games with 10+ Reb	0	0	0
Games with 5+ Ast	0	0	0
Games with 10+ Ast	0	0	0
Games with 5+ Blk	0	0	0
Games with 5+ Stl	0	0	0
Double-Doubles	0	0	0

SEASON	TEAM	GP-GS	MIN/AVG	FG-FGA	FG%	3FG-3FGA	3FG%	FT-FTA	FT%	OFF	DEF	тот	AVG	PF-FO	Α	то	BLK S	STL	PTS	AVG
2020-21	AUB	25-0	281/11.3	27-48	.563	6-15	.400	11-19	.579	28	23	51	2.0	28-0	12	18	6	8	71	2.8
2021-22	AUB	14-0	154/11.0	15-33	.455	0-5	.000	10-15	.667	15	15	30	2.1	15-0	4	10	4	7	40	2.9
ΤΟΤΑ	\L	39-0	435/11.2	42-81	.519	6-20	.300	21-34	.618	43	38	81	2.1	43-0	16	28	10	15	111	2.8

AUBURN MEN'S BASKETBALL

#WAREAGLE

10

JABARI SMITH 6-10 • 220 Freshman • Forward Fayetteville, Ga. Sandy Creek HS



HIGH SCHOOL AND PERSONAL: Consensus five-star, top-10 prospect ... ranked No. 6 nationally by 247 Sports, ESPN and Rivals ... averaged 23.4 points, 9.5 rebounds, 3.2 steals and 2.5 blocks per game as a senior while playing at Sandy Creek High School ... led Sandy Creek to a state runner-up finish in 2020-21 ... became Auburn's fourth signee to be named a McDonald's All-American - a list that includes Sharife Cooper (2020), Korvotney Barber (2005) and Frank Ford (1983) ... chosen as a Naismith First Team All-American and a Sports Illustrated All-American ... named Georgia's Gatorade Player of the Year ... averaged 24.5 points, 10.8 rebounds, 2.8 blocks, 1.6 assists and 1.3 steals per game while shooting 50 percent from the floor, including 38 percent from 3 as a junior ... tabbed as a MaxPreps Junior All-American and an allstate selection while leading the Patriots to a 25-5 record, including 12-0 in the region, and an appearance in the Class 4A state quarterfinals ... named the Junior of the Year in Class 4A ... as a sophomore, averaged 12.7 points, 6.7 rebounds, two blocks, 1.9 assists and 1.2 steals per game while shooting 48 percent from the court, leading Sandy Creek to a 27-4 record, including 12-0 in the region ... represented his country as he paced USA Basketball to a gold medal in the FIBA Americas U16 championship while averaging 13.8 points and 6.2 rebounds ... son of Jabari Smith Sr. and Taneskia Purnell ... father, Jabari Sr., played at LSU for two seasons before playing in the NBA in stints with the New Jersey Nets, Philadelphia 76ers and the Sacramento Kings ... cousin of 13-year NBA veteran Kwame Brown, who was the No. 1 overall pick in 2001.

		2	021-22	SMITH	GAM	E-BY-GA	ME					
Орр.	GS	Min.	FG-A	3FG-A	FT-A	O-D-T	PF	Α	TO	BLK	STL	PTS
Morehead State	*	21	3-6	2-3	0-0	0-7-7	1	4	0	1	3	8
ULM	*	29	7-12	3-5	6-8	2-8-10	2	2	3	2	4	23
at USF	*	27	3-12	2-7	1-2	2-8-10	1	0	1	1	0	9
vs. UConn	*	39	4-13	2-6	12-12	0-6-6	5	3	2	0	2	22
vs. Loyola Chicago	*	29	7-9	0-1	0-1	0-4-4	1	0	1	1	0	14
vs. Syracuse	*	29	8-17	4-8	2-2	0-6-6	1	4	1	1	0	22
UCF	*	21	6-12	3-6	5-6	1-6-7	3	4	3	0	3	20
Yale	*	20	6-14	2-5	3-4	1-6-7	1	2	1	0	2	17
vs. Nebraska	*	22	7-13	3-6	4-4	0-5-5	1	4	1	0	2	21
North Alabama	*	27	4-15	2-5	3-4	2-8-10	2	2	1	2	1	13
at Saint Louis	*	29	5-11	3-5	0-0	0-4-4	2	0	2	0	2	13
Murray State	*	25	5-11	2-5	0-0	0-10-10	1	3	2	3	2	12
LSU	*	30	5-12	2-8	4-5	1-3-4	2	1	4	1	1	16
at South Carolina	*	23	3-9	2-4	2-2	0-1-1	2	1	4	0	0	10
Florida	*	20	4-7	2-2	3-5	0-5-5	4	2	0	1	0	13
at Alabama												
at Ole Miss												
Georgia												
Kentucky												
at Missouri												
Oklahoma												
Alabama												
at Georgia												
at Arkansas												
Texas A&M												
Vanderbilt												
at Florida												
Ole Miss												
at Tennessee												
at Mississippi State												
South Carolina												

Rebounds		CAREER HIGHS
Field Goals 8 vs. Syracuse (11/26/21) Field Goals Att. 17 vs. Syracuse (11/26/21) 3-Pt. Field Goals Att. 8 (twice) Free Throws 12 vs. UConn (11/24/21) Free Throws Att. 12 vs. UConn (11/24/21) Steals 4 (four times) Steals 4 vs. ULM (11/12/21) Blocks 3 vs. Murray State (12/22/21)	Points	23 vs. ULM (11/12/21)
Field Goals Att. 17 vs. Syracuse (11/26/21) 3-Pt. Field Goals 4 vs. Syracuse (11/26/21) 3-Pt. Field Goals Att. 8 (twice) Free Throws 12 vs. UConn (11/24/21) Free Throws Att. 2 vs. UConn (11/24/21) Assists 4 (four times) Steals 4 vs. ULM (11/12/21) Blocks 3 vs. Murray State (12/22/21)	Rebounds	10 (four times)
3-Pt. Field Goals 4 vs. Syracuse (11/26/21) 3-Pt. Field Goals Att. 8 (twice) Free Throws 12 vs. UConn (11/24/21) Free Throws Att. 2 vs. UConn (11/24/21) Assists 4 (four times) Steals 4 vs. ULM (11/12/21) Blocks 3 vs. Murray State (12/22/21)	Field Goals	8 vs. Syracuse (11/26/21)
3-Pt. Field Goals Att	Field Goals Att.	17 vs. Syracuse (11/26/21)
Free Throws 12 vs. UConn (11/24/21) Free Throws Att. 12 vs. UConn (11/24/21) Assists 4 (four times) Steals 4 vs. ULM (11/12/21) Blocks 3 vs. Murray State (12/22/21)	3-Pt. Field Goals	4 vs. Syracuse (11/26/21)
Free Throws Att. 12 vs. UConn (11/24/21) Assists 4 (four times) Steals 4 vs. ULM (11/12/21) Blocks 3 vs. Murray State (12/22/21)	3-Pt. Field Goals Att.	
Assists 4 (four times) Steals 4 vs. ULM (11/12/21) Blocks 3 vs. Murray State (12/22/21)	Free Throws	12 vs. UConn (11/24/21)
Steals 4 vs. ULM (11/12/21) Blocks 3 vs. Murray State (12/22/21)		
Steals 4 vs. ULM (11/12/21) Blocks 3 vs. Murray State (12/22/21)	Assists	4 (four times)
Blocks 3 vs. Murray State (12/22/21)	Steals	4 vs. ULM (11/12/21)
	Blocks	3 vs. Murray State (12/22/21)
Minutes 39 vs. UConn (11/24/21)	Minutes	39 vs. UConn (11/24/21)

SMITH'S MISCELLANEOUS STATS		
	2021-22	Career
Games with 10+ Pts	13	13
Games with 20+ Pts	5	5
Games 5+ 3s	0	0
Games with 5+ Reb	10	10
Games with 10+ Reb	4	4
Games with 5+ Ast	0	0
Games with 10+ Ast	0	0
Games with 5+ Blk	0	0
Games with 5+ Stl	0	0
Double-Doubles	3	3

SEASON TEAM	GP-GS MIN/AVG	FG-FGA FG%	3FG-3FGA 3FG%	FT-FTA FT%	OFF DEF TOT AVG	PF-FO A	TO BLK STL	PTS AVG
2021-22 AUB	15-15 395/26.4	77-173 .445	34-76 .447	45-55 .818	9 87 96 6.4	29-1 32	26 13 22	233 15.5
TOTAL	15-15 395/26.4	77-173 .445	34-76 .447	45-55 .818	9 87 96 6.4	29-1 32	26 13 22	233 15.5

12 ZEP JASPER

6-1 • 185 Senior • Guard Augusta, Ga. Laney HS



2020-21 (Junior, Charleston): Played and started in all 19 games of the season ... Team's leading scorer averaging 15.6 points per game which ranked eighth best amongst Colonial Athletic Association scoring leaders ... Poured in double figures in 16 contests including four 20+ point outings ... Collected CAA Player of the Week honors for the first time of his career (2/8/21) ... Led the Cougars to a 2-0 weekend and series sweep of Towson pouring in 21 points and four boards in a 90-88 double-overtime thriller versus the Tigers (2/6/21) ... Also equaled his career high with seven rebounds against Towson (2/7/21) ... Ended the season on a career-best eight-game double-digit scoring streak ... Knocked down a career-high 38 points on 13-of-18 shooting from the field, 4-of-7 shooting from beyond the arc and 8-for-9 from the charity stripe against Columbus State (2/20/21) ... Tied former CofC greats Ken Gustafson and Dontaye Draper for the fifth-most points scored in a single game in school history and tied as the third-most in the program's NCAA Division I Era ... Registered a game-high 27 points in the CAA Quarterfinals versus Drexel (3/7/21).

2019-20 (Sophomore, Charleston): Best on-ball defender in the country ... Saw action in 31 games with 30 starts for the Cougars ... Averaged 7.6 points, 1.7 rebounds and 1.7 assists per game ... Ranked third on the team in steals (28) ... Scored in double figures on 13 occasions including three-straight games with 12 points at Drexel (12/28/19), at Delaware (12/30/19) and versus Towson (1/2/20) ... Also dished out a career-high six assists at Drexel ... Registered a season-high 13 points versus Delaware in the CAA Quarterfinals (3/8/20).

2018-19(RedshirtFreshman,Charleston):Playedinall33gamesoftheseason with 14 starts ... One of the Cougars' top defensive players ... Was the fourth-leading scorer on the team averaging 5.4 points per game and best 3-point shooter with a 40.0 percent accuracy beyond the arc ... Made his first career start versus Presbyterian College registering a career-high 15 points on 5-of-8 shooting from the field (11/6/18) ... Scored in double figures on six occasions including 10 points against Rhode Island (11/13/18) and 13 points at VCU (12/15/18) ... Recorded 14 points and a career-best five rebounds at Delaware (2/7/19) ... Had a career-high three steals twice against Northeastern (2/16/19) and at William & Mary (2/21/19) ... Dished out a career-high four assists versus Drexel in the CAA Quarterfinals (3/10/19).

2017-18 (Freshman, Charleston): Redshirted the 2017-18 season.

HIGH SCHOOL AND PERSONAL: Averaged 21 points, six assists, five rebounds and three steals per game as a senior while playing for Laney High School ... led the Wildcats to a region title and Class AAA state quarterfinals appearance ... honored as the All-Area Georgia Boys Co-Player of the Year by The Augusta Chronicle ... during four years of competition at Laney, the team compiled an 84-15 record and made three Final Four appearances in the state playoffs ... became the fifth player in school history to reach 1,000 points in a career ... was a fourtime first team all-state and first team all-region selection ... earned Freshman of the Year and first-team all-defense honors ... played one post-grad year of basketball at Notre Dame Preparatory School in Fitchburg, Mass. and averaged 22.3 points per game ... son of William and Sandra Jasper ... has one brother, Vonte, and one sister, Latoya.

		20	021-22	JASPER	GAME	-BY-GA	AME					ſ
Opp.	GS	Min.	FG-A	3FG-A	FT-A	O-D-T	PF	А	TO	BLK	STL	PTS
Morehead State	*	18	0-5	0-1	1-2	2-0-2	3	0	2	0	2	1
ULM	*	26	2-5	1-3	1-2	0-0-0	2	6	0	0	1	6
at USF	*	22	4-7	1-1	4-4	0-2-2	3	2	1	0	1	13
vs. UConn	*	39	3-8	1-3	2-2	1-2-3	3	3	0	0	0	9
vs. Loyola Chicago	*	23	1-9	0-3	1-2	0-0-0	1	6	1	0	0	3
vs. Syracuse	*	23	1-3	1-2	0-0	0-0-0	4	5	0	0	0	3
UCF	*	27	1-4	0-2	1-2	0-0-0	1	2	1	0	0	3
Yale	*	25	4-6	2-2	0-0	0-2-2	2	5	0	0	0	10
vs. Nebraska	*	27	2-5	2-4	0-0	0-0-0	2	5	1	0	5	6
North Alabama	*	26	2-6	2-4	2-2	0-2-2	1	1	0	0	0	8
at Saint Louis	*	20	2-4	1-3	0-0	1-0-1	2	1	0	0	0	5
Murray State	*	24	0-5	0-1	0-0	0-1-1	1	1	2	0	0	0
LSU	*	18	0-3	0-3	0-0	1-1-2	2	2	2	0	0	0
at South Carolina	*	23	4-5	2-2	3-4	0-0-0	3	3	2	1	0	13
Florida	*	20	1-4	0-3	2-2	0-0-0	3	4	1	0	1	4
at Alabama												
at Ole Miss												
Georgia												
Kentucky												
at Missouri												
Oklahoma												
Alabama												
at Georgia												
at Arkansas												
Texas A&M												
Vanderbilt												
at Florida												
Ole Miss												
at Tennessee												
at Mississippi State												
South Carolina												

	JASPER'S MI	SCELLANE	OUS STATS		
	2018-19	2019-20	2020-21	2021-22	Career
Games with 10+ Pts	6	13	16	3	38
Games with 20+ Pts	0	0	4	0	4
Games 5+ 3s	0	0	2	0	2
Games with 5+ Reb	2	1	5	0	8
Games with 10+ Reb	0	0	0	0	0
Games with 5+ Ast	0	2	3	5	10
Games with 10+ Ast	0	0	0	0	0
Games with 5+ Blk	0	0	0	0	0
Games with 5+ Stl	0	0	0	1	1
Double-Doubles	0	0	0	0	0

Field Goals 13 vs. Columbus State (2/20/21 Field Goals Att. 21 vs. Drexel (3/7/21 3-Pt. Field Goals 5 (twice 3-Pt. Field Goals Att. 10 vs. Drexel (3/7/21 Free Throws 10 vs. Towson (1/2/20 Free Throws Att. 10 vs. Towson (1/2/20 Assists 6 (three times Steals 5 vs. Nebraska (12/11/21		CAREER HIGHS
Field Goals 13 vs. Columbus State (2/20/21 Field Goals Att. 21 vs. Drexel (3/7/21 3-Pt. Field Goals 5 (twice 3-Pt. Field Goals Att. 10 vs. Drexel (3/7/21 Free Throws 10 vs. Towson (1/2/20 Free Throws Att. 10 vs. Towson (1/2/20 Assists 6 (three times Steals 5 vs. Nebraska (12/11/21	Points	38 vs. Columbus State (2/20/21)
Field Goals Att. 21 vs. Drexel (3/7/21 3-Pt. Field Goals 5 (twice 3-Pt. Field Goals Att. 10 vs. Drexel (3/7/21 Free Throws 10 vs. Towson (1/2/20 Free Throws Att. 10 vs. Towson (1/2/20 Assists 6 (three times Steals 5 vs. Nebraska (12/11/21	Rebounds	7 (twice)
3-Pt. Field Goals 5 (twice 3-Pt. Field Goals Att. 10 vs. Drexel (3/7/21 Free Throws 10 vs. Towson (1/2/20 Free Throws Att. 10 vs. Towson (1/2/20 Assists 6 (three times Steals 5 vs. Nebraska (12/11/21	Field Goals	13 vs. Columbus State (2/20/21)
3-Pt. Field Goals Att. 10 vs. Drexel (3/7/21 Free Throws 10 vs. Towson (1/2/20 Free Throws Att. 10 vs. Towson (1/2/20 Assists 6 (three times Steals 5 vs. Nebraska (12/11/21	Field Goals Att.	21 vs. Drexel (3/7/21)
3-Pt. Field Goals Att. 10 vs. Drexel (3/7/21 Free Throws 10 vs. Towson (1/2/20 Free Throws Att. 10 vs. Towson (1/2/20 Assists 6 (three times Steals 5 vs. Nebraska (12/11/21	3-Pt. Field Goals	5 (twice)
Free Throws Att. 10 vs. Towson (1/2/20 Assists 6 (three times Steals 5 vs. Nebraska (12/11/21		
Assists6 (three times Steals6 vs. Nebraska (12/11/21	Free Throws	10 vs. Towson (1/2/20)
Steals 5 vs. Nebraska (12/11/21	Free Throws Att.	10 vs. Towson (1/2/20)
Steals 5 vs. Nebraska (12/11/21	Assists	6 (three times)
	Steals	5 vs. Nebraska (12/11/21)
Blocks1 (four times	Blocks	1 (four times)

SEASON	TEAM	GP-GS	MIN/AVG	FG-FGA	FG%	3FG-3FGA	3FG%	FT-FTA	FT%	OFF	DEF	тот	AVG	PF-FO	Α	то	BLK	STL	PTS	AVG
2018-19	CC	33-14	836/25.3	55-139	.396	36-90	.400	32-42	.762	12	59	71	2.2	60-0	42	25	1	24	178	5.4
2019-20	CC	31-30	943/30.4	76-189	.402	36-99	.364	49-55	.891	15	38	53	1.7	64-1	53	26	1	28	237	7.6
2020-21	СС	19-19	623/32.8	108-247	.437	38-110	.345	42-48	.875	15	56	71	3.7	40-1	50	25	2	15	296	15.6
2021-22	AUB	15-15	365/24.3	27-79	.342	13-37	.351	17-22	.773	5	10	15	1.0	33-0	46	13	1	10	84	5.6
TOTAL FO	OR AUB	15-15	365/24.3	27-79	.342	13-37	.351	17-22	.773	5	10	15	1.0	33-0	46	13	1	10	84	5.6
тот	AL	98-78	2767/28.2	266-654	.407	123-336	.366	140-167	.838	47	163	210	2.1	197-2	191	89	5	77	795	8.1

WALKER KESSLER 7-1 • 245 Sophomore • Forward/Center Newnan, Ga. Woodward Academy



2020-21 (Freshman, North Carolina): Averaged 4.4 points, 3.2 rebounds and 0.9 blocks ... Shot 57.8 percent from the floor ... Earned co-ACC Freshman of the Week honors for his performances against Marquette on Feb. 24 and Florida State on Feb. 27 ... Scored 94 of his 127 points and made 38 of his 52 field goals in the last 11 games ... Scored in double figures five times with a season-high 20 at home against Florida State ... Grabbed 45 of his 94 rebounds (47.9 percent) on the offensive boards ... Set or matched season scoring and field goal highs in five straight games from February 13-27 ... First career double-double (16 points and 12 rebounds) and a season-high and UNC freshman record eight blocks in the ACC second round win over Notre Dame ... Set all-time ACC Tournament freshman record with eight blocks (previous was six by Duke's Mike Gminski in 1977 and Wake Forest's Tim Duncan in 1994) ... Previous UNC record for any ACC Tourney game was six by Eric Montross in 1994 ... Made 7 of 11 field goals, had five offensive rebounds and two steals ... Won UNC's defensive player of the game honors for the second time ... Blocked three shots in the home win over Duke ... Season- and game-high 20 points, nine field goals (in 10 attempts), five offensive rebounds, eight rebounds and four blocks in the 78-70 win over ACC-leading Florida State ... Started the second half vs. the Seminoles and went 7 for 7 from the floor for 14 points (four more than his previous game high) in 12:18 of second-half action ... Also won his first defensive player of the game award vs. FSU ... Made five field goals and matched his previous scoring high again with 10 points vs. Marquette ... Season-high three assists, all in the first half as UNC built a 48-29 lead, scored 10 points and had two steals against Louisville ... Then-season highs in points (10), rebounds (7) and assists (2) vs. Northeastern ... Led UNC with a then-season-high nine points and added five rebounds in 12 minutes at Virginia ... Had six points and four rebounds in four minutes in college debut vs. Charleston.

HIGH SCHOOL AND PERSONAL: Consensus five-star, top-25 prospect ... ranked 14th overall by ESPN, 22nd by 247 Sports and 24th by Rivals ... tabbed as the No. 1 player in the state of Georgia by ESPN and 247 Sports ... named a McDonald's All-American while playing at Woodward Academy in College Park, Ga. ... led the school to its first state title in its 120-year history ... averaged 17.8 points, 9.3 rebounds, 5.2 blocked shots, 1.3 steals and 1.2 assists as a senior ... earned a plethora of honors, including the Gatorade High School Player of the Year, Georgia's Mr. Basketball and the Atlanta Journal-Constitution's Georgia Player of the Year ... put up career totals of 2,003 points, 1,185 rebounds and 524 blocks as a prep ... also gained experience by participating in the 2019 minicamp for the USA Basketball Men's Junior National Team ... son of Dr. Chad and Andrea Kessler ... was selected as a member of the National Honor Society ... father played basketball at Georgia from 1983-87, scored 675 career points, won Academic All-America honors and was a fifth-round NBA Draft pick by the L.A. Clippers in 1987 ... brother, Houston, played at Georgia from 2013-17 ... uncle, the late Alec Kessler, earned All-SEC honors at Georgia, where he led the Bulldogs to the 1990 SEC championship ... Alec is Georgia's second-leading career scorer and was selected by Houston with the ninth pick in the 1990 NBA Draft.

		20	21-22	KESSLEI	RGAN	IE-BY-G	AME					
Opp.	GS	Min.	FG-A	3FG-A	FT-A	O-D-T	PF	А	TO	BLK	STL	PTS
Morehead State	*	25	3-7	0-4	0-2	2-4-6	1	2	1	5	2	6
ULM	*	18	1-3	0-1	0-0	0-4-4	4	0	2	3	0	2
at USF	*	23	2-5	0-1	1-2	2-5-7	0	0	0	4	1	5
vs. UConn	*	24	6-11	1-3	1-1	4-6-10	3	2	1	1	0	14
vs. Loyola Chicago	*	25	5-12	1-3	2-5	5-5-10	2	0	0	5	2	13
vs. Syracuse	*	15	3-3	0-0	0-0	1-2-3	4	0	1	1	0	6
UCF	*	31	8-14	0-3	1-1	4-10-14	2	2	1	6	2	17
Yale	*	8	0-2	0-1	0-0	1-1-2	0	1	1	4	0	0
vs. Nebraska	*	21	2-5	0-1	1-2	2-5-7	3	2	1	1	5	5
North Alabama	*	23	6-8	0-0	2-3	2-6-8	1	1	1	5	1	14
at Saint Louis	*	30	8-12	0-2	3-4	1-8-9	3	1	2	6	1	19
Murray State	*	26	5-7	1-2	2-4	2-5-7	1	0	0	7	0	13
LSU	*	28	6-8	1-1	3-4	3-7-10	3	1	2	11	0	16
at South Carolina	*	28	5-5	0-0	2-2	1-9-10	1	0	1	4	0	12
Florida	*	24	2-5	0-1	2-2	0-8-8	5	1	3	3	0	6
at Alabama												
at Ole Miss												
Georgia												
Kentucky												
at Missouri												
Oklahoma												
Alabama												
at Georgia												
at Arkansas												
Texas A&M												
Vanderbilt												
at Florida												
Ole Miss												
at Tennessee												
at Mississippi State												
South Carolina												

KESSLER'S MISCE	LLANEOUS STATS		
	2020-21	2021-22	Career
Games with 10+ Pts	5	8	13
Games with 20+ Pts	1	0	1
Games 5+ 3s	0	0	0
Games with 5+ Reb	7	12	19
Games with 10+ Reb	1	5	6
Games with 5+ Ast	0	0	0
Games with 10+ Ast	0	0	0
Games with 5+ Blk	1	7	8
Games with 5+ Stl	0	1	1
Double-Doubles	1	4	5
Triple-Doubles	0	1	1

	CAREER HIGHS
Points	20 vs. Florida State (2/27/21)
Rebounds	14 vs. UCF (12/1/21)
Field Goals	9 vs. Florida State (2/27/21)
Field Goals Att.	14 vs. UCF (12/1/21)
3-Pt. Field Goals	1 (five times)
3-Pt. Field Goals Att	4 vs. Morehead State (11/9/21)
Free Throws	3 (foir times)
Free Throws Att.	5 (twice)
Assists	3 vs. Louisville (2/20/21)
Steals	
Blocks	
Minutes	31 vs. UCF (12/1/21)

SEASON	TEAM	GP-GS	MIN/AVG	FG-FGA	FG%	3FG-3FGA	3FG%	FT-FTA	FT%	OFF	DEF	тот	AVG	PF-FO	Α	то	BLK	STL	PTS	AVG
2020-21	UNC	29-0	254/8.7	52-90	.578	1-4	.250	22-41	.537	45	49	94	3.2	35-0	9	16	25	15	127	4.4
2021-22	AUB	15-15	352/23.4	62-107	.579	4-23	.174	20-32	.625	30	85	115	7.7	33-1	13	17	64	14	148	9.9
TOTAL FO	R AUB	15-15	352/23.4	62-107	.579	4-23	.174	20-32	.625	30	85	115	7.7	33-1	13	17	64	14	148	9.9
тоти	AL	44-15	605/13.8	114-197	.579	5-27	.185	42-73	.575	75	134	209	4.8	68-1	22	33	89	29	275	6.3

ALLEN FLANIGAN 6-6 • 215 Junior • Guard Little Rock, Ark. Parkview Magnet HS



2020-21 (Sophomore): Averaged 14.3 points, 5.5 rebounds, 2.9 assists and 0.9 steals in 30.4 minutes per game ... started all 27 games was the team's primary scoring option ... was the most improved scorer in the SEC after raising his output by 11.1 from 3.2 points per game as a freshman to 14.3 points per tilt as a sophomore ... scoring average ranked 14th in the SEC ... was one of three players in the conference to average 14.0 points, 5.0 rebounds and 2.5 assists per game, joining Tre Mann (Florida) and Trendon Watford (LSU) ... averaged 14.7 points, 5.9 rebounds, 2.9 assists and 1.0 steals per game in league play ... was the only guard to rank in the top 15 in both points and rebounds per game in the SEC during conference play ... shot 45.5 percent from the floor, including 33.8 percent from 3, and 77.6 percent from free throw line ... made the sixth-most free throws in the SEC (97) and attempted the ninth-most free throws (125) ... was one of eight players in the SEC to have at least 350 points, 100 rebounds and 75 assists ... scored in double figures in 22 of team's 27 games, including six games with 20 or more points ... posted first career double-double with 19 points and 10 rebounds in SEC opener against Arkansas (Dec. 28) ... put up a career high 24 points against South Carolina (Jan. 23).

2019-20 (Freshman): Averaged 3.2 points, 2.7 rebounds, 0.4 assists and 0.3 steals in 13.7 minutes per game ... appeared in all 31 games ... earned first career start at Missouri (Feb. 15) ... third-best rebounding guard on the team at 2.7 boards per contest ... pulled down at least four rebounds 10 times, including seven times in SEC play ... was a perfect 4-for-4 and scored eight points in 12 minutes vs. Furman (Dec. 5) ... recorded career-highs in points (12) and rebounds (6) against Georgia (Jan. 11) ... matched career high with six boards in home win vs. Alabama (Feb. 12) ... followed up with six rebounds and hit season-best five free throws at Missouri (Feb. 15) ... posted nine points and five rebounds in 22 minutes at Tennessee (March 7).

HIGH SCHOOL AND PERSONAL: Labeled as a four-star by ESPN and a three-star by Rivals and 247Sports ... selected as the No. 1 player in Arkansas by ESPN and No. 3 by 247Sports ... attended Parkview Magnet High School where he played for his grand-father and local legend Alfred Flanigan ... won two state championships ... named the 5A Gatorade Arkansas Player of the Year ... also chosen as the district's top athlete ... played for the Joe Johnson Hawks in the adidas Gauntlet circuit, averaging 8.4 points, 3.6 rebounds and 1.2 assists per game ... led Hawks to 21-5 record and age division title in the Real Deal in the Rock ... son of Wes and Katrina Flanigan ... has two siblings: Collin and Mike ... father, Wes, was a four-year starter at point guard at Auburn from 1993-97 and is in the top 25 in program history with 1,228 career points ... father, Wes, was also an All-SEC selection in 1996 and is currently an assistant coach at Auburn ... enrolled in the College of Education.

		202	1-22 Fl	.ANIGA	N GAN	AE-BY-C	SAME	Ξ				
Opp.	GS	Min.	FG-A	3FG-A	FT-A	O-D-T	PF	А	TO	BLK	STL	PTS
Morehead State		DNP										
ULM		DNP										
at USF		DNP										
vs. UConn		DNP										
vs. Loyola Chicago		DNP										
vs. Syracuse		DNP										
UCF		DNP										
Yale		DNP										
vs. Nebraska		DNP										
North Alabama		DNP										
at Saint Louis		DNP										
Murray State		12	1-6	0-2	1-2	2-2-4	0	1	0	0	0	3
LSU	*	28	4-8	2-4	0-2	0-6-6	2	1	3	0	3	10
at South Carolina		DNP										
Florida		19	4-5	0-1	0-0	0-3-3	1	1	2	0	1	19
at Alabama												
at Ole Miss												
Georgia												
Kentucky												
at Missouri												
Oklahoma												
Alabama												
at Georgia												
at Arkansas												
Texas A&M												
Vanderbilt												
at Florida												
Ole Miss												
at Tennessee												
at Mississippi State												
South Carolina												

FLANIGAN'S I	MISCELLAN	EOUS STAT	ſS	
	2019-20	2020-21	2021-22	Career
Games with 10+ Pts	1	20	1	22
Games with 20+ Pts	0	5	0	5
Games 5+ 3s	0	0	0	0
Games with 5+ Reb	6	15	1	22
Games with 10+ Reb	0	1	0	1
Games with 5+ Ast	0	5	0	5
Games with 10+ Ast	0	0	0	0
Games with 5+ Blk	0	0	0	0
Games with 5+ Stl	0	0	0	0
Double-Doubles	0	1	0	1

	CAREER HIGHS
Points	24 at South Carolina (1/23/21)
Rebounds	10 vs. Arkansas (12/30/20)
Field Goals	8 at Kentucky (2/13/21)
Field Goals Att.	14 (four times)
3-Pt. Field Goals	4 (four times)
3-Pt. Field Goals Att.	7 (five times)
Free Throws	8 vs. Kentucky (1/16/21)
Free Throws Att.	11 vs. Tennessee (2/27/21)
Assists	6 (twice)
Blocks	1 (nine times)
Steals	4 at Arkansas (1/20/21)
Minutes	

SEASON	TEAM	GP-GS	MIN/AVG	FG-FGA	FG%	3FG-3FGA	3FG%	FT-FTA	FT%	OFF	DEF	тот	AVG	PF-FO	Α	то	BLK	STL	PTS	AVG
2019-20	AUB	31-3	424/13.7	39-99	.394	5-35	.143	17-37	.459	24	59	83	2.7	52-0	11	25	4	8	100	3.2
2020-21	AUB	27-27	821/30.4	122-268	.455	44-130	.338	97-125	.776	27	122	149	5.5	62-0	78	89	5	24	385	14.3
2021-22	AUB	3-1	60/20.1	9-19	.474	2-7	.286	1-4	.250	2	11	13	4.3	3-0	3	5	0	4	21	7.0
тот	AL	61-31	1306/21.4	170-386	.440	51-172	.297	115-166	.693	53	192	245	4.0	117-0	92	119	9	36	506	8.3

AUBURN MEN'S BASKETBALL

23

BABATUNDE AKINGBOLA

6-10 • 245 Junior • Center Ogun, Nigeria McEachern HS



2020-21 (Sophomore): Averaged 1.9 points, 2.6 rebounds and 0.9 blocks in 11.0 minutes per game ... appeared in all 27 games off the bench ... blocked a shot in 15 games, including five games with two or more blocked shots ... set career highs in points (seven), rebounds (eight) and minutes played (26) in the season opener against Saint Joseph's (Nov. 26) ... also made first career 3-pointer in that game ... swatted a career-high five shots in only eight minutes against Missouri (Jan. 26) ... was the only player in the country to have at least five blocks in eight or fewer minutes during the 2020-21 campaign and one of just five players to accomplish the feat in the last decade ... grabbed multiple rebounds in 12 of his last 15 games ... named to the SEC Academic Honor Roll.

2019-20 (Freshman): Averaged 0.2 points, 0.3 rebounds and 0.4 blocks in 2.3 minutes per game ... appeared in 13 games off the bench, including five in SEC play ... blocked a pair of shots in the first minute his career minute at South Alabama (Nov. 12) ... pulled down a pair of rebounds in five minutes of action vs. New Mexico (Nov. 25) ... scored his first career points with a dunk against Lipscomb (Dec. 29) ... saw a career-high six minutes in regular-season finale at Tennessee (March 7) and blocked a shot.

HIGH SCHOOL AND PERSONAL: Labeled as a four-star prospect by Rivals and a three-star by 247Sports and ESPN ... tabbed as the No. 15 player in Georgia by 247Sports and ESPN ... played at McEachern High School ... was a two-time all-state selection ... team made the Final Four ... averaged 6.0 points, 6.1 rebounds, 3.0 blocks and 1.1 assists per game ... competed with Athletes of Tomorrow on the Nike EYBL circuit ... had 70 rebounds to go along with 27 blocks and shot 56 percent from the floor in 10 games for AOT during Nike 17U circuit ... led team to third-place finish at the 45th annual City of Palms Classic ... son of Akintayo and Temitayo Akingbola ... has four sisters: Yinka, Laide, Kemi and Lola ... goes by the nickname "Stretch" ... enrolled in the Harbert College of Business.

	CAREER HIGHS
Points	7 vs. Saint Joseph's (11/26/20)
Rebounds	8 vs. Saint Joseph's (11/26/20)
Field Goals	
Field Goals Att.	5 vs. Saint Joseph's (11/26/20)
3-Pt. Field Goals	1 vs. Saint Joseph's (11/26/20)
3-Pt. Field Goals Att.	2 vs. Yale (12/4/21)
Free Throws	2 (three times)
Free Throws Att.	5 vs. Saint Joseph's (11/26/20)
Assists	2 vs. Appalachian State (12/22/20)
Blocks	5 vs. Missouri (1/26/21)
Steals	
Minutes	26 vs. Saint Joseph's (11/26/20)


	202	I-22 AI	KINGBO	LA GA	ME-BY-	GAN	IE _		_	_	_
Opp. G	S Min.	FG-A	3FG-A	FT-A	O-D-T	PF	А	TO	BLK	STL	PTS
Morehead State	2	0-0	0-0	0-0	0-0-0	0	0	0	0	0	0
ULM	DNP										
at USF	DNP										
vs. UConn	1	0-0	0-0	0-0	0-0-0	0	0	0	0	0	0
vs. Loyola Chicago	DNP										
vs. Syracuse	DNP										
UCF	DNP										
Yale	8	0-2	0-2	0-0	0-2-2	1	0	1	3	0	0
vs. Nebraska	5	1-2	0-1	0-0	0-2-2	0	1	0	0	0	2
North Alabama	3	0-2	0-0	0-0	0-1-1	1	0	1	0	0	0
at Saint Louis	DNP										
Murray State	DNP										
LSU	DNP										
at South Carolina	DNP										
Florida	DNP										
at Alabama											
at Ole Miss											
Georgia											
Kentucky											
at Missouri											
Oklahoma											
Alabama											
at Georgia											
at Arkansas											
Texas A&M											
Vanderbilt											
at Florida											
Ole Miss											
at Tennessee											
at Mississippi State											
South Carolina											

AKINGBOLA	'S MISCELLAN	NEOUS STA	TS	
	2019-20	2020-21	2021-22	Career
Games with 10+ Pts	0	0	0	0
Games with 20+ Pts	0	0	0	0
Games 5+ 3s	0	0	0	0
Games with 5+ Reb	0	4	0	4
Games with 10+ Reb	0	0	0	0
Games with 5+ Ast	0	0	0	0
Games with 10+ Ast	0	0	0	0
Games with 5+ Blk	0	1	0	1
Games with 5+ Stl	0	0	0	0
Double-Doubles	0	0	0	0

SEASON	TEAM	GP-GS	MIN/AVG	FG-FGA	FG%	3FG-3FGA	3FG%	FT-FTA	FT%	OFF	DEF	тот	AVG	PF-FO	A	то	BLK	STL	PTS	AVG
2019-20	AUB	13-0	29/2.3	1-4	.250	0-1	.000	0-0	.000	1	3	4	0.3	7-0	2	3	5	0	2	0.2
2020-21	AUB	27-0	295/10.9	21-44	.477	1-4	.250	8-23	.348	35	34	69	2.6	49-0	5	16	25	9	51	1.9
2021-22	AUB	5-0	18/3.7	1-6	.167	0-3	.000	0-0	.000	0	5	5	1.0	2-0	1	2	3	0	2	0.4
тоти	AL	45-0	343/7.6	23-54	.426	1-8	.125	8-23	.348	36	42	78	1.7	58-0	8	21	33	9	55	1.2

LIOR BERMAN 6-4 • 215

Junior • Guard Birmingham, Ala. Mountain Brook HS



2020-21 (Sophomore): Averaged 1.2 points in 2.7 minutes per game ... appeared in 11 games off the bench, including eight in SEC play ... shot 36.4 percent from beyond the arc ... first career points came on a 3-pointer vs. Troy (Dec. 19) ... scored a career-high six in 2-of-4 from shooting from downtown at South Carolina (Jan. 23) ... buried a 3 and completed a 4-point play at Alabama (March 2) ... named to the SEC Academic Honor Roll.

2019-20 (Freshman): Appeared in two games off the bench ... first career action came against CSUN (Nov. 15) ... also appeared vs. Colgate (Nov. 18) ... named to AD Honor Roll after maintaining a 3.5 or higher combined GPA for the previous spring and fall semesters.

HIGH SCHOOL AND PERSONAL: Played at Mountain Brook High School under head coach Bucky McMillan ... led team to No. 5 national ranking by USA Today and MaxPreps during senior season ... selected to the state finals all-tournament team, all-region team and all-area team ... won three state championships during sophomore, junior and senior campaigns ... team went 95-13 in three years as a starter ... also competed at the 2017 World Maccabiah Games where he won a gold medal with Team USA ... son of Elan and Jennifer Berman ... has two siblings: Josie and Lev ... grandfather, Floyd Berman, ran track and played lacrosse at Virginia ... uncle, Dan Berman, played baseball at Brandeis ... grandfather, Eddie Phillips, played football at East Mississippi ... enrolled in the College of Architecture, Design, and Construction.

		202	1-22 B	ERMAN	'S GAN	1E-BY-C	SAME	Ξ	_		_	
Opp.	GS	Min.	FG-A	3FG-A	FT-A	O-D-T	PF	А	TO	BLK	STL	PTS
Morehead State		7	1-3	0-2	0-0	0-0-0	0	0	0	0	0	2
ULM		3	0-0	0-0	0-0	0-0-0	0	0	0	0	0	0
at USF		9	1-2	0-0	0-0	3-0-3	0	1	0	0	0	2
vs. UConn		DNP										
vs. Loyola Chicago		8	1-1	0-0	0-0	0-1-1	2	0	0	0	0	2
vs. Syracuse		8	2-3	2-2	0-0	0-0-0	2	0	0	0	0	6
UCF		13	2-3	2-2	0-0	1-1-2	3	0	0	0	0	6
Yale		12	0-4	0-1	0-0	0-1-1	1	0	2	0	1	0
vs. Nebraska		19	3-6	2-3	0-0	0-0-0	1	1	0	0	1	8
North Alabama		17	1-4	0-0	0-0	2-2-4	1	1	0	1	1	2
at Saint Louis		16	2-2	1-1	0-1	1-0-1	4	0	0	0	0	5
Murray State		13	1-2	1-1	0-0	0-0-0	2	1	0	0	1	3
LSU		9	1-3	0-1	0-0	1-1-2	0	0	0	0	0	2
at South Carolina		11	1-3	0-1	0-0	0-0-0	1	1	0	0	0	2
Florida		6	0-1	0-1	0-0	0-0-0	0	0	1	0	1	0
at Alabama												
at Ole Miss												
Georgia												
Kentucky												
at Missouri												
Oklahoma												
Alabama												
at Georgia												
at Arkansas												
Texas A&M												
Vanderbilt												
at Florida												
Ole Miss												
at Tennessee												
at Mississippi State												
South Carolina												

	CAREER HIGHS
Points	8 vs. Nebraska (12/11/21)
	4 vs. North Alabama (12/14/21)
Field Goals	3 vs. Nebraska (12/11/21)
Field Goals Att.	6 vs. Nebraska (12/11/21)
3-Pt. Field Goals	2 (four times)
3-Pt. Field Goals Att.	4 at South Carolina (1/23/21)
Free Throws	1 at Alabama (3/2/21)
Free Throws Att.	1 (twice)
Assists	1 (five times)
Steals	1(four times)
Blocks	1 vs. North Alabama (12/14/21)
Minutes	19 vs. Nebraska (12/11/21)

BERMAN'S MISCEL	LANEOUS STATS		
	2020-21	2021-22	Career
Games with 10+ Pts	0	0	0
Games with 20+ Pts	0	0	0
Games 5+ 3s	0	0	0
Games with 5+ Reb	0	0	0
Games with 10+ Reb	0	0	0
Games with 5+ Ast	0	0	0
Games with 10+ Ast	0	0	0
Games with 5+ Blk	0	0	0
Games with 5+ Stl	0	0	0
Double-Doubles	0	0	0

SEASON	TEAM	GP-GS	MIN/AVG	FG-FGA	FG%	3FG-3FGA	3FG%	FT-FTA	FT%	OFF I	DEF	тот	AVG	PF-FO	A	то	BLK	STL	PTS	AVG
2019-20	AUB	2-0	3/1.4	0-1	.000	0-0	.000	0-0	.000	0	0	0	0.0	0-0	0	0	0	0	0	0.0
2020-21	AUB	11-0	29/2.7	4-12	.333	4-11	.364	1-1	1.000	0	2	2	0.2	1-0	0	0	0	0	13	1.2
2021-22	AUB	14-0	157/11.2	16-37	.432	8-15	.533	0-1	.000	8	6	14	1.0	17-0	5	3	1	5	40	2.9
тоти	4L	27-0	189/7.0	20-50	.400	12-26	.462	1-2	.500	8	8	16	0.6	18-0	5	3	1	5	53	2.0

DEVAN CAMBRIDGE

6-6 • 215 Junior • Guard Nashville, Tenn. Hillcrest Prep (Ariz.)



2020-21 (Sophonmore): Averaged 8.9 points, 3.6 rebounds, 0.9 steals, 0.7 assists and 0.6 blocks in 25.3 minutes per game ... appeared in all 27 games and earned 19 starts ... scored in double figures 14 times, including 11 of his last 16 games ... more than doubled his scoring output from a season ago, improving from 4.2 points per game as a freshman to 8.9 points per contest as a sophomore ... averaged 9.9 points, 3.7 rebounds and 1.1 steals per game during SEC play ... shot 37.6 percent from the floor overall and 41.6 percent in league-only games ... finished third on the team with 41 3-pointers made ... knocked down three or more 3s in a game six times with five coming against SEC foes ... in his first collegiate start, posted first career double-double with 13 points and a career-high 10 rebounds against Saint Joseph's (Nov. 26) ... blocked a career-high five shots in win over Georgia on (Jan. 13) ... with Jaylin Williams, became only set of teammates in Division I to block at least five shots in the same game this in 2020-21 ... posted season-high 16 points against Ole Miss (Feb. 6) ... named to the SEC Academic Honor Roll.

2019-20 (Freshman): Averaged 4.2 points, 2.3 rebounds, 0.4 blocks and 0.4 steals in 13.2 minutes per game ... played in all 31 games off the bench ... led team in blocks and steals three times and scoring once ... played 10-plus minutes 17 times ... was team's second-best three-point shooter at 37 percent (27-of-73) ... scored career-high 26 points on 10-of-14 shooting vs. South Carolina (Jan. 22) ... 26 points were the most points scored by an Auburn freshman since Danjel Purifoy scored 27 points in back-to-back games in 2016 ... knocked down career-high seven 3-pointers en route to 21 points against LSU (Feb. 8) ... scored four or more points in 12 games and had at least eight points in four of his last eight games ... pulled down four or more rebounds in seven games with five heading into SEC play ... racked up a block or a steal 15 times ... named to AD Honor Roll after maintaining a 3.5 or higher combined GPA for the previous spring and fall semesters.

HIGH SCHOOL AND PERSONAL: Labeled as a three-star by both Rivals and 247Sports ... tabbed as the No. 8 player in the state of Arizona by 247Sports ... averaged 13 points, 6.5 rebounds, 2.3 blocks and 1.7 steals in 22 games during senior season for Hillcrest Prep in Phoenix, Ariz ... Shot 49 percent from the field, including 38 percent from three ... played on the Nike EYBL circuit with Athletes of Tomorrow, averaging 15.1 points, 5.1 rebounds, 1.3 assists and 1.3 blocks per game in 13 games ... son of Desmond Cambridge and Teon Cotton ... has six siblings: Desmond Jr., Jalon, Jaloni, Jasiah, Jordyn and Kennedy ... father, Desmond Sr., was an all-conference player at Alabama A&M where he set the NCAA record for steals in a season with 160 - a record that still stands after the 2018-19 season - while also averaging 20.7 points per game ... brother, Desmond Jr., is a junior on the basketball team at Nevada ... enrolled in the College of Education.

Morehead State * ULM * at USF * vs. UConn * vs. Loyola Chicago * vs. Syracuse * UCF * Yale * vs. Nebraska * North Alabama * at Saint Louis * LSU \$	Min. 24 19 30 22 26 24 22 22 22 22	FG-A 4-7 1-6 3-10 2-4 3-4 4-8 3-8	3FG-A 1-3 0-4 0-6 1-2 1-2 2-5	FT-A 2-2 0-0 0-0 1-2 0-0	O-D-T 2-2-4 1-2-3 1-1-2 1-1-2	PF 0 1 3	A 1 0 3	TO 0 0	BLK 0 0	STL 0 0	11
ULM * at USF * vs. UConn * vs. Syracuse * UCF * Yale * North Alabama * at Saint Louis * Murray State *	19 30 22 26 24 22 22 22	1-6 3-10 2-4 3-4 4-8 3-8	0-4 0-6 1-2 1-2	0-0 0-0 1-2	1-2-3 1-1-2	1	0	0	0		11
at USF * vs. UConn * vs. Lyoola Chicago * UCF * Yale * Vs. Nebraska * North Alabama * at Saint Louis * Murray State * LSU \$	30 22 26 24 22 22 22	3-10 2-4 3-4 4-8 3-8	0-6 1-2 1-2	0-0 1-2	1-1-2	3				0	
vs. UConn * vs. Loyola Chicago * vs. Syracuse * UCF * Yale * vs. Nebraska * North Alabama * at Saint Louis * Murray State * LSU *	22 26 24 22 22	2-4 3-4 4-8 3-8	1-2 1-2	1-2			3	1			2
vs. Evolunt vs. Loyola Chicago * vs. Syracuse * UCF * Yale * vs. Nebraska * North Alabama * at Saint Louis * Murray State * LSU 1	26 24 22 22	3-4 4-8 3-8	1-2		1-1-2			1	0	0	6
vs. Syracuse * UCF * Yale * vs. Nebraska * North Alabama * at Saint Louis * Murray State * LSU I	24 22 22	4-8 3-8		0-0		2	0	2	0	2	6
Vs. Synduse UCF * Yale * vs. Nebraska * North Alabama * at Saint Louis * Murray State * LSU 1	22 22	3-8	2-5	0.0	0-2-2	4	1	1	1	2	7
Yale * vs. Nebraska * North Alabama * at Saint Louis * Murray State * LSU I	22			0-0	2-3-5	2	2	2	1	2	10
vs. Nebraska * North Alabama * at Saint Louis * Murray State * LSU I			2-6	0-0	1-1-2	2	0	1	1	1	8
North Alabama * at Saint Louis * Murray State * LSU I	22	3-9	2-6	2-2	3-7-10	1	1	0	1	0	10
at Saint Louis * Murray State * LSU I		6-8	2-3	0-0	0-0-0	1	2	0	0	0	14
Murray State * LSU I	25	4-5	2-2	3-4	1-4-5	2	0	1	0	1	13
LSU I	20	0-2	0-1	0-0	1-1-2	3	1	2	0	1	0
	20	2-5	1-4	2-2	1-1-2	3	0	3	0	1	7
	DNP										
at South Carolina *	25	1-4	1-2	1-3	1-4-5	1	0	0	0	1	4
Florida *	16	2-4	0-0	0-0	1-1-2	0	0	1	0	0	4
at Alabama											
at Ole Miss											
Georgia											
Kentucky											
at Missouri											
Oklahoma											
Alabama											
at Georgia											
at Arkansas											
Texas A&M											
Vanderbilt											
at Florida											
Ole Miss											
at Tennessee											
at Mississippi State											
South Carolina											

CAMBRIDGE'	S MISCELLAN	NEOUS STA	TS	
	2019-20	2020-21	2021-22	Career
Games with 10+ Pts	4	14	5	23
Games with 20+ Pts	2	0	0	2
Games 5+ 3s	2	1	0	3
Games with 5+ Reb	3	8	4	15
Games with 10+ Reb	0	1	1	2
Games with 5+ Ast	0	0	0	0
Games with 10+ Ast	0	0	0	0
Games with 5+ Blk	0	1	0	1
Games with 5+ Stl	0	0	0	0
Double-Doubles	0	1	1	2

	CAREER HIGHS
Points	26 vs. South Carolina (1/22/20)
Rebounds	10 (twice)
	10 vs. South Carolina (1/22/20)
Field Goals Att.	17 vs. Tennessee (2/27/21)
3-Pt. Field Goals	7 vs. LSU (2/8/20)
3-Pt. Field Goals Att.	11 vs. South Alabama (12/4/20)
Free Throws	4 (three times)
Free Throws Att.	8 vs. Saint Joseph's (11/26/20)
Assists	3 (twice)
Blocks	5 at Georgia (1/13/21)
Steals	3 (three times)
Minutes	38 vs. Ole Miss (2/6/21)

SEASON T	EAM	GP-GS	MIN/AVG	FG-FGA	FG%	3FG-3FGA	3FG%	FT-FTA	FT%	OFF	DEF	тот	AVG	PF-FO	Α	то	BLK	STL	PTS	AVG
2019-20 A	AUB	31-0	408/13.2	49-115	.426	27-79	.342	5-18	.278	20	51	71	2.3	34-0	4	22	11	12	130	4.2
2020-21 A	AUB	27-19	683/25.3	86-229	.376	41-143	.287	28-48	.583	28	69	97	3.6	46-0	20	37	15	24	241	8.9
2021-22 A	AUB	14-14	319/22.8	38-84	.452	15-46	.326	11-15	.733	16	30	46	3.3	25-0	11	14	4	11	102	7.3
TOTAL	-	72-33	1410/19.6	173-428	.404	83-268	.310	44-81	.543	64	150	214	3.0	105-0	35	73	30	47	473	6.6

DYLAN CARDWELL

6-11 • 250 Sophomore • Center Augusta, Ga. McEachern HS



2020-21 (Freshman): Averaged 3.8 points, 3.6 rebounds, 0.6 blocks and 0.5 assists in 15.1 minutes per game ... played in all 27 games off the bench ... shot a team-best 70.5 percent from the floor ... shooting percentage was third-highest among SEC players who have attempted at least 50 shots ... was the only player in the country to shoot better than 70 percent from the floor and total at least 90 rebounds and 15 blocks in 2020-21 ... led the team with 49 offensive rebounds ... pulled down four-plus rebounds in 14 games, including a career-high eight boards against Kentucky (Jan. 16) ... recorded career-high three steals vs. Georgia (Jan. 13) ... scored career-high 10 points on 5-of-7 shooting against Ole Miss (Feb. 6) ... made first career 3-pointer on a fadeaway shot as the shot clock was expiring in the season finale vs. Mississippi State (March 6).

HIGH SCHOOL AND PERSONAL: Tabbed as a 4-star prospect by Rivals and a 3-star prospect by 247Sports and ESPN ... ranked 125th overall in the 2020 class by Rivals and 151st by 247Sports ... chosen as a top-15 player in the state of Georgia by 247Sports (13) and ESPN (14) ... listed as the No. 15 center by Rivals and the No. 25 center by 247Sports ... tabbed as the 56th-best player in his region by ESPN ... played two seasons at Oak Hill Academy (Va.) before transferring back to McEachern High School (Ga.) for senior season ... averaged 3.8 points and 3.8 rebounds, while shooting 68 percent from the floor as a junior ... on the AAU circuit, played for Athletes of Tomorrow ... averaged 6.7 points, 8.7 rebounds and 2.2 blocks per game on the Nike EYBL circuit ... at the 2019 Peach Jam, averaged 5.2 points, seven rebounds and 2.5 blocks per contest.

		202	1-22 C	ARDWE	LL GAI	ME-BY-0	GAM	E				
Opp.	GS	Min.	FG-A	3FG-A	FT-A	O-D-T	PF	А	TO	BLK	STL	PTS
Morehead State		12	1-1	0-0	0-0	1-1-2	1	0	0	1	2	2
ULM		15	1-3	0-0	0-0	4-3-7	2	1	0	2	2	2
at USF		9	0-0	0-0	0-0	2-0-2	0	0	1	1	0	0
vs. UConn		7	0-0	0-0	0-0	1-0-1	1	0	0	0	0	0
vs. Loyola Chicago		9	1-1	0-0	0-0	0-2-2	1	0	0	0	1	2
vs. Syracuse		17	3-3	0-0	0-0	3-3-6	3	0	0	1	0	6
UCF		7	0-0	0-0	0-0	1-1-2	4	1	0	1	1	0
Yale		16	5-6	0-0	0-0	4-2-6	1	2	1	3	0	10
vs. Nebraska		11	1-2	0-0	0-0	2-1-3	0	0	1	2	0	2
North Alabama		14	1-2	0-0	0-0	1-3-4	2	1	0	3	1	2
at Saint Louis		9	1-2	0-0	0-0	1-2-3	2	1	0	2	0	2
Murray State		12	2-3	0-0	0-0	2-2-4	2	1	0	1	0	4
LSU		12	0-1	0-0	0-2	1-0-1	1	0	1	2	0	0
at South Carolina		11	2-2	0-0	1-2	0-0-0	2	2	0	1	4	5
Florida		13	0-1	0-0	0-0	3-4-7	3	1	0	2	1	0
at Alabama												
at Ole Miss												
Georgia												
Kentucky												
at Missouri												
Oklahoma												
Alabama												
at Georgia												
at Arkansas												
Texas A&M												
Vanderbilt												
at Florida												
Ole Miss												
at Tennessee												
at Mississippi State												
South Carolina												

	CAREER HIGHS
Points	10 vs. Ole Miss (2/6/21), vs. Yale (12/4/21)
Rebounds	8 vs. Kentucky (1/16/21)
Field Goals	5 vs. Ole Miss (2/6/21)
Field Goals Att.	7 (twice)
3-Pt. Field Goals	
3-Pt. Field Goals Att.	1 vs. Mississippi State (3/6/21)
Free Throws	
Free Throws Att.	7 vs. Missouri (1/26/21)
Assists	3 vs. Saint Joseph's (11/26/20)
Blocks	3 (twice)
Steals	4 at South Carolina (1/4/22)
Minutes	29 vs. Ole Miss (2/6/21)

CARDWELL'S MISCELLA	NEOUS STAT	rs	
	2020-21	2021-22	Career
Games with 10+ Pts	1	1	2
Games with 20+ Pts	0	0	0
Games 5+ 3s	0	0	0
Games with 5+ Reb	8	4	12
Games with 10+ Reb	0	0	0
Games with 5+ Ast	0	0	0
Games with 10+ Ast	0	0	0
Games with 5+ Blk	0	0	0
Games with 5+ Stl	0	0	0
Double-Doubles	0	0	0

SEASON TEAM	GP-GS	MIN/AVG	FG-FGA	FG%	3FG-3FGA	3FG%	FT-FTA	FT%	OFF	DEF	тот	AVG	PF-FO	Α	то	BLK	STL	PTS	AVG
2020-21 AUB	27-0	409/15.1	43-61	.705	1-1	1.000	16-28	.571	49	49	98	3.6	57-1	13	41	17	12	103	3.8
2021-22 AUB	15-0	179/11.9	18-27	.667	0-0	.000	1-4	.250	26	24	50	3.3	25-0	10	4	22	12	37	2.5
TOTAL	42-0	588/14.0	61-88	.693	1-1	1.000	17-32	.531	75	73	148	3.5	82-1	23	45	39	24	140	3.3

Att.

9121

8012

9121

9121

8528

9121

2021-22 SEASON STATISTICS



i.

2021-22 Auburn Men's Basketball Combined Team Statistics All games

Game Records					Score by Periods				
Record	Overall	Home	Away	Neutral	Team	1st	2nd	ОТ	тот
ALL GAMES	14-1	8-0	3-0	3-1		568	615	26	1209
CONFERENCE	3-0	2-0	1-0	0-0	Auburn			20	
NON-CONFERENCE	11-1	6-0	2-0	3-1	Opponents	461	480	32	973

					Tota	I	3-Poi	nt	F-Thre	ow		Rebo	ounds									
NO.	Player	GP-GS	MIN	AVG	FG-FGA	FG%	3FG-3FGA	3FG%	FT-FTA	FT%	OFF	DEF	тот	AVG	PF	DQ	Α	то	BLK	STL	PTS	AVG
10	SMITH, Jabari	15-15	395:27	26.4	77-173	.445	34-76	.447	45-55	.818	9	87	96	6.4	29	1	32	26	13	22	233	15.5
0	JOHNSON, K.D.	15-12	381:00	25.4	61-151	.404	22-65	.338	48-69	.696	6	28	34	2.3	41	0	19	24	0	33	192	12.8
1	GREEN JR., Wendell	15-3	381:03	25.4	63-152	.414	28-76	.368	37-44	.841	10	51	61	4.1	23	0	69	37	0	20	191	12.7
13	KESSLER, Walker	15-15	351:44	23.4	62-107	.579	4-23	.174	20-32	.625	30	85	115	7.7	33	1	13	17	64	14	148	9.9
2	WILLIAMS, Jaylin	14-0	248:26	17.7	43-82	.524	6-24	.250	12-17	.706	13	26	39	2.8	25	0	16	17	10	6	104	7.4
35	CAMBRIDGE, Devan	14-14	319:04	22.8	38-84	.452	15-46	.326	11-15	.733	16	30	46	3.3	25	0	11	14	4	11	102	7.3
22	FLANIGAN, Allen	3-1	60:24	20.1	9-19	.474	2-7	.286	1-4	.250	2	11	13	4.3	3	0	3	5	0	4	21	7.0
12	JASPER, Zep	15-15	364:44	24.3	27-79	.342	13-37	.351	17-22	.773	5	10	15	1.0	33	0	46	13	1	10	84	5.6
5	MOORE, Chris	14-0	153:56	11.0	15-33	.455	0-5	.000	10-15	.667	15	15	30	2.1	15	0	4	10	4	7	40	2.9
24	BERMAN, Lior	14-0	156:35	11.2	16-37	.432	8-15	.533	0-1	.000	8	6	14	1.0	17	0	5	3	1	5	40	2.9
44	CARDWELL, Dylan	15-0	178:48	11.9	18-27	.667	0-0	.000	1-4	.250	26	24	50	3.3	25	0	10	4	22	12	37	2.5
14	COOK, Preston	9-0	13:03	1.5	4-5	.800	3-4	.750	1-2	.500	1	1	2	0.2	1	0	1	0	0	1	12	1.3
25	LEOPARD, Chandler	7-0	11:22	1.6	1-4	.250	1-4	.250	0-0	.000	0	1	1	0.1	0	0	0	0	0	0	3	0.4
23	AKINGBOLA, Babatunde	5-0	18:30	3.7	1-6	.167	0-3	.000	0-0	.000	0	5	5	1.0	2	0	1	2	3	0	2	0.4
21	CRESSMAN, Ty	2-0	02:20	1.2	0-0	.000	0-0	.000	0-0	.000	0	0	0	0.0	0	0	0	0	0	0	0	0.0
33	MAASDORP, Chase	6-0	09:19	1.6	0-0	.000	0-0	.000	0-1	.000	0	0	0	0.0	1	0	1	0	0	0	0	0.0
20	SOBERA, Carter	3-0	05:17	1.8	0-0	.000	0-0	.000	0-2	.000	0	4	4	1.3	1	0	0	1	0	1	0	0.0
Теа	im										37	30	67					8				
Tot	tal	15	3051		435-959	.454	136-385	.353	203-283	.717	178	414	592	39.5	274	2	231	181	122	146	1209	80.6
QD	ponents	15	3050		334-872	.383	104-330	.315	201-292	.688	163	374	537	35.8	253	9	161	248	52	106	973	64.9

Team Statistics

Team Bracistics			Team Resu
	AUB	OPP	Date
Scoring	1209	973	11/09/2021
Points per game	80.6	64.9	11/12/2021
Scoring margin	+15.7	-	11/19/2021
Field goals-att	435-959	334-872	11/24/2021
Field goal pct	.454	.383	11/25/2021
3 point fg-att	136-385	104-330	11/26/2021
3-point FG pct	.353	.315	12/01/2021
3-pt FG made per game	9.1	6.9	12/04/2021
Free throws-att	203-283	201-292	12/11/2021
Free throw pct	.717	.688	12/14/2021
F-Throws made per game	13.5	13.4	12/18/2021
Rebounds	592	537	12/22/2021
Rebounds per game	39.5	35.8	12/29/2021
Rebounding margin	+3.7	-	01/04/2022
Assists	231	161	01/08/2022
Assists per game	15.4	10.7	
Turnovers	181	248	
Turnovers per game	12.1	16.5	
Turnover margin	+4.5	-	
Assist/turnover ratio	1.3	0.6	
Steals	146	106	
Steals per game	9.7	7.1	
Blocks	122	52	
Blocks per game	8.1	3.5	
Winning streak	11	-	
Home win streak	8	-	
Attendance	72968	20580	
Home games-Avg/Game	8-9121	3-6860	
Neutral site-Avg/Game		4-2918	

eam Results			
Date	Opponent		Score
11/09/2021	Morehead St.	W	77-54
11/12/2021	LaMonroe	W	93-65
11/19/2021	at South Fla.	W	58-52
11/24/2021	vs UConn	Lot2	109-115
11/25/2021	vs Loyola Chicago	W	62-53
11/26/2021	vs Syracuse	W	89-68
12/01/2021	UCF	w	85-68
12/04/2021	Yale	w	86-64
12/11/2021	vs Nebraska	W	99-68
12/14/2021	North Ala.	W	70-44

w

w

W

w

w

74-70

71-58

70-55

81-66

85-73

at Saint Louis

at South Carolina

Murray St.

LSU

Florida

2021-22 SEASON STATISTICS



1

2021-22 Auburn Men's Basketball Combined Team Statistics In Conference games

Game Records					Score by Periods				
Record	Overall	Home	Away	Neutral	Team	1st	2nd	ОТ	тот
ALL GAMES	3-0	2-0	1-0	0-0		-	101	0	236
CONFERENCE	3-0	2-0	1-0	0-0	Auburn	115	121	0	
NON-CONFERENCE	0-0	0-0	0-0	0-0	Opponents	80	114	0	194

Team Box Score

No	Player				Tota	al	3-Poir	nt	F-Th	row		Reb	ound	5								
140.	Flayer	GP-GS	MIN	AVG	FG-FGA	FG%	3FG-3FGA	3FG%	FT-FTA	FT%	OFF	DEF	тот	AVG	PF	DQ	Α	то	BLK	STL	PTS	AVG
1	GREEN JR., Wendell	3-0	82:58	27.7	16-35	.457	4-12	.333	14-16	.875	3	11	14	4.7	5	0	12	12	0	5	50	16.7
10	SMITH, Jabari	3-3	73:51	24.6	12-28	.429	6-14	.429	9-12	.750	1	9	10	3.3	8	0	4	8	2	1	39	13.0
0	JOHNSON, K.D.	3-3	73:36	24.5	10-21	.476	4-7	.571	10-14	.714	1	6	7	2.3	8	0	4	5	0	9	34	11.3
13	KESSLER, Walker	3-3	81:26	27.1	13-18	.722	1-2	.500	7-8	.875	4	24	28	9.3	9	1	2	6	18	0	34	11.3
22	FLANIGAN, Allen	2-1	48:15	24.1	8-13	.615	2-5	.400	0-2	.000	0	9	9	4.5	3	0	2	5	0	4	18	9.0
2	WILLIAMS, Jaylin	3-0	51:09	17.1	8-13	.615	1-2	.500	3-3	1.000	0	5	5	1.7	5	0	3	5	2	0	20	6.7
12	JASPER, Zep	3-3	62:20	20.8	5-12	.417	2-8	.250	5-6	.833	1	1	2	0.7	8	0	9	5	1	1	17	5.7
35	CAMBRIDGE, Devan	2-2	42:02	21.0	3-8	.375	1-2	.500	1-3	.333	2	5	7	3.5	1	0	0	1	0	1	8	4.0
5	MOORE, Chris	3-0	21:20	7.1	3-6	.500	0-0	.000	1-3	.333	5	4	9	3.0	2	0	0	3	2	1	7	2.3
44	CARDWELL, Dylan	3-0	37:16	12.4	2-4	.500	0-0	.000	1-4	.250	4	4	8	2.7	6	0	3	1	5	5	5	1.7
24	BERMAN, Lior	3-0	26:50	8.9	2-7	.286	0-3	.000	0-0	.000	1	1	2	0.7	1	0	1	1	0	1	4	1.3
Теа	im										7	8	15					1				
Tot	al	3	601		82-165	.497	21-55	.382	51-71	.718	29	87	116	38.7	56	1	40	53	30	28	236	78.7
Op	ponents	3	600		66-179	.369	22-75	.293	40-61	.656	37	63	100	33.3	59	2	32	49	10	27	194	64.7

Team Statistics

	AUB	OPP
Scoring	236	194
Points per game	78.7	64.7
Scoring margin	+14.0	-
Field goals-att	82-165	66-179
Field goal pct	.497	.369
3 point fg-att	21-55	22-75
3-point FG pct	.382	.293
3-pt FG made per game	7.0	7.3
Free throws-att	51-71	40-61
Free throw pct	.718	.656
F-Throws made per game	17.0	13.3
Rebounds	116	100
Rebounds per game	38.7	33.3
Rebounding margin	+5.3	-
Assists	40	32
Assists per game	13.3	10.7
Turnovers	53	49
Turnovers per game	17.7	16.3
Turnover margin	-1.3	-
Assist/turnover ratio	0.8	0.7
Steals	28	27
Steals per game	9.3	9.0
Blocks	30	10
Blocks per game	10.0	3.3
Winning streak	3	-
Home win streak	2	-
Attendance	18242	8528
Home games-Avg/Game	2-9121	1-8528
Neutral site-Avg/Game	-	0-0

Team Results

Ρ	Date	Opponent		Score	Att.
ŀ	12/29/2021	LSU	W	70-55	9121
'	01/04/2022	at South Carolina	W	81-66	8528
•	01/08/2022	Florida	W	85-73	9121

2021-22 BOX SCORES

GAME 1 | #22/22 AUBURN 77, MOREHEAD STATE 54

																0	fficial	s: Stev	en Anderson, Ov	ven Shortt,	Hunter A
Nore	nead St 54		Rec	ord: 0-1																	
				FG	3P	FT		bou		Fo		ΤР	AS	то	ST	Blo		+/-		ng By Pe	
4	Johni Broome	F	Min 29:37	M-A 5-15	M-A 0-0	M-A	<u>он</u> 3	DR 5	8	PF 2	FD 2	10	0	1		BS 0	BA 3	-11	1 st FG% 3PT%	8-25 4-8	32.0
4		G	29:37	5-15 4-8	~ ~	2-2	~	5		2	2	12 9	1		1	0	3				50.0
	Skyelar Potter	-			1-4	0-0	1		4		-	-		2	0	-		-11	FT%	4-6	66.7
21	Tray Hollowell	G	30:49	3-9	1-5	0-0	0	4	4	0	1	7	1	4	1	0	0	-22	2 nd FG%	14-34	41.2
24	Jake Wolfe	G	19:47	0-2	0-1	0-0	0	1	1	1	1	0	0	3	0	0	1	-24	3PT%	1-10	10.0
55	Ta'lon Cooper	G	36:01	4-10	1-4	2-4	0	5	5	2	3	11	2	4	2	1	1	-22	FT%	1-2	50
11	Jaylon Hall		00:46	0-0	0-0	0-0	0	0	0	0	0	0	0	1	0	0	0	-2	GM FG%	22-59	37.3
2	Jaylen Sebree		20:19	2-4	1-2	1-2	4	6	10	1	1	6	1	1	0	2	0	1	3PT%	5-18	27.8
0	Tyzhaun Claude		08:27	0-2	0-0	0-0	0	0	0	0	1	0	0	0	1	0	2	-14	FT%	5-8	62.5
3	Drew Thelwell		17:53	1-6	1-2	0-0	0	1	1	1	1	3	1	1	0	0	0	-12	Dead	Ball Rebo	ounds: 3
22	LJ Bryan		01:50	2-2	0-0	0-0	1	0	1	0	0	4	0	0	1	0	0	2			
1	Tucson Redding		01:10	1-1	0-0	0-0	0	0	0	0	0	2	0	0	0	0	0	0			
15	Braden May		01:10	0-0	0-0	0-0	0	0	0	0	0	0	0	0	0	0	0	0			
Tear	n						2	3	5			0		0							
									-					0							
Tota	ls			22-59	5-18	5-8		28	39	9	12	54	6	17	6 nical	3 Fou	8 Is…N	-23 ONE			
Tota Aubu	ls m - 77		Rec	22-59		5-8			-	9	12			17	÷	÷		-23 ONE			
lubu	m - 77			cord: 1-0	3P	FT	11 Re	28 bou	39 nds	Fo	uls			17	nical	Fou	ls::N	_		ng By Pe	
NO.	m - 77 Name		Min	FG M-A	3P M-A	FT M-A	11 Re OR	28 bou	39 nds TOT	Fo	uls	54 TP	T	17 Techr	nical ST	Fou Blo BS	IS::N ocks BA	ONE +/-	1 st FG%	17-34	50.0
NO.	m - 77 Name Jabari Smith	F	Min 21:24	cord: 1-0 FG M-A 3-6	3Р м-а 2-3	FT M-A 0-0	11 Re OR 0	28 bou DR 7	39 nds TOT 7	Fo PF	uls FD 2	54 TP 8	T AS 4	17 TO 0	nical ST	Fou Blo BS	Is::N ocks BA 0	ONE +/- 18	1 st FG% 3PT%	17-34 7-16	50.0 43.8
NO. 10	m - 77 Name Jabari Smith Walker Kessler	F	Min 21:24 24:56	FG M-A 3-6 3-7	3P M-A 2-3 0-4	FT M-A 0-0 0-2	11 Re 0R 2	28 bou DR 7 4	39 nds TOT 7 6	Fo PF	uls FD 2 2	54 TP 8 6	T AS 4 2	17 Techr	sT 3 2	Fou Blc BS 1 5	IS::N OCKS BA 0 0	+/- 18 21	1 st FG% 3PT% FT%	17-34 7-16 3-6	50.0 43.8 50
NO. 10 13 1	m - 77 Name Jabari Smith Walker Kessler Wendell Green Jr.	F	Min 21:24 24:56 28:07	Cord: 1-0 FG M-A 3-6 3-7 8-17	3P M-A 2-3 0-4 3-8	FT M-A 0-0 0-2 0-0	11 Re OR 0 2 0	28 bou DR 7 4 5	39 nds TOT 7 6 5	Fo PF 1 1	uls FD 2 2 1	54 TP 8 6 19	AS 4 2 3	17 Techr	sT 3 2 1	Fou Blc BS 1 5 0	Is::N DCks BA 0 0 0	+/- 18 21 18	1 st FG% 3PT%	17-34 7-16	eriod 50.0 43.8 50 42.9
NO. 10 13 1 12	m - 77 Name Jabari Smith Walker Kessler Wendell Green Jr. Zep Jasper	F G G	Min 21:24 24:56 28:07 18:03	Cord: 1-0 FG M-A 3-6 3-7 8-17 0-5	3P M-A 2-3 0-4 3-8 0-1	FT M-A 0-0 0-2 0-0 1-2	11 Re OR 0 2 0 2	28 bou DR 7 4 5 0	39 nds TOT 7 6 5 2	Fo PF 1 1 3	uls FD 2 2 1	54 TP 8 6 19 1	AS 4 2 3 0	17 echr 0 1 0 2	st 3 2 1 2	Bio BS 1 5 0 0	0 0 0 0 0 0 1	+/- 18 21 18 10	1 st FG% 3PT% FT%	17-34 7-16 3-6	50.0 43.8 50
NO. 10 13 1 12 35	m - 77 Name Jabari Smith Walker Kessler Wendell Green Jr. Żep Jasper Devan Cambridge	F	Min 21:24 24:56 28:07 18:03 23:57	Cord: 1-0 FG M-A 3-6 3-7 8-17 0-5 4-7	3P M-A 2-3 0-4 3-8 0-1 1-3	FT M-A 0-0 0-2 0-0 1-2 2-2	11 Re OR 0 2 0 2 2	28 DR 7 4 5 0 2	39 nds TOT 7 6 5 2 4	Fo PF 1 1	uls FD 2 2 1 1	54 TP 8 6 19 1 11	AS 4 2 3 0 1	17 fechr 0 1 0 2 0	st 3 2 1 2 0	Fou Blc BS 1 5 0 0 0	0 0 0 0 0 0 1 0	+/- 18 21 18	1 st FG% 3PT% FT% 2 nd FG%	17-34 7-16 3-6 15-35	50.0 43.8 50 42.9
NO. 10 13 1 12 35 0	m - 77 Name Jabari Smith Walker Kessler Wendell Green Jr. Zep Jasper Devan Cambridge K.D. Johnson	F G G	Min 21:24 24:56 28:07 18:03 23:57 25:26	cord: 1-0 FG M-A 3-6 3-7 8-17 0-5 4-7 5-14	3P M-A 2-3 0-4 3-8 0-1 1-3 2-7	FT M-A 0-0 0-2 0-0 1-2 2-2 0-0	11 Re OR 0 2 0 2 1	28 bou DR 7 4 5 0 2 3	39 nds TOT 7 6 5 2 4 4 4	Fo PF 1 1 1 3 0	uls FD 2 1 1 1 0	54 TP 8 6 19 1 11 12	AS 4 2 3 0	17 rechr 0 1 0 2 0 0	ST 3 2 1 2 0 2	Fou Bic BS 1 5 0 0 0 0 0	0 0 0 0 0 1 0 1	+/- 18 21 18 10 23 19	1 st FG% 3PT% FT% 2 nd FG% 3PT%	17-34 7-16 3-6 15-35 2-15	50.0 43.8 50 42.9 13.3
NO. 10 13 1 12 35 0 5	m - 77 Name Jabari Smith Walker Kessler Wendell Green Jr. Zep Jasper Devan Cambridge K.D. Johnson Chris Moore	F G G	Min 21:24 24:56 28:07 18:03 23:57 25:26 14:53	Cord: 1-0 FG M-A 3-6 3-7 8-17 0-5 4-7 5-14 2-2	3P M-A 2-3 0-4 3-8 0-1 1-3 2-7 0-0	FT M-A 0-0 0-2 0-0 1-2 2-2 0-0 0-0	11 Re OR 0 2 0 2 1 0	28 bou DR 7 4 5 0 2 3 1	39 nds TOT 7 6 5 2 4 4 4 1	Fo PF 1 1 1 3 0 1 2	Uls FD 2 2 1 1 1 0 0	54 TP 8 6 19 1 11 12 4	T AS 4 2 3 0 1 0 1	17 iechr 0 1 0 1 0 2 0 0 0 0 0	st 3 2 1 2 0 2 0	Fou BIC BS 1 5 0 0 0 0 0 0 0	0 0 0 0 0 0 1 0 1 0 1 0	+/- 18 21 18 10 23 19 0	1 st FG% 3PT% FT% 2 nd FG% 3PT% FT%	17-34 7-16 3-6 15-35 2-15 1-1	50.0 43.8 50 42.9 13.3 100
NO. 10 13 1 12 35 0	m - 77 Name Jabari Smith Walker Kessler Wendell Green Jr. Zep Jasper Devan Cambridge K.D. Johnson	F G G	Min 21:24 24:56 28:07 18:03 23:57 25:26	cord: 1-0 FG M-A 3-6 3-7 8-17 0-5 4-7 5-14	3P M-A 2-3 0-4 3-8 0-1 1-3 2-7	FT M-A 0-0 0-2 0-0 1-2 2-2 0-0	11 Re OR 0 2 0 2 1	28 bou DR 7 4 5 0 2 3 1 1	39 nds TOT 7 6 5 2 4 4 4 1 2	Fo PF 1 1 1 1 3 0 1 2 1	uls FD 2 1 1 1 0	54 TP 8 6 19 1 11 12	AS 4 2 3 0 1 0	17 rechr 0 1 0 2 0 0	ST 3 2 1 2 0 2	Fou Bic BS 1 5 0 0 0 0 0	0 0 0 0 0 1 0 1	+/- 18 21 18 10 23 19 0 5	1 st FG% 3PT% FT% 2 nd FG% 3PT% FT% GM FG%	17-34 7-16 3-6 15-35 2-15 1-1 32-69	50.0 43.8 50 42.9 13.3 100 46.4 29.0
NO. 10 13 1 12 35 0 5 44 2	m - 77 Jabari Smith Warker Kessler Wendell Green Jr. Zep Jasper Devan Cambridge K.D. Johnson Chris Moore Dylan Cardwell Jaylin Williams	F G G	Min 21:24 24:56 28:07 18:03 23:57 25:26 14:53 11:55 17:26	Cord: 1-0 FG M-A 3-6 3-7 8-17 0-5 4-7 5-14 2-2 1-1 4-6	3P M-A 2-3 0-4 3-8 0-1 1-3 2-7 0-0 0-0 1-3	FT M-A 0-0 0-2 0-0 1-2 2-2 0-0 0-0 0-0 0-0 1-1	11 Re OR 0 2 0 2 1 0 1 0	28 bou DR 7 4 5 0 2 3 1 1 2	39 mds TOT 7 6 5 2 4 4 1 2 2 2	Fo PF 1 1 1 1 3 0 1 2 1 2	Uls FD 2 2 1 1 1 0 0	54 TP 8 6 19 1 11 12 4 2 10	T AS 4 2 3 0 1 0 1 0 2	17 Fechr 0 1 0 2 0 0 0 0 0 3	st 3 2 1 2 0 2 0 2 0	Bic BS 1 5 0 0 0 0 0 1 1 1	Docks BA 0 0 0 1 0 1 0 1 0 1 0 1	ONE +/- 18 21 18 10 23 19 0 5 5	1 st FG% 3PT% FT% 2 nd FG% 3PT% FT% GM FG% 3PT% FT%	17-34 7-16 3-6 15-35 2-15 1-1 32-69 9-31	50.0 43.8 50 42.9 13.3 100 46.4 29.0 57.1
NO. 10 13 1 12 35 0 5 44	m - 77 Name Jabari Smith Warker Kessler Wendell Green Jr. Zep Jasper Devan Cambridge K.D. Johnson Chris Moore Dylan Cardwell Jaylin Williams Lior Berman	F G G	Min 21:24 24:56 28:07 18:03 23:57 25:26 14:53 11:55	Cord: 1-0 FG M-A 3-6 3-7 8-17 0-5 4-7 5-14 2-2 1-1	3P M-A 2-3 0-4 3-8 0-1 1-3 2-7 0-0 0-0 0-0	FT M-A 0-0 0-2 0-0 1-2 2-2 0-0 0-0 0-0	11 Re OR 0 2 0 2 1 0 1	28 bou DR 7 4 5 0 2 3 1 1	39 nds TOT 7 6 5 2 4 4 4 1 2	Fo PF 1 1 1 1 3 0 1 2 1	UIS FD 2 2 1 1 1 0 0 0	54 TP 8 6 19 1 11 12 4 2	T AS 4 2 3 0 1 0 1 0 1 0	17 TO 0 1 0 2 0 0 0 0 0	st 3 2 1 2 0 2 0 2	Fou BIC BS 1 5 0 0 0 0 0 0 1	0 0 0 0 0 0 1 0 1 0 0 1 0 0	+/- 18 21 18 10 23 19 0 5	1 st FG% 3PT% FT% 2 nd FG% 3PT% FT% GM FG% 3PT% FT%	17-34 7-16 3-6 15-35 2-15 1-1 32-69 9-31 4-7	50.0 43.8 50 42.9 13.3 100 46.4 29.0 57.1
NO. 10 13 1 12 35 0 5 44 2	m - 77 Jabari Smith Warker Kessler Wendell Green Jr. Zep Jasper Devan Cambridge K.D. Johnson Chris Moore Dylan Cardwell Jaylin Williams	F G G	Min 21:24 24:56 28:07 18:03 23:57 25:26 14:53 11:55 17:26	Cord: 1-0 FG M-A 3-6 3-7 8-17 0-5 4-7 5-14 2-2 1-1 4-6	3P M-A 2-3 0-4 3-8 0-1 1-3 2-7 0-0 0-0 1-3	FT M-A 0-0 0-2 0-0 1-2 2-2 0-0 0-0 0-0 0-0 1-1	11 Re OR 0 2 0 2 1 0 1 0	28 bou DR 7 4 5 0 2 3 1 1 2	39 mds TOT 7 6 5 2 4 4 1 2 2 2	Fo PF 1 1 1 1 3 0 1 2 1 2	uls FD 2 2 1 1 1 0 0 0 1	54 TP 8 6 19 1 11 12 4 2 10	T AS 4 2 3 0 1 0 1 0 2	17 Fechr 0 1 0 2 0 0 0 0 0 3	st 3 2 1 2 0 2 0 2 0	Bic BS 1 5 0 0 0 0 0 1 1 1	Docks BA 0 0 0 1 0 1 0 1 0 1 0 1	ONE +/- 18 21 18 10 23 19 0 5 5	1 st FG% 3PT% FT% 2 nd FG% 3PT% FT% GM FG% 3PT% FT%	17-34 7-16 3-6 15-35 2-15 1-1 32-69 9-31 4-7	50.0 43.8 50 42.9 13.3 100 46.4 29.0 57.1
NO. 10 13 1 12 35 0 5 44 2 24	m - 77 Name Jabari Smith Warker Kessler Wendell Green Jr. Zep Jasper Devan Cambridge K.D. Johnson Chris Moore Dylan Cardwell Jaylin Williams Lior Berman	F G G	Min 21:24 24:56 28:07 18:03 23:57 25:26 14:53 11:55 17:26 07:14	Cord: 1-0 FG M-A 3-6 3-7 8-17 0-5 4-7 5-14 2-2 1-1 4-6 1-3	3P M-A 2-3 0-4 3-8 0-1 1-3 2-7 0-0 0-0 1-3 0-2	FT M-A 0-0 0-2 0-0 1-2 2-2 0-0 0-0 0-0 0-0 1-1 0-0	11 Re OR 0 2 0 2 2 1 0 1 0 0 0 1 0 0	28 bou 7 4 5 0 2 3 1 1 2 0	39 nds TOT 7 6 5 2 4 4 4 1 2 2 0	Fo PF 1 1 1 1 3 0 1 2 1 2 0	uls FD 2 2 1 1 1 0 0 0 1 1	54 TP 8 6 19 1 11 12 4 2 10 2	AS 4 2 3 0 1 0 1 0 2 0	17 Fechr 0 1 0 1 0 0 0 0 0 0 0 0 0 0 0 0 0 0 0	nical ST 3 2 1 2 0 2 0 2 0 0 2 0	Bic Bic BS 1 5 0 0 0 0 0 0 1 1 0 0 0 0 0 0 0 0 0 0 0 0 0	BA 0 0 0 0 0 0 0 0 1 0 0 1 0 0 1 0 0 1 0 0	+/- 18 21 18 10 23 19 0 5 5 -1	1 st FG% 3PT% FT% 2 nd FG% 3PT% FT% GM FG% 3PT% FT%	17-34 7-16 3-6 15-35 2-15 1-1 32-69 9-31 4-7	50.0 43.8 50 42.9 13.3 100 46.4 29.0 57.1
NO. 10 13 1 12 35 0 5 44 2 24 23	m - 77 Name Jabari Smith Warker Kessler Wendell Green Jr. Zep Jasper Devan Cambridge K.D. Johnson Chris Moore Dylan Cardwell Jaylin Williams Lior Berman Babatunde Akingbola	F G G	Min 21:24 24:56 28:07 18:03 23:57 25:26 14:53 11:55 17:26 07:14 01:59	Cord: 1-0 FG M-A 3-6 3-7 8-17 0-5 4-7 5-14 2-2 1-1 4-6 1-3 0-0	3P M-A 2-3 0-4 3-8 0-1 1-3 2-7 0-0 0-0 1-3 0-2 0-0	FT M-A 0-0 0-2 0-0 1-2 2-2 0-0 0-0 0-0 0-0 1-1 0-0 0-0	11 Re OR 0 2 0 2 1 0 1 0 0 0 0 0 0 0 0 0 0 0 0 0	28 bou DR 7 4 5 0 2 3 1 1 2 0 0 0 0	39 mds Tot 7 6 5 2 4 4 1 2 2 0 0 0	Fo PF 1 1 1 1 1 2 1 2 0 0 0	FD 2 2 1 1 1 0 0 0 1 1 0	54 8 6 19 1 11 12 4 2 10 2 0	AS 4 2 3 0 1 0 1 0 1 0 2 0 0 0	17 Fechr 0 1 0 2 0 0 0 0 0 0 0 0 0 0 0 0 0 0 0 0	st 3 2 1 2 0 2 0 2 0 0 0 0 0 0	Fou Bic BS 1 5 0 0 0 0 0 0 0 0 1 1 1 0 0 0	Is::N BA 0 0 0 0 1 0 1 0 1 0 1 0 0 1 0 0 1 0 0 0 0 0 0 0 0 0 0 0 0 0	+/- 18 21 18 10 23 19 0 5 5 -1 -3	1 st FG% 3PT% FT% 2 nd FG% 3PT% FT% GM FG% 3PT% FT%	17-34 7-16 3-6 15-35 2-15 1-1 32-69 9-31 4-7	50.0 43.8 50 42.9 13.3 100 46.4 29.0 57.1
NO. 10 13 1 12 35 0 5 44 2 24 23 14	m - 77 Name Jabari Smith Warker Kessler Wendell Green Jr. Zep Jasper Devan Cambridge K.D. Johnson Chris Moore Dylan Cardwell Jaylin Williams Lior Berman Babatunde Akingbola Preston Cook	F G G	Min 21:24 24:56 28:07 18:03 23:57 25:26 14:53 11:55 17:26 07:14 01:59 01:10	FG M-A 3-6 3-7 8-17 0-5 4-7 5-14 2-2 1-1 4-6 1-3 0-0 1-1	3P M-A 2-3 0-4 3-8 0-1 1-3 2-7 0-0 0-0 1-3 0-2 0-0 0-0 0-0 0-0 0-0	FT M-A 0-0 0-2 0-0 1-2 2-2 0-0 0-0 0-0 0-0 1-1 0-0 0-0 0-0	11 Re OR 0 2 0 2 1 0 1 0 0 0 1 1	28 bou DR 7 4 5 0 2 3 1 1 2 0 0 0 0 0	39 mds TOT 7 6 5 2 4 4 1 2 2 0 0 1	Fo PF 1 1 1 1 1 3 0 1 2 1 2 1 2 0 0 0 0 0	FD 2 2 1 1 1 0 0 0 1 1 0 0 0	54 TP 8 6 19 1 11 12 4 2 10 2 0 2	AS 4 2 3 0 1 0 1 0 1 0 2 0 0 0 0 0	17 Fechr 0 1 0 1 0 2 0 0 0 0 0 0 0 0 0 0 0 0 0	st 3 2 1 2 0 2 0 2 0 0 0 0 0 0 0 0 0	Fou Blc BS 1 5 0 0 0 0 0 0 0 1 1 1 0 0 0 0 0 0 0 0	Is::N BA 0 0 0 0 1 0 1 0 1 0 1 0 0 1 0 0 0 1 0 0 0 0 0 0 0 0 0 0 0 0 0	+/- 18 21 18 10 23 19 0 5 5 -1 -3 0	1 st FG% 3PT% FT% 2 nd FG% 3PT% FT% GM FG% 3PT% FT%	17-34 7-16 3-6 15-35 2-15 1-1 32-69 9-31 4-7	50.0 43.8 50 42.9 13.3 100 46.4 29.0 57.1
NO. 10 13 1 12 35 0 5 44 2 24 23 14 21	m - 77 Name Jabari Smith Waker Kessler Wendell Green Jr. Zep Jasper Devan Cambridge K.D. Johnson Chris Moore Dylan Cardwell Jaylin Williams Lor Berman Babatunde Akingbola Preston Cook Ty Gressman	F G G	Min 21:24 24:56 28:07 18:03 23:57 25:26 14:53 11:55 17:26 07:14 01:59 01:10 01:10	FG M-A 3-6 3-7 8-17 0-5 4-7 5-14 2-2 1-1 4-6 1-3 0-0 1-1 0-0	3P M-A 2-3 0-4 3-8 0-1 1-3 2-7 0-0 0-0 0-0 1-3 0-2 0-0 0-0 0-0 0-0 0-0 0-0 0-0	FT M-A 0-0 0-2 0-0 1-2 2-2 0-0 0-0 0-0 0-0 0-0 0-0 0-0 0-0 0	11 Re OR 0 2 0 2 2 1 0 1 0 0 0 1 0 0 0 1 0 0 0 1 0 0 0 2 0 2 1 0 0 2 0 2 0 2 0 2 0 2 0 1 0 0 2 0 0 2 0 0 2 0 0 2 0 0 2 0 0 1 0 0 0 2 0 0 1 0 0 0 2 0 0 0 0 0 0 0 0 0 0 0 0 0	28 bou DR 7 4 5 0 2 3 1 1 2 0 0 0 0 0 0 0	39 mds TOT 7 6 5 2 4 4 1 2 2 0 0 1 0	Fo PF 1 1 1 1 1 2 0 0 0 0 0 0	FD 2 2 1 1 1 0 0 0 1 1 0 0 0 0 0 0 0 0	54 8 6 19 1 11 12 4 2 10 2 0 2 0	AS 4 2 3 0 1 0 1 0 2 0 0 0 0 0 0 0 0 0	17 echr 0 1 0 2 0 0 0 0 0 0 0 0 0 0 0 0 0 0 0 0	st 3 2 1 2 0 2 0 2 0 0 0 0 0 0 0 0 0 0 0 0	Bid BS 1 5 0 0 0 0 0 0 1 1 1 0 0 0 0 0 0 0 0 0	Is::N bcks BA 0 0 0 1 0 1 0 1 0 1 0 0 0 0 0 0 0 0 0 0 0 0 0 0 0 0 0	+/- 18 21 18 10 23 19 0 5 5 -1 -3 0 0 0	1 st FG% 3PT% FT% 2 nd FG% 3PT% FT% GM FG% 3PT% FT%	17-34 7-16 3-6 15-35 2-15 1-1 32-69 9-31 4-7	50.0 43.8 50 42.9 13.3 100 46.4 29.0 57.1
NO. 10 13 1 12 35 0 5 44 2 24 23 14 21 25	m - 77 Name Jabari Smith Waker Kesslør Wendell Green Jr. Zep Jasper Devan Cambridge K.D. Johnson Chris Moore Dylan Cardwell Jaylin Williams Lior Berman Babatunde Akingbola Preston Cook Ty Gressman Chandler Leopard Chase Maasdorp	F G G	Min 21:24 24:56 28:07 18:03 23:57 25:26 14:53 11:55 17:26 07:14 01:59 01:10 01:10 01:10	Cord: 1-0 FG 3-6 3-7 8-17 0-5 4-7 5-14 2-2 1-1 4-6 1-3 0-0 1-1 0-0 0-0	3P M-A 2-3 0-4 3-8 0-1 1-3 2-7 0-0 0-0 0-0 0-0 0-0 0-0 0-0 0-0 0-0 0	FT M-A 0-0 0-2 0-0 1-2 2-2 0-0 0-0 0-0 0-0 0-0 0-0 0-0 0-0 0	11 Re OR 0 2 0 2 2 1 0 0 0 1 0 0 0 1 0 0 0 0 1 0 0 0 0 2 2 1 0 0 0 2 0 0 2 0 0 2 0 0 2 0 0 2 0 0 2 0 0 0 0 0 0 0 0 0 0 0 0 0	28 bou DR 7 4 5 0 2 3 1 1 2 0 0 0 0 0 0 0 0 0 0	39 mds TOT 7 6 5 2 4 4 1 2 2 0 0 0 1 0 0 0 0	Fo PF 1 1 1 1 1 2 1 2 0 0 0 0 0 0 0 0	Uls FD 2 2 1 1 1 0 0 0 1 1 0 0 0 0 0 0 0 0 0	54 TP 8 6 19 1 11 12 4 2 10 2 0 2 0 0 0	AS 4 2 3 0 1 0 1 0 1 0 0 0 0 0 0 0 0 0 0 0 0	17 echr 0 1 0 2 0 0 0 0 0 0 0 0 0 0 0 0 0 0 0 0	ST 3 2 1 2 0 2 0 2 0 0 0 0 0 0 0 0 0 0 0 0 0	Fou Bic Bs 1 5 0 0 0 0 0 0 0 0 0 1 1 1 0 0 0 0 0 0	BA 0 0 0 0 0 0 0 1 0 0 1 0 0 0 0 0 0 0 0	+/- 18 21 18 10 23 19 0 5 5 -1 -3 0 0 0 0	1 st FG% 3PT% FT% 2 nd FG% 3PT% FT% GM FG% 3PT% FT%	17-34 7-16 3-6 15-35 2-15 1-1 32-69 9-31 4-7	50.0 43.8 50 42.9 13.3 100 46.4 29.0 57.1

32-69	9-31	4-7	9	20	35	12	9	11					3	23	ŀ.
									т	echn	ical	Foul	s::N	ONF	

	MSU	AU							
				MSU	AU	Period	by Pe	eriod S	corina
	. (,	29 (1 st 6:08)	Turnovers	6	19		1st	2nd	TOT
Best Scoring Run	8(1st 2:10)	15(1st 6:08)	Paint	24	38		~	-	
Lead Changes	(D	Second Chance	13	13	MSU	24	30	54
Times Tied	(D	Fast Breaks	4	16	AU	44	33	77
Time with Lead	00:00	38:46	Bench	15	32	AU	44	33	

GAME 3 | #21/22 AUBURN 58, USF 52

														-							
N	744						A	ubu	sketba Irn a 1 Amai -22 Me	t So ie Are	uth ma, T	Fla								Game Du Attend	me: 7:00 PM iration: 2:11 lance: 4,040
Aubu	rn - 58		Rec	cord: 3-	D													Officia	ls: Don Daily, I	Rob Rorke,	Owen Short
				FG	3P	FT	R	ebou	unds	Fo	uls	тр	AS	то	ст	Blo	ocks	+/-	Shoot	ing By Pe	eriod
NO.	Name		Min	M-A	M-A	M-A	OR	DR	тот	PF	FD	IP	AS	10	51	BS	ва	+/-	1 st FG%	9-29	31.0%
10	Jabari Smith	F	27:44	3-12	2-7	1-2	2	8	10	1	2	9	0	1	0	1	0	0	3PT%	2-12	16.7%
13	Walker Kessler	F	23:03	2-5	0-1	1-2	2	5	7	0	4	5	0	0	1	4	0	6	FT%	6-8	75%
1	Wendell Green Jr.	G	26:41	0-8	0-4	0-0	1	3	4	2	0	0	3	3	0	0	2	-7	2 nd FG%	12-32	37.5%
12	Zep Jasper	G	22:34	4-7	1-1	4-4	0	2	2	3	2	13	2	1	1	0	1	4	3PT%	3-14	21.4%
35		G	30:12	3-10	0-6	0-0	1	1	2	3	0	6	3	1	0	0	1	24	FT%	5-8	62.5%
0	K.D. Johnson		21:48	4-9	2-5	5-8	0	2	2	4	4	15	1	1	2	0	0	9	GM FG%	21-61	34.4%
5	Chris Moore		08:46	0-2	0-1	0-0	0	0	0	0	1	0	0	1	1	0	1	-15	3PT%	5-26	19.2%
44	Dvlan Cardwell		08:52	0-0	0-0	0-0	2	0	2	0	0	0	0	1	0	1	0	-2	FT%	11-16	68.8%
2	Javlin Williams		20:21	4-6	0-1	0-0	3	2	5	2	3	8	2	1	1	1	0	8	Dead	Rall Rebr	unds 6 2
24	Lior Berman		09:49	1-2	0-0	0-0	3	0	3	0	0	2	1	0	0	0	0	3	Deau	Dali Nebu	Junus. 0, 2
14	Preston Cook		00:10	0-0	0-0	0-0	0	0	0	0	0	0	0	0	0	0	0	0			
Tear					••		3	4	7	-		0	Ť	4	Ē	÷		÷			
Tota	ls	-		21-61	5-26	11-16	17	27	44	15	16	58	12	14	6	7	5	6			
		-					1.00						Т	ochr	-	Fou	le…N	ONE			
Sout	n Fla 52		Bec	cord: 2-	2													0.12			
				FG	3P	FT	Be	bou	nds	Fo	uls	_				Blo	cks		Shoot	ing By Pe	eriod
NO.	Name		Min	M-A	M-A	M-A	OR	DR	тот	PF		тр	AS	то	ST	BS	BA	+/-	1 st FG%	13-31	41.9%
54	Russel Tchewa	С	14:29	1-3	0-0	0-0	2	2	4	4	0	2	1	2	0	1	0	4	3PT%	3-8	37.5%
1	Javon Greene	G	36:07	5-13	4-8	1-2	1	2	3	1	3	15	0	3	2	1	1	1	FT%	4-6	66.7%
5	Jake Boggs	G	16:29	0-2	0-1	0-0	0	1	1	0	1	0	0	0	0	0	1	-5	2 nd FG%	8-29	27.6%
23	Caleb Murphy	G	38:25	9-19	0-1	1-4	0	6	6	0	4	19	4	2	1	1	1	-5	3PT%	3-10	30.0%
24	Jamir Chaplin	G	28:30	2-6	1-4	0-0	1	1	2	4	3	5	1	1	3	1	1	4	FT%	0-4	0%
14	Bayron Matos		14:56	0-1	0-0	2-2	1	1	2	0	2	2	1	1	0	0	1	-8	GM FG%	21-60	35.0%
20	Sam Hines Jr.		23:31	3-6	0-1	0-2	2	3	5	3	1	6	0	1	1	0	1	-1	3PT%	6-18	33.3%
3	DJ Patrick		15:23	1-6	1-3	0-0	1	1	2	1	1	3	0	0	0	0	0	-17	FT%	4-10	40.0%
11	Trey Moss		01:35	0-1	0-0	0-0	0	0	0	0	0	0	0	0	0	0	0	-1	Dead	Ball Rebo	unds:4 1
4	Jalyn McCreary		10:35	0-3	0-0	0-0	1	0	1	3	0	0	1	0	0	1	1	-2	Dout		
Tea	n ,,						3	4	7			0		1							
Tota	ls			21-60	6-18	4-10	12	21	33	16	15	52	8	11	7	5	7	-6			
				00	5.0							<u> </u>									

							Te	chnica	I Fouls	::N
	AUB	USF	Points from	AUB	USF	Period	by D	oriod C	ooring	1
		15 (1 st 5:26)	Turnovers	6	15	Feriou	1st	2nd	TOT	í
Best Scoring Run	15(2 nd 7:46)	9(1st 15:12)	Paint	28	16				50	í –
Lead Changes		1	Second Chance	17	16	AUB	26	32	58	1
Times Tied		0	Fast Breaks	19	4	USF	33	19	52	i
Time with Lead	09:51	27:33	Bench	25	11	055	33	19	52	1

GAME 2 | #22/22 AUBURN 93, ULM 65

NC	ад					0	La.	Bask -Mor 12/21 / 1021-2	nroe Aubun	at Are	Aul na, A	burn	n							Game Du Attend	me: 7:00 P ration: 2:1 ance: 9,12
aM	onroe - 65		Be	cord: (1-2											Offici	als: B	art Len	iox, Jason Baker	, Vladimir V	oyard-1ad
				FG	3P	FT	Rel	ooun	nds	Fo	uls	ΤР	AS	то	ST	Blo	cks	+/-	Shooti	ng By Pe	eriod
NO.	Name		Min	M-A	M-A	M-A	OR	DR 1	тот	PF	FD	IP	AS	10	51	BS	BA	+/-	1 st FG%	13-32	40.6%
13	Thomas Howe	ell F	23:40	4-4	0-0	1-1	1	3	4	4	1	9	0	2	1	0	0	-6	3PT%	4-14	28.6%
24	Russell Harris	on F	21:26	1-5	1-3	2-2	1	2	3	5	1	5	0	2	0	0	1	-10	FT%	9-13	69.2%
0	Trey Boston	G	a 28:57	7-9	1-2	1-2	0	0	0	3	2	16	1	2	1	0	1	-23	2 nd FG%	10-23	43.5%
3	Elijah Gonzale	es G	6 26:23	3-9	2-7	1-2	0	4	4	3	5	9	2	2	2	0	0	-14	3PT%	1-6	16.7%
5	Reginald Gee	G	a 29:56	1-5	0-1	1-4	0	5	5	1	2	3	0	1	0	0	1	-26	FT%	5-11	45.5%
1	Andre Jones		18:07	2-5	0-0	4-6	0	1	1	2	4	8	1	2	1	0	2	-4	GM FG%	23-55	41.8%
2	Koreem Ozier		16:33	1-5	1-3	1-2	0	1	1	2	2	4	3	1	0	0	1	-16	3PT%	5-20	25.0%
4	Nika Metskhva	arishvili	27:19	3-11	0-3	2-2	2	5	7	3	3	8	1	2	1	3	3	-27	FT%	14-24	58.3%
21	Luke Phillips		07:39	1-2	0-1	1-3	2	0	2	2	2	3	0	1	0	0	1	-14	Dead	Ball Rebo	unds: 6.
Tear	n						1	2	3			0		1		•					
Tota	ls			23-55	5-20	14-24	7	23	30	25	22	65	8	16	6	3	10	-28			
NO	Name		Min	FG M-A	3P M-A	FT M-A		bou DR	INDS TOT	PE		ΤР	AS	то	ST	BIC	CKS RA	+/-	Shooti 1 st FG%	ng By Po 9-25	ariod 36.0%
10	Jabari Smith	F		7-12	3-5	6-8	2	8	10	2	6	23	2	3	4	2	1	11	3PT%	9-25 4-12	33.3%
	Walker Kessle		-0.0.	1-3	0-1	0-0	0	4	4	4	1	20	0	2	0	3	1	5	FT%	15-18	83.3%
1	Wendell Green			4-10	1-4	6-8	0	7	7	2	4	15	3	3	0	0	0	14	and FG%	20-35	57.1%
	Zep Jasper	G		2-5	1-3	1-2	0	0	0	2	5	6	6	0	1	0	0	29	2"" FG% 3PT%	6-13	46.2%
	Devan Cambri			1-6	0-4	0-0	1	2	3	1	0	2	0	0	0	0	0	12	5P1%	10-13	40.2%
0	K.D. Johnson	lugo c	21:41	4-7	4-5	6-8	0	1	1	4	4	18	3	1	2	0	1	15	GM FG%	29-60	48.3%
5	Chris Moore		20:56	5-9	0-1	6-6	2	2	4	1	4	16	0	1	0	0	0	19	3PT%	10-25	40.0%
2	Jaylin Williams	5	15:04	3-4	0-1	0-0	1	1	2	4	0	6	1	0	0	3	0	21	FT%	25-32	78.1%
44	Dylan Cardwel		14:54	1-3	0-0	0-0	4	3	7	2	1	2	1	0	2	2	Ő	13		Ball Rebo	
	Lior Berman		03:31	0-0	0-0	0-0	0	0	0	0	0	0	0	0	0	0	Ő	-3	Doud	Dunnicot	unuu. u,
14	Preston Cook		01:10	0-0	0-0	0-0	0	0	0	0	0	0	ō	0	0	0	0	1			
21	Ty Cressman		01:10	0-0	0-0	0-0	0	0	0	0	0	0	Ō	0	0	0	Ő	1			
	Chandler Leop	ard	01:10	1-1	1-1	0-0	0	1	1	0	0	3	ō	0	0	0	0	1			
33	Chase Maasde		01:10	0-0	0-0	0-0	0	0	0	0	0	0	1	0	0	0	0	1			
Tear	n						0	0	0			0		0							
Tota	ls			29-60	10-25	25-32	10	29	39	22	25	93	17	10	9	10	3	28			
													Te	chn	ical	Foul	s::N	ONE			
]	ULM	AUB			•				-							_				
Biaa	est lead	8 (1 st 6:00) 2	ond one		Points Turnov		Ľ		AU 19		Per		by Pe								
													4.44								

	ULM	AUB		ULM	AUB	Period	by Pr	ariod S	Scoring
	- ()	28 (2 nd 0:40)	Turnovers	11	19		1st	2nd	TOT
Best Scoring Run	10(1 st 6:00)	9(1 st 14:30)	Paint	32	36				
Lead Changes		5	Second Chance	9	12	ULM	39	26	65
Times Tied		3	Fast Breaks	15	18		37	56	
Time with Lead	12:44	25:27	Bench	23	45	AUB	37	90	93

GAME 4 | #22/21 UGONN 115, #19/22 AUBURN 109 (20T)

					0			ketbal				nal								ime: 2:30 F uration: 2:
								ntis Re											Attend	dance: 1,1
NCAA								nus He ov Mov												
					-			.,							Offi	cials:	Jamie L	uckie, Raymie \$	Styons, La	mar Simps
JConn - 115		Re	cord: 5	-0																
			FG	3P	FT	Re	bou	inds	Fo	uls	ΤР		то		Blo	ocks		Shooti	ng By P	eriod
NO. Name		Min	M-A	M-A	M-A	OR	DR	тот	PF	FD	IP	AS	10	SI	BS	ва	+/-	1 st FG%	16-27	59.3%
5 Isaiah Whaley	F	43:12	0-1	0-0	2-2	3	4	7	5	2	2	4	1	0	4	0	16	3PT%	8-12	66.79
21 Adama Sanogo	F	36:33	12-25	0-1	6-7	3	3	6	4	6	30	1	8	0	2	1	-4	FT%	5-7	71.49
2 RJ Cole	G	47:15	6-14	5-10	7-8	1	2	3	4	4	24	6	5	3	0	0	14	2nd FG%	10-27	37.0
4 Tyrese Martin	G	30:42	5-9	1-3	2-2	2	6	8	5	2	13	2	3	0	0	0	-3	- 3PT%	3-7	42.9
44 Andre Jackson	G	19:03	0-1	0-0	0-0	0	3	3	5	0	0	5	2	1	0	0	6	FT%	15-19	78.9
0 Jalen Gaffney		13:09	0-1	0-0	6-8	0	5	5	1	4	6	3	3	0	0	0	-15	:OTFG%	8-15	53.3
11 Akok Akok		10:47	0-1	0-0	0-0	1	4	5	0	0	0	0	0	0	1	0	2	3PT%	4-7	57.1
12 Tyler Polley		32:48	6-10	6-9	6-7	3	2	5	2	3	24	2	0	0	1	0	9	FT%	12-12	100
24 Jordan Hawkins		16:31	5-7	3-3	3-4	0	1	1	0	2	16	0	2	0	0	0	5	GM FG%	34-69	49.3
Team				•		1	4	5			0		0					3PT%	15-26	57.7
Totals			34-69	15-26	32-38	14	34	48	26	23	115	23	24	4	8	1	6	FT%	32-38	84.2
											Tech	nica		ile.9	ano	ao 1 ⁶	st_1.40	Dead	Ball Reb	ounds: 4
Auburn - 109			cord: 3-								1 CCII	mea		10.0	ano	go i	4.45			
Aubum - 109		ne	FG	3P	FT	Po	hai	inds	Eo	uls					Pla	ocks	П	Shooti	ng By P	oriod
NO. Name		Min	M-A	M-A	M-A			тот		FD	ΤР	AS	то	ST	BS	BA	+/-	1 st FG%	12-32	37.5%
10 Jabari Smith	F	38:58	4-13	2-6	12-12	0	6	6	5	6	22	3	2	2	0	2	-7	3PT%	7-14	50.04
13 Walker Kessler	F	24:04	6-11	1-3	1-1	4	6	10	3	1	14	2	1	0	1	2	5	FT%	3-4	75
0 K.D. Johnson	G	37:30	7-16	2-4	11-16	0	0	0	4	9	27	1	1	5	0	2	-3	and FG%	15-25	60.0
12 Zep Jasper	G	39:13	3-8	1-3	2-2	1	2	3	3	1	9	3	0	0	0	1	-14	2 3PT%	3-7	42.9
35 Devan Cambridge	G	21:52	2-4	1-2	1-2	1	1	2	2	2	6	0	2	2	0	0	-4	FT%	16-22	72.7
1 Wendell Green Jr.		34:30	6-12	4-8	3-4	0	2	2	2	4	19	5	4	2	0	1	-1	OTEG%	5-17	29.4
44 Dylan Cardwell		07:44	0-0	0-0	0-0	1	0	1	1	0	0	0	0	0	0	0	-11	3PT%	2-9	22.2
5 Chris Moore		13:19	0-0	0-0	0-0	1	0	1	3	0	Ő	0	0	0	0	0	8	FT%	14-15	93.3
2 Javlin Williams		32:03	4-10	1-4	3-4	0	5	5	1	2	12	Ō	3	2	0	ō	-1	GM FG%	32-74	43.2
				· ·		1 .			1.1		-		1 .							.0.2

 32:03
 4-10
 1-4
 3-4
 0
 5
 5
 1
 2
 12
 0
 3
 2
 0
 0
 -1
 GM FG%
 32:74
 43:2%

 00:47
 0-0
 0-0
 0
 0
 0
 0
 0
 0
 0
 0
 0
 0
 0
 0
 0
 0
 0
 0
 0
 0
 0
 0
 0
 0
 0
 0
 0
 0
 0
 0
 0
 0
 0
 0
 0
 0
 0
 0
 0
 0
 0
 0
 0
 0
 0
 0
 0
 0
 0
 0
 0
 0
 0
 0
 0
 0
 0
 0
 0
 0
 0
 0
 0
 0
 0
 0
 0
 0
 0
 0
 0
 0
 0
 0
 0
 0
 0
 0
 0
 0
 0
 0
 0
 0
 Technical Fouls: Jasper 1st4:36

	CON	AUB	Points from	001	AUB						
Biggest lead	15 (2 nd 17:03)	11 (1St 11-33)		CON	-				eriod		
		(,	Turnovers	17	19		1st	2nd	OT1	OT2	TOT
Best Scoring Run	13(1 st 8:55)	10(1 st 14:16)	Paint	36	36						
Lead Changes	8		Second Chance	18	17	CON	45	38	12	20	115
Times Tied	9	-	Fast Breaks	18	21	AUB	0.4	49	12	14	109
Time with Lead	34:18	10:40	Bench	46	31	AUD	34	49	12	14	109

23 Babatunde Akingbola Team

Total

GAME 5 | #19/22 AUBURN 62, LOYOLA CHICAGO 53

NC	744						Aut 11/25	ourn /21 At	isketba at Lo lantis R Boy Mo	oyo esort	la C Para	hic:	ago sland							Game Ti Game Du Atter	
ubu	m - 62		Ber	ord: 4-1					., .							Of	ficials	Jeb F	lartness, Tony H	enderson,	Owen S
uou				FG	3P	FT	B	eboi	unds	Fo	uls					Blo	ocks		Shooti	ng By Pe	eriod
NO.	Name		Min	M-A	M-A	M-A	OR	DR	тот	PF	FD	TP	AS	то	ST	BS	BA	+/-	1 st FG%	13-27	48.
10	Jabari Smith	F	29:08	7-9	0-1	0-1	0	4	4	1	3	14	0	1	0	1	0	13	3PT%	3-7	42.
13	Walker Kessler	F	25:14	5-12	1-3	2-5	5	5	10	2	4	13	0	0	2	5	0	6	FT%	5-6	83.
0	K.D. Johnson	G	25:15	1-6	1-4	4-4	1	1	2	2	2	7	1	2	4	0	1	1	2nd FG%	11-28	39.3
12	Zep Jasper	G	23:06	1-9	0-3	1-2	0	0	0	1	1	3	6	1	0	0	0	6	3PT%	2-11	18.2
35	Devan Cambridge	G	26:22	3-4	1-2	0-0	0	2	2	4	1	7	1	1	2	1	0	11	FT%	4-8	5
44	Dylan Cardwell		09:48	1-1	0-0	0-0	0	2	2	1	1	2	0	0	1	0	0	3	GM FG%	24-55	43.
1	Wendell Green Jr.		23:16	3-8	2-5	2-2	0	4	4	2	2	10	4	4	3	0	0	6	3PT%	5-18	27.
5	Chris Moore		13:38	1-3	0-0	0-0	3	1	4	1	1	2	0	1	0	0	1	-2	FT%	9-14	64.
2	Jaylin Williams		15:50	1-2	0-0	0-0	0	1	1	2	1	2	0	2	0	1	0	-4	Dead	Ball Rebo	ounds
					0-0	0-0	0			2	1	2	0	0	0	0	0	5			
24	Lior Berman		08:23	1-1	0-0	0-0	0		1	1 4											
24 Tear			08:23	1-1	0-0	0-0	4	2	6	2		0	0	1	0	U	<u> </u>	Ū			
	n		08:23			9-14	4	_		18			12	-	12	8	2	9			
Tear	n		08:23				4	_	6			0	12	1	12	8	2	9			
Tear Tota	n				5-18		4	_	6			0	12	1 13	12	8	2	9			
Fear Fota	n Is			24-55	5-18		4	_	6 36		17	0 62	12 T	1 13 echn	12 ical	8	2 Is::N	9 ONE		ng By Pe	eriod
Tota	n Is a Chicago - 53 Name		Rec	24-55 cord: 4-2 FG M-A	5-18	9-14 FT M-A	4 13 Re	23	6 36 nds	18	17 Ils FD	0	12 T	1 13 echn	12	8 Fou	2 Is::N	9 ONE +/-		ng By Pe 13-21	eriod 61.
Tota Tota oyol	a Chicago - 53	F	Rec Min 20:29	24-55 cord: 4-2 FG	5-18 3P	9-14	4 13 Re	23 bou	6 36 nds	18 Fou	17 IIS	0 62	12 T	1 13 echn	12 ical	8 Fou Blo	2 Is::N cks	9 ONE +/- -2	Shooti		
Fear Fota oyol	n Is a Chicago - 53 Name	F	Rec	24-55 cord: 4-2 FG M-A	5-18 3P M-A	9-14 FT M-A	4 13 Re OR	bou DR	6 36 nds тот	18 Fol	17 Ils FD	0 62 TP 1 6	12 T AS 1 2	1 13 echn TO 4 0	12 ical ST	8 Fou Blo BS	2 Is::N cks BA	9 ONE +/-	Shootii 1 st FG%	13-21	61.
rear rota oyol NO. 30	n Is a Chicago - 53 Name Aher Uguak		Rec Min 20:29	24-55 cord: 4-2 FG M-A 0-2	5-18 3P M-A 0-1	9-14 FT M-A 1-2	4 13 Re OR 1	bou DR 2	6 36 nds TOT 3	18 Fol PF	17 IIS FD 3	0 62 TP 1	12 T AS 1	1 13 echn TO 4	12 ical ST 0	8 Fou Blo BS 0	2 Is::N cks BA 0	9 ONE +/- -2	Shooti 1 st FG% 3PT%	13-21 6-13	61. 46.
Tear Tota oyol NO. 30 22	n is a Chicago - 53 Name Aher Uguak Jacob Hutson	C	Rec Min 20:29 17:36	24-55 cord: 4-2 FG M-A 0-2 3-7	5-18 3P M-A 0-1 0-0	9-14 FT M-A 1-2 0-0	4 13 0 Re 0 R	bou DR 2 1	6 36 nds TOT 3 1	- 18 РF 1 1	17 IIS FD 3 3	0 62 TP 1 6 7 10	12 T AS 1 2	1 13 echn TO 4 0	12 iical ST 0 2	8 Fou Blo BS 0 0	2 Is::N BA 0 3	9 ONE +/- -2 -9	Shootii 1 st FG% 3PT% FT%	13-21 6-13 0-0	61. 46. 30.
no.	n Is a Chicago - 53 Name Aher Uguak Jacob Hutson Lucas Williamson	C	Rec Min 20:29 17:36 31:03	24-55 FG M-A 0-2 3-7 3-7	5-18 3P M-A 0-1 0-0 1-4	9-14 FT M-A 1-2 0-0 0-2	4 13 Re 0R 1 0 0	bou DR 2 1 4	6 36 TOT 3 1 4	18 Fol PF 1 1 2	17 FD 3 4	0 62 TP 1 6 7 10 13	12 T AS 1 2 3	1 13 echn TO 4 0 5	12 ical ST 0 2 1	8 Fou Blo BS 0 0 0	2 Is::N BA 0 3 1	9 ONE +/- -2 -9 -11	Shootin 1 st FG% 3PT% FT% 2 nd FG%	13-21 6-13 0-0 8-26	61. 46. 30.
Tear Tota oyol NO. 30 22 1 4	n Is a Chicago - 53 Name Aher Uguak Jacob Hutson Lucas Willamson Braden Norris	C G G	Rec Min 20:29 17:36 31:03 31:25	24-55 FG M-A 0-2 3-7 3-7 3-9	5-18 3P M-A 0-1 0-0 1-4 3-7	9-14 FT M-A 1-2 0-0 0-2 1-2	4 13 Re 0R 1 0 0 0	bou DR 2 1 4 2	6 36 nds ToT 3 1 4 2	18 Fot PF 1 1 2 3	17 Ils FD 3 4 5	0 62 1 6 7 10 13 2	12 T AS 1 2 3 1	1 13 echn TO 4 0 5 3	12 ical ST 0 2 1 0	8 Fou Blo BS 0 0 0 0	2 Is::N BA 0 3 1 1	9 ONE +/- -2 -9 -11 -6	Shootin 1 st FG% 3PT% FT% 2 nd FG% 3PT%	13-21 6-13 0-0 8-26 1-10	61 46 30 10 44
oyol NO. 30 22 1 4 12	n s chicago - 53 Name Aher Uguak Jacob Hutson Lucas Williamson Braden Norris Marquise Kennedy Chris Knight Keith Clemons	C G G	Rec Min 20:29 17:36 31:03 31:25 24:44 14:59 15:24	24-55 FG M-A 0-2 3-7 3-7 3-9 6-8	5-18 3P M-A 0-1 0-0 1-4 3-7 1-2	9-14 FT M-A 1-2 0-0 0-2 1-2 0-0	4 13 Re 0R 1 0 0 1	bou DR 2 1 4 2 1	6 36 nds TOT 3 1 4 2 2	FoL PF 1 2 3 1	17 IIS FD 3 3 4 5 1	0 62 TP 1 6 7 10 13 2 3	12 T AS 1 2 3 1 2	1 13 echn TO 4 0 5 3 1	12 ical ST 0 2 1 0 1	8 Fou Blo BS 0 0 0 0 0	2 Is::N BA 0 3 1 1 2	9 ONE +/- -9 -11 -6 -6	Shootin 1 st FG% 3PT% FT% 2 nd FG% 3PT% FT%	13-21 6-13 0-0 8-26 1-10 4-9	61 46 30 10 44
NO. 30 22 1 4 12 23	n Is a Chicago - 53 Name Aher Uguak Jacob Hutson Lucas Williamson Braden Norris Marquise Kennedy Chris Knight	C G G	Rec Min 20:29 17:36 31:03 31:25 24:44 14:59	24-55 cord: 4-2 FG M-A 0-2 3-7 3-7 3-9 6-8 1-1 1-5 2-5	5-18 3P M-A 0-1 0-0 1-4 3-7 1-2 0-0 1-5 0-2	9-14 FT M-A 1-2 0-0 0-2 1-2 0-0 0-1 0-0 0-1 0-0 0-0	Re 0R 1 0 0 1 1 1 1 1 1 1 1 1 1 1 1 1 1 1	bou DR 2 1 4 2 1 1 1 1 2	6 36 TOT 3 1 4 2 2 2 1 2	Fol PF 1 1 2 3 1 3	17 IIS FD 3 3 4 5 1 1	0 62 TP 1 6 7 10 13 2 3 4	12 T AS 1 2 3 1 2 0	1 13 echn 4 0 5 3 1 2	12 ical ST 0 2 1 0 1 0	8 Fou Blo BS 0 0 0 0 0 0 0 0	2 Is::N BA 0 3 1 1 2 0	9 ONE +/- -2 -9 -11 -6 -6 5	Shootii 1 st FG% 3PT% FT% 2 nd FG% 3PT% FT% GM FG%	13-21 6-13 0-0 8-26 1-10 4-9 21-47	61. 46. 30. 10. 44. 30.
NO. 30 22 1 4 12 23 5	n s chicago - 53 Name Aher Uguak Jacob Hutson Lucas Williamson Braden Norris Marquise Kennedy Chris Knight Keith Clemons	C G G	Rec Min 20:29 17:36 31:03 31:25 24:44 14:59 15:24	24-55 FG M-A 0-2 3-7 3-7 3-9 6-8 1-1 1-5	5-18 3P M-A 0-1 0-0 1-4 3-7 1-2 0-0 1-5	9-14 FT M-A 1-2 0-0 0-2 1-2 0-0 0-1 0-0	Re 0R 1 0 1 0 1 0 0 1 0 0 1 0	bou DR 2 1 4 2 1 1 1 1	6 36 TOT 3 1 4 2 2 2 1	18 PF 1 2 3 1 3 0	17 IIS FD 3 3 4 5 1 1 0	0 62 TP 1 6 7 10 13 2 3	12 12 AS 1 2 3 1 2 0 0	1 13 echn 4 0 5 3 1 2 0	12 iical ST 0 2 1 0 1 0 1 0 0	8 Fou Blo BS 0 0 0 0 0 0 0 0 0 0	2 Is::N BA 0 3 1 1 2 0 0	9 ONE +/- -2 -9 -11 -6 -6 5 -8	Shootin 1 st FG% 3P7% FT% 2nd FG% 3PT% FT% GM FG% 3PT% FT%	13-21 6-13 0-0 8-26 1-10 4-9 21-47 7-23	61. 46. 30. 10. 44. 30. 44.
rear rota 30 22 1 4 12 23 5 13	n Is a Chicago - 53 Name Aher Uguak Jacob Hutson Lucas Willamson Braden Norris Marquise Kenedy Chris Knight Keith Clemons Ryan Schwieger	C G G	Rec 20:29 17:36 31:03 31:25 24:44 14:59 15:24 24:03	24-55 cord: 4-2 FG M-A 0-2 3-7 3-7 3-9 6-8 1-1 1-5 2-5	5-18 3P M-A 0-1 0-0 1-4 3-7 1-2 0-0 1-5 0-2	9-14 FT M-A 1-2 0-0 0-2 1-2 0-0 0-1 0-0 0-1 0-0 0-0	Re 0R 1 0 1 0 1 0 0 1 0 0 0 0 0 0 0 0 0	bou DR 2 1 4 2 1 1 1 1 2	6 36 TOT 3 1 4 2 2 2 1 2	FoL PF 1 2 3 1 3 0 3	17 IIS FD 3 3 4 5 1 1 0 0 0	0 62 TP 1 6 7 10 13 2 3 4	12 12 T AS 1 2 3 1 2 0 0 1	1 13 echn TO 4 0 5 3 1 2 0 1	12 iical ST 0 2 1 0 1 0 1 0 0 0 0	8 Fou Blo BS 0 0 0 0 0 0 0 0 0 0 1	2 Is ::N BA 0 3 1 1 2 0 0 1 1	9 ONE +/- -2 -9 -11 -6 -6 5 -8 0	Shootin 1 st FG% 3P7% FT% 2nd FG% 3PT% FT% GM FG% 3PT% FT%	13-21 6-13 0-0 8-26 1-10 4-9 21-47 7-23 4-9	61 46 30 10 44 30 44
Tota Tota NO. 30 22 1 4 12 23 5 13 24	n a Chicago - 53 Name Aher Uguak Jacob Hulson Lucas Willamson Braden Norris Marquise Kennedy Chris Kringht Keith Clemons Ryan Schwieger Tate Hall Tom Welch	C G G	Rec 20:29 17:36 31:03 31:25 24:44 14:59 15:24 24:03 18:04	24-55 FG M-A 0-2 3-7 3-7 3-9 6-8 1-1 1-5 2-5 2-3	5-18 3P M-A 0-1 0-0 1-4 3-7 1-2 0-0 1-5 0-2 1-2	9-14 FT M-A 1-2 0-0 0-2 1-2 0-0 0-1 0-0 0-0 0-0 2-2	Re 0R 1 0 1 0 0 0 0 0 0 0 0 0 0 0 0 0 0	bou DR 2 1 4 2 1 1 1 2 5	6 36 TOT 3 1 4 2 2 2 1 2 5	FoL PF 1 2 3 1 3 0 3 2	17 Ils FD 3 4 5 1 1 0 0 1	0 62 TP 1 6 7 10 13 2 3 4 7	12 12 T AS 1 2 3 1 2 0 0 1 0 1 0 1 0	1 13 echn 70 4 0 5 3 1 2 0 1 2	12 iical ST 0 2 1 0 1 0 1 0 0 0 0 0	8 Fou BIO BS 0 0 0 0 0 0 0 0 0 0 1 1	2 Is::N BA 0 3 1 1 2 0 0 0 1 0	9 ONE +/- -2 -9 -11 -6 -6 5 -8 0 -7	Shootin 1 st FG% 3P7% FT% 2nd FG% 3PT% FT% GM FG% 3PT% FT%	13-21 6-13 0-0 8-26 1-10 4-9 21-47 7-23 4-9	61. 46. 30. 10. 44. 30. 44.

	AUB	LOY							
D	-	-	Points from	AUB	LOY	Period	by Pe	eriod S	Scoring
		2 (2 nd 17:36)	Turnovers	22	18		1st	2nd	TOT
Best Scoring Run	7(1 st 19:03)	7(1 st 5:23)	Paint	26	26				
Lead Changes	1	0	Second Chance	4	6	AUB	34	28	62
Times Tied		5	Fast Breaks	11	0	LOY	32	21	53
Time with Lead	31:26	04:22	Bench	18	16	LUT	32	21	53

GAME 7 | #21/20 AUBURN 85, UCF 68

vc	ZAA,					c	12/0	UC 01/21	ketball Fat Auburr 22 Men	Aub Arer	un a, A	1 Jburn	nal								Game Du Attend	me: 7:00 Ph iration: 2:0 lance: 9,12
ICF -	- 68		Re	cord: 4-	2											C	fficial	s: Terr	y Oglesby	r, Dou	g Shows, J	osue Nieve
				FG	3P	FT	Rel	boui	nds	Fou	ıls	ΤР	•••	70	ST	Blo	cks	,	SI	hooti	ng By Pe	eriod
NO.	Name		Min	M-A	M-A	M-A	OR	DR	тот	PF	FD	IP	AS	то	SI	BS	ва	+/-	1 st F(G%	13-30	43.3%
21	C.J. Walker	F	26:16	3-5	0-0	4-6	2	4	6	1	3	10	1	0	0	1	0	-3	ЗF	РТ%	3-13	23.1%
34	Cheikh Mbacke Diong	F	30:57	4-7	0-0	3-4	4	3	7	2	3	11	0	0	1	3	1	-5	FI	Г%	7-9	77.8%
2	Darius Perry	G	36:40	5-10	2-4	6-6	0	6	6	3	4	18	4	8	5	0	2	-5	2 nd FC	G%	8-29	27.6%
13	Brandon Mahan	G	29:16	1-10	1-8	2-2	1	2	3	2	3	5	2	2	3	0	0	-5	ЗF	РТ%	1-11	9.1%
22	Darin Green Jr.	G	25:38	3-11	0-6	2-2	2	1	3	1	1	8	2	3	1	0	1	0	FI	г%	15-20	75%
3	Isaiah Adams		18:33	2-6	0-1	5-9	0	3	3	3	5	9	0	0	0	0	1	-24	GM F	G%	21-59	35.6%
24	Dre Fuller Jr.		12:05	2-3	0-1	0-0	0	4	4	3	1	4	0	2	1	0	0	-13	ЗF	РТ%	4-24	16.7%
4	Jamille Reynolds		05:35	0-2	0-0	0-0	0	0	0	2	0	0	0	1	0	0	2	-7	FI	Г%	22-29	75.9%
1	Tony Johnson Jr.		09:26	1-5	1-4	0-0	0	0	0	1	0	3	0	1	0	0	1	-11		Dead	Ball Rebo	ounds: 4, 0
0	Darius Johnson		03:20	0-0	0-0	0-0	0	0	0	0	0	0	0	1	0	0	0	-12				
11	Tyem Freeman		02:14	0-0	0-0	0-0	0	1	1	0	0	0	0	0	0	0	0	0				
												0		0								
Tear	n						3	2	5			U		U								
Tear Tota	ls		_	21-59	4-24	22-29		2	5 38	18		68	9 ical	18	11 s:Mi	4 ahan	8 2 nd	-17 7:13				
Tear Tota			Re	21-59 cord: 6- FG		22-29	12	26	•			68 chn	ical	18 Foul	s:Ma	ahan		17:13		hooti	ng By Pe	eriod
Tear Tota	ls		Re	cord: 6-	1		12 Re	26 26	38		Те	68		18		ahan	2 nd				ng By Pe 14-35	eriod 40.0%
Tear Tota	ıls m - 85	F		cord: 6- FG	1 3P	FT	12 Re	26 26	38 Jinds	Fo	Te	68 chn	ical	18 Foul	s:Ma	ahan Blo	2 nd	17:13	SI 1 st F(
Fear Fota Jubu	ıls m - 85 Name	F	Min	COTC: 6- FG M-A	1 ЗР м-а	FT M-A	12 Re OR	26 ebou	38 JINds TOT	Fo	Te uls FD	68 chn TP	ical AS	18 Foul	s:Mi	Blo BS	DCKS BA	+/-	SI 1 st F(3F	G%	14-35	40.0%
Tear Tota NO. 10	nls mr 85 Name Jabari Smith		Min 21:27	Cord: 6- FG M-A 6-12	1 3P M-A 3-6	FT M-A 5-6	12 12 0R 1	26 26 DR 6	38 JINDS TOT 7	Fo PF 3	Te uls FD 4	68 chn TP 20	AS	18 Foul TO 3	s:Ma ST 3	Blo BS 0	DCKS BA	+/- 24	SI 1 st F(3F	G% PT% T%	14-35 7-19	40.0% 36.8%
Tear Tota NO. 10	IIS m - 85 Name Jabari Smith Walker Kessler K.D. Johnson Zep Jasper	F	Min 21:27 30:57	Cord: 6- FG M-A 6-12 8-14	1 3P M-A 3-6 0-3	FT M-A 5-6 1-1	12 12 0R 0R 1 4	26 bou DR 6 10	38 JINDS TOT 7 14	Fo PF 3 2	Te uls FD 4 2	68 chn 20 17 11 3	AS	18 Foul 3 1	s:Ma ST 3 2	Bio BS 0 6	DCks BA 1 0	+/- 24 14	SI 1 st F(3F F1 2 nd F(G% PT% T%	14-35 7-19 4-5	40.0% 36.8% 80%
NO. 10 13 0	Ils rn - 85 Name Jabari Smith Walker Kessler K.D. Johnson	F	Min 21:27 30:57 29:24	cord: 6- FG M-A 6-12 8-14 3-11	1 3P M-A 3-6 0-3 1-6	FT M-A 5-6 1-1 4-5	12 12 0R 0R 1 4 0	26 bou DR 6 10 2	38 38 TOT 7 14 2 0 2	Fo PF 3 2 3	Te uls FD 4 2 3	68 chn 20 17 11 3 8	AS	18 Foul 3 1 0	s:Ma ST 3 2 1	Bio BS 0 6 0	DCKS BA 1 0 1	+/- 24 14 12 5 12	SI 1 st F(3F F1 2 nd F(3F	G% PT% T% G%	14-35 7-19 4-5 15-29	40.0% 36.8% 80% 51.7%
NO. 10 13 12	Is m - 85 Name Jabari Smith Walker Kessler K.D. Johnson Zep Jasper Devan Cambridge Dylan Cardwell	F G G	Min 21:27 30:57 29:24 26:56 22:10 07:12	Cord: 6- FG M-A 6-12 8-14 3-11 1-4 3-8 0-0	1 3P M-A 3-6 0-3 1-6 0-2 2-6 0-0	FT M-A 5-6 1-1 4-5 1-2 0-0 0-0	12 12 0R 0R 1 4 0 1 1 1 1 1	26 DR 6 10 2 0 1	38 JINds TOT 7 14 2 0 2 2	Fo PF 3 2 3 1 2 4	Te uls FD 4 2 3 3 0 0 0	68 chn 20 17 11 3 8 0	AS 4 2 2 2 0 1	18 Foul 3 1 0 1 1 0	s:Ma 3 2 1 0 1	Bla BS 0 6 0 1 1	2 nd 0 0 1 1 0 1 0 0 0 0	+/- 24 14 12 5 12 3	SI 1 st F(3F F1 2 nd F(3F	G% PT% F% G% PT% F%	14-35 7-19 4-5 15-29 3-13	40.0% 36.8% 80% 51.7% 23.1%
NO. 10 12 35 44 1	Is nn - 85 Jabari Smith Walker Kessler K.D. Johnson Zep Jasper Devan Cambridge Dylan Cardwell Werdell Green Jr.	F G G	Min 21:27 30:57 29:24 26:56 22:10 07:12 19:36	FG M-A 6-12 8-14 3-11 1-4 3-8 0-0 2-6	1 3P M-A 3-6 0-3 1-6 0-2 2-6 0-0 1-4	FT M-A 5-6 1-1 4-5 1-2 0-0 0-0 0-0 4-4	12 12 0R 0R 1 4 0 1 1 1 1 1 1 1 1 1 1 1 1 1	26 26 08 10 2 0 1 1 1	38 ToT 7 14 2 0 2 2 1	Fo PF 3 2 3 1 2 4 1	Te uls FD 4 2 3 0 0 2	68 chn 20 17 11 3 8 0 9	AS 4 2 2 0 1 4	18 Foul 3 1 0 1 1 0 3	s:Ma 3 2 1 0 1	Blo BS 0 6 0 1 1 1 0	2 nd BA 1 0 1 1 0 0 1 1 0 1 1 0 1 1 0 1 1 0 1 1 0 1 1 0 1 1 0 1 1 0 1 1 0 1 1 0 1 1 0 1 1 0 1 1 0 1 1 0 1 1 0 1 1 0 1 1 0 1 1 0 1 1 1 0 1 1 1 1 1 1 1 1 1 1 1 1 1	+/- 24 14 12 5 12 3 10	SI 1 st F(3F F1 2 nd F(3F F1 GM F(G% PT% F% G% PT% F%	14-35 7-19 4-5 15-29 3-13 13-17	40.0% 36.8% 80% 51.7% 23.1% 76.5%
NO. 10 13 0 12 35 44 1 2	Is m - 85 Jabari Smith Walker Kessler K.D. Johnson Zep Jasper Devan Cambridge Dylan Cardwell Wendell Green Jr. Jaylin Williams	F G G	Min 21:27 30:57 29:24 26:56 22:10 07:12 19:36 17:50	Cord: 6- FG M-A 6-12 8-14 3-11 1-4 3-8 0-0 2-6 3-5	3P M-A 3-6 0-3 1-6 0-2 2-6 0-0 1-4 0-2	FT M-A 5-6 1-1 4-5 1-2 0-0 0-0 0-0 4-4 1-2	12 12 Re OR 0 1 1 4 0 1 1 1 0 1 1 1 0 1 1 1 0 1 1 1 1 1 1 1 1 1 1 1 1 1	26 26 08 10 2 0 1 1 1 1 1	38 TOT 7 14 2 0 2 2 1 2	Fo PF 3 2 3 1 2 4 1 1	Te uls FD 4 2 3 0 0 2 1	68 chn 20 17 11 3 8 0 9 7	AS 4 2 2 2 0 1 4 1	18 Foul 3 1 0 1 1 1 0 3 2	s:Ma 3 2 1 0 1 1 0 1	Blo BS 0 6 0 1 1 0 0	2 nd BA 1 0 1 1 0 0 1 0 1 0 1 0 1 0 1 0 1 0 1 0 1 0 0 1 0 0 1 0 0 1 0 0 1 0 0 1 0 0 0 0 0 0 0 0 0 0 0 0 0	+/- 24 14 12 5 12 3 10 -7	SI 1 st F(3F 2 nd F(3F FT GM F(3F	G% PT% F% G% PT% F% G%	14-35 7-19 4-5 15-29 3-13 13-17 29-64	40.0% 36.8% 80% 51.7% 23.1% 76.5% 45.3%
NO. 10 12 35 44 1 2 5	Is m - 85 Name Jabari Smith Walker Kessler K.D. Johnson Zep Jasper Devan Cambridge Devan Cambridge Dylan Cardwell Wendell Green Jr. Jaylin Williams Chris Moore	F G G	Min 21:27 30:57 29:24 26:56 22:10 07:12 19:36 17:50 05:39	cord: 6- FG M-A 6-12 8-14 3-11 1-4 3-8 0-0 2-6 3-5 0-0	1 3-6 0-3 1-6 0-2 2-6 0-0 1-4 0-2 0-0	FT M-A 5-6 1-1 4-5 1-2 0-0 0-0 0-0 4-4 1-2 0-0	12 12 Re OR 1 4 0 0 1 1 1 0 1 1 0 1 0 1 0 1 0 1 0 0 0 0 0 0 0 0 0 0 0 0 0	26 26 0 10 2 0 1 1 1 1 1 1 1	38 TOT 7 14 2 0 2 2 1 2 1 2 1	Fo PF 3 2 3 1 2 4 1 1 1 0	Te uls FD 4 2 3 0 0 2 1 0	68 chn 200 177 111 3 8 0 9 7 0	AS 4 2 2 0 1 4 1 0	18 Foul 3 1 0 1 1 0 3 2 2	s:Ma 3 2 1 0 1 1 0 1 0 1 0	ahan Blo BS 0 6 0 0 1 1 0 0 0 0 0 0 1 1 0 0 0 0 0 1 1 0 0 0 0 0 0 0 0 0 0 0 0 0	2 nd BA 1 0 1 1 0 0 1 0 0 1 0 0 0 0 0 0	+/- 24 14 12 5 12 3 10 -7 -6	SI 1 st F(3F 2 nd F(3F GM F(3F 5F	G% PT% F% G% PT% F% G% PT% F%	14-35 7-19 4-5 15-29 3-13 13-17 29-64 10-32 17-22	40.0% 36.8% 80% 51.7% 23.1% 76.5% 45.3% 31.3%
NO. 10 13 0 12 35 44 1 2 5 24	Is m - 85 Name Jabari Smith Walker Kessler K.D. Johnson Zep Jasper Devan Cambridge Dylan Cardwell Wendell Green Jr. Jayin Williams Chris Moore Lior Berman	F G G	Min 21:27 30:57 29:24 26:56 22:10 07:12 19:36 17:50 05:39 13:41	Cord: 6- FG M-A 6-12 8-14 3-11 1-4 3-8 0-0 2-6 3-5 0-0 2-3	1 3P M-A 3-6 0-3 1-6 0-2 2-6 0-0 1-4 0-2 0-0 2-2	FT M-A 5-6 1-1 4-5 1-2 0-0 0-0 4-4 1-2 0-0 0-0 0-0	12 12 Re OR 1 4 0 1 1 1 0 1 1 0 1 1 0 1 1 0 1 1 1 0 1 1 1 1 1 1 1 1 1 1 1 1 1	26 26 00 10 2 0 1 1 1 1 1 1 1 1 1	38 38 Tot 7 14 2 0 2 2 1 2 1 2 1 2 1 2	Fo PF 3 2 3 1 2 4 1 1 0 3	Te uls FD 4 2 3 0 0 2 1 0 1	68 chn 20 17 11 3 8 0 9 7 0 6	AS 4 2 2 0 1 4 1 0 0	18 Foul 3 1 0 1 1 0 3 2 2 0	s:Ma 3 2 1 0 1 1 0 1 0 0	Bld BS 0 6 0 0 1 1 0 0 0 0 0 0 0	2 nd BA 1 0 1 1 0 0 1 0 0 0 0 0	+/- 24 14 12 5 12 3 10 -7 -6 19	SI 1 st F(3F 2 nd F(3F GM F(3F 5F	G% PT% F% G% PT% F% G% PT% F%	14-35 7-19 4-5 15-29 3-13 13-17 29-64 10-32 17-22	40.0% 36.8% 80% 51.7% 23.1% 76.5% 45.3% 31.3% 77.3%
NO. 10 13 0 12 35 44 1 2 5 24 14	Is m - 85 Name Jabari Smith Walker Kessler K.D. Johnson Zep Jasper Devan Cambridge Devan Cambridge Usin Cardwell Wendell Green Jr. Jaylin Williams Chris Moore Lior Berman Preston Cook	F G G	Min 21:27 30:57 29:24 26:56 22:10 07:12 19:36 17:50 05:39 13:41 01:17	Cord: 6- FG M-A 6-12 8-14 3-11 1-4 3-8 0-0 2-6 3-5 0-0 2-3 1-1	1 3P M-A 3-6 0-3 1-6 0-2 2-6 0-0 1-4 0-2 0-0 2-2 1-1	FT M-A 5-6 1-1 4-5 1-2 0-0 0-0 4-4 1-2 0-0 0-0 0-0 1-2	12 12 Re OR 0 0 1 1 4 0 1 1 0 1 0 1 0 1 0 1 0 1 0 1 0 1 0 1 0 1 0 0 0 0 0 0 0 0 0 0 0 0 0	26 26 0 10 2 0 1 1 1 1 1 1 1 1 0	38 38 ToT 7 14 2 0 2 2 1 2 1 2 1 2 0	Fo PF 3 2 3 1 2 4 1 1 0 3 0	Te uls FD 4 2 3 3 0 0 2 1 0 1 1 1	68 chn 20 17 11 3 8 0 9 7 0 6 4	AS 4 2 2 2 0 1 4 1 0 0 0 0	18 Foul 3 1 0 1 1 0 3 2 2 0 0 0	s:Ma 3 2 1 0 1 1 0 1 0 1 0 1 0 1	Blo Bs 0 0 0 1 1 0 0 0 0 0 0 0	2 nd 00Cks BA 1 0 1 1 0 0 1 0 0 0 0 0 0 0 0	+/- 24 14 12 5 12 3 10 -7 -6 19 0	SI 1 st F(3F 2 nd F(3F GM F(3F 5F	G% PT% F% G% PT% F% G% PT% F%	14-35 7-19 4-5 15-29 3-13 13-17 29-64 10-32 17-22	40.0% 36.8% 80% 51.7% 23.1% 76.5% 45.3% 31.3% 77.3%
NO. 10 12 35 44 1 2 5 24 14 20	Is m - 85 Name Jabari Smith Walker Kessler K.D. Johnson Zep Jasper Devan Cambridge Dylan Cardwell Wendell Green Jr. Jaylin Williams Chris Moore Lor Berman Preston Cook Carter Sobera	F G G	Min 21:27 30:57 29:24 26:56 22:10 07:12 19:36 17:50 05:39 13:41 01:17 01:17	Cord: 6- FG M-A 6-12 8-14 3-11 1-4 3-8 0-0 2-6 3-5 0-0 2-3 1-1 0-0	1 3P M-A 3-6 0-3 1-6 0-2 2-6 0-0 1-4 0-2 0-0 2-2 1-1 0-0	FT M-A 5-6 1-1 4-5 1-2 0-0 0-0 4-4 1-2 0-0 0-0 1-2 0-0	12 12 Re OR OR 1 1 4 0 1 1 0 1 1 0 1 0 1 0 0 1 0 0 1 0 0 0 0 0 0 0 0 0 0 0 0 0	26 26 0 0 10 2 0 1 1 1 1 1 1 1 1 1 1 1 1 1 1 1 1	38 TOT 7 14 2 0 2 2 1 2 1 2 0 1 2 0 1 2 0 1 2 0 1 2 0 1 2 1 2 0 1 2 1 1 2 0 1 2 1 1 1 2 1 1 1 1 1 1 1 1 1 1 1 1 1	Fo PF 3 2 3 1 2 4 1 1 0 3 0 1	Te FD 4 2 3 0 0 2 1 0 1 1 0 1 0	68 chn 20 17 11 3 8 0 9 7 0 6 4 0	AS 4 2 2 2 0 1 4 1 0 0 0 0 0 0	18 Foul 3 1 0 1 1 0 3 2 2 0 0 0 1	ST 3 2 1 0 1 1 0 1 0 1 0 1 0 1 0 0	Bld BS 0 6 0 0 1 1 0 0 0 0 0 0 0 0 0 0 0 0	2 nd 000000000000000000000000000000000000	+/- 24 14 12 5 12 3 10 -7 -6 19 0 0	SI 1 st F(3F 2 nd F(3F GM F(3F 5F	G% PT% F% G% PT% F% G% PT% F%	14-35 7-19 4-5 15-29 3-13 13-17 29-64 10-32 17-22	40.0% 36.8% 80% 51.7% 23.1% 76.5% 45.3% 31.3% 77.3%
NO. 10 12 35 44 1 2 5 24 14 20 25	Is m - 85 Name Jabari Smith Walker Kessler K.D. Johnson Zep Jasper Devan Cambridge Dylan Cardwell Wendell Green Jr. Jaylin Williams Chris Moore Lör Berman Preston Cook Cartier Sobera Chandler Leopard	F G G	Min 21:27 30:57 29:24 26:56 22:10 07:12 19:36 17:50 05:39 13:41 01:17 01:17 01:17	Cord: 6- FG M-A 6-12 8-14 3-11 1-4 3-8 0-0 2-6 3-5 0-0 2-3 1-1 0-0 0-0	1 3P M-A 3-6 0-3 1-6 0-2 2-6 0-0 1-4 0-2 0-0 2-2 1-1 0-0 0-0 0-0	FT M-A 5-6 1-1 4-5 1-2 0-0 0-0 4-4 1-2 0-0 0-0 1-2 0-0 0-0 0-0	12 12 Re OR OR OR OR OR OR OR OR OR OR OR OR OR OR OR OR OR OR OR OR OR OR OR OR OR OR OR OR OR OR OR OR OR OR OR OR OR OR OR OR OR OR OR OR OR OR OR OR OR OR OR OR OR OR OR OR OR OR OR OR OR OR OR OR OR OR OR OR OR OR OR OR OR OR OR OR OR OR OR OR OR OR OR OR OR OR O O O O O O O O	26 26 20 20 10 2 0 1 1 1 1 1 1 1 1 1 1 0 1 0	38 38 107 7 14 2 0 2 2 1 2 1 2 1 2 1 2 1 2 1 0 1 0	Fo PF 3 2 3 1 2 4 1 1 0 3 0 1 0	Te FD 4 2 3 0 0 2 1 0 1 1 0 0 0 1 1 0 0 0 1 0 0 0 1 0 0 0 0 0 0 0 0 0 0 0 0 0	68 chn 20 17 11 3 8 0 9 7 0 6 4 0 0 0	AS 4 2 2 0 1 4 1 0 0 0 0 0 0 0	18 Foul 3 1 0 1 1 0 3 2 2 0 0 1 0 1 0	ST 3 2 1 0 1 1 0 1 0 1 0 0 1 0 0	Bld BS 0 6 0 0 1 1 1 0 0 0 0 0 0 0 0 0 0 0 0	2 nd bcks BA 1 0 1 1 0 0 1 0 0 0 0 0 0 0 0 0 0 0 0 0	+/- 24 14 12 5 12 3 10 -7 -6 19 0 0 0	SI 1 st F(3F 2 nd F(3F GM F(3F 5F	G% PT% F% G% PT% F% G% PT% F%	14-35 7-19 4-5 15-29 3-13 13-17 29-64 10-32 17-22	40.0% 36.8% 80% 51.7% 23.1% 76.5% 45.3% 31.3% 77.3%
NO. 10 12 35 44 1 2 5 24 14 20 25 33	Is m - 85 Name Jabari Smith Walker Kessler K.D. Johnson Zep Jasper Devan Cambridge Dylan Cardwell Wendell Green Jr. Jaylin Williams Chris Moore Lior Berman Preston Cook Catter Sobera Chase Maasdorp	F G G	Min 21:27 30:57 29:24 26:56 22:10 07:12 19:36 17:50 05:39 13:41 01:17 01:17	Cord: 6- FG M-A 6-12 8-14 3-11 1-4 3-8 0-0 2-6 3-5 0-0 2-3 1-1 0-0	1 3P M-A 3-6 0-3 1-6 0-2 2-6 0-0 1-4 0-2 0-0 2-2 1-1 0-0	FT M-A 5-6 1-1 4-5 1-2 0-0 0-0 4-4 1-2 0-0 0-0 1-2 0-0	12 Re OR OR OR OR OR OR OR OR OR OR OR OR OR OR OR OR OR OR OR OR OR OR OR OR OR OR OR OR OR OR OR OR OR OR OR OR OR OR OR OR OR OR OR OR OR OR OR OR OR OR OR OR OR OR OR OR OR OR OR OR OR OR OR OR OR OR OR OR OR OR OR OR OR OR OR OR OR OR OR OR OR OR OR OR OR OR OR OR OR OR OR OR OR OR OR OR OR OR OR OR OR OR OR OR OR OR OR OR OR OR OR OR OR OR OR OR OR OR OR OR OR OR OR OR OR OR OR OR OR OR OR OR OR OR OR OR OR OR OR OR OR OR OR OR OR OR OR OR OR OR OR OR OR OR OR OR OR OR OR OR OR OR OR OR OR OR OR OR OR OR OR OR OR OR OR OR OR OR OR OR OR OR OR OR OR OR OR OR OR OR OR OR OR OR OR OR OR OR OR OR OR OR OR OR OR OR OR OR OR OR OR OR OR OR OR OR OR OR OR OR OR OR OR OR OR OR OR OR OR OR OR OR OR OR OR OR OR OR OR OR OR OR OR OR OR OR OR OR OR OR OR OR OR OR OR OR OR OR OR OR OR OR OR OR OR OR OR OR OR OR OR OR OR OR OR OR OR OR OR OR OR OR OR OR OR OR OR OR OR OR OR OR OR OR OR OR OR OR OR OR OR OR OR OR OR OR OR OR OR OR OR OR OR OR OR OR OR OR OR OR OR OR OR OR OR OR OR OR OR OR OR OR OR OR OR OR OR OR OR O	26 26 10 10 1 1 1 1 1 1 1 1 1 1 1 0 0 0 0 0	38 38 107 7 14 2 0 2 2 1 2 1 2 1 2 1 2 1 2 1 0 1 0 0 0	Fo PF 3 2 3 1 2 4 1 1 0 3 0 1	Te FD 4 2 3 0 0 2 1 0 1 1 0 1 0	68 chn 20 17 11 3 8 0 9 7 0 6 4 0 0 0 0 0	AS 4 2 2 2 0 1 4 1 0 0 0 0 0 0	18 Foul 3 1 0 1 1 0 3 2 2 0 0 0 1 0 0 0 0	ST 3 2 1 0 1 1 0 1 0 1 0 1 0 1 0 0	Bld BS 0 6 0 0 1 1 0 0 0 0 0 0 0 0 0 0 0 0	2 nd 000000000000000000000000000000000000	+/- 24 14 12 5 12 3 10 -7 -6 19 0 0	SI 1 st F(3F 2 nd F(3F GM F(3F 5F	G% PT% F% G% PT% F% G% PT% F%	14-35 7-19 4-5 15-29 3-13 13-17 29-64 10-32 17-22	40.0% 36.8% 80% 51.7% 23.1% 76.5% 45.3% 31.3% 77.3%
NO. 10 12 35 44 1 2 5 24 14 20 25	Is m - 85 Name Jabari Smith Walker Kessler K.D. Johnson Zep Jasper Devan Cambridge Dylan Cardwell Wendell Green Jr. Jaylin Williams Chris Moore Lior Berman Preston Cook Catter Sobera Chase Maasdorp	F G G	Min 21:27 30:57 29:24 26:56 22:10 07:12 19:36 17:50 05:39 13:41 01:17 01:17 01:17	Cord: 6- FG M-A 6-12 8-14 3-11 1-4 3-8 0-0 2-6 3-5 0-0 2-3 1-1 0-0 0-0	1 3P M-A 3-6 0-3 1-6 0-2 2-6 0-0 1-4 0-2 0-0 2-2 1-1 0-0 0-0 0-0	FT M-A 5-6 1-1 4-5 1-2 0-0 0-0 4-4 1-2 0-0 0-0 0-0 0-0 0-0 0-0 0-0 0-0	12 Re OR 0 0 1 1 4 0 0 1 1 0 1 0 0 0 0 0 0 3	26 26 20 20 10 2 0 1 1 1 1 1 1 1 1 1 1 0 1 0	38 38 107 7 14 2 0 2 2 1 2 1 2 1 2 1 2 1 2 1 0 1 0	Fo PF 3 2 3 1 2 4 1 1 0 3 0 1 0	Te FD 4 2 3 0 0 2 1 0 1 1 0 0 0 1 1 0 0 0 1 0 0 0 1 0 0 0 0 0 0 0 0 0 0 0 0 0	68 chn 20 17 11 3 8 0 9 7 0 6 4 0 0 0	AS 4 2 2 0 1 4 1 0 0 0 0 0 0 0	18 Foul 3 1 0 1 1 0 3 2 2 0 0 1 0 1 0	ST 3 2 1 0 1 1 0 1 0 1 0 0 1 0 0	Bld BS 0 6 0 0 1 1 1 0 0 0 0 0 0 0 0 0 0 0 0	2 nd bcks BA 1 0 1 1 0 0 1 0 0 0 0 0 0 0 0 0 0 0 0 0	+/- 24 14 12 5 12 3 10 -7 -6 19 0 0 0	SI 1 st F(3F 2 nd F(3F GM F(3F 5F	G% PT% F% G% PT% F% G% PT% F%	14-35 7-19 4-5 15-29 3-13 13-17 29-64 10-32 17-22	40.0% 36.8% 80% 51.7% 23.1% 76.5% 45.3% 31.3% 77.3%

	UCF	AUB							
		-	Points from	UCF	AUB	Period	hy Pr	eriod S	corina
Biggest lead	2 (1 st 5:04)	20 (2 nd 0:14)	Turnovers	13	19		1st	2nd	TOT
Best Scoring Run	7(1 st 13:43)	9(1 st 10:39)	Paint	30	38				
Lead Changes		6	Second Chance	8	11	UCF	36	32	68
Times Tied		6	Fast Breaks	14	15	AUB	39	46	85
Time with Lead	01:18	35:35	Bench	16	26	AUB	39	40	60

GAME 6 | #19/22 AUBURN 89, SYRACUSE 68

NC	744					1	S	yrac 1 Alla	ketbal USC ntis Re by Mov	at /	Aub Para	urn fise Is	land							Attend	ance: 1,1
Svrac	use - 68		Re	cord: 3-	3											0	fficial	s: Gary	Maxwell, Raym	ie Styons,	Owen Sho
	Name		Min	FG M-A	3P M-A	FT M-A		bou DR		Fo PF		ΤР	AS	то	ST	Blo BS	CKS BA	+/-	Shooti 1 st FG%	ng By Pe 9-21	eriod 42.9%
0	Jimmy Boeheim	F	24:02	1-5	1-1	0-0	0	1	1	1	0	3	1	0	0	0	0	-23	3PT%	4-8	50.0%
21	Cole Swider	F	32:00	5-11	2-6	5-5	0	4	4	2	4	17	0	1	0	0	0	-11	FT%	11-12	91.79
14	Jesse Edwards	С	30:51	7-8	0-0	3-5	2	4	6	3	3	17	1	0	0	1	1	-11	2 nd FG%	11-27	40.79
11	Joseph Girard III	G	26:33	1-6	1-5	0-0	0	3	3	0	2	3	3	2	0	0	0	-21	3PT%	3-11	27.39
35	Buddy Boeheim	G	32:11	3-12	2-6	9-9	1	2	3	1	6	17	2	3	2	0	2	-13	FT%	10-14	71.49
13	Benny Williams		21:20	1-3	0-0	0-0	0	0	0	2	0	2	1	2	3	0	1	-3	GM FG%	20-48	41.79
5	Frank Anselem		09:09	0-1	0-0	2-2	1	1	2	0	1	2	0	0	0	0	1	-10	3PT%	7-19	36.89
10	Symir Torrence		21:16	2-2	1-1	1-3	0	4	4	1	2	6	5	5	0	0	0	-8	FT%	21-26	80.8%
2	John Bol Ajak		02:38	0-0	0-0	1-2	0	0	0	0	1	1	0	0	0	0	0	-5	Dead	Ball Rebo	ounds: 1.
T	n				· · · ·		1	4	5			0		2							
i ean																	-				
Tota	ls			20-48		21-26	5	23	28	10	19	68	13 Te	15 echn	5 ical	1 Foul	5 Is::N	-21 ONE			
Tota			Re	20-48 cord: 5-		21-26		23			19		Te	echn	ical		-	ONE	Shooti	ng By Pe	eriod
Tota	ls		Re Min	cord: 5-	1		Re		inds	Fo	-	68 TP					ls::N		Shooti 1 st FG%	ng By Pe 17-34	
Tota	rn - 89	F	Min	cord: 5- FG	1 3P	FT	Re	bou	inds	Fo	uls		Te	echn	ical	Blo	ls::N	ONE			50.09
NO.	rn - 89 Name	F	Min 29:37	FG M-A	1 3P M-A	FT M-A	Re	bou	nds TOT	Fo	uls FD	ТР	Te	TO	ical ST	Blo	IS::N ocks BA	ONE +/-	1 st FG%	17-34	50.0% 40.0%
NO. 10	mr-89 Name Jabari Smith		Min 29:37 15:05	FG M-A 8-17	1 3P M-A 4-8	FT M-A 2-2	Re or	bou DR 6	nds TOT 6	Fo PF	uls FD	TP 22	Te AS 4	TO 1	ical ST 0	Blc BS	IS::N DCKS BA	ONE +/- 11	1 st FG% 3PT%	17-34 6-15	50.0% 40.0% 75%
NO. 10 13 0 12	nn - 89 Name Jabari Smith Walker Kessler K.D. Johnson Zep Jasper	F G G	Min 29:37 15:05 28:18 23:02	FG M-A 8-17 3-3	3P M-A 4-8 0-0 1-5 1-2	FT M-A 2-2 0-0	Re OR 0	bou DR 6 2	nds <u>тот</u> 6 3 3 0	Fo PF 1 4	FD 1 0	TP 22 6 15 3	AS 4 0 1 5	TO 1 2 0	ical ST 0	Blc BS 1	Is::N DCks BA 1 0	+/- 11 -1 14 8	1 st FG% 3PT% FT%	17-34 6-15 3-4	50.09 40.09 759 51.59
NO. 10 13 0 12	Is Name Jabari Smith Walker Kessler K.D. Johnson Zep Jasper Devan Cambridge	F G G	Min 29:37 15:05 28:18 23:02 23:43	FG M-A 8-17 3-3 6-14	1 M-A 4-8 0-0 1-5	FT M-A 2-2 0-0 2-2	Ве оп 0 1	bou DR 6 2 3	nds TOT 6 3 3	F0 PF 1 4	FD 1 0	TP 22 6 15 3 10	AS 4 0 1 5 2	TO 1 1 2 0 2	ical ST 0 5	Blc BS 1 1 0	Is::N DCks BA 1 0 0	+/- 11 -1 14 8 12	1 st FG% 3PT% FT% 2 nd FG%	17-34 6-15 3-4 17-33	50.09 40.09 759 51.59 40.09
NO. 10 13 0 12 35 1	n - 89 Name Jabari Smith Walker Kessler K.D. Johnson Zep Jasper Devan Cambridge Wendell Green Jr.	F G G	Min 29:37 15:05 28:18 23:02	FG M-A 8-17 3-3 6-14 1-3	3P M-A 4-8 0-0 1-5 1-2	FT M-A 2-2 0-0 2-2 0-0 0-0 0-0 0-0	Re OR 0 1 0 0	bou DR 6 2 3 0	nds <u>тот</u> 6 3 3 0	Fo PF 1 4 1 4	Uls FD 1 0 1 0 1 1	TP 22 6 15 3 10 5	AS 4 0 1 5 2 7	TO 1 1 2 0 2 1	ical ST 0 5 0	Blc BS 1 1 0 0	Is::N BA 1 0 0 0	+/- 11 -1 14 8 12 14	1 st FG% 3PT% FT% 2 nd FG% 3PT%	17-34 6-15 3-4 17-33 6-15	50.09 40.09 759 51.59 40.09 66.79
NO. 10 13 0 12 35 1 2	Is Name Jabari Smith Warker Kessler K.D. Johnson Zep Jasper Devan Cambridge Wendell Green Jr. Jaylin Williams	F G G	Min 29:37 15:05 28:18 23:02 23:43 20:10 16:49	FG M-A 8-17 3-3 6-14 1-3 4-8	1 3P M-A 4-8 0-0 1-5 1-2 2-5	FT M-A 2-2 0-0 2-2 0-0 0-0 0-0 3-5	Re 0R 0 1 0 2	bou DR 6 2 3 0 3	nds TOT 6 3 0 5	Fo PF 1 4 1 4 2	uls FD 1 0 1 0 1 1 2	TP 22 6 15 3 10 5 9	AS 4 0 1 5 2 7 2	TO 1 1 2 0 2	ical ST 0 5 0 2	Blc BS 1 1 0 0 1	Is::N DCks BA 1 0 0 0 0	+/- 11 -1 14 8 12 14 18	1 st FG% 3PT% FT% 2 nd FG% 3PT% FT%	17-34 6-15 3-4 17-33 6-15 6-9	50.09 40.09 759 51.59 40.09 66.79 50.79
NO. 10 13 0 12 35 1 2	n - 89 Name Jabari Smith Walker Kessler K.D. Johnson Zep Jasper Devan Cambridge Wendell Green Jr. Jaylin Williams Chris Moore	F G G	Min 29:37 15:05 28:18 23:02 23:43 20:10 16:49 15:04	FG M-A 8-17 3-3 6-14 1-3 4-8 2-6	1 3P M-A 4-8 0-0 1-5 1-2 2-5 1-5	FT M-A 2-2 0-0 2-2 0-0 0-0 0-0 0-0	Re OR 0 1 0 2 1	bou DR 6 2 3 0 3 2	nds TOT 6 3 0 5 3	Fo PF 1 4 1 4 2 0	Uls FD 1 0 1 0 1 1	TP 22 6 15 3 10 5	AS 4 0 1 5 2 7	TO 1 1 2 0 2 1	ical ST 0 0 5 0 2 1	Blc BS 1 1 0 0 1 0	BA 1 0 0 0 0 0 0 0	+/- 11 -1 14 8 12 14	1 st FG% 3PT% FT% 2 nd FG% 3PT% FT% GM FG%	17-34 6-15 3-4 17-33 6-15 6-9 34-67	50.09 40.09 759 51.59 40.09 66.79 50.79 40.09
NO. 10 12 35 1 2 5 44	Is m - 89 Name Jabari Smith Walker Kessler K.D. Johnson Zep Jasper Devan Cambridge Devan Cambridge Wendell Green Jr. Jaylin Williams Chris Moore Dylan Cardwell	F G G	Min 29:37 15:05 28:18 23:02 23:43 20:10 16:49 15:04 17:16	Cord: 5- FG M-A 8-17 3-3 6-14 1-3 4-8 2-6 3-7 1-2 3-3	1 3P M-A 4-8 0-0 1-5 1-2 2-5 1-5 0-1 0-1 0-1 0-0	FT M-A 2-2 0-0 2-2 0-0 0-0 0-0 3-5	Re or 0 1 0 2 1 3	bou DR 6 2 3 0 3 2 4 1 3	Inds TOT 6 3 3 0 5 3 7 2 6	Fo PF 1 4 1 4 2 0 1 1 3	FD 1 0 1 1 1 2 3 1	TP 22 6 15 3 10 5 9 4 6	AS 4 0 1 5 2 7 2 2 0	TO 1 1 2 0 2 1 0 0 0 0 0	ical ST 0 5 0 2 1 1	Blc BS 1 1 0 0 1 0 1 0	Is::N DCks BA 1 0 0 0 0 0 0 0 0 0 0 0 0 0	+/- 11 -1 14 8 12 14 18 9 14	1 st FG% 3PT% FT% 2 nd FG% 3PT% FT% GM FG% 3PT% FT%	17-34 6-15 3-4 17-33 6-15 6-9 34-67 12-30	50.09 40.09 759 51.59 40.09 66.79 50.79 40.09 69.29
NO. 10 12 35 1 2 5 44 24	rs - 89 Name Jabari Smith Walker Kessler K.D. Johnson Zep Jasper Devan Cambridge Wendell Green Jr. Jaylin Williams Chris Moore Dylan Cardwell Lior Berman	F G G	Min 29:37 15:05 28:18 23:02 23:43 20:10 16:49 15:04 17:16 08:30	Cord: 5- FG M-A 8-17 3-3 6-14 1-3 4-8 2-6 3-7 1-2 3-3 2-3	1 3P M-A 4-8 0-0 1-5 1-2 2-5 1-5 0-1 0-1 0-1 0-0 2-2	FT M-A 2-2 0-0 2-2 0-0 0-0 0-0 3-5 2-4 0-0 0-0	Re OR 0 1 0 2 1 3 1 3 0	bou DR 6 2 3 0 3 2 4 1 3 0 0	Inds TOT 6 3 0 5 3 7 2 6 0 0	Fo PF 1 4 1 4 2 0 1 1 3 2	FD 1 0 1 1 0 1 1 2 3 1 0	TP 22 6 15 3 10 5 9 4 6 6	AS 4 0 1 5 2 7 2 2 0 0 0	TO 1 1 2 1 0 2 1 0 0 0 0 0 0 0	ST 0 0 5 0 2 1 1 2 0 0 0	Blc BS 1 1 0 1 0 1 0 1 0 1 0 1 0	BA 1 0 0 0 0 0 0 0 0 0 0 0 0 0	+/- 11 -1 14 8 12 14 18 9 14 6	1 st FG% 3PT% FT% 2 nd FG% 3PT% FT% GM FG% 3PT% FT%	17-34 6-15 3-4 17-33 6-15 6-9 34-67 12-30 9-13	50.09 40.09 759 51.59 40.09 66.79 50.79 40.09 69.29
NO. 10 13 0 12 35 1 2 5 44 24 14	Is In - 89 In	F G G	Min 29:37 15:05 28:18 23:02 23:43 20:10 16:49 15:04 17:16 08:30 01:13	Cord: 5- FG M-A 8-17 3-3 6-14 1-3 4-8 2-6 3-7 1-2 3-3	1 3P M-A 4-8 0-0 1-5 1-2 2-5 1-5 0-1 0-1 0-1 0-0 2-2 1-1	FT M-A 2-2 0-0 2-2 0-0 0-0 0-0 3-5 2-4 0-0 0-0 0-0 0-0	Re or 0 1 0 2 1 3 1 3 1 3	bou DR 6 2 3 0 3 2 4 1 3 0 1	Inds TOT 6 3 3 0 5 3 7 2 6	Fo PF 1 4 1 4 2 0 1 1 3 2 1	FD 1 0 1 1 0 1 1 2 3 1 0 0 0	TP 22 6 15 3 10 5 9 4 6 6 3	AS 4 0 1 5 2 7 2 2 0 0 0 0 0	TO 1 1 2 0 2 1 0 0 0 0 0 0 0 0	ST 0 0 5 0 2 1 1 2 0 0 0 0 0	Bic BS 1 1 0 1 0 1 0 1 0 1 0	bcks BA 1 0 0 0 0 0 0 0 0 0 0 0 0 0	+/- 111 -1 14 18 9 14 6 0	1 st FG% 3PT% FT% 2 nd FG% 3PT% FT% GM FG% 3PT% FT%	17-34 6-15 3-4 17-33 6-15 6-9 34-67 12-30 9-13	50.09 40.09 759 51.59 40.09 66.79 50.79 40.09 69.29
NO. 10 12 35 1 2 5 44 24 14 25	Is m - 89 Jabari Smith Jabari Smith Walker Kessler K.D. Johnson Zep Jasper Devan Cambridge Wendell Green Jr. Jaylin Williams Chris Moore Dylan Cardwell Lor Berman Preston Cook Chandler Leopard	F G G	Min 29:37 15:05 28:18 23:02 23:43 20:10 16:49 15:04 17:16 08:30	Cord: 5- FG M-A 8-17 3-3 6-14 1-3 4-8 2-6 3-7 1-2 3-3 2-3	1 3P M-A 4-8 0-0 1-5 1-2 2-5 1-5 0-1 0-1 0-1 0-0 2-2	FT M-A 2-2 0-0 2-2 0-0 0-0 0-0 3-5 2-4 0-0 0-0	Re OR 0 1 0 2 1 3 1 3 0 0 0 0	bou DR 6 2 3 0 3 2 4 1 3 0 1 0 1	nds TOT 6 3 0 5 3 7 2 6 0 1 0 1 0	Fo PF 1 4 1 4 2 0 1 1 3 2	FD 1 0 1 1 0 1 1 2 3 1 0	TP 22 6 15 3 10 5 9 4 6 6 3 0	AS 4 0 1 5 2 7 2 2 0 0 0	TO 1 1 2 1 0 2 1 0 0 0 0 0 0 0 0 0 0 0 0	ST 0 0 5 0 2 1 1 2 0 0 0	Blc BS 1 1 0 1 0 1 0 1 0 1 0 1 0	BA 1 0 0 0 0 0 0 0 0 0 0 0 0 0	+/- 11 -1 14 8 12 14 18 9 14 6	1 st FG% 3PT% FT% 2 nd FG% 3PT% FT% GM FG% 3PT% FT%	17-34 6-15 3-4 17-33 6-15 6-9 34-67 12-30 9-13	50.09 40.09 759 51.59 40.09 66.79 50.79 40.09 69.29
NO. 10 13 0 12 35 1 2 5 44 24 14	Is m - 89 Jabari Smith Jabari Smith Walker Kessler K.D. Johnson Zep Jasper Devan Cambridge Wendell Green Jr. Jaylin Williams Chris Moore Dylan Cardwell Lor Berman Preston Cook Chandler Leopard	F G G	Min 29:37 15:05 28:18 23:02 23:43 20:10 16:49 15:04 17:16 08:30 01:13	Cord: 5- FG M-A 8-17 3-3 6-14 1-3 4-8 2-6 3-7 1-2 3-3 2-3 1-1	1 3P M-A 4-8 0-0 1-5 1-2 2-5 1-5 0-1 0-1 0-1 0-0 2-2 1-1	FT M-A 2-2 0-0 2-2 0-0 0-0 0-0 3-5 2-4 0-0 0-0 0-0 0-0	Re or 0 1 0 2 1 3 1 3 0 0	bou DR 6 2 3 0 3 2 4 1 3 0 1	nds TOT 6 3 0 5 3 7 2 6 0 1	Fo PF 1 4 1 4 2 0 1 1 3 2 1 0	FD 1 0 1 1 0 1 1 2 3 1 0 0 0	TP 22 6 15 3 10 5 9 4 6 6 3	AS 4 0 1 5 2 7 2 2 0 0 0 0 0	TO 1 1 2 0 2 1 0 0 0 0 0 0 0 0	ST 0 0 5 0 2 1 1 2 0 0 0 0 0	Blc BS 1 1 0 1 0 1 0 1 0 1 0 0	bcks BA 1 0 0 0 0 0 0 0 0 0 0 0 0 0	+/- 111 -1 14 18 9 14 6 0	1 st FG% 3PT% FT% 2 nd FG% 3PT% FT% GM FG% 3PT% FT%	17-34 6-15 3-4 17-33 6-15 6-9 34-67 12-30 9-13	50.0% 40.0% 75% 51.5% 40.0% 66.7% 50.7% 40.0% 69.2%

	01/17	4115							
	SYR	AUB	Points from	SYR	AUB	Period	by D	ariod S	coring
Biggest lead	4 (1 st 16:06)	22 (2 nd 0:20)	Turnovers	8	20	i enou	1st	2nd	TOT
Best Scoring Run	8(1st 16:06)	11(1st 4:11)	Paint	26	42				
Lead Changes		8	Second Chance	6	9	SYR	33	35	68
Times Tied		2	Fast Breaks	6	11	AUB	43	46	89
Time with Lead	04:40	31:28	Bench	11	33	AUB	43	40	69

Game Time: 1:00 PM Game Duration: 2:12 Attendance: 9.121 Icial Basketball Box Score Yale at Auburn 12/04/21 Auburn Arena, Aub 2021-22 Men's Basketbal NC44 Officials: Terry Wymer, Kevin Raher, Rob Rorke Yale - 64 Shooting By P # FG% 10-35 3PT% 6-14 FT% 4-7 FG 3P M-A M-A Rebounds Fouls OR DR TOT PF FD TP AS TO ST Blocks od 28.6% NO. Name Min FP FD IP AS 3 2 12 1 3 1 6 0 1 1 3 0 1 2 9 1 2 2 14 1 0 1 2 2 1 4 7 3 0 1 2 1 2 1 2 2 1 0 2 1 0 1 2 0 1 0 0 0 1 1 1 0 0 1 2 0 1 1 1 0 0 1 2 0 Min #-A F 19:05 4-8 G 21:24 2-8 G 19:26 1-6 G 31:15 3-15 G 50:25 5-12 18:52 3-7 13:39 0-0 11:41 1-3 0-30 0-2 09:39 0-1 0-40 0-2 02:29 0-0 0-22 0-0 02:29 0-0 0-22 0-0 01:28 1.1 1-3 M-A I BS BA -9 35 Isaiah Kelly 0 Jalen Gabbidon 42.9% 57.1% 36.7% 27.3% 60% 32.3% 36.0% 59.1% -18 -30 -27 -22 -11 0 Jalen Gabbidon 1 Eze Dike 5 Azar Swain 10 Mathue Cotton 15 EJ Jarvis 3 August Mahoney 20 Jack Molloy 13 Michael Feinberg 24 Math Kowling FT% 4-7 and FG% 11-30 3PT% 3-11 FT% 9-15 SM FG% 21-65 3PT% 9-25 FT% 13-22 0 -3 Dood Roll R 13 Michael Feinberg 22 Matt Knowling 2 Bez Mbeng 23 Yussif Basa-Ama 4 John Poulakidas 24 Yassine Gharram 30 Jake Lanford -6 9 3 0 4 0 0 Tean 9 0 0 11 12 5 1 14 -22 21-65 9-25 13-22 13 30 43 15 Technical Fouls::NONE Auburn - 86 FG 3P FT Rebounds Fouls TP AS TO ST Blocks +/-Sho Shooting By Period FG% 18-37 48.6% 3PT% 8-16 50.0% FT% 3-4 75% FG% 15-38 39.5% SPT% 4-18 22.2% FT% 5-9 55.6% FG% 33-75 44.0% SPT% 12-34 35.3% FT% 8-13 61.5% ng By P NO. Name Min FG%

10	Jabari Smith	F	20:35	6-14	2-5	3-4	1	6	7	1	3	17	2	1	2	0	0	26	3PT%
13	Walker Kessler	F	08:29	0-2	0-1	0-0	1	1	2	0	1	0	1	1	0	4	0	0	FT%
0	K.D. Johnson	G	21:11	7-12	3-7	2-2	0	2	2	3	2	19	0	0	1	0	1	25	2 nd FG%
12	Zep Jasper	G	25:12	4-6	2-2	0-0	0	2	2	2	1	10	5	0	0	0	0	20	3PT%
35	Devan Cambridge	G	22:21	3-9	2-6	2-2	3	7	10	1	2	10	1	0	0	1	0	7	FT%
1	Wendell Green Jr.		18:44	2-6	1-3	0-0	1	1	2	2	1	5	6	0	1	0	0	10	GM FG%
44	Dylan Cardwell		16:32	5-6	0-0	0-0	4	2	6	1	1	10	2	1	0	3	0	18	3PT%
5	Chris Moore		17:27	2-4	0-0	1-2	2	4	6	2	1	5	0	0	2	2	0	17	FT%
2	Jaylin Williams		19:14	3-7	1-4	0-0	2	2	4	3	1	7	0	1	0	1	0	2	Dead
24	Lior Berman		12:24	0-4	0-1	0-0	0	1	1	1	0	0	0	2	1	0	0	-7	
23	Babatunde Akingbola		07:55	0-2	0-2	0-0	0	2	2	1	0	0	0	1	0	3	0	8	
14	Preston Cook		02:29	1-1	1-1	0-0	0	0	0	0	0	з	0	0	0	0	0	-4	
20	Carter Sobera		02:29	0-0	0-0	0-2	0	2	2	0	1	0	0	0	1	0	0	-4	
25	Chandler Leopard		02:29	0-2	0-2	0-0	0	0	0	0	0	0	0	0	0	0	0	-4	
33	Chase Maasdorp		02:29	0-0	0-0	0-1	0	0	0	1	1	0	0	0	0	0	0	-4	
Tear	n						1	1	2			0		0					
Tota	ls			33-75	12-34	8-13	15	33	48	18	15	86	17	7	8	14	1	22	

Technical Fouls::NONE

							1001	micai	1 0013
	YAL	AUB	Points from	VAL	AUB				
Biggest lead	0 (1St 20-00)	34 (2 nd 11:33)			-	Period	by Pe	eriod S	coring
	/	- ()	Turnovers	8	15		1st	2nd	TOT
Best Scoring Run	8(1 st 10:42)	11(1 st 15:57)	Paint	20	34		30	34	64
Lead Changes		0	Second Chance	14	13	YAL	30	34	64
Times Tied		0	Fast Breaks	3	19	AUB	47	39	86
Time with Lead	00:00	39:34	Bench	20	30	AOB	4/	39	00

GAME 8 | #21/20 AUBURN 86, YALE 64

2021-22 BOX SCORES

Game Time: 11:30 AM

GAME 9 | #18/21 AUBURN 99, NEBRASKA 68

lebra	iska - 68		Re	cord: 5-	6												01	101015.1	July 3	iuws, ba	rt Lenox, E	iyrun Ja
				FG	3P	FT	Re	bou	nds	Fo	uls	ΤР	40	то	ст	Blo	cks	+/-	:	Shootin	ng By Pe	riod
NO.	Name		Min	M-A	M-A	M-A	OR	DR	тот	PF	FD		AB	10	31	BS	BA	+/-	1 st	FG%	9-28	32.1
11	Lat Mayen	F	25:12	2-5	0-1	2-2	2	5	7	1	1	6	1	1	0	0	0	-24	:	3PT%	2-10	20.0
13	Derrick Walker	F	30:06	4-4	0-0	2-2	5	5	10	3	2	10	4	0	2	2	0	-12	1	FT%	8-9	88.9
1	Alonzo Verge Jr.	G	26:38	4-11	0-1	2-2	0	5	5	2	3	10	4	7	1	2	1	-19	2nd	FG%	14-26	53.8
5	Bryce McGowens	G	29:41	4-12	0-4	6-7	0	2	2	4	4	14	1	2	0	1	1	-19	:	3PT%	5-12	41.3
30	Keisei Tominaga	G	24:03	1-5	1-4	0-0	0	2	2	0	1	з	1	0	3	0	0	-9	1	FT%	7-8	87.5
0	C.J. Wilcher		24:55	6-9	4-6	1-2	1	0	1	2	2	17	0	2	0	0	0	-22	GM	FG%	23-54	42.6
10	Kobe Webster		15:30	1-3	1-3	2-2	0	1	1	0	2	5	1	3	0	0	0	-16	:	3PT%	7-22	31.8
14	Trevor Lakes		09:05	1-3	1-3	0-0	0	1	1	1	0	з	0	0	0	0	0	-5	1	FT%	15-17	88.2
35	Eduardo Andre		11:48	0-2	0-0	0-0	0	1	1	1	0	0	0	4	0	0	1	-23		Dead	Ball Rebo	unds:
4	Jackson Cronin		01:31	0-0	0-0	0-0	0	0	0	0	0	0	0	0	0	0	0	-3				
15	Chris McGraw		01:31	0-0	0-0	0-0	0	0	0	0	0	0	0	0	0	0	0	-3				
Fear	n						1	2	3			0		1								
Гota	ls			23-54	7-22	15-17	9	24	33	14	15	68	12	20	6	5	3	-31				

				cord: 8-						F 1						D1.			01		ad as al
				FG	3P	FT	-		nds			TP	AS	то	ST	-	cks	+/-		ing By Pe	
NO.	Name		Min	M-A	M-A	M-A	OR	DR	TOT	PF	FD					BS	BA		1 st FG%	17-43	39.5%
10	Jabari Smith	F	22:38	7-13	3-6	4-4	0	5	5	1	2	21	4	1	2	0	0	4	3PT%	7-17	41.29
13	Walker Kessler	F	21:11	2-5	0-1	1-2	2	5	7	3	3	5	2	1	5	1	1	20	FT%	4-6	66.7%
0	K.D. Johnson	G	22:51	6-16	0-5	0-1	1	2	3	4	1	12	1	2	0	0	2	9	2 nd FG%	22-33	66.7%
12	Zep Jasper	G	27:28	2-5	2-4	0-0	0	0	0	2	1	6	5	1	5	0	0	27	3PT%	7-14	50.0%
35	Devan Cambridge	G	21:49	6-8	2-3	0-0	0	0	0	1	1	14	2	0	0	0	0	4	FT%	3-5	60%
1	Wendell Green Jr.		26:04	7-12	4-6	1-2	2	4	6	3	3	19	6	2	2	0	2	22	GM FG%	39-76	51.39
44	Dylan Cardwell		11:36	1-2	0-0	0-0	2	1	з	0	1	2	0	1	0	2	0	13	3PT%	14-31	45.29
2	Jaylin Williams		18:16	4-7	1-2	1-2	2	2	4	0	2	10	3	0	1	0	0	19	FT%	7-11	63.6%
24	Lior Berman		18:46	3-6	2-3	0-0	0	0	0	1	0	8	1	0	1	0	0	25	Dead	Ball Rebo	unds: 4,
23	Babatunde Akingbola		04:48	1-2	0-1	0-0	0	2	2	0	0	2	1	0	0	0	0	з			
14	Preston Cook		01:31	0-0	0-0	0-0	0	0	0	0	0	0	1	0	0	0	0	3			
20	Carter Sobera		01:31	0-0	0-0	0-0	0	1	1	0	0	0	0	0	0	0	0	3			
33	Chase Maasdorp		01:31	0-0	0-0	0-0	0	0	0	0	0	0	0	0	0	0	0	3			
Tear	n						3	2	5			0		0							
Гota	ls			39-76	14-31	7-11	12	24	36	15	14	99	26	8	16	3	5	31			

	NEB	AUB							
D		-		NEB	AUB	Period	by Pe	eriod S	corina
Biggest lead	1 (1 st 17:10)	32 (2 nd 6:51)	Turnovers	10	30		1st	2nd	TOT
Best Scoring Run	7(2 nd 14:37)	14(2nd 8:34)	Paint	26	48				
Lead Changes		2	Second Chance	10	17	NEB	28	40	68
Times Tied		0	Fast Breaks	4	27	AUB	45	54	99
Time with Lead	00:47	38:50	Bench	25	41	AUD	45	54	99
Time with Lead	00:47	38:50	Bench	25	41	L			

GAME 11 | #13/14 AUBURN 74, SAINT LOUIS 70

iC	лл						A	ubu /18/21	asketb Irn a' 1 Chaif 1-22 N	t Sa etz A	aint rena,	Lou St. Lo	iis	I			Offic	cials: F	Ron Groover, Jo	Game D Atten	ime: 8:00 luration: 2 dance: 8,0 Jeb Hartne
Aubu	ım - 74		R	ecord: 1			_	_		_											
NO	Name		Min	FG M-A	3P M-A	FT M-A		DR		Fo		ΤР	AS	то	ST	Blo	BA	+/-	1st FG%	ng By Po 15-32	eriod 46.9%
10	Jabari Smith	F	28:59	5-11	3-5	0-0	0	4	4	2	1	13	0	2	2	0	1	6	3PT%	4-13	30.8%
13	Walker Kessler	F	30:20	8-12	0-2	3-4	1	8	9	3	2	19	1	2	1	4	0	3	FT%	1-2	50%
0	K.D. Johnson	G	28:49	3-10	1-4	4-8	0	0	0	1	4	11	3	3	2	0	0	9	2nd FG%	13-28	46.4%
12	Zep Jasper	G	19:57	2-4	1-3	0-0	1	0	1	2	2	5	1	0	0	0	1	-13		5-10	50.0%
35	Devan Cambridge	G	20:17	0-2	0-1	0-0	1	1	2	3	0	0	1	2	1	0	0	-20	FT%	8-13	61.5%
1	Wendell Green Jr.	Ŭ	27:21	5-12	3-6	2-2	0	0	0	0	3	15	8	2	1	0	1	17	GMFG%	28-60	46.7%
2	Javlin Williams		11:01	2-5	0-1	0-0	0	1	1	1	0	4	0	0	0	0	0	-2	3PT%	9-23	39.1%
44	Dylan Cardwell		09:41	1-2	0-0	0-0	1	2	3	2	1	2	1	0	0	2	0	1	FT%	9-15	60.0%
5	Chris Moore		07:24	0-0	0-0	0-0	0	0	0	2	0	0	1	0	1	0	0	1	Dead E	Sall Rebo	unds: 3, 0
24	Lior Berman		16:11	2-2	1-1	0-1	1	0	1	4	1	5	0	0	0	0	0	18			
Tea	m						3	3	6			0		0							
Tota				28-60	9-23	9-15	-	19	27	21	14	74	16	11	8	6	3	4			
Sain	t Louis - 70		R	ecord: 8	3-4						Те	chni	cal F	oul	s: Co	bach	2 nd	9:34			
				FG	3P	FT	Re	eboi	unds	Fc	ouls	тр	AS	то		Blo	cks	+/-	Shooti	ng By P	eriod
NO.	Name		Min	M-A	M-A	M-A	OR	DR	TOT	PF	FD	11	AS	10	31	BS	BA		1 st FG%	12-34	35.3%
12	Marten Linssen	F	13:12	2-7	0-0	2-2	2	1	3	1	1	6	0	0	0	0	0	7	3PT%	0-7	0.0%
22	Terrence Hargrove Jr.	F	34:49	7-13	1-5	2-2	3	4	7	2	2	17	0	1	3	1	1	-4	FT%	3-4	75%
1	Yuri Collins	G	38:23	6-11	1-2	0-2	1	11	12	5	4	13	8	6	3	0	1	1	2 nd FG%	13-26	50.0%
15	Jordan Nesbitt	G	37:11	3-13	1-6	4-6	2	4	6	2	4	11	1	3	2	1	1	1	3PT%	4-10	40.0%
24	Gibson Jimerson	G	36:13	2-6	1-4	6-6	0	2	2	1	3	11	2	0	0	0	0	-4	FT%	13-20	65%
5	Francis Okoro		26:48	5-9	0-0	2-6	6	2	8	2	6	12	0	0	0	1	2	-11	GMFG%	25-60	41.7%
20	Fred Thatch Jr.		08:29	0-1	0-0	0-0	0	0	0	1	0	0	1	2	0	0	1	-8	3PT% FT%	4-17 16-24	23.5% 66.7%
55	DeAndre Jones		03:47	0-0	0-0	0-0	0	1	1	0	0	0	0	1	0	0	0	-1			66.7% unds:5.0

Tota	als			25-60	4-17	16-24	19	27	46	14	20	70	12	17	8	3	6	-4	
Tear	m						5	2	7			0		3					
23	Lassina Traore		01:08	0-0	0-0	0-0	0	0	0	0	0	0	0	1	0	0	0	-1	D
55	DeAndre Jones		03:47	0-0	0-0	0-0	0	1	1	0	0	0	0	1	0	0	0	-1	
20	Fred Thatch Jr.		08:29	0-1	0-0	0-0	0	0	0	1	0	0	1	2	0	0	1	-8	3F
5	Francis Okoro		26:48	5-9	0-0	2-6	6	2	8	2	6	12	0	0	0	1	2	-11	GMF
24	Gibson Jimerson	G	36:13	2-6	1-4	6-6	0	2	2	1	3	11	2	0	0	0	0	-4	F
15	Jordan Nesbitt	G	37:11	3-13	1-6	4-6	2	4	6	2	4	11	1	3	2	1	1	1	3
1	Yuri Collins	G	38:23	6-11	1-2	0-2	1	11	12	5	4	13	8	6	3	0	1	1	2 nd F
22	Terrence Hargrove Jr.	F	34:49	7-13	1-5	2-2	3	4	7	2	2	17	0	1	3	1	1	-4	F

25-60 4-17 16-24 19 27 46 14 20 70 12 17 8 3 6 -4 Technical Fouls: NONE

						Tec	hnical	Fouls	: NONE
	AUB	SLU	Points from	AUB	SLU	Period	by Pe	eriod S	Scoring
	,	13 (2 nd 9:13)	Turnovera	15	11		1st	2nd	TOT
Best Scoring Run	7 (1 st 1:00)	9 (2 nd 16:38)	Paint	32	40				
Lead Changes		5	Second Chance	12	11	AUB	35	39	74
Times Tied		8	Fast Breaks	7	11		07	40	70
Time with Lead	16:18	18:09	Bench	26	12	SLU	21	43	70

GAME 10 | #13/14 AUBURN 70, NORTH ALABAMA 44

							Officia	al Bas orth												Game Ti Game Du	
								0rtn 2/14/21					-							Attend	lance: 9
Ne	24 4						12	2021-					1								
	· ·							LOLI			Jusico	www					Offi	cials: C	landis Poole. Ch	hris Ford, I	Brian Dor
lorth	Ala 44		Rec	ord: 6-4													-			,	
				FG	3P	FT	Reb	oun	ds	For	uls	ΤР	AS	то	ST	Blo	cks	+/-	Shootin	ng By Pe	eriod
NO.	. Name		Min	M-A	M-A	M-A	OR	DR T	тот	PF	FD		AB	10	31	BS	ва	+/-	1 st FG%	10-32	31.3
12	Isaac Chatman	F	19:00	1-3	0-0	0-0	0	5	5	5	0	2	1	2	0	0	2	-6	3PT%	5-15	33.3
33	Damian Forrest	F	19:52	1-4	0-0	0-0	0	7	7	3	0	2	0	2	1	3	2	-17	FT%	2-3	66.7
1	Detalian Brown	G	28:03	2-8	2-7	0-1	1	0	1	2	3	6	1	1	1	0	0	-19	2nd FG%	8-29	27.6
3	Jamari Blackmon	G	29:17	2-9	0-3	0-0	0	1	1	2	1	4	1	2	2	0	2	-19	3PT%	1-10	10.0
11	C.J. Brim	G	25:23	3-8	1-2	2-2	1	4	5	0	3	9	1	3	1	0	2	-17	FT%	0-0	0
2	Daniel Ortiz		26:04	5-18	2-9	0-0	0	5	5	3	4	12	2	2	2	0	2	-13	GM FG%	18-61	29.5
35	Pape Momar Cisse		20:08	1-2	0-0	0-0	4	1	5	1	2	2	0	0	0	0	1	-9	3PT%	6-25	24.0
34	Dallas Howell		18:15	3-5	1-3	0-0	0	4	4	0	1	7	0	2	0	3	0	-13	FT%	2-3	66.7
5	Omar Figueroa		11:13	0-4	0-1	0-0	0	1	1	1	1	0	1	0	0	0	0	-10	Dead	Ball Rebo	ounds: (
0	Will Soucie		02:45	0-0	0-0	0-0	0	0	0	0	0	0	0	0	0	0	0	-7			
Tear	m						4	2	6			0		4							
Tota	als			18-61	6-25	2-3	10	30 4	40	17	15	44	7	18	7	6	11	-26			
													Te	echn	nical	Foul	s::N	ONE			
Aubu	ırn - 70		Rec	cord: 9-1																	
				FG	3P	FT	B	ebou	inds	F	ouls			_		Blo	cks		Shootin	ng By Pe	eriod
NO.	Name		Min	M-A	M-A	M-A	OF	DR	тот	r PF	FFD	TP	AS	то	ST	BS	BA	+/-	1 st FG%	13-33	39.4
10	Jabari Smith	F	27:14	4-15	2-5	3-4	2	8	10	2	3	13	2	1	1	2	3	18	3PT%	5-14	35.7
13	Walker Kessler	F	23:09	6-8	0-0	2-3	2	6	8	1	4	14	1	1	1	5	1	20	FT%	1-4	25
0	K.D. Johnson	G	20:00	2-9	0-4	0-1	0	4	4	4	2	4	1	3	0	0	1	19	2nd FG%	12-36	33.3
12	Zep Jasper	G	25:55	2-6	2-4	2-2	0	2	2	1	1	8	1	0	0	0	0	13	3PT%	4-11	36.4
35	Devan Cambridge	G	24:54	4-5	2-2	3-4	1	4	5	2	2	13	0	1	1	0	0	26	FT%	10-12	83.3
1							1	2	3	1	3	12	6	1	2	0	0				
	Wendell Green Jr.		26:55	4-13	3-8	1-2												29	GM EG%	25-69	
44	Wendell Green Jr. Dylan Cardwell		26:55 13:50	4-13 1-2	3-8 0-0	1-2 0-0	1	3	4	2		2	1	0	1	3	0	29 10	GM FG% 3PT%	25-69 9-25	36.2
44 24											1		-								36.2 36.0
	Dylan Cardwell		13:50	1-2	0-0	0-0	1	3	4	2	1	2	1	0	1	3	0	10	3PT% FT%	9-25	36.2 36.0 68.8
24	Dylan Cardwell Lior Berman Chris Moore		13:50 17:34	1-2 1-4	0-0 0-0	0-0	1	3	4	2	1	2 2	1	0	1 1	3 1	0	10 -1	3PT% FT%	9-25 11-16	36.2 36.0 68.8
24 5	Dylan Cardwell Lior Berman		13:50 17:34 12:46	1-2 1-4 1-4	0-0 0-0 0-1	0-0 0-0 0-0	1 2 1 0	3 2 1	4 4 2	2 1 0	1 1 0 0	2 2 2	1 1 0	0 0 2	1 1 0	3 1 0	0 1 0	10 -1 8	3PT% FT%	9-25 11-16	36.2 36.0 68.8
24 5 23	Dylan Cardwell Lior Berman Chris Moore Babatunde Akingbola		13:50 17:34 12:46 03:01	1-2 1-4 1-4 0-2	0-0 0-0 0-1 0-0	0-0 0-0 0-0 0-0	1 2 1 0 0	3 2 1	4 4 2 1	2 1 0	1 1 0 0	2 2 2 0	1 1 0 0	0 0 2 1	1 1 0 0	3 1 0 0	0 1 0 0	10 -1 8 -4	3PT% FT%	9-25 11-16	36.2 36.0 68.8
24 5 23 14	Dylan Cardwell Lior Berman Chris Moore Babatunde Akingbola Preston Cook Chandler Leopard		13:50 17:34 12:46 03:01 02:21	1-2 1-4 1-4 0-2 0-0	0-0 0-0 0-1 0-0 0-0	0-0 0-0 0-0 0-0 0-0	1 2 1 0 0	3 2 1 1 0	4 4 2 1 0	2 1 0 1 0	1 1 0 0	2 2 0 0	1 1 0 0 0	0 0 2 1 0	1 1 0 0 0	3 1 0 0 0	0 1 0 0	10 -1 8 -4 -4	3PT% FT%	9-25 11-16	36.2 36.0 68.8

Totals 25-69 9-25 11-16 16 34 50 15 17 70 13 10 7 11 6 26 Technical Fouls::NONE UNA AUB UNA AUB Period by Period Scoring 1st 2nd TOT Points from Biggest lead 0 (1st 20:00) 30 (2nd 4:35)
 Turnovers
 6
 19

 Paint
 22
 30

 Second Chance
 2
 13

 Fast Breaks
 9
 16
 Best Scoring Run 10(1st 4:22) 14(2nd 8:25) UNA 27 17 44 Lead Changes imes Tied

AUB 32 38 70 Time with Lead 00:00 39:01 Bench 21 18 <u>GAME 12 | #12/12 AUBURN 71, MURRAY STATE 58</u>

Official Basketball Box Score - Final

	-20								ay St 1 Aubur												Attend	lance: 9,1
vc							14		-22 Me													
-																Of	licials	Terry	Oglesby,	Stever	Anderson	n, Rob Ro
lurra	ay St 58		Re	FG	-2 3P	FT	D		Inds	Fo						Blo	-			heath	ng By Pe	and and
	Name		Min	M-A	M-A	M-A		DR		PF		TΡ	AS	то	ST	BS	BA	+/-		100til G%	10-27	37.09
0	KJ Williams	F	31:51	4-18	2-7	2-3	1	7	8	1	2	12	0	1	2	1	6	-14		PT%	3-7	42.99
55	DJ Burns	E	23:17	1-3	0-0	0-0	2	1	3	0	0	2	2	0	1	0	1	-3		T%	4-8	50%
10	Tevin Brown	G	36:24	8-15	3-6	3-5	2	7	9	2	6	22	2	6	2	0	1	-22	2nd Fr		9-29	31.0
13	Carter Collins	G	31:19	1-2	1-2	2-2	0	1	1	1	2	5	2	1	0	0	0	-8	-	0% PT%	9-29 4-11	36.49
14	Justice Hill	G	21:17	3-9	1-2	1-2	0	0	0	3	1	8	0	1	2	0	0	-6		F1%	4-11 9-13	69.29
2	Trae Hannibal	u	18:34	0-5	0-0	2-3	1	2	3	5	3	2	2	3	2	0	2	-13	GMF		19-13	33.9
32	Nicholas McMullen		08:09	1-2	0-0	3-4	0	2	2	1	3	5	0	0	0	0	1	1		G% PT%	7-18	33.99
31	Jordan Skipper-Brown		15:31	0-1	0-1	0-2	0	1	1	0	1	0	1	1	1	0	0	-14	-	F1%	13-21	61.9
1	DaQuan Smith		09:32	0-0	0-0	0-0	0	0	0	0	0	0	0	0	0	0	0	2	· ·		Ball Rebo	
4	Dionte Bostick		01:42	1-1	0-0	0-0	0	0	0	0	0	2	0	0	0	0	0	4		Dead	Ball Hebo	ounds: 2
25	Rodriguez Thomas		01:12	0-0	0-0	0-0	0	0	0	0	0	0	0	0	0	0	0	4				
	Jackson Sivills		01:12	0-0	0-0	0-0	0	0	0	0	0	0	0	0	0	0	0	4				
33			01.12	0.0	0.0	0.0				0	0	0	0	0	0	0	0	-				
33																						
Tear	m			19-56	7-18	13-21	3 9	3 24	6 33	13	18	58	9 Te	13	10 ical	1 Foul	11 s::N	-13 ONE				
Tear Tota	m		Re	19-56		13-21			-	13	18		-	13	-			-				
Fear Fota	m als		Re			13-21 FT	9	24	-	13 Fo		58	Te	13 echn	ical	Foul		ONE	s	hootii	ng By Pe	eriod
Tear Tota	m als		Re	cord: 11	-1		9 Re	24 bou	33	Fo			-	13 echn	-	Foul	Is::N	-	S 1 st F		ng By Pe 14-34	
Tear Tota	m ils rn - 71	F		cord: 11 FG	-1 3P	FT	9 Re	24 bou	33 nds	Fo	uls	58	Te	13 echn	ical	Foul	s::N	ONE	1 st F			41.29
Fear Fota	m als rn - 71 . Name	F	Min	Cord: 11 FG M-A	-1 3P M-A	FT M-A	9 Re OR	24 bou	33 nds TOT	Fo	uls FD	58 TP	Te AS	13 echn	ical ST	Foul Blo BS	IS::N	0NE +/-	1 ^{st Fi} 3i	G%	14-34	41.29 28.69
Tear Tota NO.	m Is In - 71 Name Jabari Smith		Min 24:55	Cord: 11 FG M-A 5-11	-1 3P M-A 2-5	FT M-A 0-0	9 Re 0R	24 bou DR 10	33 nds тот 10	For PF	uls FD	58 TP 12	Te AS 3	13 echn TO 2	ST 2	Foul Blo BS	CKS BA	•/-	1 ^{st Fi} 3i	G% PT% T%	14-34 4-14	41.29 28.69 83.39
Tear Tota NO. 10	m Ils Irn - 71 Name Jabari Smith Walker Kessler	F	Min 24:55 26:05	FG M-A 5-11 5-7	-1 3P M-A 2-5 1-2	FT M-A 0-0 2-4	9 Re 0R 0 2	24 bou DR 10 5	33 nds TOT 10 7	For PF	uls FD 1 2	58 TP 12 13	AS 3 0	13 echn TO 2 0	st 2 0	Foul Blo BS 3 7	S::N	+/- 11 4	1 st F 3i F 2 nd F	G% PT% T%	14-34 4-14 5-6	41.29 28.69 83.39 43.39
NO. 10 13 0	m IIS In - 71 Name Jabari Smith Walker Kessler K.D. Johnson	F	Min 24:55 26:05 25:12	FG M-A 5-11 5-7 3-6	-1 3P M-A 2-5 1-2 1-2	FT M-A 0-0 2-4 0-0	9 Re 0R 0 2 2	24 bou DR 10 5 2	33 nds ToT 10 7 4	For PF 1 1 2	uls FD 1 2 0	58 TP 12 13 7	AS 3 0	13 echn 2 0 4	ST 2 0 0	Foul Blo BS 3 7 0	Cks BA 0 0 0	+/- 11 4 5	1 st F 31 F 2 nd F 31	G% PT% T% G%	14-34 4-14 5-6 13-30	41.29 28.69 83.39 43.39 36.49
NO. 10 13 12	m in - 71 Name Jabari Smith Walker Kessler K.D. Johnson Zep Jasper	F G G	Min 24:55 26:05 25:12 24:32	FG M-A 5-11 5-7 3-6 0-5	-1 3P M-A 2-5 1-2 1-2 0-1	FT M-A 0-0 2-4 0-0 0-0	9 Re 0R 0 2 0 0	24 bou DR 10 5 2 1	33 nds TOT 10 7 4 1	For PF 1 1 2 1	uls FD 1 2 0	58 TP 12 13 7 0	AS 3 0 1	13 echn 2 0 4 2	ST 2 0 0 0	Foul Blo BS 3 7 0 0	Cks BA 0 0 0 0	+/- 11 4 5 4	1 st F 31 F 2 nd F 31	G% PT% T% G% PT% T%	14-34 4-14 5-6 13-30 4-11	41.29 28.69 83.39 43.39 36.49 66.79
NO. 10 12 35	m ils in - 71 Name Jabari Smith Walker Kessler K.D. Johnson Zep Jasper Devan Cambridge	F G G	Min 24:55 26:05 25:12 24:32 20:31	cord: 11 FG M-A 5-11 5-7 3-6 0-5 2-5	-1 3P M-A 2-5 1-2 1-2 0-1 1-4	FT M-A 0-0 2-4 0-0 0-0 2-2	9 Re 0R 0 2 0 1	24 bou DR 10 5 2 1 1	33 nds ToT 10 7 4 1 2	For PF 1 1 2 1 3	uls FD 1 2 0 1	58 TP 12 13 7 0 7	AS 3 0 1 1 0	13 echn 2 0 4 2 3	ST 2 0 0 1	Foul Blo BS 3 7 0 0 0 0	0 0 0 0 0 0 0 0	+/- 11 4 5 4 -1	1 st F 3i F 2 nd F 3i F GM F	G% PT% T% G% PT% T%	14-34 4-14 5-6 13-30 4-11 4-6	41.29 28.69 83.39 43.39 36.49 66.79 42.29
NO. 10 13 12 35 1	m is is rn - 71 Name Jabari Smith Walker Kessler K.D. Johnson Zep Jasper Devan Cambridge Wendell Green Jr.	F G G	Min 24:55 26:05 25:12 24:32 20:31 19:28	Cord: 11 FG M-A 5-11 5-7 3-6 0-5 2-5 4-7	-1 3P M-A 2-5 1-2 1-2 0-1 1-4 1-3	FT M-A 0·0 2·4 0·0 0·0 2·2 4·4	9 Re 0R 0 2 2 0 1 1	24 DR 10 5 2 1 1 9	33 nds ToT 10 7 4 1 2 10	For PF 1 2 1 3 2	uls FD 1 2 0 1 1 5	58 TP 12 13 7 0 7 13	AS 3 0 1 1 2	13 schn 2 0 4 2 3 2	ST 2 0 0 1 2	Foul Blo BS 3 7 0 0 0 0 0	Cks BA 0 0 0 0 0 1	+/- 11 4 5 4 -1 25	1 st F 31 F 2 nd F 31 F GM F 31	G% PT% T% G% PT% T% G%	14-34 4-14 5-6 13-30 4-11 4-6 27-64	41.29 28.69 83.39 43.39 36.49 66.79 42.29 32.09
NO. 10 12 35 1 24	m is is in - 71 Jabari Smith Walker Kessler K.D. Johnson Zep Jasper Devan Cambridge Wendell Green Jr. Lior Berman	F G G	Min 24:55 26:05 25:12 24:32 20:31 19:28 13:42	Cord: 11 FG M-A 5-11 5-7 3-6 0-5 2-5 4-7 1-2	-1 3P M-A 2-5 1-2 1-2 0-1 1-4 1-3 1-1	FT M-A 0-0 2-4 0-0 0-0 2-2 4-4 0-0	9 Re 0R 0 2 2 0 1 1 0	24 bou DR 10 5 2 1 1 9 0	33 nds ToT 10 7 4 1 2 10 0	For PF 1 2 1 3 2 2	uls FD 1 2 0 1 1 5 0	58 TP 12 13 7 0 7 13 3	AS 3 0 1 1 0 2 1	13 echn 2 0 4 2 3 2 0	ST 2 0 0 1 2 1	Foul Blo BS 3 7 0 0 0 0 0 0	0 0 0 0 0 0 0 0 0	+/- 11 4 5 4 -1 25 7	1 st F 31 F 2 nd F 31 F GM F 31 F	G% PT% F% G% PT% G% PT% F%	14-34 4-14 5-6 13-30 4-11 4-6 27-64 8-25	41.29 28.69 83.39 43.39 66.79 42.29 32.09 75.09
NO. 10 13 0 12 35 1 24 44	m is is in - 71 Name Jabari Smith Walker Kessler K.D. Johnson Zep Jasper Devan Cambridge Wendell Green Jr. Lior Berman Dylan Cardwell	F G G	Min 24:55 26:05 25:12 24:32 20:31 19:28 13:42 12:13	Cord: 11 FG M-A 5-11 5-7 3-6 0-5 2-5 4-7 1-2 2-3	-1 3P M-A 2-5 1-2 1-2 0-1 1-4 1-3 1-1 0-0	FT M-A 0·0 2·4 0·0 0·0 2·2 4·4 0·0 0-0 0-0	9 Re 0R 0 2 0 1 1 0 2	24 bou DR 10 5 2 1 1 9 0 2	33 nds ToT 10 7 4 1 2 10 0 4	For PF 1 1 2 1 3 2 2 2 2	uls FD 1 2 0 1 1 5 0 0 0	58 TP 12 13 7 0 7 13 3 4	AS 3 0 1 1 0 2 1 1 1	13 echn 2 0 4 2 3 2 0 0 0 0	ST 2 0 0 1 2 1 0	Foul BIC BS 3 7 0 0 0 0 0 0 1	0 0 0 0 0 0 0 0 0 0 0 0 0 0 0 0 0 0 0	+/- 11 4 5 4 -1 25 7 14	1 st F 31 F 2 nd F 31 F GM F 31 F	G% PT% F% G% PT% G% PT% F%	14-34 4-14 5-6 13-30 4-11 4-6 27-64 8-25 9-12	41.29 28.69 83.39 43.39 66.79 42.29 32.09 75.09
NO. 10 12 35 1 24 44 2	m is mr - 71 Jabari Smith Walker Kessler K.D. Johnson Zep Jasper Devan Cambridge Wendell Green Jr. Lior Berman Dylan Cardwell Jaylin Williams	F G G	Min 24:55 26:05 25:12 24:32 20:31 19:28 13:42 12:13 13:23	Cord: 11 FG M-A 5-11 5-7 3-6 0-5 2-5 4-7 1-2 2-3 4-10	-1 3P M-A 2-5 1-2 1-2 1-2 0-1 1-4 1-3 1-1 0-0 1-3	FT M-A 0-0 2-4 0-0 0-0 2-2 4-4 0-0 0-0 0-0 0-0	9 Re 0R 0 2 2 0 1 1 0 2 1 1 0 2 1 1	24 bou DR 10 5 2 1 1 9 0 2 0	33 nds Tot 10 7 4 1 2 10 0 4 1 0 4 1	For PF 1 1 2 1 3 2 2 2 2 3	uls FD 1 2 0 1 1 5 0 0 1	58 TP 12 13 7 0 7 13 3 4 9	AS 3 0 1 1 0 2 1 1 2	13 echn 2 0 4 2 3 2 0 0 0 0 0 0	ical ST 2 0 0 0 1 2 1 0 0 0	Foul Blo BS 3 7 0 0 0 0 0 0 0 1 0 0	b b c k s c k b c k c k c k c k c k c c k c c c c c c c c	+/- 11 4 5 4 -1 25 7 14 7	1 st F 31 F 2 nd F 31 F GM F 31 F	G% PT% F% G% PT% G% PT% F%	14-34 4-14 5-6 13-30 4-11 4-6 27-64 8-25 9-12	41.29 28.69 83.39 43.39 66.79 42.29 32.09 75.09
NO. 10 13 0 12 35 1 24 44 2 22	m is m - 71 Name Jabari Smith Walker Kessler K.D. Johnson Zep Jasper Devan Cambridge Wendell Green Jr. Lior Berman Dylan Cardwell Jaylin Williams Allen Flanigan	F G G	Min 24:55 26:05 25:12 24:32 20:31 19:28 13:42 12:13 13:23 13:23 12:09	Cord: 11 FG M-A 5-11 5-7 3-6 0-5 2-5 4-7 1-2 2-3 4-10 1-6	-1 3P M-A 2-5 1-2 1-2 0-1 1-4 1-3 1-1 0-0 1-3 0-2	FT M-A 0-0 2-4 0-0 0-0 2-2 4-4 0-0 0-0 0-0 0-0 1-2	9 Re 0R 0 2 0 1 1 0 2 1 1 2 1 2 1 2	24 bou DR 10 5 2 1 1 9 0 2 0 2 0 2	33 nds TOT 10 7 4 1 2 10 0 4 1 1 4 1 4 1 4	For PF 1 1 2 1 3 2 2 2 3 0	uls FD 1 2 0 1 1 5 0 0 1 5 0 0 1 2	58 12 13 7 0 7 13 3 4 9 3	AS 3 0 1 1 1 0 2 1 1 2 1 1 2 1	13 echn 2 0 4 2 0 4 2 3 2 0 0 0 0 0 0 0	ical ST 2 0 0 0 1 2 1 0 0 0 0 0	Blo BS 3 7 0 0 0 0 0 0 0 1 0 0 0 0 0 0 0 0 0 0 0	BA 0 0 0 0 0 0 0 0 0 0 0 0 0 0 0 0 0 0 0	+/- 11 4 5 4 -1 25 7 14 7 9	1 st F 31 F 2 nd F 31 F GM F 31 F	G% PT% F% G% PT% G% PT% F%	14-34 4-14 5-6 13-30 4-11 4-6 27-64 8-25 9-12	41.29 28.69 83.39 43.39 66.79 42.29 32.09 75.09
NO. 10 12 35 1 24 44 22 5	m is mr - 71 Name Jabari Smith Walker Kessler K.D. Johnson Zep Jasper Devan Cambridge Wendell Green Jr. Lior Berman Dylan Cardwell Jaylin Williams Allen Flanigan Chris Moore	F G G	Min 24:55 26:05 25:12 24:32 20:31 19:28 13:42 12:13 13:23 12:09 02:44	Cord: 11 FG M-A 5-11 5-7 3-6 0-5 2-5 4-7 1-2 2-3 4-10 1-6 0-1	-1 3P M-A 2-5 1-2 1-2 1-2 0-1 1-4 1-3 1-1 0-0 1-3 0-2 0-1	FT M-A 0-0 2-4 0-0 0-0 2-2 4-4 0-0 0-0 0-0 0-0 1-2 0-0	9 Re OR 0 2 0 1 1 0 2 1 2 0 1 2 0 1 2 0 1 2 0 1 1 0 2 0 1 1 0 2 0 0 1 0 0 2 0 0 0 0 0 0 0 0 0 0 0 0 0	24 bou DR 10 5 2 1 1 9 0 2 0 2 0 2 0	33 nds TOT 10 7 4 1 2 10 0 4 1 1 4 0 4 0	For PF 1 1 2 1 3 2 2 2 3 0 1	uls FD 1 2 0 1 1 5 0 1 5 0 0 1 2 0 1 2 0	58 TP 12 13 7 0 7 13 3 4 9 3 0	AS 3 0 1 1 0 2 1 1 2 1 0 0	13 echn 2 0 4 2 3 2 0 0 0 0 0 0 0 0 0	ST 2 0 0 0 1 2 1 0 0 0 0 0 0 0 0 0 0 0 0 0	Віс вз 3 7 0 0 0 0 0 0 0 0 0 0 1 0 0 0 0 0 0 0 0	is::N is::N icks BA 0	+/- 111 4 5 4 -1 25 7 14 7 9 -5	1 st F 31 F 2 nd F 31 F GM F 31 F	G% PT% F% G% PT% G% PT% F%	14-34 4-14 5-6 13-30 4-11 4-6 27-64 8-25 9-12	41.29 28.69 83.39 43.39 66.79 42.29 32.09 75.09
NO. 10 13 0 12 35 1 24 44 2 22 5 14	m is is in - 71 Name Jabari Smith Walker Kessler K.D. Johnson Zep Jasper Devan Cambridge Wendell Green Jr. Lior Berman Dylan Cardwell Jaylin Williams Allen Flanigan Chris Moore Preston Cook	F G G	Min 24:55 26:05 25:12 24:32 20:31 19:28 13:42 12:13 13:23 12:09 02:44 01:42	Cord: 11 FG M-A 5-11 5-7 3-6 0-5 2-5 4-7 1-2 2-3 4-10 1-6 0-1 0-1	-1 3P M-A 2-5 1-2 1-2 1-2 1-2 1-4 1-3 1-1 0-0 1-3 0-2 0-1 0-1 0-1	FT M-A 0·0 2-4 0·0 0·0 2-2 4-4 0·0 0-0 0-0 0-0 1-2 0-0 0-0 0-0	9 Re 0R 0 2 2 0 1 1 0 2 1 2 0 0 2 0 0 2 0 0 1 1 0 2 0 0 2 0 0 0 2 0 0 0 0 0 0 0 0 0 0 0 0 0	24 bou DR 10 5 2 1 1 9 0 2 0 2 0 0 0 0 0	33 nds TOT 10 7 4 1 2 10 0 4 1 4 0 0 0	For PF 1 1 2 1 3 2 2 3 0 1 0	UIS FD 1 2 0 1 1 5 0 1 5 0 0 1 2 0 0 0	58 TP 12 13 7 0 7 13 3 4 9 3 0 0 0	AS 3 0 1 1 0 2 1 1 2 1 0 0 0	13 echn 2 0 4 2 0 4 2 3 2 0 0 0 0 0 0 0 0 0 0 0 0 0 0 0	ST 2 0 0 0 1 2 1 0 0 0 0 0 0 0 0 0 0 0 0 0	Foul Blo Bs 3 7 0 0 0 0 0 0 0 0 0 1 0 0 0 0 0 0 0 0 0	BA 0 0 0 0 0 0 0 0 0 0 0 0 0 0 0 0 0 0 0	+/- 111 4 5 4 -1 25 7 14 7 9 -5 -5	1 st F 31 F 2 nd F 31 F GM F 31 F	G% PT% F% G% PT% G% PT% F%	14-34 4-14 5-6 13-30 4-11 4-6 27-64 8-25 9-12	41.29 28.69 83.39 43.39 66.79 42.29 32.09 75.09
NO. 10 12 35 1 24 44 2 22 5 14 25	m is is is is is is is is is is	F G G	Min 24:55 26:05 25:12 24:32 20:31 19:28 13:42 12:13 13:23 12:09 02:44 01:42 01:42	Cord: 11 FG M-A 5-11 5-7 3-6 0-5 2-5 4-7 1-2 2-3 4-10 1-6 0-1 0-1 0-0	-1 3P M-A 2-5 1-2 1-2 0-1 1-4 1-3 1-1 0-0 1-3 0-2 0-1 0-1 0-0	FT M-A 0-0 2-4 0-0 0-0 2-2 4-4 0-0 0-0 0-0 0-0 1-2 0-0 0-0 0-0 0-0 0-0	9 Re 0R 0 2 2 0 1 1 0 2 1 2 0 0 1 2 0 0 0 0 0 0 0 0 0 0 0 0 0	24 bou DR 10 5 2 1 1 9 0 2 0 2 0 0 0 0 0 0 0 0	33 nds TOT 10 7 4 1 2 10 0 4 1 2 10 0 4 1 4 0 0 0 0	For PF 1 1 1 2 1 3 2 2 3 0 1 0 0	uls FD 1 2 0 1 1 5 0 1 5 0 0 1 2 0 0 1 2 0 0 0 0 0 0 0	58 TP 12 13 7 0 7 13 3 4 9 3 0 0 0 0 0 0	AS 3 0 1 1 0 2 1 1 2 1 0 0 0 0 0	13 echn 2 0 4 2 3 2 0 0 0 0 0 0 0 0 0 0 0 0 0 0 0 0 0	ST 2 0 0 0 1 2 1 0 0 0 0 0 0 0 0 0 0 0 0 0	Foul Blo Bs 3 7 0 0 0 0 0 0 0 0 1 0 0 0 0 0 0 0 0 0 0	<pre>backs backs b</pre>	+/- 11 4 5 4 -1 25 7 14 7 9 -5 -5 -5	1 st F 31 F 2 nd F 31 F GM F 31 F	G% PT% F% G% PT% G% PT% F%	14-34 4-14 5-6 13-30 4-11 4-6 27-64 8-25 9-12	41.29 28.69 83.39 43.39 36.49 66.79 42.29 32.09 75.09

Points fromMSUAUBTurnovers177Paint2436Second Chance513Fast Breaks116Bench932

Technical Fouls: NONE

58

Period by Period Scoring 1st 2nd TOT

MSU 27 31

AUB 37 34 71

IME IZ	#12/12	AUBURN	/I, MUKKA`	I STAL

Biggest lead

MSU AUB 5 (1st 17:04) 21 (2nd 2:31)

35:59 Bench

Best Scoring Run 8(2nd 0:17) 11(1st 13:08)

Lead Changes 1 Times Tied 0 Time with Lead 03:49

Murrav St. at Auburn 12/22/2 na Aubur

Game Time: 5:00 PM Game Duration: 1:53 Attendance: 9.121

2021-22 BOX SCORES

GAME 13 | #11/11 AUBURN 70, #16/16 LSU 55

						c	Officia		ketba				inal							Game Ti Game Di	
VC	таа						12	/29/2	U at Aubur -22 Me	m Are	ena, A	luburn				Offi	cials:	Pat Ada	ms. Bart Lenov	Attend	lance: 9,
su -	- 55		Re	cord: 1	2-1 (0-1)										-			.,	,	.,
				FG	3P	FT	Re	bou	inds	Fo	uls	ΤР	AS	то	ST	Blo	cks	+/-	Shooti	ing By Pe	eriod
NO.	Name		Min	M-A	M-A	M-A	OR	DR	тот	PF	FD		~0			BS	BA	T /-	1 st FG%	5-25	20.09
4	Darius Days	F	34:34	4-14	3-12	0-0	0	2	2	2	1	11	0	0	2	0	2	-4	3PT%	3-16	18.8
5	Mwani Wilkinson	F	30:44	2-3	1-1	0-0	1	3	4	3	2	5	1	1	1	0	0	-17	FT%	8-13	61.5
15	Efton Reid	С	19:11	1-7	0-0	0-2	2	0	2	4	3	2	0	0	1	0	5	-3	2 nd FG%	13-38	34.2
1	Xavier Pinson	G	23:42	3-11	0-4	7-8	1	3	4	5	4	13	3	6	1	0	0	-5	3PT%	3-13	23.19
2	Eric Gaines	G	30:25	1-9	1-7	3-6	1	4	5	0	4	6	0	5	0	0	1	-27	FT%	5-7	71.49
11	Justice Williams		23:42	2-6	1-2	2-3	1	2	3	0	2	7	0	1	2	0	2	-2	GM FG%	18-63	28.6
3	Alex Fudge		12:14	0-1	0-1	0-0	0	2	2	2	0	0	0	2	0	0	0	-9	3PT%	6-29	20.79
13	Tari Eason		25:28	5-12	0-2	1-1	3	4	7	5	4	11	0	2	2	2	4	-8	FT%	13-20	65.04
ear	n						6	2	8			0		0					Dead	Ball Rebo	ounds: 3.
Fota	ls			18-63	6-29	13-20	15	22	37	21	20	55	4	17	9	2	14	-15			
													T	echr	ical	Fou	ls::N	ONE			
ubu	rn - 70		Re	cord: 12	2-1 (1-0	0															
				FG	3P	FT	Re	ebou	unds	Fo	ouls		••	-		Blo	ocks		Shooti	ing By Pe	eriod
	A1									1		TIP	AS	10	SI			+/-			

													то				+/-			
NO.	Name	Min	M-A	M-A	M-A	OR	DR	тот	PF	FD	IP	AS	10	51	BS	BA	+/-	1 st FG%	11-27	40.7%
10	Jabari Smith F	30:24	5-12	2-8	4-5	1	3	4	2	4	16	1	4	1	1	1	12	3PT%	3-11	27.3%
13	Walker Kessler F	28:35	6-8	1-1	3-4	3	7	10	3	3	16	1	2	0	11	0	19	FT%	7-12	58.3%
0	K.D. Johnson G	24:00	2-4	1-3	4-6	0	3	3	3	4	9	2	2	4	0	0	15	2 nd FG%	12-26	46.2%
12	Zep Jasper G	18:04	0-3	0-3	0-0	1	1	2	2	0	0	2	2	0	0	0	8	3PT%	4-12	33.3%
22	Allen Flanigan G	28:35	4-8	2-4	0-2	0	6	6	2	3	10	1	3	3	0	0	14	FT%	10-14	71.4%
1	Wendell Green Jr.	29:20	4-10	1-3	6-7	1	5	6	4	4	15	3	5	2	0	0	10	GM FG%	23-53	43.4%
44	Dylan Cardwell	12:07	0-1	0-0	0-2	1	0	1	1	1	0	0	1	0	2	0	-4	3PT%	7-23	30.4%
5	Chris Moore	08:17	1-2	0-0	0-0	2	2	4	1	1	2	0	1	0	0	0	-3	FT%	17-26	65.4%
2	Jaylin Williams	11:30	0-2	0-0	0-0	0	0	0	2	1	0	1	1	0	0	0	2	Dead	Ball Rebo	unds: 5, 2
24	Lior Berman	09:08	1-3	0-1	0-0	1	1	2	0	0	2	0	0	0	0	1	2			
Tear	n					1	4	5			0		0							
Tota	ls		23-53	7-23	17-26	11	32	43	20	21	70	11	21	10	14	2	15			
												Те	echn	ical	Foul	s::N	ONE			

	LSU	AUB							
		-	Points from	LSU	AUB	Period	by Pe	eriod S	corina
Biggest lead	(/	17 (1 st 10:53)	Turnovers	16	17		1st	2nd	TOT
Best Scoring Run	10(1 st 7:09)	18(1st 10:53)	Paint	22	24				
Lead Changes		1	Second Chance	5	9	LSU	21	34	55
Times Tied		0	Fast Breaks	12	7	AUB	32	38	70
Time with Lead	01:45	37:52	Bench	18	19	AUB	32	30	70

GAME 14 | #9/9 AUBURN 81, SOUTH CAROLINA 66

						, C					Sco										Game Ti	
						4	۱ub	urn a	t So	outh	I Ca	aroli	ina								Game Du	iration: dance: 8.
MC	22							22 Cok					nbia								Attend	ance: 8
								2021-2	2 Mer	n's Ba	skett	sall										
																Offi	cials:	Anthon	y Jor	dan, Byron	Jarrett, K.I	B. Burde
ubu	rn - 81		Re	cord: 13			-					-	-		_				-			
				FG	3P	FT		bou		Fo		ΤР	AS	то	ST		ocks	+/-			ng By Pe	
	Name		Min	M-A	M-A	M-A		DR		PF			-			BS	BA		15	st FG%	19-34	55.9
10	Jabari Smith	F		3-9	2-4	2-2	0	1	1	2	1	10	1	4	0	0	0	7		3PT%	3-8	37.5
13	Walker Kessle			5-5	0-0	2-2	1	9	10	1	1	12	0	1	0	4	0	13		FT%	3-6	50
0	K.D. Johnson	G	21:33	1-4	0-0	0-0	1	2	3	3	0	2	1	3	2	0	1	4	2	nd FG%	10-22	45.5
12	Zep Jasper	G		4-5	2-2	3-4	0	0	0	3	3	13	3	2	0	1	1	7		3PT%	3-6	50.0
35	Devan Cambr		25:28	1-4	1-2	1-3	1	4	5	1	3	4	0	0	1	0	0	-1		FT%	14-17	82.4
1	Wendell Green	n Jr.	28:16	7-15	1-5	7-7	2	3	5	0	6	22	5	2	2	0	0	20	G	M FG%	29-56	51.8
44	Dylan Cardwe	-11	11:35	2-2	0-0	1-2	0	0	0	2	1	5	2	0	4	1	0	2		3PT%	6-14	42.9
5	Chris Moore		09:17	2-4	0-0	1-3	3	1	4	1	3	5	0	2	0	1	0	9		FT%	17-23	73.9
2	Jaylin Williams	S	17:04	3-5	0-0	0-0	0	2	2	1	0	6	1	2	0	0	1	8	-	Dead	Ball Rebo	ounds: 2
	Lior Berman		11:48	1-3	0-1	0-0	0	0	0	1	2	2	1	0	0	0	0	6				
24							1	3	4			0		0								
	n																					
24 Fean Fota	ls			29-56		17-23	9	25	34	15	20	81	14 Te	16 chn	9 ical	7 Fou	3 Is::N	15 ONE				
24 Fean Fota			Re	cord: 9-	4 (0-1)							81	_		÷	Fou	ls::N	_	_			
24 Fean Fota	ls 1 Carolina - 66			cord: 9-	4 (0-1) 3P	FT	Re	bour	Ids	For	ıls		Te	echn	ical	Fou	ls::N	ONE	Г		ng By Pe	
24 Tean Tota	ls Carolina - 66 Name		Min	cord: 9- FG M-A	4 (0-1) 3P M-A	FT M-A	Re	bour DR	Ids	Fo	J IS FD	ТР	Te AS		ical	Fou Blo BS	IS::N cks BA	0NE +/-	1*	Shootii st FG%	ng By Pe 10-27	
24 Fean Fota	ls 1 Carolina - 66	F	Min 24:39	cord: 9-	4 (0-1) 3P	FT	Re	bour	Ids	For	ıls		Te	echn	ical	Fou	ls::N	ONE +/- 6	1*			37.0
24 Tean Tota	Is Carolina - 66 Name AJ Wilson Wildens Leved	que F	Min 24:39 26:52	cord: 9- FG M-A 2-6 5-5	4 (0-1) 3P M-A	FT M-A	Re	bour DR	Ids	For PF 0 3	IIS FD 0 2	TP 4 11	Te AS	TO	ical ST 1	Fou Blo BS	IS::N cks BA	+/- 6 -3	1*	st FG%	10-27	37.0 35.7
24 Tean Tota outh NO. 12	Is Carolina - 66 Name AJ Wilson	que F V G	Min 24:39 26:52 34:37	cord: 9- FG M-A 2-6	4 (0-1) 3P M-A 0-2	FT M-A 0-0	Re or 4	bour DR	ids rot 8	Foi PF 0	1 IS FD 0 2 2	TP 4 11 9	Te AS 3	TO 1	ical ST	Fou Blo BS 0	IS::N CKS BA	ONE +/- 6	Ĺ	st FG% 3PT%	10-27 5-14	37.0 35.7 50
24 Tean Tota outh NO. 12 15	Is Carolina - 66 Name AJ Wilson Wildens Leved	que F	Min 24:39 26:52 34:37	cord: 9- FG M-A 2-6 5-5	4 (0-1) 3P M-A 0-2 0-0	FT M-A 0-0 1-2	Re OR 4	bour DR 4 5	ids rot 8 7	For PF 0 3	IIS FD 0 2	TP 4 11 9 6	AS 3 1	TO 1 2	ical ST 1	Blo BS 0 2	IS::N Cks BA 1 0	+/- 6 -3	Ĺ	st FG% 3PT% FT%	10-27 5-14 4-8	37.0 35.7 50 45.2
24 Tean Tota Tota NO. 12 15 0	Is Carolina - 66 Name AJ Wilson Wildens Leveo James Reese	que F V G G	Min 24:39 26:52 34:37 13:14	Cord: 9- FG M-A 2-6 5-5 2-9	4 (0-1) 3P M-A 0-2 0-0 2-7	FT M-A 0-0 1-2 3-4	Re or 4 2 0	bour DR 4 5 5	ids гот 8 7 5	Foi PF 0 3 3	1 IS FD 0 2 2	TP 4 11 9	AS 3 1 3	TO 1 2 1	ical ST 1 2	Blo BS 0 2 0	IS::N BA 1 0 0	+/- 6 -3 -3	Ĺ	st FG% 3PT% FT% nd FG%	10-27 5-14 4-8 14-31	37.0 35.7 50 45.2 50.0
24 Tean Tota Tota NO. 12 15 0 1	Is Carolina - 66 Name AJ Wilson Wildens Leved James Reese Jacobi Wright	que F V G G n G	Min 24:39 26:52 34:37 13:14	cord: 9- FG M-A 2-6 5-5 2-9 2-5	4 (0-1) 3P M-A 0-2 0-0 2-7 0-1	FT M-A 0-0 1-2 3-4 2-2	Re or 4 2 0 0	bour DR 4 5 5 1	ids гот 8 7 5 1	Foi PF 0 3 3 3	IIS FD 2 2 3	TP 4 11 9 6	AS 3 1 3 3	TO 1 2 1 3	ical ST 1 2 1	Blo BS 0 2 0 0	Cks BA 1 0 2	+/- 6 -3 -3 0	24	st FG% 3PT% FT% nd FG% 3PT%	10-27 5-14 4-8 14-31 5-10	37.0 35.7 50 45.2 50.0 80
24 Tean Tota Tota NO. 12 15 0 1 10	Is Carolina - 66 Name AJ Wilson Wildens Leved James Reese Jacobi Wright Erik Stevenso	que F V G G n G	Min 24:39 26:52 34:37 13:14 35:20	cord: 9- FG M-A 2-6 5-5 2-9 2-5 9-15	4 (0-1) 3P M-A 0-2 0-0 2-7 0-1 5-8	FT M-A 0-0 1-2 3-4 2-2 2-2	Re or 4 2 0 1	bour DR 4 5 5 1 4	ids гот 8 7 5 1 5	Foi PF 0 3 3 3 3 3	IIS FD 2 2 3 3	TP 4 11 9 6 25	AS 3 1 3 3 4	TO 1 2 1 3 3	ical ST 1 2 1 1	Blo BS 0 2 0 0 0	cks BA 1 0 2 2	+/- 6 -3 -3 0 -1	24	st FG% 3PT% FT% and FG% 3PT% FT%	10-27 5-14 4-8 14-31 5-10 4-5	37.0 35.7 50 45.2 50.0 80 41.4
24 Tean Tota NO. 12 15 0 1 10 2	Is Carolina - 66 Name AJ Wilson Wildens Lever James Reese Jacobi Wright Erik Stevenso Chico Carter, .	que F V G G n G Jr.	Min 24:39 26:52 34:37 13:14 35:20 10:17	cord: 9- FG M-A 2-6 5-5 2-9 2-5 9-15 1-2	4 (0-1) 3P M-A 0-2 0-0 2-7 0-1 5-8 0-0	FT M-A 0-0 1-2 3-4 2-2 2-2 0-0	Re or 4 2 0 0 1 0	bour DR 4 5 5 1 4 0	ids rot 8 7 5 1 5 0	Foi PF 0 3 3 3 3 1	11s FD 0 2 2 3 3 0	TP 4 11 9 6 25 2	AS 3 1 3 4 0	TO 1 2 1 3 2 2	ical ST 1 1 2 1 1 0	Blo BS 0 2 0 0 0 1	IS::N BA 1 0 2 2 0	+/- 6 -3 -3 0 -1 -12	24	et FG% 3PT% FT% FT% 3PT% FT% M FG%	10-27 5-14 4-8 14-31 5-10 4-5 24-58	37.0 35.7 50 45.2 50.0 80 41.4 41.7
24 Tean Tota NO. 12 15 0 1 10 2 33	Is Carolina - 66 Name AJ Wilson Wildens Levec Janes Reese Jacobi Wright Erik Stevenso Chico Carter, Josh Gray	que F V G G n G Jr.	Min 24:39 26:52 34:37 13:14 35:20 10:17 10:36	Cord: 9- FG M-A 2-6 5-5 2-9 2-5 9-15 1-2 0-2	4 (0-1) 3P M-A 0-2 0-0 2-7 0-1 5-8 0-0 0-0 0-0	FT M-A 0-0 1-2 3-4 2-2 2-2 2-2 0-0 0-1	Re or 4 2 0 1 0 1 0	bour DR 4 5 5 1 4 0 1	ids rot 8 7 5 1 5 0 2	Foi PF 0 3 3 3 3 1 2	IIS FD 2 2 3 3 0 2	TP 4 11 9 6 25 2 0	AS 3 1 3 4 0 0	TO 1 2 1 3 2 1	ST 1 1 2 1 1 0 0	Blo BS 0 2 0 0 0 1 0	IS::N BA 1 0 2 2 0 0	+/- 6 -3 -3 0 -1 -12 -11	24	** FG% 3PT% FT% *********************************	10-27 5-14 4-8 14-31 5-10 4-5 24-58 10-24	37.0 35.7 50 45.2 50.0 80 41.4 41.7 61.5
24 Tean Tota NO. 12 15 0 1 10 2 33 14	Is Carolina - 66 Name AJ Wilson Wildens Levec Jaros Reese Jacobi Wright Erik Stevenso Chico Carter, Josh Gray Brandon Marti	que F V G n G Jr.	Min 24:39 26:52 34:37 13:14 35:20 10:17 10:36 15:21	Cord: 9- FG M-A 2-6 5-5 2-9 2-5 9-15 1-2 0-2 0-2	4 (0-1) 3P M-A 0-2 0-0 2-7 0-1 5-8 0-0 0-0 0-0 0-0 0-0	FT M-A 0-0 1-2 3-4 2-2 2-2 0-0 0-1 0-0	Re or 4 2 0 1 0 1 1 1	bour DR 4 5 5 1 4 0 1 0	ads rot 8 7 5 1 5 0 2 1	For PF 0 3 3 3 3 3 1 2 1	IIS FD 2 2 3 3 0 2 0 2 0	TP 4 11 9 6 25 2 0 0	AS 3 1 3 4 0 0 0	TO 1 2 1 3 2 1 2 1 2	ST 1 1 2 1 1 0 0 0	Bio BS 0 2 0 0 0 0 1 0 0 0	IS::N BA 1 0 0 2 2 0 0 0 0	+/- 6 -3 -3 0 -1 -12 -11 -21	24	** FG% 3PT% FT% *********************************	10-27 5-14 4-8 14-31 5-10 4-5 24-58 10-24 8-13	37.0 35.7 50 45.2 50.0 80 41.4 41.7 61.5
24 Tean Tota Tota Tota Tota Tota 12 15 0 1 10 2 33 14 23	Is Carolina - 66 Name AJ Wilson Wildens Levec Jarobi Wright Erik Stevenso Chico Carter, Josh Gray Brandon Marti Devin Carter	que F V G n G Jr. n	Min 24:39 26:52 34:37 13:14 35:20 10:17 10:36 15:21 06:33	Cord: 9- FG M-A 2-6 5-5 2-9 2-5 9-15 1-2 0-2 0-2 0-2 0-2	4 (0-1) 3P M-A 0-2 0-0 2-7 0-1 5-8 0-0 0-0 0-0 0-0 0-1	FT M-A 0-0 1-2 3-4 2-2 2-2 2-2 0-0 0-1 0-1 0-0 0-0	Re or 4 2 0 1 0 1 1 0 1 1 0	bour DR 4 5 5 1 4 0 1 0 0	ads rot 8 7 5 1 5 0 2 1 0	For PF 0 3 3 3 3 1 2 1 1	IIS FD 0 2 3 3 0 2 0 0 0	TP 4 11 9 6 25 2 0 0 0	AS 3 1 3 4 0 0 0 0	to 1 2 1 3 2 1 2 2 2	ST 1 1 1 1 1 0 0 0 0 0	Blo BS 0 2 0 0 0 1 0 0 0 0 0 0	IS::N BA 1 0 2 2 0 0 0 0 0 0	+/- 6 -3 -3 -1 -12 -11 -12 -11 -21 -15	24	** FG% 3PT% FT% *********************************	10-27 5-14 4-8 14-31 5-10 4-5 24-58 10-24 8-13	37.0 35.7 50 45.2 50.0 80 41.4 41.7 61.5
24 Tean Tota Tota Tota Tota 12 15 0 1 10 2 33 14 23 24	Is Carolina - 66 AJ Wilson Wildens Leved James Reese Jacobi Wright Erik Stevenso Chico Carter Josh Gray Brandon Marti Devin Carter Keyshawn Bry	que F V G n G Jr. n yant isnard	Min 24:39 26:52 34:37 13:14 35:20 10:17 10:36 15:21 06:33 03:30	Cord: 9- FG M-A 2-6 5-5 2-9 2-5 9-15 1-2 0-2 0-2 0-2 0-2 0-2 0-1	4 (0-1) 3P M-A 0-2 0-0 2-7 0-1 5-8 0-0 0-0 0-0 0-0 0-1 0-0	FT M-A 0-0 1-2 3-4 2-2 2-2 0-0 0-1 0-0 0-0 0-2	Re or 4 2 0 1 0 1 1 0 1 1 0 0	bour DR 4 5 5 1 4 0 1 0 0 0 0	ads rot 5 1 5 0 2 1 0 0	For PF 0 3 3 3 3 1 2 1 1 1 1	IIS FD 0 2 2 3 3 0 2 0 0 0 1	TP 4 11 9 6 25 2 0 0 0 0 0	Te AS 3 1 3 3 4 0 0 0 0 0 0 0	TO 1 2 1 3 2 1 2 2 0	ical ST 1 1 2 1 1 0 0 0 0 0 0 0	Blo B 0 2 0 0 0 1 0 0 0 0 0 0 0 0 0 0 0 0 0	cks BA 1 0 0 2 2 0 0 0 0 0 0 0 1	+/- 6 -3 -3 0 -1 -12 -11 -21 -15 -11	24	** FG% 3PT% FT% *********************************	10-27 5-14 4-8 14-31 5-10 4-5 24-58 10-24 8-13	37.0 35.7 50 45.2 50.0 80 41.4 41.7 61.5
24 Tean Tota Tota Tota Tota 10 2 33 14 23 24 5	Is Carolina - 66 Name AJ Wilson Wildens Levec Jacobi Wright Erik Stevenso Chico Carter, Josh Gray Brandon Marti Devin Carter Keyshawn Bŋ Jermaine Cou Tre-Vaughn M	que F V G n G Jr. n yant isnard	Min 24:39 26:52 34:37 13:14 35:20 10:17 10:36 15:21 06:33 03:30 16:29	Cord: 9- FG M-A 2-6 5-5 2-9 2-5 9-15 1-2 0-2 0-2 0-2 0-2 0-2 0-1 3-9	4 (0-1) 3P M-A 0-2 0-0 2-7 0-1 5-8 0-0 0-0 0-0 0-0 0-1 0-0 3-5	FT M-A 0-0 1-2 3-4 2-2 2-2 0-0 0-1 0-0 0-1 0-0 0-2 0-0	Re or 4 2 0 1 0 1 1 0 1 1 0 0 0 0	bour DR 4 5 5 5 1 4 0 1 0 0 0 0 1	nds rot 8 7 5 1 5 0 2 1 0 0 1	For PF 0 3 3 3 3 1 2 1 1 1 1 0	IIS FD 2 2 3 3 0 2 0 0 1 2	TP 4 11 9 6 25 2 0 0 0 9	Te AS 3 1 3 3 4 0 0 0 0 0 0 2	TO 1 2 1 3 3 2 1 2 2 0 0	ST 1 1 1 2 1 1 0 0 0 0 0 0 0 0 0	Bio B 0 2 0 0 0 0 1 0 0 0 0 0 0 0 0 0 0 0 0 0	cks BA 1 0 2 2 0 0 0 0 0 0 1 1	+/- 6 -3 -3 0 -1 -12 -11 -12 -11 -15 -11 -3	24	** FG% 3PT% FT% *********************************	10-27 5-14 4-8 14-31 5-10 4-5 24-58 10-24 8-13	37.0 35.7 50 45.2 50.0 80 41.4 41.7 61.5
24 Tean Tota Tota Tota Tota Tota 12 15 0 1 10 2 33 14 23 24 5 4 5 4	Is Carolina - 66 Name AJ Wilson Wildens Levec Janos Reese Jacobi Wright Erik Stevenso Chico Carter, Josh Gray Brandon Marti Devin Carter Devin Carter Devin Carter Tre-Vaughn M n	que F V G n G Jr. n yant isnard	Min 24:39 26:52 34:37 13:14 35:20 10:17 10:36 15:21 06:33 03:30 16:29	Cord: 9- FG M-A 2-6 5-5 2-9 2-5 9-15 1-2 0-2 0-2 0-2 0-2 0-2 0-1 3-9	4 (0-1) 3P M-A 0-2 0-0 2-7 0-1 5-8 0-0 0-0 0-0 0-0 0-1 0-0 3-5	FT M-A 0-0 1-2 3-4 2-2 2-2 0-0 0-1 0-0 0-0 0-0 0-2 0-0 0-0 0-0	Re or 4 2 0 0 1 1 0 1 1 0 0 0 0 0 0	bour DR 4 5 5 1 4 0 1 0 0 0 0 1 0 0 0	ads rot 8 7 5 1 5 0 2 1 0 0 1 0 0	For PF 0 3 3 3 3 1 2 1 1 1 1 0	IIS FD 0 2 2 3 3 0 2 0 0 1 2 0 0	TP 4 11 9 6 25 2 0 0 0 0 9 0	Te AS 3 1 3 3 4 0 0 0 0 0 0 2	TO 1 2 1 3 3 2 1 2 2 0 0 1	ST 1 1 1 2 1 1 0 0 0 0 0 0 0 0 0	Bio B 0 2 0 0 0 0 1 0 0 0 0 0 0 0 0 0 0 0 0 0	cks BA 1 0 2 2 0 0 0 0 0 0 1 1	+/- 6 -3 -3 0 -1 -12 -11 -12 -11 -15 -11 -3	24	** FG% 3PT% FT% *********************************	10-27 5-14 4-8 14-31 5-10 4-5 24-58 10-24 8-13	37.0 35.7 50 45.2 50.0 80 41.4 41.7 61.5
24 Tean Tota Tota 12 15 0 1 10 2 33 14 23 24 5 4 Tean	Is Carolina - 66 Name AJ Wilson Wildens Levec Janos Reese Jacobi Wright Erik Stevenso Chico Carter, Josh Gray Brandon Marti Devin Carter Devin Carter Devin Carter Tre-Vaughn M n	que F V G n G Jr. n yant isnard	Min 24:39 26:52 34:37 13:14 35:20 10:17 10:36 15:21 06:33 03:30 16:29	Cord: 9- FG M-A 2-6 5-5 2-9 2-5 9-15 1-2 0-2 0-2 0-2 0-2 0-1 3-9 0-0	4 (0-1) 3P M-A 0-2 0-0 2-7 0-1 5-8 0-0 0-0 0-0 0-0 0-1 0-0 3-5 0-0	FT M-A 0-0 1-2 3-4 2-2 2-2 0-0 0-1 0-0 0-0 0-0 0-2 0-0 0-0 0-0	Re or 4 2 0 1 0 1 1 0 1 1 0 0 0 0 0 2	bour DR 4 5 5 1 4 0 1 0 0 0 0 1 0 0 0	ads rot 8 7 5 1 5 0 2 1 0 0 1 0 0 1 0 2	For PF 0 3 3 3 1 2 1 1 1 0 2	IIS FD 0 2 2 3 3 0 2 0 0 1 2 0 0	TP 4 11 9 6 25 2 0 0 0 0 9 0 0 0	Te AS 3 1 3 3 4 0 0 0 0 0 0 2 0 16	TO 1 2 1 3 2 1 2 2 0 0 1 2 20	ical ST 1 1 2 1 1 2 1 1 0 0 0 0 0 0 0 0 0 0 0 0	Fou Blo Bs 0 2 0 0 0 0 0 0 0 0 0 0 0 0 0 0 0 0 0	cks BA 1 0 0 2 2 0 0 0 0 0 0 0 1 1 0 7	+/- 6 -3 -3 0 -1 2 -11 -12 -11 -15 -1 -1 -15 -1	24	** FG% 3PT% FT% *********************************	10-27 5-14 4-8 14-31 5-10 4-5 24-58 10-24 8-13	37.0 35.7 50 45.2 50.0 80 41.4 41.7 61.5
24 Tean Tota Tota 12 15 0 1 10 2 33 14 23 24 5 4 Tean	Is Carolina - 66 Name AJ Wilson Wildens Levec Janos Reese Jacobi Wright Erik Stevenso Chico Carter, Josh Gray Brandon Marti Devin Carter Devin Carter Devin Carter Tre-Vaughn M n	que F V G G n G Jr. n yant isnard linott	Min 24:39 26:52 34:37 13:14 35:20 10:17 10:36 15:21 06:33 03:30 16:29 02:32	Cord: 9- FG M-A 2-6 5-5 2-9 2-5 9-15 1-2 0-2 0-2 0-2 0-2 0-2 0-1 3-9 0-0 24-58	4 (0-1) 3P M-A 0-2 0-0 2-7 0-1 5-8 0-0 0-0 0-0 0-0 0-1 0-0 3-5 0-0	FT M-A 0-0 1-2 3-4 2-2 2-2 0-0 0-1 0-0 0-0 0-0 0-2 0-0 0-0 0-0	Re or 4 2 0 1 0 1 1 0 1 1 0 0 0 0 0 2	bour DR 4 5 5 1 4 0 1 0 0 0 0 1 0 0 0	ads rot 8 7 5 1 5 0 2 1 0 0 1 0 0 1 0 2	For PF 0 3 3 3 1 2 1 1 1 0 2	IIS FD 0 2 2 3 3 0 2 0 0 1 2 0 0	TP 4 11 9 6 25 2 0 0 0 0 9 0 0 0	Te AS 3 1 3 3 4 0 0 0 0 0 0 2 0 16	TO 1 2 1 3 2 1 2 2 0 0 1 2 20	ical ST 1 1 2 1 1 2 1 1 0 0 0 0 0 0 0 0 0 0 0 0	Fou Blo Bs 0 2 0 0 0 0 0 0 0 0 0 0 0 0 0 0 0 0 0	cks BA 1 0 2 2 0 0 0 0 0 0 1 1	+/- 6 -3 -3 0 -1 2 -11 -12 -11 -15 -1 -1 -15 -1	24	** FG% 3PT% FT% *********************************	10-27 5-14 4-8 14-31 5-10 4-5 24-58 10-24 8-13	37.0 35.7 50 45.2 50.0 80 41.4 41.7 61.5
24 Tean Tota Tota Tota Tota 12 15 0 1 10 2 33 14 23 24 5 4 Tean Tota	Is Carolina - 66 Name AJ Wilson Wildens Levec Jacobi Wright Errk Stevenso Chico Carter, Josh Gray Brandon Mari Devin Carter Keyshawa Bŋ Jermaine Cou Tre-Vaughn M n	que F V G G n G Jr. n vant isnard linott	Min 24:39 26:52 34:37 13:14 35:20 10:17 10:36 15:21 06:33 03:30 16:29 02:32	cord: 9 FG M-A 2-6 5-5 2-5 9-15 1-2 0-2 0-2 0-2 0-1 3-9 0-0 24-58 C	4 (0-1) 3P M-A 0-2 0-0 2-7 0-1 5-8 0-0 0-0 0-1 0-0 0-1 0-0 10-24 10-24	FT M-A 0-0 1-2 3-4 2-2 2-2 0-0 0-1 0-0 0-0 0-2 0-0 0-0 0-0	Re OR 4 2 0 1 0 1 1 0 0 0 0 0 2 11	bour DR 4 5 5 1 4 0 1 0 0 0 0 1 0 0 0	ads rot 8 7 5 1 5 0 2 1 0 0 1 0 0 1 0 2 32	For PF 0 3 3 3 1 2 1 1 1 0 2	IIS FD 0 2 2 3 3 0 2 0 0 1 2 0 0 1 2 0 1 5	TP 4 11 9 6 25 2 0 0 0 9 0 666	Te AS 3 1 3 3 4 0 0 0 0 0 0 0 0 2 0 16 Te	TO 1 2 1 3 2 2 1 2 2 0 0 1 2 20 echn	ST 1 1 1 1 1 1 1 0 0 0 0 0 0 0 0 0 0 0 0 0	Fou BIO BS 0 2 0 0 0 0 0 0 0 0 0 0 0 0 0 0 0 0 5 Fou	IS::N BA 1 0 2 2 0 0 0 0 0 0 0 1 1 0 7 IS::N	+/- 6 -3 -3 0 -1 2 -11 -12 -11 -15 -1 -1 -15 -1	24	** FG% 3PT% FT% *********************************	10-27 5-14 4-8 14-31 5-10 4-5 24-58 10-24 8-13	37.0' 35.7' 50' 45.2' 50.0' 80' 41.4' 41.7' 61.5'
24 Tean Tota Tota Tota Tota 12 15 0 1 10 2 33 14 23 24 5 4 Tean Tota	Is Carolina - 66 Name AJ Wilson Wildens Levec Jacobi Wright Errk Stevenso Chico Carter, Josh Gray Brandon Mari Devin Carter Keyshawa Bŋ Jermaine Cou Tre-Vaughn M n	que F V G G n G Jr. n yant isnard linott	Min 24:39 26:52 34:37 13:14 35:20 10:17 10:36 15:21 06:33 03:30 16:29 02:32 S 4 1 1 1 1 1 1 1 1	cord: 9 FG M-A 2-6 5-5 2-9 9-15 1-2 0-2 0-2 0-2 0-2 0-2 0-2 0-2 0	4 (0-1) 3P M-A 0-2 0-0 2-7 0-1 5-8 0-0 0-0 0-1 0-0 0-1 0-0 10-24 10-24	FT M-A 0-0 1-2 3-4 2-2 2-2 0-0 0-1 0-0 0-0 0-0 0-0 0-0 0-0 0-0 0-0	Re OR 4 2 0 1 0 1 1 0 0 0 0 0 2 11	bour DR 4 5 5 1 4 0 1 0 0 0 1 0 0 21	ads rot 8 7 5 1 5 0 2 1 0 0 1 0 2 32 1 5 5 5 5 5 5 5 5 5 5 5 5 5	For PF 0 3 3 3 3 1 2 1 1 1 0 2 20	IIS FD 0 2 2 3 3 0 2 0 0 1 2 0 0 1 2 0 1 5	TP 4 11 9 6 25 2 0 0 0 9 0 666	Te AS 3 1 3 3 4 0 0 0 0 0 0 2 0 16	TO 1 2 1 3 2 2 1 2 2 0 0 1 2 20 echn	ST 1 1 1 1 1 1 1 0 0 0 0 0 0 0 0 0 0 0 0 0	Fou BIO BS 0 2 0 0 0 0 0 0 0 0 0 0 0 0 0 0 0 0 5 Fou	Cks BA 1 0 0 2 2 0 0 0 0 0 0 0 0 0 0 0 0 0 0 0	+/- 6 -3 -3 0 -1 2 -11 -12 -11 -15 -1 -1 -15 -1	24	** FG% 3PT% FT% *********************************	10-27 5-14 4-8 14-31 5-10 4-5 24-58 10-24 8-13	37.0 35.7 50 45.2 50.0 80 41.4 41.7 61.5

	AU	30	Points from	AU	SC	Perio	d by F	Period	Scorina
Biggest lead	21 (2 nd 16:39)	4 (1 st 17:49)	Turnovers	26	19		1st	2nd	TOT
Best Scoring Run	12(1st 10:31)	8(2 nd 6:44)	Paint	36	24				
Lead Changes	3		Second Chance	7	19	AU	44	37	81
Times Tied	1		Fast Breaks	11	10	SC	29	37	66
Time with Lead	35:56	03:00	Bench	40	11	50	29	37	00

GAME 15 | #9/9 AUBURN 85, FLORIDA 73

NC	ад					c	01	Flor	ketbal ida a Aubur 22 Mei	n Are	ubu na, A	u rn uburn										ration: 2 ance: 9,1
lorid	a - 73		Re	cord: 9-	5 (0-2)											01	ficial	s: Doug	Shows	, Steven	Anderson,	Todd Aus
				FG	3P	FT	Re	bou	nds	Fo	uls	ΤР	40	то	ст	Blo	cks	+/-		Shootii	ng By Pe	riod
NO.	Name		Min	M-A	M-A	M-A	OR	DR	тот	PF	FD		АЗ	10	31	BS	ва	+/-	1 st	FG%	10-24	41.79
4	Anthony Duruji	F	28:53	6-12	2-6	0-0	1	4	5	3	0	14	0	0	1	1	2	-12		3PT%	2-6	33.3%
12	Colin Castleton	F	32:31	7-14	0-0	8-11	6	4	10	2	9	22	1	3	1	2	3	-6		FT%	8-10	80%
0	Myreon Jones	G	30:21	5-10	3-7	0-2	1	0	1	3	1	13	1	2	3	0	0	-14	2nd	FG%	14-34	41.29
22	Tyree Appleby	G	30:47	2-7	1-5	6-8	1	3	4	2	6	11	9	4	4	1	0	-10		3PT%	4-16	25.05
23	Brandon McKissic	G	24:08	2-5	0-3	0-2	0	3	3	2	1	4	1	0	0	0	0	-3		FT%	11-18	61.19
33	Jason Jitoboh		06:18	0-2	0-0	0-0	0	0	0	0	1	0	0	0	1	0	1	-6	GM	FG%	24-58	41.49
24	Phlandrous Fleming Jr.		25:22	1-6	0-0	5-5	0	4	4	3	3	7	0	3	1	0	3	-12		3PT%	6-22	27.3
1	CJ Felder		12:18	1-2	0-1	0-0	1	0	1	2	0	2	0	0	0	1	0	0		FT%	19-28	67.9%
14	Kowacie Reeves		09:22	0-0	0-0	0-0	0	0	0	1	0	0	0	0	1	0	0	3		Dead	Ball Rebo	unds: 2.
ean	n						1	2	3			0		0		•						
ota	ls			24-58	6-22	19-28	11	20	31	18	21	73	12	12	12	5	9	-12				
ubu	m - 85		Po	cord: 14	1.1 /2.0	0							Te	chn	ical	Foul	s::N	ONE				
Jubui	11-05		ne	FG	3P	FT			inds	5			-	_	1		cks	_		Chasti	ng By Pe	

			FG	3P	FT	Re	bou	nds	Fo	uls	ΤР	40	то	ет	Blo	cks	+/-	Shooti	ng By Pe	riod
NO.	Name	Min	M-A	M-A	M-A	OR	DR	тот	PF	FD	11	AB	10	5	BS	BA	+/-	1 st FG%	14-28	50.0%
10	Jabari Smith F	20:31	4-7	2-2	3-5	0	5	5	4	4	13	2	0	0	1	0	8	3PT%	5-12	41.7%
13	Walker Kessler F	24:26	2-5	0-1	2-2	0	8	8	5	1	6	1	3	0	3	0	13	FT%	6-7	85.7%
0	K.D. Johnson G	28:06	7-13	3-4	6-8	0	1	1	2	5	23	1	0	з	0	4	14	2 nd FG%	16-28	57.1%
12	Zep Jasper G	20:38	1-4	0-3	2-2	0	0	0	3	2	4	4	1	1	0	0	-2	3PT%	3-6	50.0%
35	Devan Cambridge G	16:34	2-4	0-0	0-0	1	1	2	0	2	4	0	1	0	0	0	6	FT%	11-15	73.3%
1	Wendell Green Jr.	25:22	5-10	2-4	1-2	0	3	3	1	1	13	4	5	1	0	0	18	GM FG%	30-56	53.6%
22	Allen Flanigan	19:40	4-5	0-1	0-0	0	3	3	1	0	8	1	2	1	0	0	12	3PT%	8-18	44.4%
2	Jaylin Williams	21:29	5-6	1-2	3-3	0	3	3	2	3	14	1	2	0	2	0	3	FT%	17-22	77.3%
44	Dylan Cardwell	13:34	0-1	0-0	0-0	3	4	7	3	0	0	1	0	1	2	0	0	Dead	Ball Rebo	unds: 2, 0
5	Chris Moore	03:46	0-0	0-0	0-0	0	1	1	0	0	0	0	0	1	1	0	-6			
24	Lior Berman	05:54	0-1	0-1	0-0	0	0	0	0	0	0	0	1	1	0	1	-6			
Tear	n					5	1	6			0		1							
Tota	ls		30-56	8-18	17-22	9	30	39	21	18	85	15	16	9	9	5	12			

30-56 8-18 17-22 9 30 39 21 18 85 15 16 9 9 5 12 Technical Fouls::NONE

	FLA	AUB							
h		-	Points from	FLA	AUB	Period	hy Pr	priod S	coring
	. ,	13 (1 st 11:46)	Turnovers	22	13		1st	2nd	TOT
Best Scoring Run	7(2 nd 19:39)	8(1st 11:46)	Paint	32	44	-		10	70
Lead Changes		1	Second Chance	21	2	FLA	30	43	73
Times Tied	0		Fast Breaks	8	14	AUB	39	46	85
Time with Lead	00:59	37:49	Bench	9	35	AOB	39	40	05
						-	•	•	