

2020 AUBURN BASEBALL

AUBURN ATHLETICS COMMUNICATIONS: 392 SOUTH DONAHUE DRIVE || AUBURN, AL 36849 || AUBURNTIGERS.COM || @AUBURN_BASEBALL

20	20 SC	HEDULE	
			ne/Result
FRI	FEB. 14		5 PM
SAT	FEB. 15		1 PM
SAT	FEB. 15	• •	4:30 PM
SUN	FEB. 16		11 AM
TUE	FEB. 18		5 PM
FRI	FEB. 21	UCF	6 PM
SAT	FEB. 22	UCF	2 PM
SUN	FEB. 23	UCF	1 PM
TUE	FEB. 25	ALABAMA A&M	5 PM
WED	FEB. 26	ALABAMA A&M	5 PM
FRI	FEB. 28	WRIGHT STATE	6 PM
SAT	FEB. 29	WRIGHT STATE	2 PM
SUN	MAR. 1	WRIGHT STATE	1 PM
TUE	MAR. 3	SAMFORD	6 PM
FRI	MAR. 6	CHICAGO STATE	6 PM
SAT	MAR. 7	CHICAGO STATE	2 PM
SUN	MAR. 8	CHICAGO STATE	1 PM
TUE	MAR. 10	GEORGIA TECH	6 PM
WED	MAR. 11	WOFFORD	6 PM
FRI	MAR. 13	TEXAS A&M*	6 PM
SAT	MAR. 14	TEXAS A&M*	2 PM
SUN	MAR. 15	TEXAS A&M*	1 PM
TUE	MAR. 17	ALABAMA STATE	6 PM
Fri	Mar. 20	at Missouri*	6:30 pm
Sat	Mar. 21	at Missouri*	2 pm
Sun	Mar. 22	at Missouri*	1 pm
Thu	Mar. 26	at Alabama*	6 pm
Fri	Mar. 27	at Alabama*	7:30 pm
Sat	Mar. 28	at Alabama*	1 pm
Tue	Mar. 31		6 pm
FRI	APR. 3		6 PM
SAT		MISSISSIPPI STATE*	2 PM
SUN	APR. 5		11 AM
Tue	Apr. 7	at Georgia Tech	3 pm
Thu	Apr. 9	at Georgia*	6 pm
Fri	Apr. 10	5	6 pm
Sat	Apr. 11	at Georgia*	12 pm
Tue	Apr. 14	at Samford	6:30 pm
THU		KENTUCKY*	6 PM
FRI		KENTUCKY*	8 PM
SAT		KENTUCKY*	2 PM
TUE		FLORIDA A&M	5 PM
Fri		at Arkansas*	6:30 pm
Sat	Apr. 25		6:30 pm
Sun	•	at Arkansas*	1:30 pm
FRI	MAY 1	FLORIDA*	6 PM
SAT	MAY 2	FLORIDA*	2 PM
SUN		FLORIDA*	1 PM
TUE Fri		UAB	6 PM
	-	at Ole Miss*	6:30 pm
Sat		at Ole Miss*	7 pm
Sun THU	May 10 MAY 14	at Ole Miss*	1:30 pm 6 PM
	-		
FRI SAT	MAY 15 MAY 16		6 PM 3:30 PM
JAI	10 T AIM	230	3-30 PM
POST	SEASON		

GAMES 1-4 AUBURN, ALA. (Samford Stadium-Hitchcock Field at Plainsman Park) #8 AUBURN TIGERS (0-0, 0-0 SEC) Head Coach: Butch Thompson (Birmingham-Southern, 1992) Career Record: 180-131 (6th season) | Record at Auburn: 141-110 (5th season) VS. ILLINOIS-CHICAGO (0-0, 0-0 Horizon) [] [[A Head Coach: Mike Dee (UW-LaCrosse, 1979) Career Record: 646-501-2 (22nd season) | Record at UIC: 646-501-2 (22nd season) Auburn begins its 124th season of baseball, including its 71st season at Plainsman Park, with a

» QUICK HITTERS

four-game series against Illinois-Chicago this weekend.

- Auburn is 88-33-2 all-time in season openers and has won nine straight dating back to 2011. • The Tigers are coming off a trip to the 2019 College World Series and return seven everyday
- starters and 10 pitchers from last year's team.

• Head coach Butch Thompson begins his fifth season at the helm of the program in 2020, having led the team to back-to-back super regionals for the first time in program history and three straight regionals for the first time since 2001-03.

 Preseason All-American Tanner Burns will draw his first Opening Day start Friday. Burns is 1-0 with a 0.90 ERA and has struck out 13 batters while issuing one walk in a pair of season debuts. The series marks the first meeting between the Tigers and Flames.

	AUBURN			ILLINOIS-CHICA	GO
FRI	JR RHP Tanner Burns	(4-4, 2.82) v	s. SR RHP Jaco	b Key	(7-8, 3.75)
SAT	JR LHP Jack Owen	(4-2, 2.75) v	s. GR RHP Nick	Oliff	(1-0, 3.49)
	SO RHP Richard Fitts	(5-3, 5.31) v	s. SO LHP Mark	(McCabe	(0-0, 1.33)
SUN	R-JR LHP Bailey Horn	(4-2, 5.97) v	s. R-JR RHP Bo	bby Nicholson	(DNP)
GΑ	ME INFO		AUBURN		0-0, 0-0 SEC
	Friday-Sunday, Feb. 14-16, 2020		Returning Lea		
	Time: 5 pm / 1 pm (DH) / 11 am		Batting Avera	5	onor Davis (.290)
	Auburn, Ala./ Plainsman Park (4,09	6)	Runs:		F Ryan Bliss (50)
•	ri-Sat): SEC Network+		2B:		ankin Woley (17)
	ent: Brit Bowen (pxp), Gregg Olson (,	HR:	,	even Williams (9)
	: WTGZ-93.9 FM AuburnTigers.co	m Tuneln	RBI:		ankin Woley (45)
	ent (Fri): Brad Law, Paul Ellen		Stolen Bases:	SU UF Kas	on Howell (14-16)
• Tale	ent (Sat): Brad Law, Mark Fuller				
• Tale	e nt (Sun): Andy Burcham, Brad Law		ILLINOIS	-CHICAGO	0-0, 0-0 Horizon
Live S	Stats: StatBroadcast.com		Head Coach:	Mike Dee (UW-La	(rosse 1979)
Twitt	er Updates: @AuburnBaseball		Career:	646-501-2 (22nd s	
Postg	ame Recap: AuburnTigers.com		at UIC:	646-501-2 (22nd s	,
Series	s History: Never met		Returning Lea	•	easony
Aub	urn: Never met		Batting Avera		a Figueroa (.294)
Chic	ago: Never met		2B:		Lin-Peistrup (11)
Neu	tral Site: Never met		HR:		shua Figueroa (3)
			RBI:		nua Figueroa (34)

POT	POTENTIAL STARTING LINEUP											
Pos.	#	Player	AVG	AB	R	Η	2B	3B	HR	RBI	SB-SBA	BB
С	6	Matt Scheffler	.260	219	30	57	12	0	2	28	5-6	17
1B	4	Rankin Woley	.277	256	36	71	17	1	3	45	2-2	19
2B	47	Garrett Farquhar*	.363	168	54	61	11	2	2	31	14-16	37
ЗB	19	Brody Moore	.333	27	6	9	1	1	0	4	0-1	2
SS	9	Ryan Bliss	.281	249	50	70	11	1	3	37	11-13	36
LF	1	Judd Ward	.272	257	42	70	12	2	5	34	5-7	37
CF	5	Kason Howell	.262	225	31	59	10	0	0	28	14-16	22
RF	41	Steven Williams	.247	235	40	58	8	2	9	36	3-3	38
DH	24	Conor Davis	.290	252	35	73	14	1	8	36	2-2	21
*She	lton S	tate										

	11001 13	230	
SAT	MAY 16	LSU*	
POSTS	SEASON		

1 001 DEADOIN		
May 19-24	SEC Tournament	TBA
May 29-June 1	NCAA Regionals	TBA
June 5-8	NCAA Super Regionals	TBA
June 13-24	NCAA College World Series	TBA

Home games in BOLD CAPS All home games at Plainsman Park | All times central





AUBURN'S RECORD WHEN...

		Under
	2020	Thompson
Overall		141-110
SEC		53-66
Non-Conference		76-34
Postseason		15-13
Home		93-44
Away Neutral		<u> </u>
Current streak		
Last 5 games		
Last 10 games		
Situational:		
AU scores first		90-36
Opp. scores first		51-74
AU scores 4+ runs		128-44
AU scores 3 runs or less AU leads after 7 innings		<u>13-66</u> 114-10
8 innings		134-9
AU trails after 7 innings		11-83
8 innings		4-88
Game tied after 7 innings		15-14
8 innings		2-9
Extra Innings		6-10
1-run games		29-28
2-run games		16-7
3-run games		18-16
Games decided by 5+ runs		67-34
vs. LH Starter		42-32
vs. RH Starter		97-78
More hits than opponent		101-19
Fewer hits than opponent		25-84
_Hits are tied		13-8
AU has 10+ hits		84-41
Opp. has 10+ hits		37-69
Hit a home run		90-36
Opp. hits a home run		57-65
_AU quality start Opp. quality start		<u>51-18</u> 19-46
AU commits no errors		59-27
Opp. commits no error		35-55
By Day:		
_ Sunday		21-20
Monday		1-2
Tuesday		30-16
Wednesday		10-4
Thursday		5-11
Friday		35-23
Saturday		37-34
Day Games (first pitch before 6 p.m.) Night Games (first pitch after 6 p.m.)		80-57
Doubleheaders		<u>61-53</u> 18-10
		10-10
By Month:		
February		26-7
March		52-24
April		31-36
May		21-35
_June		10-7
By Jersey:		
White		44-21
Blue		22-21
Orange		31-21
Gray		16-30
Pinstripes		18-13
Cream Throwback		8-2

UNIVERSITY INFORMATION

Location	Auburn, Ala.
Enrollment	30, 440
Founded	October 1, 1856
Nickname	Tigers
Colors	Burnt Orange and Navy Blue
President	Dr. Jay Gogue
Athletics Director	Allen Greene
Conference	Southeastern (SEC West)
Stadium / Capacity	Samford Stadium-Hitchcock Field
	at Plainsman Park / 4,096
Ticket Office Phone	855-282-2010

BASEBALL COACHING / SUPPORT STAFF

Head Coach	Butch Thompson (Birmingham-Southern, 1992)				
Record at Auburn / Seasons 141-110 (.562)					
Career Coaching Rec	cord / Seasons	180-131 (.579) / 6th			
Assistant Coach	Karl Nonemak	er (Vanderbilt, 2002)			
Assistant Coach	Gabe	Gross (Auburn, 2012)			
Volunteer Assistant	-	Fim Hudson (Auburn)			
Student Assistant	Da	an Gamache (Auburn)			
Director of Operations	Greg Drye (Southern Miss, 1998)			
Special Asst. to Head (Coach Randall Dickey (Օւ	iachita Baptist, 1983)			
Player Development &	Data Analyst Blake	Logan (Auburn, 2017)			
Athletic Trainer	Anthony Sandersen (South	Dakota State, 2004)			
Strength & Conditioning	ng Chris Joyner (Minnesota S	tate - Mankato, 2001)			

PROGRAM HISTORY

Modern Era Program Record (sin	1ce 1949)	1,950-1,343-4 (.592)
College World Series Appearanc	es / Last	5 / 2019
College World Series Record		3-10 (.231)
NCAA Regional Appearances/ La	ast	22 / 2019
NCAA Regional Record		51-45 (.531)
NCAA Super Regional Appearan	ces / Last	3 / 2019
NCAA Super Regional Record		3-5 (.375)
Last Postseason Opponent	Louisville /	2019 College World Series
Result		Lost, 5-3

POSTSEASON HISTORY

College World Series Appearances: 5 (1967, 1976, 1994, 1997, 2019)

Super Regional Appearances: 3 (1999, 2018, 2019)

NCAA Regional Appearances: 22 (1963, 1967, 1976, 1978, 1987, 1989, 1993-95, 1997-2003, 2005, 2010, 2015, 2017, 2018, 2019)

NCAA Regional Titles: 7 (1967, 1976, 1994, 1997, 1999, 2018, 2019)

MEDIA RELATIONS

Baseball Contact: George Nunnelley, Asst. Director - Athletics Comm. Cell: 502-609-9982 Email: gnunnelley@auburn.edu Twitter: @gnunnelley Associate AD: Kirk Sampson



2020 AUBURN BASEBALL ROSTER

No.	Name	Pos.	CI.	B/T	Ht.	Wt.	Exp.	Hometown (Previous School)
1	Judd Ward	OF	Jr.	L/R	6-1	195	2L	Russellville, Ala. (Russellville)
3	Brayton Brown	OF	Fr.	R/R	5-9	180	HS	Selma, Ala. (Morgan Academy)
4	Rankin Woley	IF	Sr.	R/R	6-0	210	1L	Atlanta, Ga. (Chattahoochee Valley)
5	Kason Howell	OF	So.	R/R	6-0	185	1L	Argyle, Texas (Liberty Christian)
6	Matt Scheffler	С	Sr.	R/R	6-2	190	1L	Kirkland, Wash. (Pierce)
8	Bailey Horn	LHP	R-Jr.	L/L	6-2	212	1L	West, Texas (McLennan)
9	Ryan Bliss	IF	So.	R/R	5-9	165	1L	LaGrange, Ga. (Troup)
10	Tyler Miller	IF	So.	L/R	6-2	193	JC	Spanish Fort, Ala. (Éast Mississippi)
11	Chase Hall	С	R-Sr.	R/R	6-2	215	1L	Roanoke, Ala. (Southern Union)
13	Mason Greer	IF	Fr.	L/R	6-0	205	HS	Colleyville, Texas (Colleyville Heritage)
14	Brooks Fuller	LHP	So.	L/L	6-2	215	1L	Auburn Ala. (Auburn)
16	Austin Turner	OF	Fr.	L/L	5-11	170	HS	Buford, Ga. (Buford)
18	Mason Barnett	RHP	Fr.	R/R	6-1	205	HS	Cartersville, Ga. (Cartersville)
19	Brody Moore	IF	So.	R/R	6-0	185	1L	Oneonta, Ala. (Oneonta)
20	Cody Greenhill	RHP	Jr.	R/R	6-4	216	2L	Russellville, Ala. (Russellville)
21	Trace Bright	RHP	Fr.	R/R	6-4	185	HS	Montgomery, Ala. (Trinity Presbyterian)
22	Garrett Wade	LHP	So.	L/L	6-2	205	1L	Hartselle, Ala. (Hartselle)
23	Peyton Glavine	LHP	Jr.	R/L	5-11	180	2L	Alpharetta, Ga. (Blessed Trinity)
24	Conor Davis	IF	Sr.	R/R	6-3	227	3L	Roswell, Ga. (Blessed Trinity)
25	Johnny Ceccoli	IF	Fr.	L/R	6-2	210	HS	Tyler, Texas (All Saints Episcopal)
26	Hayden Mullins	LHP	Fr.	L/L	6-0	185	HS	Gallatin, Tenn. (Hendersonville)
27	Seb Thomas	RHP	Fr.	R/R	6-5	250	HS	Brookhaven, Ga. (Marist)
28	Nate LaRue	С	Fr.	R/R	6-3	210	HS	Mobile, Ala. (McGill-Toolen)
29	Carson Skipper	LHP	So.	L/L	6-3	210	1L	Trussville, Ala. (Hewitt-Trussville)
31	Ramsey David	RHP	Fr.	R/R	6-3	180	HS	Dacula, Ga. (Buford)
32	Tanner Burns	RHP	Jr.	R/R	6-0	215	2L	Decatur, Ala. (Decatur)
34	John Samuel Shenker		Jr.	R/R	6-3	248	HS	Albany, Ga. (Colquitt County)
37	Ryan Watson	RHP	Sr.	R/R	6-5	215	3L	Auburn, Ala. (Auburn)
38	Drew Baker	RHP	So.	R/R	6-2	185	JC	Montgomery, Ala. (Chipola)
40	Blake Burkhalter	RHP	Fr.	R/R	6-0	185	HS	Dothan, Ala. (Northview)
41	Steven Williams	OF	Jr.	L/R	6-3	216	2L	Albany, Ga. (Deerfield-Windsor)
43	Richard Fitts	RHP	So.	R/R	6-3	200	1L	Helena, Ala. (Helena)
44	Jack Owen	LHP	Jr.	L/L	6-2	174	2L	Aliso Viejo, Calif. (J Serra)
46	Jackson Reynolds	RHP	So.	R/R	6-5	185	JC	Opelika, Ala. (Shelton State)
47	Garrett Farquhar	IF	Jr.	R/R	5-11	185	JC	Hoover, Ala. (Shelton State)

COACHES & STAFF

30	Butch Thompson	Head Coach	Fifth Year
35	Karl Nonemaker	Assistant Coach	Third Year
39	Gabe Gross	Assistant Coach	Third Year
45	Tim Hudson	Volunteer Assistant Coach	First Year
	Dan Gamache	Student Assistant Coach	First Year
	Greg Drye	Director of Operations	Fifth Year
	Randall Dickey	Special Asst. to the Head Coach	Sixth Year
	Anthony Sandersen	Athletic Trainer	Third Year
	Blake Logan	Player Development & Data Analyst	First Year
	Chris Joyner	Strength & Conditioning	Second Year
C+	Dan Gamache Greg Drye Randall Dickey Anthony Sandersen Blake Logan	Student Assistant Coach Director of Operations Special Asst. to the Head Coach Athletic Trainer Player Development & Data Analyst	First Year Fifth Year Sixth Year Third Year First Year

PRONUNCIATION GUIDE

Suh-CO-lee
FAR-kwar
KAY-son
SHEFF-ler
SHANK-er
WOE-lee





BUTCH THOMPSON 30

HEAD COACH

THE AUBURN SKIPPER

- Eight College World Series appearances / 17 postseason appearances
- 2013 National Runner-up (Mississippi State)
- 2001 National Champion (Birmingham-Southern)
- 2014 Baseball America/ABCA National Assistant Coach of the Year
- 2006 FCA Coach of the Year
- · Coached 14 pitchers who went on to pitch in the Major Leagues

• Recruited and coached 31 pitchers who were drafted out of college that weren't drafted out of high school

Butch Thompson enters his fifth season at the helm of the program in 2020, posting a record of 141-110 in his first four seasons. He led the program to the first College World Series appearance in 22 years in 2019 and has taken the Tigers to three straight regionals for the first time since 2001-03.

Butch Thompson was named Auburn's head baseball coach on October 22, 2015 and enters his fifth season with the Tigers in 2020.

Thompson, who spent three seasons as an assistant coach and recruiting coordinator at Auburn from 2006-08, returned to The Plains after seven seasons at Mississippi State as both associate head coach and pitching coach.

A native of Amory, Miss., Thompson has coached 27 Division I All-Americans and 39 all-conference performers. He has seen 14 of his former pitchers make their Major League Baseball debuts, including eight since 2014. Thompson has also turned 31 pitchers who went undrafted out of high school into MLB draft picks.

Thompson had three pitchers drafted in the first 11 rounds in 2014 and five pitchers drafted, including three in the top 10 rounds, in 2013. He added a firstround selection in the 2016 draft, a third-round pick in Keegan Thompson in 2017 and the first No. 1 overall pick in program history in Casey Mize in 2018.

Along with his pitching pedigree, Thompson is also considered one of the top recruiters in the country. Since 2003, he has secured 13 recruiting classes that were ranked in the top 10 by either Baseball America or Perfect Game, including the No. 5 signing class in 2017 and a program record No. 4 class in 2018. His classes signed from 2006-08 at Auburn each ranked in the top 18 nationally, including the No. 5 class in 2008, which included All-American and SEC Player of the Year Hunter Morris.

In 27 years of coaching at the collegiate level, including 18 in the Southeastern Conference, Thompson has coached eight College World Series participants, including leading the Tigers to the program's first trip to the College World Series in 22 years in 2019. Thompson has also coached one national champion and a national runner-up, won nine conference championships and made 17 postseason appearances. He has also served as an assistant under three National Coach of the Year recipients.

Thompson was named the 2006 Fellowship of Christian Athletes SEC Coach of the Year while at Auburn and the 2014 Baseball America and American Baseball Coaches Association (ABCA) National Assistant Coach of the Year while at Mississippi State.

Thompson has returned the Tigers to prominence in four seasons on The Plains as he has guided the team to a 141-110 overall record and three straight NCAA Tournament appearances for the first time since 2001-03, including back-to-back super regionals for the first time in program history. After advancing to the College World Series a season ago and a winner-take-all game three in the Gainesville Super Regional in 2018, the Tigers have finished each of the last two seasons ranked as high as No. 8 and No. 9, respectively. It marks the third time in program history the team has finished back-to-back seasons in the top 10.

Entering the postseason as the No. 2 seed in the Atlanta Regional, Auburn became the only program to swept a regional on the road in each of the last two seasons before also becoming the first team to defeat North Carolina in a Chapel Hill Super Regional, punching its ticket to Omaha for the first time since 1997.

In seven seasons at MSU, Thompson made four NCAA regional trips, two Super Regionals, won the SEC Tournament and advanced to the College World Series finishing as NCAA runner-up in 2013. In three of his last four seasons in Starkville, the Bulldogs' staff ERA finished no higher than 3.06. Thompson's 2013 pitching staff was one of two nationally to finish in the top 15 in ERA, strikeouts per nine



innings and hits allowed per nine innings.

In addition to his experience at Auburn and Mississippi State, Thompson also spent four seasons at Georgia from 2002-05, including a trip to the College World Series in 2004. While there, he guided the development of future Major Leaguers Josh Fields, Mitchell Boggs and Brooks Brown.

Thompson launched his coaching career as pitching coach and top assistant at Huntingdon College (Ala.) in 1993, before returning to his alma mater in Birmingham, where he helped lead the Panthers to back-to-back Southern States Conference Championships and in 1995 coached BSC to its first NAIA World Series berth.

Thompson left BSC briefly to serve as head coach at Jefferson State Community College in Birmingham in 1997. While at JSCC, he was honored as the Regional Tournament Coach of the Year, the ABCA Alabama Junior College Coach of the Year and the Southeast Region Coach of the Year after guiding JSCC to a 39-21 mark, the AJCAA Region 22 State Championship and a thirdplace finish in the NJCAA Division II World Series.

He returned to Birmingham-Southern as top assistant the following season, beginning a four-year run during the most successful span in BSC baseball history. The Panthers won 196 games and four TranSouth Conference Championships and made three-consecutive appearances in the NAIA World Series. BSC's 2001 team posted a school-best 55-11 mark and captured the NAIA National Championship.

In 2002, Thompson joined the SEC baseball coaching fraternity as a pitching coach and recruiting coordinator at Georgia and has been a part of the league for the past 17 seasons.

Thompson currently serves as the large-school representative for the Alabama Baseball Coaches Association and is an All-American committee member representing the South region for the ABCA.

Thompson prepped at Amory (Miss.) High School and later starred as a pitcher at Itawamba (Miss.) Community College from 1989-90. On Oct. 25, 2014, Thompson was inducted into the ICC Athletic Hall of Fame.

He earned a Bachelor's Degree in History at BSC in 1992 and completed a Master's Degree in Sports Administration at UAB in 1996. He is married to the former Robin Ashe of Birmingham, Ala., and they are the parents of three daughters, Anna, Olivia and Madelyn.





NATIONAL POLLS

	De BACEDALL	
BASEBALL AMERICA	D1 BASEBALL	USA TODAY
Preseason	Preseason	Preseason
1. Vanderbilt*	1. Louisville	1. Vanderbilt
2. Louisville	2. Vanderbilt	2. Louisville
3. Arizona State	3. Miami	3. Texas Tech
4. Florida*	4. Florida*	4. Georgia*
5. Miami	5. Georgia*	5. Arkansas*
6. Texas Tech	6. Texas Tech	6. Mississippi State*
7. Georgia*	7. Arkansas*	7. Miami
8. Michigan	8. AUBURN	8. UCLA
9. Mississippi State*	9. Arizona State	9. AUBURN
10. UCLA	10. Mississippi State*	10. Florida*
11. Arkansas*	11. LSU*	11. Michigan
12. Florida State	12. Florida State	12. LSU*
13. AUBURN	13. Michigan	13. Arizona State
14. LSU*	14. UCLA	14. Florida State*
		15. Stanford
15. Duke	15. Duke	
16. Oklahoma State	16. N.C. State	16. North Carolina
17. N.C. State	17. Stanford	17. Oklahoma State
18. North Carolina	18. Wake Forest	18. N.C. State
19. Oklahoma	19. Georgia Tech*	19. East Carolina
	20. Texas A&M*	20. Duke
20. Wake Forest		
21. Georgia Tech*	21. East Carolina	21. Texas A&M*
22. Arizona	22. Oklahoma State	22. Georgia Tech*
23. Dallas Baptist	23. North Carolina	23. Ole Miss*
24. Ohio State	24. Oklahoma	24. Wake Forest
25. East Carolina	25. Ole Miss*	25. Oregon State
NCBWA	PERFECT GAME	COLLEGIATE BASEBALL
Preseason	Preseason	Preseason
1. Vanderbilt*	1. Louisville	1. Louisville
2. Louisville	2. Vanderbilt	2. Vanderbilt
3. Texas Tech	3. Texas Tech	3. Texas Tech
4. Georgia*	4. Arkansas*	4. Miami
5. Miami	5. Arizona State	5. Arizona State
6. Arkansas*	6. AUBURN	6. Mississippi State*
7. Arizona State	7. Miami	7. Georgia*
	-	
8. Florida*	8. Mississippi State*	8. AUBURN
9. Mississippi State*	9. UCLA	9. Arkansas*
10. AUBURN	10. Georgia*	10. Michigan
11. UCLA	11. Duke	11. LSU*
12. Michigan	12. Michigan	12. UCLA
13. LSU*	13. Florida*	13. North Carolina
14. Florida State	14. Florida State	14. Florida*
		1 II I Ionaa
15. Duke	15. Stanford	15. Florida State
16. Stanford	16. Oklahoma	16. N.C. State
17. N.C. State		ID. IN.C. SLALE
I/. N.C. JLALC	17. North Carolina	17. Wake Forest
18. Oklahoma State	18. Ole Miss*	17. Wake Forest 18. Arizona
18. Oklahoma State 19. North Carolina	18. Ole Miss* 19. Oklahoma State	17. Wake Forest 18. Arizona 19. Oklahoma State
18. Oklahoma State 19. North Carolina 20. East Carolina	18. Ole Miss* 19. Oklahoma State 20. LSU*	17. Wake Forest 18. Arizona 19. Oklahoma State 20. TCU
18. Oklahoma State 19. North Carolina 20. East Carolina 21. Texas A&M*	18. Ole Miss* 19. Oklahoma State 20. LSU* 21. N.C. State	17. Wake Forest 18. Arizona 19. Oklahoma State 20. TCU 21. Texas A&M*
18. Oklahoma State 19. North Carolina 20. East Carolina 21. Texas A&M* 22. Georgia Tech*	18. Ole Miss* 19. Oklahoma State 20. LSU* 21. N.C. State 22. Texas A&M*	17. Wake Forest 18. Arizona 19. Oklahoma State 20. TCU 21. Texas A&M* 22. Texas
18. Oklahoma State 19. North Carolina 20. East Carolina 21. Texas A&M* 22. Georgia Tech* 23. Wake Forest	18. Ole Miss* 19. Oklahoma State 20. LSU* 21. N.C. State 22. Texas A&M* 23. East Carolina	17. Wake Forest 18. Arizona 19. Oklahoma State 20. TCU 21. Texas A&M* 22. Texas 23. South Alabama
18. Oklahoma State 19. North Carolina 20. East Carolina 21. Texas A&M* 22. Georgia Tech* 23. Wake Forest	18. Ole Miss* 19. Oklahoma State 20. LSU* 21. N.C. State 22. Texas A&M*	17. Wake Forest 18. Arizona 19. Oklahoma State 20. TCU 21. Texas A&M* 22. Texas
18. Oklahoma State 19. North Carolina 20. East Carolina 21. Texas A&M* 22. Georgia Tech* 23. Wake Forest 24. Oklahoma	18. Ole Miss* 19. Oklahoma State 20. LSU* 21. N.C. State 22. Texas A&M* 23. East Carolina	17. Wake Forest 18. Arizona 19. Oklahoma State 20. TCU 21. Texas A&M* 22. Texas 23. South Alabama
18. Oklahoma State 19. North Carolina 20. East Carolina 21. Texas A&M* 22. Georgia Tech* 23. Wake Forest 24. Oklahoma 25. Ole Miss*	 18. Ole Miss* 19. Oklahoma State 20. LSU* 21. N.C. State 22. Texas A&M* 23. East Carolina 24. Texas 	 17. Wake Forest 18. Arizona 19. Oklahoma State 20. TCU 21. Texas A&M* 22. Texas 23. South Alabama 24. Louisiana-Lafayette 25. Stanford
 18. Oklahoma State 19. North Carolina 20. East Carolina 21. Texas A&M* 22. Georgia Tech* 23. Wake Forest 24. Oklahoma 25. Ole Miss* 26. Arizona 	 18. Ole Miss* 19. Oklahoma State 20. LSU* 21. N.C. State 22. Texas A&M* 23. East Carolina 24. Texas 	 17. Wake Forest 18. Arizona 19. Oklahoma State 20. TCU 21. Texas A&M* 22. Texas 23. South Alabama 24. Louisiana-Lafayette 25. Stanford 26. Cal State Fullerton
 18. Oklahoma State 19. North Carolina 20. East Carolina 21. Texas A&M* 22. Georgia Tech* 23. Wake Forest 24. Oklahoma 25. Ole Miss* 26. Arizona 27. Dallas Baptist 	 18. Ole Miss* 19. Oklahoma State 20. LSU* 21. N.C. State 22. Texas A&M* 23. East Carolina 24. Texas 	 17. Wake Forest 18. Arizona 19. Oklahoma State 20. TCU 21. Texas A&M* 22. Texas 23. South Alabama 24. Louisiana-Lafayette 25. Stanford 26. Cal State Fullerton 27. U.C. Santa Barbara
 18. Oklahoma State 19. North Carolina 20. East Carolina 21. Texas A&M* 22. Georgia Tech* 23. Wake Forest 24. Oklahoma 25. Ole Miss* 26. Arizona 27. Dallas Baptist 28. TCU 	 18. Ole Miss* 19. Oklahoma State 20. LSU* 21. N.C. State 22. Texas A&M* 23. East Carolina 24. Texas 	 17. Wake Forest 18. Arizona 19. Oklahoma State 20. TCU 21. Texas A&M* 22. Texas 23. South Alabama 24. Louisiana-Lafayette 25. Stanford 26. Cal State Fullerton 27. U.C. Santa Barbara 28. Georgia Tech*
 18. Oklahoma State 19. North Carolina 20. East Carolina 21. Texas A&M* 22. Georgia Tech* 23. Wake Forest 24. Oklahoma 25. Ole Miss* 26. Arizona 27. Dallas Baptist 28. TCU 29. Oregon State 	 18. Ole Miss* 19. Oklahoma State 20. LSU* 21. N.C. State 22. Texas A&M* 23. East Carolina 24. Texas 	 17. Wake Forest 18. Arizona 19. Oklahoma State 20. TCU 21. Texas A&M* 22. Texas 23. South Alabama 24. Louisiana-Lafayette 25. Stanford 26. Cal State Fullerton 27. U.C. Santa Barbara 28. Georgia Tech* 29. Minnesota
 18. Oklahoma State 19. North Carolina 20. East Carolina 21. Texas A&M* 22. Georgia Tech* 23. Wake Forest 24. Oklahoma 25. Ole Miss* 26. Arizona 27. Dallas Baptist 28. TCU 29. Oregon State 	 18. Ole Miss* 19. Oklahoma State 20. LSU* 21. N.C. State 22. Texas A&M* 23. East Carolina 24. Texas 	 17. Wake Forest 18. Arizona 19. Oklahoma State 20. TCU 21. Texas A&M* 22. Texas 23. South Alabama 24. Louisiana-Lafayette 25. Stanford 26. Cal State Fullerton 27. U.C. Santa Barbara 28. Georgia Tech*
 18. Oklahoma State 19. North Carolina 20. East Carolina 21. Texas A&M* 22. Georgia Tech* 23. Wake Forest 24. Oklahoma 25. Ole Miss* 26. Arizona 27. Dallas Baptist 28. TCU 29. Oregon State 	 18. Ole Miss* 19. Oklahoma State 20. LSU* 21. N.C. State 22. Texas A&M* 23. East Carolina 24. Texas 	 17. Wake Forest 18. Arizona 19. Oklahoma State 20. TCU 21. Texas A&M* 22. Texas 23. South Alabama 24. Louisiana-Lafayette 25. Stanford 26. Cal State Fullerton 27. U.C. Santa Barbara 28. Georgia Tech* 29. Minnesota
 18. Oklahoma State 19. North Carolina 20. East Carolina 21. Texas A&M* 22. Georgia Tech* 23. Wake Forest 24. Oklahoma 25. Ole Miss* 26. Arizona 27. Dallas Baptist 28. TCU 29. Oregon State 	 18. Ole Miss* 19. Oklahoma State 20. LSU* 21. N.C. State 22. Texas A&M* 23. East Carolina 24. Texas 	 17. Wake Forest 18. Arizona 19. Oklahoma State 20. TCU 21. Texas A&M* 22. Texas 23. South Alabama 24. Louisiana-Lafayette 25. Stanford 26. Cal State Fullerton 27. U.C. Santa Barbara 28. Georgia Tech* 29. Minnesota
 18. Oklahoma State 19. North Carolina 20. East Carolina 21. Texas A&M* 22. Georgia Tech* 23. Wake Forest 24. Oklahoma 25. Ole Miss* 26. Arizona 27. Dallas Baptist 28. TCU 29. Oregon State 	 18. Ole Miss* 19. Oklahoma State 20. LSU* 21. N.C. State 22. Texas A&M* 23. East Carolina 24. Texas 	 17. Wake Forest 18. Arizona 19. Oklahoma State 20. TCU 21. Texas A&M* 22. Texas 23. South Alabama 24. Louisiana-Lafayette 25. Stanford 26. Cal State Fullerton 27. U.C. Santa Barbara 28. Georgia Tech* 29. Minnesota
 18. Oklahoma State 19. North Carolina 20. East Carolina 21. Texas A&M* 22. Georgia Tech* 23. Wake Forest 24. Oklahoma 25. Ole Miss* 26. Arizona 27. Dallas Baptist 28. TCU 29. Oregon State 30. Texas 	 18. Ole Miss* 19. Oklahoma State 20. LSU* 21. N.C. State 22. Texas A&M* 23. East Carolina 24. Texas 	 17. Wake Forest 18. Arizona 19. Oklahoma State 20. TCU 21. Texas A&M* 22. Texas 23. South Alabama 24. Louisiana-Lafayette 25. Stanford 26. Cal State Fullerton 27. U.C. Santa Barbara 28. Georgia Tech* 29. Minnesota
 18. Oklahoma State 19. North Carolina 20. East Carolina 21. Texas AGM* 22. Georgia Tech* 23. Wake Forest 24. Oklahoma 25. Ole Miss* 26. Arizona 27. Dallas Baptist 28. TCU 29. Oregon State 30. Texas AUBURN IN THE POLLS	 18. Ole Miss* 19. Oklahoma State 20. LSU* 21. N.C. State 22. Texas A&M* 23. East Carolina 24. Texas 	 17. Wake Forest 18. Arizona 19. Oklahoma State 20. TCU 21. Texas A&M* 22. Texas 23. South Alabama 24. Louisiana-Lafayette 25. Stanford 26. Cal State Fullerton 27. U.C. Santa Barbara 28. Georgia Tech* 29. Minnesota
 18. Oklahoma State 19. North Carolina 20. East Carolina 21. Texas A&M* 22. Georgia Tech* 23. Wake Forest 24. Oklahoma 25. Ole Miss* 26. Arizona 27. Dallas Baptist 28. TCU 29. Oregon State 30. Texas AUBURN IN THE POLLS BA D1 CB NC PG USA	 18. Ole Miss* 19. Oklahoma State 20. LSU* 21. N.C. State 22. Texas A&M* 23. East Carolina 24. Texas 	 17. Wake Forest 18. Arizona 19. Oklahoma State 20. TCU 21. Texas A&M* 22. Texas 23. South Alabama 24. Louisiana-Lafayette 25. Stanford 26. Cal State Fullerton 27. U.C. Santa Barbara 28. Georgia Tech* 29. Minnesota
 18. Oklahoma State 19. North Carolina 20. East Carolina 21. Texas A&M* 22. Georgia Tech* 23. Wake Forest 24. Oklahoma 25. Ole Miss* 26. Arizona 27. Dallas Baptist 28. TCU 29. Oregon State 30. Texas AUBURN IN THE POLLS BA D1 CB NC PG USA	 18. Ole Miss* 19. Oklahoma State 20. LSU* 21. N.C. State 22. Texas A&M* 23. East Carolina 24. Texas 	 17. Wake Forest 18. Arizona 19. Oklahoma State 20. TCU 21. Texas A&M* 22. Texas 23. South Alabama 24. Louisiana-Lafayette 25. Stanford 26. Cal State Fullerton 27. U.C. Santa Barbara 28. Georgia Tech* 29. Minnesota
 18. Oklahoma State 19. North Carolina 20. East Carolina 21. Texas A&M* 22. Georgia Tech* 23. Wake Forest 24. Oklahoma 25. Ole Miss* 26. Arizona 27. Dallas Baptist 28. TCU 29. Oregon State 30. Texas AUBURN IN THE POLLS BA D1 CB NC PG USA	 18. Ole Miss* 19. Oklahoma State 20. LSU* 21. N.C. State 22. Texas A&M* 23. East Carolina 24. Texas 	 17. Wake Forest 18. Arizona 19. Oklahoma State 20. TCU 21. Texas A&M* 22. Texas 23. South Alabama 24. Louisiana-Lafayette 25. Stanford 26. Cal State Fullerton 27. U.C. Santa Barbara 28. Georgia Tech* 29. Minnesota
 18. Oklahoma State 19. North Carolina 20. East Carolina 21. Texas AGM* 22. Georgia Tech* 23. Wake Forest 24. Oklahoma 25. Ole Miss* 26. Arizona 27. Dallas Baptist 28. TCU 29. Oregon State 30. Texas AUBURN IN THE POLLS BA D1 CB NC PG USA	 18. Ole Miss* 19. Oklahoma State 20. LSU* 21. N.C. State 22. Texas A&M* 23. East Carolina 24. Texas 	 17. Wake Forest 18. Arizona 19. Oklahoma State 20. TCU 21. Texas A&M* 22. Texas 23. South Alabama 24. Louisiana-Lafayette 25. Stanford 26. Cal State Fullerton 27. U.C. Santa Barbara 28. Georgia Tech* 29. Minnesota
 18. Oklahoma State 19. North Carolina 20. East Carolina 21. Texas A&M* 22. Georgia Tech* 23. Wake Forest 24. Oklahoma 25. Ole Miss* 26. Arizona 27. Dallas Baptist 28. TCU 29. Oregon State 30. Texas AUBURN IN THE POLLS BA D1 CB NC PG USA	 18. Ole Miss* 19. Oklahoma State 20. LSU* 21. N.C. State 22. Texas A&M* 23. East Carolina 24. Texas 	 17. Wake Forest 18. Arizona 19. Oklahoma State 20. TCU 21. Texas A&M* 22. Texas 23. South Alabama 24. Louisiana-Lafayette 25. Stanford 26. Cal State Fullerton 27. U.C. Santa Barbara 28. Georgia Tech* 29. Minnesota
 18. Oklahoma State 19. North Carolina 20. East Carolina 21. Texas A&M* 22. Georgia Tech* 23. Wake Forest 24. Oklahoma 25. Ole Miss* 26. Arizona 27. Dallas Baptist 28. TCU 29. Oregon State 30. Texas AUBURN IN THE POLLS BA D1 CB NC PG USA	 18. Ole Miss* 19. Oklahoma State 20. LSU* 21. N.C. State 22. Texas A&M* 23. East Carolina 24. Texas 	 17. Wake Forest 18. Arizona 19. Oklahoma State 20. TCU 21. Texas A&M* 22. Texas 23. South Alabama 24. Louisiana-Lafayette 25. Stanford 26. Cal State Fullerton 27. U.C. Santa Barbara 28. Georgia Tech* 29. Minnesota
 18. Oklahoma State 19. North Carolina 20. East Carolina 21. Texas A&M* 22. Georgia Tech* 23. Wake Forest 24. Oklahoma 25. Ole Miss* 26. Arizona 27. Dallas Baptist 28. TCU 29. Oregon State 30. Texas AUBURN IN THE POLLS BA D1 CB NC PG USA	 18. Ole Miss* 19. Oklahoma State 20. LSU* 21. N.C. State 22. Texas A&M* 23. East Carolina 24. Texas 	 17. Wake Forest 18. Arizona 19. Oklahoma State 20. TCU 21. Texas A&M* 22. Texas 23. South Alabama 24. Louisiana-Lafayette 25. Stanford 26. Cal State Fullerton 27. U.C. Santa Barbara 28. Georgia Tech* 29. Minnesota
 18. Oklahoma State 19. North Carolina 20. East Carolina 21. Texas A&M* 22. Georgia Tech* 23. Wake Forest 24. Oklahoma 25. Ole Miss* 26. Arizona 27. Dallas Baptist 28. TCU 29. Oregon State 30. Texas AUBURN IN THE POLLS BA D1 CB NC PG USA	 18. Ole Miss* 19. Oklahoma State 20. LSU* 21. N.C. State 22. Texas A&M* 23. East Carolina 24. Texas 	 17. Wake Forest 18. Arizona 19. Oklahoma State 20. TCU 21. Texas A&M* 22. Texas 23. South Alabama 24. Louisiana-Lafayette 25. Stanford 26. Cal State Fullerton 27. U.C. Santa Barbara 28. Georgia Tech* 29. Minnesota

NEWS & NOTES

SCOUTING THE FLAMES

• UIC head coach Mike Dee enters his 22nd season at the helm of the program in 2020. He has led the Flames to a 646-501-2 record in his career.

• The Flames are coming off a 2019 season in which they posted a 29-23 record and earned the No. 4 seed in the Louisville Regional after sweeping the Horizon League Tournament. The regional berth was the team's second in the last three seasons.

• UIC returns seven position players who started 34 or more games and six pitchers who logged 25 or more innings in 2019. The team's veteran roster consists of 22 upperclassmen and three additional redshirt sophomores. · Redshirt junior catcher Joshua Figueroa is the Flames' leading returning hitter after hitting .294 with 10 doubles, three home runs and 34 RBI. Senior right-hander Jacob Key logged 16 starts and 105.2 innings in 2019 and is the Flames Opening Day starter.

PACKED PLAINSMAN PARK

• Auburn welcomed 106,225 fans through the gates of Plainsman Park in 2019, good for the 16th highest total in the country and the fourth highest total in program history. The average attendance of 3,320 was also good for 16th best and is the second highest in program history. • The 2020 season marks the first time in program history that reserved season tickets have been sold out. The team has increased season ticket sales in each of head coach Butch Thompsons five seasons - 1,638 (2016), 1,645 (2017), 1,991 (2018), 2,163 (2019) and 2,297 (2020).

WELCOME HOME, HUDDY

· Former Auburn great and 17-year MLB veteran Tim Hudson returns to the Auburn baseball program as the volunteer assistant and pitching coach in 2020.

• Hudson posted a 222-133 record with a 3.49 ERA in his MLB career and is the winningest MLB pitcher in SEC history. Eligible for the Hall of Fame ballot next year, Hudson was a four-time All-Star and 2014 World Series champion with the San Francisco Giants. He is a member of the Atlanta Braves Hall of Fame and Alabama Sports Hall of Fame.

HISTORIC RUN

• Auburn's appearance in the 2019 College World Series was the team's fifth all-time and the first since 1997.

• The Tigers have been to three straight regionals for the first time since 2001-03 and two straight super regionals for the first time in program history.

• The team has won 118 games in the last three seasons, marking the most wins in a three-year span since winning 124 games from 1999-2001.

SCORING IN BUNCHES

• Auburn has scored a combined 854 runs and has hit 123 home runs in the last two seasons. Both numbers are the most since 2009-10 when the Tigers scored a combined 975 runs and hit 234 home runs.

• The Tigers have also struck out a combined 1,054 times in the last two years, marking the two highest singleseason totals in program history.







STRONG STARTS

• Auburn started the 2018 season 15-0, marking the second-best start in program history, and and was 20-2 to start the 2019 season, tied for the best 22-game start in program history.

• Auburn is 39-10 (.796) against non-conference opponents in the regular season dating back to 2018, including 21-3 (.875) on the weekend.

PRESEASON RECOGNITION

• Coming off an All-American campaign in 2019, junior right-hander Tanner Burns has been named preseason All-SEC, a preseason All-American by Baseball America, Collegiate Baseball, D1 Baseball and Perfect Game, and a member of the Golden Spikes Award watch list for the second straight season.

• Burns went 4-4 with a 2.82 ERA in 2019 and joined Casey Mize as just the second pitcher since 2000 to strike out 100 or more batters in a season.

BULL

• Junior reliever Cody Greenhill enters the 2020 season ranked sixth in program history with 17 saves. He ranked tied for second in the league with 12 saves, including seven in SEC play.

• Greenhill joined Burns as a preseason All-American, earning the recognition from NCBWA. He was also named preseason All-SEC and to the NCBWA Stopper of th Year Award watch list for the second straight season.

ALL-SEC TIGER TRIO

• Senior infielder Rankin Woley joined Burns and Greenhill as a preseason All-SEC honoree, marking the first time Auburn had multiple members recognized by the league's head coaches in the preseason.

 The Tigers were one of four teams - joining Arkansas, Mississippi State and Vanderbilt with three or more preseason all-conference honorees.

GARNERING ATTENTION

Auburn was picked by the league's head coaches to finish tied for third in the SEC West.
The team picked up two first-place votes in the division and one vote as the overall conference champion.

• The third place finish is the highest Auburn has been picked in the sixth addition of the preseason coaches poll.

WEALTH OF EXPERIENCE

• Auburn returns seven everyday starters and 10 pitchers, including eigth who threw 35 or more innings, from last year's College World Series team.

HOME SWEET HOME

• Auburn opens the 2020 season with 23 consecutive games at Plainsman Park and has 37 home games on the schedule.

• The Tigers are 51-16 (.761) at home since the start of the 2018 season.

BIG LEAGUE TIGERS

In 2018, former Auburn pitcher Trey Wingenter became the 51st player in Auburn history to appear in the Major Leagues. He made his MLB debut for the San Diego Padres on Aug. 7, 2018.
Wingenter was one of three former Tigers to spend the entirety of the 2019 season on a big league roster, joining Josh Donaldson (Braves) and Garrett Cooper (Marlins). Grant Dayton also appeared for the Braves last season.

• Coming off a 2018 season in which he spent some time on the DL, Donaldson bounced back with the Braves and hit 37 home runs with 94 RBI en route to being named the NL Comeback Player of the Year.

TIGERS IN THE DRAFT

Auburn had five players selected in the 2019 MLB Draft, imarking the 14th straight season the team has had multiple players drafted
The Tigers have also had at least one player selected for 45 straight years, which is tied for the longest streak in the SEC.


TAKE 'EM TO SCHOOL

• Auburn has 12 players on its team that chose to attend Auburn rather than sign a professional contract, including four players who were selected in the 2019 draft in June.

Player	Year	Round	Team
Drew Baker	2019	16th	LA (NL)
Ryan Bliss	2018	30th	Boston
Tanner Burns	2017	37th	NY (AL)
Peyton Glavine	2017	37th	LA (AL)
Mason Greer	2019	37th	Arizona
Kason Howell	2018	20th	Boston
Nate LaRue	2019	25th	Toronto
Tyler Miller	2018	23rd	Pittsburgh
Jack Owen	2019	21st	St. Louis
Garrett Wade	2018	38th	Tampa Bay
Ryan Watson	2016	39th	LA (NL)
Steven Williams	2017	35th	NY (AL)

PACKED HOUSE

• Entering 2019, the Auburn ticket office has sold a record number of season tickets (2,131). The previous record was recorded in 2018 with 1,991 season tickets sold.



GAMEDAY EXPERIENCE: SAMFORD STADIUM-HITCHCOCK FIELD AT PLAINSMAN PARK

» Auburn's baseball home for the past 70 seasons, Samford Stadium-Hitchcock Field at Plainsman Park seats 4,096, including 3,227 chairback seats. Auburn's baseball field has been called a renaissance of Camden Yard proportions and received a new 24x64 foot video board, sound system and lighting prior to 2017.





ТΗ	LAS	Μ	Ε

THE LAST TIME			
BATTING SUPERLATIVES 5 hits in a game	Anfernee Grier at Kennesaw St. [5-for-6] (4/12/16)	PITCHING SUPERLATIVES	
6 hits in a game	Tyler Johnstone vs. Elon [6-for-7, 2B, 3B] (2/25/05)	Nine-inning no-hitter Nine-inning no-hitter (combined)	Casey Mize vs. Northeasterm (3/9/18) Mike Mueller [2.0], Lee Carter [1.0],
Reached base 6 times E 4 runs in a game	douard Julien vs. Alabama A&M [3-3, 1 BB, 2 HBP] (4/3/18) Ryan Bliss vs. #7 Georgia (G2 - 5/11/19)	Brandon Channell [1.1 Hughey [1.0], Ken	D], Reid Price [1.0], Andrew Skinner [1.0], Arnold Clayton [1.0], Cory Dueitt [0.2], Sean Jones [0.1] vs. UAB (3/19/02)
5 runs in a game 6 runs in a game	Edouard Julien vs. Alabama A&M (4/3/18) never	Seven-inning no-hitter	Jason Johnson vs. LaGrange College (4/30/91)
10-game hitting streak	Conor Davis, 10 games (4/19-5/7) Matt Scheffler, 10 games (4/18-5/7)	Nine-inning perfect game Seven-inning perfect game	Eric Brandon vs. Murray State (3/2/02) Jason Johnson vs. LaGrange College (4/30/91)
15-game hitting streak 20-game hitting streak	Jonah Todd, 16 games, (4/8-5/7/17) A. Grier, 22 games, (5/31/15-3/22/16)	Nine-inning one-hitter (individual)	Keegan Thompson vs. Presbyterian (3/1/14)
25-game hitting streak 30-game hitting streak	Justin Fradejas, 27 games (3/23-5/7/10) Casey Dunn, 31 games (2/22 [G1]-4/15/97)	Nine-inning one-hitter (combined) Jay Wade [0.2]	Justin Camp [6.2], Terrance Dedrick [1.1],], Rocky McCord [0.1], at Kennesaw St. (3/11/14) evin Davis [3.2], Jacob Milliman [1.1], vs. Radford
3 doubles in a game 4 doubles in a game	Jordan Ebert vs. Southern (2/26/16) Ken Dempsey vs. Georgia (1971)	Nine-inning two-hitter	(2/22/15) Tanner Burns [9.0] vs. Cincinnati (3/1/19)
2 triples in a game 3 triples in a game	Jay Gonzalez vs. Alabama State (2/28/12) never	Complete game	Jack Owen vs. UTSA (3/9/19)
2 home runs in one game 3 home runs in one game	Conor Davis vs. #17 Ole Miss (4/19/19) Tony Caldwell at Kentucky (4/9/11)		Jack Owen vs. UTSA (3/9/19) . Thompson vs. Arkansas & LSU (4/4 & 4/11/15) 10 by Tanner Burns vs. UTSA (3/8/19)
7 RBI in a game 8 RBI in a game	Steven Williams vs. Longwood (2/17/18) Justin Bryant at Georgia (3/19/10)	Struck out 10 batters Struck out 11 batters Struck out 12 batters	11 by Casey Mize vs. Army (6/2/18) 12 by Casey Mize at Kentucky (3/23/18)
9 RBI in a game 10 RBI in a game	Hunter Morris at Georgia (3/21/10) Bob Berry vs. Huntington (4/15/82)	Struck out 13 batters Struck out 15 batters	13 by Casey Mize vs. Texas A&M (3/16/18) 15 by Tanner Burns vs. Cincinnati (3/1/19)
Grand slam home run Inside-the-park home run	Conor Davis at UAB (3/20/19) Edouard Julien vs. Georgia Southern (2/17/19)	TEAM Struck out 15+ batters	Garrett Wade [8], Kyle Gray [2],
HR to begin game Two HR in one inning	Will Holland at #5 Ole Miss (5/12/18) Dan Glevenyak at Jacksonville State (8th) (5/7/13)	Struck out 20+ batters Brooks	Elliott Anderson [6] at South Alabama (3/12/19) Fuller [4], Ryan Watson [4], Elliott Anderson [3],
HR in consecutive at-bats	Edouard Julien vs. Alabama A&M (2/20/19)	Cody Greenhill [4], Carson Skipp	er [3], Garrett Wade [2] vs. #9 Arkansas (4/5/19)
HR in three consecutive at-bats HR in consecutive games	Edouard Julien vs. Alabama A&M/at UCF (2/20-22/19) Steven Williams vs. at UCF/vs. Cincinnati(2/24-3/1/19)	Struck out 15 batters consecutive games Shut out an opponent	vs. Ga State, at Missouri (4/5-7/16) 7-0 at #12 Texas A&M (4/13/19)
HR in three consecutive games	Brendan Venter (5/5-7/18)	Consecutive shutouts	6-0 vs. UTSA / 5-0 vs. UTSA (3/8-9/19)
HR in three consecutive SEC gam HR in four consecutive games	es Trent Mummey (4/17-23/10) Joseph Sanders (5/10-15/08)	Three straight shutouts 2-0 vs. UT I Shut out an SEC opponent	Martin / 6-0 vs. UTSA / 5-0 vs. UTSA (3/6-9/19) 7-0 at #12 Texas A&M (4/13/19)
HR in four consecutive ŠEC game		Shut out an SEC opponent on the road	7-0 at #12 Texas A&M (4/13/19)
HR in five consecutive games Walk-off HR	Steven Williams at # 7 Georgia Tech (6/1/19)	Consecutive SEC shutouts Consecutive SEC shutouts on the road	5-0 and 4-0 at Miss. State (3/27-28/15) 5-0 and 4-0 at Miss. State (3/27-28/15)
Pinch-hit HR Pinch-hit grand slam	Edouard Julien vs. BYU (G1 - 3/3/18) Edouard Julien vs. BYU (G1 - 3/3/18)	Was shut out Was held to one hit	4-0 at #12 Texas A&M (4/12/19) vs. #24 Missouri (4/1/18)
HR in first at-bat of season	Steven Williams vs. Longwood (2/17/18)	Was no hit	vs. #13 Arkansas (5/25/17)
HR in both games of DH	Dylan Ingram at #7 Mississippi St. (4/29/17)	FIELDING SUPERLATIVES	
Hit for the cycle	Clete Thomas [3B, 1B, 1B, HR, 2B] vs. Arkansas (4/3/05)	2 errors in a game 3 errors in a game	Will Holland at #7 Georgia Tech (6/1/19) Luke Jarvis vs. Presbyterian (3/11/17)
Hit from both sides of plate in same inning	Damon Haecker [5th inn.] vs. Jacksonvile St. (3/15/17)	4 errors in a game	Brett Burnham at Alabama (4/5/00)
Two hits in same inning Stole home	Edouard Julien [1B, 1B] at #14 North Carolina (6/10/19) Justin Hargett vs. Davidson (Gm 2) [4th] (G1 - 3/3/10)	3 double plays turned in a game 4 double plays turned in a game 5 double plays turned in a game	vs. Alabama (5/3/19) vs. Georgia Tech (4/4/17) never
Stole two bases in a game Stole three bases in a game	Ryan Bliss vs. Alabama (5/5/19) Anfernee Grier vs. Southern (2/26/16)	Triple play (Auburn) Triple play (Opponent)	vs. Memphis (5/22/78) at Florida [4th] (3/15/08)
Hit by a pitch 2 times in a game Hit by a pitch 3+ times in a game	Will Holland at #4 Vanderbilt (2) (4/25/19) Dan Glevenyak at Alabama (4) (4/11/14)	Threw a runner out at HP to end game	Will Holland vs. Presbyterian (3/12/17)
Scored 20 or more runs	20 at Alabama (G2 - 4/21/18)	MISC. SUPERLATIVES	
Scored 25 or more runs Scored 30 or more runs	25 vs. Longwood (2/17/18) 32 vs. Troy (3/2/94)	Won 10 or more consecutive games Won 15 or more consecutive games	15 (2/24-3/22) 15 (2/24-3/22
	,	Won 8 or more consecutive SEC games	9 (4/1-21/95)
Scored 5 runs in an Inning Scored 6 runs in an Inning	5, vs. Coastal Carolina (8th) (5/31/19) 6, at Jacksonville State (7th) (4/23/19)	Lost 5 or more consecutive games	7 (5/6-5/13/17)
Scored 7 runs in an Inning	7, at #4 Mississippi State (4th) (3/24/19)	Home winning streak	21 (1964-66)
Scored 8 runs in an Inning Scored 9 runs in an Inning	8, at UAB (5th) (3/19/19) 9, vs. Alabama (9th) (5/5/19)	Road winning streak Season-opening winning streak	14 (1967/1995) 17 (2/7-3/5/97)
Scored 10+ runs in an Inning Recorded 10+ hits in an Inning	13, at #14 North Carolina (1st) (6/10/19) 11, vs. Furman (5th) (2/12/00)	Extra-innings victory	5-4, 11 innings at #20 LSU (5/18/19)
Scored in every inning Recorded 15-19 hits	vs. Coppin State (3/18/14) 18, at #14 North Carolina (6/10/19)	Extra-innings loss Swept a 3-game series	6-9, 15 innings vs. #9 Arkansas (G2 - 4/5/19) vs. #21 Tennessee (3/15-17/19)
Recorded 20 or more hits	21, at #4 Mississippi State (3/24/19)	Swept a road series Swept a road SEC series	at Alabama (4/20-21/18) at Alabama (4/20-21/18)
Hit 3 or more home runs in an inr Hit 3 or more home runs in a gam		Swept a SEC series Swept a 4-game series	vs. #21 Tennessee (3/15-17/19) Maine (2/15-17/13)
Hit 5 or more home runs in a gam	ne 6, vs. Northeastern (G1 - 3/10/18)	Swept a doubleheader	vs. UTSA (3/9/19)
Hit 7 or more home runs in a gam Hit back-to-back home runs	ne 7, vs. Mississippi State (5/8/10) S. Williams & R. Woley at #4 Mississippi State (6th) (3/22/19)	Allowed 3 runs or fewer in a series	3 vs. UTSA (3/8-9/19)
Hit back-to-back-to-back home r	runs	Allowed 3 runs or fewer in a SEC series	3 vs. Miss. State (3/27-29/15)
B. Fletcher, H	I. Morris & K. Patterson vs. Mississippi State (5th) (5/8/10)	Allowed 4 runs or fewer in a series Allowed 4 runs or fewer in a SEC series	3 vs. UTSA (3/8-9/19) 4 vs. Georgia (4/23-25/15)
Had 5 doubles	5, vs. N.C. State (6/3/18)	Allowed 3 runs or fewer in a road series	3 vs. Miss. State (3/27-29/15)
Had 6 doubles Had 7 doubles	6, vs. Georgia Tech (3/13/18) 7, vs. Alabama A&M (3/1/16)	Allowed 3 runs or fewer in a SEC road series	3 vs. Miss. State (3/27-29/15)
Had 8 doubles Had 9+ doubles	8, vs. BYU (G1 - 3/3/18) 10, vs. Tennessee (5/15/10)	Overcome a deficit of 7+ runs	7 runs, [7-0, 12-8] vs. Florida A&M (2/22/17)
Stole 5 bases in a game	5, vs. Bethune-Cookman (5/6/14)	Won a 1-0 game Lost a 1-0 game	vs. Mercer (5/30/15) [NCAA Regional] vs. Ohio State (2/15/14)
Stole 6 bases in a game Stole 7 bases in a game Stole 8 bases in a game	6, vs. #21 Tennessee (3/17/19) 7, vs. Presbyterian (5/8/12) 8, vs. Alcorn State (2/22/12)	Walk-off win Walk-off loss	at #7 Georgia Tech (9 inn.) (6/1/19) vs. #6 Mississippi State (9 inn.) (6/16/19)
Walked 10+ times	11, vs. #9 Arkansas (G2 - 4/5/19)		······································
Did not strike out in a game	vs. Belmont (3/11/12)	I	

7



HITTER PROFILES

9 • RYAN BLISS

5-9 • 165 • SO • LaGrange, Ga. • Troup County

- Led the team with a .313 avg from the start of April on
- en route to being named to the SEC All-Freshman team • Was the lone Auburn player to start every game in 2019

CARE	ER ST	TATIST	ICS								
YEAR 2019		GP-GS 66-66			H 70	2 B 11	3 B	HR	RBI 37	SB-A 11-13	
CARE			215	50	, 0			5	SEA		GHS
CAREER HIGHS SEASON HIGH At Bats: 5, 13 times Runs: 4, vs. Georgia (5/11/19) Hits: 3, four times Doubles: 1, 11 times HR: 1. three times											
RBI: 4,	vs. Al	abama	(5/5/1	9)							

24 · CONOR DAVIS

6-3 • 227 • SR • Roswell, Ga. • Blessed Trinity

- Set an Auburn super regional record by hitting .500 (6-for-12) in Chapel Hill in 2019
- Became the second player to record three XBH in a CWS game at TD Ameritrade Park

CAREER STATISTICS

YEAR	AVG	GP-GS	AB	R	н	2B	зB	HR	RBI	SB-A
2017	.282	52-38	163	22	46	11	0	1	29	1-4
2018	.268	53-47	164	26	44	9	0	2	34	3-6
2019	.290	63-62	252	35	73	14	1	8	36	2-2
TOTAL	.282	168-147	579	83	163	34	1	11	99	6-12
CARE					SEA	SON HIG				
At Bat	s: 8, v:	s. Alaba	ma (5,	/7/17	7)					
Runs:	3, vs. I	Longwoo	od (2/	17/18	3)					
Hits: 3	, nine	times								
Double	es: 2, t	hree tin	ies							
HR: 2.	vs. Ole	e Miss (4	1/19/1	9)						

RBI: 5, vs. Vanderbilt (5/6/18)

11 • CHASE HALL

6-2 • 215 • R-SR • Roanoke, Ala. • Southern Union

CAREER STATISTICS												
YEAR	AVG	GP-GS	AB	R	н	2B	зB	HR	RBI	SB-A		
2019	.160	13-7	25	2	4	1	0	0	4	0-0		
CARE	ER HI	GHS							SEA	SON HI	GHS	
At Bats: 5, vs. Alabama A&M (2/19/19)												
Runs:	2, at Ja	acksonvi	lle Sta	ite (4	/23,	/19)						
Hits: 1,	four t	imes										
Double	es: 1, v	s. Alaba	ma A8	÷М (2	/19/	/19)						
RBI: 2,	vs. Al	abama A	A&M (2	2/19/	19)							

5 • KASON HOWELL

6-0 • 185 • SO • Argyle, Texas • Liberty Christian • Hit .300 (9-for-30) with two doubles and two RBI in

eight NCAA Tournament games in 2019

CAREER STATISTICS

YEAR	AVG	GP-GS	AB	R	н	2B	3B	HR	RBI	SB-A	
2019	.262	63-63	225	31	59	10	0	0	28	14-16	
CARE	ER H	IGHS							SEA	SON HI	GHS
At Bat	s: 6, at	t Mississ	sippi S	tate	(3/2	4/19)					
Runs:	3, vs. /	Alabama	A&M	(2/1	9/19)					
Hits: 3	, two t	imes									
Double	es: 1, 1	0 times									
RBI: 3,	vs. U	rsa (3/9	1/19)								

19 · BRODY MOORE

6-0 • 185 • SO • Oneonta, Ala. • Oneonta • Hit .375 (6-for-16) with three runs and three RBI in four starts in 2019

CAREER STATISTICS

IF

IF

٢

OF

CAILE	EK 3	I A I I J I	105								
YEAR	AVG	GP-GS	AB	R	н	2B	зB	HR	RBI	SB-A	
2019	.333	13-4	27	6	9	1	1	0	4	0-1	
CARE	ER H	IGHS							SEA	SON HI	GHS
At Bat	s: 5, vs	5. Alabar	na (5/	5/19)						
Runs:	2, two	times									
Hits: 3	, vs. A	labama	(5/5/1	9)							
Double	es: 1, a	t Jacksor	nville !	State	. (4/	23/19	9)				
RBI: 1.	four t	imes									

6 • MATT SCHEFFLER

6-2 • 190 • SR • Kirkland, Wash. • Pierce

Started 59 of 66 games behind the plate in 2019

	ur-u3	AB	R	н	2B	3B	HR	RBI	SB-A			
2017* .349	36-36	126	26	44	5	1	2	19				
2018* .369	42-42	160	51	59	12	2	1	22				
2019 .260	61-59	219	30	57	12	0	2	28	5-6			
TOTAL .319 '	139-141	505	107	160	29	3	5	69	5-6			
CAREER HIGHS SEASON HIC At Bats: 6, at Mississippi State (3/24/19) Runs: 2, four times Hits: 3, at UCF (2/24/19) Doubles: 1, 12 times HR: 1, two times HR: 1, two times RB: 3, vs. Georetia (5/11/19)												

1 · JUDD WARD

6-1 • 195 • IR • Russellville, Ala. • Russellville

Led the SEC with nine outfield assists in 2019

CAREER STATISTICS												
YEAR	AVG	GP-GS	AB	R	н	2B	зB	HR	RBI	SB-A		
2018	.250	37-21	84	9	21	2	1	0	8	0-2		
2019	.272	66-65	257	42	70	12	2	5	34	5-7		
TOTAL	267	103-86	341	51	91	14	3	5	42	5-9		
CAREER HIGHS SEASON HI At Bats: 7, vs. Arkansas (4/5/19) Runs: 3, at Jacksonville State (4/23/19) Hits: 3, seven times Doubles: 2, at Vanderbilt (4/25/19) HR: 1, five times RBI: 4, at Mississispi State (3/24/19)												

41 • STEVEN WILLIAMS 0F

6-3 • 216 • JR • Albany, Ga. • Deerfield-Windsor

- Hit .375 (12-for-32) with two doubles, three home runs
- and 13 RBI in eight NCAA Tournament games in 2019 • Hit a walk-off, three-run home run with two outs and
- two strikes against Georgia Tech in the Atlanta Regional

CAREER STATISTICS YEAR AVG GP-GS AB R H 2B 3B HR RBI SB-A .291 65-65 244 54 71 10 . 1 12 2018 51 1-1 .247 65-64 235 40 58 2 9 36 3-3 2019 8 TOTAL .269 130-129 479 94 129 18 3 21 87 4-4 CAREER HIGHS SEASON HIGHS At Bats: 6, two times Runs: 4. three times Hits: 4, four times Doubles: 2, vs. BYU (G1 - 3/3/18) HR: 1, 21 times ---

RBI: 7, vs. Longwood (2/17/18)

4 • RANKIN WOLEY

IF

C

0F

6-0 • 210 • SR • Atlanta, Ga. • Chattahoochee Valley

 Named Preseason Second Team All-SEC at first base . Hit .314 (11-for-35) with seven runs, two doubles and nine RBI in eight NCAA Tournament games in 2019

CAREER STATISTICS												
YEAR	AVG	GP-GS	AB	R	н	2B	3B	HR	RBI	SB-A		
2017^	.267	26-8	45	8	12	4	1	0	5	0-0		
<u>2018*</u>	.460	60-60	202	58	93	27	1	11	93	1-1		
2019	.277	64-64	256	36	71	17	1	3	45	2-2		
TOTAL		150-132	503	102	176	48	3	14	143	3-3		
CAREER HIGHS SEASON HI												
At Bat	5: 7. VS	s. Arkan	sas (4	/5/1	9)							

Runs: 2. seven times	
Hits: 3. four times	
Doubles: 2, two times	
HR: 1, three times	
RBI: 3, four times	





PITCHER PROFILES

RHP

RHP

LHP

LHP

32 • TANNER BURNS

6-0 • 215 • JR • Decatur, Ala. • Decatur

- Named preseason All-SEC and a preseason All-American by Baseball America, Collegiate Baseball, D1 Baseball and Perfect Game
- Is 1-0 with a 0.90 ERA in two previous season debuts
- Joined Casey Mize (2017-18) as the only Auburn pitcher . since 2000 to strike out 100 batters in a season in 2019

CAREER STATISTICS

YEAR	ERA	W-L	G/S	IP	н	R	ER	BB	к	BAA	
2018	3.01	7-4	17/17	86.2	73	41	29	37	77	.225	
2019	2.82	4-4	16/15	79.2	65	35	25	23	101	.218	
TOTAL	2.92	11-8	33/32	166.1	138	76	54	60	178	.222	
CAREE	R HIGI	IS							SE/	ASON H	IGHS
Inning	s: 9.0,	vs. Cin	icinnat	ti (3/1/	19)						
Hits: 7,	three	times									
Runs: S	5, three	e time	s								
Earned	Runs:	4, two	times								
Strikeo	uts: 15	, vs. Ci	ncinna	ti (3/1/	(19)						
Walks:	4, thr	ee tim	es								

Pitches: 115, at South Carolina (3/29/19)

43 • RICHARD FITTS

6-23•185 • FR • Helena, Ala. • Helena

Went 0-3 with a 12.15 ERA in five starts while going 5-0 with a 3.57 ERA in 16 relief appearances in 2019

CAREER STATISTICS

YEAR 2019	ERA 5.31		G/S 21/5	IP 62.2	Н 78	R 37	ER 37	BB 17	К 47	BAA .305	
CAREE	R HIGH	IS							SE/	ASON H	IGHS
Inning	s: 6.1, v	/s. Nor	th Ala	bama	(5/14	1/19)					
Hits: 7	three	times									
Runs:	6, at N	orth Ca	arolina	(6/10	/19)						
Earned	Runs:	6, at N	lorth C	arolin	a (6/	10/1	9)				
Striked	uts: 8,	vs. No	orth Al	abama	a (5/1	14/19)				
Walks	: 3, two	times	5								
Pitches	s : 93, a	t Nortl	h Carol	ina (6	/10/1	19)					

18 · BROOKS FULLER

6-2 • 215 • SO • Auburn, Ala. • Auburn

Lowered his ERA to 3.94 in 12 relief appearances in 2019

CAREER STATISTICS												
YEAR	ERA	W-L	G/S	IP	н	R	ER	BB	К	BAA		
2019	4.50	2-2	20/8	44.0	39	30	22	35	36	.239		
CAREE	R HIG	HS							SE/	ASON H	IGHS	
Inning	s: 6.0,	at Tex	as A&	M (4/1	3/19))						
Hits: 5	, vs. Ol	e Miss	s (4/20	/19)								
Runs:	4, two	times										
Earned	Runs:	4, vs.	North	Alabaı	ma (S	5/14/	19)					
Striked	uts: 6,	vs. Ol	e Miss	(4/20	/19)							
Walks	: 4, at !	South	Caroli	1a (3/3	0/19	9)						
Pitche	s : 93, a	t Texa	is A&N	1 (4/13	/19)							

23 • PEYTON GLAVINE

5-11 • 180 • IR • Alpharetta, Ga. • Blessed Trinity

		,	- F		,		
•	Didn't a	llow a	run in	six of	his nine	e appearances	in 20 [.]

CARE	ER ST	ATIS	TICS

YEAR	ERA	W-L	G/S	IP	н	R	ER	BB	к	BAA
2018	27.00	0-0	5/0	3.0	10	9	9	2	5	.526
2019	5.62	1-0	9/0	8.0	10	5	5	8	12	.294
тота	L 11.45	1-0	14/0	11.0	20	14	14	10	17	.377
ARE	ER HIGI	IS							SE/	ASON
nning	gs: 1.2, t	wo tir	nes							
lits:	5, vs. No	orthea	stern (3/10/1	8)					
luns:	6, vs. N	lorthe	astern	(3/10)	(18)					
arne	d Runs:	6, vs.	Northe	aster	1 (3/ [.]	10/18	3)			
Strike	outs: 3,	vs. Lo	ngwoo	d (2/1	7/18))				
Walk	s: 2. two	o time	s							
				State	<i>i</i>					

20 • CODY GREENHILL

6-4 • 216 • JR • Russellville, Ala. • Russellville

RHP

LHP

- · Ranks sixth in program history with 17 career saves
- . Named preseason All-SEC and a preseason All-American by NCBWA
- Also made the NCBWA Stopper of the Year Award watch list for the second straight season

	ERA	W-L	G/S	IP	н	R	ER	BB	К	BAA
018	2.30	6-3	21/0	58.2	53	17	15	19	55	.242
019	3.45	2-3	28/0	57.1	53	27	22	18	44	.243
OTAL	2.87	8-6	49/0	116.0	106	44	37	37	99	.243
AREE	R HIG	HS							SE/	ASON
ning	s: 5.1, a	at LSU	(5/18	/19)						
lits: 7	, at Mis	ssissip	pi Sta	te (3/2	24/19)				
luns:	5, at M	ississi	ippi St	ate (3/	/24/1	9)				
	Runs						4/19)			
arneo						• •				
	outs: 5	, three	e times							
Strike	outs: 5 : 3. thr			,						

8 · BAILEY HORN

6-2 • 212 • R-JR • West, Texas • McLennan

• Led qualifying pitchers with a 2.70 ERA in three starts and four appearances in the postseason in 2019

CARE	ER ST	ATIS	TICS								
YEAR	ERA	W-L	G/S	IP	н	R	ER	BB	К	BAA	
<u>2017*</u>	3.86	7-0	15/	77.0	68	44	33	34	77		
2019	5.97	4-2	18/5	37.2	34	28	25	20	31	.238	
TOTAL	4.55	11-2	33/5	114.2	102	72	58	54	108	.238	
CAREE	R HIG	HS							SE/	ASON H	IIGHS
Inning	s: 6.0,	at Geo	rgia T	ech (6,	/2/19	9)					
Hits: 5	, at UC	F (2/2	4/19)								
Runs:	4, four	times									
Earneo	l Runs	: 4, tw	o time	s							
Strike	outs: 6	, vs. T	ennes	see (5/	21/1	9)					
Walks	: 6, at I	North	Carolir	1a (6/9	1/19)						
Pitche	s : 88, a	at Geo	rgia Te	ch (6/	2/19)					

44 · JACK OWEN LHP

- 6-2 174 JR Aliso Viejo, Calif. JSerra Catholic
- Didn't allow an earned run in 26.1 consecutive innings
- to start the 2019 season Was selected by the St. Louis Cardinals in the 21st
- round of the 2019 MLB Draft

CAREER STATISTICS

Pitches: 78, vs. Arkansas (4/5/19)

YEAR	ERA	W-L	G/S	IP	н	R	ER	BB	К	BAA			
2018	5.97	2-2	14/7	34.2	43	24	23	16	35	.312			
2019	2.75	4-2	14/10	68.2	64	22	21	14	59	.247			
TOTAL	3.83	6-4	28/17	103.1	107	46	44	30	94	.270			
CAREER HIGHS SEASON HIGHS													
Innings: 9.0, vs. UTSA (3/9/19)													
Hits: 9	, at Ge	orgia 1	Tech (3	/20/1	B)								
Runs:	6, two	times											
Earned	l Runs	:6, tw	o time	S									
Striked	outs: 10	, vs. Ci	ncinna	ti (3/2,	/19)								
Walks	: 3, thr	ee tim	es										
Pitche	s : 102,	vs. LS	U (5/2	3/19)									

29 • CARSON SKIPPER LHP

6-3 • 210 • SO • Trussville, Ala. • Hewitt-Trussville Lowered his ERA to 4.50 in games played at Plainsman Park in 2019 CAREER STATISTICS
 YEAR
 ERA
 W-L
 G/S
 IP
 H
 R
 ER

 2019
 7.46
 3-3
 17/8
 35.0
 45
 33
 29
 R ER BB к BAA 23 38 .306 CAREER HIGHS SEASON HIGHS Innings: 4.2, vs. UTSA (3/9/19) Hits: 5, four times Runs: 5, two times ---Earned Runs: 5, vs. Arkansas (4/5/19) ---Strikeouts: 8, vs. Alabama A&M (2/19/19) ---Walks: 4, at Georgia Tech (4/16/19) --

22 • GARRETT WADE

6-2 • 205 • SO • Hartselle, Ala. • Hartselle Turned in a 2.89 ERA in eight relief appearances in 2019.

	unneu				e.s.			PPcc		CD 2.			
CAREER STATISTICS													
YEAR	ERA	W-L	G/S	IP	н	R	ER	BB	К	BAA			
2019	4.50	2-2	20/8	44.0	39	30	22	35	36	.239			
CAREER HIGHS SEASON HIGH													
Innings: 5.0, two times													
Hits: 6	, vs. Ja	ckson	/ille St	ate (4/	/9/19)							
Runs:	5, vs. Ja	acksor	ville S	tate (4	1/9/1	9)							
Earned	Runs:	5, vs.	Jackso	nville S	State	e (4/9	9/19)						
Striked	outs: 8,	two t	imes										
Walks	: 5, vs.	Alaba	ma (3/	26/19))								
Pitche	s : 91, at	t Sout	h Alab	ama (3	3/12/	19)							

37 • RYAN WATSON RHP

6-5 • 215 • JR • Auburn, Ala. • Auburn

- Turned in a 3.52 ERA in four relief appearances during the postseason in 2019
- Pitched 2.2 scoreless inning in the Chapel Hill Super Regional and 1.2 scoreless innings vs. Louisville in Omaha

CAREER STATISTICS

YEAR	ERA	W-L	G/S	IP	н	R	ER	BB	К	BAA			
2017	5.17	1-1	22/2	31.1	39	21	18	11	22	.298			
2018	4.76	0-0	7/2	11.1	13	6	6	5	9	.310			
2019	4.87	1-1	24/1	40.2	44	24	22	18	41	.284			
TOTAL	4.97	2-2	53/5	83.1	96	51	46	34	72	.293			
TOTAL 4.97 2-2 53/5 83.1 96 51 46 34 72 .293 CAREER HIGHS SEASON HIGHS													
Innings: 3.1, four times													
Hits: 5,	two t	imes											
Runs: S	5, at M	ississi	ippi Sta	ate (3/	23/1	9)							
Earned	Runs	: 5, at	MIssis	sippi S	itate	(3/2	3/19)						
Striked	uts: 5	, two t	imes										
Walks: 3, two times													
Pitches	: 60, v	s. Mer	nphis (3/14/1	8)								



PITCHING CAREERS

TANNER BURNS' CAREER APPEARANCES

5/4

5/11

5/14

5/17

*ALABAMA (L, 6-7)

at #20 LSU (L, 1-5)

5/22 vs. #2 Vanderbilt (L, 1-11)

5/18 at #20 LSU (W, 5-4)

5/23 vs. #17 LSU (L, 3-4)

#7 GEORGIA (L, 8-10)

*NORTH ALABAMA (W, 8-7)

- 3.0 3 2 2 2 3 0 3.35

З 4.04

4.15

3.29

> 4.12 З

- 0.2 0 0 0

- 1.1 3 4 4

1 1

- - 0.1 0 0 0 0 0

- 0.1 2 2 2 0 1 0 4.50 - 0.0 0 0 0 0 0 0 4.50

- 1.0

-

-

-

-

	I ANNER BURN	IS' LA	RE	ER A	PPI	:AR	AN	LES				
*-Sta												
	FRESHMAN YEAR		~~			-						
Date	Opp (Res.)	DEC						BBS			ERA	NP
2/18	*LONGWOOD (W, 3-0)	W	-	5.0	4	0	0	0	6	0	0.00	64
2/24	*BRYANT (W, 3-1)	-		7.0	2	1	1	2	8	0	0.75	96 70
3/3	*BYU (W, 9-5)	W	-	5.0	4	1	1	2	4	1	1.06	79
3/10	*NORTHEASTERN (L, 2-1)	L	-	4.1	5	2	2	4	5	0	1.69	84
3/18	*#6 TEXAS A&M (L, 5-1)	L	-	5.0	5	3	2	3	4	1	2.05	84
3/25	*at #8 Kentucky (L, 13-3)	L	-	2.0	4	4	3	3	2	1	2.86	50
4/1	*#24 MISSOURI (L, 5-0)	L	-	5.0	1	4	0	3	6	1	2.43	94
4/8	*at #5 Arkansas (L, 5-4)	-		6.0	4	2	1	2	7	0	2.29	94
4/15	*MISSISSIPPI STATE (W, 7-5)	-	-	4.2	5	3	3	1	4	1	2.66	71
4/21	*at Alabama (W, 5-0)	W		7.0	4	0	0	1	7	0	2.29	99
4/27	*at #1 Florida (W, 11-5)	-		4.0	3	3	3	2	6	2	2.62	85
5/5	*#17 VANDERBILT (W, 11-5)	W	-	5.0	5	4	4	2	5	1	3.00	79
5/12	*at #5 Ole Miss (L, 10-3)	-	-	1.2	3	3	3	3	1	0	3.36	40
5/17	*LSU (W, 11-4)	W		6.0	6	4	2	2	4	1	3.33	97
5/23	*vs. #4 Ole Miss (W, 9-3)	W		7.0	6	3	1	2	3	0	3.13	105
6/1	*vs. Northeastern (W, 13-4)	W		6.0	7	3	2	1	2	1	3.12	96
6/10	*vs. #1 Florida (W, 3-2)	-	Х	6.0	5	1	1	4	3	0	3.01	97
2010												
	SOPHOMORE YEAR					_						
Date	Opp (Res.)	DEC	-					BBS			ERA	NP
2/16	*GEORGIA SOUTHERN (L, 5-7)	-	-	5.0	3	1	1	1	7	0	1.80	74
2/22	*at UCF (W, 4-1)	W		5.2	2	1	1	2	7	0	1.69	96
3/1	*CINCINNATI (W, 5-0)			9.0	2	0	0		15	0	0.92	104
3/8	*UTSA (W, 6-0)	VV		7.0	4	0	0		10	0	0.68	99
3/15	*#21 TENNESSEE (W, 2-0)	, -		6.2	4	0	0	1	9	0	0.54	111
3/22	*at #4 Mississippi State (W, 6-5		-	5.0	5	5	4	3	4	0	1.41	100
3/29	*at South Carolina (W, 4-2)	W		6.2	4	2	1	2	7	1	1.40	115
4/5	*#9 ARKANSAS (W, 6-3)	-		6.0	7	3	3		10	1	1.76	106
4/12	*at #12 Texas A&M (L, 0-4)	L		6.0	5	3	3	1	7	0	2.05	95
4/19	*#17 OLE MISS (L, 3-5)	L	-	5.0	7	3	3	3	7	1	2.32	99
4/25	*at #4 Vanderbilt (L, 6-12)	L	-	2.1	4	5	3	4	4	1	2.66	56
5/11	*#7 GEORGIA (W, 4-3)	-	-	5.2	6	3	3	0	4	2	2.83	97
5/18	*at #20 LSU (W, 5-4)	-	-	4.0	4	1	1	0	4	0	2.80	57
6/1	*at #3 Georgia Tech (W, 6-5)	-	-	3.0	5	5	1	0	2	0	2.81	58
6/10	*at #14 North Carolina (W, 14-7)	-	-	2.0	0	0	0	1	3	0	2.73	26
6/16	vs. #6 Mississippi State (L, 4-5)	L	-	0.2	3	3	1	2	1	0	2.82	21
*_\$+5	RICHARD FITT	'S CA	REI	R A	PPE	AR	ANG	ES				
*-Sta 2019 -	rter	'S CA	REI	ER A	PPE	AR	AN	<u>ES</u>				
<u> 2019 -</u>	rter FRESHMAN YEAR								50	н	FDΔ	ND
<u>2019 -</u> Date	rter FRESHMAN YEAR Opp (Res.)	DEC	QS	i IP	H	R	ER	BB				<u>NP</u>
<u>2019 -</u> Date 2/17	rter FRESHMAN YEAR Opp (Res.) GEORGIA SOUTHERN (W, 4-3)		Q9 -	<u>i IP</u> 2.1	<u>Н</u>	R 1	<u>ER</u> 1	<u>BB</u>	0		3.86	47
<u>2019 -</u> Date 2/17 2/24	rter <u>FRESHMAN YEAR</u> <u>Opp (Res.)</u> GEORGIA SOUTHERN (W, 4-3) at UCF (W, 13-9)	DEC - -	Q9 - -	<u>i IP</u> 2.1 2.0	H 2 2	R 1 1	ER 1 1	<u>BB</u> 1 0	0 2	I C) 3.86 I 4.15	47 27
<u>2019 -</u> Date 2/17 2/24 3/5	rter FRESHMAN YEAR Opp (Res.) GEORGIA SOUTHERN (W, 4-3) at UCF (W, 13-9) UT MARTIN (W, 15-9)	DEC - - W	Q9 - -	i IP 2.1 2.0 2.0	H 2 2 2	R 1 1	<u>ER</u> 1 1	BB 1 0 0	0 2 1) C ! 1 C	3.86 4.15 4.26	47 27 26
2019 - Date 2/17 2/24 3/5 3/9	rter FRESHMAN YEAR Opp (Res.) GEORGIA SOUTHERN (W, 4-3) at UCF (W, 13-9) UT MARTIN (W, 15-9) UTSA (W, 8-3)	DEC - - W -	Q9 - -	E IP 2.1 2.0 2.0 0.1	H 2 2 2 2	R 1 1 1	ER 1 1 1	BB 1 0 0	0 2 1 1) C 1 1 C	 3.86 4.15 4.26 5.40 	47 27 26 9
2019 - Date 2/17 2/24 3/5 3/9 3/17	rter <u>FRESHMAN YEAR</u> <u>Opp (Res.)</u> GEORGIA SOUTHERN (W, 4-3) at UCF (W, 13-9) UT MARTIN (W, 15-9) UTSA (W, 8-3) #21 TENNESSEE (W, 5-3)	DEC - - W	- - - - -	E IP 2.1 2.0 2.0 0.1 0.1	H 2 2 2 2 1	R 1 1 1 1 0	ER 1 1 1 1 0	BB 1 0 0 0	0 2 1 1 0		3.86 4.15 4.26 5.40 5.14	47 27 26 9 7
2019 - Date 2/17 2/24 3/5 3/9 3/17 3/19	rter FRESHMAN YEAR Opp (Res.) GEORGIA SOUTHERN (W, 4-3) at UCF (W, 13-9) UT MARTIN (W, 15-9) UTSA (W, 8-3) #21 TENNESSEE (W, 5-3) at UAB (W, 13-5)	DEC - - W - - -	- - - - -	E IP 2.1 2.0 2.0 0.1 0.1 1.1	H 2 2 2 2 1 2	R 1 1 1 0 0	ER 1 1 1 0 0	BB 1 0 0 0 2	0 2 1 1 0 2) C 1 1 1 C 1 C 1 C 1 C 2 C	3.86 4.15 4.26 5.40 5.14 4.32	47 27 26 9 7 31
2019 - Date 2/17 2/24 3/5 3/9 3/17 3/19 3/23	rter FRESHMAN YEAR Opp (Res.) GEORGIA SOUTHERN (W, 4-3) at UCF (W, 13-9) UT MARTIN (W, 15-9) UTSA (W, 8-3) #21 TENNESSEE (W, 5-3) at UAB (W, 13-5) at #4 Mississippi State (L, 2-15)	DEC - - W - -	- - - - -	E IP 2.1 2.0 2.0 0.1 0.1 1.1 1.0	H 2 2 2 2 1 2 4	R 1 1 1 0 0 3	ER 1 1 1 0 0 3	BB 1 0 0 0 2 0	0 2 1 1 2 2 1) C 2 1 1 C 1 C 1 C 2 C 1 1	3.86 4.15 4.26 5.40 5.14 4.32 6.75	47 27 26 9 7 31 22
2019 - Date 2/17 2/24 3/5 3/9 3/17 3/19 3/23 3/26	rter FRESHMAN YEAR Opp (Res.) GEORGIA SOUTHERN (W, 4-3) at UCF (W, 13-9) UT MARTIN (W, 15-9) UTSA (W, 8-3) #21 TENNESSEE (W, 5-3) at UAB (W, 13-5) at #4 Mississippi State (L, 2-15) vs. Alabama (L, 3-6)	DEC - - W - - - - - - -	20 - - - - - -	i IP 2.1 2.0 2.0 0.1 0.1 1.1 1.0 3.2	H 2 2 2 1 2 4 3	R 1 1 1 0 0 3 0	ER 1 1 1 0 0 3 0	BB 1 0 0 0 2 0 1	0 2 1 1 2 2 1 1) C 2 1 1 C 1 C 1 C 2 C 1 1 1 C	3.86 4.15 4.26 5.40 5.14 4.32 6.75 4.85	47 27 26 9 7 31 22 65
2019 - Date 2/17 2/24 3/5 3/9 3/17 3/19 3/23 3/26 3/31	rter FRESHMAN YEAR Opp (Res.) GEORGIA SOUTHERN (W, 4-3) at UCF (W, 13-9) UT MARTIN (W, 15-9) UTSA (W, 8-3) #21 TENNESSEE (W, 5-3) at UAB (W, 13-5) at #4 Mississippi State (L, 2-15) vs. Alabama (L, 3-6) at South Carolina (W, 7-5)	DEC - - - - - - - - - - - - - - - - - -	- - - - -	i IP 2.1 2.0 0.1 0.1 1.1 1.0 3.2 5.0	H 2 2 2 2 1 2 4 3 3	R 1 1 1 0 0 3 0 0	ER 1 1 1 0 0 3 0 0	BB 1 0 0 0 2 0 1 2	0 2 1 1 2 1 1 2 2		3.86 4.15 4.26 5.40 5.14 4.32 6.75 4.85 3.50	47 27 26 9 7 31 22 65 64
2019 - Date 2/17 2/24 3/5 3/9 3/17 3/19 3/23 3/26 3/31 4/6	rter FRESHMAN YEAR Opp (Res.) GEORGIA SOUTHERN (W, 4-3) at UCF (W, 13-9) UT MARTIN (W, 15-9) UTSA (W, 8-3) #21 TENNESSEE (W, 5-3) at UAB (W, 13-5) at #4 Mississippi State (L, 2-15) vs. Alabama (L, 3-6) at South Carolina (W, 7-5) *#9 ARKANSAS (L, 0-8)	DEC - W - - - - - W L	20 - - - - - - - - - -	E IP 2.1 2.0 2.0 0.1 0.1 1.1 1.0 3.2 5.0 4.1	H 2 2 2 1 2 4 3 3 5	R 1 1 1 0 3 0 5	ER 1 1 1 0 3 0 5	BB 1 0 0 0 2 0 1 1 2 3	0 2 1 1 2 1 1 2 2 2	1 0 1 0 1 0 1 0 1 0 1 0 1 1 1 0 1 0 1 1 1 0 1 0	3.86 4.15 4.26 5.40 5.14 4.32 6.75 4.85 3.50 4.84	47 27 26 9 7 31 22 65 64 74
2019 - Date 2/17 2/24 3/5 3/9 3/17 3/19 3/23 3/26 3/31 4/6 4/14	rter FRESHMAN YEAR Opp (Res.) GEORGIA SOUTHERN (W, 4-3) at UCF (W, 13-9) UT MARTIN (W, 15-9) UTSA (W, 8-3) #21 TENNESSEE (W, 5-3) at UAB (W, 13-5) at UAB (W, 13-5) at H4 Mississippi State (L, 2-15) vs. Alabama (L, 3-6) at South Carolina (W, 7-5) *#9 ARKANSAS (L, 0-8) *at #12 Texas A&M (L, 1-4)	DEC - W - - - - W L L	20 - - - - - - - - - -	i IP 2.1 2.0 2.0 0.1 1.1 1.0 3.2 5.0 4.1 3.0	H 2 2 2 2 1 2 4 3 3 5 5	R 1 1 1 0 0 3 0 5 3	ER 1 1 1 0 0 3 0 5 3	BB 1 0 0 0 2 0 1 2 3 0	0 2 1 1 2 2 1 1 2 2 2 2		3.86 4.15 5.40 5.14 4.32 6.75 4.85 3.50 4.84 5.33	47 27 26 9 7 31 22 65 64 74 56
2019 - Date 2/17 2/24 3/5 3/9 3/17 3/19 3/23 3/26 3/31 4/6 4/14 4/18	rter FRESHMAN YEAR Opp (Res.) GEORGIA SOUTHERN (W, 4-3) at UCF (W, 13-9) UT MARTIN (W, 15-9) UTSA (W, 8-3) #21 TENNESSEE (W, 5-3) at UAB (W, 13-5) at UAB (W, 13-5) at UAB (W, 13-5) at UAB (W, 13-6) at South Carolina (W, 7-5) *#9 ARKANSAS (L, 0-8) *at #12 Texas A&M (L, 1-4) #17 OLE MISS (W, 7-4)	DEC - - - - - - - W L L W W	200 - - - - - - - - - - - - - -	i IP 2.0 2.0 0.1 1.0 3.2 5.0 4.1 3.0 4.1	H 2 2 2 2 1 2 4 3 3 5 5 4	R 1 1 1 0 3 0 5 3 0	ER 1 1 1 0 3 0 5 3 0 5 3 0	BB 1 0 0 0 2 0 1 2 3 0 0 0	0 2 1 1 2 2 1 1 1 2 2 2 2 2 4		3.86 4.15 4.26 5.40 5.14 4.32 4.32 4.32 4.32 4.32 4.32 4.32 4.32 4.32 4.85 3.50 4.84 5.33 4.55	47 27 26 9 7 31 22 65 64 74 56 57
2019 - Date 2/17 2/24 3/5 3/9 3/17 3/19 3/23 3/26 3/31 4/6 4/14 4/18 4/26	rter FRESHMAN YEAR Opp (Res.) GEORGIA SOUTHERN (W, 4-3) at UCF (W, 13-9) UT MARTIN (W, 15-9) UTSA (W, 8-3) #21 TENNESSEE (W, 5-3) at UAB (W, 13-5) at UAB (W, 13-5) at UAB (W, 13-5) at WA Mississippi State (L, 2-15) vs. Alabama (L, 3-6) at South Carolina (W, 7-5) *#9 ARKANSAS (L, 0-8) *at #12 Texas AGM (L, 1-4) #17 OLE MISS (W, 7-4) *at #4 Vanderbilt (L, 2-5)	DEC - W - - - - W L L W L U W L	0 - - - - - - - - - - - - - - - -	 IP 2.1 2.0 0.1 0.1 1.0 3.2 5.0 4.1 3.0 4.1 2.1 	H 2 2 2 2 1 2 4 3 3 5 5 4 6	R 1 1 1 0 3 0 5 3 0 4	ER 1 1 1 0 3 0 5 3 0 4	BB 1 0 0 0 2 0 0 1 2 3 0 0 1	0 2 1 1 2 2 2 2 2 4 3		3.86 4.15 4.26 5.40 5.14 4.32 6.75 4.85 3.50 4.84 5.33 4.55 5.34	47 27 26 9 7 31 22 65 64 74 56 57 77
2019 - Date 2/17 2/24 3/5 3/17 3/19 3/23 3/26 3/31 4/6 4/14 4/18 4/26 5/5	rter FRESHMAN YEAR Opp (Res.) GEORGIA SOUTHERN (W, 4-3) at UCF (W, 13-9) UT MARTIN (W, 15-9) UTSA (W, 8-3) #21 TENNESSEE (W, 5-3) at UAB (W, 13-5) at #44 Mississippi State (L, 2-15) vs. Alabama (L, 3-6) at South Carolina (W, 7-5) *#9 ARKANSAS (L, 0-8) *at #12 Texas AGM (L, 1-4) #17 OLE MISS (W, 7-4) *at #4 Vanderbilt (L, 2-5) *ALABAMA (W, 17-7)	DEC - W - - - - W L L W L L	- - - - - - - - - - - - - - - - - - -	 IP 2.1 2.0 0.1 0.1 1.0 3.2 5.0 4.1 3.0 4.1 3.1 3.2 	H 2 2 2 2 2 1 2 4 3 3 5 5 5 4 6 7	R 1 1 1 0 3 0 5 3 0 4 3	ER 1 1 1 0 0 3 0 5 3 0 4 3	BB 1 0 0 0 2 0 1 2 3 3 0 0 1 0	0 2 1 1 2 2 1 1 1 2 2 2 2 2 2 3 3	I C I C I C I C I C I C I C I C I C I C I C I C I C I C I C I C I C	3.86 4.15 4.26 5.40 5.14 4.32 4.32 4.32 4.85 4.85 4.84 5.33 4.55 5.34 5.33 5.34 5.33	47 27 26 9 7 31 22 65 64 74 56 57 77 64
2019 - Date 2/17 2/24 3/5 3/17 3/19 3/23 3/26 3/31 4/6 4/14 4/18 4/26 5/5 5/11	rter FRESHMAN YEAR Opp (Res.) GEORGIA SOUTHERN (W, 4-3) at UCF (W, 13-9) UT MARTIN (W, 15-9) UTSA (W, 8-3) #21 TENNESSEE (W, 5-3) at UAB (W, 13-5) at #4 Mississippi State (L, 2-15) vs. Alabama (L, 3-6) at South Carolina (W, 7-5) *#9 ARKANSAS (L, 0-8) *at #12 Texas A&M (L, 1-4) #17 OLE MISS (W, 7-4) *at #4 Vanderbilt (L, 2-5) *ALABAMA (W, 17-7) *#7 GEORGIA (L, 8-10)	DEC - W - - - - W L L W L L W L	20 - - - - - - - - - - - - - - - - - - -	 IP 2.1 2.0 2.0 0.1 1.1 1.0 3.2 5.0 4.1 3.2 2.1 3.2 0.0 	H 2 2 2 2 2 1 2 4 3 3 5 5 4 6 7 3	R 1 1 1 0 3 0 0 5 3 0 4 3 3	ER 1 1 1 0 3 0 5 3 0 5 3 0 4 3 3	BB 1 0 0 0 2 0 1 2 3 0 0 1 0 0 0	0 2 1 1 2 2 2 2 2 4 3 3 3 0	1 C 1 C 1 C 1 C 2 C 1 C 2 C 1 C 2 C 1 C 2 C 4 C 4 C 4 C 4 C 4 C 4 C	3.86 4.15 4.26 5.40 5.14 4.32 6.75 4.85 4.84 5.33 4.55 5.34 5.33 5.34 5.55 6.75	47 27 26 9 7 31 22 65 64 74 56 57 77 64 13
2019 - Date 2/17 2/24 3/5 3/9 3/17 3/23 3/26 3/31 4/6 4/14 4/18 4/26 5/5 5/11 5/14	rter <u>FRESHMAN YEAR</u> <u>Opp (Res.)</u> GEORGIA SOUTHERN (W, 4-3) at UCF (W, 13-9) UT MARTIN (W, 15-9) UTSA (W, 8-3) #21 TENNESSEE (W, 5-3) at UAB (W, 13-5) at #4 Mississippi State (L, 2-15) vs. Alabama (L, 3-6) at South Carolina (W, 7-5) *#9 ARKANSAS (L, 0-8) *at #12 Texas A&M (L, 1-4) #17 OLE MISS (W, 7-4) *at #4 Vanderbilt (L, 2-5) *ALABAMA (W, 17-7) *#7 GEORGIA (L, 8-10) NORTH ALABAMA (W, 8-7)	DEC - - - - - - - - - - - - - - - - - - -	20 - - - - - - - - - - - - - - - - - - -	 IP 2.1 2.0 0.1 0.1 1.1 1.0 3.2 5.0 4.1 3.0 4.1 3.2 0.0 6.1 	H 2 2 2 2 1 2 4 3 3 5 5 4 6 7 3 4	R 1 1 1 0 3 0 5 3 0 4 3 3 1	ER 1 1 1 0 0 3 0 0 5 3 0 0 4 3 3 1	BB 1 0 0 0 2 0 1 2 3 0 0 1 0 0 1 0 0 2	0 2 1 1 2 2 2 2 2 2 2 4 3 3 0 8	1 C 1 C 1 C 1 C 2 C 1 C 2 C 1 C 2 C 1 C 2 C 1 C 1 C 1 C 1 C 1 C	3.86 4.15 4.26 5.40 5.41 4.25 4.35 4.35 4.35 4.35 4.35 4.85 4.84 5.33 4.55 5.55 6.31 5.55	47 27 26 9 7 31 22 65 64 74 56 57 77 64 13 82
2019 - Date 2/17 2/24 3/5 3/9 3/17 3/19 3/23 3/26 3/31 4/6 4/14 4/18 4/26 5/5 5/11 5/14 5/22	rter FRESHMAN YEAR Opp (Res.) GEORGIA SOUTHERN (W, 4-3) at UCF (W, 13-9) UT MARTIN (W, 15-9) UTSA (W, 8-3) #21 TENNESSEE (W, 5-3) at UAB (W, 13-5) at UAB (W, 13-5) at UAB (W, 13-5) at UAB (W, 13-5) at WA Mississippi State (L, 2-15) vs. Alabama (L, 3-6) at South Carolina (W, 7-5) *#9 ARKANSAS (L, 0-8) *at #12 Texas A&M (L, 1-4) #17 OLE MISS (W, 7-4) *at #4 Vanderbilt (L, 2-5) *ALABAMA (W, 17-7) *#7 GEORGIA (L, 8-10) NORTH ALABAMA (W, 8-7) vs. #2 Vanderbilt (L, 1-11)	DEC - - - - - - - - - - - - - - -	20 - - - - - - - - - - - - - - - - - - -	 IP 2.1 2.0 0.1 0.1 1.1 1.0 3.2 5.0 4.1 3.0 4.1 3.2 0.0 6.1 4.0 	H 2 2 2 2 2 1 2 4 3 5 5 4 6 7 3 4 7	R 1 1 1 1 0 0 3 0 0 5 3 0 4 3 3 1 3	ER 1 1 1 0 3 0 5 3 0 4 3 1 3 1 3	BB 1 0 0 0 2 0 1 2 3 0 0 1 0 0 2 1	0 2 1 1 2 2 2 1 1 1 1 2 2 2 2 2 4 3 3 3 3 3 3 5 5	I C I C I C I C I C I C I C I C I C I C I C I C I C I C I C I C I C I C	3.86 4.15 4.26 5.40 5.14 4.26 4.32 4.32 6.75 4.85 3.50 4.85 5.33 4.55 5.34 5.35 6.75 5.34 5.55 6.31 5.57 5.67	47 27 26 9 7 31 22 65 64 74 56 57 77 64 13 82 75
2019 - Date 2/17 2/24 3/5 3/9 3/17 3/19 3/23 3/26 3/31 4/6 4/14 4/18 4/26 5/5 5/11 5/14 5/14 5/22 6/1	rter FRESHMAN YEAR Opp (Res.) GEORGIA SOUTHERN (W, 4-3) at UCF (W, 13-9) UT MARTIN (W, 15-9) UTSA (W, 8-3) #21 TENNESSEE (W, 5-3) at UAB (W, 13-5) at UAB (W, 13-5) at #4 Mississippi State (L, 2-15) vs. Alabama (L, 3-6) at South Carolina (W, 7-5) *#9 ARKANSAS (L, 0-8) *at #12 Texas AGM (L, 1-4) #17 OLE MISS (W, 7-4) *at #4 Vanderbilt (L, 2-5) *ALABAMA (W, 17-7) *#7 GEORGIA (L, 8-10) NORTH ALABAMA (W, 8-7) vs. #2 Vanderbilt (L, 1-11) at #3 Georgia Tech (W, 6-5)	DEC - - - - - - - - - - - - - - - - - - -	20 - - - - - - - - - - - - - - - - - - -	 IP 2.1 2.0 2.0 0.1 1.1 1.0 3.2 5.0 4.1 3.2 0.0 6.1 4.0 6.0 	H 2 2 2 2 2 2 2 1 2 2 2 2 2 2 2 2 2 3 5 5 4 6 5 4 6 7 3 4 7 4	R 1 1 1 1 0 0 3 0 0 5 3 0 4 3 3 1 3 0	ER 1 1 1 0 0 3 0 5 3 0 4 3 0 4 3 1 3 0	BB 1 0 0 0 2 0 1 2 3 0 0 1 0 0 1 0 0 2 1 1 0	0 2 1 1 2 2 1 1 1 2 2 2 2 2 4 3 3 3 0 0 8 8 5 4	1 1 1 1 1 1 1 1 1 1 1 1 1 1 1 1 1 1 1 1 1 1 1 1 1 1 1 1 1 1 1 1 1 1	3.86 4.15 4.26 5.40 5.44 4.32 6.75 4.85 4.85 4.85 4.85 4.85 5.34 5.34 5.55 6.31 5.67 5.67 5.02	47 27 26 9 7 31 22 65 64 74 56 57 77 64 13 82 75 84
2019 - Date 2/17 2/24 3/5 3/9 3/17 3/19 3/23 3/26 3/31 4/6 4/14 4/18 4/26 5/5 5/11 5/11 5/22 6/1 6/10	rter FRESHMAN YEAR Opp (Res.) GEORGIA SOUTHERN (W, 4-3) at UCF (W, 13-9) UT MARTIN (W, 15-9) UTSA (W, 8-3) #21 TENNESSEE (W, 5-3) at UAB (W, 13-5) at #44 Mississippi State (L, 2-15) vs. Alabama (L, 3-6) at South Carolina (W, 7-5) *#9 ARKANSAS (L, 0-8) *at #12 Texas AGM (L, 1-4) #17 OLE MISS (W, 7-4) *at #4 Vanderbilt (L, 2-5) *ALABAMA (W, 17-7) *#7 GEORGIA (L, 8-10) NORTH ALABAMA (W, 8-7) vs. #2 Vanderbilt (L, 1-11) at #3 Georgia Tech (W, 6-5) at #14 North Carolina (W, 14-7)	DEC - - - - - - - - - - - - - - - - - - -	- - - - - - - - - - - - - - - - - - -	 IP 2.1 2.0 2.0 0.1 0.1 1.0 3.2 5.0 4.1 3.2 0.0 6.1 4.0 5.1 	H 2 2 2 2 2 1 2 4 3 5 5 4 6 7 3 4 7 4 7 7	R 1 1 1 1 1 0 0 3 0 0 5 3 0 4 3 3 1 3 0 6	ER 1 1 1 0 3 0 3 0 5 3 0 4 3 3 1 3 0 6	BB 1 0 0 0 2 0 1 2 3 0 0 1 0 0 2 1 1 0 3 3	0 2 1 1 1 2 2 2 2 2 2 2 2 2 2 2 2 2 2 2	1 C 1 C 1 C 1 C 1 C 1 C 1 C 1 C 1 C 1 C 1 C 1 C 1 C 1 T 1	3.86 4.15 4.26 5.40 5.40 5.14 4.32 6.75 4.85 5.9 4.85 5.30 5.31 5.34 5.55 6.31 5.57 5.77 5.72 5.42	47 27 26 9 7 31 22 65 64 74 56 57 77 64 13 82 75 84 93
2019 - Date 2/17 2/24 3/5 3/17 3/19 3/23 3/23 3/26 3/31 4/6 4/14 4/18 4/26 5/5 5/11 5/14 5/22 6/1 6/10 6/16	rter FRESHMAN YEAR Opp (Res.) GEORGIA SOUTHERN (W, 4-3) at UCF (W, 13-9) UT MARTIN (W, 15-9) UTSA (W, 8-3) #21 TENNESSEE (W, 5-3) at UAB (W, 13-5) at #4 Mississippi State (L, 2-15) vs. Alabama (L, 3-6) at South Carolina (W, 7-5) *#9 ARKANSAS (L, 0-8) *at #12 Texas A5M (L, 1-4) #17 OLE MISS (W, 7-4) *at #4 Vanderbilt (L, 2-5) *ALABAMA (W, 17-7) *#7 GEORGIA (L, 8-10) NORTH ALABAMA (W, 8-7) vs. #2 Vanderbilt (L, 1-1) at #3 Georgia Tech (W, 6-5) at #14 North Carolina (W, 14-7) vs. #6 Mississippi State (L, 4-5)	DEC - - - - - - - - - - - - - - - - - - -	20 - - - - - - - - - - - - - - - - - - -	 IP 2.1 2.0 2.0 0.1 1.1 1.0 3.2 5.0 4.1 3.2 0.0 6.1 4.0 5.1 2.0 	H 2 2 2 2 2 2 2 4 3 5 5 4 6 7 3 4 7 4 7 7 1	R 1 1 1 1 0 0 3 0 0 5 3 0 4 3 3 1 3 0 6 1	ER 1 1 1 0 3 0 5 3 0 4 3 1 3 0 6 1	BB 1 0 0 0 2 0 1 2 3 0 0 1 0 0 2 1 0 0 3 0 0 0 2 1 0 0 0 0 0 0 0 0 0 0 0 0 0 0 0	0 2 1 1 1 2 2 2 2 2 2 2 2 2 2 2 3 3 3 3 2 5 5 4 4 4 0 0 2 2 2 2 2 2 2 2 2 2 2 2 2 2 2) C) 1) 1 1	3.86 4.15 4.26 5.40 5.14 6.75 4.82 6.75 4.84 5.34 5.34 5.34 5.55 6.31 5.57 5.57 5.57 5.57 5.57 5.49 5.57 5.49 5.49 5.49	47 27 26 9 7 31 22 65 64 74 56 57 77 64 13 82 75 84 93 20
2019 - Date 2/17 2/24 3/5 3/9 3/17 3/19 3/23 3/26 3/31 4/6 4/14 4/18 4/26 5/5 5/11 5/11 5/22 6/1 6/10	rter FRESHMAN YEAR Opp (Res.) GEORGIA SOUTHERN (W, 4-3) at UCF (W, 13-9) UT MARTIN (W, 15-9) UTSA (W, 8-3) #21 TENNESSEE (W, 5-3) at UAB (W, 13-5) at #44 Mississippi State (L, 2-15) vs. Alabama (L, 3-6) at South Carolina (W, 7-5) *#9 ARKANSAS (L, 0-8) *at #12 Texas AGM (L, 1-4) #17 OLE MISS (W, 7-4) *at #4 Vanderbilt (L, 2-5) *ALABAMA (W, 17-7) *#7 GEORGIA (L, 8-10) NORTH ALABAMA (W, 8-7) vs. #2 Vanderbilt (L, 1-11) at #3 Georgia Tech (W, 6-5) at #14 North Carolina (W, 14-7)	DEC - - - - - - - - - - - - - - - - - - -	- - - - - - - - - - - - - - - - - - -	 IP 2.1 2.0 2.0 0.1 0.1 1.0 3.2 5.0 4.1 3.2 0.0 6.1 4.0 5.1 	H 2 2 2 2 2 2 2 4 3 5 5 4 6 7 3 4 7 4 7 7 1	R 1 1 1 1 0 0 3 0 0 5 3 0 4 3 3 1 3 0 6 1	ER 1 1 1 0 3 0 3 0 5 3 0 4 3 3 1 3 0 6	BB 1 0 0 0 2 0 1 2 3 0 0 1 0 0 2 1 1 0 3 3	0 2 1 1 1 2 2 2 2 2 2 2 2 2 2 2 3 3 3 3 2 5 5 4 4 4 0 0 2 2 2 2 2 2 2 2 2 2 2 2 2 2 2	1 C 1 C 1 C 1 C 2 C 2 C 2 C 2 C 2 C 2 C 2 C 2 C 4 C 5 1 4 C 4	3.86 4.15 4.26 5.40 5.14 6.75 4.82 6.75 4.84 5.34 5.34 5.34 5.55 6.31 5.57 5.57 5.67 5.20 5.49 5.49	47 27 26 9 7 31 22 65 64 74 56 57 77 64 13 82 75 84 93
2019 - Date 2/17 2/24 3/5 3/17 3/19 3/23 3/23 3/26 3/31 4/6 4/14 4/18 4/26 5/5 5/11 5/14 5/22 6/1 6/10 6/16	rter FRESHMAN YEAR Opp (Res.) GEORGIA SOUTHERN (W, 4-3) at UCF (W, 13-9) UT MARTIN (W, 15-9) UTSA (W, 8-3) #21 TENNESSEE (W, 5-3) at UAB (W, 13-5) at #4 Mississippi State (L, 2-15) vs. Alabama (L, 3-6) at South Carolina (W, 7-5) *#9 ARKANSAS (L, 0-8) *at #12 Texas A5M (L, 1-4) #17 OLE MISS (W, 7-4) *at #4 Vanderbilt (L, 2-5) *ALABAMA (W, 17-7) *#7 GEORGIA (L, 8-10) NORTH ALABAMA (W, 8-7) vs. #2 Vanderbilt (L, 1-1) at #3 Georgia Tech (W, 6-5) at #14 North Carolina (W, 14-7) vs. #6 Mississippi State (L, 4-5)	DEC - - - - - - - - - - - - - - - - - - -	20 - - - - - - - - - - - - - - - - - - -	 IP 2.1 2.0 2.0 0.1 1.1 1.0 3.2 5.0 4.1 3.2 0.0 6.1 4.0 5.1 2.0 3.1 	H 2 2 2 2 2 2 2 2 2 2 2 2 2 2 2 2 2 2 2	R 1 1 1 1 0 0 3 0 0 5 3 0 4 3 3 1 3 0 6 1 1	ER 1 1 1 0 3 0 5 3 0 4 3 1 3 0 6 1 1	BB 1 0 0 2 0 1 2 3 0 0 1 0 0 2 1 0 0 1 0 0 1 0 0 1 0 0 1 0 0 1 0 0 0 1 1 0 0 0 1 1 0 0 0 0 1 1 0	0 2 1 1 2 2 2 2 2 2 4 3 3 0 2 2 4 4 4 0 2 2) C) 1) 1 1	3.86 4.15 4.26 5.40 5.14 6.75 4.82 6.75 4.84 5.34 5.34 5.34 5.55 6.31 5.57 5.57 5.57 5.57 5.57 5.49 5.57 5.49 5.49 5.49	47 27 26 9 7 31 22 65 64 74 56 57 77 64 13 82 75 84 93 20
2019 - Date 2/17 2/24 3/5 3/17 3/19 3/23 3/23 3/26 3/31 4/6 4/14 4/18 4/26 5/5 5/11 5/14 5/22 6/1 6/10 6/16	rter FRESHMAN YEAR Opp (Res.) GEORGIA SOUTHERN (W, 4-3) at UCF (W, 13-9) UT MARTIN (W, 15-9) UTSA (W, 8-3) #21 TENNESSEE (W, 5-3) at UAB (W, 13-5) at #4 Mississippi State (L, 2-15) vs. Alabama (L, 3-6) at South Carolina (W, 7-5) *#9 ARKANSAS (L, 0-8) *at #12 Texas A&M (L, 1-4) #17 OLE MISS (W, 7-4) *at #4 Vanderbilt (L, 2-5) *ALABAMA (W, 17-7) *#7 GEORGIA (L, 8-10) NORTH ALABAMA (W, 8-7) vs. #2 Vanderbilt (L, 1-11) at #3 Georgia Tech (W, 6-5) at #14 North Carolina (W, 14-7) vs. #6 Mississippi State (L, 4-5) vs. #7 Louisville (L, 3-5)	DEC - - - - - - - - - - - - - - - - - - -	20 - - - - - - - - - - - - - - - - - - -	 IP 2.1 2.0 2.0 0.1 1.1 1.0 3.2 5.0 4.1 3.2 0.0 6.1 4.0 5.1 2.0 3.1 	H 2 2 2 2 2 2 2 2 2 2 2 2 2 2 2 2 2 2 2	R 1 1 1 1 0 0 3 0 0 5 3 0 4 3 3 1 3 0 6 1 1	ER 1 1 1 0 3 0 5 3 0 4 3 1 3 0 6 1 1	BB 1 0 0 2 0 1 2 3 0 0 1 0 0 2 1 0 0 1 0 0 1 0 0 1 0 0 1 0 0 1 0 0 0 1 1 0 0 0 1 1 0 0 0 0 1 1 0	0 2 1 1 2 2 2 2 2 2 4 3 3 0 2 2 4 4 4 0 2 2) C) 1) 1 1	3.86 4.15 4.26 5.40 5.14 6.75 4.82 6.75 4.84 5.34 5.34 5.34 5.55 6.31 5.57 5.57 5.57 5.57 5.57 5.49 5.57 5.49 5.49 5.49	47 27 26 9 7 31 22 65 64 74 56 57 77 64 13 82 75 84 93 20
2019 - Date 2/17 2/24 3/5 3/9 3/17 3/19 3/26 3/31 4/6 4/14 4/18 4/26 5/5 5/11 5/14 5/14 5/14 5/14 5/16 6/10 6/16 6/19	rter FRESHMAN YEAR Opp (Res.) GEORGIA SOUTHERN (W, 4-3) at UCF (W, 13-9) UT MARTIN (W, 15-9) UTSA (W, 8-3) #21 TENNESSEE (W, 5-3) at UAB (W, 13-5) at #4 Mississippi State (L, 2-15) vs. Alabama (L, 3-6) at South Carolina (W, 7-5) *#9 ARKANSAS (L, 0-8) *at #12 Texas A&M (L, 1-4) #17 OLE MISS (W, 7-4) *at #4 Vanderbilt (L, 2-5) *ALABAMA (W, 17-7) *#7 GEORGIA (L, 8-10) NORTH ALABAMA (W, 8-7) vs. #2 Vanderbilt (L, 1-11) at #3 Georgia Tech (W, 6-5) at #14 North Carolina (W, 14-7) vs. #6 Mississippi State (L, 4-5) vs. #7 Louisville (L, 3-5)	DEC - - - - - - - - - - - - - - - - - - -	20 - - - - - - - - - - - - - - - - - - -	 IP 2.1 2.0 2.0 0.1 1.1 1.0 3.2 5.0 4.1 3.2 0.0 6.1 4.0 5.1 2.0 3.1 	H 2 2 2 2 2 2 2 2 2 2 2 2 2 2 2 2 2 2 2	R 1 1 1 1 0 0 3 0 0 5 3 0 4 3 3 1 3 0 6 1 1	ER 1 1 1 0 3 0 5 3 0 4 3 1 3 0 6 1 1	BB 1 0 0 2 0 1 2 3 0 0 1 0 0 2 1 0 0 1 0 0 1 0 0 1 0 0 1 0 0 1 0 0 0 1 1 0 0 0 1 1 0 0 0 0 1 1 0	0 2 1 1 2 2 2 2 2 2 4 3 3 0 2 2 4 4 4 0 2 2) C) 1) 1 1	3.86 4.15 4.26 5.40 5.14 6.75 4.82 6.75 4.84 5.34 5.34 5.34 5.55 6.31 5.57 5.57 5.57 5.57 5.57 5.49 5.57 5.49 5.49 5.49	47 27 26 9 7 31 22 65 64 74 56 57 77 64 13 82 75 84 93 20
2019 - Date 2/17 2/24 3/5 3/9 3/17 3/19 3/26 3/31 4/6 4/14 4/18 4/26 5/5 5/11 5/14 5/14 5/14 5/14 5/16 6/10 6/16 6/19	rter FRESHMAN YEAR Opp (Res.) GEORGIA SOUTHERN (W, 4-3) at UCF (W, 13-9) UT MARTIN (W, 15-9) UTSA (W, 8-3) #21 TENNESSEE (W, 5-3) at UAB (W, 13-5) at #44 Mississippi State (L, 2-15) vs. Alabama (L, 3-6) at South Carolina (W, 7-5) *#9 ARKANSAS (L, 0-8) *at #12 Texas AGM (L, 1-4) #17 OLE MISS (W, 7-4) *at #4 Vanderbilt (L, 2-5) *ALABAMA (W, 17-7) *#7 GEORGIA (L, 8-10) NORTH ALABAMA (W, 8-7) vs. #2 Vanderbilt (L, 1-11) at #3 Georgia Tech (W, 6-5) at #14 North Carolina (W, 14-7) vs. #6 Mississippi State (L, 4-5) vs. #7 Louisville (L, 3-5) BROCKS FULLE ter	DEC - - - - - - - - - - - - - - - - - - -	0 - - - - - - - - - - - - - - - - - - -	 IP 2.1 2.0 0.1 1.1 1.0 3.2 5.0 4.1 3.2 0.0 6.1 3.2 0.0 6.1 2.0 5.1 2.0 3.1 	H 2 2 2 2 2 1 2 4 3 5 5 4 6 7 7 4 7 7 4 7 7 4 7 7 4 7 7 4 7 7 4 7 7 4 7 7 4 7	R 1 1 1 1 0 0 3 0 0 5 3 0 4 3 3 1 3 0 6 1 1 1 2 EA	ER 1 1 1 0 0 3 0 0 5 3 0 4 3 0 5 3 0 4 3 1 3 0 6 1 1 1 8 RAM	BB 1 0 0 2 0 1 2 3 0 0 1 2 3 0 0 0 1 0 0 2 1 0 0 2 1 0 0 0 1 0 0 0 1 1 0 0 0 0	C 2 1 1 2 2 2 1 1 1 2 2 2 2 2 2 4 4 3 3 5 5 4 4 0 2 2 5	I C 1 C	3.86 4.15 4.26 5.40 4.32 4.32 4.32 4.32 4.32 4.32 4.32 4.32 4.32 4.32 4.32 4.32 5.33 4.55 5.34 5.35 6.31 5.57 5.67 5.22 5.46 5.31	47 27 26 9 7 31 22 65 64 74 56 57 77 64 13 82 75 84 93 20
2019 - Date 2/17 2/24 3/5 3/9 3/17 3/19 3/23 3/26 3/31 4/6 4/14 4/18 4/26 5/5 5/11 5/14 5/22 6/1 6/10 6/16 6/19 *-Stai 2019 -	rter FRESHMAN YEAR Opp (Res.) GEORGIA SOUTHERN (W, 4-3) at UCF (W, 13-9) UT MARTIN (W, 15-9) UTSA (W, 8-3) #21 TENNESSEE (W, 5-3) at UAB (W, 13-5) at #4 Mississippi State (L, 2-15) vs. Alabama (L, 3-6) at South Carolina (W, 7-5) *#9 ARKANSAS (L, 0-8) *at #4 Vanderbilt (L, 2-5) *ALABAMA (W, 17-7) *#7 GEORGIA (L, 8-10) NORTH ALABAMA (W, 8-7) vs. #2 Vanderbilt (L, 1-11) at #3 Georgia Tech (W, 6-5) at #14 North Carolina (W, 14-7) vs. #6 Mississippi State (L, 4-5) vs. #7 Louisville (L, 3-5) BROOKS FULLE rter FRESHMAN YEAR	DEC - - - - - - - - - - - - - - - - - - -	0 - - - - - - - - - - - - - - - - - - -	 IP 2.1 2.0 0.1 1.1 1.0 3.2 5.0 4.1 3.2 0.0 6.1 3.2 0.0 6.1 2.0 5.1 2.0 3.1 	H 2 2 2 2 2 1 2 2 2 2 2 2 2 2 2 2 2 2 2	R 1 1 1 1 1 0 0 3 0 0 5 3 0 4 3 1 3 0 6 1 1 8 0 6 1 1 8 0 6 1 1 8 0 8 0 8 0 1 8 1 1 8 0 1 8 0 1 8 1 8	ER 1 1 1 0 0 3 0 0 5 3 0 4 3 0 5 3 0 4 3 1 3 0 6 1 1 1 8 RAM	BB 1 0 0 2 0 1 2 3 0 0 1 2 3 0 0 0 1 0 0 2 1 0 0 2 1 0 0 0 1 0 0 0 1 1 0 0 0 0	0 2 1 1 2 2 2 2 2 4 4 3 3 5 4 4 4 0 2 2 5 0 5 0 5 0	I C 1 C	3.86 4.15 4.26 5.40 5.14 4.32 6.75 4.82 3.50 4.84 5.33 4.55 5.34 5.34 5.35 5.34 5.35 5.35 5.34 5.35 5.35 5.34 5.57 5.57 5.22 5.49 5.31 5.31 5.31 5.31 5.31 5.31 5.31	47 27 26 9 7 31 22 65 64 74 56 57 77 64 13 82 75 84 93 20 48
2019 - Date 2/17 2/24 3/5 3/9 3/17 3/19 3/23 3/23 3/26 3/31 4/6 4/14 4/18 4/18 4/14 4/18 5/5 5/11 5/14 5/22 6/1 6/10 6/16 6/19 *-Stai 2019 - Date	rter FRESHMAN YEAR Opp (Res.) GEORGIA SOUTHERN (W, 4-3) at UCF (W, 13-9) UT MARTIN (W, 15-9) UTSA (W, 8-3) #21 TENNESSEE (W, 5-3) at UAB (W, 13-5) at #4 Mississippi State (L, 2-15) vs. Alabama (L, 3-6) at South Carolina (W, 7-5) *#9 ARKANSAS (L, 0-8) *at #12 Texas A&M (L, 1-4) #17 OLE MISS (W, 7-4) *at #4 Vanderbilt (L, 2-5) *ALABAMA (W, 17-7) *#7 GEORGIA (L, 8-10) NORTH ALABAMA (W, 8-7) vs. #2 Vanderbilt (L, 1-1) at #3 Georgia Tech (W, 6-5) at #14 North Carolina (W, 14-7) vs. #6 Mississippi State (L, 4-5) vs. #7 Louisville (L, 3-5) BROOKS FULLE rter FRESHMAN YEAR Opp (Res.)	DEC - - - - - - - - - - - - -	0 - - - - - - - - - - - - - - - - - - -	 IP 2.1 2.0 0.1 0.1 1.1 1.0 3.2 5.0 4.1 3.2 0.0 6.1 4.0 5.1 2.0 3.1 EER (100) 	H 2 2 2 2 2 2 2 2 2 2 2 2 2 2 2 2 2 2 2	R 1 1 1 1 0 0 3 0 0 5 3 0 4 3 3 1 3 0 6 1 1 8 R 1 1 1 1 1 0 0 5 3 0 4 3 3 1 3 0 6 1 1 1 1 1 1 0 0 5 3 0 0 5 3 0 1 1 1 1 1 1 1 1 0 0 5 3 0 0 5 1 1 1 1 1 1 1 1 1 1 1 1 1 1 1 1 1	ER 1 1 1 1 1 1 0 0 3 0 0 5 3 0 4 3 1 3 0 6 1 1 RAN	BB 1 0 0 2 0 1 2 3 3 0 0 1 0 0 2 1 1 0 0 1 0 0 1 0 0 1 0 0 1 0 0 1 0 0 0 0 0 1 0	0 2 1 1 2 2 2 2 2 2 4 4 3 3 5 4 4 0 2 2 5 0 0	I C 1 T	3.86 4.15 4.26 5.14 4.32 6.75 4.85 4.85 4.85 4.85 4.55 4.55 5.34 5.33 4.55 5.34 5.57 5.67 5.67 5.57 5.67 5.49 5.49 5.40 5.31 5.41 5.31	47 26 9 7 31 22 65 64 74 56 57 77 64 13 82 75 84 93 20 48 NP
2019 - Date 2/17 2/24 3/5 3/9 3/17 3/19 3/23 3/26 3/31 4/6 4/14 4/18 4/26 5/5 5/11 5/14 5/22 6/1 6/10 6/16 6/19 *-Stai 2019 - Date 2/16	rter FRESHMAN YEAR Opp (Res.) GEORGIA SOUTHERN (W, 4-3) at UCF (W, 13-9) UT MARTIN (W, 15-9) UTSA (W, 8-3) #21 TENNESSEE (W, 5-3) at UAB (W, 13-5) at UAB (W, 13-5) at WAB (W, 13-5) at WAB (W, 13-5) at WAB (W, 13-6) at South Carolina (W, 7-5) *#9 ARKANSAS (L, 0-8) *at #12 Texas A&M (L, 1-4) #17 OLE MISS (W, 7-4) *at #4 Vanderbilt (L, 2-5) *ALABAMA (W, 17-7) *#7 GEORGIA (L, 8-10) NORTH ALABAMA (W, 8-7) vs. #2 Vanderbilt (L, 1-11) at #3 Georgia Tech (W, 6-5) at #14 North Carolina (W, 14-7) vs. #6 Mississippi State (L, 4-5) vs. #7 Louisville (L, 3-5) BROOKS FULLE rter FRESHMAN YEAR Opp (Res.) GEORGIA SOUTHERN (L, 5-7)	DEC - - - - - - - - - - - - - - - - - - -	0 - - - - - - - - - - - - - - - - - - -	 IP 2.1 2.0 0.1 0.1 1.1 1.0 3.2 5.0 4.1 3.2 0.0 6.1 4.0 6.1 2.0 6.1 2.0 6.1 2.0 6.1 1.0 1.0 1.0 	H 2 2 2 2 2 2 2 2 2 2 2 2 2 2 2 2 2 2 2	R 1 1 1 1 0 0 3 0 0 5 3 0 4 3 3 1 3 0 6 1 1 2 R 1 2	ER 1 1 1 1 1 0 0 3 0 0 5 3 0 4 3 0 6 1 1 RAN ER 1	BB 1 0 0 0 2 3 3 0 0 1 2 3 0 0 0 1 0 0 1 0 0 1 0 0 1 0 0 1 0 0 1 0 0 1 0 0 0 1 0	C 2 1 1 2 2 2 2 2 2 2 2 4 4 3 3 3 5 5 4 4 0 0 2 2 5 5 0 3 3	I C 1 C 1 C 1 C 2 C 1 C 1 C 1 C 1 C 1 C 1 C 1 C 1 T	3.86 4.15 4.26 5.40 5.41 4.32 6.75 4.85 3.50 4.85 4.32 6.75 4.85 3.33 4.55 5.34 5.37 5.57 5.67 5.46 5.46 5.31 5.46 5.31 5.46 5.31 5.46 5.31	47 26 9 7 31 22 65 64 74 56 57 77 64 13 82 75 84 93 20 48 NP 21
2019 - Date 2/17 2/24 3/5 3/9 3/17 3/19 3/26 3/31 4/6 4/14 4/18 4/26 5/5 5/11 5/14 5/22 6/1 6/10 6/16 6/19 *-Stai 2019 - Date 2/16 2/20	rter FRESHMAN YEAR Opp (Res.) GEORGIA SOUTHERN (W, 4-3) at UCF (W, 13-9) UT MARTIN (W, 15-9) UTSA (W, 8-3) #21 TENNESSEE (W, 5-3) at UAB (W, 13-5) at UAB (W, 13-5) at #4 Mississippi State (L, 2-15) vs. Alabama (L, 3-6) at South Carolina (W, 7-5) *#9 ARKANSAS (L, 0-8) *at #12 Texas AGM (L, 1-4) #17 OLE MISS (W, 7-4) *at #4 Vanderbilt (L, 2-5) *ALABAMA (W, 17-7) *#7 GEORGIA (L, 8-10) NORTH ALABAMA (W, 8-7) vs. #2 Vanderbilt (L, 1-11) at #3 Georgia Tech (W, 6-5) at #14 North Carolina (W, 14-7) vs. #7 Louisville (L, 3-5) BROOKS FULLE rter FRESHMAN YEAR Opp (Res.) GEORGIA SOUTHERN (L, 5-7) *ALABAMA AGM (W, 10-2)	DEC - - - - - - - - - - - - - - - - - - -	0 - - - - - - - - - - - - - - - - - - -	 IP 2.1 2.0 2.0 0.1 1.1 1.0 3.2 5.0 4.1 3.2 5.0 6.1 3.2 0.0 6.1 3.2 0.0 6.1 3.2 3.0 5.1 2.0 3.1 3.2 5.1 1.0 3.1 5.1 1.0 3.0 5.1 1.0 3.0 	H 2222 2221 33554 6554 6734 74 74 71 4 71 4 71 1 4 71 1 2 0	R 1 1 1 1 0 0 3 0 0 5 3 0 4 3 3 1 3 0 6 1 1 2 EAI R 1 2 0	ER 1 1 1 1 0 0 3 0 0 5 3 0 0 5 3 0 4 3 0 6 1 1 8 C 1 1 0 0 5 3 0 0 5 3 0 0 5 3 0 0 5 3 0 0 5 3 0 0 5 3 0 0 5 3 0 0 5 3 0 0 5 3 0 0 5 3 0 0 5 3 0 0 5 3 0 0 5 3 0 0 5 3 0 0 5 3 0 0 5 3 0 0 5 3 0 0 5 5 1 1 1 1 3 0 0 5 1 1 1 1 1 1 1 1 1 1 1 1 1	BB 1 0 0 0 0 0 1 2 3 0 0 0 1 2 3 0 0 0 1 0 0 0 1 0 0 0 1 1 0 0 0 1 1 0 0 0 0 0 1 1 2 3 0 0 0 0 0 0 0 0 0 0 0 0 0 0 0 0 0 0	C 2 1 1 2 2 2 2 2 2 2 2 4 4 3 3 5 5 4 4 0 0 2 2 5 0 3 1 1 1 2 2 2 2 2 2 2 4 4 3 3 5 5 5 0 0 0 2 1 1 1 2 2 2 2 2 2 4 4 3 3 5 5 1 1 1 1 2 2 2 2 2 2 4 4 3 3 5 5 1 1 1 1 2 2 2 2 2 2 2 4 4 3 3 5 5 5 1 1 1 1 2 2 2 2 2 4 4 4 5 5 5 1 1 1 1 2 2 2 2 2 2 4 4 4 5 5 5 5 1 1 1 1 2 2 2 2 2 2 2 2 4 4 4 5 5 5 5 5 5 5 1 1 1 2 2 2 2 2 2 2 2 2 2	I C 1 C 1 C 1 C 2 C 1 C 2 C 4 C 5 1 6 1 7 C 8 1 11 1 12 C 13 C 14 C 15 C 16 C 17 C 18 C 19 1 10 1 11 C 12 C 13 C 14 C 15 C 16 C 17 C	3.86 4.15 4.26 5.40 5.41 4.32 6.75 4.85 4.85 4.85 4.85 4.85 5.34 5.34 5.34 5.55 6.31 5.67 5.67 5.67 5.67 5.49 5.46 5.31 5.31 5.31 5.31 5.31 5.31 5.31 5.31	47 27 26 9 7 31 22 65 64 74 56 57 77 64 13 82 75 84 93 20 84 93 20 84 93 20 84 93 20 84 93 20 84 82 75 84 93 20 82 82 83 82 84 82 83 82 84 83 82 84 83 82 84 83 82 84 83 82 84 84 84 84 84 84 84 84 84 84 84 84 84
2019 - Date 2/17 2/24 3/5 3/9 3/17 3/19 3/26 3/31 4/6 4/14 4/18 4/26 5/5 5/11 5/14 5/5 5/11 5/14 5/5 6/10 6/10 6/16 6/19 *-Stal 2019 - Date 2/16 2/20 3/2	rter FRESHMAN YEAR Opp (Res.) GEORGIA SOUTHERN (W, 4-3) at UCF (W, 13-9) UT MARTIN (W, 15-9) UTSA (W, 8-3) #21 TENNESSEE (W, 5-3) at UAB (W, 13-5) at UAB (W, 13-5) at #4 Mississippi State (L, 2-15) vs. Alabama (L, 3-6) at South Carolina (W, 7-5) *#9 ARKANSAS (L, 0-8) *at #12 Texas AGM (L, 1-4) #17 OLE MISS (W, 7-4) *at #4 Vanderbilt (L, 2-5) *ALABAMA (W, 17-7) *#7 GEORGIA (L, 8-10) NORTH ALABAMA (W, 8-7) vs. #2 Vanderbilt (L, 1-11) at #3 Georgia Tech (W, 6-5) at #14 North Carolina (W, 14-7) vs. #6 Mississippi State (L, 4-5) vs. #7 Louisville (L, 3-5) BROOKS FULLE rter FRESHMAN YEAR Opp (Res.) GEORGIA SOUTHERN (L, 5-7) *ALABAMA AGM (W, 10-2) CINCINNATI (W, 9-5)	DEC - - - - - - - - - - - - - - - - - - -	0 - - - - - - - - - - - - - - - - - - -	 IP 2.1 2.0 0.1 1.1 1.0 3.2 5.0 4.1 3.2 5.0 6.1 3.2 0.0 6.1 4.0 6.1 4.0 6.1 2.0 6.1 4.0 6.1 4.0 6.1 4.0 6.1 4.0 6.1 4.0 6.1 4.1 7.0 7.0	H 2222 2221 33554 6554 6734 7471 477 1477 1477 1477 120 20 20 20 20 20 20 20 20 20 20 20 20 2	R 1 1 1 0 0 3 0 0 5 3 0 4 3 3 1 3 0 6 1 1 1 2 0 3	ER 1 1 1 1 1 0 0 3 0 0 5 3 0 0 5 3 0 0 4 3 0 0 5 3 0 0 4 3 0 0 5 3 0 0 5 3 0 0 5 3 0 0 5 3 0 0 5 3 0 0 5 3 0 0 5 3 0 0 5 3 0 0 5 3 0 0 5 3 0 0 5 3 0 0 5 3 0 0 5 3 0 0 5 3 0 0 5 5 1 1 1 1 1 0 0 5 1 1 1 1 1 1 1 1 1 1 1 1 1	BB 1 0 0 0 0 1 2 3 0 0 1 2 3 0 0 1 0 0 1 0 0 1 0 0 1 0 0 1 0 0 1 0 0 0 1 1 0	C 2 2 2 2 2 2 2 2 2 2 2 2 2 2 2 2 2 2 2	I C I C I C I C I C I C I C I C I C I I I C I I I C I I	3.86 4.15 4.26 5.40 5.41 4.32 4.32 4.32 4.32 4.32 4.32 4.32 4.32 4.32 4.32 4.32 5.31 5.57 6.31 5.57 5.57 5.57 5.52 5.46 5.31 5.31 5.46 5.31 5.46 5.31 5.31 5.31 5.31 5.31	47 27 26 9 7 31 22 65 64 74 35 64 36 57 77 64 38 20 48 93 20 48 NP 21 46 14
2019 - Date 2/17 2/24 3/5 3/17 3/19 3/23 3/26 3/31 4/6 4/14 4/18 4/26 5/5 5/11 5/14 5/22 6/1 6/10 6/16 6/19 *-Stai 2019 - Date 2/16 2/20 3/2 3/5	rter FRESHMAN YEAR Opp (Res.) GEORGIA SOUTHERN (W, 4-3) at UCF (W, 13-9) UT MARTIN (W, 15-9) UTSA (W, 8-3) #21 TENNESSEE (W, 5-3) at UAB (W, 13-5) at #4 Mississippi State (L, 2-15) vs. Alabama (L, 3-6) at South Carolina (W, 7-5) *#9 ARKANSAS (L, 0-8) *at #12 Texas AGM (L, 1-4) #17 OLE MISS (W, 7-4) *at #4 Vanderbilt (L, 2-5) *ALABAMA (W, 17-7) *#7 GEORGIA (L, 8-10) NORTH ALABAMA (W, 8-7) vs. #2 Vanderbilt (L, 1-11) at #3 Georgia Tech (W, 6-5) at #14 North Carolina (W, 14-7) vs. #2 Konderbilt (L, 3-5) BROOKS FULLE rter FRESHMAN YEAR Opp (Res.) GEORGIA SOUTHERN (L, 5-7) *ALABAMA AGM (W, 10-2) CINCINNATI (W, 9-5) UT MARTIN (W, 15-9)	DEC - - - - - - - - - - - - - - - - - - -	0 - - - - - - - - - - - - - - - - - - -	 IP 2.1 2.0 2.0 0.1 1.1 1.0 3.2 5.0 4.1 3.2 5.0 6.1 3.2 0.0 6.1 3.2 0.0 6.1 4.0 6.1 3.2 0.0 5.1 2.0 3.1 1.0 3.0 1.2 2.2 	H 2 2 2 2 4 3 5 5 4 6 6 7 4 7 4 7 4 7 4 7 1 4 7 1 4 7 1 4 7 1 4 7 1 4 7 1 4 7 1 4 7 1 4 7 1 2 2 2 2 2 2 2 2 2 2 2 2 2 2 2 2 2 2	R 1 1 1 1 0 0 3 0 0 5 3 0 4 3 3 1 3 0 6 1 1 EA 1 2 0 3 0	ER 1 1 1 1 1 0 0 0 5 3 0 0 5 3 0 4 3 1 3 0 6 1 1 1 8 1 1 0 0 0 5 3 0 0 5 3 0 0 5 3 0 0 5 3 0 0 5 3 0 0 5 3 0 0 5 3 0 0 5 3 0 0 5 3 0 0 5 3 0 0 5 3 0 0 5 3 0 0 5 3 0 0 5 3 0 0 5 3 0 0 5 3 0 0 5 3 0 0 5 3 0 0 5 3 0 0 6 6 1 1 1 0 0 0 5 3 0 0 6 6 1 1 0 0 0 0 0 0 0 0 0 0 0 0 0	BB 1 0 0 0 2 0 1 2 3 0 0 1 0 0 2 1 0 0 1 0 0 1 0 0 1 0 0 0 1 1 0 0 0 0 0 0 0 0 0 0 0 0 0	C 2 2 1 1 1 1 2 2 2 2 2 2 2 2 4 4 4 2 2 2 5 5 5 6 6 7 1 1 0 0 0 1 1 0 0 0 0 0 0 0 0 0 0 0 0	I C I C	3.86 4.15 4.26 5.40 5.41 4.32 6.75 4.82 3.50 4.84 5.33 4.55 5.34 5.33 4.55 5.34 5.34 5.34 5.34 5.34 5.34 5.34 5.57 5.67 5.22 5.46 5.31 5.31 5.31 5.46 5.31 5.22 5.49 5.31 5.31 5.31 5.31 5.31 5.31 5.31 5.31 5.31 5.31 5.31 5.31 5.31 5.31 5.31 5.31 5.31	47 26 9 7 7 31 22 65 64 57 77 75 64 13 82 75 84 93 20 48 NP 21 46 14 42
2019 - Date 2/17 2/24 3/5 3/9 3/17 3/19 3/23 3/26 3/31 4/6 4/14 4/18 4/26 5/5 5/11 5/14 5/5 5/11 5/14 5/22 6/10 6/16 6/19 *-Stai 2019 - Date 2/16 2/20 3/2 3/5 3/9	rter FRESHMAN YEAR Opp (Res.) GEORGIA SOUTHERN (W, 4-3) at UCF (W, 13-9) UT MARTIN (W, 15-9) UTSA (W, 8-3) #21 TENNESSEE (W, 5-3) at UAB (W, 13-5) at UAB (W, 13-5) at UAB (W, 13-5) at 4 Mississippi State (L, 2-15) vs. Alabama (L, 3-6) at South Carolina (W, 7-5) *#9 ARKANSAS (L, 0-8) *at #4 Vanderbilt (L, 2-5) *ALABAMA (W, 17-7) *#7 GEORGIA (L, 8-10) NORTH ALABAMA (W, 8-7) vs. #2 Vanderbilt (L, 1-11) at #3 Georgia Tech (W, 6-5) at #14 North Carolina (W, 14-7) vs. #6 Mississippi State (L, 4-5) vs. #7 Louisville (L, 3-5) BROOKS FULLE ter FRESHMAN YEAR Opp (Res.) GEORGIA SOUTHERN (L, 5-7) *ALABAMA AGM (W, 10-2) CINCINNATI (W, 9-5) UT MARTIN (W, 15-9) UTSA (W, 8-3)	DEC - - - - - - - - - - - - - - - - - - -	0 	 IP 2.0 2.0 0.1 1.1 1.0 3.2 5.0 4.1 3.0 4.1 3.0 6.1 4.0 5.1 2.0 3.1 3.1	H 2 2 2 2 2 2 4 3 5 5 4 6 6 7 3 4 7 4 7 4 7 1 4 7 1 4 7 1 4 7 2 2 2 2 2 2 2 2 2 2 2 2 2 2 2 2 4 4 5 5 4 4 6 6 7 7 2 2 2 2 2 2 2 2 2 2 2 2 2 2 2 2	R 1 1 1 1 0 0 3 0 0 5 3 0 4 3 3 1 3 0 6 1 1 2 0 3 0 1 2 0 3 0 1	ER 1 1 1 1 1 0 0 0 5 3 0 0 5 3 0 4 3 1 1 1 0 0 5 3 0 4 3 1 1 0 0 5 3 0 0 5 3 0 0 5 3 0 0 5 3 0 0 5 3 0 0 5 3 0 0 5 3 0 0 5 3 0 0 5 3 0 0 5 3 0 0 5 3 0 0 5 3 0 0 5 3 0 0 5 3 0 0 5 3 0 0 5 3 0 0 6 6 1 1 0 0 5 3 0 0 6 6 1 1 0 0 0 6 6 1 1 0 0 0 0 6 0 0 0 0 0 0 0 0 0 0 0 0 0	BB 1 0 0 0 2 0 1 2 3 0 0 1 0 0 2 1 0 0 1 0 0 1 0 0 1 0 0 0 1 1 0 0 0 0 0 0 0 0 0 0 0 0 0	C 22 21 1 1 1 22 22 22 22 23 3 3 3 4 4 4 0 2 2 5 5 5 5 5 5 5 5 5 5 5 5 5 5 5 5 5	I C 1 C	3.86 4.15 4.26 5.14 4.32 6.75 4.85 4.32 6.75 4.85 3.64 5.33 4.55 4.55 5.34 5.35 6.71 5.37 5.67 5.67 5.49 5.49 5.49 5.31 5.41 9.00 2.25 1.59 1.08 0.906 1.38	47 26 9 7 31 22 65 64 57 77 64 13 82 75 84 93 20 48 NP 21 46 41 42 17
2019 - Date 2/17 2/24 3/5 3/9 3/17 3/19 3/23 3/23 3/26 3/31 4/6 4/14 4/18 4/26 5/5 5/11 5/14 5/22 6/1 6/10 6/16 6/19 *-Stai 2019 - Date 2/16 2/20 3/2 3/5 3/9 3/16	rter FRESHMAN YEAR Opp (Res.) GEORGIA SOUTHERN (W, 4-3) at UCF (W, 13-9) UT MARTIN (W, 15-9) UTSA (W, 8-3) #21 TENNESSEE (W, 5-3) at UAB (W, 13-5) at #4 Mississippi State (L, 2-15) vs. Alabama (L, 3-6) at South Carolina (W, 7-5) *#9 ARKANSAS (L, 0-8) *at #12 Texas A&M (L, 1-4) #17 OLE MISS (W, 7-4) *at #4 Vanderbilt (L, 2-5) *ALABAMA (W, 17-7) *#7 GEORGIA (L, 8-10) NORTH ALABAMA (W, 8-7) vs. #2 Vanderbilt (L, 1-11) at #3 Georgia Tech (W, 6-5) at #14 North Carolina (W, 14-7) vs. #7 Louisville (L, 3-5) BROOKS FULLE rter ·FRESHMAN YEAR Opp (Res.) GEORGIA SOUTHERN (L, 5-7) *ALABAMA A&M (W, 10-2) CINCINNATI (W, 9-5) UT MARTIN (W, 15-9) UTSA (W, 8-3) #21 TENNESSEE (W, 5-2)	DEC - - - - - - - - - - - - - - - - - - -	<u>0</u> - - - - - - - - - - - - - - - - - - -	 IP 2.1 2.0 2.0 0.1 1.1 1.0 3.2 5.0 4.1 3.0 4.1 3.0 6.1 3.0 6.1 2.0 3.1 EER. 	H 22 22 22 1 2 4 3 3 5 5 4 6 7 7 3 4 7 7 4 4 7 7 1 4 7 7 1 4 4 7 7 1 1 2 2 2 2 2 2 2 2 2 2 2 2 2 2 2 2	R 1 1 1 1 1 0 0 3 0 0 5 3 0 4 3 3 1 3 0 6 1 1 2 0 3 0 1 1 2 0 3 0 1 1	ER 1 1 1 1 1 1 1 0 0 3 0 0 4 3 0 0 4 3 0 0 4 3 0 0 4 3 0 0 4 3 0 0 5 3 0 0 4 3 0 0 5 3 0 0 4 3 0 0 5 3 0 0 4 3 0 0 5 3 0 0 4 3 0 0 5 3 0 0 4 3 0 0 5 3 0 0 4 3 0 0 5 1 3 0 0 5 1 3 0 0 5 1 1 1 0 0 5 1 1 0 0 1 1 1 0 0 1 1 1 0 0 1 1 1 1 0 0 1 1 1 1 0 0 1 1 1 1 1 0 0 1 1 1 1 1 1 1 1 1 1 1 1 1	BB 1 0 0 0 2 0 0 1 2 3 0 0 0 1 0 0 0 1 0 0 0 1 0 0 0 1 1 0 0 0 0 1 1 2 3 0 0 0 0 0 0 0 0 0 0 0 0 0	C 22 21 1 1 22 22 22 22 24 4 4 4 22 22 24 2 2 2 2	I C I C I C I C I C I C I C I C I C I I I C I I	3.86 4.15 4.26 5.40 5.41 4.32 6.75 4.85 3.50 4.85 4.32 6.75 4.85 3.50 4.85 4.85 5.33 4.55 5.34 5.37 5.57 5.67 5.46 5.31 5.46 5.31 5.46 5.31 5.46 5.31 5.32 5.46 9.000 2.255 1.59 1.08 0.396 1.38 1.62	47 26 9 7 31 22 65 64 74 56 57 77 64 13 82 75 84 93 20 48 NP 21 46 44 21 75 63
2019 - Date 2/17 2/24 3/5 3/9 3/17 3/19 3/26 3/31 4/6 4/14 4/18 4/26 5/5 5/11 5/14 5/22 6/1 6/10 6/16 6/19 *-Stai 2019 - Date 2/16 2/20 3/2 3/5 3/9 3/16 3/23	rter FRESHMAN YEAR Opp (Res.) GEORGIA SOUTHERN (W, 4-3) at UCF (W, 13-9) UT MARTIN (W, 15-9) UTSA (W, 8-3) #21 TENNESSEE (W, 5-3) at UAB (W, 13-5) at UAB (W, 13-5) at #4 Mississippi State (L, 2-15) vs. Alabama (L, 3-6) at South Carolina (W, 7-5) *#9 ARKANSAS (L, 0-8) *at #12 Texas AGM (L, 1-4) #17 OLE MISS (W, 7-4) *at #4 Vanderbilt (L, 2-5) *ALABAMA (W, 17-7) *#7 GEORGIA (L, 8-10) NORTH ALABAMA (W, 8-7) vs. #2 Vanderbilt (L, 1-11) at #3 Georgia Tech (W, 6-5) at #14 North Carolina (W, 14-7) vs. #7 Louisville (L, 3-5) BROOKS FULLE rter FRESHMAN YEAR Opp (Res.) GEORGIA SOUTHERN (L, 5-7) *ALABAMA AGM (W, 10-2) CINCINNATI (W, 9-5) UT MARTIN (W, 15-9) UTSA (W, 8-3) #21 TENNESSEE (W, 5-2) at #4 Mississippi State (L, 2-15)	DEC - - - - - - - - - - - - -	0 - - - - - - - - - - - - - - - - - - -	 IP 2.1 2.0 0.1 1.1 1.0 3.2 5.0 4.1 3.0 4.1 3.0 6.1 4.0 6.1 3.2 3.1 1.0 3.0 1.2 1.0 3.0 1.2 2.0 3.2 1.0 3.2 1.2 1.0 3.2 3.2 3.2 	H 22 22 21 12 4 3 5 5 4 6 7 7 4 7 4 7 1 4 7 1 4 7 1 4 7 1 2 2 2 2 2 1 2 2 2 2 2 2 2 2 1 2 2 2 2 2 1 2	R 1 1 1 1 0 0 3 0 0 5 3 0 4 3 3 1 3 0 6 1 1 PEA R 1 2 0 3 0 1 1 2	ER 1 1 1 1 1 1 1 0 0 3 0 0 4 3 0 0 4 3 0 0 4 3 0 0 4 3 0 0 4 3 0 0 5 3 0 4 3 0 0 5 3 0 4 3 0 0 5 3 0 4 3 0 0 5 3 0 4 3 0 6 1 1 1 0 0 5 3 0 4 3 0 6 1 1 1 0 0 5 3 0 4 3 0 6 1 1 1 0 0 5 3 0 4 3 0 6 1 1 1 0 0 5 1 1 0 0 6 1 1 1 0 0 1 1 1 1 0 0 1 1 1 1 0 0 1 1 1 1 1 1 1 1 1 1 1 1 1	BB 1 0 0 0 0 2 0 0 1 2 3 0 0 0 0 1 0 0 0 0 1 0 0 0 1 0 0 0 1 0 0 0 1 0	C 2 2 1 1 2 2 2 2 2 2 2 4 3 3 0 2 2 2 2 4 3 3 0 0 2 2 2 2 2 2 2 4 3 3 0 0 2 2 2 2 2 2 2 2 2 2 2 2 2 2 2 2	I C 1 C	3.86 4.15 4.26 5.40 5.41 4.32 6.75 4.85 4.32 6.75 4.85 3.30 4.85 5.34 5.34 5.55 6.71 5.57 5.67 5.57 5.67 5.57 5.49 5.40 5.31 5.32 5.33 5.34 5.35	47 27 31 22 65 64 74 35 55 64 43 32 75 84 93 20 48 82 75 84 93 20 84 93 20 84 93 20 84 93 20 84 93 20 85 77 77 64 13 82 75 84 93 20 83 75 84 93 20 83 77 77 77 77 84 93 20 85 84 93 20 85 84 82 83 82 83 82 83 84 82 83 82 83 82 83 84 82 83 82 83 84 82 83 82 83 84 82 83 84 82 83 84 82 83 82 83 84 82 83 84 82 83 84 82 83 84 82 83 82 83 84 82 83 84 82 83 82 83 84 82 83 84 82 83 84 82 83 84 82 83 84 82 83 84 82 83 84 82 84 83 82 84 83 83 82 83 84 83 83 83 84 83 82 83 84 83 82 84 83 82 84 83 83 84 83 82 83 83 84 83 83 84 83 83 84 83 83 84 83 83 84 83 83 84 83 83 84 83 83 84 83 83 84 83 83 84 83 83 84 83 83 84 83 83 84 83 83 84 83 83 84 83 83 84 83 83 83 83 84 83 83 84 83 83 84 83 83 84 83 83 84 83 83 84 83 83 84 83 84 84 83 84 84 83 85 84 84 83 85 85 84 85 85 85 85 85 85 85 85 85 85 85 85 85
2019 - Date 2/17 2/24 3/5 3/9 3/17 3/19 3/26 3/31 4/6 4/14 4/18 4/26 5/5 5/11 5/14 5/5 5/11 5/14 5/5 5/11 5/14 5/5 5/11 5/14 5/5 6/10 6/10 6/10 6/16 6/19 *-Stai 2019 - Date 2/16 2/20 3/2 3/5 3/9 3/16 3/23 3/30	rter FRESHMAN YEAR Opp (Res.) GEORGIA SOUTHERN (W, 4-3) at UCF (W, 13-9) UT MARTIN (W, 15-9) UTSA (W, 8-3) #21 TENNESSEE (W, 5-3) at UAB (W, 13-5) at UAB (W, 13-5) at #4 Mississippi State (L, 2-15) vs. Alabama (L, 3-6) at South Carolina (W, 7-5) *#9 ARKANSAS (L, 0-8) *at #12 Texas AGM (L, 1-4) #17 OLE MISS (W, 7-4) *at #4 Vanderbilt (L, 2-5) *ALABAMA (W, 17-7) *#7 GEORGIA (L, 8-10) NORTH ALABAMA (W, 8-7) vs. #2 Vanderbilt (L, 1-11) at #3 Georgia Tech (W, 6-5) at #14 North Carolina (W, 14-7) vs. #6 Mississippi State (L, 4-5) vs. #7 Louisville (L, 3-5) BROOKS FULLE rter FRESHMAN YEAR Opp (Res.) GEORGIA SOUTHERN (L, 5-7) *ALABAMA AGM (W, 10-2) CINCINNATI (W, 9-5) UT MARTIN (W, 15-9) UTSA (W, 8-3) #21 TENNESSEE (W, 5-2) at #4 Mississippi State (L, 2-15) *at South Carolina (L, 0-4)	DEC - - - - - - - - - - - - -	<u>0</u> - - - - - - - - - - - - - - - - - - -	 IP 2.1 2.0 2.0 0.1 1.1 1.0 3.2 5.0 4.1 3.2 5.0 4.1 3.2 0.0 6.1 3.2 0.0 5.1 2.0 3.1 3.2 5.0 5.1 5.1 2.2 2.2 2.2 2.2 2.2 2.2 2.2 3.2 5.0 	H 2 2 2 2 2 2 2 2 2 2 2 2 2 2 2 2 2 2 2	R 1 1 1 1 0 0 3 0 0 5 3 0 4 3 3 1 3 0 6 1 1 PEA R 1 2 0 3 0 1 1 2 3	ER 1 1 1 1 1 1 1 0 0 3 0 0 5 3 0 0 5 3 0 0 5 3 0 0 5 3 0 0 5 3 0 0 5 3 0 0 5 3 0 0 5 3 0 0 5 3 0 0 5 3 0 0 5 3 0 0 5 3 0 0 5 3 0 0 5 3 0 0 5 3 0 0 5 3 0 0 5 3 0 0 1 1 1 0 0 5 3 0 0 1 1 1 0 0 0 5 3 0 0 1 1 1 0 0 0 0 1 1 1 1 0 0 0 0 1 1 1 1 0 0 0 0 0 1 1 1 0 0 0 0 0 0 1 1 1 0 0 0 0 0 0 0 0 0 0 0 0 0	BB 1 0 0 0 0 2 3 0 0 1 2 3 0 0 0 0 0 0 0 0 0 0 0 0 0	C 2 2 2 2 2 2 2 2 2 2 2 2 2 2 2 2 2 2 2	I C I	3.86 4.15 4.26 5.40 5.41 4.32 6.75 4.82 3.50 4.84 5.33 4.55 5.44 5.33 4.55 5.45 5.34 5.35 6.31 5.57 5.57 5.502 5.546 5.31 5.46 5.31 5.46 5.31 5.22 5.46 5.31 5.31 5.31 5.32 5.31 5.31 5.31 5.31 5.32 5.33 5.31 5.31 5.32 5.33 5.31 5.32 5.33 5.33 5.31 5.32	47 27 26 9 7 31 22 65 64 74 35 64 35 77 64 38 20 48 82 20 84 93 20 48 NP 21 46 14 42 17 63 67 88

*at #12 Texas A&M (W, 7-0) W X 6.0 4 0 0 3 4 0

- - 4.2 5 3 3 2 6 2

L - 1.2 4 4 2 2 1 1 3.13

2.32

2.78

	10							@ A	ubui	nBa	iseba	11	
31 22 65 64 74 56 57 76 4 13 82 75 49 320 48 NP 21 64 42 75 48 20 48 NP 21 64 42 75 49 37 59 37 37	<u>2019 -</u>	SOPHOMORE YEAR	-		IP 2.2 1.1 2.0 2.0 2.0 2.1 1.0 1.1 1.0 2.1 2.0 3.0 1.2 3.0 5.1 0.2 2.2 2.2 2.0 1.0 1.0 1.0 1.0 1.0 1.0 2.0 2.0 2.0 2.0 2.0 2.0 2.0 2.0 2.0 2	4 0 0 1	1 0 0 1	1 0 0 1	BBS 1 0 0 0 0 0 0 0 0 0 0 0 0 0 0 0 0 0 0	0 1 1 0	0 0 0 0	ERA 3.38 2.25 1.29 2.00 2.45 2.30 2.04 4.05 3.86 3.63 3.47 3.08 2.83 2.64 2.94 3.57 3.47 3.47 3.47 3.49 3.24 3.23 3.44 3.49 3.45	NP 34 18 27 15 36 26 37 23 42 20 24 14 54 31 31 25 32 13 8 48 90 16 23 90 16 23 31 18 48 90 16 23 31 23 17 31 23 31 23 31 23 31 23 31 23 24 24 24 25 26 26 37 23 24 24 25 26 26 26 37 23 23 24 21 25 26 26 26 26 26 26 26 26 27 23 24 21 23 24 21 25 26 26 26 26 26 26 26 26 26 26 26 26 26
97 57 58 26 21 <u>NP</u> 47 27 26 9 7	3/10 4/3 4/8 4/15 4/21 4/27 5/5 5/12 5/17 5/19 5/22 5/25 6/3 6/10 6/11	NORTHEASTERN (L, 2-1) ALABAMA A&M (W, 19-5) at #5 Arkansas (L, 5-4) MISSISSIPI STATE (W, 7-5) at Alabama (W, 5-0) at #1 Florida (W, 11-5) #17 VANDERBILT (W, 11-5) at #5 Ole Miss (L, 10-3) LSU (W, 11-4) LSU (W, 14-5) vs. Kentucky (W, 4-3[11]) vs. #4 Ole Miss (L, 7-0) at #11 N.C. State (W, 15-7) vs. #1 Florida (W, 3-2) at #11 Florida (L, 3-2)	- - - - - - - - - - - - - - - - - - -		 4.2 1.0 1.2 4.1 2.0 5.0 3.1 4.2 3.0 2.0 3.0 2.2 4.1 3.0 0.1 	1 1 5 2 6 1 3 3 3 4 6 2 1	0 0 1 2 0 2 0 1 0 3 0 2 3 1 1 1	0 0 1 2 0 2 0 1 0 1 0 1 0 2 3 1 1	1 0 2 0 1 2 2 1 0 1 0 0 2 1 0	4 1 5 4 3 3 2 2 5 1 0	0 0 0 0 0 0 1 0 1 0 2 1 1 1	0.49 0.47 0.86 1.42 1.51 1.56 1.45 1.59 1.49 1.76 2.11 2.16 2.30	59 15 33 78 38 81 44 69 39 38 36 48 86 42 8
104 99 111 100 115 106 95 99 56		<u>CODY GREENHIL</u> FRESHMAN YEAR Opp (Res.) LONGWOOD (W, 6-0) GEORGIA STATE (W, 3-2) BRYANT (W, 13-4) at #15 South Alabama (W, 7-6) BYU (W, 9-5) at UAB (W, 11-8)	<u>L'S C</u> DEC (- W - - -	<u>)</u> 5 -					BB 9 1 3 0 1 1 0	-	HR 0 0 0 0 0	ERA 0.00 0.00 0.00 0.00 0.77 0.66	NP 23 66 39 26 48 20
105 96 97 <u>NP</u> 74 96 104	3/9 3/17 3/19 3/23 4/23 4/26 5/22	UTSA (W, 8-3) #21 TENNESSEE (W, 5-3) at UAB (W, 13-5) at #4 Mississippi State (L, 2-15) at Jacksonville State (W, 14-2) at #4 Vanderbilt (L, 2-5) vs. #2 Vanderbilt (L, 1-11)	-	-	1.0 0.1 1.0 1.2 1.2 0.0 0.2	0 0 3 1 2	0 0 1 0 1 3	0 0 1 0 1 3	0 1 1 1 2 1	2 0 2 2 0 1	0 0 0 0 0 0	0.00 0.00 1.59 1.23 2.45 5.62	12 8 14 34 29 18 22
99 85 79 40 97	<u>Date</u> 2/16 2/20	GEORGIA SOUTHERN (L, 5-7) ALABAMA A&M (W, 10-2)	- <u>DEC (</u> - -	· · ·	0.2 1.0	H 0 3	R 0 0	0 0	0 <u>BB 9</u> 0 2	<u>50 </u> 1 2	HR 0 0	27.00 ERA 0.00 0.00	9 NP 11 35
84 84 50 94 94 71	Date 2/17 2/23 3/3 3/10	<u>PRESHMAN YEAR</u> <u>Opp (Res.)</u> LONGWOOD (W, 25-1) BRVANT (W, 15-7) BYU (W, 9-5) NORTHEASTERN (W, 14-8)	DEC - - - -	-	1.0 1.0 0.2 0.0	0 0 4 5	0 0 3 6	0 0 3 6	0 1 0 1	3 1 0 0	0 0 0 0	ERA 0.00 0.00 10.12 30.38	NP 15 26 18 19
96 79	2010	PEYTON GLAVIN	E'S C	AR	EER	API	PEA	RAI	NCES	5			



4/13

4/26

*at #4 Vanderbilt (L, 5-9)

4/20 *#17 OLE MISS (W, 6-5)

BAILEY HORN'S CAREER APPEARANCES

2019	- REDSHIRT SOPHOMORE YEAR											
Date	Opp (Res.)	DEC	QS	IP	Н	R	ER	BB	SO	HR	ERA	NP
2/17	GEORGIA SOUTHERN (W, 4-3)	-	-	3.0	2	0	0	1	0	0	0.00	52
2/24	*at UCF (W, 13-9)	-	-	1.0	5	4	4	0	0	1	9.00	30
3/5	*UT MARTIN (W, 15-9)	-	-	0.1	З	З	З	1	1	0	14.54	18
3/19	at UAB (W, 13-5)	W	-	3.0	0	0	0	1	2	0	8.59	34
3/24	at #4 Mississippi State (L, 15-20)) -	-	1.2	4	4	З	2	1	0	10.00	35
3/31	at South Carolina (W, 7-50	-	-	1.2	2	2	2	0	1	2	10.12	26
4/2	GEORGIA TECH (L, 3-9)	-	-	0.2	0	0	0	0	1	0	9.53	16
4/6	#9 ARKANSAS (L, 0-8)	-	-	0.0	0	0	0	1	0	0	9.53	5
4/16	at #16 Georgia Tech (L, 6-11)	-	-	1.1	2	2	2	1	2	0	9.95	35
4/23	at Jacksonville State (W, 14-2)	-	-	1.0	1	0	0	0	3	0	9.22	23
5/4	ALABAMA (L, 6-7)	-	-	0.1	0	0	0	0	0	0	9.00	2
5/5	ALABAMA (W, 17-7)	W	-	1.1	0	0	0	1	0	0	8.22	24
5/17	at #20 LSU (L, 1-7)	-	-	3.2	2	2	2	0	2	2	8.57	53
5/21	vs. #21 Tennessee (W, 5-3)	W	-	4.0	1	1	1	1	6	1	6.83	56
6/2	*at #3 Georgia Tech (W, 4-1)	W	Х	6.0	2	0	0	1	4	0	6.10	88
6/9	*at #14 North Carolina (L, O-2)	L	-	3.1	З	2	2	6	3	0	6.03	74
6/19	*vs. #7 Louisville (L, 3-5)	L	-	3.1	З	4	2	З	З	1	5.97	65

JACK OWEN'S CAREER APPEARANCES

2010												
2018 -	FRESHMAN YEAR											
Date	Opp (Res.)	DEC	QS	5 IP	Н	R	ER		SO	HR	ERA	NP
2/17	LONGWOOD (W, 25-1)	-	-	1.0	1	1	1	2	1	0	9.00	29
3/3	BYU (W, 21-4)	-	-	3.0	2	0	0	0	1	0	2.25	33
3/13	GEORGIA TECH (W, 12-7)	-	-	3.0	2	0	0	1	5	0	1.29	45
3/20	*at Georgia Tech (L, 6-4)	L	-	3.1	9	6	6	2	3	1	6.10	56
3/27	*vs. Alabama (W, 5-2)	W	-	4.0	1	0	0	2	4	0	4.40	73
4/1	#24 MISSOURI (L, 5-0)	-	-	1.0	1	0	0	0	1	0	4.11	18
4/3	ALABAMA A&M (W, 19-5)	-	-	1.0	4	2	2	0	1	1	4.96	26
4/7	at #5 Arkansas (L, 13-2)	-	-	0.0	1	4	4	3	0	0	7.16	20
4/10	*at Samford (L 12-3)	L	-	1.0	5	4	4	0	0	1	8.83	23
4/24	*SAMFORD (W, 7-2)	W	-	5.1	6	2	2	0	5	0	7.54	77
5/8	*SOUTH ALABAMA (W, 10-4)	-	-	4.0	3	З	2	1	6	0	7.09	66
5/11	at #5 Ole Miss (L, 8-3)	-	-	1.0	1	0	0	0	1	0	6.83	10
5/15	*at Troy (L, 9-5)	-	-	4.1	5	1	1	2	6	0	6.19	93
5/22	*vs. Kentucky (W, 4-3 [11])	-	-	2.2	2	1	1	3	1	1	5.97	43
2019 -	SOPHOMORE YEAR											
Date	Opp (Res.)	DEC (ÇS	IP	Н	R	ER	BBS	O F	IR	ERA	NP
2/17	GEORGIA SOUTHERN (W, 4-3)	W										INF
			-	4.2	4	0	0	2	4	0	0.00	67
2/23	at UCF (L, 1-6)	-	-	4.2 4.1	4 3	0 1	0 0					
		w	-					2 0	4	0	0.00	67
3/2	at UCF (L, 1-6)		Ā	4.1	3	1	0	2 0	4 8	0 0	0.00 0.00	67 79
3/2 3/9	at UCF (L, 1-6) *CINCINNATI (W, 5-0)	W	- X X	4.1 7.0	3 3	1 0	0 0	2 0 0	4 8 10	0 0 0	0.00 0.00 0.00	67 79 88
3/2 3/9 3/16	at UCF (L, 1-6) *CINCINNATI (W, 5-0) *UTSA (W, 5-0)	W	- X X	4.1 7.0 9.0	3 3 4	1 0 0	0 0 0	2 0 0 0	4 8 10 7	0 0 0 0	0.00 0.00 0.00 0.00	67 79 88 98
3/2 3/9 3/16 4/20	at UCF (L, 1-6) *CINCINNATI (W, 5-0) *UTSA (W, 5-0) *#21TENNESSEE (W, 5-2)	W W	- X X -	4.1 7.0 9.0 4.0	3 3 4 2	1 0 0 1	0 0 0 1	2 0 0 0 0	4 8 10 7 4	0 0 0 0 1	0.00 0.00 0.00 0.00 0.31	67 79 88 98 55
3/2 3/9 3/16 4/20 4/27	at UCF (L, 1-6) *CINCINNATI (W, 5-0) *UTSA (W, 5-0) *#21 TENNESSEE (W, 5-2) #17 OLE MISS (W, 6-5)	W W -	- X - -	4.1 7.0 9.0 4.0 2.1	3 3 4 2 0	1 0 0 1 0	0 0 0 1	2 0 0 0 0 1	4 8 10 7 4 1	0 0 0 1 0	0.00 0.00 0.00 0.00 0.31 0.29	67 79 88 98 55 29
2/23 3/2 3/9 3/16 4/20 4/27 5/3 5/10	at UCF (L, 1-6) *CINCINNATI (W, 5-0) *UTSA (W, 5-0) *#21 TENNESSEE (W, 5-2) #17 OLE MISS (W, 6-5) at #4 Vanderbilt (L. 5-9)	W W - -	- X - -	4.1 7.0 9.0 4.0 2.1 2.1	3 3 4 2 0 3	1 0 1 0	0 0 1 0	2 0 0 0 1 1	4 8 10 7 4 1 3	0 0 0 1 0	0.00 0.00 0.00 0.00 0.31 0.29 0.53	67 79 88 98 55 29 43
3/2 3/9 3/16 4/20 4/27 5/3 5/10	at UCF (L, 1-6) *CINCINNATI (W, 5-0) *UTSA (W, 5-0) *#21 TENNESSEE (W, 5-2) #17 OLE MISS (W, 6-5) at #4 Vanderbilt (L. 5-9) *ALABAMA (W, 5-1)	W W - - - W	- X - - -	4.1 7.0 9.0 4.0 2.1 2.1 5.0	3 3 4 2 0 3 5	1 0 1 0 1	0 0 1 0 1 1	2 0 0 0 1 1 2	4 8 10 7 4 1 3 0	0 0 0 1 0 0 0	0.00 0.00 0.00 0.31 0.29 0.53 0.70	67 79 88 98 55 29 43 63
3/2 3/9 3/16 4/20 4/27 5/3 5/10 5/17	at UCF (L, 1-6) *CINCINNATI (W, 5-0) *UTSA (W, 5-0) *#21 TENNESSEE (W, 5-2) #17 OLE MISS (W, 6-5) at #4 Vanderbilt (L. 5-9) *ALABAMA (W, 5-1) * #7 GEORGIA (L, 2-11)	W - - - W L	- X - - -	4.1 7.0 9.0 4.0 2.1 2.1 5.0 3.2	3 3 4 2 0 3 5 7	1 0 1 0 1 1 6	0 0 1 0 1 1 1 6	2 0 0 1 1 2 1	4 8 10 7 4 1 3 0 3	0 0 0 1 0 0 0 1	0.00 0.00 0.00 0.31 0.29 0.53 0.70 1.91	67 79 88 98 55 29 43 63 65
3/2 3/9 3/16 4/20 4/27 5/3 5/10 5/17 5/23	at UCF (L, 1-6) *CINCINNATI (W, 5-0) *UTSA (W, 5-0) *#21 TENNESSEE (W, 5-2) #17 OLE MISS (W, 6-5) at #4 Vanderbilt (L. 5-9) *ALABAMA (W, 5-1) * #7 GEORGIA (L, 2-11) *at #20 LSU (L, 1-5)	W W - - W L L	X X - - - -	4.1 7.0 9.0 4.0 2.1 2.1 5.0 3.2 7.0	3 3 4 2 0 3 5 7 8	1 0 1 0 1 1 6 4	0 0 1 0 1 1 6 4	2 0 0 1 1 2 1 1	4 10 7 4 1 3 0 3 6	0 0 0 1 0 0 0 1 0	0.00 0.00 0.00 0.31 0.29 0.53 0.70 1.91 2.37	67 79 88 98 55 29 43 63 65 97
3/2 3/9 3/16 4/20 4/27 5/3	at UCF (L, 1-6) *CINCINNATI (W, 5-0) *UTSA (W, 5-0) #17 OLE MISS (W, 6-5) at #4 Vanderbilt (L. 5-9) *ALABAMA (W, 5-1) * #7 GEORGIA (L, 2-11) * at #20 LSU (L, 1-5) *vs. #17 LSU (L, 3-4)	W W - - W L L	- X X 	4.1 7.0 9.0 4.0 2.1 2.1 5.0 3.2 7.0 5.2 3.2	3 3 4 2 0 3 5 7 8 5	1 0 1 0 1 1 6 4 1	0 0 1 0 1 1 6 4 1	2 0 0 1 1 2 1 1 1	4 10 7 4 1 3 0 5	0 0 0 1 0 0 0 1 0 0	0.00 0.00 0.00 0.31 0.29 0.53 0.70 1.91 2.37 2.29	67 79 88 98 55 29 43 63 63 65 97 102
3/2 3/9 3/16 4/20 4/27 5/3 5/10 5/17 5/23 5/31	at UCF (L, 1-6) *CINCINNATI (W, 5-0) *UTSA (W, 5-0) *#21 TENNESSEE (W, 5-2) #17 OLE MISS (W, 6-5) at #4 Vanderbilt (L. 5-9) *ALABAMA (W, 5-1) * #7 GEORGIA (L, 2-11) *at #20 LSU (L, 1-5) *vs. #17 LSU (L, 3-4) *vs. Coastal Carolina (W, 16-7)	W W - - W L L -	X X	4.1 7.0 9.0 4.0 2.1 2.1 5.0 3.2 7.0 5.2 3.2	3 3 4 2 0 3 5 7 8 5 6	1 0 1 0 1 1 6 4 1 2	0 0 1 0 1 1 6 4 1 2	2 0 0 1 1 2 1 1 1 1	4 10 7 4 3 6 5 4	0 0 0 1 0 0 1 0 0 1 0 1	0.00 0.00 0.00 0.31 0.29 0.53 0.70 1.91 2.37 2.29 2.45	67 79 88 98 55 29 43 63 63 65 97 102 86

CARSON SKIPPER'S CAREER APPEARANCES

*-Starter 2019 - FRESHMAN YEAR DEC QS IP H R ER BB SO HR Opp (Res.) ERA NP Date GEORGIA SOUTHERN (W, 11-2) 2/15 - 3.0 3 0 0 1 1 0 0.00 48 -*ALABAMA A&M (W, 10-1) W/ 4.0 2 1 0 0.00 2/19 08 0 67 2/24 at UCF (W. 13-9) W - 2.0 33 3 3 1 1 3.00 58 3/2 *CINCINNATI (W. 9-5) -- 3.0 5 4 3 Π 4 1 4.50 59 3/6 UT MARTIN (W. 2-0) - 21 0 0 0 Π 5 Π 3.77 31 3/9 *UTSA (W. 8-3) W - 4.2 5 0 0 0 5 Π 2.84 70 3/17 *#21 TENNESSEE (W, 5-3) - 3.0 32 1 1 1 0 2.86 46 -*at #4 Mississippi State (L, 2-15) L - 0.2 5 5 4 4.37 3/23 2 1 0 35 3/24 at #4 Mississippi State (L, 15-20) -- 0.1 23 3 0 5.48 9 1 1 *at South Carolina (W, 7-5) -- 1.0 4 3 3 3/30 2 1 0 6.38 43 4/5 #9 ARKANSAS (W, 6-3) --0.2 1 0 0 0 1 0 6.20 8 4/5 #9 ARKANSAS (L, 6-9) L - 3.0 35 5 З 3 2 7.16 78 4/9 JACKSONVILLE STATE (L, 6-11) - 0.0 0 0 0 10 2 0 0 7.16 *at #16 Georgia Tech (L, 6-11) - 2.1 4/16 1 1 4 3 Π 6.82 53 1 at Jacksonville State (W, 14-2) 1 0 4/23 -- 1.0 0 0 0 6.61 17 0 at #4 Vanderbilt (L, 6-12) -1.1 3 2 2 43 4/25 З 1 0 6.89 *UAB (L. 4-6) L - 2.1 5 4 4 0 0 48 5/7 3 7.46 **GARRETT WADE'S CAREER APPEARANCES** 2019 - FRESHMAN YEAR

Date	Opp (Res.)	DEC	QS	IP	Н	R	ER	BB	SO	HR	ERA	NP
2/16	GEORGIA SOUTHERN (L, 5-7)	-	-	0.0	0	0	0	0	1	0	0.00	4
2/20	ALABAMA A&M (W, 10-2)	W	-	4.0	З	0	0	1	4	0	0.00	61
3/6	*UT MARTIN (W, 2-0)	W	-	5.0	1	0	0	2	8	0	0.00	72
3/12	*at South Alabama (W, 6-3)	W	-	5.0	2	1	1	4	8	1	0.95	91
3/19	*at UAB (W, 13-5)	-	-	1.2	З	4	3	4	2	0	2.30	40
3/24	at #4 Mississippi State (L, 15-20)) -	-	0.0	1	2	2	1	0	0	3.45	8

3/26	*vs. Alabama (L, 3-6)	-	-	3.2	4	3	2	5	4	0	3.72	69
4/2	*GEORGIA TECH (L, 3-9)	-	-	3.0	5	З	З	З	З	0	4.43	60
4/5	#9 ARKANSAS (L, 6-9)	-	-	1.0	1	0	0	1	2	0	4.24	17
4/9	*JACKSONVILLE STATE (L, 6-11)	-	-	3.0	6	5	5	З	2	0	5.47	66
4/18	*#17 OLE MISS (W, 7-4)	-	-	2.2	5	4	1	1	2	0	5.28	63
4/26	at #4 Vanderbilt (L, 2-5)	-	-	0.1	0	0	0	0	0	0	5.22	1
4/27	at #4 Vanderbilt (L, 5-9)	-	-	1.1	2	1	1	0	1	0	5.28	19
5/4	ALABAMA (L, 6-7)	-	-	1.2	0	0	0	2	3	0	5.01	31
5/7	UAB (L, 4-6)	-	-	1.0	0	0	00	0	1	0	4.86	15

@AUBURNBASEBALL

RYAN WATSON'S CAREER APPEARANCES

*-Starter 2017 - FRESHMAN YEAR DEC QS IP H R ER BB SO HR ERA Date Opp (Res.) NP GEORGE WASHINGTON (L. 5-9) 2/18 - - 0.2 2 1 1 0 1 0 13.50 10 HOLY CROSS (W, 13-4) 2/26 _ -1.0 0 0 0 0 2 0 5.40 15 LIPSCOMB (W, 8-0) 2 3/3 --1.0 0 0 0 0 0 3.38 16 LIPSCOMB (L. 7-8) - -2 3/5 11 1 0 0 1 0 2.25 29 PRESBYTERIAN (L, 8-11) 3/10 -- 0.0 1 1 1 0 0 0 4.50 2 PRESBYTERIAN (W, 7-5) W -3/11 1.1 1 2 Π 2 1 0 3.38 37 3/14 UAB (W. 4-0) - - 2.0 0 0 0 0 2 Π 2.45 23 #5 FLORIDA (W, 14-3) 3/17 -- 2.2 2 1 1 0 2 0 2.70 28 3/21 at Georgia Tech (W, 7-4) --1.2 0 0 0 1 0 0 2.31 17 3/24 at Georgia (W, 2-1) -- 1.0 2 1 1 Ω 0 0 2.84 _ 3/28 vs. Alabama (W, 4-3) --2.2 10 0 2 3 0 2.35 43 4/2 *#6 SOUTH CAROLINA (W, 6-5) -- 2.0 4 1 1 0 1 0 2.60 33 4/8 at Texas A&M (L, 3-6) --1.0 31 1 1 0 0 2.95 23 4/11 at Samford (W, 16-15) -- 1.0 100 1 0 2.79 21 1 4/15 at Tennessee (W, 8-1) --1.0 2 1 0 3.10 1 1 1 16 4/18 at Kennesaw State (W, 15-7) -- 1.0 2 2 1 0 3.80 20 2 1 *#16 ARKANSAS (W, 11-6) 4/23 --52 3.0 2 0 0 0 4.07 43 5/7 ALABAMA (L, 9-11) L -1.1 22 1 0 2 0 4.21 27 5/9 at UAB (L, 2-8) -0.2 43 З 0 0 0 5.13 16 OLE MISS (L, 4-8) 5/20 1.0 0 0 0 0 0 0 4.94 15 5/25 vs. #13 Arkansas (L, 0-12) --2.2 31 1 2 1 0 4.80 50 32 0 6/5 at #16 Florida State (L, O-6) _ 1.1 2 0 0 5.17 23 2018 - SOPHOMORE YEAR Date Opp (Res.) DEC QS IP H R ER BB SO HR ERA NP LONGWOOD (W, 25-1) 2/17 1.0 0 0 0 0 0.00 0 1 13 --*GEORGIA STATE (W, 3-2) -0 2 4.70 2/20 3.1 52 2 0 47 at UAB (W, 11-8) 1 0 4.15 3/6 - 0.0 10 0 0 5 *MEMPHIS (W, 5-4) 3/14 -- 3.1 4 3 3 5.87 32 0 60 3/20 at Georgia Tech (L, 6-4) - 1.2 0 0 0 0 -1 3 4.82 25 at #8 Kentucky (L, 13-3) 3/25 - 1.0 0 1 -2 1 1 0 5.23 24 - 1.0 4/3 ALABAMA A&M (W. 19-5) 100 0 0 0 4.76 17 2019 - JUNIOR YEAR DEC QS IP H R ER BBSO HR Date Opp (Res.) FRA NP 2/16 GEORGIA SOUTHERN (L, 5-7) L - 3.1 2 2 2 0 2 1 5.40 44 2/20 ALABAMA A&M (W, 10-20 12 - - 1.0 0 0 0 0 1 Ω 4 15 2/23 at UCF (L, 1-6) - - 2.1 3 1 1 0 0 Ω 4.05 33 UT MARTIN (W, 15-9) 3/5 - - 2.0 2 1 1 1 1 0 4.15 31 3/17 #21 TENNESSEE (W, 5-3) - - 1.0 2 0 0 0 1 0 3.72 15 3/23 at #4 Mississippi State (L, 2-15) - - 1.0 4 5 5 2 0 Π 7.59 30 - - 0.2 2 1 3/26 vs. Alabama (L, 3-6) 1 1 0 0 7 94 21 3/30 at South Carolina (L, 0-4) - - 2.1 100 0 0 6.59 43 4 4/5 #9 ARKANSAS (L, 6-9) - - 2.2 1 0 0 0 0 5.51 43 4 JACKSONVILLE STATE (L, 6-11) - - 2.1 2 1 4/9 1 0 3 0 5.30 40 4/13 at #12 Texas A&M (W, 7-0) - - 0.2 1 0 5.12 10 0 1 0 0 4/14 at #12 Texas A&M (L, 1-4) - - 0.1 1 0 0 0 1 0 5.03 7 4/16 at #16 Georgia Tech (L, 6-11) - -1.2 4 2 2 3 3 0 5.48 45 *at Jacksonville State (W, 14-2) - - 3.1 4 1 4/23 1 2 5 1 5.11 54 at #4 Vanderbilt (L, 5-9) - - 1.0 1 0 1 15 4/27 0 1 0 4.91 ALABAMA (L, 6-7) - - 1.0 2 2 5/4 2 0 1 0 5.40 16 ALABAMA (W, 17-7) 5/5 - - 1.0 1 1 1 0 0 5.53 14 1 5/7 UAB (L, 4-6) - -1.1 0 0 0 2 1 0 5.28 29 - - 2.2 3 5/11 #7 GEORGIA (L, 8-10) З 2 2 3 0 5.40 47 5/18 at #20 LSU (W, 5-4) W - 1.1 1 0 0 0 1 0 5.18 19 5/22 vs. #2 Vanderbilt (L, 1-11) - - 0.2 2 0 0 0 5.35 12 1 1 5/31 vs. Coastal Carolina (W, 16-7) - - 2.2 3 2 2 0 5.45 50 15 at #14 North Carolina (L, 0-2) - - 2.2 3 0 0 5.08 47 6/9 1 2 0 6/19 vs. #7 Louisville (L, 3-5) -0 0 0 2 n 14 1.2 0 4.87



*-Starter

SUPERLATIVES AND MISCELLANEOUS NOTES

			JUPER	RLATIVES AND MISCELL	ANEOUS NOTES			
STARTS BY	POSIT	ION		STARTS B	Y ORD	R		
STARTING PITCH	IER		TEAM BATTING	AUBURN	OPPONENT	LEADOFF		
Tanner Burns	15	11-4	Runs in a game	17, vs. UA (5/5)	20, at MSU (3/24)	Judd Ward	48	25-23
Jack Owen	10	6-4	Runs in an inning	13, [1st] at UNC (6/10)	7, [8th] at MSU (3/23)	Will Holland	18	13-5
Brooks Fuller	8	4-4	Most Hits in a game	21, at MSU (3/24)	21, at MSU (3/24)			
Carson Skipper	8	5-3	Fewest Hits in a game	2, two times	2, UC (3/1)	2ND SPOT Ryan Bliss	26	12-14
Garrett Wade	7	4-3	Hits in an inning	9, [1st] at UNC (6/10)	6, three times	Steven Williams	26 16	12-14
Richard Fitts	5	1-4	2B in a game	5, seven times	8, at MSU (3/24)	Kason Howell	14	5-9
Bailey Horn	5	3-2	3B in a game	2, vs. AAMU (2/19)	1, six times	Will Holland	9	8-1
Elliott Anderson	3	1-2	HR in a game	3, three times	4, UCF (2/24)	Rankin Woley	1	1-0
Kyle Gray	3	1-2	SB in a game	6, vs. UT (3/17)	4, three times	,		
Davis Daniel	1	1-0	LOB in a game	16, vs. ARK (4/5)	18, ARK (4/5)	3RD SPOT		
Ryan Watson	1	1-0				Edouard Julien	30	16-14
			K in a game	13, four times	20, ARK (4/5)	Conor Davis	17	9-8
CATCHER			BB in a game	11, two times	13, ARK (4/5)	Rankin Woley	14	8-6
Matt Scheffler	59	34-25				Steven Williams	5	5-0
Chase Hall	7	4-3	TEAM PITCHING	AUBURN	OPPONENT	-1		
			K in a game	20, vs. ARK (4/5)	13, four times	CLEANUP		
FIRST BASE			BB in a game	13, vs. ARK (4/5)	11, two times	Conor Davis	17	7-10
Rankin Woley	64	37-27	Pitchers used	7, four times	8, UA (3/26)	Rankin Woley	16	12-4
Brody Moore	2	1-1	Total Quality Starts	10	20	Edouard Julien	14	8-6
						Will Holland	14	6-8
SECOND BASE			TEAM FIELDING	AUBURN	OPPONENT	Steven Williams	3	3-0
Ryan Bliss	64	36-28	Errors in a game	3, four times	4. two times	 Matt Scheffler 	2	2-0
Everett Lau	2	2-0	DP turned in a game	3, two times	4, at GT (6/1)	-TH CDOT		
				5, 190 111165	-,	<u>sTH SPOT</u>	20	7-13
THIRD BASE					OPPONENT	Matt Scheffler Conor Davis	20 14	7-13 8-6
Edouard Julien	65	37-28	IND. BATTING	AUBURN		Steven Williams	9	8-6 4-5
Ed Johnson	1	1-0	Hits in a game	4, two times	5, two times	Ryan Bliss	9 7	4-5 6-1
,			Runs in a game	4, Bliss vs. UGA (5/11)	4, three times	Edouard Julien	7	6-1
SHORTSTOP			2B in a game	2, five times	3, Brenning [UNA] (5/14)	Rankin Woley	5	3-2
Will Holland	64	36-28	3B in a game	1, nine times	1, six times	Will Holland	3	3-2
Ryan Bliss	2	2-0	HR in a game	2, two times	2, three times	Judd Ward	1	1-0
ityun biiss	-	20	RBI in a game	5, two times	5, four times		'	10
LEFT FIELD			XBH in a game	3, Davis vs. Louisville (6/19)	3, Brenning [UNA] (5/14)	6TH SPOT		
Judd Ward	62	35-27	SB in a game	2, nine times	2, three times	Rankin Woley	26	11-15
Conor Davis	2	2-0	BB in a game	3, seven times	3. seven times	Conor Davis	14	10-4
Brody Moore	2	1-1	HBP in a game	2, four times	2, two times	Ryan Bliss	12	8-4
BIOUY MOULE	2	1-1	2	,		Steven Williams	5	2-3
			K in a game	4, three times	4, six times	Edouard Julien	3	3-0
CENTER FIELD		26.27	Hitting Streak	10 g, three times	3 g, 42 times	Everett Lau	3	3-0
Kason Howell	63	36-27	Consec. G w/HR	Williams (5/31-6/1)	Five times	Kason Howell	1	1-0
Judd Ward	3	2-1				Matt Scheffler	1	0-1
			IND. PITCHING	AUBURN		Judd Ward	1	0-1
RIGHT FIELD			K by a starter	15, Burns vs. UC (3/1)	10, two times	,		
Steven Williams	64	37-27	K by a reliever	8, two times	7, Magwood [ISU] (4/9)	7TH SPOT		
Devin Warner	2	1-1	BB by a starter	6, Horn at UNC (6/9)	5, Linginfelter [UT] (3/16)	Kason Howell	21	14-7
			BB by a reliever	3, 12 times	5, two times	Ryan Bliss	12	9-3
DESIGNATED HIT	TER		IP by a starter	9.0, two times	8.2, Thomas [GT] (6/1)	Steven Williams	12	5-7
Conor Davis	60	32-28	IP by a scale	6.1, Fitts vs. UNA (5/14)		Will Holland	9	3-6
Everett Lau	6	6-0	ir by a reliever	0.1, FILLS VS. UNA (5/14)	5.2, Sandy [UNC] (6/10)	Edouard Julien	6	2-4
						Everett Lau	2	2-0
			MISCELLANEOUS	AUBURN		 Rankin Woley 	2	2-0
			Biggest comeback win	5, two times		Matt Scheffler	1	1-0
			Biggest blown lead loss			Devin Warner	1	0-1
			Largest margin of victor					
			Largest martin of defea			8TH SPOT		41.5
			Longest game, Time	5:40, vs. ARK (4/5 - G2)		Judd Ward	14	11-3
			Longest game, Time (9 i			Steven Williams	14	6-8
			Shortest game, Time (9			Kason Howell	12	8-4
			Longest game, Innings	15, vs. ARK (4/5 - G2)		Matt Scheffler	7	3-4
			Largest crowd, Home	4,096, vs. GS (2/16)		Ryan Bliss	5	1-4
			Largest crowd, Road			Edouard Julien	5	2-3
				12,343, at MSU (3/23)	novityada Dayly (C/1C)	Will Holland	4	2-2
			Largest crowd, Neutral	22,671 vs. MSU at TD An	nentrade Park (6/16)	Everett Lau	3	3-0 1-0
						Chase Hall	1	1-0
						Devin Warner	1	1-0
						9TH SPOT	70	21-7
						Matt Scheffler	28 15	21-7 8-7
						Kason Howell Will Holland	15 7	
						Chase Hall		1-6
							6	3-3
						Ryan Bliss Brody Mooro	4	2-2
			1			Brody Moore	4	2-2
						Edlohncon	1	1 0
						Ed Johnson Judd Ward	1 1	1-0 0-1

PITCHING NOTES

2019 BULLPEN BY NU	JMBERS
Total App	198
Saves/Opp	16/25
IR/IRS	190/77
BA Against	.252
ERA.	4.21
SAV Elliott Anderson Tanner Burns Richard Fitts Brooks Fuller Cody Greenhill Blake Schilleci Carson Skipper	25/0PP 0/1 0/1 2/3 12/16 0/1 2/2
INHERITED RUNNERS/	SCORED
Elliott Anderson	18/13
Tanner Burns	1/1
Richard Fitts	16/8
Brooks Fuller.	11/4
Peyton Glavine	8/2
Kyle Gray.	8/4
Cody Greenhill.	21/5
Bailey Horn	12/3
Will Morrison	28/7
Jack Owen	5/2
Blake Schilleci.	14/7
Carson Skipper	9/6
Garrett Wade	7/3
Ryan Watson.	32/12

1ST BATTER FACED/R	ETIRED
Elliott Anderson	27/15
Tanner Burns	1/1
Richard Fitts	16/9
Brooks Fuller	12/8
Kyle Gray	12/11
Cody Greenhill	28/19
Peyton Glavine	9/6
Bailey Horn	13/7
Will Morrison	24/17
Jack Owen	4/2
Blake Schilleci	12/9
Carson Skipper	9/5
Garrett Wade	8/4
Ryan Watson	23/15

RELIE	
Jack Owen	0.66
Garrett Wade	2.89
Elliott Anderson	3.29
Cody Greenhill	3.45
Richard Fitts	3.47
Brooks Fuller	3.94
Kyle Gray	3.94
Will Morrison	4.56
Ryan Watson	5.06
Bailey Horn	5.32
Peyton Glavine	5.62
Blake Schilleci	7.41
Carson Skipper	8.56
	13.50

BP SCORELESS IP (current	/long)
Elliott Anderson 4.0	15.2
Tanner Burns	0.1
Davis Daniel5.2	5.2
Richard Fitts0.1	11.1
Brooks Fuller	5.0
Peyton Glavine	4.1
Kvle Grav7.2	7.2
Cody Greenhill1.1	11.2
Ryan Hoerter2.0	2.0
Bailey Horn	6.2
Will Morrison0.2	7.0
Jack Owen 1.2	7.1
Blake Schilleci0.1	6.1
Carson Skipper	3.1
Garrett Wade 3.1	4.0
Ryan Watson4.2	6.1

Date	Opponent	ip	h	r	er	bb	SO	2b	3b	hr	wp	bk	hbp	dp	ibb	score	W -	sv era
Feb 15	GEORGIA SOUTHE	9.0	9	2	1	1	12	2	0	0	0	0	0	0	0	11-2	1-0	1 1.00
Feb 16	GEORGIA SOUTHE	13.0	12	7	7	3	11	1	0	2	4	0	1	1	1	5-7	1-1	1 3.27
Feb 17	GEORGIA SOUTHE	13.0	10	3	1	6	7	1	0	0	1	0	2	1	2	4-3	2-1	1 2.31
Feb 19	ALABAMA A&M	9.0	4	1	0	1	17	2	0	0	0	0	2	0	0	10-1	3-1	1 1.84
Feb 20	ALABAMA A&M	9.0	8	2	0	5	10	2	0	0	1	0	0	1	0	10-2	4-1	1 1.53
Feb 22	atUCF	9.0	5	1	1	4	10	1	0	0	0	0	1	0	0	4-1	5-1	2 1.45
Feb 23	atUCF	8.0	9	6	5	2	9	2	0	0	0	0	0	0	0	1-6	5-2	2 1.93
Feb 24	at UCF	9.0	11	9	9	3	3	1	0	4	0	0	2	2	0	13-9	6-2	2 2.73
Mar 01	CINCINNATI	9.0	2	0	0	0	15	1	0	0	0	0	0	0	0	5-0	7-2	2 2.45
Mar 02	CINCINNATI	9.0	3	0	0	1	11	1	0	0	0	0	0	0	0	5-0	8-2	3 2.23
Mar 02	CINCINNATI	9.0	8	5	4	1	11	3	0	2	1	0	0	0	0	9-5	9-2	4 2.38
Mar 05	UTMARTIN	9.0	10	9	6	5	3	5	0	0	0	0	2	0	0	15-9	10-2	4 2.66
Mar 06	UTMARTIN	9.0	3	0	0	3	15	0	0	0	2	0	1	0	0	2-0	11-2	5 2.47
Mar 08	TEXAS AT SAN AN	9.0	4	0	0	1	10	1	0	0	1	0	0	1	0	6-0	12-2	5 2.30
Mar 09	TEXAS AT SAN AN	9.0	4	0	0	0	7	0	0	0	0	0	0	1	0	5-0	13-2	5 2.15
Mar 09	TEXAS AT SAN AN	9.0	10	3	2	1	12	1	0	0	0	0	1	0	0	8-3	14-2	5 2.15
Mar 12	at South Alabama	9.0	6	2	2	5	16	0	0	2	0	1	0	0	0	6-2	15-2	5 2.14
*Mar 15	TENNESSEE	9.0	4	0	0	2	13	0	0	0	0	0	1	0	0	2-0	16-2	6 2.02
*Mar 16	TENNESSEE	9.0	6	2	2	3	8	0	0	1	0	0	0	0	0	5-2	17-2	6 2.02
*Mar 17	TENNESSEE	9.0	10	3	2	6	2	2	1	1	0	0	0	1	1	5-3	18-2	6 2.02
Mar 19	at UAB	9.0	7	5	4	7	9	2	0	0	0	0	0	0	0	13-5	19-2	6 2.11
*Mar 22	at Mississippi State	9.0	7	5	4	3	7	2	0	0	3	0	2	0	0	6-5	20-2	7 2.20
*Mar 23	at Mississippi State	8.0	20	15	14	8	7	5	0	1	1	0	0	1	0	2-15	20-3	7 2.70
*Mar 24	at Mississippi State	8.0	21	20	18	5	6	8	0	2	0	0	1	0	0	15-20	20-4	7 3.34
Mar 26	vs Alabama	8.0	10	6	5	8	5	3	0	0	1	0	1	1	0	3-6	20-5	7 3.42
*Mar 29	at South Carolina	9.0	4	2	1	3	8	0	0	1	0	0	0	1	0	4-2	21-5	8 3.33
*Mar 30	at South Carolina	8.0	4	4	2	7	8	1	0	1	2	0	0	0	0	0-4	21-6	8 3.29
*Mar 31	at South Carolina	9.0	11	5	5	4	4	2	0	2	1	0	0	1	0	7-5	22-6	9 3.35
Apr 02	GEORGIA TECH	9.0	9	9	9	9	9	3	0	0	3	0	2	0	0	3-9	22-7	9 3.55
*Apr 05	ARKANSAS	9.0	8	3	3	2	13	1	1	1	2	0	0	0	0	6-3	23-7	10 3.53
*Apr 05	ARKANSAS	15.0	14	9	8	11	20	3	1	2	2	0	1	0	2	6-9	23-8	10 3.59
*Apr 06	ARKANSAS	9.0	10	8	8	9	3	2	0	1	0	0	0	0	0	0-8	23-9	10 3.73
Apr 09	JACKSONVILLE ST	9.0	10	11	11	9	6	2	0	0	0	0	0	0	0	6-11	23-10	10 3.94
*Apr 12	at Texas A&M	8.0	8	4	4	1	10	4	0	0	2	0	0	1	0	0-4	23-11	10 3.96
*Apr 13	at Texas A&M	9.0	5	4		5	6		0	0	2	0	0	2	0	7-0	24-11	11 3.85
*Apr 14	at Texas A&M	8.0	8		4	1	8	0	0	1	1	0	0	0	0	1-4	24-12	11 3.86
Apr 16	at Georgia Tech	8.0	14 9	11	11	10	9	2	0	0	3	0	1	0	1	6-11 7-4	24-13	11 4.06
*Apr 18 *Apr 19	OLE MISS OLE MISS	9.0 9.0	11	4	1 5	1 5	12	1	0	0	0	0	1	1	0	3-5	25-13	12 3.98 12 4.01
*Apr 20	OLE MISS	10.0	8	5	5	3	7	1	0	3	1	0	0	2	0	6-5	26-14	12 4.01
Apr 23	at Jacksonville Stat	9.0	10	2	2	5	13	1	Ő	1	1	0	1	0	Ő	14-2	27-14	12 3.97
*Apr 25	at Vanderbilt	8.0	13	12	8	9	10	4	0	1	4	1	1	0	Ő	6-12	27-14	12 4.08
*Apr 26	at Vanderbilt	8.0	13	5	5	4	6	4	ŏ	1	2	ó	ò	3	ŏ	2-5	27-16	12 4.11
*Apr 27	at Vanderbilt	8.0	15	9	7	4	8	2	1	1	Ō	Ő	1	1	ŏ	5-9	27-17	12 4.18
*May 03	ALABAMA	9.0	7	1	1	3	5	1	0	ò	1	Ő	1	3	ŏ	5-1	28-17	12 4.11
*May 04	ALABAMA	9.0	11	7	5	6	8	2	Ő	ŏ	Ó	Ő	1	1	ŏ	6-7	28-18	12 4.13
*May 05	ALABAMA	9.0	14	7	7	3	7	1	ŏ	2	2	ŏ	ò	ò	ŏ	17-7	29-18	12 4.19
May 07	UAB	9.0	6	6	6	7	8	1	1	Ō	2	Õ	2	1	Ŏ	4-6	29-19	12 4.23
*May 10	GEORGIA	9.0	14	11	11	2	7	2	ò	2	1	ŏ	1	1	ŏ	2-11	29-20	12 4.37
*May 11	GEORGIA	10.0	8	3	3	1	9	1	ŏ	2	1	Ő	1	2	ŏ	4-3	30-20	12 4.33
*May 11	GEORGIA	9.0	12	10	ğ	3	ő	1	ŏ	2	1	ŏ	ò	ō	ŏ	8-10	30-21	12 4.42
May 14	NORTH ALABAMA	11.0	12	7	7	6	13	5	ŏ	Ō	1	Ő	ž	1	ŏ	8-7	31-21	12 4.45
*May 16	at LSU	8.0	10	7	6	ŏ	3	ŏ	ŏ	3	ò	ŏ	Ō	ò	ŏ	1-7	31-22	12 4.49
*May 17	at LSU	8.0	9	5	5	2	7	1	ŏ	ŏ	2	Ő	1	1	ŏ	1-5	31-23	12 4.51
*May 18	at LSU	11.0	11	4	3	3	6	3	ŏ	Ŏ	1	õ	ż	1	Õ	5-4	32-23	13 4.46
May 21	vs Tennessee	9.0	4	3	3	5	13	ŏ	ŏ	Ĭ.	3	ŏ	1	Ó	Ŏ	5-3	33-23	14 4.44
May 22	vs Vanderbilt	7.1	16	11	10	4	8	4	Ō	1	2	Ō	1	2	Ō	1-11	33-24	14 4.55
May 23	vs LSU	8.1	. 8	4	3	2	6	1	Ŏ	Ó	1	Ő	Ó	Ō	Ŏ	3-4	33-25	14 4.53
May 31	vs Coastal Carolina	9.0	10	7	7	4	13	ż	ŏ	2	2	Ő	2	Ő	Ŏ	16-7	34-25	14 4.57
Jun 01	at Georgia Tech	9.0	9	5	1	Ó	6	2	Ŏ	Ō	2	Ő	1	1	Ŏ	6-5	35-25	14 4.51
Jun 02	at Georgia Tech	9.0	3	1	1	1	8	Ō	Ō	1	Ō	Ō	Ó	2	Ō	4-1	36-25	15 4.45
Jun 08	at North Carolina	9.0	13	7	7	4	5	3	Ō	Ó	Ō	Ō	Õ	1	Ō	11-7	37-25	16 4.49
Jun 09	at North Carolina	9.0	8	2	2	9	7	Ō	Ō	0	1	1	0	1	Ō	0-2	37-26	16 4.46
Jun 10	at North Carolina	9.0	10	7	7	5	7	Ō	Ō	3	Ó	Ó	Ō	Ó	Ō	14-7	38-26	16 4.49
Jun 16	vs Mississippi State	8.2	12	5	3	6	3	2	0	0	0	0	1	1	1	4-5	38-27	16 4.47
Jun 19	vs Louisville	9.0	7	5	3	5	8	0	0	1	0	0	0	0	0	3-5	38-28	16 4.45
Totals		598.1	601	343	296	267	568	111	6	53	64	3	43	42	8	387-343	38-28	16 4.45

2019 Auburn Baseball Team Game-by-Game for Auburn (as of Feb 06, 2020) Pitching (All games)

AUBURN STARTING PITCHER BREAKDOWN Quality Run RS/ Auburn Starts Start Record Starter GS Support T. Burns 15 6 42 2.8 11-4 J. Owen 10 2 21 2.1 6-4 B. Fuller 8 1 11 1.4 4-4 C. Skipper 8 0 24 3.0 5-3 G R В Е Κ D R

G. Wade	7	0		16		2.3	4	4-3		Aubur	n Over	all Ranl	cings	1	Aub	urn S	SEC-C	nly R	ankin	ngs	
R. Fitts	5	0		4		0.8		1-4		Categor	y F	lank	No.		Cates	ory	R	ank		No.	
B. Horn	5	1		7		1.4	3	3-2		ERA	-	9th	4.45		ERA		1	Oth		5.20	
E. Anderson	3	0		7		1.8		1-2		Орр ВА		12th	.260		Орр В			l1th		284	
K. Gray	3	0		1		0.3		1-2		Hits Allov		14th	601		Hits A			2th		305	
D. Daniel	1	0		5		5.0		1-0		Walks		12th	267		Walks			3th		119	
R. Watson	1	0		5		5.0		1-0		Strikeout	S	8th	568		Strike	outs	1	l1th		233	
							AUB	URN	PITC	HING B	REAKI	OWN									
	W-L	ERA	IP	Н	R	ER	BB	K	HR	AVG		W-L	ERA	IP	Н	R	ER	BB	К	HR	AV
STARTERS	13-17	4.78	256.0	273	165	136	111	268	23	.271	ном	E 22-10	3.65	306.0	270	143	124	119	306	23	.23
RELIEVERS	25-11	4.21	342.1	328	178	160	156	300	30	.252	ROAD) 14-13	5.33	233.0	264	159	138	114	206	25	.28
TOTALS	38-28	4.45	598.1	601	343	296	267	568	53	.260	NEUT	. 2-5	5.16	59.1	67	41	34	34	56	5	.28





TEAM NOTES

HITTING NOTES

Auburn SEC-Only Rankings

Category Rank No.

Auburn Overall SEC Rankings

Category Rank No.

20	19 N				GAMES	
	2	3	4	5+	Total	
Ryan Bliss	18	4	-	-	22	
Conor Davis	17	5	-	-	22	
Judd Ward	13	7	-	-	20	
Rankin Woley	16	4	-	-	20	
Edouard Julien	15	3	-	-	18	
Steven Williams	14	2	1	-	17	
Kason Howell	13	2	-	-	15	
Will Holland	9	4	1	-	14	
Matt Scheffler	12	1	_	-	13	
Everett Lau	1	1	-	-	2	
Brody Moore	1	1	_	-	2	
Devin Warner	-	1	_	_	1	
		-		_		
CARE		<u>1UL</u> 3			GAMES Total	
Conor Davis	39	9	-	-	48	
Will Holland	29	11	2	-	42	
Edouard Julien	27	7	-	-	34	
Steven Williams	21	8	4	-	33	
Judd Ward	18	0 7		_	25	
Ryan Bliss	18	4	2	-	25	
,		4	-	-		
Rankin Woley	16		-	-	20	
Kason Howell	13	2	-	-	15	
Matt Scheffler	12	1	-	-	13	
Everett Lau	1	1	-	-	2	
Brody Moore	1	1	-	-	2	
Devin Warner	-	1	-	-	1	
20					GAMES	
		3		5+	Total	
Edouard Julien	10	8	1	-	19	
Rankin Woley	9	4	-	-	13	
Ryan Bliss	8	2	1	-	11	
Steven Williams	4	4	-	1	9	
Conor Davis	5	1	2	-	8	
Will Holland	7	1	-	-	8	
ludd Ward	ŝ	3	1	_	7	
Matt Scheffler	3	1		-	4	
Kason Howell	1	1	_	_	2	
Everett Lau	-	-	-	1	1	
	-		-	1		
Devin Warner	-	1	-	-	1	
Chase Hall	1	-	-	-	1	
CARE					GAMES Total	
Edouard Julien	15	15	7	+ -	37	
Will Holland	17	8	2	-	27	
Conor Davis	16	5	4	1	26	
Steven Williams	11			2	23	
Rankin Woley	9	4		2	13	
,	-			-	-	
Ryan Bliss	8	2	1 1	-	11 a	
Judd Ward	5	3	1	-	9	
Matt Scheffler	3	1	-	-	4	
Kason Howell	1	1	-	-	2	
Chase Hall	1	-	-	-	1	
Everett Lau	-	-	-	1	1	
Devin Warner	-	1	-	-	1	
		CA	RE		TARTS	
				ſ	onsec.	
	Car					
Will Holland	1	70			36	
Conor Davis	1 1	70 47			36 51	
Conor Davis Steven Williams	1 1 1	70 47 29			36 51 8	
Conor Davis	1 1 1	70 47			36 51 8 62	
Conor Davis Steven Williams	1 1 1 1	70 47 29			36 51 8	
Conor Davis Steven Williams Edouard Julien	1 1 1 1	70 47 29 24			36 51 8 62	l
Conor Davis Steven Williams Edouard Julien Judd Ward	1 1 1 1	70 47 29 24 88			36 51 8 62 53	
Conor Davis Steven Williams Edouard Julien Judd Ward Ryan Bliss	1 1 1 1	70 47 29 24 88 66			36 51 62 53 66	i
Conor Davis Steven Williams Edouard Julien Judd Ward Ryan Bliss Rankin Woley	1 1 1 1	70 47 29 24 88 66 64			36 51 62 53 66 19	
Conor Davis Steven Williams Edouard Julien Judd Ward Ryan Bliss Rankin Woley Kason Howell	1 1 1 1	70 47 29 24 88 66 64 63			36 51 62 53 66 19 14	
Conor Davis Steven Williams Edouard Julien Judd Ward Ryan Bliss Rankin Woley Kason Howell Matt Scheffler Everett Lau	1 1 1 1	70 47 29 24 88 66 64 63 59			36 51 62 53 66 19 14	L 1
Conor Davis Steven Williams Edouard Juliams Judd Ward Ryan Bliss Rankin Woley Kason Howell Matt Scheffler Everett Lau Chase Hall	1 1 1 1	70 47 29 24 88 66 64 63 59 8			36 51 62 53 66 19 14	
Conor Davis Steven Williams Edouard Julien Judd Ward Ryan Bliss Rankin Woley Kason Howell Matt Scheffler Everett Lau	1 1 1 1	70 47 29 24 88 66 64 63 59 8 7			36 51 62 53 66 19 14	L 1
Conor Davis Steven Williams Edouard Julien Judd Ward Ryan Bliss Rankin Woley Kason Howell Matt Scheffler Everett Lau Chase Hall Brody Moore	1 1 1 1	70 47 29 24 88 66 63 63 59 8 7 4			36 51 62 53 66 19 14	

	Avg. 91			Y		ank 9th	.244	
	5		Avg.					
		h 606	Hits			9th	251	
	2B 41		2B			-5th	46	
	HR T-1		HR			Oth	21	
	BB 91	:h 280	BB		1.	-9th	99	
		2019 AUBUR			NC			
No.	Plaver (#)	Opponent (Dat				ts Inn.	Pi	tcher
1	Edouard Julien (1)	Georgia Southe		0	0	7th		ards (R)
2	Edouard Julien (2)	Alabama A&M		0	Õ	5th		doza (L)
3	Judd Ward (1)	Alabama A&M		0	Õ	8th		eroa (R)
4	Edouard Julien (3)	Alabama A&M		1	2	8th		eroa (R)
5	Edouard Julien (4)	at UCF (2/22)	(2) 20)	1	0	2nd	Schuern	
6	Conor Davis (1)	at UCF (2/24)		1	Ō	2nd		picer (R)
7	Steven Williams (1)	at UCF (2/24)		1	1	3rd		picer (R)
8	Rankin Woley (1)	at UCF (2/24)		0	2	4th		clair (R)
9	Steven Williams (2)	Cincinnati (3/1)		1	1	7th		wver (L)
10	Ryan Bliss (1)	Cincinnati (3/2)		0	2	Зrd		tcho (L)
11	Edouard Julien (5)	UT Martin (3/5)		0	1	4th		non (R)
12	Everett Lau (1)	UT Martin (3/5)		2	1	7th		erty (R)
13	Conor Davis (2)	UT Martin (3/6)		0	2	4th		gton (R)
14	Matt Scheffler (1)	UTSA (3/9)		0	2	5th		oust (R)
15	Conor Davis (3)	at UAB (3/19)		3	2	5th		sson (R)
16	Steven Williams (3)	at Mississippi S	State (3/22)	0	1	6th		mall (L)
17	Rankin Woley (2)	at Mississippi S		0	1	6th		mall (L)
18	Steven Williams (4)			1	0	4th		Price (R)
19	Judd Ward (2)	at Mississippi S		2	1	7th		rdon (R)
20	Will Holland (1)	at South Caroli		1	1	2nd		100k (R)
21	Edouard Julien (6)	at South Caroli	na	2	2	2nd	Trir	ngali (R)
22	Will Holland (2)	Arkansas (4/5)		1	0	5th	No	land (R)
23	Edouard Julien (7)	Jacksonville Sta	ate (4/9)	1	1	1st	Willing	ham (R)
24	Conor Davis (4)	at Texas A&M (4/13)	1	1	1st		Lacy (L)
25	Edouard Julien (8)	Ole Miss (4/18)		0	2	7th	М	yers (R)
26	Conor Davis (5)	Ole Miss (4/19)		0	0	2nd		hazy (L)
27	Will Holland (3)	Ole Miss (4/19)		0	2	4th		hazy (L)
28	Conor Davis (6)	Ole Miss (4/19)		0	0	6th		hazy (L)
29	Will Holland (4)	at Vanderbilt (4		0	2	6th		man (R)
30	Rankin Woley (3)	at Vanderbilt (4	1/27)	2	0	8th		Eder (L)
31	Steven Williams (5)			2	1	8th		ainer (R)
32	Will Holland (5)	Alabama (5/5)		1	1	8th		man (R)
33	Judd Ward (3)	Georgia (5/10)		0	2	5th		ocey (R)
34	Will Holland (6)	Georgia (5/11)	([(1 4)	0	1	2nd		cock (R)
35 36	Steven Williams (6) Will Holland (7)	North Alabama North Alabama		2 0	2 2	2nd 5th		icour (L)
37	Will Holland (8)	at LSU (5/17)	1 (5/14)	0	2	5th		man (R) eaux (R)
38	Ryan Bliss (2)	at LSU (5/18)		0	1	6th		rson (R)
39	Matt Scheffler (2)	at LSU (5/18)		1	1	9th		Hess (R)
40	Judd Ward (4)	vs. Tennessee ((5 / 21)	1	1	7th		well (R)
41	Will Holland (9)	vs. Vanderbilt (Ö	2	4th		man (R)
42	Steven Williams (7)	vs. Coastal Card		2	1	4th		iano (L)
43	Conor Davis (7)	vs. Coastal Card		0	2	6th		entry (L)
44	Ryan Bliss (3)	at Georgia Tech		0	1	1st		mas (L)
45	Steven Williams (8)			2	2	9th		mas (L)
46	Steven Williams (9)	at North Carolir		1	1	5th		aum (R)
47	Edouard Julien (9)	at North Carolir		2	2	9th		Brien (L)
48	Judd Ward (5)	at North Carolir		2	2	1st	Bi	utler (R)
49	Edouard Julien (10)	vs. Mississippi			2	2nd		mall (L)
50	Conor Davis (8)	vs. Louisville (6	/19)	0	1	9th	К	irian (L)
	AUBU	RN CAREER HO	OME RUN B	RE	AKD	OWN		

		AUBUR	N CAREER	HOME RU	JN BREAKD	OWN		
	1R	2R	3R	GS	Career	Home	Road	Last
Bliss	3				3	1	2	6/1/19
Davis	5	2	3	1	11	6	5	6/19/19
Holland	15	8	1		24	14	10	5/22/19
Julien	7	7	10	3	27	14	13	6/16/19
Lau			1		1	1		3/5/19
Scheffler	1	1			2	1	1	5/18/19
Ward	2	1	2	0	5	2	3	6/10/19
Williams	6	7	7	1	21	10	11	6/8/19
Woley	2		1		3		3	4/27/19

r	HITT urrent		TREAKS Career
 Ryan Bliss	1	10	Lareer 10
Conor Davis	1	10	11
Matt Scheffler	3	10	10
Judd Ward	-	7	7
Edouard Julien Will Holland	3 1	6 5	6 8
Kason Howell	3	5	5
Steven Williams	2	5	6
Rankin Woley	-	5	5
Ed Johnson	-	2	2
Everett Lau	-	2	2
Brody Moore Chase Hall	-	2 2	2 2
Brett Olson	1	1	1
Devin Warner	1	1	1
			TREAKS
 Steven Williams	urrent 9	19	<u>Career</u> 25
Judd Ward	-	18	18
Conor Davis	5	17	19
Kason Howell	11	17	17
Rankin Woley	- 4	17 12	17 13
Matt Scheffler Edouard Julien	4 11	13 11	13 14
Ryan Bliss	1	10	14
Will Holland	8	9	18
Everett Lau	-	5	5
Chase Hall	-	3	3
Ed Johnson	-	3	3
Brody Moore Brett Olson	- 2	2 2	2 2
Devin Warner	1	2	1
	-		
Player		BU	<u>NT HITS</u> No.
<u>Player</u> Judd Ward			
Ryan Bliss			
Matt Scheffler			2
Will Holland			
Kason Howell			
Edouard Julien TOTAL			
101AL			-
Disuer		SAC	BUNTS
<u>Player</u> Judd Ward			<u>No.</u>
Kason Howell			
Steven Williams			
Matt Scheffler			4
Will Holland			
Ryan Bliss			
TOTAL			23
		<u>S</u> /	C FLIES
<u>Player</u>			No.
Ryan Bliss			
Kason Howell Edouard Julien			
Steven Williams			
Rankin Woley			3
Matt Scheffler			2
Judd Ward			
Will Holland			
TOTAL			27
	OUTF	IELD /	ASSISTS
Player			No.
Judd Ward			
Steven Williams Kason Howell			
Brody Moore			
TOTAL			
			-

	PINCH HITS
Player	No.
Ed Johnson	1
Everett Lau	
Brody Moore	1
TOTAL	3

@AUBURNBASEBALL

			AUBUR	N 2019 GA	ME-BY-GA	ME STARTI	NG LINEU	PS			
DATE	OPP	1	2	3	4	5	6	7	8	9	SP
2/15	Georgia Southern	Ward	Holland	Williams	Woley	Julien	Davis	Bliss	Howell	Scheffler	Daniel
2/16	Georgia Southern	Holland	Williams	Woley	Julien	Davis	Bliss	Howell	Scheffler	Ward	Burns
2/17	Georgia Southern	Ward	Holland	Williams	Woley	Julien	Davis	Bliss	Howell	Hall	Gray
2/19	Alabama A&M	Ward	Holland	Williams	Woley	Bliss	Howell	Lau	Hall	Johnson	Skipper
2/20	Alabama A&M	Ward	Woley	Williams	Davis	Julien	Bliss	Howell	Lau	Scheffler	Fuller
2/22	at UCF	Ward	Holland	Williams	Woley	Julien	Davis	Bliss	Howell	Scheffler	Burns
2/23	at UCF	Ward	Holland	Julien	Woley	Williams	Davis	Bliss	Howell	Hall	Gray
2/24	at UCF	Ward	Holland	Julien	Woley	Williams	Davis	Bliss	Howell	Scheffler	Horn
3/1	Cincinnati	Ward	Holland	Julien	Woley	Williams	Davis	Bliss	Howell	Scheffler	Burns
3/2	Cincinnati	Ward	Holland	Julien	Williams	Woley	Davis	Bliss	Howell	Scheffler	Owen
3/3	Cincinnati	Ward	Holland	Julien	Woley	Williams	Davis	Bliss	Howell	Scheffler	Skipper
3/5	UT Martin	Holland	Williams	Julien	Woley	Bliss	Lau	Howell	Ward	Scheffler	Horn
3/6	UT Martin	Holland	Williams	Julien	Woley	Bliss	Davis	Howell	Lau	Scheffler	Wade
3/8	UTSA	Holland	Williams	Julien	Woley	Bliss	Davis	Howell	Ward	Scheffler	Burns
3/9	UTSA	Holland	Williams	Julien	Woley	Bliss	Lau	Howell	Ward	Scheffler	Owen
3/10	UTSA	Holland	Williams	Julien	Woley	Bliss	Davis	Howell	Ward	Hall	Skipper
3/12	at South Alabama	Holland	Williams	Woley	Julien	Davis	Bliss	Howell	Ward	Scheffler	Wade
3/15	Tennessee*	Holland	Williams	Woley	Julien	Davis	Bliss	Howell	Ward	Scheffler	Burns
3/16	Tennessee*	Holland	Williams	Woley	Julien	Davis	Bliss	Howell	Ward	Scheffler	Owen
3/17	Tennessee*	Holland	Williams	Woley	Julien	Davis	Bliss	Howell	Ward	Scheffler	Skipper
3/19	at UAB	Holland	Williams	Woley	Julien	Davis	Bliss	Howell	Ward	Scheffler	Wade
3/22	at Mississippi State*	Holland	Williams	Woley	Julien	Davis	Bliss	Howell	Ward	Scheffler	Burns
3/23	at Mississippi State*	Holland	Williams	Woley	Julien	Davis	Bliss	Howell	Ward	Scheffler	Skipper
3/24	at Mississippi State* vs. Alabama%	Holland	Williams Williams	Woley	Julien	Davis	Bliss	Howell	Ward	Scheffler Scheffler	Anderson Wade
3/26 3/29	at South Carolina*	Holland Holland	Williams	Woley	Julien Julien	Davis Davis	Bliss	Howell Howell	Ward Ward	Scheffler	Burns
3/30	at South Carolina*	Ward	Howel	Woley Julien	Woley	Williams	Bliss Davis	Holland	Bliss	Scheffler	Fuller
3/30	at South Carolina*	Ward	Howel	Julien	Woley	Williams	Davis	Holland	Bliss	Scheffler	Skipper
4/2	Georgia Tech	Ward	Howel	Julien	Woley	Williams	Davis	Holland	Bliss	Scheffler	Wade
4/4	Arkansas*	Ward	Howell	Woley	Julien	Davis	Williams	Bliss	Lau	Scheffler	Burns
4/5	Arkansas*	Ward	Howell	Woley	Julien	Davis	Williams	Holland	Bliss	Scheffler	Fuller
4/6	Arkansas*	Ward	Howell	Woley	Julien	Davis	Williams	Holland	Bliss	Hall	Fitts
4/9	Jacksonville State	Ward	Howell	Julien	Davis	Bliss	Scheffler	Williams	Holland	Moore	Wade
4/12	at Texas A&M*	Holland	Howell	Julien	Davis	Woley	Ward	Bliss	Williams	Scheffler	Burns
, 4/13	at Texas A&M*	Holland	Howell	Julien	Davis	Ward	Woley	Bliss	Williams	Scheffler	Fuller
4/14	at Texas A&M*	Ward	Howell	Julien	Davis	Scheffler	Woley	Bliss	Williams	Holland	Fitts
4/16	at Georgia Tech	Ward	Howell	Julien	Davis	Scheffler	Woley	Holland	Williams	Bliss	Skipper
4/18	Ole Miss*	Ward	Howell	Julien	Davis	Scheffler	Woley	Holland	Williams	Bliss	Wade
4/19	Ole Miss*	Ward	Howell	Julien	Woley	Scheffler	Davis	Williams	Holland	Bliss	Burns
4/20	Ole Miss*	Ward	Howell	Julien	Davis	Williams	Woley	Scheffler	Holland	Bliss	Fuller
4/23	at Jacksonville State	Ward	Bliss	Julien	Davis	Holland	Woley	Lau	Warner	Hall	Watson
4/25	at Vanderbilt*	Ward	Bliss	Julien	Davis	Scheffler	Woley	Howell	Williams	Holland	Burns
4/26	at Vanderbilt*	Ward	Bliss	Julien	Davis	Scheffler	Woley	Howell	Williams	Holland	Fitts
4/27	at Vanderbilt*	Ward	Bliss	Julien	Davis	Scheffler	Woley	Howell	Williams	Holland	Fuller
5/3	Alabama*	Ward	Bliss	Julien	Davis	Scheffler	Woley	Williams	Howell	Holland	Owen
5/4	Alabama*	Ward	Bliss	Julien	Davis	Scheffler	Woley	Williams	Howell	Holland	Fuller
5/5	Alabama*	Ward	Bliss	Julien	Davis	Scheffler	Williams	Howell	Holland	Moore	Fitts
5/7	UAB	Ward	Bliss	Julien	Davis	Scheffler	Woley	Williams	Howell	Holland	Skipper
5/10	Georgia*	Ward	Bliss	Julien	Davis	Scheffler	Woley	Holland	Williams	Howell	Owen
5/11	Georgia*	Ward	Bliss	Davis	Scheffler	Holland	Woley	Julien	Williams	Howell	Burns
5/12	Georgia*	Ward	Bliss	Davis	Holland	Scheffler	Woley	Julien	Williams	Moore	Fitts
5/14	North Alabama*	Ward	Bliss	Davis	Scheffler	Holland	Woley	Julien	Williams	Moore	Fuller
5/16	at LSU*	Ward	Bliss	Davis	Holland	Scheffler	Woley	Williams	Julien	Howell	Anderson
5/17	at LSU*	Ward	Bliss	Davis	Holland	Scheffler	Woley	Williams	Julien	Howell	Owen
5/18	at LSU*	Ward	Bliss	Davis	Holland	Scheffler	Woley	Williams	Julien	Howell	Burns
5/21	vs. Tennessee^	Ward	Bliss	Davis	Holland	Scheffler	Woley	Williams	Julien	Howell	Anderson
5/22	vs. Vanderbilt^ vs. LSU^	Ward	Bliss	Davis	Holland	Woley Scheffler	Williams	Julien	Howell	Hall	Gray
5/23		Ward Ward	Bliss	Davis	Holland		Woley	Warner	Julien Williams	Howell	Owen
5/31 6/1	vs. Coastal Carolina#	Ward Ward	Bliss	Davis Davis	Holland	Scheffler	Julien	Woley	Williams	Howell	Owen
6/1 6/2	at Georgia Tech# at Georgia Tech#	Ward Ward	Bliss	Davis	Holland	Scheffler	Julien	Woley Williams	Williams Schofflor	Howell	Burns
6/2	at Georgia Tech# at North Carolina\$	Ward Ward	Bliss	Davis Davis	Holland	Julien	Woley	Williams	Scheffler Schofflor	Howell	Horn
6/8 6/9	at North Carolina\$ at North Carolina\$	Ward Ward	Bliss	Davis	Holland	Julien Julien	Woley Woley	Williams Williams	Scheffler Schofflor	Howell	Owen
	at North Carolina\$ at North Carolina\$	Ward Ward	Bliss Bliss	Davis Davis	Holland	Woley	Julien	Williams Holland	Scheffler Scheffler	Howell Howell	Horn
6/10 6/16	vs. Mississippi State@	Ward	Bliss	Davis Davis	Williams Holland	Williams	Woley	Julien	Scheffler	Howell	Burns Owen
6/16 6/19	vs. Louisville@	Ward	Bliss	Davis Davis	Holland	Williams	Woley	Julien	Scheffler	Howell	Horn
515	J. LOUIJVIIICC	vvaiu	כנוום	Davis	nonanu	vviiidili5	woley	juliell	Schenner	HOWEII	nom

* - SEC Game

* - SEL Game
% - MAX Capital City Classic (Montgomery, Ala.)
* - SEC Tournament (Hoover, Ala.)
- Atlanta Regional (Atlanta, Ga.)
\$ - Chapel Hill Super Regional (Chapel Hill, N.C.)
@ - College World Series (Omha, Neb.)





			AUE	BURN 201	9 GAME-E	BY-GAME S	TARTERS				
DATE	OPP	SP	С	1B	2B	3B	SS	LF	CF	RF	DH
2/15	Georgia Southern	Daniel	Scheffler	Woley	Bliss	Julien	Holland	Ward	Howell	Williams	Davis
2/16	Georgia Southern	Burns	Scheffler	Woley	Bliss	Julien	Holland	Ward	Howell	Williams	Davis
2/17	Georgia Southern	Gray	Hall	Woley	Bliss	Julien	Holland	Ward	Howell	Williams	Davis
/19	Alabama A&M	Skipper	Hall	Woley	Bliss	Johnson	Holland	Ward	Howell	Williams	Lau
/20	Alabama A&M	Fuller	Scheffler	Woley	Lau	Julien	Bliss	Ward	Howell	Williams	Davis
/22	at UCF	Burns	Scheffler	Woley	Bliss	Julien	Holland	Ward	Howell	Williams	Davis
, /23	at UCF	Gray	Hall	Woley	Bliss	Julien	Holland	Ward	Howell	Williams	Davis
/24	at UCF	Horn	Scheffler	Woley	Bliss	Julien	Holland	Ward	Howell	Williams	Davis
/1	Cincinnati	Burns	Scheffler	Woley	Bliss	Julien	Holland	Ward	Howell	Williams	Lau
/2	Cincinnati	Owens	Scheffler	Woley	Bliss	Julien	Holland	Ward	Howell	Williams	Davis
/3	Cincinnati	Skipper	Scheffler	Woley	Bliss	Julien	Holland	Ward	Howell	Williams	Davis
/5	UT Martin	Horn	Scheffler	Woley	Bliss	Julien	Holland	Ward	Howell	Williams	Lau
/6	UT Martin	Wade	Scheffler	Woley	Bliss	Julien	Holland	Davis	Howell	Williams	Lau
				,							
/8	UTSA	Burns	Scheffler	Woley	Bliss	Julien	Holland	Ward	Howell	Williams	Davis
/9	UTSA	Owen	Scheffler	Woley	Bliss	Julien	Holland	Ward	Howell	Williams	Lau
/10	UTSA	Skipper	Hall	Woley	Bliss	Julien	Holland	Ward	Howell	Williams	Davis
/12	at South Alabama	Wade	Scheffler	Woley	Bliss	Julien	Holland	Ward	Howell	Williams	Davis
/15	Tennessee*	Burns	Scheffler	Woley	Bliss	Julien	Holland	Ward	Howell	Williams	Davis
/16	Tennessee*	Owen	Scheffler	Woley	Bliss	Julien	Holland	Ward	Howell	Williams	Davis
/17	Tennessee*	Skipper	Scheffler	Woley	Bliss	Julien	Holland	Ward	Howell	Williams	Davis
/19	at UAB	Wade	Scheffler	Woley	Bliss	Julien	Holland	Ward	Howell	Williams	Davis
/22	at Mississippi State*	Burns	Scheffler	Woley	Bliss	Julien	Holland	Ward	Howell	Williams	Davis
/23	at Mississippi State*	Skipper	Scheffler	Woley	Bliss	Julien	Holland	Ward	Howell	Williams	Davis
/24	at Mississippi State*	Anderson	Scheffler	Woley	Bliss	Julien	Holland	Ward	Howell	Williams	Davis
/26	vs. Alabama%	Wade	Scheffler	Woley	Bliss	Julien	Holland	Ward	Howell	Williams	Davis
/29	at South Carolina*	Burns	Scheffler	Woley	Bliss	Julien	Holland	Ward	Howell	Williams	Davis
/30	at South Carolina*	Fuller	Scheffler	Woley	Bliss	Julien	Holland	Ward	Howell	Williams	Davis
/31	at South Carolina*	Skipper	Scheffler	Woley	Bliss	Julien	Holland	Ward	Howell	Williams	Davis
/2	Georgia Tech	Wade	Scheffler	Woley	Bliss	Julien	Holland	Ward	Howell	Williams	Davis
/4	Arkansas*	Burns	Scheffler	Woley	Lau	Julien	Bliss	Ward	Howell	Williams	Davis
/5	Arkansas*	Fuller	Scheffler	Woley	Bliss	Julien	Holland	Ward	Howell	Williams	Davis
/6	Arkansas*	Fitts	Hall	Woley	Bliss	Julien	Holland	Ward	Howell	Williams	Davis
/9	Jacksonville State	Wade	Scheffler	Moore	Bliss	Julien	Holland	Ward	Howell	Williams	Davis
			Scheffler								
/12	at Texas A&M*	Burns		Woley	Bliss	Julien	Holland	Ward	Howell	Williams	Davis
/13	at Texas A&M*	Fuller	Scheffler	Woley	Bliss	Julien	Holland	Ward	Howell	Williams	Davis
/14	at Texas A&M*	Fitts	Scheffler	Woley	Bliss	Julien	Holland	Ward	Howell	Williams	Davis
/16	at Georgia Tech	Skipper	Scheffler	Woley	Bliss	Julien	Holland	Ward	Howell	Williams	Davis
/18	Ole Miss*	Wade	Scheffler	Woley	Bliss	Julien	Holland	Ward	Howell	Williams	Davis
/19	Ole Miss*	Burns	Scheffler	Woley	Bliss	Julien	Holland	Ward	Howell	Williams	Davis
/20	Ole Miss*	Fuller	Scheffler	Woley	Bliss	Julien	Holland	Ward	Howell	Williams	Davis
/23	at Jacksonville State	Watson	Hall	Woley	Bliss	Julien	Holland	Davis	Ward	Warner	Lau
/25	at Vanderbilt*	Burns	Scheffler	Woley	Bliss	Julien	Holland	Ward	Howell	Williams	Davis
/26	at Vanderbilt*	Fitts	Scheffler	Woley	Bliss	Julien	Holland	Ward	Howell	Williams	Davis
/27	at Vanderbilt*	Fuller	Scheffler	Woley	Bliss	Julien	Holland	Ward	Howell	Williams	Davis
/3	Alabama*	Owen	Scheffler	Woley	Bliss	Julien	Holland	Ward	Howell	Williams	Davis
/4	Alabama*	Fuller	Scheffler	Woley	Bliss	Julien	Holland	Ward	Howell	Williams	Davis
/5	Alabama*	Fitts	Scheffler	Moore	Bliss	Julien	Holland	Ward	Howell	Williams	Davis
/7	UAB	Skipper	Scheffler	Woley	Bliss	Julien	Holland	Ward	Howell	Williams	Davis
/10	Georgia*	Owen	Scheffler	Woley	Bliss	Julien	Holland	Ward	Howell	Williams	Davis
/11	Georgia*	Burns	Scheffler	Woley	Bliss	Julien	Holland	Ward	Howell	Williams	Davis
/12	Georgia*	Fitts	Scheffler	Woley	Bliss	Julien	Holland	Moore	Ward	Williams	Davis
/12 /14	North Alabama*	Fuller	Scheffler	Woley	Bliss	Julien	Holland	Moore	Ward	Williams	Davis
			Scheffler								
/16	at LSU*	Anderson		Woley	Bliss	Julien	Holland	Ward	Howell	Williams	Davis
/17	at LSU*	Owen	Scheffler	Woley	Bliss	Julien	Holland	Ward	Howell	Williams	Davis
/18	at LSU*	Burns	Scheffler	Woley	Bliss	Julien	Holland	Ward	Howell	Williams	Davis
/21	vs. Tennessee^	Anderson	Scheffler	Woley	Bliss	Julien	Holland	Ward	Howell	Williams	Davis
/22	vs. Vanderbilt^	Gray	Hall	Woley	Bliss	Julien	Holland	Ward	Howell	Williams	Davis
/23	vs. LSU [^]	Owen	Scheffler	Woley	Bliss	Julien	Holland	Ward	Howell	Warner	Davis
/31	vs. Coastal Carolina#	Owen	Scheffler	Woley	Bliss	Julien	Holland	Ward	Howell	Williams	Davis
/1	at Georgia Tech#	Burns	Scheffler	Woley	Bliss	Julien	Holland	Ward	Howell	Williams	Davis
i/2	at Georgia Tech#	Horn	Scheffler	Woley	Bliss	Julien	Holland	Ward	Howell	Williams	Davis
5/8	at North Carolina\$	Owen	Scheffler	Woley	Bliss	Julien	Holland	Ward	Howell	Williams	Davis
5/9	at North Carolina\$	Horn	Scheffler	Woley	Bliss	Julien	Holland	Ward	Howell	Williams	Davis
, - 5/10	at North Carolina\$	Burns	Scheffler	Woley	Bliss	Julien	Holland	Ward	Howell	Williams	Davis
	· · · · · · · · · · · · · · · · · · ·										
5/16	vs. Mississippi State@	Owen	Scheffler	Woley	Bliss	Julien	Holland	Ward	Howell	Williams	Davis

* - SEC Game

* - SEL Game
 % - MAX Capital City Classic (Montgomery, Ala.)
 * - SEC Tournament (Hoover, Ala.)
 # - Atlanta Regional (Atlanta, Ga.)
 \$ - Chapel Hill Super Regional (Chapel Hill, N.C.)
 @ - College World Series (Omaha, Neb.)





OVERALL STATS



2019 Auburn Baseball Overall Statistics for Auburn (as of Jun 19, 2019) (All games Sorted by Batting avg)



Record: 38-28 Home: 22-10 Away: 14-13 Neutral: 2-5 SEC: 14-16

	l																						
Player	avg	gp-gs	ab	r	h	2b	<u>3b</u>	hr	rbi	tb	slg%	bb	hp	SO	gdp	ob%	sf	sh	sb-att	ро	а	е	fld%
24 Davis, Conor	.290	63-62	252	35	73	14	1	8	36	113	.448	21	3	65	6	.351	0	0	2-2	4	0	0	1.000
9 Bliss, Ryan	.281	66-66	249	50	70	11	1	3	37	92	.369	36	2	46	5	.367	7	2	11-13	111	179	7	.976
4 Woley, Rankin	.277	64-64	256	36	71	17	1	3	45	99	.387	19	5	68	10	.336	3	0	2-2	514	42	2	.996
1 Ward, Judd	.272	66-65	257	42	70	12	2	5	34	101	.393	37	7	61	2	.377	1	6	5-7	132	9	5	.966
16 Howell, Kason	.262	63-63	225	31	59	10	0	0	28	69	.307	22	7	49	3	.340	5	4	14-16	169	2	3	.983
6 Scheffler, Matt	.260	61-59	219	30	57	12	0	2	28	75	.342	17	7	26	3	.331	2	4	5-6	493	51	6	.989
10 Julien, Edouard	.258	65-65	236	52	61	14	1	10	57	107	.453	46	7	76	3	.388	5	0	3-5	30	79	12	.901
41 Williams, Steven	.247	65-64	235	40	58	8	2	9	36	97	.413	38	3	64	2	.355	3	4	3-3	122	3	4	.969
17 Holland, Will	.246	64-64	232	48	57	9	0	9	32	93	.401	35	14	62	7	.376	1	3	15-18	68	165	15	.940
38 Olson, Brett	1.000	2-0	1	0	1	0	0	0	0	1	1.000	1	0	0	0	1.000	0	0	0-0	1	0	0	1.000
19 Moore, Brody	.333	13-4	27	6	9	1	1	0	4	12	.444	2	0	5	2	.379	0	0	0-1	26	6	0	1.000
7 Johnson, Ed	.286	6-1	7	0	2	0	0	0	0	2	.286	1	0	2	0	.375	0	0	0-0	4	1	1	.833
3 Warner, Devin	.267	10-2	15	1	4	0	0	0	3	4	.267	0	1	5	0	.313	0	0	0-0	6	0	0	1.000
2 Lau, Everett	.250	19-8	40	7	10	2	0	1	8	15	.375	4	1	12	2	.333	0	0	1-1	5	4	0	1.000
11 Hall, Chase	.160	13-7	25	2	4	1	0	0	3	5	.200	1	2	9	2	.250	0	0	0-0	69	3	2	.973
5 Eaton, Jarrett	.000	14-0	3	6	0	0	0	0	0	0	.000	0	0	1	0	.000	0	0	2-2	4	0	0	1.000
21 Henderson, Jackson	.000	4-0	2	1	0	0	0	0	0	0	.000	0	0	2	0	.000	0	0	0-0	1	0	0	1.000
Totals	.266	66	2281	387	606	111	9	50	351	885	.388	280	59	553	47	.357	27	23	63-76	1795	626	67	.973
Opponents	.260	66	2308	343	601	111	6	53	304	883	.383	267	43	568	32	.345	19	28	67-84	1771	644	78	.969

LOB - Team (512), Opp (527). DPs turned - Team (42), Opp (53). IBB - Team (14), Julien, E. 5, Williams, S. 4, Howell, K. 2, Ward, J. 1, Holland, W. 1, Bliss, R. 1, Opp (8). Picked off - Howell, K. 2, Scheffler, M 2, Holland, W. 1, Ward, J. 1.

	1																				
Player	era	w-l	app gs	cg	sho	sv	ip	h	r	er	bb	so	2b	3b	hr	b/avg	wp	hp	bk s	<u>sfa s</u>	sha
44 Owen, Jack	2.75	4-2	14 10	1	1/1	0	68.2	64	22	21	14	59	9	0	3	.247	3	2	0	1	3
32 Burns, Tanner	2.82	4-4	16 15	1	1/2	0	79.2	65	35	25	23	101	16	1	6	.218	11	5	0	4	1
20 Greenhill, Cody	3.45	2-3	28 0	0	0/3	12	57.1	53	27	22	18	44	10	1	4	.243	4	9	0	3	1
14 Anderson, Elliott	4.15	7-2	30 3	0	0/2	0	65.0	64	36	30	30	67	12	0	6	.254	11	2	0	2	5
43 Fitts, Richard	5.31	5-3	21 5	0	0/0	0	62.2	78	37	37	17	47	15	0	9	.305	4	2	0	0	1
18 Fuller, Brooks	4.50	2-2	20 8	0	0/1	2	44.0	39	30	22	35	36	4	1	5	.239	8	3	0	1	4
13 Daniel, Davis	4.50	0-0	1 1	0	0/0	0	2.0	4	2	1	0	4	0	0	0	.364	0	0	0	0	0
33 Morrison, Will	4.56	0-0	24 0	0	0/1	0	25.2	24	13	13	11	15	7	0	2	.264	2	6	0	2	1
40 Wade, Garrett	4.86	3-0	15 7	0	0/1	0	33.1	33	23	18	27	41	5	0	1	.260	5	2	1	1	3
37 Watson, Ryan	4.87	1-1	24 1	0	0/1	0	40.2	44	24	22	18	41	8	0	2	.284	3	3	0	3	3
36 Gray, Kyle	4.98	2-4	15 3	0	0/1	0	21.2	21	14	12	16	17	6	0	2	.250	4	5	0	1	2
23 Glavine, Peyton	5.62	1-0	90	0	0/0	0	8.0	10	5	5	8	12	1	0	0	.294	1	0	0	0	0
8 Horn, Bailey	5.97	4-2	18 5	0	0/0	0	37.2	34	28	25	20	31	6	0	7	.238	3	2	1	0	2
31 Schilleci, Blake	7.41	0-2	12 0	0	0/0	0	17.0	23	14	14	7	15	5	0	1	.329	3	0	0	1	1
29 Skipper, Carson	7.46	3-3	17 8	0	0/1	2	35.0	45	33	29	23	38	7	3	5	.306	2	2	1	0	1
Totals	4.45	38-28	66 66	2	7/5	16	598.1	601	343	296	267	568	111	6	53	.260	64	43	3	19	28
Opponents	5.12	28-38	66 66	1	4/4	9	590.1	606	387	336	280	553	111	9	50	.266	72	59	12	27	23

(All games Sorted by Earned run avg)

PB - Team (13), Scheffler, M 9, Hall, C. 3, Williams, S. 1, Opp (9). Pickoffs - Team (7), Scheffler, M 1, Watson, R. 1, Wade, G. 1, Skipper, C. 1, Anderson, E. 1, Greenhill, C 1, Fuller, B. 1, Opp (6). SBA/ATT - Scheffler, M (59-70), Wade, G. (9-12), Watson, R. (7-10), Anderson, E. (6-10), Hall, C. (8-8), Owen, J. (6-7), Skipper, C. (5-6), Burns, T. (4-6), Morrison, W. (6-6), Horn, B. (4-5), Fitts, R. (4-5), Fuller, B. (4-5), Greenhill, C (4-4), Gray, K. (4-4), Daniel, D. (2-2), Schilleci, B (1-1), Glavine, P. (1-1).





SEC ONLY STATS



2019 Auburn Baseball Conference statistics for Auburn (as of May 18, 2019) (SEC games only Sorted by Batting avg)



Record: 14-16 Home: 9-6 Away: 5-10 SEC: 14-16

	I		ι.																	I			
Player		gp-gs	ab	r	h	2b	3b	hr	rbi	tb	slg%		hp		gdp	ob%	st	sh	sb-att	ро	a	e	fld%
9 Bliss, Ryan	.288	30-30	111	24	32	4	0	1	17	39	.351	13	2	17	4	.364	3	1	6-7	55	93	4	.974
1 Ward, Judd	.286	30-30	119	15	34	7	0	2	14	47	.395	13	2	27	0	.366	0	4	1-1	72	5	3	.963
24 Davis, Conor	.278	30-30	115	18	32	5	1	3	14	48	.417	11	2	35	2	.352	0	0	1-1	1	0	0	1.000
6 Scheffler, Matt	.264	29-29	106	15	28	6	0	1	16	37	.349	7	3	10	0	.325	1	2	1-2	221	22	4	.984
17 Holland, Will	.245	29-29	102	20	25	4	0	7	18	50	.490	11	7	30	2	.358	0	2	5-7	38	79	8	.936
16 Howell, Kason	.238	29-29	105	11	25	5	0	0	8	30	.286	7	4	29	2	.310	0	2	4-5	81	1	1	.988
4 Woley, Rankin	.231	29-29	117	9	27	4	0	2	13	37	.316	6	2	28	3	.280	0	0	1-1	231	20	0	1.000
41 Williams, Steven	.190	30-30	105	12	20	2	1	3	9	33	.314	15	1	32	1	.293	2	2	1-1	57	3	2	.968
10 Julien, Edouard	.180	30-30	111	16	20	9	1	2	21	37	.333	15	3	42	0	.288	3	0	0-1	19	33	3	.945
7 Johnson, Ed	1.000	2-0	1	0	1	0	0	0	0	1	1.000	0	0	0	0	1.000	0	0	0-0	1	0	1	.500
11 Hall, Chase	.250	3-1	4	0	1	0	0	0	0	1	.250	0	0	3	0	.250	0	0	0-0	7	0	0	1.000
19 Moore, Brody	.235	7-2	17	2	4	0	0	0	1	4	.235	0	0	4	2	.235	0	0	0-1	9	3	0	1.000
2 Lau, Everett	.200	7-1	10	1	2	0	0	0	0	2	.200	1	0	3	1	.273	0	0	1-1	1	1	0	1.000
3 Warner, Devin	.000	4-0	4	0	0	0	0	0	0	0	.000	0	0	3	0	.000	0	0	0-0	0	0	0	.000
5 Eaton, Jarrett	.000	5-0	0	1	0	0	0	0	0	0	.000	0	0	0	0	.000	0	0	1-1	1	0	0	1.000
Totals	.244	30	1027	144	251	46	3	21	131	366	.356	99	26	263	17	.324	9	13	22-29	810	300	32	.972
Opponents	.284	30	1074	179	305	54	5	33	165	468	.436	119	16	233	17	.361	11	10	36-46	816	301	31	.973

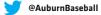
LOB - Team (214), Opp (241). DPs turned - Team (24), Opp (20). IBB - Team (6), Williams, S. 3, Julien, E. 1, Howell, K. 1, Bliss, R. 1, Opp (3). Picked off - Scheffler, M 1, Ward, J. 1.

(SEC games only Sorted by Earned run avg)

Player	era	w-l	app g	s c	l sho	sv	ip	h	r	er	bb	so	2b	3b	hr	b/avg	wp	hp	bk s	fa s	sha
20 Greenhill, Cody	3.28	2-2	16 () (0/2	7	35.2	34	16	13	10	30	7	1	2	.248	3	5	0	2	1
18 Fuller, Brooks	3.82	2-2	11 6	j (0/1	1	33.0	29	17	14	23	30	3	1	4	.238	6	2	0	1	3
32 Burns, Tanner	3.99	1-3	9 9) (0/1	0	47.1	46	25	21	16	56	11	1	6	.251	8	3	0	3	1
44 Owen, Jack	4.81	1-2	6 4	-	0/0	0	24.1	25	13	13	6	17	3	0	2	.266	1	2	0	1	0
14 Anderson, Elliott	4.98	3-1	16 2	2	0/1	0	34.1	41	25	19	16	29	7	0	4	.293	7	0	0	1	4
43 Fitts, Richard	7.88	2-3	9 5	;	0/0	0	24.0	38	21	21	6	17	6	0	5	.362	4	0	0	0	0
33 Morrison, Will	2.45	0-0	10 () (0/0	0	11.0	10	3	3	2	6	3	0	1	.263	0	1	0	1	0
36 Gray, Kyle	2.45	1-0	5 () (0/0	0	7.1	5	2	2	5	3	1	0	1	.185	1	1	0	0	0
40 Wade, Garrett	5.14	0-0	6 1	. (0/0	0	7.0	9	7	4	5	8	2	0	0	.300	1	1	0	1	0
31 Schilleci, Blake	5.40	0-1	5 () (0/0	0	8.1	13	5	5	2	5	3	0	1	.361	0	0	0	0	0
37 Watson, Ryan	6.00	1-0	11 () (0/1	0	15.0	18	11	10	7	16	2	0	0	.316	0	0	0	1	1
23 Glavine, Peyton	9.00	0-0	3 () (0/0	0	2.0	4	2	2	4	2	0	0	0	.400	0	0	0	0	0
8 Horn, Bailey	9.28	1-0	7 () (0/0	0	10.2	12	12	11	5	6	2	0	4	.273	0	1	0	0	0
29 Skipper, Carson	16.20	0-2	7 3		0/0	0	10.0	21	20	18	12	8	4	2	3	.412	1	0	1	0	0
Totals	5.20	14-16	30 30)) 2/2	8	270.0	305	179	156	119	233	54	5	33	.284	32	16	1	11	10
Opponents	4.30	16-14	30 30)) 3/3	7	272.0	251	144	130	99	263	46	3	21	.244	23	26	1	9	13

PB - Team (6), Scheffler, M 5, Hall, C. 1, Opp (5). Pickoffs - Team (3), Wade, G. 1, Fuller, B. 1, Anderson, E. 1, Opp (2). SBA/ATT - Scheffler, M (33-37), Anderson, E. (5-8), Wade, G. (6-7), Watson, R. (3-5), Morrison, W. (5-5), Burns, T. (3-4), Gray, K. (3-3), Greenhill, C (3-3), Hall, C. (3-3), Fuller, B. (2-3), Fitts, R. (1-2), Horn, B. (1-2), Owen, J. (1-1), Schilleci, B (1-1), Skipper, C. (1-1), Glavine, P. (1-1).





GAMES SUMMARY



2019 Auburn Baseball Games Summary for Auburn (as of Aug 23, 2019) (All games)



Score l Auburn Oppone	-	ngs	1 47 47		3 39 35	4 34 49	5 45 30	6 37 29	7 45 36	8 65 45	9 24 20	EX 8 8	-	tal 387 343	
Record when															
Overall 38-28 Conference 14-16 Non-Conference 24-12 Home games 22-10 Away games 14-13 Neutral site 2-5 Day games 22-12 Night games 16-16 vs Left starter 9-6 vs Right starter 29-22							After 6 leading 27-2 trailing 5-24 tied 6-2 After 7 leading 29-2 trailing 4-21 tied 5-5 After 8 leading 35-3 trailing 2-23 tied 1-1								
	3 6 1 2		Hit 0 home runs 15- 1 home run 12 2+ home runs 12												
	Opponent 0 home runs 22-12 1 home run 7-9 2+ HRs 9-7														
3-5 runs 13-9 6-9 runs 12-6 10+ runs 11-1								Made 0 errors 17-7 1 error 11-10 2+ errors 10-12							
Opponent 0-2 runs 17-1 3-5 runs 14-9 6-9 runs 7-10 10+ runs 0-8							Opp. made 0 errors 10-12 1 error 14-7 2+ errors 14-9								
Scored in 1st inning 14-4 Opp. scored in 1st 14-12 Scores first 18-9 Opp. scores first 20-19								Out-hit opponent 23-5 Out-hit by opponent 9-21 Hits are tied 6-2							
Record Runs W-L	0 0 0-4	team 1 0-5	scores 2 2-3	3 0-5	4 5-		5 8-2	6- 6-		7 3-0	8 2-1		9 1-0	10+ 11-1	
Record Runs W-L	when 0 7-0	oppon 1 4-0	2 6-1	ores: 3 6-0	4 2-		5 6-5	6 0-		7 5-3	8 0-1		9 2-3	10+ 0-8	
Record when leading after: Inn. 1 2 3 4 5 6 7 8 W-L 11-2 16-6 18-7 22-3 24-3 27-2 29-2 35-3															
Record Inn. W-L	1	2	g afte i 3 12-18	4	-	; 23	6 5-24	7 4-2		8 2-23					
Record when tied after: Inn. 1 2 3 4 5 6 7 8 W-L 17-14 9-7 8-3 6-1 7-2 6-2 5-5 1-1															
Current losing streak: 2 Longest winning streak: 15 Longest losing streak: 4															
Home a Away at Total at	ttendar	ice : 20	24// (34 da	ates a	avg	= 59) 55))						



TV/RADIO ROSTER

5 KASON HOWELL

14 BROOKS FULLER



1 JUDD WARD



10 TYLER MILLER



20 CODY GREENHILL



27 SEB THOMAS







3 BRAYTON BROWN

11 CHASE HALL

28 NATE LARUE

40 BLAKE BURKHALTER

30 BUTCH THOMPSON





13 MASON GREER



22 GARRETT WADE 21 TRACE BRIGHT



29 CARSON SKIPPER



41 STEVEN WILLIAMS





43 RICHARD FITTS



39 GABE GROSS







45 TIM HUDSON



46 JACKSON REYNOLDS






37 RYAN WATSON



47 GARRETT FARQUHAR



8 BAILEY HORN



6 MATT SCHEFFLER







19 BRODY MOORE

26 HAYDEN MULLINS

23 PEYTON GLAVINE















