



MISSISSIPPI STATE 2020-21 BASKETBALL

11 NCAA TOURNAMENT APPEARANCES
1963 • 1991 • 1995 • 1996 • 2002 • 2003
2004 • 2005 • 2008 • 2009 • 2019

MEN'S BASKETBALL CONTACT
MATT DUNAWAY • MDUNAWAY@ATHLETICS.MSSTATE.EDU
OFFICE (662) 325-3595 • CELL (727) 215-3857

27



Mississippi State (14-12 • 8-9 SEC) vs. Auburn (12-14 • 6-11 SEC)



GAME 27 • AUBURN ARENA • AUBURN, ALABAMA • SATURDAY, MARCH 6 • 12:00 P.M. CT

TV: SEC NETWORK • WATCH ESPN APP • RADIO: 100.9 WKBB-FM • STARKVILLE • ONLINE: HAILSTATE.COM • TUNE-IN RADIO APP

MISSISSIPPI STATE (14-12 • 8-9 SEC)

H: 9-6 • A: 5-3 • N: 0-3 • OT: 0-2

NOVEMBER • 1-2

Space Coast Challenge • Melbourne, Florida • Nov. 25-26

Wed. 25 vs. Clemson • CBS-SN L • 53-42

Thur. 26 vs. Liberty • CBS-SN L • 84-73

Mon. 30 Texas State • SECN W • 68-51

DECEMBER • 5-1

Fri. 4 North Texas • SECN+ W • 69-63

Tue. 8 Jackson State • SECN W • 82-59

Holiday Hoopsgiving • Atlanta, Georgia • Dec. 12

Sat. 12 vs. Dayton • ESPN2 L • 85-82 • 20T

Wed. 16 Central Arkansas • SECN W • 81-65

Mon. 21 Mississippi Valley State • SECN W • 87-48

Wed. 30 at Georgia • SEC • SECN W • 83-73

JANUARY • 4-5

Sat. 2 Kentucky • SEC • SECN L • 78-73 • 20T

Tue. 5 No. 13 Missouri • SEC • SECN W • 78-63

Sat. 9 at Vanderbilt • SEC • SECN W • 84-81

Wed. 13 Texas A&M • SEC • SECN L • 56-55

Sat. 16 Florida • SEC • ESPN2 W • 72-69

Tue. 19 Ole Miss • SEC • SECN L • 64-46

Sat. 23 at No. 18 Alabama • SEC • SECN L • 81-73

Tue. 26 at No. 18 Tennessee • SEC • SECN L • 56-53

SEC/Big 12 Challenge • Starkville, Mississippi • Jan. 30

Sat. 30 Iowa State • ESPN2 W • 95-56

FEBRUARY • 3-4

Tue. 2 at Arkansas • SEC • SECN L • 61-45

Sat. 6 at South Carolina • SEC • SECN W • 75-59

Wed. 10 LSU • SEC • ESPN2 L • 94-80

Sat. 13 Vanderbilt • SEC • SECN L • 72-51

Sat. 20 at Ole Miss • SEC • SECN W • 66-56

Wed. 24 South Carolina • SEC • SECN W • 69-48

Sat. 27 No. 6 Alabama • SEC • SECN L • 64-59

MARCH • 1-0

Wed. 3 at Texas A&M • SEC • SECN W • 63-57

Sat. 6 at Auburn • SEC • SECN 12 p.m.

SEC Tournament • Nashville, Tennessee • March 10-14

NCAA First Four • March 18 TBA

NCAA 1st/2nd Rounds • March 19-22 TBA

NCAA Sweet 16/Elite 8 • March 27-30 TBA

NCAA Final 4 • April 3, 5 TBA

All Times Central; Rankings reflect AP Top 25 poll on gameday; RV - Receiving Votes; Home Games in Maroon and Bolded

WHAT'S INSIDE • TOC

Schedule & Results • Probable Starters • Matchup Breakdown	1
Off the Bench • Stats Comparison • On the Air	2
TV/Radio Chart • 2020-21 Roster/Coaching Staff/Pronunciation Guide	3
Notebook • Records Watch	4-10
Last Time Out • Mississippi State vs. Texas A&M	11
SEC Standings • SEC Rankings • NET Breakdown	12
Top 25 Polls • Votes Breakdown	13
Mississippi State Record When • Miscellaneous Stats	14
Team Game-by-Game • Starting Lineups	15
Specialty Stats • Scoring Breakdown	16
Series History • Auburn • 2019-20 Auburn	17-18
2020-21 Overall Stats • 2020-21 SEC Stats	19-20
2020-21 Box Scores	21-27
Coach Howland Era Overall/SEC Records • Team/Individual	28-35
Player Career Game-by-Game Stats • Player Season/Career Highs	36-41
Player Pages	42-54
Coach Howland	55

MISSISSIPPI STATE POSSIBLE STARTING LINEUP • BASED ON PREVIOUS GAMES

NO. 1 IVERSON MOLINAR • G • 6-3 • 190 • SO. • PANAMA CITY, PANAMA

2020-21 • 16.3 PPG • 140-297 FG • 32-71 3-PT FG • 64-80 FT • 3.9 RPG • 2.6 APG • 1.1 SPG

LAST GAME • AT TEXAS A&M • 18 PTS • 7-12 FG • 2-5 3-PT FG • 2-4 FT • 5 REB • 3 ASST • 1 STL

• Molinar is an explosive combo guard who is a talented shooter, passer and slasher that can get to the rim • 16.3 PPG is 6th in the SEC (03/06)
• Dialed up career-high 24 PTS at UGA (12/30) and at VANDY (01/09) • Howland: Molinar's jump from FR/SOPH reminds him of Russell Westbrook at UCLA
• 10+ PTS in 20 of his 23 outings and 6 GMS of 20+ PTS in 2020-21 • His +10.4 PPG is T-8th largest FR/SOPH scoring jump in SEC over last decade
• MSU is 17-8 when Molinar scores 10+ PTS • 10+ PTS in 24 of his 31 career starts • Most notable NBA player from Panama is Rolando Blackman (1982-94)
• Played AAU circuit for Team Why Not, Russell Westbrook's team coached by his brother, in the Nike EYB • Played for Panama at 2017 FIBA AmeriCup

NO. 3 • D.J. STEWART JR. • G • 6-6 • 205 • R-SO. • GRACE, MISSISSIPPI

2020-21 • 16.4 PPG • 153-359 FG • 41-115 3-PT FG • 80-101 FT • 3.1 RPG • 2.8 APG • 1.4 SPG

LAST GAME • AT TEXAS A&M • 14 PTS • 5-13 FG • 4-9 3-PT FG • 0-0 FT • 5 REB • 1 ASST • 1 STL • 1 BLK

• Stewart Jr. is a consensus 4-star recruit • Named the No. 2 prospect in Mississippi for Class of 2018 behind former teammate Robert Woodard II
• Redshirted 2018-19 • Career-high 32 PTS versus DAY (12/12) • SEC career-high 29 PTS at SC (02/06) • 16.4 PPG is 5th in SEC (03/06)
• Stewart Jr. and Molinar are 2 of 10 SEC players to have at least 6 GMS of 20+ PTS in 2020-21 • 1 of 9 SEC players to have 30+ PTS this season
• 10+ PTS in 22 of 26 GMS during 2020-21 • He and Molinar's 32.7 PPG are 4th in the SEC in 2020-21 & MSU's highest scoring duo since Ravern Johnson and Dee Bost in 2010-11 • MSU is 10-1 when Molinar, Stewart Jr. and Tolu Smith score 10+ PTS during the same game this season.

NO. 20 • DEREK FOUNTAIN • F • 6-9 • 210 • FR. • HOLLY SPRINGS, MISSISSIPPI

2020-21 • 5.1 PPG • 24-51 FG • 10-25 3-PT FG • 3-6 FT • 2.8 RPG • 1.0 APG

LAST GAME • AT TEXAS A&M • 2 PTS • 1-4 FG • 0-1 3-PT FG • 0-0 FT • 5 REB • 2 ASST • 1 BLK

• Fountain is a versatile wing man who is a strong shooter, passer, rebounder and defender • Posted 23.0 PPG and 13.0 RPG as a senior
• Holly Springs went 28-5 en route to the MHSAA Class 3A state semifinals in 2019-20 • Holly Springs were state runner-up in 2017-18 & 2018-19
• A 2-time All-State selection & Class 3A District 2 MVP honoree • Made 1st career MSU start vs. Vanderbilt (02/13) • Started 4 of last 5 (02/13-03/03)
• Piled up season's best of 20 PTS, 7 REB and 2 ASST versus LSU (02/10) • 170 of his 193 minutes of action has been in last 7 GMS (02/06-03/03)
• 1 of 4 MSU freshmen to score 20+ PTS off bench under Howland • Other 3 are 1,000 PTS scorers in Tyson Carter, Lamar Peters & Quindary Weatherspoon
• Played the AAU circuit for Team Thad out of Memphis, Tennessee founded by NBA player Thaddeus Young • AAU teammates with Matthews

NO. 35 • TOLU SMITH • F • 6-10 • 245 • R-SO. • BAY ST. LOUIS, MISSISSIPPI

2020-21 • 12.4 PPG • 124-210 FG • 0-0 3-PT FG • 75-126 FT • 8.5 RPG • 1.2 APG • 0.8 BPG

LAST GAME • AT TEXAS A&M • 8 PTS • 4-7 FG • 0-0 3-PT FG • 0-3 FT • 6 REB • 5 ASST • 1 BLK • 1 STL

• Smith spent his freshman season (2018-19) at Western Kentucky under former MSU coach Rick Stansbury • Posted 3.3 PPG and 2.6 RPG in 34 GMS
• Amassed 20 PTS versus LIB (11/26) • 7th double-double with 12 PTS & 13 REB vs. #6 Bama (02/27) • Career-highs 27 PTS & 14 REB vs. UF (01/16)
• Redshirted 2019-20 • 10+ PTS in 17 GMS in 2020-21 after WKU-high was 9 PTS vs. West Virginia (11/16/2018) • Hit on 78-of-122 from the floor (63.9 percent) in last 16 GMS (01/05-03/03) • 7 double-doubles in 2020-21 are T-1st on the SEC leaderboard • 3.3 O-RPG is 1st, 8.6 RPG is 2nd, & 5.2 D-RPG is 5th in SEC (03/06) • Prepped at Kahuku Intermediate School in Hawaii where he registered 21.2 PPG, 10.3 RPG and 1.6 BPG as a senior

NO. 24 • ABDUL ADO • F • 6-11 • 255 • R-SR. • LAGOS, NIGERIA

2020-21 • 5.6 PPG • 57-107 FG • 0-0 3-PT FG • 31-46 FT • 6.3 RPG • 2.0 BPG • 0.7 SPG

LAST GAME • AT TEXAS A&M • 8 PTS • 4-5 FG • 0-0 3-PT FG • 0-3 FT • 6 REB • 5 BLK • 1 ASST

• ADO tucked away 5.7 PPG, 6.7 RPG & 1.9 BPG in 2019-20 • 235 career BLK is 3rd at MSU • Started 123 of 124 GMS, which is 1st in MSU history
• 2020-21 SEC season-high is 11 PTS vs. UF (01/16) • 2019-20 SEC season-high was 14 PTS vs. SC (02/19) • Career-high is 19 PTS at A&M (02/20/2018)
• SEC's active leader in REBs & BLKs • His 1.9 BPG (6th • 2017-18) • 1.8 BPG (7th • 2018-19) • 1.9 BPG (4th • 2019-20) • 2.0 BPG (3rd • 2020-21)
• 9 BLK vs. #8 AU (01/07/2020) are most for MSU player since Jarvis Varnado at #18 VANDY (02/03/2010) • 68 career GMS with 2+ BLKS & 15 in 2020-21
• 11th in MSU history with 745 REB • 9 REB away from passing Jack Houston (1952-53-54-55) • 6.7 RPG (9th • 2019-20) • 6.4 RPG (11th • 2020-21)
• SEC's top returning offensive rebounder • 2.5 O-RPG (6th • 2020-21) • 100+ O-REB in 2 of first 3 seasons • Has 20 career GMS with 5+ O-REB
• ADO was Tennessee's 2016 Player of the Year at Hamilton Heights HS • 4-star recruit • Ranked No. 76 by ESPN Top 100 for Class of 2016

MATCHUP BREAKDOWN

MISSISSIPPI STATE

Record	14-12 • 8-9 SEC
Ranking	NR • AP • USA Today
Last Game	W • 63-57 • at Texas A&M • 03/03
Head Coach	Ben Howland
MSU OC • OVR Record	112-79 • 95-79 • 6th Season
NCAA OC • OVR Record	513-285 • 496-285 • 25th Season
Howland vs. Auburn	2-4
Leading Scorer	D.J. Stewart Jr. • 16.4 PPG
Leading Rebounder	Tolu Smith • 8.5 RPG
Leading Assists	Deivon Smith • 3.1 APG
Leading Blocks	Abdul ADO • 2.0 BPG
Leading Steals	D.J. Stewart Jr. • 1.4 SPG

AUBURN

Record	12-14 • 6-11 SEC
Ranking	NR • AP • USA Today
Last Game	L • 70-58 • at No. 8 Alabama • 03/02
Head Coach	Bruce Pearl
Auburn Record	137-92 • 7th Season
NCAA Division I Record	368-191 • 17th Season
Pearl vs. MSU	10-5 • 5-3 at Auburn • 5-2 at Tennessee
Leading Scorer	Sharife Cooper • 20.2 PPG
Leading Rebounder	Allen Flanigan • 5.6 RPG
Leading Assists	Sharife Cooper • 8.1 APG
Leading Blocks	Jaylin Williams • 1.5 BPG
Leading Steals	Devan Cambridge & Allen Flanigan • 0.9 SPG

STATS COMPARISON

MISSISSIPPI STATE	CATEGORY	AUBURN
69.4	Points Per Game	77.2
65.2	Opponent Points Per Game	76.7
45.6	Field Goal Percentage	43.7
39.8	Opponent Field Goal Percentage	43.8
35.3	3-Pt. Field Goal Percentage	32.6
31.6	Opponent 3-Pt. Field Goal Percentage	32.9
5.5	3-Pts. Per Game	9.0
7.5	Opponent 3-Pts. Per Game	7.5
64.2	Free Throw Percentage	70.4
12.2	Free Throws Made Per Game	15.5
11.0	Opponent Free Throws Made Per Game	13.7
38.8	Rebounds Per Game	39.6
32.0	Opponent Rebounds Per Game	36.2
+6.8	Rebounding Margin	+3.4
13.2	Assists Per Game	14.8
15.1	Turnovers Per Game	16.5
12.4	Turnovers Forced Per Game	13.9
-2.7	Turnover Margin	-2.6
0.9	Assist/Turnover Ratio	0.9
6.7	Steals Per Game	6.3
4.8	Blocks Per Game	6.0

HALF TOTALS • HIGHS/LOWS

MOST FIRST HALF POINTS

Mississippi State	44	Iowa State • 01/30/2021
Opponent	45	Vanderbilt • 02/13/2021

FEWEST FIRST HALF POINTS

Mississippi State	19	vs. Clemson • 11/25/2020
Opponent	20	North Texas • 12/04/2020

MOST SECOND HALF POINTS

Mississippi State	51	Iowa State • 01/30/2021
	51	No. 13 Missouri • 01/05/2021
Opponent	46	at Vanderbilt • 01/09/2021

FEWEST SECOND HALF POINTS

Mississippi State	21	Vanderbilt • 02/13/2021
Opponent	23	Mississippi Valley State • 12/21/2020

LARGEST HALFTIME LEAD

Mississippi State	17	Mississippi Valley State • 12/21/2020
Opponent	13	No. 6 Alabama • 02/27/2021

LARGEST MARGIN OF VICTORY

Mississippi State	39	Iowa State • 01/30/2021
	39	Mississippi Valley State • 12/21/2020
Opponent	21	Vanderbilt (02/13/2021)

ON THE AIR

TELEVISION

- SEC Network • Watch ESPN App
- Ch. 611 DirecTV • Ch. 1607 AT&T U-Verse • Ch. 220 C-Spire
- Ch. 404/408 Dish • Ch. 1026 MaxxSouth
- Mike Morgan • Play-by-Play • Mark Wise • Analyst

RADIO

- WKBB-FM 100.9 • Starkville • West Point
- Online: Hail State Plus • www.HailState.com/Watch
- Neil Price • Play-by-Play

SOCIAL MEDIA

- Facebook
- www.Facebook.com/HailStateMBK
- Twitter • Instagram • Coach Howland
- @HailStateMBK • @Ben_Howland

MISSISSIPPI STATE OFF THE BENCH • NUMERICAL ORDER

NO. 0 • JALEN JOHNSON • G/F • 6-6 • 210 • R-SR. • BATON ROUGE, LOUISIANA

2020-21 • 5.2 PPG • 39-101 FG • 25-67 3-PT FG • 22-31 FT • 1.7 RPG

LAST GAME • AT TEXAS A&M • 0 PTS • 0-0 FG • 0-0 3-PT FG • 0-0 FT

- Johnson has amassed 1,186 PTS and 536 REB in 123 GMS • Previous stops were Saint Louis (2016-17 • 2017-18) & Louisiana-Lafayette (2019-20)
- Career-high was 27 PTS versus Louisiana-Monroe (01/25/2020) • Ranked in Sun Belt's top 10 in PTS (15.5 – 6th), REB (6.6 – 7th) and FT % (82.9 – 4th)
- Played in 123 career games with 86 starts • Collected 58 outings of 10-plus points • 11 outings of 20-plus points • 9 career double-doubles
- Season-high 15 PTS vs. UCA (12/16), his 1st MSU start • SEC season's best 14 PTS against UK (01/02) • Hit a 3-PT FGM in 15 of 24 GMS • 6 GMS with 2+ treys
- Prepped at University Lab School in Baton Rouge • Won three straight Louisiana Class 3A Championships in 2013-14, 2014-15 and 2015-16
- Notable basketball U-High alumni include Glen Davis (LSU • 2005-06-07) and Garrett Temple (LSU • 2006-07-08-09) who played in the NBA

NO. 2 • JAVIAN DAVIS • F • 6-9 • 245 • R-SO. • CANTON, MISSISSIPPI

2020-21 • 2.7 PPG • 21-54 FG • 2-15 3-PT FG • 16-41 FT • 3.6 RPG • 0.7 APG

LAST GAME • AT TEXAS A&M • 0 PTS • 0-0 FG • 0-0 3-PT FG • 0-0 FT

- Davis posted 6.0 PPG and 3.8 RPG per game over his 31 appearances as a redshirt freshman at Alabama during the 2019-20 season
- Alabama went 7-2 when Davis provided double figures in 2019-20 • Ripped off season-highs 20 PTS & 10 REB vs. SC (02/29/2020)
- MSU-high is 11 PTS versus JSU (12/08) • Tallied 9 PTS, 8 REB against UCA (12/16) • SEC season-highs are 5 PTS and 7 REB versus UK (01/02)
- Chose MSU over Georgetown, Wake Forest and Xavier in transfer process • Redshirted 2018-19 where he transformed his body dropping over 40 LBS
- Prepped at Canton HS where he secured 17.0 PPG, 12.0 RPG and 2.0 BPG as a senior • Team went 29-4 and appeared in state semis in 2017-18
- Rated Mississippi's No. 3 prospect for 2018 behind MSU's Robert Woodard II & D.J. Stewart Jr. • 2017-18 Jackson Clarion-Ledger "Dandy Dozen" list

NO. 4 • CAMERON MATTHEWS • G/F • 6-7 • 220 • FR. • OLIVE BRANCH, MISSISSIPPI

2020-21 • 2.2 PPG • 21-51 FG • 4-17 3-PT FG • 6-25 FT • 2.5 RPG • 1.1 APG • 0.8 SPG

LAST GAME • AT TEXAS A&M • 0 PTS • DNP • 0-0 FG • 0-0 3-PT FG • 0-0 FT

- Matthews is a versatile G/F who possesses great handles, can see the floor & attack the rim • Solid defender who is a strong rebounder & rim protector
- Tallied season's best 8 PTS & 3 STL vs. CLEM (11/25) • SEC season-high 6 PTS & career-best 7 REB at #18 BAMA (01/23) • Made 1st SEC start at #18 TENN (01/26)
- Secured game-clinching steal on Scotty Pippen Jr. during the closing seconds at VANDY (01/09) • Has a STL in 13 GMS with 6 GMS of 2+ STLs
- OBHS went 77-18 over his last three seasons • State champs (2017-18) • Notched 16.2 PPG, 14.5 RPG, 5.4 APG and 3.1 BPG as a senior
- Played the AAU circuit for Team Thad out of Memphis, Tennessee founded by NBA player Thaddeus Young • AAU teammates with Fountain

NO. 5 • DEIVON SMITH • G • 6-1 • 165 • FR. • LOGANVILLE, GEORGIA

2020-21 • 5.0 PPG • 49-146 FG • 16-52 3-PT FG • 17-28 FT • 3.5 RPG • 3.1 APG • 1.0 SPG

LAST GAME • AT TEXAS A&M • 7 PTS • 2-5 FG • 2-4 3-PT FG • 1-2 FT • 8 REB • 6 ASST

- Smith is an explosive true point guard with dynamic court vision who excels in transition and is an exceptional finisher with both hands at the rim
- No. 69 nationally, 8th ESPN top 100 prospect to sign under Ben Howland, at MSU • Ripped off 13 PTS, 3 ASST, 2 STL in his home state at UGA (12/30)
- 5+ PTS in 11 of 17 SEC GMS • 3+ ASST in 12 of 17 SEC GMS • Collected 51 of 81 ASST in last 13 GMS (01/16-03/03) • Scored 12 PTS vs. LSU (02/10)
- Started opener with Cameron Matthews to give MSU 6 freshmen starters under Howland • Last time MSU started two true FR in opener was Tyson Carter and Mario Kegler (2016-17) • Secured 17.6 PPG, 8.3 APG, 8.1 RPG and 3.5 SPG as a senior at Grayson HS • Named 2020 Gwinnett Prep Sports POY
- Played the AAU circuit for the Atlanta Celtics where he and teammate Andersson Garcia won the 2019 Adidas Gauntlet U17 in Birmingham

NO. 32 • QUINTEN POST • F • 7-0 • 225 • FR. • AMSTERDAM, THE NETHERLANDS

2020-21 • 3.0 PPG • 30-69 FG • 9-33 3-PT FG • 3-8 FT • 2.3 RPG

LAST GAME • AT TEXAS A&M • 6 PTS • 3-3 FG • 0-0 3-PT FG • 0-0 FT • 2 REB

- Post is a skilled, athletic post who played for Alba Berlin Youth Club in Germany where he averaged 15.8 PPG and 6.8 RPG in 2018-19
- Piled up a career-best 10 PTS versus MVST (12/21) • SEC season's best 6 PTS at ARK (02/02) & at A&M (03/03) • Added 7 PTS & 6 REB vs. ISU (01/30)
- Career-best 10 REB, a career-high tying 2 BLK and a career-best 2 STL at #18 TENN (01/26) • Scored PTS in 19 of 32 career appearances
- Represented Dutch national team to 6th place finish at the FIBA European Division B U20 Championships in July 2019
- Secured 7.4 PPG, 4.1 RPG and 1.4 APG • Tallied 11 PTS, 10 REB and 5 ASST vs. Estonia • Added 9 PTS, 5 REB and 2 BLK against TXST (11/30)
- Most notable NBA players from the Netherlands include Rik Smits "The Dunking Dutchman" (1989-2000) and Swen Nater (1977-84)

NO. 11 • ANDERSSON GARCIA • G/F • 6-7 • 205 • FR. • MOCA, DOMINICAN REPUBLIC

2020-21 • 2.0 PPG • 7-11 FG • 2-3 3-PT FG • 0-2 FT • 0.9 RPG

LAST GAME • AT TEXAS A&M • DNP • 0 PTS • 0-0 FG • 0-0 3-PT FG • 0-0 FT

- Garcia is an extremely athletic forward who is a strong driver, passer, shooter and ball-handler • Solid defender who can guard the 1-4 positions
- Posted 9.0 PPG, 9.6 RPG and 3.7 APG as a senior • Hamilton Heights is the same HS program that MSU rising senior Abdul Ado prepped at
- Hamilton Heights went 28-3 & won NACA National Championship in 2019-20 • Season-high 5 PTS against ISU (01/30) • SEC-best 4 PTS versus SC (02/24)
- Notable players from Hamilton Heights include NBA standouts Nicket Alexander-Walker (Virginia Tech) & Shai Gilgeous-Alexander (Kentucky)
- Played the AAU circuit for the Atlanta Celtics where he and MSU teammate Deivon Smith won the 2019 Adidas Gauntlet U17 in Birmingham

NO. 55 • KEONDRE MONTGOMERY • G/F • 6-7 • 200 • FR. • JACKSON, MISSISSIPPI

2020-21 • 1.3 PPG • 4-14 FG • 1-4 3-PT FG • 0-0 FT • 0.4 APG









LAST GAME • AT TEXAS A&M • DNP • 0 PTS • 0-0 FG • 0-0 3-PT FG • 0-0 FT







- Montgomery is an extremely gifted scorer who can score on all three levels • Outstanding 3-PT shooter and a strong finisher at the basket
- Poured in 28.1 PPG, 8.5 RPG, 4.0 APG, 2.1 BPG and 2.0 SPG as a senior • Forest Hill went 25-6 and advanced to state semifinals in 2019-20
- A two-time All-State First-Team and Jackson-Clarion Ledger "Dandy Dozen" selection • Scored 1st MSU basket against Texas State (11/30)
- Keondre Montgomery, Cameron Matthews and Derek Fountain were state of Mississippi's top 3 prospects for Class of 2020
- Played the AAU circuit for MEBO Team Hood • MEBO Team Hood alumni include MSU's D.J. Stewart Jr. and Robert Woodard II






TEAM NUGGETS

- A balanced offensive attack has been key as State has collected a 10-1 record when Molinar, Stewart Jr. and T. Smith each record double figures.
- Over the team's last five wins, the Bulldogs have held the opposition to 55.2 points per game on a collective 32.7 shooting percentage.
- MSU has outrebounded 20 of its 26 opponents, highlighted by a +10 rebounding margin in nine (9) games in 2020-21.
- The Bulldogs are third on the SEC leaderboard in paint points (844), only behind Georgia (1000) and Arkansas (918).
- State is 8-1 when knocking down at least 8 three-pointers and posted a 6-1 mark this season when committing 12 turnovers or less.

2020-21 MISSISSIPPI STATE TV/RADIO ROSTER

 Jalen Johnson G/F • 6-6 • 210 R SR • TR Baton Rouge Louisiana	 Iverson Molinar G • 6-3 • 190 SO • 1L Panama City Panama	 Javian Davis F • 6-9 • 245 R SO • TR Canton Mississippi	 D.J. Stewart Jr. G • 6-6 • 205 R SO • 1L Grace Mississippi	 Cameron Matthews G/F • 6-7 • 220 FR • HS Olive Branch Mississippi	 Deivon Smith G • 6-1 • 165 FR • HS Loganville Georgia	 Andersson Garcia G/F • 6-7 • 205 FR • HS Moca Dominican Republic	 Derek Fountain F • 6-9 • 210 FR • HS Holly Springs Mississippi
---	--	---	--	---	---	--	--

 Justin Rumph G • 6-5 • 215 R JR • SQ Birmingham Alabama	 Abdul Ado F • 6-11 • 255 R SR • 3L Lagos Nigeria	 Isaac Stansbury G • 6-1 • 160 SO • SQ Bowling Green Kentucky	 Andrew Junkin F • 6-11 • 240 R SO • 1L New Hope Mississippi	 Quinten Post F • 7-0 • 240 So • HS Amsterdam The Netherlands	 Reggie Morris G • 6-1 • 160 FR • HS Grandview Missouri	 Tolu Smith F • 6-11 • 245 R SO • 1L Bay St. Louis Mississippi	 Keondre Montgomery G/F • 6-7 • 200 FR • HS Jackson Mississippi
---	--	--	---	--	--	---	--

 Ben Howland Head Coach 6th Season	 George Brooks Assistant Coach 11th Season	 Korey McCray Assistant Coach 6th Season	 Ernie Zeigler Assistant Coach 6th Season	 Michael Moynihan Director of Operations 5th Season 4th as OPS	 Derrick Zimmerman Director of Scouting/Analytics 3rd Season 1st as S&A	 Collin Crane Strength & Conditioning Coach 4th Season	 Seth Tisdale Athletic Trainer 3rd Season
--	--	--	---	--	---	---	---

2020-21 ROSTER

NO.	NAME	POS	HT.	WT.	CL.-EXP	HOMETOWN [HIGH SCHOOL/PREVIOUS SCHOOL]
0	Jalen Johnson	G/F	6-6	210	R Sr.-TR	Baton Rouge, Louisiana [University Lab School/Louisiana-Lafayette]
1	Iverson Molinar	G	6-3	190	So.-1L	Panama City, Panama [Veritas Prep - California]
2	Javian Davis	F	6-9	245	R So.-TR	Canton, Mississippi [Canton HS/Alabama]
3	D.J. Stewart, Jr.	G	6-6	205	R So.-1L	Grace, Mississippi [Riverside HS]
4	Cameron Matthews	G/F	6-7	220	Fr.-HS	Olive Branch, Mississippi [Olive Branch HS]
5	Deivon Smith	G	6-1	165	Fr.-HS	Loganville, Georgia [Grayson HS]
11	Andersson Garcia	G/F	6-7	205	Fr.-HS	Moca, Dominican Republic [Hamilton Heights HS - Tennessee]
20	Derek Fountain	F	6-9	210	Fr.-HS	Holly Springs, Mississippi [Holly Springs HS]
21	Justin Rumph	G	6-5	215	R Jr.-SQ	Birmingham, Alabama [Hoover HS/Faulkner/Southern Union State CC]
24	Abdul Ado	F	6-11	255	R Sr.-3L	Lagos, Nigeria [Hamilton Heights HS - Tennessee]
25	Isaac Stansbury	G	6-1	160	So.-SQ	Bowling Green, Kentucky [Greenwood HS]
30	Andrew Junkin	F	6-11	240	R So.-1L	New Hope, Mississippi [New Hope HS]
32	Quinten Post	F	7-0	240	So.-1L	Amsterdam, The Netherlands [Cartesius Lyceum HS]
33	Reggie Morris	G	6-1	160	Fr.-HS	Grandview, Missouri [Grandview HS]
35	Tolu Smith	F	6-10	245	R So.-TR	Bay St. Louis, Mississippi [Kahuku HS - Hawaii/Western Kentucky]
55	Keondre Montgomery	G/F	6-7	200	Fr.-HS	Jackson, Mississippi [Forest Hill HS]

 Matt Dunaway Media Relations	 Emmanuel Ejeh Graduate Assistant	 Gerdarius Troutman Graduate Assistant
---	---	--

2020-21 COACHING/SUPPORT STAFF

Head Coach: Ben Howland (Weber State • 1979)
Assistant Coach: George Brooks (Mississippi St • 1997)
Assistant Coach: Korey McCray (Mercer • 2001)
Assistant Coach: Ernie Zeigler (Cleary College • 1994)

Director of Operations: Michael Moynihan (North Georgia • 2010)
Director of Scouting & Analytics: Derrick Zimmerman (Mississippi St • 2003)
Strength & Conditioning Coach: Collin Crane (Carson-Newman • 2013)
Athletic Trainer: Seth Tisdale (High Point • 2012)
Athletic Communications: Matt Dunaway (UCF • 2005)
Graduate Assistant: Emmanuel Ejeh (Mississippi Valley St • 2019)
Graduate Assistant: Gerdarius Troutman (Florida Atlantic • 2018)

PRONUNCIATION GUIDE

Abdul ADO	ab-DOOL ah-DO
JAVIAN Davis	JAY-vee-un
IVERSON Molinar	eye-VER-suhn
DEIVON Smith	DAY-vonn
TOLU Smith	TOE-loo

BACK-TO-BACK-TO-BACK 20 PIECES

• Mississippi State secured three straight 20-win seasons for the 5th time in program history from 2017-18 to 2019-20 and for the first time since the 2007-08, 2008-09 and 2009-10 seasons.

• Those three seasons listed above also mark the last time the Bulldogs made the postseason in three straight seasons: 2007-08 (NCAA), 2008-09 (NCAA) and 2009-10 (NIT).

• Seven of MSU's 11 occurrences with consecutive 20-win seasons have come during the 2000s.

• The program record for wins in a two-year span is 49 set by the 2003-04 and 2004-05 squads. Howland's 2017-18 and 2018-19 teams secured 48 victories.

SEASON	RECORD	COACH	POSTSEASON
2001-02	27-8	Rick Stansbury	NCAA 32
2002-03	21-10	Rick Stansbury	NCAA 64
2003-04	26-4	Rick Stansbury	NCAA 32
2002-03	21-10	Rick Stansbury	NCAA 64
2003-04	26-4	Rick Stansbury	NCAA 32
2004-05	23-11	Rick Stansbury	NCAA 32
2006-07	21-14	Rick Stansbury	NIT 4
2007-08	23-11	Rick Stansbury	NCAA 32
2008-09	23-13	Rick Stansbury	NCAA 64
2007-08	23-11	Rick Stansbury	NCAA 32
2008-09	23-13	Rick Stansbury	NCAA 64
2009-10	24-12	Rick Stansbury	NIT 16
2017-18	25-12	Ben Howland	NIT 4
2018-19	23-11	Ben Howland	NCAA 64
2019-20	20-11	Ben Howland	Cancelled

• Mississippi State will attempt to pick up 20-plus wins in four straight seasons for the third time in program history during the 2020-21 season.

SEASON	RECORD	COACH	POSTSEASON
2001-02	27-8	Rick Stansbury	NCAA 32
2002-03	21-10	Rick Stansbury	NCAA 64
2003-04	26-4	Rick Stansbury	NCAA 32
2004-05	23-11	Rick Stansbury	NCAA 32
2006-07	21-14	Rick Stansbury	NIT 4
2007-08	23-11	Rick Stansbury	NCAA 32
2008-09	23-13	Rick Stansbury	NCAA 64
2009-10	24-12	Rick Stansbury	NIT 16
2017-18	25-12	Ben Howland	NIT 4
2018-19	23-11	Ben Howland	NCAA 64
2019-20	20-11	Ben Howland	Cancelled
2020-21	14-12	Ben Howland	

BULLDOGS MAKE 11TH NCAA TOURNAMENT TRIP

• Mississippi State made its 11th NCAA Tournament appearance in 2018-19 and captured the program's first bid since the 2008-09 season.

• In total, Mississippi State has secured seven of its 11 NCAA Tournament selections dating back to the 2001-02 season.

• The Bulldogs advanced to the 1996 NCAA Final Four under Richard Williams when Mississippi State defeated Virginia Commonwealth • VCU [Sonny Smith], Princeton [Pete Carril], Connecticut [Jim Calhoun] and Cincinnati [Bob Huggins].

TIED FOR FOURTH-MOST SEC WINS SINCE 2017-18

• Mississippi State has tucked away 82 victories dating back to the 2017-18 season which is tied for fourth-most in the SEC with LSU and is only behind Auburn, Kentucky and Tennessee (as of 03/06).

RANK	SCHOOL	WINS
1	Auburn	93
2	Tennessee	90
3	Kentucky	89
4	Mississippi State	82
	LSU	82

• The 68 combined wins during the 2017-18, 2018-19 and 2019-20 seasons were fourth-highest total in program history, and the most for Mississippi State over a three-year span since the 2007-08, 2008-09 and 2009-10 teams accounted for 70 victories.

MSU - 3-YEAR WIN TOTALS

RANK	TEAMS	WINS
1	2001-02 • 2002-03 • 2003-04	74
2	2007-08 • 2008-09 • 2009-10	70
	2002-03 • 2003-04 • 2004-05	70
4	2017-18 • 2018-19 • 2019-20	68
5	2006-07 • 2007-08 • 2008-09	67
6	2000-01 • 2001-02 • 2002-03	66
	1993-94 • 1994-95 • 1995-96	66

• Dating back to the 2001-02, Mississippi State has racked up 390 victories which is tied for fourth-most in the SEC with Alabama and only behind Florida, Kentucky and Tennessee (as of 03/06).

RANK	SCHOOL	WINS
1	Kentucky	542
2	Florida	486
3	Tennessee	405
4	Mississippi State	390
	Alabama	390

DOUBLE DIGIT SEC VICTORIES AGAIN

• Mississippi State has captured 10+ SEC victories during back-to-back seasons in 2018-19 and 2019-20 for the 5th time in program history and for the first time since the 1994-95 and 1995-96 campaigns under Richard Williams.

SEASON	RECORD	COACH
1942-43	13-7	Stanfield Hitt
1958-59	13-1	Babe McCarthy
1960-61	11-3	Babe McCarthy
1961-62	13-1	Babe McCarthy
1962-63	12-2	Babe McCarthy
1965-66	10-6	Joe Dan Gold
1977-78	13-5	Ron Greene
1978-79	11-7	Jim Hatfield
1990-91	13-5	Richard Williams
1994-95	12-4	Richard Williams
1995-96	10-6	Richard Williams
2001-02	10-6	Rick Stansbury
2003-04	14-2	Rick Stansbury
2007-08	12-4	Rick Stansbury
2018-19	10-8	Ben Howland
2019-20	11-7	Ben Howland

• The Bulldogs amassed 30 SEC wins from 2017-18 to 2019-20 which is the program's best 3-year SEC total going back to the 2007-08, 2008-09 and 2009-10 seasons.

MSU - 3-YEAR SEC WIN TOTALS

RANK	TEAMS	WINS
1	1960-61 • 1961-62 • 1962-63	36
2	2001-02 • 2002-03 • 2003-04	33
3	2002-03 • 2003-04 • 2004-05	32
4	1993-94 • 1994-95 • 1995-96	31
	1977-78 • 1978-79 • 1979-80	31
	1956-57 • 1957-58 • 1958-59	31
7	2017-18 • 2018-19 • 2019-20	30
	2007-08 • 2008-09 • 2009-10	30
	1976-77 • 1977-78 • 1978-79	30
10	2006-07 • 2007-08 • 2008-09	29
	1959-60 • 1960-61 • 1961-62	29

WOODARD II AND PERRY SELECTED IN 2020 NBA DRAFT

• Mississippi State's Robert Woodard II and Reggie Perry had their childhood dreams become a reality during the NBA Draft on November 18.

• Woodard II was originally selected by the Memphis Grizzlies with the No. 40 overall pick during the second round before being traded to the Sacramento Kings.

• Perry was originally chosen with the No. 57 overall pick later that round by the Los Angeles Clippers before being dealt to the Brooklyn Nets.

• The Woodard II-Perry duo marked the sixth time that the Bulldogs had multiple players selected during the same NBA Draft. Mario Austin and Derrick Zimmerman were the last MSU pair to accomplish the feat in 2003.

• Mississippi State is the only school in the country to have multiple 2020 NBA, NFL and MLB Draft picks.

• Mississippi State is one of nine schools nationally and one of three SEC schools to have multiple players selected during the 2020 NBA Draft.

• The Bulldogs are joined by Kentucky and Vanderbilt among SEC schools. In fact, Mississippi State trails only Kentucky and is tied for the second-most SEC players chosen with Tennessee and Vanderbilt over the last two NBA Drafts.

• Quindary Weatherspoon made his NBA debut last season and went No. 49 overall to the San Antonio Spurs in the 2019 NBA Draft.

• Nationally, Mississippi State is in elite company with Arizona, Duke, Florida State, Kentucky, Memphis, Michigan State, Washington and Vanderbilt with multiple players in the 2020 NBA Draft.

WOODARD II/PERRY CONTINUE COACH HOWLAND'S NBA DRAFT LEGACY

• Mississippi State's Robert Woodard II and Reggie Perry mark the fourth time in Coach Howland's career that he has had multiple picks during the same NBA Draft.

• The three UCLA pairs include Russell Westbrook/Kevin Love (2008), Jrue Holiday/Darren Collison (2009) and Kyle Anderson/Jordan Adams (2014).

• Howland has now coached 21 NBA Draft selections. The group is headed by current pros, which include Westbrook (2008 – No. 4), Love (2008 – No. 5), Zach LaVine (2014 – No. 13), Holiday (2009 – No. 17), Anderson (2014 – No. 30), Trevor Ariza (2004 – No. 43), Norman Powell (2015 – No. 46) and Quinnndary Weatherspoon (2019 – No. 49).

• LaVine was recruited and signed by Howland at UCLA but played under Steve Alford.

KEYS TO THE LAST FIVE WINS

• Over the team's last five victories which include Iowa State (01/30), Ole Miss (02/20), South Carolina twice (02/06 and 02/24) and Texas A&M (03/03), the Bulldogs have limited their opponents to 55.2 points per game and a collective 32.7 shooting percentage.

• State bottled up South Carolina to a 29.0 percent shooting clip on 02/24, the lowest for a SEC opponent against the Bulldogs since Arkansas went 16-of-72 for 22 percent during Ben Howland's first season on 02/09/2016.

• The Bulldogs defeated South Carolina by 16 point on 02/09 in Columbia and by 21 points on 02/24 in Starkville.

• The last time MSU earned a two-game regular season sweep over a SEC opponent with both victories coming by 10-plus points was against LSU (95-78 and 88-76) during the 2016-17 season.

SOLID ALL-AROUND EFFORT AGAINST IOWA STATE

• Mississippi State used a total team effort on both sides of the floor to collect a 95-56 convincing victory over Iowa State during the SEC/Big 12 Challenge (01/30).

The 39-point margin of victory was the program's largest over a current Power 5 non-conference opponent. The previous mark was a 75-47 win (+28) over Florida State on 12/10/1951.

SCORCHING THE NETS AT VANDERBILT

• Mississippi State turned in a shooting performance for the ages as the Bulldogs hit 31-of-51 from the field (60.8 percent) at Vanderbilt (01/09).

• The 60.8 shooting clip for MSU is the program's best during a SEC road game since connecting for a 63.5 mark (33-for-52) at Auburn on 01/29/1992.

THE MISSOURI WIN WAS HISTORIC

• Mississippi State's 78-63 triumph over No. 13 Missouri marked the second-biggest (2nd) margin over of victory over at top 15 opponent and fifth (5th) largest margin of victory over a ranked opponent in program history.

MSU MARGIN OF VICTORY • RANKED OPPONENTS

RANK	MOV	OPPONENT	SCORE	SEASON	DATE
1	23	[25] Florida	70-47	1994-95	02/01/95
2	21	[8] Arkansas	83-62	1994-95	02/04/95
3	20	[17] Ole Miss	88-68	2007-08	01/26/08
4	17	[19] LSU	96-79	1988-89	02/04/89
5	15	[13] Missouri	78-63	2020-21	01/05/21

• The Bulldogs outscored Missouri by a 51-24 margin in the second half.

• It marked only the third time dating back to the 1986-87 season that MSU has outscored a SEC opponent by a +25 margin during the second 20 minutes.

• The last time was 16 years ago to the day, 01/05/2005, during a 90-53 rout of Auburn in 2004-05.

MSU MARGIN OF VICTORY • 2ND HALF • SEC OPPONENTS

RANK	MOV	OPPONENT	SCORE	SEASON	DATE
1	32	[25] Florida	51-19	1994-95	02/01/95
2	27	[13] Missouri	51-24	2020-21	01/05/21
3	25	Auburn	53-28	2004-05	01/05/05

• The Missouri win marked the program's first triumph over a top 15 foe since the Bulldogs toppled No. 15 Arizona, 67-57, on 11/18/2011 at Madison Square Garden in New York City.

• The win also gave State a top 25 win during three of the last four seasons under Ben Howland.

• MSU's last victory over a ranked foe was a 92-84 decision against No. 16 Auburn on Jan. 26, 2019 when Quinnndary Weatherspoon piled up 27 points during the 2nd half.

• D.J. Stewart Jr. scored 20 of his team-leading 24 points during the second half. The last player to score 20-plus points in the second half was Quinnndary Weatherspoon, who came away with 20 of 27 points versus No. 16 Auburn listed above.

• Mississippi State erased a 10-plus point halftime deficit for the third (3rd) time against a ranked opponent and for the 11th time overall versus a SEC school dating back to 1980-81.

• The 12-point halftime comeback against a SEC ranked opponent trails only a 16-point deficit that the Bulldogs erased versus No. 6 Kentucky (01/05/2002 over the last 40 seasons.

HALFTIME COMEBACKS • TOP 25 SEC OPPONENTS SINCE 1980-81

DATE	OPPONENT	HALFTIME	FINAL
01/05/2021	[13] Missouri	39-27 • -12	78-63
01/09/2010	at [14] Ole Miss	42-37 • -5	80-75
02/11/2004	at [25] South Carolina	34-32 • -2	79-75 • OT
03/08/2002	vs. [11] Florida	25-22 • -3	62-52
01/05/2002	[6] Kentucky	40-24 • -16	74-69 • OT
02/02/2000	[22] LSU	35-30 • -5	68-66
01/30/1999	[25] Florida	42-32 • -10	66-63
02/01/1995	[25] Florida	28-19 • -9	70-47
01/27/1993	[16] Arkansas	33-28 • -5	80-76 • OT
02/04/1989	[19] LSU	38-34 • -4	96-79
01/15/1983	at [18] Tennessee	37-36 • -1	75-74 • OT

ONE OF THE BEST SEC SCORING TRIOS IN 2020-21

• D.J. Stewart Jr., Iverson Molinar and Tolu Smith head into Saturday's game versus Auburn as one of the SEC's top offensive scoring trios.

• The trio has piled up a combined 59 games in double figures in addition to securing 10-plus points during the same game on 11 occasions where the Bulldogs are 10-1.

• The trio has amassed 45.1 points per game which ranks third behind trios from LSU and Vanderbilt.

SEC TOP SCORING TRIOS • AS OF 03/06 MIN • ALL PLAYERS PLAYED IN 50% OF TEAM'S GAMES

RANK	PTS	PLAYERS	SCHOOL
1	54.8	Thomas/Watford/Smart	LSU
2	45.5	Pippen Jr./Disu/Wright	Vanderbilt
3	45.1	Stewart Jr./Molinar/T. Smith	MSU
4	42.6	Moody/Notae/Smith	Arkansas
5	41.8	Lawson/Bryant/Cousnard	South Carolina
6	40.9	Pinson/D. Smith/Tilmon	Missouri

THE BEST MSU SCORING TRIO SINCE 2010-11

• At Mississippi State, the Stewart Jr.-Molinar-T. Smith trio is the highest scoring duo since Ravern Johnson, Dee Bost and Renardo Sidney in 2010-11.

• The trio is one of two groups dating back to 1972-73 to have all three members as sophomores or younger. They are joined by Rich Knarr, Jerry Jenkins and Larry Fry in 1972-73.

MSU TOP SCORING TRIOS • SINCE 1972-73

RANK	PTS	PLAYERS	SEASON
1	50.3	Brown/White/Hooker	1976-77
2	50.1	Jenkins/Fry/Knarr	1974-75
3	49.4	White/Grim/Brown	1978-79
4	48.1	Knarr/Jenkins/Fry	1972-73
5	47.4	Jenkins/Fry/Knarr	1973-74
6	47.2	Wilson/Jones/Dampier	1995-96
7	47.1	Johnson/Bost/Sidney	2010-11
8	46.9	Brown/Grim/Malone	1979-80
9	46.1	Rhodes/Gordon/Stewart	2008-09
10	45.1	Stewart Jr./Molinar/T. Smith	2020-21

ONE OF THE BEST SEC SCORING DUOS IN 2020-21

• D.J. Stewart Jr. and Iverson Molinar head into the Auburn game as one of the SEC's top offensive duos.

• Stewart Jr. and Molinar have piled up 32.7 points per game, which sits fourth on the SEC leaderboard. The pair has accounted for 12 games of 20-plus points.

SEC TOP SCORING DUOS • AS OF 03/06 MIN • ALL PLAYERS PLAYED IN 50% OF TEAM'S GAMES

RANK	PTS	PLAYERS	SCHOOL
1	38.8	Thomas/Watford	LSU
	38.8	Thomas/Smart	LSU
3	36.4	Pippen Jr./Disu	Vanderbilt
4	32.7	Stewart Jr./Molinar	MSU
5	31.7	Lawson/Bryant	South Carolina

THE BEST MSU SCORING DUO SINCE 2010-11

• At Mississippi State, the Stewart Jr.-Molinar combo is the highest scoring duo since Johnson and Bost during the 2010-11 season.

• The pair is one of three combos dating back to 1972-73 to have both members as sophomores or younger. They are joined by Rich Knarr and Jerry Jenkins in 1972-73 along with Ray White and Gary Hooker in 1975-76.

MSU TOP SCORING DUOS • SINCE 1972-73

RANK	PTS	PLAYERS	SEASON
1	42.0	Malone/Lewis	1982-83
2	37.6	Jenkins/Fry	1974-75
3	36.0	White/Hooker	1975-76
4	35.6	Knarr/Jenkins	1972-73
5	35.5	Brown/White	1976-77
6	35.0	Brown/Grim	1979-80
7	34.6	Rhodes/Gordon	2007-08
8	34.0	White/Grim	1978-79
9	33.9	Jenkins/Knarr	1973-74
10	32.9	Johnson/Bost	2010-11
11	32.7	Stewart Jr./Molinar	2020-21

ABDUL'S BLOCK PARTY

• Abdul Ado has been ranked among the SEC's top 10 in blocks per game during all four of his seasons at MSU with 1.9 BPG (6th • 2017-18), 1.8 BPG (7th • 2018-19), 1.9 BPG (T-3rd • 2019-20) and 2.0 BPG (3rd • 2020-21).

• Ado has posted 235 total blocks at a 1.89 per game rate over 124 career games. His 1.89 average is only behind Jarvis Varnado (4.00) and Erick Dampier (2.68).

CAREER BLOCKS • AS OF 03/06

RANK	BLK	PLAYER	SEASONS
1	564	Jarvis Varnado	2007-08-09-10
2	249	Erick Dampier	1994-95-96
3	235	Abdul Ado	2018-19-20-21
4	198	Tyrone Washington	1996-97-98-99
5	195	Aric Holman	2016-17-18-19

• Ado's 235 blocks also are 1st among active Power 5 players and 3rd overall among NCAA active players.

NCAA ACTIVE BLOCKS LEADERS • AS OF 03/04

RANK	BLK	PLAYER	SCHOOL
1	331	Hayden Koval	UNC Greensboro
2	253	Matt Haarms	Brigham Young • BYU
3	235	Abdul Ado	MSU
4	222	Hasahn French	Saint Louis
5	209	A.J. Wilson	George Mason
6	202	Kevin Samuel	Texas Christian • TCU

ABDUL MOVING UP THE REBOUNDING LIST

• Abdul Ado became the 13th player in program history to reach 700 career rebounds during the Iowa State game on 01/30.

• Ado moved past Jerry Graves (1959-60-61) against LSU on 02/10 and enters the Auburn game 9 rebounds away from moving into sole possession of 10th place in program history.

CAREER REBOUNDS • AS OF 03/06

RANK	REB	PLAYER	SEASONS
8	830	Kalpatrick Wells	1980-81-82-83
9	772	Dave Williams	1966-67-68
10	753	Jack Houston	1952-53-54-55
11	745	Abdul Ado	2018-19-20-21
12	713	Jerry Graves	1959-60-61

• Ado's 745 rebounds also 10th among active Power 5 players and 26th overall among NCAA active players.

NCAA ACTIVE REBOUNDS LEADERS • AS OF 03/04

POWER 5 SCHOOLS

RANK	REB	PLAYER	SCHOOL
1	879	Steffon Mitchell	Boston College
2	871	Luka Garza	Iowa
3	799	E.J. Anosike	Tennessee
4	792	Romello White	Ole Miss
5	769	Marcus Santos-Silva	Texas Tech
6	766	Garrison Brooks	North Carolina
7	758	Derek Culver	West Virginia
8	748	Brandon Johnson	Minnesota
9	746	Sam Hauser	Virginia
10	745	Abdul Ado	MSU
11	729	Jordan Bruner	Alabama
12	722	Mark Vital	Baylor

• Ado is listed as SEC's active rebounding leader below because Anosike played at Sacred Heart before Tennessee, Marfo played at Quinnipiac and George Washington before Texas A&M, Bruner played at Yale before Alabama and White played at Arizona State before Ole Miss.

ABDUL IS THE SEC'S ACTIVE LEADER IN RBS & BLKS

• Abdul Ado heads into the Auburn game as the SEC's active leader in rebounds and block shots by a healthy margin.

REBOUNDS • AS OF 03/06

RANK	REB	PLAYER	SCHOOL
1	745	Abdul Ado	MSU
2	572	Herbert Jones	Alabama
3	569	Savion Flagg	Texas A&M
4	552	John Petty Jr.	Alabama
5	547	Jeremiah Tilmon	Missouri

BLOCKS • AS OF 03/06

RANK	BLK	PLAYER	SCHOOL
1	235	Abdul Ado	MSU
2	125	Yves Pons	Tennessee
	125	Clevon Brown	Vanderbilt
4	107	Jeremiah Tilmon	Missouri
5	87	Herbert Jones	Alabama
6	84	John Fulkerson	Tennessee

ABDUL SITS ON TOP OF MSU'S ALL TIME FG% LIST

• Abdul Ado holds a share of the top spot on Mississippi State's all-time field goal percentage list heading into the Auburn game among players with at least 275 baskets made.

CAREER FG PERCENTAGE • AS OF 03/06

RANK	FG%	PLAYER	FGM-FGA	SEASONS
1	59.2	Abdul Ado	289-488	2018-19-20-21
2	58.9	Jarvis Varnado	548-930	2007-08-09-10
3	58.7	Erick Dampier	481-819	1994-95-96
	58.7	Cameron Burns	563-959	1989-90-91
5	57.8	Wiley Pick	439-759	1976-77-78-79

ABDUL SETS MSU'S ALL-TIME STARTS RECORD

• Abdul Ado became the 8th player in MSU history to make his 100th career start against Texas State on 11/30 since the 1986-87 season.

• The last MSU player to accomplish the feat was his former teammate Quindary Weatherspoon, who made his 100th start at Kentucky on 01/22/2019.

• Ado made his 123rd career start at Texas A&M on 03/03 which allowed to pass Dee Bost for the program's all-time lead.

CAREER STARTS • AS OF 03/06

RANK	GS	PLAYER	SEASONS
1	123	Abdul Ado	2018-19-20-21
2	122	Dee Bost	2009-10-11-12
3	119	Jarvis Varnado	2007-08-09-10
4	117	Quindary Weatherspoon	2016-17-18-19
5	115	Craig Sword	2013-14-15-16

THE FRESHMAN-SOPHOMORE JUMP

• Iverson Molinar, Tolu Smith and D.J. Stewart Jr. are etching their names on the notable freshman-sophomore jumps at Mississippi State, under Ben Howland, and among SEC players over the last decade.

COACH HOWLAND • MSU • FRESHMAN TO SOPHOMORE

PLAYER	SEASONS	FR • PPG	SO • PPG
D.J. Stewart Jr.	2020-21	8.5	16.4
Iverson Molinar	2020-21	5.9	16.3
Tolu Smith	2020-21	3.3 • WKU	12.4
Reggie Perry	2019-20	9.7	17.4
Robert Woodard II	2019-20	5.5	11.4
Quindary Weatherspoon	2016-17	12.0	16.5
Aric Holman	2016-17	1.9	8.4

MSU • FRESHMAN TO SOPHOMORE • SINCE 1986-87

PLAYER	SEASONS	FR • PPG	SO • PPG
Ravern Johnson	2008-09	2.5	12.1
Charles Rhodes	2005-06	2.9	13.8
Mario Austin	2001-02	7.9	16.1
Timmy Bowers	2001-02	2.5	10.6
Robert Jackson	1999-2000	5.8	12.3
Tang Hamilton	1998-99	4.3	11.3
Bart Hyche	1996-97	3.5	12.8
Marcus Bullard	1995-96	5.4	12.1
Marcus Grant	1992-93	4.7	10.8
Anthony Blakeney	1986-87	6.1	11.7

COACH HOWLAND • UCLA • FRESHMAN TO SOPHOMORE

PLAYER	SEASONS	FR • PPG	SO • PPG
Travis Wear	2010-12	3.5 • UNC	11.5
David Wear	2010-12	2.9 • UNC	10.2
Tyler Honeycutt	2010-11	7.2	12.8
Malcolm Lee	2009-10	3.2	12.1
Russell Westbrook	2007-08	3.4	12.7
Darren Collison	2006-07	5.5	12.7
Arron Afflalo	2005-06	10.8	15.8
Josh Shipp	2005-2007	9.3	13.3

COACH HOWLAND • PITT • FRESHMAN TO SOPHOMORE

PLAYER	SEASONS	FR • PPG	SO • PPG
Chevon Troutman	2002-03	5.0	11.0
Julius Page	2001-02	9.1	12.2
Jaron Brown	2001-02	4.8	9.3

• The trio of Molinar-Smith-Stewart Jr. account for three of the SEC's top 9 freshman-sophomore jumps this season in addition to three of MSU's top 8 freshmen-sophomore jumps since 1986-87 and three of the top 6 freshmen-sophomore scoring jumps during Ben Howland's coaching career.

• Molinar's jump of 10.4 PPG is second in 2020-21 only behind Auburn's Allen Flanigan and is tied for eighth-highest among SEC players over the last decade. The leader over the last 10 years is current Toronto Raptors guard Terence Davis +13.1 PPG jump from 2015-16 to 2016-17 when he played at Ole Miss.

• Coach Howland has stated that Molinar's jump reminds of the freshman-sophomore jump that Russell Westbrook had at UCLA listed on the previous page.

SEC - FRESHMAN TO SOPHOMORE • +7.0 PPG JUMP 2020-21

PLAYER	SCHOOL	FR • PPG	SO • PPG	JUMP
Allen Flanigan	AU	3.2	14.0	+10.8
Iverson Molinar	MSU	5.9	16.3	+10.4
Tre Mann	UF	5.3	15.0	+9.7
Tolu Smith	MSU	3.3 • WKU	12.4	+9.1
Emanuel Miller	A&M	6.4	15.4	+9.0
Jahvon Quinerly	BAMA	3.2 • NOVA	12.0	+8.8
Scotty Pippen Jr.	VANDY	12.0	20.5	+8.5
Jaylin Williams	AU	2.4	10.7	+8.3
D.J. Stewart Jr.	MSU	8.5	16.4	+7.9

2019-20

PLAYER	SCHOOL	FR • PPG	SO • PPG	JUMP
Aaron Nesmith	VU	11.0	23.0	+12.0
Immanuel Quickley	UK	5.2	16.1	+10.9
Reggie Perry	MSU	9.7	17.4	+7.7

2018-19

PLAYER	SCHOOL	FR • PPG	SO • PPG	JUMP
Savian Flagg	A&M	4.1	13.9	+9.8
Nicolas Claxton	UGA	3.9	13.0	+9.1

2016-17

PLAYER	SCHOOL	FR • PPG	SO • PPG	JUMP
Terence Davis	OM	1.8	14.9	+13.1
Brandon Sampson	LSU	4.0	11.6	+7.6
PJ Dozier	SC	6.7	13.9	+7.2

2015-16

PLAYER	SCHOOL	FR • PPG	SO • PPG	JUMP
Tyler Ulis	UK	5.6	17.3	+11.7
Yante Maten	UGA	5.0	16.5	+11.5

2014-15

PLAYER	SCHOOL	FR • PPG	SO • PPG	JUMP
Tim Quarterman	LSU	2.5	11.5	+9.0

2013-14

PLAYER	SCHOOL	FR • PPG	SO • PPG	JUMP
Kenny Gaines	UGA	3.7	13.0	+9.3
Charles Mann	UGA	6.7	13.9	+7.2
Michael Qualls	ARK	4.6	11.6	+7.0

2012-13

PLAYER	SCHOOL	FR • PPG	SO • PPG	JUMP
Kedren Johnson	VU	3.1	13.5	+10.4

2011-12

PLAYER	SCHOOL	FR • PPG	SO • PPG	JUMP
Trae Golden	UT	3.0	13.6	+10.6

2010-11

PLAYER	SCHOOL	FR • PPG	SO • PPG	JUMP
Earnest Ross	AU	2.8	13.1	+10.3
John Jenkins	VU	10.9	19.5	+8.6

TOLU'S 7 DOUBLE-DOUBLES ARE T-1ST IN THE SEC

• Tolu Smith has secured seven (7) double-doubles which is tied for first place in the SEC heading into the Auburn game.

• Smith's most recent double-double was a 12-point, 13-rebound versus No. 6 Alabama on 02/27. He also has pair of 20-10 performances which includes career-highs of 27 points and 14 rebounds against Florida on 01/16.

• Mississippi State is 4-3 on the season when Smith provides a double-double.

SEC DOUBLE-DOUBLES • AS OF 03/06

RANK	D-D'S	PLAYER	SCHOOL
1	7	Tolu Smith	MSU
	7	Toumani Camara	Georgia
	7	Jeremiah Tilmon	Missouri
4	6	Darius Days	LSU
	6	Dylan Disu	Vanderbilt
	6	Sahvir Wheeler	Georgia
7	5	Emanuel Miller	Texas A&M
	5	Trendon Watford	LSU

20+ PTS FOR DEREK OFF THE BENCH

• Derek Fountain became the fourth (4th) MSU freshmen during Ben Howland era to score 20+ PTS off the bench. He joins a trio of 1,000+ PTS scorers in Tyson Carter, Lamar Peters and Quindary Weatherspoon to accomplish the feat.

PLAYER SEASON OPP • DATE PTS

Derek Fountain	2020-21	LSU • 02/10	20
Tyson Carter	2016-17	South Carolina • 02/11	22
Lamar Peters	2016-17	Georgia St • 12/04	24
Quindary Weatherspoon	2015-16	Tennessee • 01/16	23

• Fountain is one (1) of seven (7) freshmen going back to 1988-89 to score 20+ PTS during a SEC game off the bench.

PLAYER SEASON OPP • DATE PTS

Derek Fountain	2020-21	LSU • 02/10	20
Tyson Carter	2016-17	South Carolina • 02/11	22
Quindary Weatherspoon	2015-16	Tennessee • 01/16	23
DeVillie Smith	2011-12	at Arkansas • 01/07	25
Barry Stewart	2006-07	Auburn • 01/20	22
Brad Smith	1989-90	Tennessee • 02/07	20
Brad Smith	1989-90	at Tennessee • 01/06	22
Tony Watts	1988-89	at Alabama • 01/14	24

10+ PTS STREAKS FOR D.J. & IVERSON TO START 2020-21

• D.J. Stewart Jr. and Iverson Molinar were the only sophomores or younger along with the 8th and 9th MSU players since 1982-83 to begin a season with 10+ consecutive games in double figures.

• The duo joined Gavin Ware (2015-16) as the only players to accomplish the feat during the 2000s.

PLAYER SEASON 10+ PTS GMS

Jeff Malone	1982-83	29
Tony Watts	1991-92	28
Gavin Ware	2015-16	16
Cameron Burns	1989-90	15
Terry Lewis	1982-83	14
Erick Dampier	1995-96	13
Greg Carter	1989-90	12
D.J. Stewart Jr.	2020-21	12
Iverson Molinar	2020-21	11

ELITE COMPANY FOR D.J., IVERSON AND TOLU

• Iverson Molinar and D.J. Stewart Jr. started the 2020-21 season with double figures in their first nine (9) appearances after Stewart Jr. and Tolu Smith began the season with 10-plus points during MSU's first eight (8) games.

• After missing State's first three games of the season, Molinar and Stewart Jr. are the 4th set of teammates to be sophomores or younger and the 9th set of teammates overall to accomplish the feat dating back to the 1958-59 season.

• The previous two duos to be sophomores or younger were Gary Hooker (Fr.) and Ray White (Fr.) in 1975-76 coupled with Rickey Brown (Fr.) and White (So.) in 1976-77.

• Prior to this season, the last State duo to start a season with nine straight games with double-digit points were Cameron Burns and Greg Carter during MSU's 1990-91 SEC championship season.

PLAYERS SEASON 10+ PTS GMS

Terry Lewis	1982-83	14
Jeff Malone		
Gary Hooker	1975-76	14
Ray White		
Cameron Burns	1990-91	12
Greg Carter		
Iverson Molinar	2020-21	9
D.J. Stewart Jr.		
Rickey Brown	1976-77	9
Ray White		
Tolu Smith	2020-21	8
D.J. Stewart Jr.		
Rickey Brown	1979-80	8
Kent Looney		
Rickey Brown	1978-79	8
Ray White		
Jack Bouldin	1971-72	8
Jeff Watkins		

20 PIECES IN MULTIPLE GAMES FOR THE SOPHOMORES

• D.J. Stewart Jr. and Iverson Molinar are one (1) of seven (7) Mississippi State combos to be sophomores or younger to have multiple 20-plus point games together since 1972-73 when freshmen became eligible to play college basketball.

RANK 20+ PTS GMS PLAYERS SEASON

1	5	White/Hooker	1975-76
2	4	Knarr/Jenkins	1972-73
3	2	Stewart Jr./Molinar	2020-21
	2	Q. Weatherspoon/Peters	2016-17
	2	Brown/Hooker	1976-77
	2	White/Brown	1976-77
	2	Knarr/Fry	1972-73

PLAYER	SEASON	OPP - DATE	PTS
D.J. Stewart Jr.	2020-21	Missouri • 01/05	24
Iverson Molinar	2020-21	Missouri • 01/05	20
D.J. Stewart Jr.	2020-21	Dayton • 12/12	32
Iverson Molinar	2020-21	Dayton • 12/12	20
Quinnndary Weatherspoon	2016-17	at Auburn • 02/07	25
Lamar Peters	2016-17	at Auburn • 02/07	23
Quinnndary Weatherspoon	2016-17	Missouri • 01/25	29
Lamar Peters	2016-17	Missouri • 01/25	23
Rickey Brown	1976-77	Georgia • 02/19	28
Gary Hooker	1976-77	Georgia • 02/19	24
Rickey Brown	1976-77	Truman St • 12/09	29
Gary Hooker	1976-77	Truman St • 12/09	24
Ray White	1976-77	at Georgia • 01/22	21
Rickey Brown	1976-77	at Georgia • 01/22	20
Ray White	1976-77	Texas • 12/11	28
Rickey Brown	1976-77	Texas • 12/11	21
Ray White	1975-76	at Kentucky • 03/08	24
Gary Hooker	1975-76	at Kentucky • 03/08	23
Ray White	1975-76	Georgia • 02/28	26
Gary Hooker	1975-76	Georgia • 02/28	22
Gary Hooker	1975-76	Auburn • 02/09	28
Ray White	1975-76	Auburn • 02/09	23
Gary Hooker	1975-76	LSU • 01/19	31
Ray White	1975-76	LSU • 01/19	20
Gary Hooker	1975-76	at Evansville • 12/17	20
Ray White	1975-76	at Evansville • 12/17	20
Rich Knarr	1972-73	Alabama • 03/03	22
Larry Fry	1972-73	Alabama • 03/03	21
Rich Knarr	1972-73	Auburn • 02/19	30
Larry Fry	1972-73	Auburn • 02/19	30
Jerry Jenkins	1972-73	Florida • 02/24	21
Rich Knarr	1972-73	Florida • 02/24	20
Jerry Jenkins	1972-73	Kentucky • 01/08	20
Rich Knarr	1972-73	Kentucky • 01/08	31
Jerry Jenkins	1972-73	vs. Hawaii • 01/03	29
Rich Knarr	1972-73	vs. Hawaii • 01/03	27
Jerry Jenkins	1972-73	vs. Michigan St • 01/02	22
Rich Knarr	1972-73	vs. Michigan St • 01/02	20

• The pair of redshirt sophomores (Molinar-Stewart Jr. and Smith-Stewart Jr.) along with Tolu Smith and Derek Fountain are three (3) of 11 MSU combos to score 20 points in a game as freshmen or sophomores since 1986-87, which was Richard Williams' first season.

• Six (6) of the 11 combos listed below have come under sixth-year coach Ben Howland.

PLAYER	SEASON	OPP - DATE	PTS
Tolu Smith	2020-21	LSU • 02/10	24
Derek Fountain	2020-21	LSU • 02/10	20
D.J. Stewart Jr.	2020-21	Missouri • 01/05	24
Iverson Molinar	2020-21	Missouri • 01/05	20
D.J. Stewart Jr.	2020-21	Dayton • 12/12	32
Iverson Molinar	2020-21	Dayton • 12/12	20
Tolu Smith	2020-21	Liberty • 11/26	20
D.J. Stewart Jr.	2020-21	Liberty • 11/26	20
Reggie Perry	2019-20	Tennessee • 02/01	24
D.J. Stewart Jr.	2019-20	Tennessee • 02/01	20
Quinnndary Weatherspoon	2016-17	at Auburn • 02/07	25
Lamar Peters	2016-17	at Auburn • 02/07	23
Quinnndary Weatherspoon	2016-17	Missouri • 01/25	29
Lamar Peters	2016-17	Missouri • 01/25	23
Craig Sword	2013-14	Texas A&M • 01/18	23
Gavin Ware	2013-14	Texas A&M • 01/18	22

PLAYER	SEASON	OPP - DATE	PTS
Barry Stewart	2006-07	Auburn • 01/20	22
Reginald Delk	2006-07	Auburn • 01/20	20
Jamont Gordon	2006-07	Texas A&M-CC • 12/02	24
Ben Hansbrough	2006-07	Texas A&M-CC • 12/02	23
Darryl Wilson	1993-94	at Auburn • 01/12	24
Erick Dampier	1993-94	at Auburn • 01/12	22
Tony Watts	1988-89	at Alabama • 01/14	24
Cameron Burns	1988-89	at Alabama • 01/14	22

30 & 20 IN THE SAME GAME

• D.J. Stewart Jr. and Iverson Molinar are the 5th combo during the 2000s and the 4th combo to be sophomores or younger (bolded) to secure 30+ PTS and 20+ PTS during the same game since the 1972-73 season.

• The last time Mississippi State had a duo accomplish the feat in a neutral site game was when Darryl Wilson scored 32 PTS and Erick Dampier tacked on 21 PTS versus No. 19 Utah during the 1995 NCAA Tournament Second Round.

PLAYERS	SEASON	OPP - DATE	PTS
D.J. Stewart Jr.	2020-21	vs. Dayton • 12/12	32
Iverson Molinar	2020-21	vs. Dayton • 12/12	20
Arnett Moultrie	2011-12	UMass • 03/13	34
Dee Bost	2011-12	UMass • 03/13	20
Jarvis Varnado	2008-09	LSU • 02/11	31
Dee Bost	2008-09	LSU • 02/11	20
Charles Rhodes	2007-08	Auburn • 02/27	30
Jamont Gordon	2008-09	Auburn • 02/27	20
Mario Austin	2001-02	Arkansas • 02/27	30
Marckell Patterson	2001-02	Arkansas • 02/27	21
Darryl Wilson	1994-95	vs. [19] Utah • 03/19	32
Erick Dampier	1994-95	vs. [19] Utah • 03/19	21
Gary Hooker	1975-76	LSU • 01/19	31
Ray White	1975-76	LSU • 01/19	20
Larry Fry	1972-73	Auburn • 02/19	30
Rich Knarr	1972-73	Auburn • 02/19	30
Jerry Jenkins	1972-73	Auburn • 02/19	20
Rich Knarr	1972-73	Kentucky • 01/08	31
Jerry Jenkins	1972-73	Kentucky • 01/08	20

WHAT'S GONE • MSU'S BEST SCORING QUARTET SINCE 2010-11

• Reggie Perry (17.4 PPG), Tyson Carter (13.9), Nick Weatherspoon (11.6 PPG) and Robert Woodard II (11.4 PPG) were the 8th quartet to average double figures at Mississippi State during the 2000s.

• The 54.3 combined points per game the most for a MSU quartet with all four members averaging double figures since Ravern Johnson (17.6 PPG), Dee Bost (15.3 PPG), Renardo Sidney (14.2 PPG) and Kodi Augustus (12.2 PPG) during the 2010-11 season.

• The 54.3 points for Perry-Carter-Weatherspoon-Woodard II quartet also is the fifth at MSU with all four members averaging double figures going back to the 1979-80 season.

MSU SCORING QUARTETS • SINCE 1979-80

RANK	PPG	SEASON	PLAYERS
1	59.4	1995-96	Darryl Wilson • Dontae' Jones • Erick Dampier • Marcus Bullard
2	59.3	2010-11	Ravern Johnson • Dee Bost • Renardo Sidney • Kodi Augustus
3	56.6	2007-08	Charles Rhodes • Jamont Gordon • Barry Stewart • Ben Hansbrough
4	54.4	1989-90	Cameron Burns • Greg Carter • Tony Watts • Doug Hartsfield
5	54.3	2019-20	Perry • Carter • Weatherspoon • Woodard II

LOYALTY UNDER COACH HOWLAND

• Mississippi State's coaching staff led by Ben Howland along with assistant coaches George Brooks, Korey McCray and Ernie Zeigler are entering their 6th season together at Mississippi State in 2020-21

• The quartet is one of eight current coaching staffs in the country to remain together at the same school for at least the six seasons.

RANK	YEAR	SCHOOL	HEAD COACH	ASSISTANT COACHES
1	11th	Michigan State	Tom Izzo	Dwayne Stephens • Dane Fife • Mike Garland
2	9th	West Virginia	Bob Huggins	Larry Harrison • Ron Everhart • Erik Martin
2	9th	UAlbany	Will Brown	John Iati • Josh Pelletier • Jerrad Knotts
4	7th	Kansas	Bill Self	Kurtis Townsend • Norm Roberts • Jerrance Howard
4	7th	Oregon	Dana Altman	Tony Stubblefield • Kevin McKenna • Mike Mennenga
4	7th	Vermont	John Becker	Kyle Cleplicki • Ryan Schneider • Hamlet Tibbs
7	6th	Mississippi State	Ben Howland	George Brooks • Korey McCray • Ernie Zeigler
7	6th	Bradley	Brian Wardle	Drew Adams • Mike Bargen • Jimmie Foster

COACH HOWLAND: ONE OF 15 WITH FOUR TEAMS DANCING

• Ben Howland became the 15th coach in history to lead four programs to the NCAA Tournament in 2018-19. The 15 coaches are listed alphabetically below.

• Howland is one (1) of eight (8) coaches on the list that has one of his four schools being a SEC program (Rick Barnes • Cliff Ellis • Jim Harrick • Lon Kruger • Rick Pitino • Tubby Smith • Eddie Sutton) and one (1) of three (3) coaches to have UCLA be one of the four programs (Steve Alford • Jim Harrick).

COACH • SCHOOLS

Steve Alford	Missouri State • Iowa • New Mexico • UCLA
Rick Barnes	Providence • Clemson • Texas • Tennessee
John Beilein	Canisius • Richmond • West Virginia • Michigan
Lefty Driesell	Davidson • Maryland • James Madison • Georgia State
Cliff Ellis	South Alabama • Clemson • Auburn • Coastal Carolina

COACH • SCHOOLS

Larry Eustachy Utah State • Iowa State • Southern Miss • Colorado State
Jim Harrick Pepperdine • UCLA • Rhode Island • Georgia
Ben Howland Northern Arizona • Pittsburgh • UCLA • Mississippi State
Lon Kruger Kansas State • Florida • Illinois • UNLV • Oklahoma
Fran McCaffery Lehigh • UNC-Greensboro • Siena • Iowa
Tom Penders Rhode Island • Texas • George Washington • Houston
Rick Pitino Boston • Providence • Kentucky • Louisville
Kelvin Sampson Washington State • Oklahoma • Indiana • Houston
Tubby Smith Tulsa • Georgia • Kentucky • Minnesota • Texas Tech
Eddie Sutton Creighton • Arkansas • Kentucky • Oklahoma State

HALFTIME COMEBACKS UNDER COACH HOWLAND

• Mississippi State earned its 22nd halftime comeback victory and second of 2020-21 under Coach Howland when the Bulldogs knocked off Texas A&M, 63-57, on 03/03.

• The Bulldogs have won at least three games during five of Howland's six seasons when trailing at the half.

• Below are the halftime comebacks under Coach Howland, 13 of the 22 have come against SEC opponents.

HALFTIME COMEBACKS • COACH HOWLAND

DATE	OPPONENT	HALFTIME	FINAL
01/05/2021	[13] Missouri	39-27 • -12	78-63
03/03/2021	at Texas A&M	33-29 • -4	63-57
11/08/2019	Sam Houston State	34-27 • -7	67-58
12/18/2019	Radford	42-38 • -4	77-68
01/28/2020	at Florida [SEC]	45-35 • -10	78-71
02/01/2020	Tennessee [SEC]	34-28 • -6	86-73
02/08/2020	Vanderbilt [SEC]	35-31 • -4	80-70
11/30/2018	at Dayton	29-26 • -3	65-58
12/04/2018	McNeese State	42-39 • -3	90-77
12/19/2018	Wofford	50-41 • -9	98-87
02/02/2019	at Ole Miss [SEC]	43-39 • -4	81-75
02/16/2019	at Arkansas [SEC]	38-32 • -6	77-67
02/23/2019	South Carolina [SEC]	36-29 • -7	76-61
11/22/2017	Stephen F. Austin	40-32 • -8	80-75
11/26/2017	Jacksonville State	29-25 • -4	59-56
02/24/2018	South Carolina [SEC]	32-25 • -7	72-68
12/22/2016	Morehead State	41-31 • -10	85-76
01/25/2017	Missouri [SEC]	43-39 • -4	89-74
02/04/2017	Tennessee [SEC]	33-21 • -12	64-59
11/13/2015	Eastern Washington	51-48 • -3	106-88
01/23/2016	Ole Miss [SEC]	38-36 • -2	83-77
02/16/2016	Vanderbilt [SEC]	41-32 • -9	75-74

• The Florida comeback on 01/28/2020 marks the first time that Mississippi State has won a SEC road game when trailing by 10-plus points at the half since turning a 39-28 deficit into a 78-77 overtime victory at Vanderbilt on 01/21/2012.

• The Bulldogs have rallied from a 10-plus point deficit six times in SEC road games dating back to the 1980-81 season.

10+ PT SEC HALFTIME ROAD COMEBACKS

DATE	OPPONENT	HALFTIME	FINAL
01/28/2020	at Florida [SEC]	45-35 • -10	78-71
01/21/2012	at Vanderbilt [SEC]	39-28 • -11	78-77 • OT
03/06/2004	at Alabama [SEC]	47-31 • -16	82-81 • OT
01/07/2004	at Ole Miss [SEC]	29-19 • -10	61-54
01/07/1995	at Georgia [SEC]	36-26 • -10	60-59
02/13/1991	at Ole Miss [SEC]	42-27 • -15	84-77

• Early in 2019-20, Mississippi State wiped away an 18-point deficit (52-34) with 13:02 left against Sam Houston State on the strength of a 33-6 run to close the game.

• It marked the fifth time that the Bulldogs have overcome at least a 15-point margin during any point of the game under Coach Howland.

15+ PT COMEBACKS • COACH HOWLAND

DATE	OPPONENT	SCORE • TIME	FINAL
01/28/2020	at Florida [SEC]	36-20 • 6:00 1st	78-71
11/08/2019	Sam Houston St	52-34 • 13:02 2nd	67-58
02/23/2019	South Carolina [SEC]	30-14 • 4:04 1st	76-61
02/04/2017	Tennessee [SEC]	41-23 • 17:50 2nd 29-10 • 4:50 1st	64-59
02/16/2016	Vanderbilt [SEC]	61-44 • 13:38 2nd	75-74

LESS THAN 60 POINTS LEADS TO W'S

• Mississippi State has won 44 of 49 games when holding the opposition to under 60 points under Coach Howland with 35 of those 49 outings coming inside Humphrey Coliseum.

• The Bulldogs have won 31 of their last 35 games when accomplishing the feat since 03/08/2017. Three of the four set-backs have come during the 2020-21 season, most recently a 56-53 decision to No. 18 Tennessee on 01/26/2021

• Mississippi State limited Ole Miss on 03/07/2020 to 44 points which tied the lowest point total allowed under Howland. The 44 points are the lowest versus a SEC opponent during the Howland era.

2015-16 • 5-0

DATE	OPPONENT	RESULT
11/28/2015	UT-Martin	W • 76-51
12/19/2015	Tulane	W • 69-59
12/31/2015	North Carolina Central	W • 71-48
02/09/2016	Arkansas [SEC]	W • 78-46
02/27/2016	South Carolina [SEC]	W • 68-58

2016-17 • 8-1

DATE	OPPONENT	RESULT
11/20/2016	vs. UTEP	W • 61-54
11/28/2016	Northwestern State	W • 65-59
12/01/2016	Oregon State	W • 74-57
12/19/2016	vs. Southern Miss	W • 86-44
12/29/2016	Missouri-Kansas City	W • 77-54
01/14/2017	Texas A&M [SEC]	W • 67-59
02/04/2017	Tennessee [SEC]	W • 64-59
02/18/2017	Florida [SEC]	L • 57-52
03/08/2017	vs. LSU [SEC-T]	W • 79-52

2017-18 • 8-0

DATE	OPPONENT	RESULT
11/18/2017	Florida A&M	W • 79-48
11/26/2017	Jacksonville State	W • 59-56
11/30/2017	North Dakota State	W • 83-59
12/03/2017	Dayton	W • 61-59
12/20/2017	Little Rock	W • 64-48
02/03/2018	Georgia [SEC]	W • 72-57
03/14/2018	Nebraska [NIT]	W • 66-59
03/20/2018	at Louisville [NIT]	W • 79-56

2018-19 • 8-0

DATE	OPPONENT	RESULT
11/11/2018	Hartford	W • 77-59
11/16/2018	Long Beach State	W • 79-51
11/21/2018	vs. Saint Mary's	W • 61-57
11/30/2018	at Dayton	W • 65-58
12/15/2018	Cincinnati	W • 70-59
01/19/2019	at Vanderbilt [SEC]	W • 71-55
02/26/2019	Missouri [SEC]	W • 68-49
03/14/2019	vs. Texas A&M [SEC-T]	W • 80-54

2019-20 • 7-1

DATE	OPPONENT	RESULT
11/08/2019	Sam Houston State	W • 67-58
11/14/2019	Louisiana-Monroe	W • 62-45
11/17/2019	New Orleans	W • 82-59
11/24/2019	at Coastal Carolina	W • 81-56
12/22/2019	vs. New Mexico State	L • 58-52
01/14/2020	Missouri	W • 72-45
01/18/2020	Georgia	W • 91-59
03/07/2020	Ole Miss	W • 69-44

2020-21 • 7-3

DATE	OPPONENT	RESULT
11/25/2020	vs. Clemson	L • 53-42
12/08/2020	Jackson State	W • 82-59
12/21/2020	Mississippi Valley State	W • 87-48
01/13/2021	Texas A&M	L • 56-55
01/26/2021	at No. 18 Tennessee	L • 56-53
01/30/2021	Iowa State	W • 95-56
02/06/2021	at South Carolina	W • 75-59
02/20/2021	at Ole Miss	W • 66-56
02/24/2021	South Carolina	W • 69-48
03/03/2021	at Texas A&M	W • 63-57

WHAT'S NEXT: KESHAWN MURPHY

• Mississippi State and head coach Ben Howland started its 2021 signing class on a strong note as ESPN top 100 recruit KeShawn Murphy inked his National Letter of Intent (NLI) on Nov. 13 during the fall signing period.

• Murphy, a 6-10 forward from Birmingham, Alabama, will start his freshman season for the Bulldogs during the 2021-22 season.

Murphy is rated No. 89 in ESPN's top 100 rankings and is the state of Alabama's No. 2 prospect for the Class of 2021. It marks back-to-back seasons that Howland has reeled in an ESPN top 100 commitment as Deivon Smith ranked No. 69 in the 2020 class.

• Mississippi State also has a pair of ESPN top 50 recruits from the Class of 2018 in Reggie Perry and Robert Woodard II, who were selected in the 2nd round of the 2020 NBA Draft.

- Murphy amassed 18.6 points, 7.5 rebounds, 3.7 assists and 2.0 blocks per game in 2019-20 as a junior. He was a finalist for the Alabama Sport Writers Association [ASWA] Class 5A Player of the Year award and was a consensus ASWA All-State First-Team selection.

- Ramsay has combined for a 45-22 record over the last two seasons, fueled by a 25-9 mark in 2019-20. The program has made back-to-back trips to the Alabama Class 5A Final Four.

- Murphy has been nominated to participate in the 2021 McDonald's High School All-America game. He began his senior campaign with a 21-point, 13-rebound, 3-block performance in an 82-76 win over Auburn High School and is closing in on becoming a 1,000-point scorer at Ramsay.

#STATETOTHELEAGUE & MSU'S PRO DAWGS

- Mississippi State had four former 1,000 point scorers who all played under head coach Ben Howland in the NBA and NBA G-League during the 2019-20 season.

- Aric Holman (Texas Legends • Dallas Mavericks), Lamar Peters (Westchester Knicks • New York Knicks), Craig Sword (Grand Rapids Drive • Detroit Pistons) and Quinndary Weatherspoon (Austin Spurs • San Antonio Spurs).

- Weatherspoon made his NBA debut with the San Antonio Spurs at Sacramento on 02/08. He scored his first career points as part of the NBA restart over the summer.

- Currently, former MSU alums playing pro basketball overseas are Dee Bost (France), Tyson Carter (Greece), Travis Daniels (Cyprus), Holman (Germany), Arnett Moultrie (China), Peters (Turkey), Sword (Mexico), Fred Thomas (Norway) and Gavin Ware (France).

COACH HOWLAND'S NBA PLAYERS

- Russell Westbrook, Kevin Love and Jrue Holiday spearhead a list of 26 NBA players who played college basketball under Howland.

- The trio has combined for 14 nods to the NBA All-Star Game headed by six consecutive selections (2015-16-17-18-19-20) for Westbrook who also was the NBA All-Star game MVP in 2015 and 2016.

- Westbrook, a five-time All-NBA First-Team honoree and two-time NBA scoring champion, was the 2017 NBA MVP. He was the first player in league history to average a triple-double for a season since Oscar Robertson during the 1960s.

- Love (Cleveland Cavaliers • 2016) along with Trevor Ariza (Los Angeles Lakers • 2009), Jordan Farmar (Los Angeles Lakers • 2009-10) and Normal Powell (Toronto Raptors • 2019) have each won NBA Championships.

- Woodard II (Sacramento Kings) signed a 4-year contract with 3.3 million guaranteed over his first three seasons, highlighted by 1.5 million for the 2020-21 season.

DAMPIER GARNERS MISSISSIPPI SPORTS HOF SELECTION

- Former Mississippi State and NBA standout Erick Dampier can add Mississippi Sports Hall of Fame and Museum inductee to his impressive list of career accolades as the organization announced its class of 2021 on 10/27/2020.

- Dampier is joined by Debbie Brock (Delta State), Lindsey Hunter, Jr. (Jackson State/NBA), Terrence Metcalf (Ole Miss/NFL), Dave Randall (Ole Miss/ATP) and Randy Watkins (Ole Miss/PGA) in the six-person class.

- Mississippi State amassed 66 victories and earned three postseason appearances during Dampier's career, highlighted by 1996 NCAA Final Four and 1995 NCAA Sweet 16 trips under head coach and fellow Mississippi Sports Hall of Famer Richard Williams. He was named MSU's SEC Basketball Legend in 2014.

- Dampier was a two-time Associated Press (AP) All-America Honorable Mention pick and two-time All-Southeastern Conference (SEC) First-Team selection during his junior and senior seasons.

- Dampier ranks among Mississippi State's top 10 in total blocks (249 – 2nd), blocks per game (2.68 – 2nd), field goal percentage (58.7 – tied 3rd), rebounds (859 – 6th) and rebounds per game (9.2 – 8th).

- Dampier piled up 1,231 career points which ranks eighth among three-year players and 25th overall at Mississippi State. He registered double figures in 74 of his 93 career appearances, fueled by nine efforts of 20-plus points.

- Dampier was a lottery pick and chosen 10th by the Indiana Pacers in the 1996 NBA Draft. His NBA career spanned 16 seasons with stops in Indiana, Golden State, Dallas, Miami and Atlanta. He scored 7,309 points, 7,005 rebounds and 1,398 blocks in 987 games.

ON THE HORIZON: A NEW LOOK TO THE HUMPHREY

- Humphrey Coliseum will become one of the premier arenas in the nation as major renovation plans were announced on Oct. 30, 2018.

- Mississippi State has joined with Dale Partners Architects and AECOM Sports to design a comprehensive plan that will see the Hump revamped with modern amenities and the arena's first premium ticket options.

- One of those new options will be a new club level that offers premium ticket holders a dedicated entrance and lobby that leads down to a 6,000-square foot sideline club that offers nearly 580 club seats and 80 loge seats.

- The new-look Hump also will include nearly 160 terrace seats at the concourse level in addition to an expanded and updated concourse.

- The renovation plan includes two grand lobbies at the entrances on the east and west sides that feature direct views into the seating bowl.

- Mississippi State handed out 10 assists on its 13 second-half field goals to overcome a four-point halftime deficit and earn a 63-57 comeback victory over Texas A&M at Reed Arena.
- The Bulldogs (14-12, 8-9 SEC) captured their 22nd halftime comeback victory, which is highlighted by 13 wins against SEC opponents, under sixth-year coach Ben Howland.
- Mississippi State has won three of its last four and connected on a 53.1 shooting clip, the fifth time that the Bulldogs have knocked down 50 percent or better during SEC action this season.
- Over the team's last five victories, State has limited its opponents to 55.2 points per game and collective 32.7 shooting percentage. The Bulldogs moved to 44-5 when holding the opposition under 60 points in Howland's tenure.
- Texas A&M (8-8, 2-7 SEC) returned to action for the first time since a 68-61 triumph over Kansas State as part of the SEC/Big 12 Challenge on 01/30. The Aggies were led by Emanuel Miller's game-leading 24 points and career-high 13 rebounds.
- Iverson Molinar and D.J. Stewart Jr. combined for 32 points and canned six of Mississippi State's eight three-pointers for the contest.
- Molinar pumped in 14 of his team-leading 18 points in the first half, while Stewart Jr. worked his way to nine of his 14 points during the second 20 minutes. The sophomore guards each tallied five rebounds apiece, and Molinar dished out three assists.
- Molinar has notched double figures in 20 of his 23 outings in 2020-21, and the Bulldogs improved to 17-8 when the Panama native provides 10-plus points over the last two seasons. Stewart Jr. has amassed double digit points in 22 of the team's 26 games this season.
- Abdul Ado and Tolu Smith dialed up eight points and six rebounds each to ignite Mississippi State to a 32-24 advantage in paint points. The pair sank a combined 8-of-12 from the floor.

- Ado made his program-record 123rd career start, which allowed him to pass Dee Bost (2009-10-11-12). He tallied a season-high tying five blocks and reached at least five rejections for the seventh time during his career. Tolu Smith also distributed a career-high five assists.
- Deivon Smith provided a spark of the bench with seven points, a season's best eight rebounds and matched a SEC season-high with six assists.
- Quinten Post tied his SEC career-high with six points, all coming during the second half, to go along with two rebounds. Derek Fountain secured two points, five rebounds, two assists and a block in his return to the starting lineup.
- Mississippi State hit on 26-of-49 from the field (53.1 percent), buried 8-of-19 from three-point territory (42.1 percent) and were 3-of-12 at the foul line (25.0 percent). The Bulldogs have won eight of nine games when sinking at least eight triples in 2020-21.
- Mississippi State grinded out a 39-36 rebounding advantage and won the battle of the boards for the 20th time in 26 games this season. The Bulldogs passed out 18 dimes and committed 17 turnovers, while Texas A&M totaled 13 assists versus four turnovers.
- Texas A&M countered with a 22-of-69 shooting performance (31.9 percent), misfired on 21 of its 25 attempts on its three-pointers (16.0 percent) and were an efficient 9-of-10 at the charity stripe (90.0 percent).
- Following Miller's 24-point, 13-rebound effort were Quenton Jackson and Savion Flagg with 13 and 12 points, respectively, for the Aggies.

FROM THE BENCH – COACH HOWLAND

"I thought defensively we did a great job in both halves if you look at the numbers. But even in the second half, it was a little better. We held them to 29.4 percent from the field [in the second half]. They were only 1-of-14 from three [during the second half], which is a huge stat."

"I thought that D.J. [Stewart Jr.] did a fantastic job, and Iverson [Molinar] kind of kept us alive offensively with his great first half. I thought D.J. took command in terms of making some big shots for us [in the second half]. He was fantastic ... It was nice to have Iverson's family come up from Panama and surprise him last night at the hotel. His mother and his dad – he hasn't seen them in a year. It was really special for him to have them here, and I thought that was really cool. Boy, he was good tonight. I thought he was good on both ends of the floor."

"I was really proud of Deivon [Smith]. I thought he had a great game tonight. He had eight defensive rebounds and was matched up on [Andre] Gordon most of the time who ended up being 0-for-11 from the field."

"I'm really proud because we're a team that's growing, and that has had growing pains. You see the change in lineups and in situations that's helped us ... But again, it comes back to our defense. Our defense, again, holding another opponent to 32 percent. Even though we lost Saturday [against No. 6 Alabama], it was 32 percent. Against South Carolina, it was in the same ballpark, and the same thing with Ole Miss. The last four games, our defense has been absolutely fantastic. The best it's been the entire season, and I'm really excited about that."

FROM THE LOCKER ROOM – ABDUL ADO

"Defense is not something you teach. It's something you have. It's a heart thing, it's a pride thing. So, we take pride in that. We have a great defensive coach. When you have a guy like that and everybody else buys into the plan, everything goes well for you. Everybody else buys in, and we support each other no matter what. The team is going to have its own run. We're going to come back, get a defensive stop and go score on offense."

MOMENTS THAT MATTERED

- Facing a 38-31 deficit with 18:06 remaining in the second half, Mississippi State ripped off 18 of the next 22 points over a 7:28 span to flip a seven-point hole to a seven-point lead.

- Deivon Smith kickstarted the Bulldogs rally with a left wing triple from D.J. Stewart Jr. followed by Abdul Ado and Tolu Smith slam dunks to draw the Maroon and White back to 40-38 with 14:04 to go.

- State took its first lead on consecutive three-pointers which came 32 seconds apart courtesy of Deivon Smith and D.J. Stewart Jr. to make it 47-42 at the 11:32 mark. Quinten Post hit a floater on the baseline to beat the A&M zone defense and put the finishing touches on the run.

- The Bulldogs went ahead by double figures, 56-46, with 7:40 on the clock as Deivon Smith drove and found Tolu Smith for another jam.

- Texas A&M got as close as four points on two occasions, the last time at 61-57 with 47.0 seconds left. The Aggies missed their last eight shot attempts over the closing 1:52.

- Texas A&M used nine straight points to stretch a one-point advantage out to an 18-8 spread with 11:31 left in the first half.

- The Bulldogs fired back with 10 points of their own over the next 2:28. Stewart Jr. and Molinar connected on right wing trifectas sandwiched between an Ado reverse layup. It was Molinar who provided the equalizer with a two-hand jam after driving the baseline.

- Texas A&M took a 33-29 edge into the locker room as Emanuel Miller did the heavy lifting for the Aggies with 14 points during the first half.

Official Basketball Box Score - Final															Game Time: 7:30 PM	
Mississippi St. vs Texas A&M															Game Duration: 2:13	
03/03/21 Reed Arena, College Station																
Mississippi St. - 63 • 14-12 (8-9)																
##	Player		Total FG-FGA	3-Ptr FG-FGA	FT-FTA	Rebounds Off	Rebounds Def	Rebounds Tot	PF	TP	A	TO	Blk	Stl	Min	
20	Derek Fountain	F	1-4	0-1	0-0	0	5	5	1	2	2	0	1	0	21:23	
24	Abdul Ado	F	4-5	0-0	0-3	3	3	6	1	8	1	2	5	0	27:17	
35	Tolu Smith	F	4-7	0-0	0-3	2	4	6	1	8	5	3	1	1	36:45	
1	Iverson Molinar	G	7-12	2-5	2-4	1	4	5	1	18	3	1	0	1	34:33	
3	D.J. Stewart Jr.	G	5-13	4-9	0-0	1	4	5	1	14	1	3	1	1	38:09	
0	Jalen Johnson	G	0-0	0-0	0-0	0	0	0	0	0	0	1	0	0	02:55	
2	Javian Davis	G	0-0	0-0	0-0	0	0	0	2	0	0	1	0	0	02:55	
5	Deivon Smith	F	2-5	2-4	1-2	0	8	8	1	7	6	2	0	0	26:16	
32	Quinten Post	F	3-3	0-0	0-0	1	1	2	0	6	0	2	0	0	09:47	
Team						0	2	2					2			
Totals			26-49	8-19	3-12	8	31	39	8	63	18	17	8	3	200:00	
FG %		1st:	13-23	56.5%	2nd:	13-26	50.0%	Game:	26-49	53.1%						
3PT %		1st:	3-9	33.3%	2nd:	5-10	50.0%	Game:	8-19	42.1%	DeadBall Rebounds 4,0					
FT %		1st:	0-4	0.0%	2nd:	3-6	37.5%	Game:	3-12	25.0%						
Texas A&M - 57 • 8-8 (2-7)																
##	Player		Total FG-FGA	3-Ptr FG-FGA	FT-FTA	Rebounds Off	Rebounds Def	Rebounds Tot	PF	TP	A	TO	Blk	Stl	Min	
45	Kevin Marfo	F	0-1	0-1	0-0	0	0	0	0	0	0	0	0	0	08:54	
0	Jay Jay Chandler	G	3-13	1-9	0-0	2	0	2	1	7	3	1	0	1	27:57	
1	Savion Flagg	G	5-11	2-5	0-0	1	1	2	0	12	1	0	0	2	31:22	
3	Quenton Jackson	G	5-11	1-2	2-2	2	2	4	2	13	0	1	1	2	30:31	
20	Andre Gordon	G	0-11	0-5	0-0	2	3	5	1	0	5	1	0	0	27:06	
5	Emanuel Miller	F	9-17	0-0	6-6	4	9	13	0	24	1	1	0	2	34:37	
15	Jonathan Aku	F	0-0	0-0	1-2	0	1	1	3	1	0	1	0	0	11:21	
11	Hassan Diarra	F	0-3	0-3	0-0	0	2	2	2	0	3	0	0	1	12:34	
31	Luke McGhee	F	0-1	0-0	0-0	1	2	3	4	0	0	0	0	0	12:58	
24	LaDamien Bradford	F	0-1	0-0	0-0	0	0	0	0	0	0	0	0	1	01:56	
2	Hayden Hefner	F	0-0	0-0	0-0	0	0	0	0	0	0	0	0	0	00:44	
Team						0	0	0					0			
Totals			22-69	4-25	9-10	16	20	36	13	57	13	5	1	9	200:00	
FG %		1st:	12-35	34.3%	2nd:	10-34	29.4%	Game:	22-69	31.9%						
3PT %		1st:	3-11	27.3%	2nd:	1-4	7.1%	Game:	4-25	16.0%	DeadBall Rebounds 1,0					
FT %		1st:	6-6	100.0%	2nd:	3-4	75.0%	Game:	9-10	90.0%						
Officials: Terry Oglesby, Don Dally, Terry Wymer																
Technical fouls: Mississippi St. - NONE Texas A&M - NONE																
Attendance: 901																
Score by periods			1st	2nd	Total											
Mississippi St.			29	34	63											
Texas A&M			33	24	57											
Last FG - MSU 2nd-0:16, TAMU 2nd - 1:24																
Largest lead - MSU by 10 2nd - 7:40, TAMU by 10 1st - 11:31																
MSU led for 12:04, TAMU led for 25:29, Game was tied for 02:27																
Score tied - 2 times, Lead changed - 1 time.																

MISSISSIPPI STATE • SEC STANDINGS/LEADERS • NET RANKINGS/BREAKDOWN

2020-21 SEC STANDINGS • 03/06

TEAM	SEC	PCT.	OVERALL	PCT.
Alabama	15-2	.882	20-6	.769
Arkansas	12-4	.750	20-5	.800
LSU	10-6	.625	15-8	.652
Florida	9-6	.600	13-7	.650
Tennessee	9-7	.563	16-7	.696
Missouri	8-7	.533	15-7	.682
Ole Miss	9-8	.529	14-10	.583
Mississippi State	8-9	.471	14-12	.539
Kentucky	7-9	.438	8-15	.348
Georgia	7-10	.412	14-10	.583
Auburn	6-11	.353	12-14	.462
South Carolina	4-11	.267	6-13	.316
Texas A&M	2-7	.222	8-8	.500
Vanderbilt	3-12	.200	8-14	.364

TUESDAY, MARCH 2

No. 8 Alabama 70, Auburn 58
No. 12 Arkansas 101, South Carolina 73
LSU 83, Vanderbilt 68
Ole Miss 70, Kentucky 62

WEDNESDAY, MARCH 3

Mississippi State 63, Texas A&M 57
Missouri 72, Florida 70

THURSDAY, MARCH 4

Vanderbilt 78, Cincinnati 64

SATURDAY, MARCH 6

South Carolina at Kentucky [ESPN]	11 a.m.
Mississippi State at Auburn [SECN]	12 p.m.
No. 8 Alabama at Georgia [CBS]	1 p.m.
LSU at Missouri [SECN]	2 p.m.
Texas A&M at No. 12 Arkansas [SECN]	4 p.m.
Vanderbilt at Ole Miss [SECN]	6 p.m.

SUNDAY, MARCH 7

Florida at Tennessee [ESPNU]	11 a.m.
------------------------------	---------

WEDNESDAY, MARCH 10 • SEC TOURNAMENT 1ST ROUND

Game 1: No. 12 seed vs. No. 13 seed [SECN]	6 p.m.
--	--------

THURSDAY, MARCH 11 • SEC TOURNAMENT 2ND ROUND

Game 2: No. 8 seed vs. No. 9 seed [SECN]	11 a.m.
Game 3: No. 1 seed vs. Game 1 winner [SECN]	~1:30 p.m.
Game 4: No. 7 seed vs. No. 10 seed [SECN]	6 p.m.
Game 5: No. 6 seed vs. No. 11 seed [SECN]	~8:30 p.m.

FRIDAY, MARCH 12 • SEC TOURNAMENT QUARTERFINALS

Game 6: No. 1 seed vs. Game 2 winner [ESPN]	11 a.m.
Game 7: No. 4 seed vs. Game 3 winner [ESPN]	~1:30 p.m.
Game 8: No. 2 seed vs. Game 4 winner [SECN]	6 p.m.
Game 9: No. 3 seed vs. Game 5 winner [SECN]	~8:30 p.m.

SATURDAY, MARCH 13 • SEC TOURNAMENT SEMIFINALS

Game 10: Game 6 winner vs. Game 7 winner [ESPN]	12 p.m.
Game 11: Game 8 winner vs. Game 9 winner [ESPN]	~2:30 p.m.

SUNDAY, MARCH 14 • SEC TOURNAMENT CHAMPIONSHIP

Game 12: Game 10 winner vs. Game 11 winner [ESPN]	12 p.m.
---	---------

[ESPN/ESPN2/ESPNU/SECN] - ESPN Family • Watch ESPN App
[CBS] - CBS • [CBS-SN] - CBS College Sports Network • Cable Channel

NET RANKING • 2020-21

76 • 03/05/2021

NET WIN AVG • 148

NET LOSS AVG • 54

STRENGTH OF SCHEDULE • 66

NON-CONFERENCE SOS • 75

Record vs. NET 1-25	0-4
Home	0-1
Away	0-3
Neutral	0-0
Record vs. NET 26-50	2-2
Home	2-1
Away	0-0
Neutral	0-1
Record vs. NET 51-100	3-4
Home	1-2
Away	2-0
Neutral	0-2
Record vs. NET 101-200	5-2
Home	2-2
Away	3-0
Neutral	0-0
Record vs. NET 201 +	4-0
Home	4-0
Away	0-0
Neutral	0-0

OPPONENT NET

NON-CONFERENCE [SITE]	RANK	SCORE
11/25 • Clemson [N]	36	L • 53-42
11/26 • Liberty [N]	84	L • 84-73
11/30 • Texas State [H]	146	W • 68-51
12/04 • North Texas [H]	59	W • 69-63
12/08 • Jackson State [H]	267	W • 82-59
12/12 • Dayton [N]	80	L • 85-82 • 2 OT
12/16 • Central Arkansas [H]	317	W • 81-65
12/21 • Mississippi Valley State [H]	347	W • 87-48
01/30 • Iowa State [H]	232	W • 95-56

SCHEDULE NOTE

Mississippi State had Quad 1 games originally scheduled at Minnesota [77] on 12/16 and versus Utah State [48] in Panama City Beach on 12/21.

MISSISSIPPI STATE • 2020-21 SEC RANKINGS & LEADERS • AS OF 03/06

CATEGORY	AVG	ALL • SEC
Points	69.4 • 66.2	12th • 13th
OPP Points	65.2 • 66.6	4th • T-1st
Scoring Margin	+4.2 • -0.4	7th • 7th
FG Percentage	45.6 • 44.7	4th • 5th
OPP FG Percentage	39.8 • 40.2	1st • 2nd
3-PT Percentage	35.3 • 33.9	3rd • 5th
OPP 3-PT Percentage	31.6 • 31.3	5th • 4th
3-PT FG Made	5.5 • 5.0	13th • 13th
FT Percentage	64.2 • 67.6	14th • 13th
Rebounds	38.8 • 37.8	4th • 5th
OPP Rebounds	32.0 • 33.4	1st • 2nd
Rebounding Margin	+6.8 • +4.4	1st • 1st
Offensive Rebounds	12.0 • 10.7	7th • 10th
Offensive Rebounds Percentage	35.4 • 32.2	1st • 4th
Defensive Rebounds	26.8 • 27.1	4th • 3rd
Defensive Rebounds Percentage	72.8 • 71.3	2nd • 3rd
Assists	13.2 • 12.8	8th • 8th
Assist/Turnover Ratio	0.9 • 0.8	11th • 13th
Turnover Margin	-2.7 • -4.1	T-13th • 14th
Steals	6.7 • 7.2	11th • 9th
Blocks	4.8 • 5.2	5th • 4th

ABDUL ADO

CATEGORY	ALL • SEC	ALL • SEC
Blocks	2.0 • 2.4	3rd • 2nd
Offensive Rebounds	2.5 • 2.5	6th • 6th
Rebounds	6.4 • 6.4	11th • 10th

QUADRANT 1 • H (1-30) • N (1-50) • A (1-75)

Overall: 2-6 • Home: 1-1 • Away: 1-3 • Neutral: 0-2

Remaining Quad 1 Games: 1 (1 Away)

QUADRANT 2 • H (31-75) • N (51-100) • A (76-135)

Overall: 5-4 • Home: 2-2 • Away: 3-0 • Neutral: 0-2

Remaining Quad 2 Games: 0

QUADRANT 3 • H (76-160) • N (101-200) • A (136-240)

Overall: 3-2 • Home: 2-2 • Away: 1-0 • Neutral: 0-0

Remaining Quad 3 Games: 0

QUADRANT 4 • H (161+) • N (201+) • A (241+)

Overall: 4-0 • Home: 4-0 • Away: 0-0 • Neutral: 0-0

Remaining Quad 4 Games: 0

ADDITIONAL METRICS • 03/04/2021

ESPN.com BPI • ESPN Strength of Record	59 • 80
KenPom.com • Jeff Sagarin	66 • 70

OPPONENT NET

SEC	RANK	SCORE
12/30 • Georgia [A]	93	W • 83-73
01/02 • Kentucky [H]	66	L • 78-73 • 2 OT
01/05 • Missouri [H]	39	W • 78-63
01/09 • Vanderbilt [A]	106	W • 84-81
01/13 • Texas A&M [H]	147	L • 56-55
01/16 • Florida [H]	27	W • 72-69
01/19 • Ole Miss [H]	56	L • 66-48
01/23 • Alabama [A]	7	L • 81-73
01/26 • Tennessee [A]	23	L • 56-53
02/02 • Arkansas [A]	11	L • 61-45
02/06 • South Carolina [A]	121	W • 75-59
02/10 • LSU [H]	28	L • 94-80
02/13 • Vanderbilt [H]	106	L • 72-51
02/20 • Ole Miss [A]	56	W • 66-56
02/24 • South Carolina [H]	121	W • 68-49
02/27 • Alabama [H]	7	L • 64-59
03/03 • Texas A&M [A]	147	W • 63-57
03/06 • Auburn [A]	71	Q1

IVERSON MOLINAR

CATEGORY	ALL • SEC	ALL • SEC
Points	16.3 • 15.8	6th • 7th
Field Goal Percentage	47.1 • 45.2	7th • 6th
Minutes	32.1 • 32.8	9th • 9th
Free Throw Percentage	80.0 • 82.5	11th • 9th

D.J. STEWART JR.

CATEGORY	ALL • SEC	ALL • SEC
Minutes	34.9 • 35.7	2nd • 3rd
Points	16.4 • 15.5	5th • 9th
Field Goal Percentage	42.6 • 40.5	12th • 14th
Free Throw Percentage	79.2 • 86.6	12th • 3rd
Steals	1.4 • 1.8	13th • 4th
Assists	2.9	NR • T-14th

TOLU SMITH

CATEGORY	ALL • SEC	ALL • SEC
Offensive Rebounds	3.3 • 2.9	1st • 1st
Rebounds	8.6 • 8.5	2nd • 1st
Defensive Rebounds	5.2 • 5.5	5th • 2nd
Minutes	31.0 • 32.1	15th • 12th

MISSISSIPPI STATE • TOP 25 BREAKDOWN

ASSOCIATED PRESS TOP 25 • WEEK 15 • 03/01/2021

RANK	TEAM	RECORD	PTS	PR
1	Gonzaga (59)	24-0	1571	1
2	Michigan (4)	18-1	1512	3
3	Baylor	18-1	1450	2
4	Illinois	18-6	1350	5
5	Iowa	18-7	1266	9
6	West Virginia	17-6	1210	10
7	Ohio State	18-7	1163	4
8	Alabama	19-6	1130	6
9	Houston	20-3	1109	12
10	Villanova	15-4	942	8
11	Florida State	14-4	897	11
12	Arkansas	19-5	847	20
13	Kansas	18-8	785	17
14	Creighton	17-6	669	13
15	Texas	14-7	650	14
16	Oklahoma	14-7	584	7
17	Oklahoma State	16-6	553	RV
18	Texas Tech	15-8	494	18
19	San Diego State	19-4	406	22
20	Loyola • Chicago	21-4	367	21
21	Virginia	15-6	362	15
22	Virginia Tech	15-5	335	16
23	Purdue	16-8	192	RV
24	Colorado	19-7	150	RV
25	Wisconsin	16-9	106	23

RECEIVING VOTES

Brigham Young • BYU 101, Southern Cal • USC 88, **Clemson 47**, **Florida 24**, **Tennessee 19**, St. Bonaventure 16, Oregon 15, **Missouri 13**, Wichita State 11, Maryland 9, Toledo 8, Connecticut • UConn 5, Belmont 5, Winthrop 4, North Carolina 4, UCLA 2, Louisville 2, UC Santa Barbara 1, Drake 1

DROPPED FROM RANKINGS

No. 19 Southern Cal • USC • **No. 24 Missouri** • **No. 25 Tennessee**

THE VOTERS

NR • Bob Ballou • KEYE-TV • Austin
 NR • Chris Basnett • Lincoln Journal Star
 NR • Mark Berman • Roanoke Times
 NR • Sam Blum • Dallas Morning News
 NR • Dave Borges • New Haven Register
 NR • Jeff Borzello • ESPN
 NR • Rick Bozich • WDRB-TV • Louisville
 NR • Kevin Brockway • Gainesville Sun
 NR • Lauren Brownlow • WRAL-TV • Durham
 NR • Joe Buettner • Norman Transcript
 NR • Jeff Call • Salt Lake City Deseret News
 NR • Jerry Carino • Gannett • New Jersey
 NR • David Cloninger • The State Columbia
 NR • Clayton Collier • WATN-TV • Memphis
 NR • James Crepea • The Oregonian
 NR • Seth Davis • CBS/Sports Illustrated
 NR • Luke DeCock • Raleigh News & Observer
 NR • Donna Ditota • Syracuse Post-Standard
 NR • Doug Doughty • Roanoke Times
 NR • Jack Ebling • WSYM-TV • Lansing
 NR • Wayne Epps • Richmond Times
 NR • John Feinstein • National Public Radio • Washington DC
 NR • Marcus Fuller • St. Paul Pioneer Press
 NR • Geoff Grammer • Albuquerque Journal
 NR • Adam Grosbard • Orange County Register
 NR • Jordan Hansen • Missoulian • Montana
 NR • Steve Hewitt • Boston Herald
 NR • Brian Holland • WVLA-TV • Baton Rouge
 NR • Bob Holt • Arkansas Democrat-Gazette
 NR • Donald Hunt • Philadelphia Tribune
 NR • Cecil Hurt • Tuscaloosa News
 NR • David Jablonski • Dayton Daily News
 NR • Justin Jackson • Morgantown Dominion Post
 NR • Ethan Joyce • Winston-Salem Journal
 NR • Joe Juliano • Philadelphia Inquirer

THE VOTERS

NR • Lauren Kirschman • Seattle News Tribune
 NR • Paul Klee • Denver Gazette
 NR • Zach Klein • WSB-TV • Atlanta
 NR • Chad Leistikow • Des Moines Register
 NR • Dave Matter • St. Louis Post-Dispatch
 NR • Brian McInnis • Honolulu Star-Advertiser
 NR • Kevin McNamara • Providence Journal
 NR • Stephen Means • Cleveland.com
 NR • Craig Meyer • Pittsburgh Post-Gazette
 NR • Sheldon Mickles • Baton Rouge Advocate
 NR • Chris Murray • Reno Gazette Journal
 NR • Matt Murschel • Orlando Sentinel
 NR • Jesse Newell • Kansas City Star
 NR • Bruce Pascoe • Arizona Daily Star
 NR • Dave Preston • WTOP-FM • Washington DC
 NR • Troy Provost-Heron • Knoxville Daily Times
 NR • Jeff Rabjohns • 247Sports • Indianapolis
 NR • B.J. Rains • Idaho Press-Tribune
 NR • Scott Richey • Champaign News-Gazette
 NR • Jon Rothstein • CBS & Sports Illustrated
 NR • Shannon Ryan • Chicago Tribune
 NR • Ben Steele • Milwaukee Journal Sentinel
 NR • Nick Suss • Jackson Clarion Ledger
 NR • Edgar Thompson • Orlando Sentinel
 NR • Dick Vitale • ESPN
 NR • Josh Vitale • Montgomery Advertiser
 NR • Ken Weinman • WJZ-FM • Baltimore
 NR • John Werner • Waco Tribune-Herald
 NR • Jon Wilner • San Jose Mercury News
 NR • Scott Wolf • Los Angeles Daily News

TRACKING THE BULLDOGS • ASSOCIATED PRESS TOP 25 POLL

WEEK	DATE	RANK	POINTS
PRE	11/09	-	0
2	11/30	-	0
3	12/07	-	0
4	12/14	-	0
5	12/21	-	0
6	12/28	-	0
7	01/04	-	0
8	01/11	-	0
9	01/18	-	0
10	01/25	-	0
11	02/01	-	0
12	02/08	-	0
13	02/15	-	0
14	02/22	-	0
15	03/01	-	0
16	03/08	-	0
FINAL	03/15	-	0

TRACKING THE BULLDOGS • USA TODAY COACHES TOP 25 POLL

WEEK	DATE	RANK	POINTS
PRE	11/12	-	0
2	11/30	No Poll	0
3	12/07	-	0
4	12/14	-	0
5	12/21	-	0
6	12/28	-	0
7	01/04	-	0
8	01/11	-	0
9	01/18	-	0
10	01/25	-	0
11	02/01	-	0
12	02/08	-	0
13	02/15	-	0
14	02/22	-	0
15	03/01	-	0
16	03/08	-	0
17	03/15	-	0
FINAL	04/06	-	0

USA TODAY/COACHES TOP 25 • WEEK 15 • 03/01/2021

RANK	TEAM	RECORD	PTS	PR
1	Gonzaga (31)	24-0	799	1
2	Michigan (1)	18-1	764	3
3	Baylor	18-1	733	2
4	Illinois	18-6	670	4
5	Alabama	19-6	576	7
	West Virginia	17-6	576	13
7	Houston	20-3	556	10
8	Iowa	18-7	554	12
9	Villanova	15-4	541	6
10	Ohio State	18-7	517	5
11	Florida State	14-4	485	9
12	Creighton	17-6	385	11
13	Arkansas	19-5	376	20
14	Kansas	18-8	359	19
15	Oklahoma	14-7	323	8
16	Texas	14-7	252	16
17	Oklahoma State	14-7	248	22
18	Texas Tech	15-8	240	17
19	Virginia Tech	15-5	224	15
20	Virginia	15-6	217	14
21	San Diego State	19-4	183	25
22	Loyola • Chicago	21-4	179	23
23	Purdue	16-8	130	RV
24	Southern Cal • USC	19-6	119	18
25	Oregon	16-5	97	23

RECEIVING VOTES

Wisconsin 43, Colorado 43, UCLA 25, Brigham Young • BYU 25, Wichita State 21, Maryland 21, Drake 19, **Clemson 18**, **Florida 14**, Connecticut • UConn 14, **Missouri 12**, Belmont 11, **Tennessee 9**, Winthrop 6, North Carolina 6, Rutgers 3, Xavier • Ohio 2, Louisville 2, Toledo 1, St. Bonaventure 1, Michigan State 1.

DROPPED FROM RANKINGS

No. 24 Wisconsin

THE VOTERS

Randy Bennett • Saint Mary's
 Jim Boehm • Syracuse
 Glenn Braica • St. Francis Brooklyn
 Scott Drew • Baylor
 Matt Driscoll • North Florida
 Baker Dunleavy • Quinnipiac
 John Gallagher • Hartford
 Michael Huger • Bowling Green
 Ron Hunter • Tulane
 George Ivory • Arkansas-Pine Bluff
 Ben Jacobson • Northern Iowa
 Chris Jans • New Mexico State
 Rob Jeter • Western Illinois
 James Jones • Yale
 Greg Kampe • Oakland
 Shantay Legans • Eastern Washington
 Grant McCasland • North Texas
 Mike McConathy • Northwestern State
 Robert McCullum • Florida A&M
 Greg McDermott • Creighton
 Matt McMahon • Murray State
 Wes Miller • UNC Greensboro
 Dan Monson • Long Beach State
 Chris Mooney • Richmond
 Nate Oats • Alabama
 T.J. Otzelberger • UNLV
 Matt Painter • Purdue
 Brett Reed • Lehigh
 Tubby Smith • High Point
 Zach Spiker • Drexel
 Wayne Tinkle • Oregon State
 Darrell Walker • Little Rock • UALR

MISSISSIPPI STATE • RECORD WHEN - MISCELLANEOUS STATISTICS

MISSISSIPPI STATE RECORD BREAKDOWN

	OVR	SEC	BH
At Home	9-6	3-6	76-25
On Road	5-3	5-3	22-39
At Neutral Sites	0-3	0-0	14-15
Day Games	3-2	3-1	34-24
Night Games (At/After 5 p.m. local time)	11-10	5-8	78-55
Overtime Games	0-2	0-1	1-7
Games Decided by 10 Pts or Less	6-6	5-5	49-50
Games Decided by 5 Pts or Less	2-5	2-4	22-30
Games Following a Loss	8-4	5-3	49-31
Games Following a Win	5-8	2-5	62-48
In November	1-2	0-0	26-9
In December	5-1	1-0	29-7
In January	4-5	3-5	21-29
In February	3-4	3-4	25-23
In March	1-0	1-0	11-11

SCORING

	OVR	SEC	BH
Mississippi State Leads at Halftime	12-4	6-2	85-13
Mississippi State Trails at Halftime	2-8	2-7	22-65
Tied at Halftime	0-0	0-0	5-1
Mississippi State Scores Less Than 60	0-7	0-6	1-24
Mississippi State Scores 60-69	5-0	3-0	26-20
Mississippi State Scores 70-79	3-3	3-2	37-25
Mississippi State Scores 80-89	5-2	2-1	31-9
Mississippi State Scores 90+	1-0	0-0	17-1
Opponent Scores Less Than 60	8-3	4-2	44-5
Opponent Scores 60-69	4-3	2-3	34-15
Opponent Scores 70-79	1-2	1-2	26-22
Opponent Scores 80-89	1-3	1-1	8-30
Opponent Scores 90+	0-1	0-1	0-7

REBOUNDING

	OVR	SEC	BH
Mississippi State Out-Rebounds Opponent	14-6	8-3	82-32
Opponent Out-Rebounds Mississippi State	0-5	0-5	24-46
Equal Rebounds	0-1	0-1	6-1
Mississippi State Has 40+	9-4	4-3	42-18
Mississippi State Has Fewer Than 40	5-8	4-6	70-61

FIELD GOALS

	OVR	SEC	BH
Mississippi State Has Higher FG%	14-2	8-1	98-20
Mississippi State Has Lower FG%	0-10	0-8	13-58
Equal Field Goal Percentage	0-0	0-0	1-1
Mississippi State Shoots Higher Than 40%	14-7	8-5	107-43
Mississippi State Shoots Lower Than 40%	0-5	0-4	5-36
Opponent Shoots Higher Than 40%	3-8	3-6	57-65
Opponent Shoots Lower Than 40%	11-4	5-3	55-14
Mississippi State Shoots Higher Than 50%	5-2	3-1	57-8
Opponent Shoots Higher Than 50%	0-2	0-0	8-21

FREE THROWS

	OVR	SEC	BH
Mississippi State Attempts More FTs	10-9	6-7	78-24
Mississippi State Attempts Fewer FTs	3-2	1-1	30-54
Equal Free Throw Attempts	1-1	1-1	4-1
Mississippi State Makes More FTs	8-5	5-4	72-20
Mississippi State Makes Fewer FTs	5-7	3-5	37-57
Equal Free Throw Makes	1-0	0-0	3-2
Mississippi State Makes 15 or more FTs	5-4	3-3	53-23
Mississippi State Makes 20 or more FTs	1-0	0-0	18-3
Mississippi State Makes 25 or more FTs	0-0	0-0	8-1

O - OVERALL SEC - SEC BH - BEN HOWLAND ERA

ALL GAMES

SCORE BY PERIOD	1	2	OT	OT2	TOTAL
Mississippi State	836	938	15	15	1804
Opponents	790	868	15	23	1696

SEC GAMES

SCORE BY PERIOD	1	2	OT	OT2	TOTAL
Mississippi State	529	584	7	5	1125
Opponents	537	578	7	10	1132

MISSISSIPPI STATE PERFORMANCE LIST

DOUBLE-FIGURE SCORING	20-21	MSU CAREER
D.J. Stewart Jr.	22 • 14-8	36 • 25-11
Iverson Molinar	20 • 12-8	25 • 17-8
Abdul Ado	3 • 2-1	23 • 14-9
Tolu Smith	17 • 10-7	17 • 10-7
Jalen Johnson	6 • 5-1	6 • 5-1
Deivon Smith	4 • 2-2	4 • 2-2
Javian Davis	1 • 1-0	1 • 1-0
Derek Fountain	1 • 0-1	1 • 0-1
Quinten Post	1 • 1-0	1 • 1-0

10+ REBOUNDS

20-21	MSU CAREER
Abdul Ado	1 • 0-1
Tolu Smith	9 • 5-4
Quinten Post	1 • 0-1

DOUBLE-DOUBLES

20-21	MSU CAREER
Tolu Smith	7 • 4-3
Abdul Ado	-

30+ SCORING

20-21	CAREER
D.J. Stewart Jr.	1 • 0-1

20+ SCORING

20-21	CAREER
Iverson Molinar	6 • 5-1
D.J. Stewart Jr.	6 • 3-3
Tolu Smith	3 • 1-2
Derek Fountain	1 • 0-1

5+ ASSISTS

20-21	CAREER
Deivon Smith	6 • 3-3
Iverson Molinar	3 • 1-2
D.J. Stewart Jr.	4 • 4-0
Cameron Matthews	1 • 1-0
Tolu Smith	1 • 1-0

5+ BLOCKS

20-21	CAREER
Abdul Ado	2 • 2-0

5+ STEALS

20-21	CAREER
D.J. Stewart Jr.	1 • 0-1

MISSISSIPPI STATE RECORD BY STARTING LINEUP

1. Molinar • Stewart Jr. • Johnson • T. Smith • Ado	6-5
2. Molinar • Stewart Jr. • Matthews • T. Smith • Ado	3-2
3. Molinar • Stewart Jr. • Fountain • T. Smith • Ado	2-1
4. D. Smith • Stewart Jr. • Matthews • T. Smith • Ado	1-2
5. D. Smith • Molinar • Stewart Jr. • T. Smith • Ado	1-2
6. D. Smith • Stewart Jr. • Fountain • T. Smith • Ado	2-0

GAMES AS LEADING SCORER

20-21	CAREER
D.J. Stewart Jr.	13 • 6-7
Iverson Molinar	10 • 7-3
Tolu Smith	5 • 1-4
Abdul Ado	-

• Stewart Jr. and T. Smith each had 12 PTS vs. Clemson • Stewart Jr. and T. Smith 20 PTS vs. Liberty

GAMES AS LEADING REBOUNDER

20-21	CAREER
Abdul Ado	8 • 5-3
Tolu Smith	19 • 9-10
Javian Davis	2 • 1-1
Iverson Molinar	2 • 1-1
Deivon Smith	2 • 1-1
D.J. Stewart Jr.	-

• Ado, Davis and Tolu Smith each had 7 REB vs. Dayton • Ado, Molinar and Tolu Smith each had 8 REB at Vanderbilt • Ado and Tolu Smith each had 7 REB vs. Iowa State • Molinar, Deivon Smith and Tolu Smith each had 6 REB vs. Vanderbilt •

LARGEST LEADS • DEFICITS • RUNS

	MSU LEAD	OPP LEAD	LARGEST MSU RUN
vs. Clemson	7	16	7-0 • 2x
vs. Liberty	4	13	7-0
Texas State	23	5	8-0
North Texas	13	-	11-0
Jackson State	30	5	16-0
vs. Dayton	8	6	7-0
Central Arkansas	19	-	8-0
Mississippi Valley State	39	2	11-0
at Georgia [SEC]	20	-	10-0
Kentucky [SEC]	9	8	8-0
No. 13 Missouri [SEC]	15	14	15-0
at Vanderbilt [SEC]	11	7	8-0
Texas A&M [SEC]	13	4	7-0
Florida [SEC]	11	4	12-0
Ole Miss [SEC]	4	20	7-0
at No. 18 Alabama [SEC]	6	11	7-0
at No. 18 Tennessee [SEC]	5	11	8-0
Iowa State	39	3	11-0
at Arkansas [SEC]	13	19	14-0
at South Carolina [SEC]	18	6	13-0
LSU [SEC]	6	17	8-0
Vanderbilt [SEC]	2	21	7-0
at Ole Miss [SEC]	15	-	7-0
South Carolina [SEC]	21	1	9-0
No. 6 Alabama [SEC]	3	13	6-0
at Texas A&M [SEC]	10	10	11-0

GAME-BY-GAME COMPARISON • MISSISSIPPI STATE/OPPONENT

DATE • OPPONENT	1ST	2ND • OT	SCORE • MARGIN	FGM-FGA	FG PCT	3PT	FT	REB • MARGIN	ASST	TO	BLK	STL	FOULS
11/25 • vs. Clemson	19-26	23-27	53-42 • -11	15-50 • 19-54	30.0 • 35.2	4-13 • 5-25	8-27 • 10-15	42-37 • +5	6/13	19/14	2/2	7/5	20/21
11/26 • vs. Liberty	41-40	32-44	84-73 • -11	27-47 • 28-53	57.4 • 52.8	4-10 • 19-39	15-19 • 9-14	29-19 • +10	17/22	13/7	4/3	3/3	16/17
11/30 • Texas State	26-24	42-27	68-51 • +17	25-58 • 17-53	43.1 • 32.1	9-23 • 4-15	9-12 • 13-18	46-27 • +19	17/7	15/7	7/2	2/6	20/14
12/04 • North Texas	29-20	40-43	69-63 • +6	26-54 • 20-56	48.1 • 35.7	1-10 • 7-23	16-22 • 16-20	38-34 • +4	6/11	10/9	7/0	4/2	21/18
12/08 • Jackson State	34-30	48-29	82-59 • +23	27-61 • 19-52	44.3 • 36.5	8-18 • 10-24	20-33 • 11-14	50-25 • +25	15/12	14/18	4/3	6/6	15/27
12/12 • vs. Dayton	33-25	31-39 • 18-21	85-82 • 2 OT • -3	34-75 • 29-55	45.3 • 52.7	5-17 • 8-22	9-22 • 19-26	33-32 • +1	13/18	14/17	2/4	8/5	21/16
12/16 • Central Arkansas	39-35	42-30	81-65 • +16	29-61 • 24-61	47.5 • 39.3	10-21 • 7-18	13-19 • 10-12	41-33 • +8	11/14	11/11	5/3	4/6	13/16
12/21 • Mississippi Valley State	42-25	45-23	87-48 • +39	33-59 • 17-55	55.9 • 30.9	9-23 • 10-39	12-22 • 4-5	47-24 • +23	19/11	13/16	2/1	9/5	13/19
12/30 • at Georgia [SEC]	41-27	42-46	83-73 • +10	29-66 • 26-65	43.9 • 40.0	12-27 • 9-25	13-18 • 12-18	42-41 • +1	16/16	12/15	7/2	8/4	17/17
01/02 • Kentucky [SEC]	35-30	26-31 • 12-17	78-73 • -5	26-69 • 32-77	37.7 • 41.6	5-15 • 11-21	16-23 • 3-8	48-46 • -2	17/18	16/18	7/10	10/10	14/17
01/05 • No. 13 Missouri [SEC]	27-39	51-24	78-63 • +15	28-54 • 26-58	51.9 • 44.8	3-6 • 5-18	19-21 • 6-6	37-22 • +15	11/15	11/8	5/3	6/6	10/19
01/09 • at Vanderbilt [SEC]	36-35	48-46	84-81 • +3	31-51 • 25-60	60.8 • 41.7	4-7 • 15-33	18-28 • 16-21	34-30 • +4	9/19	12/10	3/2	7/4	19/19
01/13 • Texas A&M [SEC]	33-23	22-33	56-55 • -1	22-51 • 23-53	43.1 • 43.4	5-14 • 3-10	6-10 • 7-9	32-27 • +5	11/8	15/11	6/3	6/7	13/11
01/16 • Florida [SEC]	32-29	40-40	72-69 • +3	29-60 • 25-61	48.3 • 41.0	1-8 • 5-19	13-24 • 14-16	47-26 • +21	14/11	15/11	6/7	6/5	15/17
01/19 • Ole Miss [SEC]	21-29	25-35	64-46 • -16	18-52 • 26-57	34.6 • 45.6	4-14 • 5-18	6-10 • 7-8	37-31 • -6	12/10	12/10	5/5	6/10	9/12
01/23 • at No. 18 Alabama [SEC]	35-40	38-41	81-73 • -8	27-61 • 28-61	44.3 • 45.9	4-14 • 14-34	15-17 • 11-13	36-32 • +4	7/21	16/15	5/6	13/13	12/12
01/26 • at No. 18 Tennessee [SEC]	23-26	30-30	56-53 • -3	17-52 • 20-54	32.7 • 37.0	3-13 • 3-19	16-23 • 13-18	42-30 • +12	7/15	18/11	4/6	9/8	20/18
01/30 • Iowa State	44-28	51-28	95-56 • +39	37-73 • 17-50	50.7 • 34.0	8-19 • 4-24	13-19 • 18-25	41-34 • +7	21/8	10/21	4/3	9/5	17/19
02/02 • at Arkansas [SEC]	22-28	23-33	61-45 • -16	15-49 • 23-64	30.6 • 35.9	5-19 • 2-17	10-18 • 13-14	45-34 • -11	10/13	26/17	4/6	9/10	18/16
02/06 • at South Carolina [SEC]	36-30	39-29	75-59 • +16	26-56 • 19-61	46.4 • 31.1	10-19 • 5-25	13-18 • 16-23	46-30 • +16	14/11	21/14	6/5	7/9	22/16
02/10 • LSU [SEC]	39-41	41-53	94-80 • -14	30-56 • 38-62	53.6 • 61.3	9-24 • 10-22	11-16 • 8-11	28-28 • EVEN	18/22	15/7	2/1	3/6	13/15
02/13 • Vanderbilt [SEC]	30-45	21-27	72-51 • -21	22-52 • 25-55	42.3 • 45.5	5-19 • 13-30	2-4 • 9-12	36-27 • -9	14/16	17/13	5/1	8/13	13/9
02/20 • at Ole Miss [SEC]	31-25	35-31	66-56 • +10	25-49 • 21-55	51.0 • 38.2	2-9 • 5-19	14-18 • 9-11	32-30 • +2	15/10	14/14	2/5	8/4	15/17
02/24 • South Carolina [SEC]	38-23	31-25	69-48 • +21	24-51 • 18-62	47.1 • 29.0	4-12 • 4-21	17-22 • 8-11	49-24 • +25	16/9	21/11	6/5	8/7	15/14
02/27 • No. 6 Alabama [SEC]	21-34	38-30	64-59 • -5	24-59 • 21-65	40.7 • 32.3	1-12 • 7-28	10-17 • 15-17	45-40 • -5	10/9	16/14	7/3	5/11	17/17
03/03 • at Texas A&M [SEC]	29-33	34-24	63-57 • +6	26-49 • 22-69	53.1 • 31.9	8-19 • 4-25	3-12 • 9-10	39-36 • +3	18/13	17/5	8/1	3/9	8/13

BREAKDOWN • LINEUP COMBOS • MARGIN OF VICTORY • FG PERCENTAGE • LEADING/TRAILING/TIED AT HALFTIME

LINEUP COMBINATIONS

GAMES	RECORD	STARTING FIVE • G-G-F-F-F • G-G-F-F-F • G-G-F-F-F	GAMES	RECORD	STARTING FIVE • G-G-F-F-F • G-G-F-F-F • G-G-F-F-F
1-3	1-2	D. Smith • Stewart Jr. • Matthews • T. Smith • Ado	7-16 • 25	6-5	Molinar • Stewart Jr. • Johnson • T. Smith • Ado
4-6 • 17-18	3-2	Molinar • Stewart Jr. • Matthews • T. Smith • Ado	19-21	1-2	D. Smith • Molinar • Stewart Jr. • T. Smith • Ado
22-23 • 26	2-1	Molinar • Stewart Jr. • Fountain • T. Smith • Ado	24	1-0	D. Smith • Stewart Jr. • Fountain • T. Smith • Ado

WINS • 14

+3 (2x • at VANDY • UF) • +6 (2x • UNT • at A&M) • +10 (2 • at UGA • at OM) • +15 (#13 MIZZOU) • +16 (2x • UCA • at SC) • +17 (TXST) • +21 (SC) • +23 (JSU) • +39 (2x • MVST • ISU) •

LOSSES • 12

-1 (A&M) • -3 (2x • vs. DAY • at #18 UT) • -5 (2x • #6 BAMA • UK) • -8 (at #18 BAMA) • -11 (2x • vs. Clem • vs. LIB) • -14 (LSU) • -16 (2x • OM • at ARK) • -21 (VANDY)

MISSISSIPPI STATE FROM THE FIELD

30-39% FG: vs. CLEM (30.0) • UK (37.7) • OM (34.6) • at #18 UT (32.7) • at ARK (30.6) •
 40-49% FG: TXST (43.1) • UNT (48.1) • JSU (44.3) • vs. DAY (45.3) • UCA (47.5) • at UGA (43.9) • A&M (43.1) • UF (48.3) • at #18 BAMA (44.3) • at SC (46.4) • VANDY (42.3) • SC (47.1) • #6 BAMA (40.7) •
 50-59% FG: vs. LIB (57.4) • MVST (55.9) • #13 MIZZOU (51.9) • ISU (50.7) • LSU (53.6) • at OM (51.0) • at A&M (53.1) •
 60% + FG: at VANDY (60.8) •

OPPONENTS FROM THE FIELD

30% - FG: SC (29.0) •
 30-39% FG: vs. CLEM (35.2) • TXST (32.1) • UNT (35.7) • JSU (36.5) • UCA (39.3) • MVST (30.9) • at #18 UT (37.0) • ISU (34.0) • at ARK (35.9) • at SC (31.1) • at OM (38.2) • #6 BAMA (32.3) • at A&M (31.9) •
 40-49% FG: at UGA (40.0) • UK (41.6) • #13 MIZZOU (44.8) • at VANDY (41.7) • A&M (43.4) • UF (41.0) • OM (45.6) • at #18 BAMA (45.9) • VANDY (45.5) •
 50-59% FG: vs. LIB (52.8) • vs. DAY (52.7) •
 60% + FG: LSU (61.3) •

LEADING AT THE BREAK • 16 • 12-4

vs. LIB (+1 • L) • TXST (+2 • W) • UNT (+9 • W) • JSU (+4 • W) • vs. DAY (-3 • L) • UCA (+4 • W) • MVST (+17 • W) • UK (+5 • L) • at VANDY (+1 • W) • A&M (+10 • L) • UF (+3 • W) • ISU (+16 • W) • at SC (+6 • W) • at OM (+6 • W) • SC (+15 • W) •

TRAILING AT THE BREAK • 10 • 2-8

vs. CLEM (-7 • L) • #13 MIZZOU (-12 • W) • OM (-8 • L) • at #18 BAMA (-5 • L) • at #18 TENN (-3 • L) • at ARK (-6 • L) • LSU (-2 • L) • VANDY (-15 • L) • #6 BAMA (-13 • L) • at A&M (-4 • W) •

TIED AT THE BREAK • 0 • 0-0

SPECIALITY STATISTICS - MISSISSIPPI STATE-OPPONENT

OPPONENT	POINTS IN THE PAINT	POINTS OFF TURNOVERS	SECOND CHANCE POINTS	FAST BREAK POINTS	BENCH POINTS
11/25 • vs. Clemson	20-16	14-22	12-4	7-4	8-26
11/26 • vs. Liberty	42-18	8-13	8-4	12-0	7-23
11/30 • Texas State	30-18	17-14	15-6	6-12	24-18
12/04 • North Texas	44-22	10-10	12-13	13-1	20-18
12/08 • Jackson State	32-12	19-19	17-0	12-10	25-16
12/12 • vs. Dayton	46-34	18-20	13-2	14-13	10-5
12/16 • Central Arkansas	32-32	11-16	19-8	15-15	19-30
12/21 • Mississippi Valley State	38-6	19-3	17-2	28-7	27-3
12/30 • at Georgia [SEC]	26-30	22-9	13-5	13-9	17-21
01/02 • Kentucky [SEC]	24-30	19-17	10-18	11-11	11-33
01/05 • No. 13 Missouri [SEC]	36-38	19-15	17-4	9-14	10-11
01/09 • at Vanderbilt [SEC]	42-18	13-16	8-0	10-5	8-24
01/13 • Texas A&M [SEC]	26-36	12-19	16-9	7-8	12-24
01/16 • Florida [SEC]	52-30	10-11	18-4	11-11	7-7
01/19 • Ole Miss [SEC]	22-30	4-11	4-13	3-9	4-13
01/23 • at No. 18 Alabama [SEC]	38-26	18-18	8-7	8-16	13-13
01/26 • at No. 18 Tennessee [SEC]	18-32	15-23	10-9	5-4	11-18
01/30 • Iowa State	48-14	34-8	20-5	27-10	40-16
02/02 • at Arkansas [SEC]	12-34	4-25	8-14	4-16	19-9
02/06 • at South Carolina [SEC]	22-24	22-17	9-11	15-6	11-25
02/10 • LSU [SEC]	34-48	3-26	13-9	8-24	21-10
02/13 • Vanderbilt [SEC]	18-22	18-19	3-2	10-8	10-8
02/20 • at Ole Miss [SEC]	36-24	18-19	9-11	9-10	10-28
02/24 • South Carolina [SEC]	38-20	14-12	11-4	11-4	21-20
02/27 • No. 6 Alabama [SEC]	36-26	11-12	17-10	6-19	5-36
03/03 • at Texas A&M [SEC]	32-24	3-21	10-6	3-16	13-25
TOTALS	844-664	375-515	317-180	277-263	383-480

SCORING BREAKDOWN - PERCENTAGE IN PARENTHESES

OPPONENT	BACK COURT	FRONT COURT	STARTERS	BENCH
11/25 • vs. Clemson	19 • 45.2	23 • 54.8	34 • 81.0	8 • 19.0
11/26 • vs. Liberty	37 • 50.7	36 • 49.3	66 • 90.4	7 • 9.6
11/30 • Texas State	33 • 48.5	35 • 51.5	44 • 64.7	24 • 35.3
12/04 • North Texas	45 • 65.2	24 • 34.8	49 • 71.0	20 • 29.0
12/08 • Jackson State	40 • 48.8	42 • 51.2	57 • 68.5	25 • 30.5
12/12 • vs. Dayton	54 • 65.9	28 • 34.1	72 • 87.8	10 • 12.2
12/16 • Central Arkansas	49 • 60.5	32 • 39.5	62 • 76.5	19 • 23.5
12/21 • Mississippi Valley State	54 • 62.1	33 • 37.9	60 • 69.0	27 • 31.0
12/30 • at Georgia [SEC]	67 • 80.7	16 • 19.3	66 • 79.5	17 • 20.5
01/02 • Kentucky [SEC]	52 • 71.2	21 • 28.8	62 • 84.9	11 • 15.1
01/05 • No. 13 Missouri [SEC]	53 • 67.9	25 • 32.1	68 • 87.2	10 • 12.8
01/09 • at Vanderbilt	54 • 64.3	30 • 35.7	76 • 90.5	8 • 8.5
01/13 • Texas A&M [SEC]	33 • 60.0	22 • 40.0	43 • 78.2	12 • 21.8
01/16 • Florida [SEC]	32 • 44.4	40 • 55.6	65 • 90.3	7 • 9.7
01/19 • Ole Miss [SEC]	30 • 65.2	16 • 34.8	42 • 91.3	4 • 8.7
01/23 • at No. 18 Alabama [SEC]	51 • 69.9	22 • 30.1	60 • 82.2	13 • 17.8
01/26 • at No. 18 Tennessee [SEC]	33 • 62.3	20 • 37.7	42 • 79.2	11 • 20.8
01/30 • Iowa State	59 • 62.1	36 • 37.9	55 • 57.9	40 • 42.1
02/02 • at Arkansas [SEC]	20 • 44.4	25 • 55.6	26 • 57.8	19 • 42.2
02/06 • at South Carolina [SEC]	53 • 70.7	22 • 29.3	64 • 85.3	11 • 14.7
02/10 • LSU [SEC]	33 • 41.3	47 • 58.8	59 • 73.8	21 • 26.3
02/13 • Vanderbilt [SEC]	37 • 72.5	14 • 27.5	41 • 80.4	10 • 19.6
02/20 • at Ole Miss [SEC]	39 • 59.1	27 • 40.9	56 • 84.8	10 • 15.2
02/24 • South Carolina [SEC]	34 • 49.3	35 • 50.7	48 • 49.3	21 • 30.4
02/27 • No. 6 Alabama [SEC]	35 • 59.3	24 • 40.7	54 • 91.5	5 • 8.5
03/03 • at Texas A&M [SEC]	39 • 61.9	24 • 38.1	50 • 79.4	13 • 20.6
TOTALS	1087 • 60.3	717 • 39.7	1421 • 78.8	383 • 21.2

SERIES HISTORY - MISSISSIPPI STATE VS. AUBURN

OVERALL: AU - 78-70
LAST 10: AU - 6-4

H: MSU - 43-27 • A: AU - 48-23 • N: AU - 4-3
H: MSU - 3-2 • A: AU - 3-1 • N: AU - 1-0

GAME-BY-GAME SINCE 1999-2000

OVERALL: MSU - 21-16

H: MSU - 15-4 • A: AU - 11-6 • N: AU - 1-0

SEASON - DATE	SCORE	LOCATION
1999-2000 - 01/16/2000	L • 51-45	Starkville
1999-2000 - 01/29/2000	L • 73-57	Auburn
2000-01 - 01/31/2001	L • 60-56	Auburn
2000-01 - 02/17/2001	W • 85-74	Starkville
2001-02 - 01/30/2002	W • 72-64	Auburn
2001-02 - 02/16/2002	W • 89-53	Starkville
2002-03 - 02/19/2003	W • 63-46	Auburn
2002-03 - 03/08/2003	W • 67-45	Starkville
2003-04 - 01/31/2004	W • 73-68	Auburn
2003-04 - 03/02/2004	W • 105-91	Starkville
2004-05 - 01/05/2005	W • 90-53	Starkville
2004-05 - 02/05/2005	L • 90-76	Auburn
2005-06 - 02/04/2006	W • 71-53	Starkville
2005-06 - 02/22/2006	L • 75-71	Auburn
2006-07 - 01/20/2007	W • 87-76	Starkville
2006-07 - 02/10/2007	W • 91-83	Auburn
2007-08 - 02/09/2008	W • 83-64	Auburn
2007-08 - 02/27/2008	W • 89-78	Starkville
2008-09 - 02/14/2009	L • 91-76	Auburn
2008-09 - 02/28/2009	L • 76-58	Starkville
2009-10 - 02/13/2010	W • 85-75 • OT	Starkville
2009-10 - 03/03/2010	L • 89-80	Auburn
2010-11 - 01/16/2011	W • 85-66	Starkville
2010-11 - 02/12/2011	L • 65-62	Auburn
2011-12 - 02/04/2012	W • 91-88	Starkville
2011-12 - 02/18/2012	L • 65-55	Auburn
2012-13 - 03/09/2013	W • 74-71 • OT	Starkville
2013-14 - 01/22/2014	W • 82-74	Starkville
2013-14 - 02/15/2014	L • 92-82	Auburn
2014-15 - 01/21/2015	W • 78-71	Auburn
2014-15 - 03/11/2015	L • 74-68	Nashville, TN

UNDER BEN HOWLAND

OVERALL: AU - 4-2

H: TIED - 2-2 • A: AU - 2-0 • N: 0-0

SEASON - DATE	SCORE	LOCATION
2015-16 - 03/05/2016	W • 79-66	Starkville
2016-17 - 02/07/2017	L • 98-82	Auburn
2017-18 - 01/13/2018	L • 76-68	Starkville
2018-19 - 01/26/2019	W • 92-84	Starkville
2018-19 - 03/02/2019	L • 80-75	Auburn
2019-20 - 01/04/2020	L • 80-68	Starkville
2020-21 - 03/06/2021		Auburn

SERIES HISTORY DISCREPANCIES

GAME DATES

SEASON	MSU	AU
1927-28	02/27/1928	03/01/1928
1940-41	02/05/1941	02/03/1941
1949-50	01/07/1950	01/12/1950

INSIDE THE AUBURN SERIES

Last MSU win • 92-84 • 01/26/2019

Last AU win • 80-68 • 01/04/2020

Current streak • AU - 1

Longest MSU streak • 8 • 02/17/2001-01/05/2005

Longest AU streak • 9 • 02/05/1997-01/31/2001

Most MSU points • 105 • 03/02/2004

Most AU points • 98 • 02/07/2017 • 01/20/1975

Largest MSU win • +37 • 90-53 • 01/05/2005

Largest AU win • +31 • 97-66 • 01/03/1959

AT STARKVILLE - MSU LEADS 43-27

Last MSU win • 92-84 • 01/26/2019

Last AU win • 80-68 • 01/04/2020

Current streak • AU - 1

Longest MSU streak • 8 • 02/17/2001-02/27/2008 • 02/09/1976-03/03/1983

Longest AU streak • 4 • 02/26/1997-01/16/2000

Most MSU points • 105 • 03/02/2004

Most AU points • 91 • 03/02/2004

Largest MSU win • +37 • 90-53 • 01/05/2005

Largest AU win • +18 • 76-58 • 02/28/2009 • 73-55 • 12/22/1983

AT AUBURN - AU LEADS 48-23

Last MSU win • 78-71 • 01/21/2015

Last AU win • 80-75 • 03/02/2019

Current streak • AU - 2

Longest MSU streak • 4 • 02/05/1941-12/01/1942

Longest AU streak • 11 • 01/12/1980-01/10/1990

Most MSU points • 92 • 02/07/2017

Most AU points • 98 • 02/07/2017 • 01/20/1975

Largest MSU win • +20 • 84-64 • 01/26/1991

Largest AU win • +31 • 97-66 • 01/03/1959

MSU POINTS

RANK	PTS	SCORE	DATE - LOCATION
1	105	105-91	03/02/2004 • Starkville
2	94	94-76	02/27/1991 • Starkville
	94	94-87	02/19/1973 • Starkville
4	92	92-84	01/26/2019 • Starkville
	92	98-92	02/07/2017 • Auburn

AUBURN POINTS

RANK	PTS	SCORE	DATE - LOCATION
1	98	98-92	02/07/2017 • Auburn
	98	98-89	01/20/1975 • Auburn
3	97	97-66	01/03/1959 • Auburn
4	94	94-66	12/15/1969 • Auburn
5	93	93-71	01/10/1990 • Auburn

MARGIN OF VICTORY

RANK	PTS	SCORE	DATE - LOCATION
1	37	90-53	01/05/2005 • Starkville
2	36	89-53	02/06/2002 • Starkville
3	28	70-42	01/04/1958 • Starkville
	28	44-16	01/22/1915 • Starkville
5	26	61-35	12/14/1946 • Starkville
6	22	67-45	03/08/2003 • Starkville
7	21	32-11	01/23/1915 • Starkville
8	20	84-64	01/26/1991 • Auburn
9	19	85-66	01/16/2011 • Starkville
	19	83-64	02/09/2008 • Auburn

MARGIN OF DEFEAT

RANK	PTS	SCORE	DATE - LOCATION
1	31	97-66	01/03/1959 • Auburn
2	28	94-66	12/15/1969 • Auburn
3	24	92-68	02/10/1971 • Auburn
4	22	93-71	01/10/1990 • Auburn
	22	82-60	01/31/1953 • Auburn

- Reggie Perry and Robert Woodard II came away with double-doubles en route to a combined 33 points and 24 rebounds, but Mississippi State was dealt an 80-68 setback by No. 8 Auburn during the SEC opener for both teams.
- The Bulldogs (9-4, 0-1 SEC) started SEC action against a ranked opponent for the third time in the last five seasons under coach Ben Howland.
- It marked sixth time overall and the first time since 2001-02 that Mississippi State faced a top 10 opponent to start SEC play. The Bulldogs dropped to 3-3 in those contests.
- The win for Auburn (13-0, 1-0 SEC) marked only the third time in 18 meetings going back to 2000-01 that the Tigers won in Starkville.
- Perry amassed 15 of his SEC career-high tying 21 points during the second half. He also pulled down 12 rebounds to corral his third straight double-double and SEC-leading seventh double-double of the season.
- Woodard II compiled his third double-double of the season and fourth of his career as he worked his way to 12 points and 12 rebounds. The Perry-Woodard II grabbed 13 of their 24 boards on the offensive end.
- Nick Weatherspoon joined Perry and Woodard II in double figures as he dialed up a season-high 18 points and was 6-of-7 at the foul line. He also recorded two blocks and handed out a pair of assists.

- Abdul Ado filled the box score and nearly turned in the program's first double-double in rebounds and blocks ignited by a career-best nine rejections and 11 rebounds. He also recorded six points and two steals in his 32 minutes of action.
- The nine blocks enabled Ado to move past Charles Rhodes (2005-06-07-08) into eighth place in program history and are the most by a MSU player since the NCAA's all-time blocks leader, Jarvis Varnado, also tallied nine at No. 18 Vanderbilt on Feb. 3, 2010.
- Tyson Carter, Iverson Molinar and D.J. Stewart Jr. rounded out the scoring. Carter and Molinar chipped in four points apiece, while Stewart Jr. added three and two rebounds.
- For the contest, MSU hit 23-of-68 shots from the field (33.8 percent), 3-of-13 shots from 3-point range (23.1 percent) and 19-of-23 shots from the foul line (82.6 percent).
- State battled to win a hotly-contested and physical battle of the boards with a 46-44 advantage en route to its highest rebounding output of the season.
- The Bulldogs had six assists and 14 turnovers, while the Tigers had nine assists and 12 turnovers.
- Auburn shot 27-of-65 overall (41.5 percent), 5-of-22 on three-pointers (22.7 percent) and 21-of-30 at the charity stripe (70.0 percent). The Tigers received a career-best 28 points from J'Von McCormick as all five starters registered double figures.

FROM THE BENCH WITH COACH HOWLAND

"I thought the defense that we played to start this game was about as good as we have played all year. I think they had nine points with 7:20 left in the first half. We could not get it going offensively. We had so many opportunities in transition. We had 10 turnovers in the first half. We got sped up, I felt like. We were playing too fast instead of having poise out there in transition. When you get a stop, you get the chance to run out in transition. I thought we didn't capitalize on that. Give them credit, it is a very good team. They have five seniors and a lot of poise. Even when they were down 18-9 or so, they ended up taking a five-point lead going into halftime."

"I thought he [Abdul Ado] was great, especially on the defensive end blocking shots. He did so many good things for us. We've got to get him the ball more because he's scoring much better and making his foul shots. He played with a lot of heart and a lot of toughness today. As you guys know, I love Abdul and his fight for his team."

MOMENTS THAT MATTERED

- The two teams played within two points of each other during the first 5:14 of the contest. Then, Mississippi State made its move behind a 12-3 run over the next 7:56 to build a nine-point lead.
- Tied 6-6 at the 15:20 mark, Nick Weatherspoon drove to the cup for a layup to ignite the spurt. A Robert Woodard II trey and dunk got the crowd to its feet as the Bulldogs went up 18-9 with 7:24 to go.
- Auburn regrouped behind the next nine points and drew even at 18-18 on a J'Von McCormick midrange jumper with 3:48 remaining.
- The Tigers continued to push and closed the half on a 20-6 stretch over the last seven minutes. A Nick Weatherspoon runner on the right baseline at the buzzer cut the Auburn lead to 29-24 at halftime.
- Auburn began the second 20 minutes where it left off and took a 38-26 edge with 16:24 left.
- State found themselves trailing 41-31 at the 14:32 mark before the Bulldogs ripped off 10 of the next 12 points. The Bulldogs attacked the basket and drained eight consecutive free throws to bring the score to 41-39 with 12:29 to go.

• McCormick provided an answer for the Tigers with a trey, and Isaac Okoro threw down a transition dunk to extend their lead back to 48-41 with 11:01 remaining.

• Mississippi State fired back with a five-point flurry courtesy of a Weatherspoon old school three-point play, and a Woodard II two-hand baseline dunk courtesy off a nice bounce pass from Perry.

• Auburn turned to Danjel Purifoy who broke out of his scoreless streak with eight straight points. He drained a pair of three's and a layup over a 79-second span to put the Tigers back up 58-48 at the 7:15 mark.

• Mississippi State pulled back to six points on two occasions, the latest at 61-55 with 5:22 on the clock, after a Woodard II triple. The Tigers delivered the closing blow as McCormick would score five points as part of a 12-4 spurt that placed Auburn ahead by 14 points inside the last two minutes.

Official Basketball Box Score - Final												Game Time: 3:31 PM	
No. 8 Auburn vs Mississippi St.												Game Duration: 2:11	
01/04/20 Humphrey Coliseum Starkville, MS													
No. 8 Auburn - 80 • 13-0 (1-0)													
##	Player		Total FG-FGA	3-Ptr FG-FGA	FT-FTA	Rebounds	PF	TP	A	TO	Blk	Stl	Min
23	Danjel Purifoy	F	4-10	3-7	0-0	3 5 8	2	11	2	0	0	1	28:53
3	Isaac Okoro	F	5-9	0-1	4-5	1 7 8	2	14	2	1	0	2	34:13
50	Austin Wiley	C	4-8	0-0	2-4	1 4 5	2	10	1	1	5	1	23:29
5	J'Von McCormick	G	9-17	2-6	8-11	3 1 4	1	28	4	5	0	2	31:33
10	Samir Doughty	G	4-12	0-4	7-8	1 7 8	3	15	0	2	1	2	34:10
22	Allen Flanigan		0-2	0-2	0-2	1 0 1	2	0	0	1	0	0	11:38
24	Anfernee McLemore		1-5	0-1	0-0	0 2 2	4	2	0	0	0	0	21:10
1	Jamal Johnson		0-2	0-1	0-0	1 0 1	2	0	0	1	0	2	08:40
35	Devan Cambridge		0-0	0-0	0-0	0 0 0	2	0	0	0	0	0	06:14
Totals			27-65	5-22	21-30	16 28 44	20	80	9	12	6	10	200:00
FG %			1st: 11-33 33.3%	2nd: 16-32 50.0%	Game: 27-65 41.5%	DeadBall Rebounds 3,1							
3PT %			1st: 0-11 0.0%	2nd: 5-11 45.5%	Game: 5-22 22.7%								
FT %			1st: 7-12 58.3%	2nd: 14-18 77.8%	Game: 21-30 70.0%								
Mississippi St. - 68 • 9-4 (0-1)													
##	Player		Total FG-FGA	3-Ptr FG-FGA	FT-FTA	Rebounds	PF	TP	A	TO	Blk	Stl	Min
1	Reggie Perry	F	8-19	0-3	5-5	6 6 12	3	21	1	3	1	2	33:34
24	Abdul Ado	F	1-1	0-0	4-4	3 8 11	2	6	0	0	9	2	32:30
0	Nick Weatherspoon	G	6-18	0-1	6-7	0 2 2	3	18	2	6	2	0	31:54
12	Robert Woodard II	G	5-13	2-3	0-3	7 5 12	2	12	1	2	0	0	35:03
23	Tyson Carter	G	1-11	0-4	2-2	0 4 4	4	4	2	1	0	1	29:03
3	D.J. Stewart Jr.		1-2	1-1	0-0	0 2 2	4	3	0	0	0	0	17:33
5	Iverson Molinar		1-3	0-0	2-2	0 1 1	2	4	0	0	0	1	08:34
22	KeyShawn Feazell		0-1	0-1	0-0	0 0 0	0	0	0	1	0	0	10:20
15	Prince Oduro		0-0	0-0	0-0	0 0 0	2	0	0	1	0	0	01:29
Totals			23-68	3-13	19-23	18 28 46	22	68	6	14	12	6	200:00
FG %			1st: 9-33 27.3%	2nd: 14-35 40.0%	Game: 23-68 33.8%	DeadBall Rebounds 2,0							
3PT %			1st: 1-8 12.5%	2nd: 2-5 40.0%	Game: 3-13 23.1%								
FT %			1st: 5-7 71.4%	2nd: 14-16 87.5%	Game: 19-23 82.6%								
Officials: Todd Austin, Olandis Poole, Will Howard													
Technical fouls: No. 8 Auburn - NONE Mississippi St. - NONE													
Attendance: 8447													
Score by periods				1st	2nd	Total							
No. 8 Auburn				29	51	80							
Mississippi St.				24	44	68							
							In	Off	2nd	Fast			
							Points	Paint	T/O	Chance	Break	Bench	
							AUB	42	14	11	24	2	
							MSU	34	13	16	13	7	
							Score tied - 4 times...						
							Lead changed - 4 times.						
Last FG - AUB 2nd-0:40, MSU 2nd-0:34													
Largest lead - AUB by 15 2nd - 1:20, MSU by 9 1st - 7:24													
AUB led for 22:50, MSU led for 13:36. Game was tied for 03:34													



2020-21 Mississippi St. Men's Basketball
Combined Team Statistics
All games

Game Records

Record	Overall	Home	Away	Neutral
ALL GAMES	14-12	9-6	5-3	0-3
CONFERENCE	8-9	3-6	5-3	0-0
NON-CONFERENCE	6-3	6-0	0-0	0-3

Score by Periods

Team	1st	2nd	OT	TOT
Mississippi St.	836	938	30	1804
Opponents	790	868	38	1696

Team Box Score

No.	Player	Overall			Total			3-Point		F-Throw		Rebounds				Other						
		GP-GS	MIN	AVG	FG-FGA	FG%	3FG-FGA	3FG%	FT-FTA	FT%	OFF	DEF	TOT	AVG	PF	DQ	A	TO	BLK	STL	PTS	AVG
3	STEWART JR., D.J.	26-26	908:32	34.9	153-359	.426	41-115	.357	80-101	.792	12	69	81	3.1	43	0	72	73	6	37	427	16.4
1	MOLINAR, Iverson	23-22	739:07	32.1	140-297	.471	32-71	.451	64-80	.800	7	83	90	3.9	40	0	59	58	3	25	376	16.3
35	SMITH, Tolu	26-26	806:54	31.0	124-210	.590	0-0	.000	75-126	.595	86	136	222	8.5	68	2	32	61	20	13	323	12.4
24	ADO, Abdul	26-26	708:58	27.3	57-107	.533	0-0	.000	31-46	.674	64	101	165	6.3	57	2	18	38	53	19	145	5.6
0	JOHNSON, Jalen	24-11	395:23	16.5	39-101	.386	25-67	.373	22-31	.710	7	34	41	1.7	18	0	10	14	4	7	125	5.2
20	FOUNTAIN, Derek	12-4	193:16	16.1	24-51	.471	10-25	.400	3-6	.500	5	28	33	2.8	17	0	12	12	7	4	61	5.1
5	SMITH, Deivon	26-7	574:38	22.1	49-146	.336	16-52	.308	17-28	.607	8	84	92	3.5	45	1	81	46	5	26	131	5.0
21	RUMPH, Justin	1-0	01:19	1.3	1-1	1.000	1-1	1.000	0-0	.000	0	1	1	1.0	0	0	0	0	0	0	3	3.0
32	POST, Quinten	24-0	219:07	9.1	30-69	.435	9-33	.273	3-8	.375	21	34	55	2.3	28	0	9	21	12	8	72	3.0
2	DAVIS, Javian	22-0	279:01	12.7	21-54	.389	2-15	.133	16-41	.390	30	50	80	3.6	44	1	15	23	5	9	60	2.7
4	MATTHEWS, Cameron	24-8	400:04	16.7	21-51	.412	4-17	.235	6-25	.240	28	32	60	2.5	39	1	27	25	8	20	52	2.2
11	GARCIA, Andersson	8-0	28:18	3.5	7-11	.636	2-3	.667	0-2	.000	4	3	7	0.9	2	0	3	3	1	3	16	2.0
30	JUNKIN, Andrew	3-0	10:15	3.4	2-2	1.000	0-0	.000	0-0	.000	0	0	0	0.0	2	0	0	1	1	0	4	1.3
55	MONTGOMERY, Keondre	7-0	20:46	3.0	4-14	.286	1-4	.250	0-0	.000	1	1	2	0.3	2	0	3	1	0	1	9	1.3
25	STANSBURY, Isaac	2-0	03:20	1.7	0-0	.000	0-0	.000	0-0	.000	0	0	0	0.0	0	0	1	1	0	2	0	0.0
33	MORRIS, Reggie	4-0	11:02	2.8	0-2	.000	0-2	.000	0-0	.000	0	1	1	0.3	1	0	1	1	0	0	0	0.0
Team											40	39	79				15					
Total		26	5300		672-1475	.456	143-405	.353	317-494	.642	313	696	1009	38.8	406	7	343	393	125	174	1804	69.4
Opponents		26	5300		608-1528	.398	194-613	.316	286-375	.763	260	572	832	32.0	422	9	352	324	92	179	1696	65.2

Team Statistics

	MSU	OPP
Scoring	1804	1696
Points per game	69.4	65.2
Scoring margin	+4.2	-
Field goals-att	672-1475	608-1528
Field goal pct	.456	.398
3 point fg-att	143-405	194-613
3-point FG pct	.353	.316
3-pt FG made per game	5.5	7.5
Free throws-att	317-494	286-375
Free throw pct	.642	.763
F-Throws made per game	12.2	11.0
Rebounds	1009	832
Rebounds per game	38.8	32.0
Rebounding margin	+6.8	-
Assists	343	352
Assists per game	13.2	13.5
Turnovers	393	324
Turnovers per game	15.1	12.5
Turnover margin	-2.7	-
Assist/turnover ratio	0.9	1.1
Steals	174	179
Steals per game	6.7	6.9
Blocks	125	92
Blocks per game	4.8	3.5
Winning streak	1	-
Home win streak	0	-
Attendance	17430	17389
Home games-Avg/Game	15-1162	8-2174
Neutral site-Avg/Game	-	3-0

Team Results

Date	Opponent	Score	Att.
11/25/2020	vs Clemson	L 42-53	0
11/26/2020	vs Liberty	L 73-84	0
11/30/2020	Texas St.	W 68-51	1664
12/04/2020	North Texas	W 69-63	1877
12/08/2020	Jackson St.	W 82-59	1889
12/12/2020	vs Dayton	Lot2 82-85	0
12/16/2020	Central Ark.	W 81-65	1000
12/21/2020	Mississippi Val.	W 87-48	1000
12/30/2020	at Georgia	W 83-73	1638
01/02/2021	Kentucky	Lot2 73-78	1000
01/05/2021	Missouri	W 78-63	1000
01/09/2021	at Vanderbilt	W 84-81	101
01/13/2021	Texas A&M	L 55-56	1000
01/16/2021	Florida	W 72-69	1000
01/19/2021	Ole Miss	L 46-64	1000
01/23/2021	at Alabama	L 73-81	2055
01/26/2021	at Tennessee	L 53-56	4191
01/30/2021	Iowa St.	W 95-56	1000
02/02/2021	at Arkansas	L 45-61	4400
02/06/2021	at South Carolina	W 75-59	3208
02/10/2021	LSU	L 80-94	1000
02/13/2021	Vanderbilt	L 51-72	1000
02/20/2021	at Ole Miss	W 66-56	895
02/24/2021	South Carolina	W 69-48	1000
02/27/2021	Alabama	L 59-64	1000
03/03/2021	at Texas A&M	W 63-57	901





2020-21 Mississippi St. Men's Basketball Combined Team Statistics In Conference games

Page 1/1
as of Mar 04, 2021

Game Records

Record	Overall	Home	Away	Neutral
ALL GAMES	8-9	3-6	5-3	0-0
CONFERENCE	8-9	3-6	5-3	0-0
NON-CONFERENCE	0-0	0-0	0-0	0-0

Score by Periods

Team	1st	2nd	OT	TOT
Mississippi St.	529	584	12	1125
Opponents	537	578	17	1132

Team Box Score

No.	Player	Overall			Total		3-Point		F-Throw		Rebounds				Other				PTS	AVG		
		GP-GS	MIN	AVG	FG-FGA	FG%	3FG-FGA	3FG%	FT-FTA	FT%	OFF	DEF	TOT	AVG	PF	DQ	A	TO			BLK	STL
1	MOLINAR, Iverson	17-16	558:20	32.8	98-217	.452	20-47	.426	52-63	.825	3	63	66	3.9	29	0	39	48	1	17	268	15.8
3	STEWART JR., D.J.	17-17	607:43	35.7	92-227	.405	22-77	.286	58-67	.866	6	46	52	3.1	30	0	50	50	6	30	264	15.5
35	SMITH, Tolu	17-17	545:04	32.1	77-131	.588	0-0	.000	42-72	.583	50	94	144	8.5	43	1	24	47	13	11	196	11.5
20	FOUNTAIN, Derek	8-4	180:15	22.5	20-46	.435	9-23	.391	3-6	.500	4	26	30	3.8	17	0	12	12	7	4	52	6.5
24	ADO, Abdul	17-17	503:03	29.6	40-74	.541	0-0	.000	22-33	.667	43	66	109	6.4	29	0	12	21	41	14	102	6.0
5	SMITH, Deivon	17-4	378:20	22.3	36-102	.353	14-35	.400	9-18	.500	5	53	58	3.4	35	1	52	29	3	19	95	5.6
0	JOHNSON, Jalen	15-9	230:53	15.4	20-55	.364	14-38	.368	10-17	.588	5	16	21	1.4	11	0	6	9	2	6	64	4.3
11	GARCIA, Andersson	1-0	00:57	1.0	2-2	1.000	0-0	.000	0-0	.000	1	0	1	1.0	0	0	0	0	0	0	4	4.0
32	POST, Quinten	16-0	138:11	8.6	14-36	.389	5-20	.250	1-2	.500	12	25	37	2.3	17	0	5	16	9	6	34	2.1
4	MATTHEWS, Cameron	15-1	189:36	12.6	11-28	.393	1-9	.111	3-13	.231	15	20	35	2.3	19	0	8	15	4	9	26	1.7
2	DAVIS, Javian	13-0	116:41	9.0	9-18	.500	0-2	.000	2-8	.250	10	20	30	2.3	19	0	10	13	2	5	20	1.5
55	MONTGOMERY, Keondre	2-0	00:58	0.5	0-1	.000	0-0	.000	0-0	.000	0	0	0	0.0	1	0	0	0	0	1	0	0.0
Team											27	32	59								14	
Total		17	3450		419-937	.447	85-251	.339	202-299	.676	181	461	642	37.8	250	2	218	274	88	122	1125	66.2
Opponents		17	3450		418-1039	.402	120-384	.313	176-226	.779	186	381	567	33.4	255	2	236	204	71	136	1132	66.6

Team Statistics

	MSU	OPP
Scoring	1125	1132
Points per game	66.2	66.6
Scoring margin	-0.4	-
Field goals-att	419-937	418-1039
Field goal pct	.447	.402
3 point fg-att	85-251	120-384
3-point FG pct	.339	.313
3-pt FG made per game	5.0	7.1
Free throws-att	202-299	176-226
Free throw pct	.676	.779
F-Throws made per game	11.9	10.4
Rebounds	642	567
Rebounds per game	37.8	33.4
Rebounding margin	+4.4	-
Assists	218	236
Assists per game	12.8	13.9
Turnovers	274	204
Turnovers per game	16.1	12.0
Turnover margin	-4.1	-
Assist/turnover ratio	0.8	1.2
Steals	122	136
Steals per game	7.2	8.0
Blocks	88	71
Blocks per game	5.2	4.2
Winning streak	1	-
Home win streak	0	-
Attendance	9000	17389
Home games-Avg/Game	9-1000	8-2174
Neutral site-Avg/Game	-	0-0

Team Results

Date	Opponent	Score	Att.
12/30/2020	at Georgia	W 83-73	1638
01/02/2021	Kentucky	Lot2 73-78	1000
01/05/2021	Missouri	W 78-63	1000
01/09/2021	at Vanderbilt	W 84-81	101
01/13/2021	Texas A&M	L 55-56	1000
01/16/2021	Florida	W 72-69	1000
01/19/2021	Ole Miss	L 46-64	1000
01/23/2021	at Alabama	L 73-81	2055
01/26/2021	at Tennessee	L 53-56	4191
02/02/2021	at Arkansas	L 45-61	4400
02/06/2021	at South Carolina	W 75-59	3208
02/10/2021	LSU	L 80-94	1000
02/13/2021	Vanderbilt	L 51-72	1000
02/20/2021	at Ole Miss	W 66-56	895
02/24/2021	South Carolina	W 69-48	1000
02/27/2021	Alabama	L 59-64	1000
03/03/2021	at Texas A&M	W 63-57	901

2020-21 BOX SCORES

Game 1 • Clemson 53, Mississippi State 42 11/25/2020 • Mebourne, Florida • Titan Field House

Official Basketball Box Score - Final
Mississippi St. vs Clemson
11/25/20 Titan Field House, Mebourne, FL

Game Time: 8:00 PM
Game Duration: 1:57

Mississippi St. - 42 • 0-1

##	Player	Total FGM/FGA	3-Ptr FGM/FGA	FT-FTA	Rebounds Off Def Tot	PF	TP	A	TO	Blk	Stl	Min
4	Cameron Matthews	F 3-4	2-2	0-4	3 2 5	4	8	0	2	0	3	33:53
24	Abdul Ado	F 0-4	0-0	0-0	3 4 7	5	0	1	3	0	0	16:13
35	Tolu Smith	F 3-8	0-0	6-12	4 6 10	3	12	1	2	2	0	36:01
3	D.J. Stewart Jr.	G 5-18	1-3	1-3	3 3 6	2	12	2	6	0	2	37:35
5	Deivon Smith	G 1-6	0-3	0-0	0 4 4	1	2	1	1	0	1	29:18
0	Jalen Johnson	2-4	1-2	0-0	1 1 2	0	5	1	1	0	0	19:14
2	Javian Davis	0-3	0-3	1-8	2 5 7	3	3	0	1	0	1	24:18
32	Quinten Post	0-0	0-0	0-0	0 0 0	1	0	1	0	0	0	01:42
55	Keondre Montgomery	0-0	0-0	0-0	0 0 0	1	0	1	0	0	0	00:00
11	Andersson Garcia	0-0	0-0	0-0	0 0 0	1	0	0	1	0	0	01:46
Team					0 1 1							
Totals		15-50	4-13	8-27	16 26 42	20	42	6	19	2	7	200:00

FG % 1st: 8.20 40.0% 2nd: 7.30 23.3% 3rd: 1.5 20.0% 4th: 3.6 37.5% Game: 15-50 30.0%
3PT % 1st: 1.5 20.0% 2nd: 3.6 37.5% Game: 4-13 30.8%
FT % 1st: 2-11 18.2% 2nd: 6-16 37.5% Game: 8-27 29.6%

Clemson - 53 • 1-0

##	Player	Total FGM/FGA	3-Ptr FGM/FGA	FT-FTA	Rebounds Off Def Tot	PF	TP	A	TO	Blk	Stl	Min
5	Hunter Tyson	F 1-4	1-3	2-3	2 6 8	3	5	0	2	1	0	22:50
25	Aamir Simms	F 1-5	0-3	2-2	0 1 1	5	4	0	2	0	1	07:34
0	Clyde Trapp	2-4	1-2	0-0	1 3 4	1	5	4	2	0	0	20:54
2	Al-Amir Dawes	G 3-9	1-3	3-4	1 1 2	1	10	1	3	0	1	25:49
3	Chase Hunter	G 1-5	0-1	1-2	0 3 3	1	3	1	0	0	1	16:17
24	PJ Hall	5-6	0-1	0-0	3 4 7	2	10	0	2	1	0	23:07
1	Jonathan Baehre	1-2	0-0	0-0	0 1 1	2	2	1	0	0	0	16:40
12	Alex Hemenway	2-3	0-1	0-0	0 4 4	1	4	0	0	0	1	22:55
15	John Newman III	0-4	0-1	0-0	1 2 3	2	0	1	0	0	0	18:19
4	Nick Honor	3-9	2-8	0-0	0 0 0	0	8	2	1	0	1	15:46
10	Oliver-Alexence Prosper	0-3	0-2	0-2	0 0 0	1	0	1	0	0	0	02:59
22	Lynn Kidd	0-0	0-0	2-2	0 0 0	3	2	1	1	0	0	06:50
Team					0 2 2							
Totals		19-54	5-25	10-15	10 27 37	21	53	13	14	2	5	200:00

FG % 1st: 10-31 32.3% 2nd: 9-23 39.1% 3rd: 1-5 20.0% 4th: 2-7 28.6% Game: 19-54 35.2%
3PT % 1st: 3-8 37.5% 2nd: 2-7 28.6% 3rd: 1-3 33.3% 4th: 0-0 0.0% Game: 5-25 20.0%
FT % 1st: 3-7 42.9% 2nd: 7-8 87.5% Game: 10-15 66.7%

Officials: Jeff Spedakos, Landon Brandes, Kenny Clark
Technical fouls: Mississippi St. - NONE Clemson - NONE
Attendance: 0

Score by periods	1st	2nd	Total
Mississippi St.	19	23	42
Clemson	26	27	53

	In	Off	2nd	Fast	
Points	Paint	T/O	Chance	Break	Bench
MSU	20	14	12	7	8
CLEM	16	22	4	4	26

Last FG - MSU 2nd-0:55, CLEM 2nd - 0:47.
Largest lead - MSU by 7 1st - 17:59, CLEM by 16 2nd - 8:13
MSU led for 9:37, CLEM led for 28:30. Game was tied for 01:53

Score tied - 1 time.
Lead changed - 1 time.

Game 3 • Mississippi State 68, Texas State 51 11/30/2020 • Starkville, Mississippi • Humphrey Coliseum

Official Basketball Box Score - Final
Texas St. vs Mississippi St.
11/30/20 Humphrey Coliseum Starkville, MS

Game Time: 7:01 PM
Game Duration: 2:00

Texas St. - 51 • 2-1

##	Player	Total FGM/FGA	3-Ptr FGM/FGA	FT-FTA	Rebounds Off Def Tot	PF	TP	A	TO	Blk	Stl	Min
1	Isiah Small	F 0-3	0-2	0-0	0 3 3	3	3	0	0	1	0	29:07
25	Alonzo Sule	F 2-5	0-0	3-4	0 1 1	3	7	0	2	1	0	14:13
4	Shelby Adams	G 2-6	0-2	4-6	1 5 6	1	8	1	1	0	2	29:05
5	Marlin Davis	G 1-7	1-4	0-0	1 1 2	2	3	2	0	0	3	29:12
12	Mason Harell	G 5-13	3-4	2-2	1 0 1	0	15	1	1	0	0	33:39
22	Nichael Ceaser	F 1-3	0-0	0-0	1 0 1	0	2	1	0	0	0	05:51
2	Calob Asberry	4-7	0-2	2-2	0 3 3	2	10	0	1	0	0	24:57
14	Quinten Scott	1-4	0-1	2-2	1 2 3	3	4	1	0	0	1	12:59
10	Drew Tennial	0-1	0-0	0-0	0 1 1	0	0	1	0	0	0	03:07
11	Nate Martin	1-4	0-0	0-2	2 3 5	0	2	0	0	0	0	17:50
Team					0 1 1							
Totals		17-53	4-15	13-18	7 20 27	14	51	7	7	2	6	200:00

FG % 1st: 11-32 34.4% 2nd: 6-21 28.6% 3rd: 5-13 38.5% 4th: 5-17 29.4% Game: 17-53 32.1%
3PT % 1st: 1-7 14.3% 2nd: 3-6 50.0% 3rd: 4-15 26.7% 4th: 2-4 50.0% Game: 4-15 26.7%
FT % 1st: 1-2 50.0% 2nd: 12-16 75.0% 3rd: 13-18 72.2% 4th: 2-2 100.0% Game: 13-18 72.2%

Mississippi St. - 68 • 1-2

##	Player	Total FGM/FGA	3-Ptr FGM/FGA	FT-FTA	Rebounds Off Def Tot	PF	TP	A	TO	Blk	Stl	Min
4	Cameron Matthews	F 0-3	0-1	0-0	1 2 3	3	0	5	0	0	2	26:21
24	Abdul Ado	F 2-2	0-0	3-4	2 3 5	3	7	1	2	2	0	13:41
35	Tolu Smith	F 3-5	0-0	6-7	2 3 5	0	12	1	2	1	0	29:57
3	D.J. Stewart Jr.	G 9-14	5-6	0-0	0 3 3	2	23	2	5	0	0	30:11
5	Deivon Smith	G 1-4	0-2	0-0	0 5 5	2	3	3	1	0	1	29:03
2	Javian Davis	3-5	1-2	0-0	3 5 8	5	7	0	1	1	0	18:55
0	Jalen Johnson	2-9	2-7	0-0	0 4 4	0	6	1	0	0	0	21:54
32	Quinten Post	4-9	1-4	0-1	2 3 5	4	9	3	1	2	0	15:44
11	Andersson Garcia	0-2	0-0	0-0	2 3 0	0	0	1	0	0	0	06:41
55	Keondre Montgomery	1-3	0-0	0-0	0 0 0	1	0	2	1	0	0	03:34
33	Reggie Morris	0-1	0-0	0-0	0 1 1	1	0	0	0	0	0	02:16
20	Derek Fountain	0-0	0-0	0-0	0 0 0	0	0	0	0	0	0	01:43
Team					3 1 4							
Totals		25-58	9-23	9-12	15 31 46	20	68	17	15	7	2	200:00

FG % 1st: 10-27 37.0% 2nd: 15-31 48.4% 3rd: 3-9 33.3% 4th: 6-14 42.9% Game: 25-58 43.1%
3PT % 1st: 3-9 33.3% 2nd: 6-14 42.9% 3rd: 9-23 39.1% 4th: 0-0 0.0% Game: 9-23 39.1%
FT % 1st: 3-3 100.0% 2nd: 6-9 66.7% 3rd: 9-12 75.0% 4th: 0-0 0.0% Game: 9-12 75.0%

Officials: Clandis Poole, Gary Pollard, Robert Felder
Technical fouls: Texas St. - NONE Mississippi St. - NONE
Attendance: 0

Score by periods	1st	2nd	Total
Texas St.	24	27	51
Mississippi St.	26	42	68

	In	Off	2nd	Fast	
Points	Paint	T/O	Chance	Break	Bench
TST	18	14	6	12	18
MSU	30	17	15	6	24

Last FG - TST 2nd-0:44, MSU 2nd - 1:02.
Largest lead - TST by 5 1st - 16:26, MSU by 23 2nd - 3:46
TST led for 5:17, MSU led for 30:20. Game was tied for 04:23

Score tied - 5 times.
Lead changed - 7 times.

Game 2 • Liberty 84, Mississippi State 73 11/26/2020 • Mebourne, Florida • Titan Field House

Official Basketball Box Score - End of 2nd Period
Liberty vs Mississippi St.
11/26/20 Titan Field House, Mebourne, FL

Game Time: 6:00 PM
Game Duration: 1:51

Liberty - 84

##	Player	Total FGM/FGA	3-Ptr FGM/FGA	FT-FTA	Rebounds Off Def Tot	PF	TP	A	TO	Blk	Stl	Min
22	Kyle Rode	F 0-2	0-2	1-2	1 0 1	3	1	3	0	0	1	16:42
24	Mcaliah Abii	F 3-6	3-5	1-2	0 1 1	4	10	0	1	0	0	20:07
1	Chris Parker	G 3-8	1-4	3-4	0 1 1	0	10	1	0	1	0	35:50
2	Darius McGhee	G 8-12	7-11	0-0	0 3 3	0	23	1	0	0	1	35:00
10	Elijah Cuffee	G 6-8	5-6	0-0	0 2 2	17	5	1	0	0	0	34:04
20	Keegan McDowell	2-7	2-7	0-0	0 3 3	2	8	1	0	0	0	18:23
0	Drake Dobbs	0-0	0-0	0-0	0 0 0	1	0	1	0	0	0	06:08
32	Blake Preston	4-5	0-0	3-4	4 1 5	3	11	0	1	2	0	23:26
33	Shiloh Robinson	2-5	1-4	1-2	0 1 1	2	6	1	1	0	0	10:20
Team					0 2 2							
Totals		28-53	19-39	9-14	5 14 19	17	84	27	7	3	3	200:00

FG % 1st: 15-27 55.6% 2nd: 13-26 50.0% 3rd: 9-17 52.9% 4th: 1-2 50.0% Game: 28-53 52.8%
3PT % 1st: 9-17 52.9% 2nd: 10-22 45.5% 3rd: 19-39 48.7% 4th: 0-0 0.0% Game: 19-39 48.7%
FT % 1st: 1-2 50.0% 2nd: 8-12 66.7% 3rd: 9-14 64.3% 4th: 0-0 0.0% Game: 9-14 64.3%

Mississippi St. - 73

##	Player	Total FGM/FGA	3-Ptr FGM/FGA	FT-FTA	Rebounds Off Def Tot	PF	TP	A	TO	Blk	Stl	Min
4	Cameron Matthews	F 1-2	0-1	0-0	1 1 2	2	2	2	0	1	0	32:08
24	Abdul Ado	F 5-5	0-0	4-5	1 4 5	3	14	1	2	1	0	33:35
35	Tolu Smith	F 7-11	0-0	6-8	4 3 7	4	20	1	2	2	0	34:01
3	D.J. Stewart Jr.	G 6-15	1-3	3-4	1 2 3	2	20	4	4	1	2	36:59
5	Deivon Smith	G 3-7	2-2	2-2	0 5 5	2	10	5	2	1	2	29:20
0	Jalen Johnson	3-5	1-3	0-0	0 4 4	1	7	2	1	0	0	19:47
2	Javian Davis	0-2	0-1	0-0	1 2 3	2	0	2	0	0	0	12:24
11	Andersson Garcia	0-0	0-0	0-0	0 0 0	0	0	0	0	0	0	01:46
Team					0 0 0							
Totals		27-47	4-10	15-19	8 21 29	16	73	17	13	4	3	200:00

FG % 1st: 15-26 57.7% 2nd: 12-21 57.1% 3rd: 9-15 60.0% 4th: 1-1 100.0% Game: 27-47 57.4%
3PT % 1st: 0-3 0.0% 2nd: 4-7 57.1% 3rd: 4-10 40.0% 4th: 0-0 0.0% Game: 4-10 40.0%
FT % 1st: 11-13 84.6% 2nd: 4-6 66.7% 3rd: 15-19 78.9% 4th: 0-0 0.0% Game: 15-19 78.9%

Officials: Bret Wegenke, Chet Walker, Landon Brandes
Technical fouls: Liberty - NONE Mississippi St. - NONE
Attendance: 0

Score by periods	1st	2nd	Total
Liberty	40	44	84
Mississippi St.	41	32	73

	In	Off	2nd	Fast	
Points	Paint	T/O	Chance	Break	Bench
LIB	18	13	4	0	23
MSU	42	8	8		

2020-21 BOX SCORES

Game 5 • Mississippi State 82, Jackson State 59
12/08/2020 • Starkville, Mississippi • Humphrey Coliseum

Official Basketball Box Score - Final
Jackson St. vs Mississippi St.
12/08/20 Humphrey Coliseum, Starkville, MS

Jackson St. • 59 • 0-1

##	Player	Total FG/FGA	3-Ptr FG/FGA	FT-FTA	Rebounds Off Def Tot	PF	TP	A	TO	Blk	Stl	Min
1	Darius Hicks	F 2-5	1-4	2-2	0 3 3	4	10	1	1	1	1	23:37
15	Hezekiah Quinlan	C 2-5	2-4	1-2	0 2 2	5	7	0	1	0	0	24:29
3	Jonas James	G 2-5	1-3	4-4	0 6 6	2	9	3	3	0	1	27:58
4	Tristan Jarrett	G 6-15	3-6	2-2	0 2 2	1	17	3	3	0	0	32:30
10	Cainan McClelland	G 0-4	0-3	0-0	1 0 1	2	0	1	3	0	1	20:46
5	Calvin Temple	3-7	2-3	0-0	2 1 3	2	8	1	3	1	2	21:38
12	Darrian Wilson	1-2	1-2	0-0	0 2 2	4	3	1	0	0	0	20:51
14	Wesley Taylor	0-2	0-0	0-0	0 0 0	5	0	1	2	0	0	07:46
2	Ken Evans	1-5	1-2	1-2	0 3 3	2	4	1	1	0	0	15:18
0	Demarion Baruffe-Smith	0-0	0-0	1-2	0 0 0	0	1	0	0	0	0	02:49
24	Jalani Bell	0-1	0-1	0-0	0 0 0	0	0	0	0	0	0	01:09
25	Darryl Jordan	0-0	0-0	0-0	0 0 0	0	0	0	0	0	0	01:09
Team		19-52	10-24	11-14	5 20 25	27	59	12	18	3	6	200:00

Mississippi St. • 82 • 3-2

##	Player	Total FG/FGA	3-Ptr FG/FGA	FT-FTA	Rebounds Off Def Tot	PF	TP	A	TO	Blk	Stl	Min
4	Cameron Matthews	F 1-4	0-0	0-2	2 2 4	0	2	2	2	1	1	20:28
24	Abdul Ado	F 1-3	0-0	2-2	3 5 8	3	4	2	1	1	0	21:29
35	Tolu Smith	F 8-12	0-0	3-5	0 2 2	19	1	1	0	0	1	24:17
1	Iverson Molinar	G 8-12	5-7	0-0	0 5 5	2	21	4	2	0	1	29:22
3	D.J. Stewart Jr.	G 3-8	1-2	4-4	0 0 0	2	11	2	1	0	0	27:58
5	Deivon Smith	1-8	0-2	3-4	0 5 5	0	5	2	2	0	2	17:16
2	Javian Davis	1-2	1-2	8-14	4 1 5	4	11	1	2	0	1	18:26
0	Jalen Johnson	1-4	1-2	0-0	0 2 2	0	3	0	0	1	0	12:39
32	Quinten Post	0-3	0-1	0-0	2 0 2	1	0	0	0	0	0	10:10
11	Anderson Garcia	1-2	0-1	0-2	1 1 2	0	2	0	1	1	0	07:11
55	Keondre Montgomery	0-0	0-0	0-0	0 1 1	0	0	0	0	0	0	04:17
20	Derek Fountain	1-2	0-1	0-0	1 0 1	0	2	0	0	0	0	02:49
30	Andrew Junkin	1-1	0-0	0-0	0 0 0	1	2	0	1	0	0	02:49
33	Reggie Morris	0-0	0-0	0-0	0 0 0	0	0	0	1	0	0	02:49
Team		27-61	8-18	20-33	20 30 50	15	82	15	14	4	6	200:00

Officials: Chuck Jones, Owen Shortt, Todd Austin
Technical fouls: Jackson St. -NONE Mississippi St. -NONE
Attendance: 1889

Score by periods	1st	2nd	OT	Total
Jackson St.	30	29		59
Mississippi St.	34	48		82

Last FG - JSU 2nd-0:11, MSU 2nd-0:04.
Largest lead - 20 by JSU 1st-11:22, MSU by 30 2nd-8:53
JSU led for 9:46, MSU led for 26:56, Game was tied for 03:18

Game 7 • Mississippi State 81, Central Arkansas 65
12/16/2020 • Starkville, Mississippi • Humphrey Coliseum

Official Basketball Box Score - Final
Central Arkansas vs Mississippi State
12/16/20 Humphrey Coliseum, Starkville, MS

Central Arkansas • 65 • 0-6

##	Player	Total FG/FGA	3-Ptr FG/FGA	FT-FTA	Rebounds Off Def Tot	PF	TP	A	TO	Blk	Stl	Min
23	Samsom George	F 2-8	0-0	2-2	1 3 4	2	6	2	0	1	1	26:00
24	Jared Chatham	F 1-7	0-2	0-0	1 2 3	1	2	3	0	0	1	16:51
1	Ryan Bergersen	G 5-12	1-1	4-6	1 1 2	3	15	5	0	0	3	36:43
4	Khalael Bennett	G 1-3	0-0	0-0	0 0 0	4	2	1	1	0	0	22:36
55	Deandre Jones	G 4-9	2-5	0-0	0 3 3	2	10	4	6	0	1	32:01
13	Eddy Kayoukoud	8-11	2-3	2-2	1 5 6	2	20	1	2	0	1	26:03
34	Jaxson Baker	1-4	1-4	0-0	0 1 1	0	3	0	0	1	0	13:58
0	SK Shittu	1-4	0-1	2-2	2 4 6	2	4	1	2	0	0	12:13
5	Masai Olowokere	1-3	1-2	0-0	2 0 2	0	3	0	1	0	0	09:15
32	Churchill Bouders	0-0	0-0	0-0	0 0 0	0	0	0	0	0	0	01:47
20	Brendan Simmons	0-0	0-0	0-0	0 0 0	0	0	0	0	0	0	01:24
21	Jonas Munson	0-0	0-0	0-0	0 0 0	0	0	0	0	0	0	01:09
Team		24-61	7-18	10-12	11 22 33	16	65	14	11	3	6	200:00

Mississippi State • 81 • 4-3

##	Player	Total FG/FGA	3-Ptr FG/FGA	FT-FTA	Rebounds Off Def Tot	PF	TP	A	TO	Blk	Stl	Min
24	Abdul Ado	F 3-5	0-0	0-1	2 3 5	2	6	0	2	2	1	23:31
35	Tolu Smith	F 4-7	0-0	2-4	4 6 10	3	10	0	1	1	0	28:07
0	Jalen Johnson	G 3-8	3-5	6-6	0 3 3	1	15	0	0	1	0	28:55
1	Iverson Molinar	G 5-13	2-4	2-4	1 2 3	3	14	1	3	0	2	25:38
3	D.J. Stewart Jr.	G 7-13	3-7	0-0	0 6 6	2	17	5	2	0	1	35:17
2	Javian Davis	3-6	0-0	3-4	3 5 8	1	9	0	0	0	0	21:34
5	Deivon Smith	0-3	0-2	0-0	0 1 1	0	0	2	2	0	0	14:58
4	Cameron Matthews	2-2	1-1	0-0	0 2 2	1	5	2	1	1	0	13:48
32	Quinten Post	1-2	0-0	0-0	1 0 1	0	2	0	0	0	0	04:24
11	Anderson Garcia	1-1	1-1	0-0	0 0 0	0	3	0	0	0	0	01:24
55	Keondre Montgomery	0-1	0-0	0-0	0 0 0	0	1	0	0	0	0	01:24
Team		29-61	10-21	13-19	13 28 41	13	81	11	11	5	4	200:00

Officials: Todd Austin, Patrick Evans, Hunter Allen
Technical fouls: Central Arkansas -NONE Mississippi State -NONE
Attendance: 1000

Score by periods	1st	2nd	Total
Central Arkansas	35	30	65
Mississippi State	39	42	81

Last FG - UCA 2nd-0:41, MSU 2nd-0:27.
Largest lead - UCA by 0 1st-20:00, MSU by 19 2nd-2:15
UCA led for 0:00, MSU led for 35:58, Game was tied for 03:02

Game 6 • Dayton 85, Mississippi State 82 • 20T
12/12/2020 • Atlanta, Georgia • State Farm Arena

Official Basketball Box Score - Final
Mississippi St. vs Dayton
12/12/20 State Farm Arena, Atlanta

Mississippi St. • 82 • 3-3

##	Player	Total FG/FGA	3-Ptr FG/FGA	FT-FTA	Rebounds Off Def Tot	PF	TP	A	TO	Blk	Stl	Min
4	Cameron Matthews	F 2-5	0-0	1-4	2 0 2	5	5	1	0	1	2	35:55
24	Abdul Ado	F 1-3	0-0	0-0	2 5 7	5	2	0	1	0	1	30:59
35	Tolu Smith	F 5-10	0-0	3-7	4 3 7	5	13	0	3	0	0	31:29
1	Iverson Molinar	G 10-23	0-5	0-0	1 2 3	3	20	7	2	1	2	43:12
3	D.J. Stewart Jr.	G 13-22	3-5	3-5	0 2 2	0	32	2	3	0	0	46:45
2	Javian Davis	1-7	0-2	0-4	4 3 7	1	2	0	2	0	1	26:14
0	Jalen Johnson	0-0	0-0	0-0	0 0 0	0	0	0	0	0	0	05:33
5	Deivon Smith	0-0	0-0	2-2	0 1 1	1	2	3	3	0	1	18:52
32	Quinten Post	2-5	2-4	0-0	1 0 1	1	6	0	0	0	1	11:01
Team		34-75	5-17	9-22	16 17 33	21	82	13	14	2	8	250:00

Dayton • 85 • 3-1

##	Player	Total FG/FGA	3-Ptr FG/FGA	FT-FTA	Rebounds Off Def Tot	PF	TP	A	TO	Blk	Stl	Min
40	Chase Johnson	F 6-8	1-1	2-2	1 6 7	1	15	3	2	0	0	47:55
32	Jordy Tshimanga	C 2-3	0-1	2-5	1 5 6	3	6	0	1	1	2	27:19
0	Rodney Chatman	G 6-9	0-2	3-4	0 2 2	5	15	4	4	0	2	37:42
2	Ibi Watson	G 5-12	3-8	8-9	0 4 4	1	21	5	2	2	0	48:22
10	Jalen Crutcher	G 8-18	3-8	4-6	0 2 2	1	23	4	6	0	0	50:00
14	Moulaye Sissoko	1-3	0-0	0-0	1 2 3	1	2	0	2	0	0	09:56
23	R.J. Blakney	1-2	1-2	0-0	0 3 3	4	3	2	0	1	1	28:46
Team		29-55	8-22	19-26	5 27 32	16	85	18	17	4	5	250:00

Officials: Ray Nelli, Marques Pettigrow, Steve Anderson
Technical fouls: Mississippi St. -NONE Dayton -NONE
Attendance: 0

Score by periods	1st	2nd	OT	Total
Mississippi St.	33	31	18	82
Dayton	25	39	21	85

Last FG - MSU 07:24:03, Dayton 07:2-0:02.
Largest lead - MSU by 6 1st-4:35, Dayton by 6 2nd-3:11
MSU led for 30:58, Dayton led for 12:34, Game was tied for 00:28

Game 8 • Mississippi State 87, Mississippi Valley State 48
12/21/2020 • Starkville, Mississippi • Humphrey Coliseum

Official Basketball Box Score - Final
Mississippi Valley State vs Mississippi State
12/21/20 Humphrey Coliseum, Starkville, MS

Mississippi Valley State • 48 • 0-8

##	Player	Total FG/FGA	3-Ptr FG/FGA	FT-FTA	Rebounds Off Def Tot	PF	TP	A	TO	Blk	Stl	Min
13	Ronald Williams	F 0-2	0-0	0-0	2 1 3	5	0	1	1	1	0	20:35
0	Treyhan Smith	F 1-9	0-0	0-0	0 1 1	3	2	3	3	0	1	33:16
3	Caleb Hunter	G 4-12	2-7	0-0	1 1 2	2	10	3	3	0	1	33:36
10	Devin Gordon	G 5-13	3-11	3-3	1 5 6	2	16	2	1	0	0	34:14
11	Terry Collins	G 6-13	5-11	0-0	0 2 2	3	17	2	3			

2020-21 BOX SCORES

Game 9 - Mississippi State 83, Georgia 73 12/30/2020 - Athens, Georgia - Stegeman Coliseum

Official Basketball Box Score - Final
Mississippi St. vs Georgia
12/30/20 Stegeman Coliseum, Athens

Game Time: 6:01 PM
Game Duration: 1:55

Mississippi St. - 83 • 6-3 (1-0)

##	Player	F	Total FG/FGA	3-Ptr FG/FGA	FT-FTA	Rebounds			PF	TP	A	TO	Blk	Stl	Min
						Off	Def	Tot							
0	Jalen Johnson	F	3-11	3-9	3-4	1	4	5	1	12	0	0	0	0	31:25
24	Abdul Ado	F	1-3	0-0	3-5	4	4	8	4	5	2	2	3	2	32:05
35	Tolu Smith	F	3-7	0-0	1-1	1	5	6	3	7	3	3	1	2	36:06
1	Iverson Molinar	G	8-14	4-6	4-4	0	3	3	3	24	3	3	0	0	26:23
3	D.J. Stewart Jr.	G	8-20	2-7	0-1	2	5	7	1	18	2	1	0	0	34:30
5	Deivon Smith	G	4-8	3-4	2-3	0	3	3	1	13	3	2	1	2	20:12
2	Javian Davis	G	1-1	0-0	0-0	2	2	4	3	2	1	1	0	0	09:03
4	Cameron Matthews	G	1-2	0-1	0-0	1	1	2	1	2	1	0	0	2	07:32
32	Quinten Post	G	0-0	0-0	0-0	0	0	0	0	0	0	0	0	0	02:44
Team						2	2	4							
Totals			29-66	12-27	13-18	13	29	42	17	83	15	12	7	8	200:00
FG % 1st: 14-38 36.8%		2nd: 15-28 53.6%		Game: 29-66 43.9%		OT: 0-0 0.0%		Game: 0-0 0.0%		3PT % 1st: 8-17 47.1%		2nd: 4-10 40.0%		Game: 12-27 44.4%	
3PT % 1st: 5-8 62.5%		2nd: 8-10 80.0%		Game: 13-18 72.2%		OT: 0-0 0.0%		Game: 0-0 0.0%		FT % 1st: 3-4 75.0%		2nd: 3-4 75.0%		Game: 6-10 60.0%	

Georgia - 73 • 7-1 (0-1)

##	Player	F	Total FG/FGA	3-Ptr FG/FGA	FT-FTA	Rebounds			PF	TP	A	TO	Blk	Stl	Min
						Off	Def	Tot							
24	P.J. Horne	F	7-13	2-2	1	0	1	3	21	0	1	0	0	0	28:27
5	Justin Kier	G	2-8	0-2	0-0	1	2	3	1	4	5	3	0	1	26:37
14	Tye Fagan	G	4-6	2-3	0-2	0	4	4	0	10	1	0	0	0	22:59
2	Sahvir Wheeler	G	2-10	0-3	2-2	1	3	4	3	6	8	5	0	0	39:05
10	Toumani Camara	G	4-13	1-4	2-4	4	7	11	4	11	0	2	1	2	29:29
4	Andrew Garcia	G	3-7	0-1	2-2	4	5	9	2	8	2	4	0	1	22:33
3	Christian Brown	G	3-5	1-2	3-4	0	3	3	0	10	0	0	0	0	15:01
25	Tyron McMillan	G	1-3	0-0	1-2	0	2	2	2	3	0	0	0	0	07:43
13	Jonathan Ned	G	0-0	0-0	0-0	0	1	1	1	0	0	0	0	0	04:19
11	Jaxon Etter	G	0-0	0-0	0-0	0	0	0	1	0	0	0	0	0	03:47
Team						2	1	3							
Totals			26-65	9-25	12-18	13	28	41	17	73	16	15	2	4	200:00
FG % 1st: 9-38 23.7%		2nd: 17-27 63.0%		Game: 26-65 40.0%		OT: 0-0 0.0%		Game: 0-0 0.0%		3PT % 1st: 3-15 20.0%		2nd: 6-10 60.0%		Game: 12-18 66.7%	
3PT % 1st: 3-15 20.0%		2nd: 6-10 60.0%		Game: 12-18 66.7%		OT: 0-0 0.0%		Game: 0-0 0.0%		FT % 1st: 6-11 54.5%		2nd: 6-7 85.7%		Game: 12-18 66.7%	

Officials: Mike Nance, Steven Anderson, Jason Baker
Technical fouls: Mississippi St. - NONE Georgia - NONE
Attendance: 1638

Score by periods	1st	2nd	Total
Mississippi St.	41	42	83
Georgia	27	46	73

Last FG - MSU 2nd-1:03, UGA 2nd - 1:08
Largest lead - MSU by 20 1st - 3:10, UGA by 0 1st - 20:00
MSU led for 38:55, UGA led for 0:00. Game was tied for 01:05

	In	Off	2nd	Fast	
Points	Paint	T/O	Chance	Break	Bench
MSU	26	22	13	13	17
UGA	30	9	5	9	21

Score tied - 0 times.
Lead changed - 0 times.

Game 11 - Mississippi State 78, No. 13 Missouri 63 01/05/2021 - Starkville, Mississippi - Humphrey Coliseum

Official Basketball Box Score - Final
Missouri vs Mississippi State
01/05/21 Humphrey Coliseum, Starkville, MS

Game Time: 8:05 PM
Game Duration: 1:57

Missouri - 63 • 7-2 (1-2)

##	Player	F	Total FG/FGA	3-Ptr FG/FGA	FT-FTA	Rebounds			PF	TP	A	TO	Blk	Stl	Min
						Off	Def	Tot							
23	Jeremiah Tilmon	F	8-10	0-0	0-0	3	3	6	4	16	0	1	0	1	28:31
24	Kobe Brown	F	2-6	1-3	0-0	1	1	2	2	5	0	0	0	0	16:47
1	Xavier Pinson	G	4-13	1-3	4-4	0	3	3	3	13	8	2	0	0	28:28
12	Dru Smith	G	5-9	1-2	0-0	0	2	2	3	11	3	2	0	1	37:13
13	Mark Smith	G	2-7	1-5	2-2	0	0	0	2	7	2	0	0	1	32:09
5	Mitchell Smith	G	2-7	0-4	0-0	0	3	3	2	4	0	1	2	21:33	
2	Drew Buggs	G	0-1	0-0	0-0	0	0	0	0	0	2	0	0	1	10:11
4	Javon Pickett	G	3-5	1-1	0-0	0	1	1	2	7	0	1	1	0	15:33
42	Parker Braun	G	0-0	0-0	0-0	0	0	0	0	0	0	0	0	0	09:35
Team						1	3	4							
Totals			26-58	5-18	6-6	5	17	22	19	63	15	8	3	6	200:00
FG % 1st: 15-30 50.0%		2nd: 11-28 39.3%		Game: 26-58 44.8%		OT: 0-0 0.0%		Game: 0-0 0.0%		3PT % 1st: 3-9 33.3%		2nd: 2-8 22.2%		Game: 5-18 27.8%	
3PT % 1st: 6-6 100.0%		2nd: 0-0 0.0%		Game: 6-6 100.0%		OT: 0-0 0.0%		Game: 0-0 0.0%		FT % 1st: 2-2 100.0%		2nd: 4-4 100.0%		Game: 6-6 100.0%	

Mississippi State - 78 • 7-4 (2-1)

##	Player	F	Total FG/FGA	3-Ptr FG/FGA	FT-FTA	Rebounds			PF	TP	A	TO	Blk	Stl	Min
						Off	Def	Tot							
24	Abdul Ado	F	1-4	0-0	4-4	2	5	7	1	6	1	0	3	0	33:09
35	Tolu Smith	F	5-7	0-0	5-6	4	5	9	2	15	1	1	1	1	32:22
0	Jalen Johnson	G	1-2	1-2	0-0	1	1	2	0	3	0	0	0	0	21:54
1	Iverson Molinar	G	7-16	1-1	5-5	0	3	3	1	20	2	2	0	0	33:43
3	D.J. Stewart Jr.	G	10-14	0-1	4-4	0	3	3	0	24	4	4	0	3	36:55
5	Deivon Smith	G	2-7	1-1	1-2	0	4	4	2	6	3	0	0	2	24:07
32	Quinten Post	G	0-2	0-1	0-0	0	1	1	3	0	0	2	0	0	05:43
4	Cameron Matthews	G	2-2	0-0	0-0	1	2	3	1	4	0	0	1	0	12:07
Team						2	3	5							
Totals			28-54	3-6	19-21	10	27	37	10	78	11	11	5	6	200:00
FG % 1st: 9-26 34.6%		2nd: 19-28 67.9%		Game: 28-54 51.9%		OT: 0-0 0.0%		Game: 0-0 0.0%		3PT % 1st: 2-4 50.0%		2nd: 1-2 50.0%		Game: 3-6 50.0%	
3PT % 1st: 2-4 50.0%		2nd: 1-2 50.0%		Game: 3-6 50.0%		OT: 0-0 0.0%		Game: 0-0 0.0%		FT % 1st: 19-21 90.5%		2nd: 12-13 92.3%		Game: 19-21 90.5%	

Officials: Joe Lindsay, Chuck Jones, Lee Cassell
Technical fouls: Missouri - NONE Mississippi State - NONE
Attendance: 1000

Score by periods	1st	2nd	Total
Missouri	39	24	63
Mississippi State	27	51	78

Last FG - MSU 2nd-1:11, MSU 2nd - 0:47
Largest lead - MSU by 14 1st - 5:49, MSU by 15 2nd - 3:14
MSU led for 22:20, MSU led for 5:42. Game was tied for 01:58

	In	Off	2nd	Fast	
Points	Paint	T/O	Chance	Break	Bench
MSU	38	15	4	14	11
MSZ	36	19	17	9	10

Score tied - 5 times.
Lead changed - 6 times.

Game 10 - Kentucky 78, Mississippi State 73 • 20T 01/02/2021 - Starkville, Mississippi - Humphrey Coliseum

Official Basketball Box Score - Final
Kentucky vs Mississippi State
01/02/21 Humphrey Coliseum, Starkville, MS

Game Time: 5:05 PM
Game Duration: 2:19

Kentucky - 78 • 2-6 (1-0)

##	Player	F	Total FG/FGA	3-Ptr FG/FGA	FT-FTA	Rebounds			PF	TP	A	TO	Blk	Stl	Min
						Off	Def	Tot							
23	Isaiah Jackson	F	1-4	0-0	0-1	1	1	2	2	2	1	1	4	3	19:14
30	Oliver Arr	F	6-16	2-2	0-0	6	6	12	2	14	1	3	2	1	37:03
2	Devin Askew	G	5-10	1-3	0-0	2	2	4	2	11	7	3	0	2	43:06
3	Brandon Boston Jr.	G	4-13	0-1	3-5	0	2	2	11	1	1	1	2	30:12	
10	Davion Mintz	G	3-10	1-4	0-2	0	4	4	1	7	4	5	1	1	41:46
55	Lance Ware	G	2-4	0-0	0-0	5	8	13	2	4	4	3	1	1	35:16
0	Jacob Toppin	G	3-7	0-0	0-0	2	2	4	1	6	0	0	0	0	11:05
11	Dontaie Allen	G	8-13	7-11	0-0	0	4	4	3	23	0	0	1	0	32:18
Team						3	0	3							
Totals			32-77	11-21	3-8	19	29	48	17	78	18	18	10	10	250:00
FG % 1st: 12-30 40.0%		2nd: 13-36 36.1%		OT: 7-11 63.6%		Game: 32-77 41.6%		OT: 0-0 0.0%		3PT % 1st: 4-8 50.0%		2nd: 4-10 40.0%		Game: 11-21 52.4%	
3PT % 1st: 2-6 33.3%		2nd: 1-2 50.0%		OT: 0-0 0.0%</											

2020-21 BOX SCORES

Game 13 - Texas A&M 56, Mississippi State 55 01/13/2021 - Starkville, Mississippi - Humphrey Coliseum

Official Basketball Box Score - Final
Texas A&M vs Mississippi State
01/13/21 Humphrey Coliseum Starkville, MS

Game Time: 8:05 PM
Game Duration: 1:54

Texas A&M - 56 • 74 (2-3)		Total	3-Ptr	FT-FTA	Rebounds	PF	TP	A	TO	Blk	Stl	Min	
##	Player	FG/FGA	FG/FGA	FT-FTA	Off	Def	Tot						
5	Emanuel Miller	F 3-8	0-0	4-5	4	4	8	2	10	0	5	0	30:20
15	Jonathan Aka	F 2-6	0-0	1-2	0	4	4	3	5	0	2	0	26:27
2	Hayden Hefner	G 0-1	0-0	0-0	0	0	0	0	0	0	0	0	10:02
11	Hassan Diarra	G 3-7	0-2	0-0	2	1	3	3	6	5	0	1	23:41
20	Andre Gordon	G 5-8	1-2	0-0	0	2	2	1	11	0	1	0	27:02
0	Jay Jay Chandler	5-13	2-4	0-0	0	3	3	1	12	0	1	0	24:17
21	Zach Walker	0-0	0-0	0-0	0	0	0	0	0	0	0	0	00:48
1	Savion Flag	1-6	0-1	0-0	2	1	3	1	2	3	1	0	26:05
31	Luke McChiee	1-1	0-0	0-0	1	1	2	0	2	0	0	0	06:46
4	Jaxson Robinson	0-0	0-0	0-0	0	0	0	0	0	0	0	0	03:29
45	Kevin Marfo	1-2	0-0	0-0	0	0	0	0	2	0	0	0	08:39
3	Quenton Jackson	2-2	0-0	2-2	0	0	0	0	6	0	2	0	11:55
24	LaDamien Bradford	0-0	0-0	0-0	1	0	1	0	0	0	0	0	02:29
Totals		23-53	3-10	7-9	10	17	27	11	56	8	11	3	200:00
FG %	1st: 9.2%	37.5%	2nd: 14.29%	48.3%	Game: 23-53	43.4%							DeadBall Rebounds 1.0
3PT %	1st: 0%	0%	2nd: 0%	0%	Game: 3-10	30.0%							
FT %	1st: 4.6%	66.7%	2nd: 3.3%	100.0%	Game: 7-9	77.8%							

Mississippi State - 55 • 8-5 (3-2)

##	Player	Total	3-Ptr	FT-FTA	Rebounds	PF	TP	A	TO	Blk	Stl	Min	
##	Player	FG/FGA	FG/FGA	FT-FTA	Off	Def	Tot						
24	Abdul Ado	F 2-3	0-0	0-0	1	4	5	2	4	0	2	1	30:28
35	Tolu Smith	F 4-7	0-0	0-0	3	3	6	1	8	1	1	1	07:35
0	Jalen Johnson	G 2-6	1-3	1-2	1	1	2	2	6	1	1	0	19:30
1	Iverson Molinar	G 6-11	1-1	3-4	0	2	2	2	16	4	3	0	37:35
3	D.J. Stewart Jr.	G 3-14	1-6	2-2	2	2	4	3	9	4	5	2	36:30
4	Cameron Matthews	2-5	1-2	0-2	2	1	3	1	5	1	0	1	13:49
5	Deivon Smith	1-2	0-0	0-0	0	2	2	1	2	0	1	0	15:01
32	Quinten Post	2-3	1-2	0-0	1	2	3	1	5	0	0	1	09:32
Totals		22-51	5-14	6-10	13	19	32	13	55	11	5	6	200:00
FG %	1st: 14.28%	50.0%	2nd: 8.23%	34.8%	Game: 22-51	43.1%							DeadBall Rebounds 3.2
3PT %	1st: 4.9%	44.4%	2nd: 1.5%	20.0%	Game: 5-14	35.7%							
FT %	1st: 1.4%	25.0%	2nd: 5.6%	63.3%	Game: 6-10	60.0%							

Officials: Pat Adams, Owen Shortt, Byron Jarrett
Technical fouls: Texas A&M - NONE Mississippi State - NONE
Attendance: 1000

Score by periods	1st	2nd	Total
Texas A&M	29	33	56
Mississippi State	33	22	55

	In	Off	2nd	Fast	
Points	Paint	T/O	Chance	Break	Bench
TAM	36	19	9	8	24
MSU	26	12	16	7	12

Score tied - 6 times.
Lead changed - 4 times.

Game 14 - Mississippi State 72, Florida 69 01/16/2021 - Starkville, Mississippi - Humphrey Coliseum

Official Basketball Box Score - Final
Florida vs Mississippi State
01/16/21 Humphrey Coliseum Starkville, MS

Game Time: 3:05 PM
Game Duration: 2:08

Florida - 69 • 64 (3-3)		Total	3-Ptr	FT-FTA	Rebounds	PF	TP	A	TO	Blk	Stl	Min	
##	Player	FG/FGA	FG/FGA	FT-FTA	Off	Def	Tot						
4	Anthony Duruji	F 2-4	0-2	0-0	0	3	3	4	4	0	1	0	16:52
12	Colin Castleton	F 7-13	0-0	2-3	2	5	7	3	16	2	3	6	33:09
1	Tre Mann	G 6-17	1-5	1-2	0	2	2	4	14	6	4	0	36:51
10	Noah Locke	G 3-10	2-6	0-0	1	1	2	1	8	1	0	2	38:49
22	Tyree Appleby	G 4-7	1-3	11-11	0	2	2	2	20	2	0	0	36:38
15	Osayo Osifo	0-2	0-0	0-0	0	1	1	0	0	0	0	0	03:53
5	Omar Payne	2-3	0-0	0-0	2	1	3	3	4	0	1	1	07:57
0	Ques Glover	0-1	0-0	0-0	0	0	0	0	0	0	0	0	07:59
2	Samsoun Ruzhentsev	1-4	1-3	0-0	1	1	2	0	3	0	0	0	16:12
33	Jason Jiloboh	0-0	0-0	0-0	0	0	0	0	0	0	0	0	01:40
Totals		25-61	5-19	14-16	6	20	26	17	69	11	11	7	200:00
FG %	1st: 11.29%	37.9%	2nd: 14.32%	43.8%	Game: 25-61	41.0%							DeadBall Rebounds 0.2
3PT %	1st: 3-10	30.0%	2nd: 2-9	22.2%	Game: 5-19	26.3%							
FT %	1st: 4.5	80.0%	2nd: 10-11	90.9%	Game: 14-16	87.5%							

Mississippi State - 72 • 9-5 (4-2)

##	Player	Total	3-Ptr	FT-FTA	Rebounds	PF	TP	A	TO	Blk	Stl	Min	
##	Player	FG/FGA	FG/FGA	FT-FTA	Off	Def	Tot						
24	Abdul Ado	F 5-5	0-0	1-2	3	6	9	3	11	1	0	3	34:05
35	Tolu Smith	F 11-13	0-0	5-10	7	7	14	1	27	0	1	3	34:46
0	Jalen Johnson	G 1-4	0-2	1-2	0	0	0	0	3	2	1	2	19:19
1	Iverson Molinar	G 5-13	1-1	2-2	0	6	6	2	13	3	5	0	34:51
3	D.J. Stewart Jr.	G 4-15	0-3	3-4	0	4	4	2	11	3	4	0	31:39
5	Deivon Smith	2-6	0-1	1-2	1	5	6	4	5	4	2	0	26:03
4	Cameron Matthews	1-4	0-1	0-2	2	2	4	0	2	1	0	0	15:18
32	Quinten Post	0-0	0-0	0-0	0	0	0	0	0	0	0	0	03:59
Totals		29-60	1-8	13-24	15	32	47	15	72	14	15	6	200:00
FG %	1st: 15.32%	46.9%	2nd: 14.28%	50.0%	Game: 29-60	48.3%							DeadBall Rebounds 5.0
3PT %	1st: 0.4	0.0%	2nd: 1.4	25.0%	Game: 1-8	12.5%							
FT %	1st: 2.6	40.0%	2nd: 11-19	57.9%	Game: 13-24	54.2%							

Officials: Tony Greene, Jason Baker, Patrick Evans
Technical fouls: Florida - NONE Mississippi State - NONE
Attendance: 1000

Score by periods	1st	2nd	Total
Florida	29	40	69
Mississippi State	32	40	72

	In	Off	2nd	Fast	
Points	Paint	T/O	Chance	Break	Bench
UF	30	11	4	11	7
MSU	52	10	18	11	7

Score tied - 5 times.
Lead changed - 5 times.

Game 15 - Ole Miss 64, Mississippi State 46 01/19/2021 - Starkville, Mississippi - Humphrey Coliseum

Official Basketball Box Score - Final
Ole Miss vs Mississippi State
01/19/21 Humphrey Coliseum Starkville, MS

Game Time: 8:05 PM
Game Duration: 1:47

Ole Miss - 64 • 7-6 (2-4)		Total	3-Ptr	FT-FTA	Rebounds	PF	TP	A	TO	Blk	Stl	Min	
##	Player	FG/FGA	FG/FGA	FT-FTA	Off	Def	Tot						
0	Romello White	F 1-1	0-0	0-0	0	3	3	4	2	0	1	0	17:52
5	KJ Buffen	F 4-10	1-2	0-0	1	4	5	2	9	5	1	1	32:36
2	Devontae Shuler	G 8-13	3-5	3-4	0	3	3	0	22	1	4	0	33:25
15	Luis Rodriguez	G 3-6	0-2	0-0	2	6	8	2	6	1	0	1	26:08
24	Jarke Joiner	G 4-12	0-3	4-4	0	5	5	0	12	2	0	2	35:54
3	Khadim Jy	1-6	0-2	0-0	3	2	5	3	2	1	0	0	16:19
11	Matthew Murrell	1-2	0-1	0-0	0	0	0	0	2	0	0	0	10:41
14	Dimenco Vaughn	3-4	1-2	0-0	1	2	3	0	7	0	3	0	13:52
21	Robert Allen	1-2	0-0	0-0	1	0	1	1	2	0	0	0	08:27
23	Sammy Hunter	0-1	0-1	0-0	1	0	1	0	0	0	0	0	04:46
Totals		26-57	5-18	7-8	9	28	37	12	64	10	10	5	200:00
FG %	1st: 13.32%	40.0%	2nd: 13.26%	52.0%	Game: 26-57	45.8%							DeadBall Rebounds 0.0
3PT %	1st: 3-11	27.3%	2nd: 2-7	28.6%	Game: 5-18	27.8%							
FT %	1st: 0.0	0.0%	2nd: 7-8	87.5%	Game: 7-8	87.5%							

Mississippi State - 46 • 9-6 (4-3)

##	Player	Total	3-Ptr	FT-FTA	Rebounds	PF	TP	A	TO	Blk	Stl	Min	
##	Player	FG/FGA	FG/FGA	FT-FTA	Off	Def	Tot						
24	Abdul Ado	F 1-5	0-0	2-2	4	5	9	0	4	1	1	3	35:38
35	Tolu Smith	F 4-10	0-0	2-2	1	5	6	4	10	2	2	0	29:48
0	Jalen Johnson	G 1-5	1-3	0-0	0	3	3	0	3	0	1	1	17:15
1	Iverson Molinar	G 3-10	0-2	1-2	0	2	2	1	7	3	2	0	34:20
3	D.J. Stewart Jr.	G 7-16	3-8	1-2	1	2	3	0	18	0	3	0	36:55
2	Javian Davis	1-1	0-0	0-2	1	1	2	0	2	1	0	1	08:38
4	Cameron Matthews	0-0	0-0	0-0	0	0	0	0	2	2	2	0	14:11
5	Deivon Smith	1-5	0-1	0-0	0	1	1	2	3	1	0	0	23:15
Totals		18-52	4-14	6-10	8	23	31	9	46	12	12	5	200:00
FG %	1st: 9.25%	36.0%	2nd: 9.27%	33.3%	Game: 18-52	34.6%							DeadBall Rebounds 2.0
3PT %	1st: 1.7	14.3%	2nd: 3-7	42.9%	Game: 4-14	28.6%							
FT %	1st: 2.4	50.0%	2nd: 4-6	66.7%	Game: 6-10	60.0%							

Officials: Byron Jarrett, Vladimir Vovod-Tadai, Doug Simons
Technical fouls: Ole Miss - NONE Mississippi State - NONE
Attendance: 1000

Score by periods	1st	2nd	Total
Ole Miss	29	35	64
Mississippi State	21	25	46

	In	Off	2nd	Fast	
Points	Paint	T/O	Chance	Break	Bench
UM	30	11	13	9	13
MSU	22	4	4	3	4

Score tied - 0 times.
Lead changed - 3 times.

Game 16 - No. 18 Alabama 81, Mississippi State 73 01/23/2021 - Tuscaloosa, Alabama - Coleman Coliseum

Official Basketball Box Score - Final
Mississippi St. vs Alabama
01/23/21 Coleman Coliseum Tuscaloosa

Game Time: 5:00 PM
Game Duration: 1:53

Mississippi St. - 73 • 9-7 (4-4)		Total	3-Ptr	FT-FTA	Re
----------------------------------	--	-------	-------	--------	----

2020-21 BOX SCORES

Game 17 - No. 18 Tennessee 56, Mississippi State 53
01/26/2021 - Knoxville, Tennessee - Thompson-Boling Arena

Official Basketball Box Score - Final
Mississippi State vs Tennessee
01/26/21 Thompson-Boling Arena, Knoxville, Tenn.

Game Time: 7:01 PM
Game Duration: 2:10

Mississippi State - 53 • 9-8 (4-5)		Total	3-Ptr	FT-FTA	Rebounds	PF	TP	A	TO	Blk	Stl	Min	
##	Player	FG/FGA	FG/FGA	FT/FTA	Off Def Tot								
4	Cameron Matthews	F 1-3	0-1	2-5	0 2 2	2	4	0	2	1	1	31:02	
24	Abdul ADO	F 2-5	0-0	2-5	7 5 12	1	6	0	4	1	1	32:17	
35	Tolu Smith	F 0-3	0-0	5-6	2 4 6	5	5	0	5	0	1	23:54	
1	Iverson Molinar	G 6-12	2-3	2-2	0 3 3	3	16	1	2	0	1	24:06	
3	D.J. Stewart Jr.	G 4-13	2-3	3-3	0 0 0	3	11	1	1	1	0	36:06	
5	Deivon Smith	G 2-9	0-3	2-2	1 3 4	3	6	5	2	0	1	22:46	
2	Javian Davis	G 0-1	0-0	0-0	0 1 1	2	0	0	1	0	0	04:50	
0	Jalen Johnson	G 0-2	0-0	0-0	0 1 1	0	0	0	0	0	1	08:23	
32	Quinten Post	G 2-4	1-2	0-0	3 7 10	1	5	0	1	2	2	16:24	
Team					2 1 3								
Totals		17-52	3-13	16-23	15 27 42	20	53	7	18	4	9	200:00	
FG % 1st: 9-27 33.3% 2nd: 8-25 32.0% 3rd: 3-13 23.1% 4th: 0-0 0.0%		Game: 17-52 32.7%		Rebounds: 15-27-42		PF: 20		TP: 53		Blk: 7		Stl: 9	
3PT % 1st: 1-8 12.5% 2nd: 2-6 33.3% 3rd: 0-0 0.0% 4th: 0-0 0.0%		Game: 3-13 23.1%		Off: 2		Def: 1		Tot: 3		A: 7		TO: 18	
FT % 1st: 4-6 66.7% 2nd: 12-17 70.6%		Game: 16-23 69.6%		DeadBall Rebounds: 5, 1									

Tennessee - 56 • 11-3 (5-3)

##	Player	FG/FGA	3-Ptr	FT-FTA	Rebounds	PF	TP	A	TO	Blk	Stl	Min	
10	John Fulkerson	F 1-3	0-1	2-3	2 2 4	2	4	2	1	1	0	29:09	
35	Ves Pons	F 6-9	0-2	1-1	1 1 2	5	13	0	0	1	0	21:39	
5	Josiah-Jordan James	G 2-7	1-6	0-0	1 2 3	2	5	1	0	0	1	27:59	
25	Santiago Vescovi	G 2-8	2-7	2-2	1 6 7	2	8	2	3	0	4	31:35	
45	Keon Johnson	G 3-6	0-0	2-4	0 1 1	0	8	2	2	2	3	24:29	
13	Oliver Nkamhoua	G 2-4	0-0	1-2	3 1 4	2	5	1	0	0	0	12:19	
11	Jaden Springer	G 3-7	0-0	3-4	2 2 4	3	9	5	4	1	0	25:10	
12	Victor Bailey Jr.	G 0-5	0-3	2-2	0 0 0	0	2	2	1	0	0	14:57	
55	E.J. Anosike	G 1-5	0-0	0-0	0 3 3	2	2	0	0	0	0	12:43	
Team					0 2 2								
Totals		20-54	3-19	13-18	10 20 30	18	56	15	11	6	8	200:00	
FG % 1st: 8-26 30.8% 2nd: 12-28 42.9% 3rd: 1-1 10.0% 4th: 2-8 25.0%		Game: 20-54 37.0%		Rebounds: 10-20-30		PF: 18		TP: 15		Blk: 6		Stl: 8	
3PT % 1st: 1-11 9.1% 2nd: 2-8 25.0% 3rd: 0-0 0.0% 4th: 0-0 0.0%		Game: 3-19 15.8%		Off: 2		Def: 2		Tot: 4		A: 11		TO: 15	
FT % 1st: 9-12 75.0% 2nd: 4-6 66.7%		Game: 13-18 72.2%		DeadBall Rebounds: 1, 2									

Officials: Chuck Jones, Michael Stephens, Bart Lemox
Technical fouls: Mississippi State - NONE Tennessee - NONE
Attendance: 4191

Score by periods	1st	2nd	Total
Mississippi State	23	30	53
Tennessee	26	30	56

In Off 2nd Fast
Points Paint T/O Chance Break Bench
MSU 18 15 10 5 11
TENN 32 23 9 4 18

Last FG - MSU 2nd-0:2 TENN 2nd-0:12
Largest lead - MSU by 5 2nd - 13:31, TENN by 11 1st - 13:04
MSU led for 10:06, TENN led for 23:55, Game was tied for 05:55

Score tied - 6 times.
Lead changed - 2 times.

Game 19 - Arkansas 61, Mississippi State 45
02/02/2021 - Fayetteville, Arkansas - Bud Walton Arena

Official Basketball Box Score - Final
Mississippi State vs Arkansas
02/02/21 Bud Walton Arena, Fayetteville, Ark.

Game Time: 8:00 PM
Game Duration: 1:57

Mississippi State - 45 • 10-9 (4-6)		Total	3-Ptr	FT-FTA	Rebounds	PF	TP	A	TO	Blk	Stl	Min	
##	Player	FG/FGA	FG/FGA	FT/FTA	Off Def Tot								
24	Abdul ADO	F 1-4	0-0	0-0	0 1 1	0	2	0	0	2	0	22:53	
35	Tolu Smith	F 3-8	0-0	4-8	2 3 5	1	10	1	5	0	1	34:17	
1	Iverson Molinar	G 1-4	0-1	4-4	0 3 3	3	6	3	4	0	0	31:41	
3	D.J. Stewart Jr.	G 4-10	0-2	0-0	0 3 3	3	8	3	8	4	0	36:30	
5	Deivon Smith	G 0-3	0-1	0-1	0 4 4	5	0	1	3	1	1	17:35	
4	Cameron Matthews	G 0-2	0-1	0-0	1 1 2	0	2	0	0	2	0	13:30	
32	Quinten Post	G 2-6	2-6	0-0	1 1 2	0	6	1	2	0	2	14:52	
0	Jalen Johnson	G 2-5	1-3	1-2	0 1 1	1	2	0	6	1	0	14:14	
2	Javian Davis	G 0-0	0-0	0-0	1 2 3	1	0	1	2	0	0	04:51	
20	Derek Fountain	G 2-7	2-5	1-3	1 3 4	1	7	0	2	1	0	09:37	
Team					2 4 6								
Totals		15-49	5-19	10-18	8 26 34	18	45	10	26	4	9	200:00	
FG % 1st: 6-22 27.3% 2nd: 9-27 33.3% 3rd: 3-12 25.0% 4th: 5-9 55.6%		Game: 15-49 30.6%		Rebounds: 8-26-34		PF: 18		TP: 10		Blk: 4		Stl: 9	
3PT % 1st: 2-7 28.6% 2nd: 3-12 25.0% 3rd: 0-0 0.0% 4th: 0-0 0.0%		Game: 5-19 26.3%		Off: 2		Def: 4		Tot: 6		A: 18		TO: 26	
FT % 1st: 8-12 66.7% 2nd: 2-6 33.3%		Game: 10-18 55.6%		DeadBall Rebounds: 4, 1									

Arkansas - 61 • 14-5 (6-4)

##	Player	FG/FGA	3-Ptr	FT-FTA	Rebounds	PF	TP	A	TO	Blk	Stl	Min	
0	Justin Smith	F 5-8	0-1	0-0	3 7 10	1	10	1	1	1	0	36:22	
23	Connor Vanover	F 6-11	1-4	0-0	3 5 8	4	13	2	3	3	2	28:49	
4	Davonte Davis	G 4-12	0-0	2-2	2 6 8	2	10	2	3	0	0	35:46	
5	Moses Moody	G 4-12	1-4	4-4	3 4 7	4	13	1	3	0	2	37:35	
11	Jalen Tate	G 2-9	0-2	2-2	1 2 3	2	6	5	2	1	3	28:08	
3	Desi Sills	G 0-3	0-1	0-0	0 1 1	0	0	0	0	2	0	04:06	
1	JD Notae	G 2-6	0-2	5-6	0 3 3	0	9	2	3	0	1	17:29	
2	Vance Jackson	G 0-1	0-1	0-0	0 0 0	0	0	0	0	1	0	01:57	
10	Jaylin Williams	G 0-2	0-0	0-0	0 0 0	0	2	0	0	0	2	09:21	
24	Ethan Henderson	G 0-0	0-0	0-0	0 0 0	0	0	0	0	0	0	00:27	
Team					3 2 5								
Totals		23-64	2-17	13-14	15 30 45	16	61	13	17	6	10	200:00	
FG % 1st: 10-31 32.3% 2nd: 13-33 39.4% 3rd: 1-7 14.3% 4th: 9-15 60.0%		Game: 23-64 35.9%		Rebounds: 15-30-45		PF: 16		TP: 13		Blk: 6		Stl: 10	
3PT % 1st: 1-10 10.0% 2nd: 1-7 14.3% 3rd: 0-0 0.0% 4th: 0-0 0.0%		Game: 2-17 11.8%		Off: 3		Def: 12		Tot: 15		A: 13		TO: 17	
FT % 1st: 7-8 87.5% 2nd: 6-6 100.0%		Game: 13-14 92.9%		DeadBall Rebounds: 0, 0									

Officials: Pat Adams, Todd Austin, Doug Simmons
Technical fouls: Mississippi State - NONE Arkansas - Coach
Attendance: 4400

Score by periods	1st	2nd	Total
Mississippi State	22	23	45
Arkansas	28	33	61

In Off 2nd Fast
Points Paint T/O Chance Break Bench
MSU 12 4 8 4 19
ARK 34 25 14 16 9

Last FG - MSU 2nd-0:48, ARK 2nd - 1:06
Largest lead - MSU by 13 1st - 9:09, ARK by 19 2nd - 1:06
MSU led for 12:46, ARK led for 22:30, Game was tied for 04:44

Score tied - 2 times.
Lead changed - 2 times.

Game 18 - Mississippi State 95, Iowa State 56
01/30/2021 - Starkville, Mississippi - Humphrey Coliseum

Official Basketball Box Score - Final
Iowa State vs Mississippi State
01/30/21 Humphrey Coliseum, Starkville, MS

Game Time: 5:05 PM
Game Duration: 1:57

Iowa State - 56 • 2-9		Total	3-Ptr	FT-FTA	Rebounds	PF	TP	A	TO	Blk	Stl	Min	
##	Player	FG/FGA	FG/FGA	FT/FTA	Off Def Tot								
4	George Condit	F 0-0	0-0	1-2	3 7 10	2	1	0	4	0	0	30:32	
1	Tyler Harris	G 4-9	2-7	1-2	0 1 1	2	11	2	3	0	0	24:36	
21	Jaden Walker	G 1-6	1-3	2-2	2 3 5	5	5	0	4	0	1	29:46	
45	Rasir Bolton	G 4-11	0-3	10-13	1 6 7	2	18	1	4	1	0	30:38	
55	Darlington Dubar	G 2-5	1-3	0-0	0 2 2	5	5	1	2	0	0	18:35	
11	Dudley Blackwell	G 2-7	0-4	1-2	0 0 0	0	5	1	1	0	1	18:49	
5	Jalen Coleman-Lands	G 3-8	0-2	1-2	1 2 3	1	7	0	4	2	2	23:01	
2	Nate Jenkins	G 1-4	0-2	2-2	2 2 4	2	4	2	0	0	1	22:02	
25	Eric Steyer	G 0-0	0-0	0-0	0 0 0	0	1	0	0	0	0	02:01	
Team					1 1 2								
Totals		17-50	4-24	18-25	10 24 34	19	56	8	21	3	5	200:00	
FG % 1st: 10-24 41.7% 2nd: 7-26 26.9% 3rd: 0-0 0.0% 4th: 0-0 0.0%		Game: 17-50 34.0%		Rebounds: 10-24-34		PF: 19		TP: 56		Blk: 8		Stl: 5	
3PT % 1st: 3-11 27.3% 2nd: 1-13 7.7% 3rd: 0-0 0.0% 4th: 0-0 0.0%		Game: 4-24 16.7%		Off: 1		Def: 1		Tot: 2		A: 21		TO: 34	
FT % 1st: 5-7 71.4% 2nd: 13-18 72.2%		Game: 18-25 72.0%		DeadBall Rebounds: 5, 0									

Mississippi State - 95 • 10-3

##	Player	FG/FGA	3-Ptr	FT-FTA	Rebounds	PF	TP	A	TO	Blk	Stl	Min
4	Cameron Matthews	F 0-1	0-1	2-2	0 2 2	2	2	1	0	1	1	12:37
24	Abdul ADO	F 0-1	0-0	0-0	3 4 7	1	0	1	3	0	0	16:12
35	Tolu Smith	F 6-9	0-0	4-4	4 3 7	1	16	2	0	0	2	23:52
1	Iverson Molinar	G 8-13	2-3	2-3	0 3 3	1	20	1	2	0	0	26:07
3	D.J. Stewart Jr.	G 5-16	2-5	5-6	2 1 3	2	17	5	0	0	2	24:35
0	Jalen Johnson	G 2-5	1-3	0-1	0 0 0	3	5	0	1	0	0	16:50
5	Deivon Smith	G 5-8	0-2	0-0	0 3 3	1	10	9	1	0	1	22:56
32	Quinten Post	G 3-5	1-1	0-2	2 4 6	2	7	0	1	1	1	16:04
2	Javian Davis	G 1-3	0-0	0-1	1 5 6	3	2	0				

2020-21 BOX SCORES

Game 21 • LSU 94, Mississippi State 80 02/10/2021 • Starkville, Mississippi • Humphrey Coliseum

Official Basketball Box Score - Final
LSU vs Mississippi State
02/10/21 Humphrey Coliseum, Starkville, Miss.

Game Time: 8:05 PM
Game Duration: 1:57

LSU - 94 • 12-6 (7-4)

##	Player	Total FG-FGA	3-Pr FG-FGA	FT-FTA	Rebounds Off Def Tot	PF	TP	A	TO	Blk	Stl	Min
2	Darius Watford	F 7-14	0-2	0-0	1 0 1	3	14	3	2	0	2	36:19
4	Darius Days	F 6-10	4-6	0-1	4 7 11	4	16	0	0	1	1	28:48
1	Javonte Smart	G 8-10	2-3	4-4	0 4 4	2	22	11	2	0	1	35:57
15	Aundre Hyatt	G 3-5	1-3	0-1	1 2 3	1	7	0	0	0	0	18:20
24	Cameron Thomas	G 9-16	3-7	4-5	1 3 4	0	25	4	0	0	0	38:44
34	Josh Gray	0-0	0-0	0-0	0 0 0	1	0	0	0	0	0	05:51
11	Josh LeBlanc	4-4	0-0	0-0	0 2 2	2	8	0	2	0	1	19:03
25	Eric Gaines	1-3	0-1	0-0	0 0 0	1	2	4	0	0	0	12:58
Team		38-62	10-22	8-11	2 1 3	9	19	28	15	94	27	200:00

FG % 1st: 17.3% 56.7% 2nd: 21.3% 65.0% Game: 38.62 61.3%
3PT % 1st: 5-11 45.5% 2nd: 5-11 45.5% Game: 10-22 45.5%
FT % 1st: 2-3 66.7% 2nd: 6-8 75.0% Game: 8-11 72.7%

DeadBall Rebounds 0.0

Mississippi State - 80 • 11-10 (5-7)

##	Player	Total FG-FGA	3-Pr FG-FGA	FT-FTA	Rebounds Off Def Tot	PF	TP	A	TO	Blk	Stl	Min
24	Abdul Ado	F 0-0	0-0	2-2	3 3 6	3	2	3	2	0	0	24:39
35	Tolu Smith	F 10-11	0-0	4-5	5 6 11	3	24	2	2	1	0	35:57
1	Iverson Molinar	G 5-14	2-6	4-6	0 0 0	0	16	4	3	0	0	32:59
3	D.J. Stewart Jr.	G 2-8	1-5	0-0	0 1 1	2	5	4	1	0	1	37:01
5	Deivon Smith	G 5-8	2-4	0-1	0 1 1	0	12	1	3	0	1	29:24
2	Javian Davis	0-1	0-0	0-0	1 1 1	1	0	1	0	0	0	05:23
20	Derek Fountain	8-12	4-7	0-0	2 5 7	3	20	2	2	1	1	27:23
32	Quinten Post	0-2	0-2	1-2	0 0 0	1	1	1	0	0	0	07:14
Team		30-56	9-24	11-16	10 18 28	13	80	18	15	2	3	200:00

FG % 1st: 16.2% 57.1% 2nd: 14.2% 50.0% Game: 30.56 53.6%
3PT % 1st: 5-13 38.5% 2nd: 4-11 36.4% Game: 9-24 37.5%
FT % 1st: 2-2 100.0% 2nd: 9-14 64.3% Game: 11-16 68.8%

DeadBall Rebounds 2.0

Officials: Joe Lindsay, Byron Jamet, Grandis Poole
Technical fouls: LSU - T.Watford, Coach J.LeBlanc, Mississippi State - NONE
Attendance: 1000

Score by periods	1st	2nd	Total
LSU	41	53	94
Mississippi State	39	41	80

	In	Off	2nd	Fast	
Points	Paint	T/O	Chance	Break	Bench
LSU	48	26	9	24	10
MSU	34	3	13	8	21

Last FG - LSU 2nd-0:35, MSU 2nd - 0:23.
Largest lead - LSU by 17 2nd - 1:00, MSU by 6 1st - 14:50
LSU led for 27:46, MSU led for 9:43, Game was tied for 02:31

Score tied - 2 times.
Lead changed - 5 times.

Game 23 • Mississippi State 66, Ole Miss 56 02/20/2021 • Oxford, Mississippi • The Pavilion at Ole Miss

Official Basketball Box Score - Final
Mississippi St. vs Ole Miss
02/20/21 The Pavilion at Ole Miss, Oxford

Game Time: 5:00 PM
Game Duration: 1:56

Mississippi St. - 66 • 12-11 (6-8)

##	Player	Total FG-FGA	3-Pr FG-FGA	FT-FTA	Rebounds Off Def Tot	PF	TP	A	TO	Blk	Stl	Min
20	Derek Fountain	F 1-2	0-1	0-0	0 3 3	4	2	3	2	0	1	30:41
24	Abdul Ado	F 4-9	0-0	1-1	4 3 7	3	9	0	0	1	0	30:30
35	Tolu Smith	F 4-6	0-0	4-6	2 4 6	1	12	2	2	0	1	29:47
1	Iverson Molinar	G 6-13	2-3	3-3	0 3 3	0	17	0	2	0	2	31:21
3	D.J. Stewart Jr.	G 6-12	0-4	4-4	0 3 3	1	16	6	3	1	2	33:55
2	Javian Davis	2-3	0-0	0-0	0 0 0	3	4	1	4	0	0	10:14
5	Deivon Smith	0-0	0-0	2-3	0 2 2	3	6	2	1	0	2	20:59
4	Cameron Matthews	0-0	0-0	1-2	3 0 3	0	0	0	0	0	0	04:07
32	Quinten Post	0-1	0-1	0-0	0 0 0	0	0	0	0	0	0	06:09
0	Jalen Johnson	0-0	0-0	0-1	2 0 2	0	0	0	0	0	0	02:17
Team		25-49	2-9	14-18	9 23 32	15	66	15	14	2	8	200:00

FG % 1st: 13.2% 48.1% 2nd: 12.2% 54.5% Game: 25-49 51.0%
3PT % 1st: 0-3 0.0% 2nd: 2-6 33.3% Game: 2-9 22.2%
FT % 1st: 5-6 83.3% 2nd: 9-12 75.0% Game: 14-18 77.8%

DeadBall Rebounds 1.0

Ole Miss - 56 • 12-9 (7-7)

##	Player	Total FG-FGA	3-Pr FG-FGA	FT-FTA	Rebounds Off Def Tot	PF	TP	A	TO	Blk	Stl	Min
0	Romello White	F 3-4	0-0	0-0	2 1 3	3	6	1	2	1	0	25:32
21	Robert Allen	F 1-2	0-0	1-2	2 1 3	1	3	0	1	3	0	15:55
2	Devontae Shuler	G 1-15	0-6	2-2	1 2 3	4	2	3	0	1	1	37:40
15	Luis Rodriguez	G 2-4	1-3	2-2	1 1 2	1	4	7	2	2	0	17:47
24	Jarrel Joiner	G 4-11	0-2	0-0	0 4 4	0	8	2	2	0	0	34:02
5	KJ Buffen	4-8	1-2	4-4	4 2 6	4	13	3	3	1	1	30:16
1	Austin Crowley	3-6	1-3	0-0	0 0 0	2	7	0	0	0	0	16:01
11	Matthew Murrell	2-3	1-1	0-1	1 2 3	0	5	0	1	0	1	11:44
23	Sammy Hunter	0-0	0-0	0-0	0 1 1	0	0	0	0	0	0	03:48
3	Khadim Sy	1-2	1-2	0-0	0 1 1	1	3	0	0	0	0	07:15
Team		21-55	5-19	9-11	12 18 30	17	56	10	14	5	4	200:00

FG % 1st: 9.2% 39.1% 2nd: 12.3% 37.5% Game: 21-55 38.2%
3PT % 1st: 3-5 60.0% 2nd: 2-14 14.3% Game: 5-19 26.3%
FT % 1st: 4-4 100.0% 2nd: 5-7 71.4% Game: 9-11 81.8%

DeadBall Rebounds 1.0

Officials: Anthony Jordan, Bart Lenox, Todd Austin
Technical fouls: Mississippi St. - NONE, Ole Miss - NONE
Attendance: 895

Score by periods	1st	2nd	Total
Mississippi St.	31	35	66
Ole Miss	25	31	56

	In	Off	2nd	Fast	
Points	Paint	T/O	Chance	Break	Bench
MSU	36	18	9	9	10
OLE	24	19	11	10	28

Last FG - MSU 2nd-0:35, OLE 2nd - 0:38.
Largest lead - MSU by 15 2nd - 6:39, OLE by 0 1st - 20:00
MSU led for 38:54, OLE led for 0:00, Game was tied for 01:06

Score tied - 0 times.
Lead changed - 0 times.

Game 22 • Vanderbilt 72, Mississippi State 51 02/13/2021 • Starkville, Mississippi • Humphrey Coliseum

Official Basketball Box Score - Final
Vanderbilt vs Mississippi State
02/13/21 Humphrey Coliseum, Starkville, Miss.

Game Time: 12:05 PM
Game Duration: 1:44

Vanderbilt - 72 • 6-10 (2-8)

##	Player	Total FG-FGA	3-Pr FG-FGA	FT-FTA	Rebounds Off Def Tot	PF	TP	A	TO	Blk	Stl	Min
1	Dylan Disu	F 2-7	2-4	2-2	3 7 10	3	8	1	0	0	0	31:40
15	Clevon Brown	F 6-7	0-0	3-3	0 2 2	0	15	0	2	0	5	31:10
2	Scotty Pippen Jr.	G 7-15	4-8	0-0	0 3 3	0	18	9	4	0	3	32:37
3	Maxwell Evans	G 6-11	4-8	4-5	1 3 4	0	20	1	3	1	1	31:21
4	Jordan Wright	G 1-2	1-1	0-0	1 4 5	3	3	1	2	0	1	24:45
5	D.J. Harvey	1-4	0-2	0-0	1 3 4	2	2	1	1	0	1	15:15
42	Quentin Millora-Brown	0-1	0-0	0-2	0 2 2	0	0	1	0	0	0	10:07
10	Myles State	1-2	1-2	0-0	1 1 2	0	3	0	1	0	0	07:03
12	Trey Thomas	1-4	1-3	0-0	0 1 1	1	3	0	0	0	0	05:47
13	Issac McBride	0-2	0-2	0-0	0 0 0	0	2	0	0	0	1	07:23
Team		25-55	13-30	9-12	8 28 36	9	72	16	13	1	13	200:00

FG % 1st: 15.2% 51.7% 2nd: 10.2% 38.5% Game: 25-55 45.5%
3PT % 1st: 10-17 58.8% 2nd: 3-13 23.1% Game: 13-30 43.3%
FT % 1st: 5-7 71.4% 2nd: 4-5 80.0% Game: 9-12 75.0%

DeadBall Rebounds 1.0

Mississippi State - 51 • 11-11 (5-8)

##	Player	Total FG-FGA	3-Pr FG-FGA	FT-FTA	Rebounds Off Def Tot	PF	TP	A	TO	Blk	Stl	Min
20	Derek Fountain	F 1-5	0-0	0-0	0 2 2	1	2	0	1	0	1	17:06
24	Abdul Ado	F 2-3	0-0	0-0	0 1 1	2	4	0	1	2	1	20:48
35	Tolu Smith	F 3-5	0-0	1-1	1 5 6	2	7	0	4	1	0	29:13
1	Iverson Molinar	G 9-13	1-3	0-0	0 6 6	1	19	1	4	0	2	36:04
3	D.J. Stewart Jr.	G 3-10	3-8	0-0	0 1 1	2	9	3	0	2	3	33:50
5	Deivon Smith	4-11	1-3	0-1	0 6 6	2	9	6	2	0	1	28:55
32	Quinten Post	0-5	0-3	0-0	1 2 3	1	0	1	1	1	1	14:58
2	Javian Davis	0-0	0-0	1-2	1 1 2	1	1	1	0	0	0	10:16
4	Cameron Matthews	0-0	0-0	0-0	0 0 0	1	0	2	1	1	0	07:27
0	Jalen Johnson	0-0	0-0	0-0	0 0 0	0	0	0	0	0	0	01:23
Team		22-52	5-19	2-4	3 24 27	13	51	14	17	5	8	200:00

FG % 1st: 14.2% 51.9% 2nd: 8-25 32.0% Game: 22-52 42.3%
3PT % 1st: 2-9 22.2% 2nd: 3-10 30.0% Game: 5-19 26.3%
FT % 1st: 0-1 0.0% 2nd: 2-3 66.7% Game: 2-4 50.0%

DeadBall Rebounds 1.0

Officials: Terry Oglesby, Jason Baker, Owen Short
Technical fouls: Vanderbilt - NONE, Mississippi State - NONE
Attendance: 0

Score by periods	1st	2nd	Total
Vanderbilt	45	27	72
Mississippi State	30	21	51

	In	Off	2nd	Fast	
Points	Paint	T/O	Chance	Break	Bench
VU	22	19	2	8	8
MSU	18	18	3	10	10

Last FG - VU 2nd-0:24, MSU 2nd - 0:58.
Largest lead - VU by 21 2nd - 1:55, MSU by 2 1st - 19:33
VU led for 37:56, MSU led for 0:56, Game was tied for 01:08

Score tied - 2 times.
Lead changed - 3 times.

Game 24 • Mississippi State 69, South Carolina 48 02/24/2021 • Starkville, Mississippi • Humphrey Coliseum

Official Basketball Box Score - Final
South Carolina vs Mississippi State
02/24/21 Humphrey Coliseum, Starkville, Miss.

Game Time: 6:00 PM
Game Duration: 1:53

South Carolina - 48 • 5-12 (3-10)

##	Player	Total FG-FGA	3-Pr FG-FGA	FT-FTA	Rebounds Off Def Tot	PF	TP	A	TO	Blk	Stl	Min
10	Justin Minaya	F 1-7	1-5	0-0	1 7 8	2	3	1	2	2	2	35:23
14	Nathan Nelson	F 2-4	1-2	0-0	0 0 0	1	5	0	0	0	0	17:10
15	Wildens Leveque	F 1-4	0-0	1-2	4 2 6	3	3	0	1	2	1	24:26
00	AJ Lawson	G 4-12										

2020-21 BOX SCORES

Game 25 • No. 6 Alabama 64, Mississippi State 59 02/27/2021 • Starkville, Mississippi • Humphrey Coliseum

Official Basketball Box Score - Final
Alabama vs Mississippi State
02/27/21 Humphrey Coliseum Starkville, Miss.

Game Time: 5:01 PM
Game Duration: 2:02

Alabama - 64 • 19-6 (14-2)

##	Player		Total FG/FGA	3-Ptr FG/FGA	FT-FTA	Rebounds Off Def Tot	PF TP	A TO	Blk Stl	Min
2	Jordan Bruner	F	0-3	0-2	0-0	2 0 2	1 0	2 0	1 2	16:34
1	Herbert Jones	G	1-9	0-3	0-0	6 8 14	3 2	2 2	0 2	33:34
5	Jaden Shackelford	G	5-14	1-5	4-5	0 6 6	1 15	0 0	0 0	31:28
14	Keon Ellis	G	0-3	0-2	2-2	2 2 4	0 2	1 2	0 0	20:40
23	John Petty Jr.	G	2-9	1-6	4-4	1 4 5	2 9	2 2	1 1	32:52
3	Alex Resse	G	1-5	1-2	0-0	1 3 4	2 3	0 0	0 1	08:58
11	Joshua Primo	G	1-1	0-0	0-0	1 1 2	2 2	0 0	0 0	08:16
13	Jahvon Quinerly	G	8-16	3-6	0-0	0 1 1	2 19	2 3	0 2	26:45
4	Juwan Gary	G	1-1	0-0	1-2	0 0 0	2 3	0 3	0 2	06:26
33	James Rojas	G	2-4	1-2	4-4	3 3 6	2 9	0 1	1 1	14:27
Team						1 0 1				
Totals			21-65	7-28	15-17	17 28 45	17 64	9 14	3 11	200:00

FG % 1st: 12.30 40.0% 2nd: 9.35 25.7% Game: 21-65 32.3%
3PT % 1st: 5-12 41.7% 2nd: 2-16 12.5% Game: 7-28 25.0%
FT % 1st: 5-6 83.3% 2nd: 10-11 90.9% Game: 15-17 88.2%

DeadBall Rebounds: 0, 0

Mississippi State - 59 • 13-12 (7-9)

##	Player		Total FG/FGA	3-Ptr FG/FGA	FT-FTA	Rebounds Off Def Tot	PF TP	A TO	Blk Stl	Min
24	Abdul Ado	F	4-6	0-0	1-2	2 7 9	0 9	1 1	4 1	29:26
35	Tolu Smith	F	6-9	0-0	0-2	5 8 13	3 12	0 4	0 1	35:09
0	Jalen Johnson	G	3-7	1-4	0-0	1 2 3	1 7	0 1	0 0	19:39
1	Iverson Molnar	G	5-15	0-1	1-2	1 5 6	4 11	0 4	1 0	34:37
3	D.J. Stewart Jr.	G	4-12	0-3	7-9	0 1 1	1 15	4 4	1 1	34:23
5	Deivon Smith	G	1-6	0-1	0-0	0 3 3	2 2	4 0	0 2	19:51
20	Derek Fountain	G	1-3	0-2	1-2	1 1 2	2 3	1 1	0 0	18:36
32	Quinten Post	G	0-1	0-1	0-0	0 1 1	2 0	0 0	0 1	05:33
2	Javian Davis	G	0-0	0-0	0-0	0 0 0	1 0	0 0	0 0	02:37
4	Cameron Matthews	G	0-0	0-0	0-0	0 0 0	1 0	0 0	0 0	00:09
Team						1 1 2				
Totals			24-59	1-12	10-17	11 29 40	17 59	10 16	7 5	200:00

FG % 1st: 9-31 29.0% 2nd: 15-28 53.6% Game: 24-59 40.7%
3PT % 1st: 1-6 16.7% 2nd: 0-6 0.0% Game: 1-12 8.3%
FT % 1st: 2-6 33.3% 2nd: 8-11 72.7% Game: 10-17 58.8%

DeadBall Rebounds: 3, 0

Officials: Mike Nemo, Chuck Jones, Robert Felsor
Technical fouls: Alabama - NONE, Mississippi State - NONE
Attendance: 1000

Score by periods	1st	2nd	Total
Alabama	34	30	64
Mississippi State	21	38	59

	In	Off	2nd	Fast
Points	Paint	T/O	Chance	Break
UA	26	12	10	19
MSU	36	11	17	6

Last FG - UA 2nd Q 12, MSU 2nd - 0:03
Largest lead - UA by 13 1st - 0:33, MSU by 3 1st - 12:44
UA led for 33:17, MSU led for 4:43, Game was tied for 02:00

Score tied - 1 time,
Lead changed - 3 times.

Game 26 • Mississippi State 63, Texas A&M 57 03/03/2021 • College Station, Texas • Reed Arena

Official Basketball Box Score - Final
Mississippi St. vs Texas A&M
03/03/21 Reed Arena, College Station

Game Time: 7:30 PM
Game Duration: 2:13

Mississippi St. - 63 • 14-12 (8-9)

##	Player		Total FG/FGA	3-Ptr FG/FGA	FT-FTA	Rebounds Off Def Tot	PF TP	A TO	Blk Stl	Min
20	Derek Fountain	F	1-4	0-1	0-0	0 5 5	1 2	2 0	1 0	21:23
24	Abdul Ado	F	4-5	0-0	0-3	3 3 6	1 8	1 2	5 0	27:17
35	Tolu Smith	F	4-7	0-0	0-3	2 4 6	1 8	5 3	1 1	36:45
1	Iverson Molnar	G	7-12	2-5	2-4	1 4 5	1 18	3 1	0 1	34:33
3	D.J. Stewart Jr.	G	5-13	4-9	0-0	1 4 5	1 14	1 3	1 1	38:09
0	Jalen Johnson	G	0-0	0-0	0-0	0 0 0	0 0	1 0	0 1	02:55
2	Javian Davis	G	0-0	0-0	0-0	0 0 0	2 0	0 1	0 0	02:55
5	Deivon Smith	G	2-5	2-4	1-2	0 8 8	1 7	6 2	0 0	26:16
32	Quinten Post	G	3-3	0-0	0-0	1 1 2	0 6	0 2	0 0	09:47
Team						0 2 2				
Totals			26-49	8-19	3-12	8 31 39	8 63	18 17	8 3	200:00

FG % 1st: 13-23 56.5% 2nd: 13-26 50.0% Game: 26-49 53.1%
3PT % 1st: 5-9 55.6% 2nd: 5-10 50.0% Game: 8-19 42.1%
FT % 1st: 0-4 0.0% 2nd: 3-8 37.5% Game: 3-12 25.0%

DeadBall Rebounds: 4, 0

Texas A&M - 57 • 8-8 (2-7)

##	Player		Total FG/FGA	3-Ptr FG/FGA	FT-FTA	Rebounds Off Def Tot	PF TP	A TO	Blk Stl	Min
45	Kevin Marfo	F	0-1	0-1	0-0	0 0 0	0 0	0 0	0 0	08:54
0	Jay Jay Chandler	G	3-13	1-9	0-0	2 0 2	1 7	3 1	0 1	27:57
1	Savion Flagg	G	5-11	2-5	0-0	1 1 2	0 12	1 0	0 2	31:22
3	Quenton Jackson	G	5-11	1-2	2-2	2 2 4	2 13	0 1	1 2	30:31
20	Andre Gordon	G	0-11	0-5	0-0	2 3 5	1 0	5 1	0 0	27:06
5	Emanuel Miller	G	9-17	0-0	6-6	4 9 13	0 24	1 1	0 2	34:37
15	Jonathan Aku	G	0-0	0-0	1-2	0 1 1	3 1	0 1	0 0	11:21
11	Hassan Diarra	G	0-3	0-3	0-0	0 2 2	0 3	0 0	0 1	12:34
31	Luke McGhee	G	0-1	0-0	0-0	1 2 3	4 0	0 0	0 0	12:58
24	LaDamien Bradford	G	0-1	0-0	0-0	0 0 0	0 0	0 0	0 1	01:56
2	Hayden Hefner	G	0-0	0-0	0-0	0 0 0	0 0	0 0	0 0	00:44
Team						4 0 4				
Totals			22-69	4-25	9-10	16 20 36	13 57	13 5	1 9	200:00

FG % 1st: 12-35 34.3% 2nd: 10-34 29.4% Game: 22-69 31.9%
3PT % 1st: 3-11 27.3% 2nd: 1-14 7.1% Game: 4-25 16.0%
FT % 1st: 6-4 100.0% 2nd: 3-4 75.0% Game: 9-10 90.0%

DeadBall Rebounds: 1, 0

Officials: Terry Oglesby, Don Daily, Terry Wynn
Technical fouls: Mississippi St. - NONE, Texas A&M - NONE
Attendance: 901

Score by periods	1st	2nd	Total
Mississippi St.	29	34	63
Texas A&M	33	24	57

	In	Off	2nd	Fast
Points	Paint	T/O	Chance	Break
MSU	32	3	10	3
TAMU	24	21	6	16

Last FG - MSU 2nd Q 16, TAMU 2nd - 1:24
Largest lead - MSU by 10 2nd - 7:40, TAMU by 10 1st - 11:31
MSU led for 12:04, TAMU led for 25:29, Game was tied for 02:27

Score tied - 2 times,
Lead changed - 1 time.

Game 27 • Mississippi State at Auburn 03/06/2021 • Auburn, Alabama • Auburn Arena

Game 28 • Mississippi State vs. TBD 03/11/2021 • Nashville, Tennessee • Bridgestone Arena

BEN HOWLAND ERA RECORDS • TEAM • ALL GAMES

POINTS SCORED • ALL GAMES

RANK	PTS	OPPONENT	DATE
1	109	North Florida • UNF	12/30/2017
2	106	Eastern Washington	11/13/2015
3	103	BYU	12/29/2018
4	98	Wofford	12/19/2018
5	96	Kent State	12/30/2019
	96	Alabama State	11/10/2017
7	95	Iowa State	01/30/2021
	95	Austin Peay	11/09/2018
	95	North Georgia	12/09/2017
	95	at LSU	01/07/2017

POINTS ALLOWED LOW • ALL GAMES

RANK	PTS	OPPONENT	DATE
1	44	Ole Miss	03/09/2020
	44	vs. Southern Miss • USM	12/19/2016
3	45	Missouri	01/14/2020
	45	Louisiana-Monroe • ULM	11/14/2019
5	46	Arkansas	02/09/2016
6	48	South Carolina	02/24/2021
	48	Mississippi Valley State	12/21/2020
	48	Little Rock	12/20/2017
	48	Florida A&M	11/18/2017
	48	North Carolina Central	12/31/2015
11	49	Missouri	02/26/2019

MARGIN OF VICTORY • ALL GAMES

RANK	MOV	OPPONENT	DATE
1	+42 • 86-44	vs. Southern Miss • USM	12/19/2016
2	+39 • 95-56	Iowa State	01/30/2021
	+39 • 87-48	Mississippi Valley State	12/21/2020
4	+33 • 95-62	North Georgia	12/09/2017
5	+32 • 91-59	Georgia	01/18/2020
	+32 • 78-46	Arkansas	02/09/2016
7	+31 • 92-61	UT Martin	12/16/2017
	+31 • 79-48	Florida A&M	11/18/2017
9	+28 • 96-68	Kent State	12/30/2019
	+28 • 79-51	Long Beach State	11/16/2018
	+28 • 95-67	Austin Peay	11/09/2018
	+28 • 109-81	North Florida • UNF	12/30/2017
	+28 • 96-68	Alabama State	11/10/2017

POINTS SCORED LOW • ALL GAMES

RANK	PTS	OPPONENT	DATE
1	42	vs. Clemson	11/25/2020
2	45	at Arkansas	02/02/2021
3	46	Ole Miss	01/19/2021
4	48	at Vanderbilt	02/25/2017
5	50	at [25] Cincinnati	12/12/2017

POINTS ALLOWED • ALL GAMES

RANK	PTS	OPPONENT	DATE
1	105	vs. Miami • Florida	11/19/2015
2	98	at Auburn	02/07/2017
3	94	LSU	02/10/2021
4	92	[21] LSU	02/06/2019
5	91	at Tennessee	01/21/2017
6	90	at Alabama	01/08/2020
	90	at Florida State • FSU	12/16/2015

MARGIN OF DEFEAT • ALL GAMES

RANK	MOD	OPPONENT	DATE
1	-29 • 77-48	at Vanderbilt	02/25/2017
2	-27 • 88-61	at Ole Miss	01/31/2017
3	-26 • 105-79	vs. Miami • Florida	11/19/2015
4	-25 • 83-58	at Ole Miss	02/11/2020
	-25 • 86-61	vs. Central Florida • UCF	11/17/2016

POINTS SCORED • 1ST HALF • ALL GAMES

RANK	PTS	OPPONENT	DATE
1	58	Alabama State	11/10/2017
2	53	North Georgia	12/09/2017
3	52	at LSU	01/07/2017
4	50	Austin Peay	11/09/2018
5	49	vs. Northern Colorado	12/23/2015
6	48	BYU	12/29/2018
	48	LSU	03/04/2017
	48	Eastern Washington	11/13/2015
9	47	[16] Auburn	01/26/2019
	47	at Baylor • NIT	03/18/2018
	47	North Florida • UNF	12/30/2017

POINTS ALLOWED LOW • 1ST HALF • ALL GAMES

RANK	PTS	OPPONENT	DATE
1	17	Florida A&M • FAMU	11/18/2017
	17	North Carolina Central	12/31/2015
3	19	Oregon State	12/01/2016
4	20	North Texas	12/04/2020
	20	Missouri	01/14/2020
	20	Dayton	12/03/2017
	20	Auburn	03/05/2016
	20	Arkansas	02/09/2016
	20	at Missouri	01/30/2016

HALFTIME LEAD • ALL GAMES

RANK	HL	OPPONENT	DATE
1	+27 • 53-26	North Georgia	12/09/2017
	+27 • 58-31	Alabama State	11/10/2017
3	+26 • 45-19	Oregon State	12/01/2016
4	+22 • 42-20	Arkansas	02/09/2016
5	+21 • 44-23	Ole Miss	02/17/2018

POINTS SCORED LOW • 1ST HALF • ALL GAMES

RANK	PTS	OPPONENT	DATE
1	19	vs. Clemson	11/25/2020
2	20	Alabama	01/03/2017
3	21	No. 6 Alabama	02/27/2021
	21	Ole Miss	01/19/2021
	21	vs. New Mexico State	12/22/2019
	21	Tennessee	02/04/2017
	21	Georgia	02/13/2016

POINTS ALLOWED • 1ST HALF • ALL GAMES

RANK	PTS	OPPONENT	DATE
1	59	vs. Miami • Florida	11/19/2015
2	53	vs. Central Florida • UCF	11/17/2016
3	51	at Ole Miss	01/31/2017
	51	Eastern Washington	11/13/2015
5	50	Wofford	12/19/2018

HALFTIME DEFICIT • ALL GAMES

RANK	MOD	OPPONENT	DATE
1	-24 • 59-35	vs. Miami • Florida	11/19/2015
2	-20 • 48-28	at Auburn	02/07/2017
	-20 • 53-33	vs. Central Florida • UCF	11/17/2016
4	-19 • 42-23	vs. Penn State • NIT	03/27/2018
	-19 • 41-22	at Alabama	01/20/2018

POINTS SCORED • 2ND HALF • ALL GAMES

RANK	PTS	OPPONENT	DATE
1	64	at Auburn	02/07/2017
2	62	North Florida • UNF	12/30/2017
3	58	Tennessee	02/01/2020
	58	Eastern Washington	11/13/2015
5	57	Wofford	12/19/2018
6	55	BYU	12/29/2018
7	54	North Dakota State	11/30/2017
	54	Morehead State	12/22/2016
9	53	UT Martin	12/16/2017
10	52	at Texas A&M	02/20/2018

POINTS ALLOWED LOW • 2ND HALF • ALL GAMES

RANK	PTS	OPPONENT	DATE
1	19	Ole Miss	03/07/2020
	19	vs. Southern Miss • USM	12/19/2016
3	21	Louisiana-Monroe • ULM	11/14/2019
	21	vs. Texas El Paso • UTEP	11/20/2016
5	22	UT Martin	11/28/2015

2ND HALF MARGIN OF VICTORY • ALL GAMES

RANK	MOV	OPPONENT	DATE
1	+28 • 47-19	vs. Southern Miss • USM	12/19/2016
2	+27 • 51-24	[13] Missouri	01/05/2021
3	+25 • 53-28	UT Martin	12/16/2017
4	+24 • 62-38	North Florida • UNF	12/30/2017
5	+23 • 51-28	Iowa State	01/30/2021
6	+22 • 45-23	Mississippi Valley State	12/21/2020
	+22 • 51-29	Kent State	12/30/2019
	+22 • 47-25	South Carolina	02/23/2019
9	+21 • 49-28	Georgia	01/18/2020
	+21 • 58-37	Eastern Washington	11/13/2015
11	+20 • 57-37	Wofford	12/19/2018
	+20 • 43-23	Long Beach State	11/16/2018
	+20 • 51-31	Florida A&M • FAMU	11/18/2017

POINTS SCORED LOW • 2ND HALF • ALL GAMES

RANK	PTS	OPPONENT	DATE
1	20	[16] Tennessee	02/27/2018
2	21	Vanderbilt	02/13/2021
3	22	Texas A&M	01/13/2021
4	23	at Arkansas	02/02/2021
	23	vs. Clemson	11/25/2020
	23	Louisiana-Monroe • ULM	11/14/2019

POINTS ALLOWED • 2ND HALF • ALL GAMES

RANK	PTS	OPPONENT	DATE
1	54	at Tennessee	01/21/2017
2	53	LSU	02/10/2021
	53	at Florida State • FSU	12/16/2015
4	52	[22] Auburn	01/13/2018
5	51	at Texas A&M	02/22/2020
	51	[8] Auburn	01/04/2020
	51	at Georgia	02/14/2017
8	50	at Ole Miss	02/11/2020
	50	at Auburn	02/07/2017

2ND HALF MARGIN OF DEFEAT • ALL GAMES

RANK	MOD	OPPONENT	DATE
1	-26 • 50-24	at Ole Miss	02/11/2020
2	-19 • 52-33	[22] Auburn	01/13/2018
3	-16 • 41-25	at LSU	03/03/2018
	-16 • 36-20	[16] Tennessee	02/27/2018
5	-15 • 40-25	at Vanderbilt	02/25/2017
	-15 • 53-38	at Florida State • FSU	12/16/2015

BEN HOWLAND ERA RECORDS • TEAM • ALL GAMES

FIELD GOALS MADE • ALL GAMES

RANK	FGM	OPPONENT	DATE
1	44	North Florida • UNF	12/30/2017
2	41	Eastern Washington	11/13/2015
3	38	BYU	12/29/2018
4	37	Iowa State	01/30/2021
	37	Georgia	01/18/2020
	37	Austin Peay	11/09/2018
	37	North Georgia	12/09/2017
8	36	LSU	03/04/2017
9	35	Texas Southern	12/02/2015
	35	vs. Missouri State	11/22/2015

FIELD GOALS ATTEMPTS • ALL GAMES

RANK	FGA	OPPONENT	DATE
1	75	vs. Dayton	12/12/2020
2	74	Long Beach State	11/16/2018
	74	North Georgia	12/09/2017
	74	Ole Miss	02/21/2017
5	73	Iowa State	01/30/2021
6	71	at Alabama	01/29/2019
	71	North Florida • UNF	12/30/2017
	71	Alabama	02/02/2016

FIELD GOAL PERCENTAGE • ALL GAMES

RANK	FG%	OPPONENT	DATE
1	62.1 • 41-66	Eastern Washington	11/13/2015
2	62.0 • 44-71	North Florida • UNF	12/30/2017
3	61.7 • 37-60	Georgia	01/18/2020
4	61.1 • 33-54	Alcorn State	11/26/2018
5	60.8 • 31-51	at Vanderbilt	01/09/2021
6	60.5 • 26-43	vs. Tulane	11/21/2019
7	59.3 • 35-59	vs. Missouri State	11/22/2015
8	58.8 • 30-51	at Arkansas	02/15/2020
9	58.5 • 31-53	at Vanderbilt	02/14/2018
10	58.3 • 28-48	vs. LSU • SEC-T	03/08/2018

FIELD GOALS MADE • 1ST HALF • ALL GAMES

RANK	FGM	OPPONENT	DATE
1	21	North Florida • UNF	12/30/2017
	21	North Georgia	12/09/2017
3	20	at LSU	01/07/2017
4	19	BYU	12/29/2018
	19	Austin Peay	11/09/2018
	19	LSU	03/04/2017
	19	Texas Southern	12/02/2015
	19	vs. Missouri State	11/22/2015

FIELD GOAL PERCENTAGE • 1ST HALF • ALL GAMES

RANK	FG%	OPPONENT	DATE
1	70.4 • 19-27	vs. Missouri State	11/22/2015
2	68.0 • 17-25	Alcorn State	11/26/2018
3	64.0 • 16-25	vs. LSU • SEC-T	03/08/2018
4	62.5 • 15-24	at Vanderbilt	01/09/2021
5	62.1 • 18-29	at Arkansas	02/15/2020
	62.1 • 18-29	vs. Northern Colorado	12/23/2015
7	60.7 • 17-28	Missouri	01/14/2020
8	60.0 • 18-30	Kent State	12/30/2019
	60.0 • 15-25	[21] LSU	02/06/2019
	60.0 • 18-30	Arkansas	02/09/2016

FIELD GOALS MADE • 2ND HALF • ALL GAMES

RANK	FGM	OPPONENT	DATE
1	23	North Florida • UNF	12/30/2017
	23	Eastern Washington	11/13/2015
3	21	Iowa State	01/30/2021
	21	at Alabama	01/29/2019
	21	UT Martin	12/16/2017
	21	Florida A&M	11/18/2017

FIELD GOAL PERCENTAGE • 2ND HALF • ALL GAMES

RANK	FG%	OPPONENT	DATE
1	69.7 • 23-33	North Florida • UNF	12/30/2017
2	69.2 • 18-26	Tennessee	02/01/2020
3	68.4 • 13-19	vs. Tulane	11/21/2019
	68.4 • 13-19	Texas A&M	01/14/2017
5	67.9 • 19-28	[13] Missouri	01/05/2021
	67.9 • 19-28	Georgia	01/18/2020
7	67.7 • 21-31	UT Martin	12/16/2017
	67.7 • 21-31	Florida A&M	11/18/2017

3-POINT FIELD GOALS MADE • ALL GAMES

RANK	3FGM	OPPONENT	DATE
1	19	vs. Clemson	12/08/2018
2	17	vs. Southern Miss • USM	12/19/2016
3	16	Texas A&M	03/09/2019
4	14	Wofford	12/19/2018
	14	McNeese State	12/04/2018
6	13	[16] Auburn	01/26/2019
	13	at Baylor • NIT	03/18/2018
	13	North Georgia	12/09/2017
	13	Georgia State	12/04/2016
10	12	at Georgia	12/30/2020
	12	Cincinnati	12/15/2018
	12	Ole Miss	02/17/2018
	12	Missouri	01/25/2017
	12	at Arkansas	01/10/2017
	12	Ole Miss	01/23/2016

3-POINT FIELD GOAL ATTEMPTS • ALL GAMES

RANK	3FGA	OPPONENT	DATE
1	34	Texas A&M	03/09/2019
	34	Georgia State	12/04/2016
2	33	UT Martin	12/16/2017
3	31	McNeese State	12/04/2018
	31	at Missouri	02/10/2018
	31	Southern	11/16/2015

3-POINT FIELD GOAL PERCENTAGE • ALL GAMES

RANK	3FG%	OPPONENT	DATE
1	63.3 • 19-30	vs. Clemson	12/08/2018
2	59.1 • 13-22	at Baylor • NIT	03/18/2018
3	58.8 • 10-17	Florida	01/15/2019
	58.8 • 10-17	vs. LSU • SEC-T	03/08/2018
	58.8 • 10-17	at Vanderbilt	02/14/2018
6	58.6 • 17-29	vs. Southern Miss • USM	12/19/2016
7	57.9 • 11-19	Oregon State	12/01/2016
8	55.0 • 11-20	vs. Tulane	11/21/2019
9	52.6 • 10-19	at South Carolina	02/06/2021
10	52.2 • 12-23	Cincinnati	12/15/2018
	52.2 • 12-23	Ole Miss	02/17/2018
	52.2 • 12-23	Missouri	01/25/2017

FREE THROWS MADE • ALL GAMES

RANK	FTM	OPPONENT	DATE
1	29	Kent State	12/30/2019
2	28	South Carolina	02/19/2020
	28	Wofford	12/19/2018
4	27	Arkansas	01/22/2020
	27	Alabama State	11/10/2017
	27	at Auburn	02/07/2017
7	26	Stephen F. Austin	11/22/2017
8	25	Tennessee	02/01/2020
	25	Radford	12/18/2019
10	24	[22] Arkansas	01/02/2018
	24	Texas A&M	01/14/2017

FREE THROW ATTEMPTS • ALL GAMES

RANK	FTA	OPPONENT	DATE
1	40	[22] Arkansas	01/02/2018
2	38	Kent State	12/30/2019
3	36	South Carolina	02/19/2020
	36	Wofford	12/19/2018
5	35	Stephen F. Austin	11/22/2017
	35	Alabama State	11/10/2017

FREE THROW PERCENTAGE • ALL GAMES

RANK	FT%	OPPONENT	DATE
1	93.3 • 14-15	at South Carolina	01/31/2018
2	92.3 • 12-13	vs. No. 17 Villanova	11/22/2019
	92.3 • 12-13	vs. LSU • SEC-T	03/08/2017
4	90.9 • 20-22	BYU	12/29/2018
5	90.5 • 19-21	[13] Missouri	01/05/2021
6	90.0 • 18-20	South Carolina	02/23/2019
7	88.2 • 15-17	at [18] Alabama	01/23/2021
	88.2 • 15-17	at Florida	01/28/2020
	88.2 • 15-17	Ole Miss	01/23/2016
10	87.5 • 14-16	vs. [13] Tennessee • SEC-T	03/09/2018
	87.5 • 14-16	at [14] Kentucky	01/12/2016
12	87.1 • 27-31	Arkansas	01/22/2020
13	85.7 • 18-21	at LSU	01/11/2020
	85.7 • 12-14	at Vanderbilt	01/19/2019
	85.7 • 12-14	vs. UTEP	11/20/2016

REBOUNDS • ALL GAMES

RANK	REB	OPPONENT	DATE
1	55	Tennessee	02/04/2017
2	53	UT Martin	12/16/2017
3	52	Long Beach State	11/16/2018
4	50	Jackson State	12/08/2020
	50	Arkansas	02/09/2016
6	49	South Carolina	02/24/2021
	49	at LSU	01/11/2020
	49	Ole Miss	02/21/2017
9	47	Florida	01/16/2021
	47	Mississippi Valley State	12/21/2020
	47	Nebraska • NIT	03/14/2018
	47	Alabama State	11/10/2017

BEN HOWLAND ERA RECORDS • TEAM • ALL GAMES

REBOUNDING MARGIN • ALL GAMES

RANK	RM	OPPONENT	DATE
1	+25 • 49-24	South Carolina	02/24/2020
	+25 • 50-25	Jackson State	12/08/2020
	+25 • 41-16	vs. Tulane	11/21/2019
	+25 • 46-21	North Florida • UNF	12/30/2017
5	+24 • 53-29	UT Martin	12/16/2017
6	+23 • 47-27	Mississippi Valley State	12/21/2020
7	+21 • 47-26	Florida	01/16/2021
8	+20 • 41-21	at Auburn	03/02/2019
9	+19 • 46-27	Texas State	11/30/2020
10	+18 • 40-22	Georgia	01/18/2020
	+18 • 49-31	at LSU	01/11/2020
	+18 • 45-27	New Orleans	11/17/2019
	+18 • 52-34	Long Beach State	11/16/2018

REBOUNDING DEFICIT • ALL GAMES

RANK	RD	OPPONENT	DATE
1	-25 • 51-26	at South Carolina	01/26/2016
2	-17 • 50-33	vs. [13] Tennessee • SEC-T	03/09/2018
	-17 • 43-26	Alabama	01/03/2017
4	-15 • 38-23	Texas A&M	01/14/2017
5	-14 • 49-35	at Tennessee	01/21/2017
	-14 • 49-35	vs. Central Florida • UCF	11/17/2016
	-14 • 46-32	at Florida State • FSU	12/16/2015
	-14 • 41-27	vs. Miami • Florida	11/19/2015

ASSISTS • ALL GAMES

RANK	ASST	OPPONENT	DATE
1	24	Alcorn State	11/26/2018
	24	at Baylor • NIT	03/18/2018
	24	North Florida • UNF	12/30/2017
4	22	Texas A&M	03/09/2019
	22	vs. Clemson	12/08/2018
6	21	Iowa State	01/30/2021
	21	Georgia	01/18/2020
	21	at Coastal Carolina	11/24/2019
	21	UT Martin	12/16/2017
	21	LSU	03/04/2017
	21	vs. Southern Miss • USM	12/19/2016
	21	vs. Northern Colorado	12/23/2015
13	20	New Orleans	11/17/2019
	20	[16] Auburn	01/26/2019
	20	Vanderbilt	01/16/2018
	20	South Carolina	02/27/2016
	20	vs. Missouri State	11/22/2015

STEALS • ALL GAMES

RANK	STL	OPPONENT	DATE
1	17	Oregon State	12/01/2016
2	15	Alabama	02/12/2019
	15	Hartford	11/11/2018
4	14	at Arkansas	02/16/2019
5	13	at [18] Alabama	01/23/2021
	13	South Carolina	02/24/2018
	13	Dayton	12/03/2017
	13	Ole Miss	02/21/2017
	13	vs. Boise State	11/18/2016
	13	South Carolina	02/27/2016

BLOCKS • ALL GAMES

RANK	BLK	OPPONENT	DATE
1	13	Florida A&M	11/18/2017
2	12	[8] Auburn	01/04/2020
	12	at South Carolina	01/26/2016
3	11	vs. Southern Miss • USM	12/19/2016
4	10	South Carolina	02/23/2019
	10	Long Beach State	11/16/2018
	10	Stephen F. Austin	11/22/2017
	10	Texas Southern	12/02/2015

TURNOVERS • ALL GAMES

RANK	TO	OPPONENT	DATE
1	26	at Arkansas	02/02/2021
2	25	vs. Tulane	11/21/2019
3	24	Dayton	12/03/2017
4	23	Sam Houston State	11/08/2019
5	22	South Carolina	02/19/2020
	22	Ole Miss	02/21/2017
6	21	South Carolina	02/24/2021
	21	at South Carolina	02/06/2021
8	20	at South Carolina	02/28/2017

BEN HOWLAND ERA RECORDS • TEAM • SEC OPPONENTS

POINTS SCORED • SEC OPPONENTS

RANK	PTS	OPPONENT	DATE
1	95	at LSU	01/07/2017
2	93	at Texas A&M	02/20/2018
3	92	Texas A&M	03/09/2019
	92	[16] Auburn	01/26/2019
	92	at Auburn	02/07/2017
6	91	Georgia	01/18/2020
7	89	Missouri	01/25/2017
8	88	[21] LSU	02/06/2019
	88	LSU	03/04/2017
10	86	Tennessee	02/01/2020

POINTS ALLOWED LOW • SEC OPPONENTS

RANK	PTS	OPPONENT	DATE
1	44	Ole Miss	03/07/2020
2	45	Missouri	01/14/2020
3	46	Arkansas	02/09/2016
4	48	South Carolina	02/24/2021
5	49	Missouri	02/26/2019
6	52	vs. LSU • SEC-T	03/08/2017
7	54	vs. Texas A&M • SEC-T	03/14/2019
8	55	at Vanderbilt	01/19/2019
9	56	at Ole Miss	02/20/2021
	56	[18] Tennessee	01/26/2021
	56	Texas A&M	01/13/2021

MARGIN OF VICTORY • SEC OPPONENTS

RANK	MOV	OPPONENT	DATE
1	+32 • 91-59	Georgia	01/18/2020
	+32 • 78-46	Arkansas	02/09/2016
3	+27 • 72-45	Missouri	01/14/2020
	+27 • 79-52	vs. LSU • SEC-T	03/08/2017
5	+26 • 70-54	vs. Texas A&M • SEC-T	03/14/2019
6	+25 • 69-44	Ole Miss	03/07/2020
7	+21 • 69-48	South Carolina	02/24/2021
8	+19 • 68-49	Missouri	02/26/2019
	+19 • 81-62	Alabama	02/12/2019
10	+18 • 80-62	Vanderbilt	01/16/2018
11	+17 • 79-62	Ole Miss	02/17/2018
	+17 • 95-78	at LSU	01/07/2017
13	+16 • 75-59	at South Carolina	02/06/2021
	+16 • 71-55	at Vanderbilt	01/19/2019
15	+15 • 78-63	[13] Missouri	01/05/2021
	+15 • 76-61	South Carolina	02/23/2019
	+15 • 72-57	Georgia	02/03/2018
	+15 • 89-74	Missouri	01/25/2017

POINTS SCORED LOW • SEC OPPONENTS

RANK	PTS	OPPONENT	DATE
1	45	at Arkansas	02/02/2021
2	46	Ole Miss	01/19/2021
3	48	at Vanderbilt	02/25/2017
4	51	Vanderbilt	02/13/2021
5	52	[15] Florida	02/18/2017

POINTS ALLOWED • SEC OPPONENTS

RANK	PTS	OPPONENT	DATE
1	98	at Auburn	02/07/2017
2	94	LSU	02/10/2021
3	92	[21] LSU	02/06/2019
4	91	at Tennessee	01/21/2017
5	90	at Alabama	01/08/2020

MARGIN OF DEFEAT • SEC OPPONENTS

RANK	MOD	OPPONENT	DATE
1	-29 • 77-48	at Vanderbilt	02/25/2017
2	-27 • 88-61	at Ole Miss	01/31/2017
3	-25 • 83-58	at Ole Miss	02/11/2020
4	-22 • 76-54	[16] Tennessee	02/27/2018
5	-21 • 72-51	Vanderbilt	02/13/2021
	-21 • 90-69	at Alabama	01/08/2020
	-21 • 76-55	at [8] Kentucky	01/22/2019
	-21 • 78-57	at LSU	03/03/2018
9	-20 • 75-55	vs. Alabama • SEC-T	03/09/2017

POINTS SCORED • 1ST HALF • SEC OPPONENTS

RANK	PTS	OPPONENT	DATE
1	52	at LSU	01/07/2017
2	48	LSU	03/04/2017
3	47	[16] Auburn	01/26/2019
4	46	Texas A&M	03/09/2019
5	45	vs. LSU • SEC-T	03/08/2018
6	44	Ole Miss	02/17/2018
7	43	Alabama	02/12/2019
8	42	Georgia	01/18/2020
	42	[21] LSU	02/06/2019
	42	Arkansas	02/09/2016
	42	at Florida	01/19/2016

POINTS ALLOWED LOW • 1ST HALF • SEC OPPONENTS

RANK	PTS	OPPONENT	DATE
1	20	Missouri	01/14/2020
	20	Auburn	03/05/2016
	20	Arkansas	02/09/2016
	20	at Missouri	01/30/2016
5	21	Georgia	02/03/2018

HALFTIME LEAD • SEC OPPONENTS

RANK	HL	OPPONENT	DATE
1	+22 • 42-20	Arkansas	02/09/2016
2	+21 • 44-23	Ole Miss	02/17/2018
3	+20 • 40-20	Missouri	01/14/2020
4	+19 • 52-33	at LSU	01/07/2017
	+19 • 39-20	Auburn	03/05/2016

POINTS SCORED LOW • 1ST HALF • SEC OPPONENTS

RANK	PTS	OPPONENT	DATE
1	20	Alabama	01/03/2017
2	21	No. 6 Alabama	02/27/2021
	21	Ole Miss	01/19/2021
	21	Tennessee	02/04/2017
	21	Georgia	02/13/2016

POINTS ALLOWED • 1ST HALF • SEC OPPONENTS

RANK	PTS	OPPONENT	DATE
1	51	at Ole Miss	01/31/2017
2	48	at Auburn	02/07/2017
3	46	[5] Kentucky	01/17/2017
4	45	Vanderbilt	02/13/2021
	45	at Florida	01/28/2020
	45	[16] Auburn	01/26/2019

HALFTIME DEFICIT • SEC OPPONENTS

RANK	MOD	OPPONENT	DATE
1	-20 • 48-28	at Auburn	02/07/2017
2	-19 • 41-22	at Alabama	01/20/2018
3	-18 • 51-33	at Ole Miss	01/31/2017
4	-15 • 45-30	Vanderbilt	02/13/2021
	-15 • 40-25	[5] Kentucky	02/09/2019

POINTS SCORED • 2ND HALF • SEC OPPONENTS

RANK	PTS	OPPONENT	DATE
1	64	at Auburn	02/07/2017
2	58	Tennessee	02/01/2020
3	52	at Texas A&M	02/20/2018
4	51	[13] Missouri	01/05/2021
5	50	at Auburn	03/02/2019
	50	at Alabama	01/29/2019
	50	Missouri	01/25/2017
8	49	Vanderbilt	02/08/2020
	49	at [15] Kentucky	02/04/2020
	49	Georgia	01/18/2020
	49	at Vanderbilt	02/14/2018

POINTS ALLOWED LOW • 2ND HALF • SEC OPPONENTS

RANK	PTS	OPPONENT	DATE
1	19	Ole Miss	03/07/2020
2	23	Missouri	02/26/2019
3	24	at Texas A&M	03/03/2021
	24	[13] Missouri	01/05/2021
5	25	Missouri	01/14/2020
	25	South Carolina	02/23/2019
	25	[15] Florida	02/18/2017

2ND HALF MARGIN OF VICTORY • SEC OPPONENTS

RANK	MOV	OPPONENT	DATE
1	+27 • 51-24	[13] Missouri	01/05/2021
2	+22 • 47-25	South Carolina	02/23/2019
3	+21 • 49-28	Georgia	01/18/2020
4	+19 • 58-39	Tennessee	02/01/2020
	+19 • 50-31	Missouri	01/25/2017
6	+17 • 43-26	at Florida	01/28/2020
	+17 • 43-26	Tennessee	02/04/2017
8	+16 • 45-29	at Arkansas	02/16/2019
9	+15 • 42-27	vs. LSU • SEC-T	03/08/2017

POINTS SCORED LOW • 2ND HALF • SEC OPPONENTS

RANK	PTS	OPPONENT	DATE
1	20	[16] Tennessee	02/27/2018
2	21	Vanderbilt	02/13/2021
3	22	Texas A&M	01/13/2021
4	23	at Arkansas	02/02/2021
5	24	at Ole Miss	02/11/2020
	24	at Ole Miss	01/06/2018

POINTS ALLOWED • 2ND HALF • SEC OPPONENTS

RANK	PTS	OPPONENT	DATE
1	54	at Tennessee	01/21/2017
2	53	LSU	02/10/2021
3	52	[22] Auburn	01/13/2018
4	51	at Texas A&M	02/22/2020
	51	[8] Auburn	01/04/2020
	51	at Georgia	02/14/2017
7	50	at Ole Miss	02/11/2020
	50	at Auburn	02/07/2017

2ND HALF MARGIN OF DEFEAT • SEC OPPONENTS

RANK	MOD	OPPONENT	DATE
1	-26 • 50-24	at Ole Miss	02/11/2020
2	-19 • 52-33	[22] Auburn	01/13/2018
3	-16 • 41-25	at LSU	03/03/2018
4	-16 • 36-20	[16] Tennessee	02/27/2018
5	-15 • 40-25	at Vanderbilt	02/25/2017

BEN HOWLAND ERA RECORDS • TEAM • SEC OPPONENTS

FIELD GOALS MADE • SEC OPPONENTS

RANK	FGM	OPPONENT	DATE
1	37	Georgia	01/18/2020
2	36	LSU	03/04/2017
3	33	Texas A&M	03/09/2019
	33	at LSU	01/07/2017
	33	Alabama	02/02/2016

FIELD GOALS ATTEMPTS • SEC OPPONENTS

RANK	FGA	OPPONENT	DATE
1	74	Ole Miss	02/21/2017
2	71	at Alabama	01/29/2019
	71	Alabama	02/02/2016
4	69	Kentucky	01/02/2021
	69	at Alabama	01/08/2020
	69	at Missouri	02/10/2018

FIELD GOAL PERCENTAGE • SEC OPPONENTS

RANK	FG%	OPPONENT	DATE
1	61.7 • 37-60	Georgia	01/18/2020
2	60.8 • 31-51	at Vanderbilt	01/09/2021
3	58.8 • 30-51	at Arkansas	02/15/2020
4	58.5 • 31-53	at Vanderbilt	02/14/2018
5	58.3 • 28-48	vs. LSU • SEC-T	03/08/2018
6	57.1 • 28-49	Tennessee	02/01/2020
	57.1 • 32-56	Missouri	01/25/2017
8	56.4 • 31-55	Ole Miss	02/17/2018
9	54.7 • 29-53	Missouri	01/27/2018
10	54.5 • 30-55	Missouri	01/14/2020
	54.5 • 36-66	LSU	03/04/2017

FIELD GOALS MADE • 1ST HALF • SEC OPPONENTS

RANK	FGM	OPPONENT	DATE
1	20	at LSU	01/07/2017
2	19	LSU	03/04/2017
3	18	at Arkansas	02/15/2020
	18	Georgia	01/18/2020
	18	Arkansas	02/09/2016
6	17	Alabama	02/25/2020
	17	Missouri	01/14/2020

FIELD GOAL PERCENTAGE • 1ST HALF • SEC OPPONENTS

RANK	FG%	OPPONENT	DATE
1	64.0 • 16-25	vs. LSU • SEC-T	03/08/2018
2	62.5 • 15-24	at Vanderbilt	01/09/2021
3	62.1 • 18-29	at Arkansas	02/15/2020
4	60.7 • 17-28	Missouri	01/14/2020
5	60.0 • 15-25	[21] LSU	02/06/2019
	60.0 • 18-30	Arkansas	02/09/2016

FIELD GOALS MADE • 2ND HALF • SEC OPPONENTS

RANK	FGM	OPPONENT	DATE
1	21	at Alabama	01/29/2019
2	19	[13] Missouri	01/05/2021
	19	Georgia	01/18/2020
4	18	Tennessee	02/01/2020
	18	vs. [8] Tennessee • SEC-T	03/15/2019
	18	at Vanderbilt	02/14/2018
	18	at Missouri	02/10/2018
	18	Missouri	01/27/2018
	18	at Auburn	02/07/2017
	18	Missouri	01/25/2017
	18	[5] Kentucky	01/17/2017
	18	Tennessee	01/16/2016

FIELD GOAL PERCENTAGE • 2ND HALF • SEC OPPONENTS

RANK	FG%	OPPONENT	DATE
1	69.2 • 18-26	Tennessee	02/01/2020
2	68.4 • 13-19	Texas A&M	01/14/2017
3	67.9 • 19-28	[13] Missouri	01/05/2021
	67.9 • 19-28	Georgia	01/18/2020
5	66.7 • 18-27	at Vanderbilt	02/14/2018
	66.7 • 18-27	Missouri	01/27/2018
7	65.4 • 17-26	South Carolina	02/23/2019

3-POINT FIELD GOALS MADE • SEC OPPONENTS

RANK	3FGM	OPPONENT	DATE
1	16	Texas A&M	03/09/2019
2	13	[16] Auburn	01/26/2019
3	12	at Georgia	12/30/2020
	12	Ole Miss	02/17/2018
	12	Missouri	01/25/2017
	12	at Arkansas	01/10/2017
	12	Ole Miss	01/23/2016
8	11	vs. Texas A&M • SEC-T	03/14/2019
	11	at South Carolina	01/08/2019
	11	at Missouri	02/10/2018
	11	vs. LSU • SEC-T	03/08/2017
	11	[19] South Carolina	02/11/2017
	11	at Auburn	02/07/2017
	11	at LSU	01/07/2017
	11	Auburn	03/05/2016
	11	at South Carolina	01/26/2016

3-POINT FIELD GOAL ATTEMPTS • SEC OPPONENTS

RANK	3FGA	OPPONENT	DATE
1	34	Texas A&M	03/09/2019
2	31	at Missouri	02/10/2018
3	30	at Auburn	03/20/2019
	30	[16] Auburn	01/26/2019
	30	vs. LSU • SEC-T	03/08/2017

3-POINT FIELD GOAL PERCENTAGE • SEC OPPONENTS

RANK	3FG%	OPPONENT	DATE
1	58.8 • 10-17	Florida	01/15/2019
	58.8 • 10-17	vs. LSU • SEC-T	03/08/2018
	58.8 • 10-17	at Vanderbilt	02/14/2018
3	52.6 • 10-19	at South Carolina	02/06/2021
4	52.2 • 12-23	Ole Miss	02/17/2018
	52.2 • 12-23	Missouri	01/25/2017
6	50.0 • 11-22	at LSU	01/07/2017
	50.0 • 12-24	Ole Miss	01/23/2016

FREE THROWS MADE • SEC OPPONENTS

RANK	FTM	OPPONENT	DATE
1	28	South Carolina	02/19/2020
2	27	Arkansas	01/22/2020
	27	at Auburn	02/07/2017
4	25	Tennessee	02/01/2020
5	24	[22] Arkansas	01/02/2018
	24	Texas A&M	01/14/2017
7	23	[16] Auburn	01/26/2019
	23	at Texas A&M	02/20/2018
9	22	at South Carolina	03/03/2020
	22	at Arkansas	01/10/2017
10	20	at Ole Miss	02/11/2020
	20	Arkansas	02/09/2016

FREE THROW ATTEMPTS • SEC OPPONENTS

RANK	FTA	OPPONENT	DATE
1	40	[22] Arkansas	01/02/2018
2	36	South Carolina	02/19/2020
3	34	[16] Auburn	01/26/2019
	34	at Auburn	02/07/2017
5	32	at Arkansas	01/10/2017
6	31	Arkansas	01/22/2020
	31	Tennessee	02/04/2017
8	30	Tennessee	02/01/2020
	30	Texas A&M	01/14/2017

FREE THROW PERCENTAGE • SEC OPPONENTS

RANK	FT%	OPPONENT	DATE
1	93.3 • 14-15	at South Carolina	01/31/2018
2	92.3 • 12-13	vs. LSU • SEC-T	03/08/2017
3	90.5 • 19-21	[13] Missouri	01/05/2021
4	90.0 • 18-20	South Carolina	02/23/2019
5	88.2 • 15-17	at [18] Alabama	01/23/2021
	88.2 • 15-17	at Florida	01/28/2020
	88.2 • 15-17	Ole Miss	01/23/2016
8	87.5 • 14-16	vs. [13] Tennessee • SEC-T	03/09/2018
	87.5 • 14-16	at [14] Kentucky	01/12/2016
10	87.1 • 27-31	Arkansas	01/22/2020
11	85.7 • 18-21	at LSU	01/11/2020
	85.7 • 12-14	at Vanderbilt	01/19/2019

REBOUNDS • SEC OPPONENTS

RANK	REB	OPPONENT	DATE
1	55	Tennessee	02/04/2017
2	50	Arkansas	02/09/2016
3	49	South Carolina	02/24/2021
	49	at LSU	01/11/2020
	49	Ole Miss	02/21/2017
6	47	Florida	01/16/2021
7	46	at South Carolina	02/06/2021
	46	Kentucky	01/02/2021
	46	[8] Auburn	01/04/2020
9	45	at Ole Miss	01/06/2018
10	44	at Texas A&M	02/20/2018

REBOUNDING MARGIN • SEC OPPONENTS

RANK	RM	OPPONENT	DATE
1	+25 • 49-24	South Carolina	02/24/2021
2	+21 • 47-26	Florida	01/16/2021
3	+20 • 41-21	at Auburn	03/02/2019
4	+18 • 40-22	Georgia	01/18/2020
	+18 • 49-31	at LSU	01/11/2020
6	+17 • 37-20	Georgia	02/03/2018
7	+16 • 46-30	at South Carolina	02/06/2021
8	+15 • 37-22	[13] Missouri	01/05/2021

REBOUNDING DEFICIT • SEC OPPONENTS

RANK	RD	OPPONENT	DATE
1	-25 • 51-26	at South Carolina	01/26/2016
2	-17 • 50-33	vs. [13] Tennessee • SEC-T	03/09/2018
	-17 • 43-26	Alabama	01/03/2017
4	-15 • 38-23	Texas A&M	01/14/2017
5	-14 • 49-35	at Tennessee	01/21/2017

ASSISTS • SEC OPPONENTS

RANK	ASST	OPPONENT	DATE
1	22	Texas A&M	03/09/2019
2	21	Georgia	01/18/2020
	21	LSU	03/04/2017
4	20	[16] Auburn	01/26/2019
	20	Vanderbilt	01/16/2018
	20	South Carolina	02/27/2016
7	19	at Texas A&M	02/22/2020
	19	Florida	01/15/2019
	19	at Texas A&M	02/20/2018
10	18	at Texas A&M	03/03/2021
	18	LSU	02/10/2021
	18	at Vanderbilt	02/14/2018
	18	Tennessee	01/16/2016

STEALS • SEC OPPONENTS

RANK	STL	OPPONENT	DATE
1	15	Alabama	02/12/2019
2	14	at Arkansas	02/16/2019
3	13	at [18] Alabama	01/23/2021
	13	South Carolina	02/24/2018
	13	Ole Miss	02/21/2017
	13	South Carolina	02/27/2016
7	12	vs. LSU • SEC-T	03/08/2017
	12	at Ole Miss	03/02/2016
9	11	[21] LSU	02/06/2019
	11	[16] Auburn	01/26/2019
	11	Texas A&M	01/14/2017
	11	at Florida	01/19/2016

BLOCKS • SEC OPPONENTS

RANK	BLK	OPPONENT	DATE
1	12	[8] Auburn	01/04/2020
	12	at South Carolina	01/26/2016
3	10	South Carolina	02/23/2019
4	9	at South Carolina	01/08/2019
	9	Arkansas	02/09/2016
6	8	at Texas A&M	03/03/2021
	8	Alabama	02/25/2020
	8	Vanderbilt	02/08/2020
	8	Missouri	02/26/2019
	8	vs. [13] Tennessee • SEC-T	03/09/2018
	8	vs. LSU • SEC-T	03/08/2018
	8	[22] Auburn	01/13/2018
	8	[22] Arkansas	01/02/2018

TURNOVERS • SEC OPPONENTS

RANK	TO	OPPONENT	DATE
1	26	at Arkansas	02/02/2021
2	22	South Carolina	02/19/2020
	22	Ole Miss	02/21/2017
4	21	South Carolina	02/24/2021
	21	at South Carolina	02/06/2021
6	20	at South Carolina	02/28/2017

BEN HOWLAND ERA RECORDS - INDIVIDUAL

POINTS SCORED - ALL GAMES

RANK	PTS	PLAYER	OPPONENT	DATE
1	35	Tyson Carter	North Dakota State	11/30/2017
2	32	D.J. Stewart Jr.	vs. Dayton	12/12/2020
3	31	Quinnndary Weatherspoon	at Georgia	02/20/2019
4	29	D.J. Stewart Jr.	at South Carolina	02/06/2021
	29	Quinnndary Weatherspoon	Missouri	01/25/2017
6	28	Tyson Carter	Sam Houston State	11/08/2019
	28	Aric Holman	BYU	12/29/2018
	28	Lamar Peters	vs. Clemson	12/08/2018
	28	Gavin Ware	at Ole Miss	03/02/2016
	28	Gavin Ware	Alabama	02/02/2016
11	27	D.J. Stewart Jr.	at [18] Alabama	01/23/2021
	27	Tolu Smith	Florida	01/16/2021
	27	Reggie Perry	at Florida	01/28/2020
	27	Quinnndary Weatherspoon	vs. Liberty • NCAA-T	03/22/2019
	27	Quinnndary Weatherspoon	LSU	02/06/2019
	27	Quinnndary Weatherspoon	at Ole Miss	02/02/2019
	27	Quinnndary Weatherspoon	[16] Auburn	01/26/2019
	27	Quinnndary Weatherspoon	BYU	12/29/2018
	27	Lamar Peters	McNeese State	12/04/2018
	27	Quinnndary Weatherspoon	Morehead State	12/22/2016
21	26	Tyson Carter	at Arkansas	02/15/2020
	26	Reggie Perry	Arkansas	01/22/2020
	26	Reggie Perry	Kent State	12/30/2019
	26	Gavin Ware	Eastern Washington	11/13/2015
25	25	Reggie Perry	Vanderbilt	02/08/2020
	25	Quinnndary Weatherspoon	at Auburn	03/02/2019
	25	Tyson Carter	Stephen F. Austin • SFA	11/22/2017
	25	Quinnndary Weatherspoon	at Auburn	02/07/2017
	25	Lamar Peters	[5] Kentucky	01/17/2017
	25	Quinnndary Weatherspoon	at Arkansas	01/10/2017
	25	Quinnndary Weatherspoon	Missouri-Kansas City • UMKC	12/29/2016
	25	Quinnndary Weatherspoon	vs. Boise State	11/18/2016
	25	Malik Newman	Ole Miss	01/23/2016
	25	Gavin Ware	vs. Missouri State	11/22/2015
	25	I.J. Ready	Eastern Washington	11/13/2015
36	24	Tolu Smith	LSU	02/10/2021
	24	Iverson Molinar	at Vanderbilt	01/09/2021
	24	D.J. Stewart	[13] Missouri	01/05/2021
	24	Iverson Molinar	at Georgia	12/30/2020
	24	Tyson Carter	at South Carolina	03/03/2020
	24	Reggie Perry	at Ole Miss	02/11/2020
	24	Reggie Perry	Tennessee	02/01/2020
	24	Lamar Peters	vs. LSU • SEC-T	03/08/2018
	24	Lamar Peters	Georgia State	12/04/2016
	24	Quinnndary Weatherspoon	Vanderbilt	02/16/2016
	24	Craig Sword	at [21] Texas A&M	02/24/2016
47	23	D.J. Stewart Jr.	Texas State	11/30/2020
	23	Reggie Perry	Missouri	01/14/2020
	23	Tyson Carter	Florida International	11/05/2019
	23	Aric Holman	North Florida • UNF	12/30/2017
	23	Lamar Peters	at Auburn	02/07/2017
	23	Lamar Peters	Missouri	01/25/2017
	23	Quinnndary Weatherspoon	Tennessee	01/16/2016
54	22	Reggie Perry	Ole Miss	03/07/2020
	22	Reggie Perry	Georgia	01/18/2020
	22	Tyson Carter	vs. [17] Villanova	11/22/2019
	22	Tyson Carter	Missouri	02/26/2019
	22	Quinnndary Weatherspoon	at Arkansas	02/16/2019
	22	Lamar Peters	Alabama	02/12/2019
	22	Aric Holman	vs. Arizona State	11/19/2018
	22	Quinnndary Weatherspoon	Hartford	11/11/2018
	22	Lamar Peters	vs. [13] Tennessee • SEC-T	03/09/2018
	22	Lamar Peters	at Missouri	02/10/2018
	22	Nick Weatherspoon	[22] Arkansas	01/02/2018
	22	Quinnndary Weatherspoon	[22] Arkansas	01/02/2018
	22	Quinnndary Weatherspoon	North Georgia	12/09/2017
	22	Tyson Carter	[19] South Carolina	02/11/2017
	22	Quinnndary Weatherspoon	Norfolk State	11/11/2016
	22	Gavin Ware	UT Martin	11/28/2015
70	21	Iverson Molinar	Jackson State	12/08/2020
	21	Reggie Perry	Alabama	02/25/2020
	21	Nick Weatherspoon	Vanderbilt	02/08/2020

RANK	PTS	PLAYER	OPPONENT	DATE
	21	Reggie Perry	[8] Auburn	01/04/2020
	21	Iverson Molinar	vs. Tulane	11/21/2019
	21	Robert Woodard II	New Orleans	11/17/2019
	21	Lamar Peters	vs. Liberty • NCAA-T	03/22/2019
	21	Lamar Peters	Texas A&M	03/09/2019
	21	Tyson Carter	at Auburn	03/02/2019
	21	Reggie Perry	South Carolina	02/23/2019
	21	Reggie Perry	at Ole Miss	02/02/2019
	21	Quinnndary Weatherspoon	at Dayton	11/30/2018
	21	Quinnndary Weatherspoon	Long Beach State	11/16/2018
	21	Quinnndary Weatherspoon	Austin Peay	11/09/2018
	21	Quinnndary Weatherspoon	Little Rock	12/20/2017
	21	Aric Holman	UT Martin	12/16/2017
	21	Quinnndary Weatherspoon	UT Martin	12/16/2017
	21	Quinnndary Weatherspoon	Oregon State	12/01/2016
	21	Gavin Ware	Arkansas	02/09/2016
	21	Gavin Ware	Tennessee	01/16/2016
	21	Craig Sword	at Arkansas	01/09/2016
93	20	Derek Fountain	LSU	02/10/2021
	20	Iverson Molinar	Iowa State	01/30/2021
	20	Iverson Molinar	[13] Missouri	01/05/2021
	20	Iverson Molinar	vs. Dayton	12/12/2020
	20	Tolu Smith	vs. Liberty	11/26/2020
	20	D.J. Stewart Jr.	vs. Liberty	11/26/2020
	20	D.J. Stewart Jr.	Tennessee	02/01/2020
	20	Nick Weatherspoon	at Alabama	01/08/2020
	20	Tyson Carter	Louisiana Tech	12/05/2019
	20	Aric Holman	vs. [8] Tennessee • SEC-T	03/15/2019
	20	Quinnndary Weatherspoon	Texas A&M	03/09/2019
	20	Quinnndary Weatherspoon	Missouri	02/26/2019
	20	Quinnndary Weatherspoon	Alabama	02/12/2019
	20	Aric Holman	at South Carolina	01/08/2019
	20	Quinnndary Weatherspoon	vs. Clemson	12/08/2018
	20	Lamar Peters	Georgia	02/03/2018
	20	Quinnndary Weatherspoon	Missouri	01/27/2018
	20	Tyson Carter	Dayton	12/03/2017
	20	Quinnndary Weatherspoon	Stephen F. Austin • SFA	11/22/2017
	20	I.J. Ready	Ole Miss	02/21/2017
	20	I.J. Ready	Lehigh	11/25/2016
	20	I.J. Ready	at South Carolina	01/26/2016
	20	I.J. Ready	at Florida	01/19/2016
	20	Craig Sword	at Kentucky	01/12/2016
	20	Malik Newman	vs Northern Colorado	12/23/2015
	20	Craig Sword	at Florida State • FSU	12/16/2015
	20	Craig Sword	vs Miami • Florida	11/19/2015

FIELD GOALS MADE - ALL GAMES

RANK	FGM	PLAYER	OPPONENT	DATE
1	13	D.J. Stewart Jr.	vs. Dayton	12/12/2020
2	12	Tyson Carter	North Dakota State	11/30/2017
	12	Gavin Ware	Alabama	02/02/2016
	12	Gavin Ware	vs Missouri State	11/22/2015
5	11	Tolu Smith	Florida	01/16/2021
	11	Quinnndary Weatherspoon	at Georgia	02/20/2019
	11	Quinnndary Weatherspoon	LSU	02/06/2019
	11	Aric Holman	BYU	12/29/2018
	11	Quinnndary Weatherspoon	Missouri	01/25/2017
	11	Gavin Ware	at Ole Miss	03/02/2016
	11	Gavin Ware	Eastern Washington	11/13/2015
12	10	Tolu Smith	LSU	02/10/2021
	10	D.J. Stewart Jr.	at South Carolina	02/06/2021
	10	D.J. Stewart Jr.	[13] Missouri	01/05/2021
	10	Iverson Molinar	vs. Dayton	12/12/2020
	10	Quinnndary Weatherspoon	Austin Peay	11/09/2018
	10	Aric Holman	North Florida • UNF	12/30/2017
	10	Quinnndary Weatherspoon	Morehead State	12/22/2016
	10	Gavin Ware	vs Miami • Florida	11/19/2015

BEN HOWLAND ERA RECORDS - INDIVIDUAL

FIELD GOAL ATTEMPTS - ALL GAMES

RANK	FGA	PLAYER	OPPONENT	DATE
1	23	Iverson Molinar	vs. Dayton	12/12/2020
2	22	D.J. Stewart Jr.	vs. Dayton	12/12/2020
3	21	D.J. Stewart Jr.	at [18] Alabama	01/23/2021
	21	Iverson Molinar	Kentucky	01/02/2021
5	20	D.J. Stewart Jr.	at Georgia	12/30/2020
	20	Quinnndary Weatherspoon	[15] Florida	02/18/2017

FIELD GOAL PERCENTAGE - ALL GAMES - MIN - 5 FGM

RANK	FG%	PLAYER	OPPONENT	DATE
1	100.0 - 7-7	Nick Weatherspoon	Ole Miss	02/17/2018
	100.0 - 6-6	Abdul Ado	at Vanderbilt	02/14/2018
	100.0 - 6-6	Quinnndary Weatherspoon	UT Martin	11/28/2015
	100.0 - 5-5	Abdul Ado	Florida	01/16/2021
	100.0 - 5-5	Abdul Ado	vs. Liberty	11/26/2020
	100.0 - 5-5	Iverson Molinar	Kent State	12/30/2019
	100.0 - 5-5	KeyShawn Feazell	North Georgia	12/09/2017
	100.0 - 5-5	Aric Holman	North Georgia	12/09/2017
	100.0 - 5-5	Schnider Herard	at Alabama	01/28/2017
10	90.9 - 10-11	Tolu Smith	LSU	02/10/2021

3-POINT FIELD GOALS MADE - ALL GAMES

RANK	3FGM	PLAYER	OPPONENT	DATE
1	8	Lamar Peters	vs. Clemson	12/08/2018
	8	Lamar Peters	McNeese State	12/04/2018
3	7	Lamar Peters	Missouri	01/25/2017
	7	Malik Newman	Ole Miss	01/23/2016
5	6	Tyson Carter	Texas A&M	03/09/2019
	6	Tyson Carter	at Auburn	03/02/2019
	6	Tyson Carter	Dayton	12/03/2017
	6	Tyson Carter	North Dakota State	11/30/2017
	6	Quinnndary Weatherspoon	at Arkansas	01/10/2017
	6	Lamar Peters	Georgia State	12/04/2016

3-POINT FIELD GOAL ATTEMPTS - ALL GAMES

RANK	3FGA	PLAYER	OPPONENT	DATE
1	14	Tyson Carter	at Auburn	03/02/2019
2	13	Tyson Carter	Louisiana Tech	12/05/2019
	13	Lamar Peters	McNeese State	12/04/2018
4	11	Lamar Peters	vs. Clemson	12/08/2018
	11	Lamar Peters	Missouri	01/25/2017

3-POINT FIELD GOAL PERCENTAGE - ALL GAMES - MIN - 4 FGM

RANK	3FG%	PLAYER	OPPONENT	DATE
1	100.0 - 5-5	Aric Holman	vs. [8] Tennessee - SEC-T	03/15/2019
	100.0 - 5-5	Xavian Stapleton	at Vanderbilt	02/14/2018
	100.0 - 4-4	Quinnndary Weatherspoon	North Georgia	12/09/2017
	100.0 - 4-4	Quinnndary Weatherspoon	vs. Southern Miss - USM	12/19/2016
5	85.7 - 6-7	Quinnndary Weatherspoon	at Arkansas	01/10/2017

FREE THROWS MADE - ALL GAMES

RANK	FTM	PLAYER	OPPONENT	DATE
1	14	Reggie Perry	Arkansas	01/22/2020
	14	Quinnndary Weatherspoon	Wofford	12/19/2018
3	13	Quinnndary Weatherspoon	vs. Liberty - NCAA-T	03/22/2019
4	12	Reggie Perry	Tennessee	02/01/2020
5	11	Quinnndary Weatherspoon	[16] Auburn	01/26/2019
	11	Quinnndary Weatherspoon	Stephen F. Austin - SFA	11/22/2017
	11	Lamar Peters	Texas A&M	01/14/2017
8	10	Reggie Perry	Kent State	12/30/2019
	10	Lamar Peters	at Auburn	02/07/2017

FREE THROW ATTEMPTS - ALL GAMES

RANK	FTA	PLAYER	OPPONENT	DATE
1	16	Quinnndary Weatherspoon	vs. Liberty - NCAA-T	03/22/2019
	16	Reggie Perry	LSU	02/06/2019
3	15	Reggie Perry	Tennessee	02/01/2020
	15	Reggie Perry	Arkansas	01/22/2020
	15	Quinnndary Weatherspoon	Wofford	12/19/2018

FREE THROW PERCENTAGE - ALL GAMES - MIN - 7 FTM

RANK	FT%	PLAYER	OPPONENT	DATE
1	100.0 - 11-11	Quinnndary Weatherspoon	[16] Auburn	01/26/2019
	100.0 - 11-11	Lamar Peters	Texas A&M	01/14/2017
	100.0 - 9-9	E.J. Datcher	Alabama State	11/10/2017
	100.0 - 9-9	Gavin Ware	Arkansas	02/09/2016
	100.0 - 8-8	Iverson Molinar	at [18] Alabama	01/23/2021
	100.0 - 7-7	D.J. Stewart Jr.	at [18] Alabama	01/23/2021
	100.0 - 7-7	Tyson Carter	Radford	12/18/2019
	100.0 - 7-7	Reggie Perry	Missouri	02/26/2019
	100.0 - 7-7	Reggie Perry	South Carolina	02/23/2019
	100.0 - 7-7	Quinnndary Weatherspoon	BYU	12/29/2018
	100.0 - 7-7	Quinnndary Weatherspoon	vs. LSU - SEC-T	03/08/2017
12	93.3 - 14-15	Reggie Perry	Arkansas	01/22/2020
	93.3 - 14-15	Quinnndary Weatherspoon	Wofford	12/19/2018

REBOUNDS - ALL GAMES

RANK	REB	PLAYER	OPPONENT	DATE
1	17	Reggie Perry	Kent State	12/30/2019
2	16	Reggie Perry	at South Carolina	03/03/2020
	16	Robert Woodard II	New Orleans	11/17/2019
4	15	Reggie Perry	at LSU	01/11/2020
	15	Schnider Herard	Tennessee	02/04/2017
6	14	Tolu Smith	Florida	01/16/2021
	14	Reggie Perry	Ole Miss	03/07/2020
	14	Reggie Perry	Louisiana Tech	12/05/2019
	14	Reggie Perry	Louisiana-Monroe - ULM	11/14/2019
	14	Reggie Perry	Sam Houston State	11/08/2019
	14	Reggie Perry	at Auburn	03/02/2019
	14	Reggie Perry	Long Beach State	11/16/2018
	14	Quinnndary Weatherspoon	at Louisville - NIT	03/20/2018
	14	Aric Holman	Vanderbilt	01/16/2018
	14	Quinnndary Weatherspoon	at Missouri	01/30/2016

ASSISTS - ALL GAMES

RANK	ASST	PLAYER	OPPONENT	DATE
1	14	Lamar Peters	Nebraska - NIT	03/14/2018
2	13	I.J. Ready	at South Carolina	02/28/2017
3	11	I.J. Ready	vs Northern Colorado	12/23/2015
	11	I.J. Ready	vs Missouri State	11/22/2015
5	10	Tyson Carter	vs. Coastal Carolina	11/24/2019
	10	Lamar Peters	[16] Auburn	01/26/2019
	10	Lamar Peters	at Baylor - NIT	03/18/2018
	10	Quinnndary Weatherspoon	North Dakota State	11/30/2017

STEALS - ALL GAMES

RANK	STL	PLAYER	OPPONENT	DATE
1	6	Tyson Carter	Florida International	11/06/2019
	6	Lamar Peters	Missouri	02/26/2019
	6	Quinnndary Weatherspoon	at Arkansas	02/16/2019
	6	Quinnndary Weatherspoon	Hartford	11/11/2018
4	5	D.J. Stewart Jr.	at Arkansas	02/02/2021
	5	Lamar Peters	Texas A&M	01/14/2017
	5	I.J. Ready	at Arkansas	01/10/2017
	5	I.J. Ready	Oregon State	12/01/2016
	5	I.J. Ready	Northwestern State	11/28/2016
	5	I.J. Ready	South Carolina	02/27/2016

BLOCKS - ALL GAMES

RANK	BLK	PLAYER	OPPONENT	DATE
1	9	Abdul Ado	[8] Auburn	01/04/2020
2	6	Abdul Ado	South Carolina	02/23/2019
3	5	Abdul Ado	at Texas A&M	03/03/2021
	5	Abdul Ado	North Texas	12/04/2020
	5	Abdul Ado	Sam Houston State	11/08/2019
	5	Abdul Ado	Missouri	02/26/2019
	5	Aric Holman	at South Carolina	01/08/2019
	5	Abdul Ado	Stephen F. Austin - SFA	11/22/2017
	5	Aric Holman	Northwestern State	11/28/2016
	5	Aric Holman	Norfolk State	11/11/2016

PLAYER CAREER STATS

NO. 0 JALEN JOHNSON - 2016-17 - FRESHMAN - SAINT LOUIS

OPPONENT	GS	PTS	REB	ASST	BLK	STL
Ball State	10	3	1	0	0	1
Southern Utah	4	2	0	0	0	1
Eastern Illinois	5	3	0	2	1	1
vs. Brigham Young • BYU	3	1	0	0	0	0
vs. Alabama	8	2	1	0	0	0
Samford	7	4	0	1	0	0
Kansas State	4	2	0	0	0	1
at Wichita State	5	5	0	0	0	0
Chicago State	4	3	1	0	0	1
at SIU • Carbondale	3	0	0	0	0	0
SIU • Edwardsville	2	2	1	0	0	0
Winthrop	13	4	1	1	1	1
Rhode Island • URI	4	5	0	0	1	1
at La Salle	0	2	2	0	0	0
Davidson	9	4	1	0	0	0
at Duquesne	• 9	3	1	0	0	0
at George Mason	• 17	10	2	0	1	1
St. Bonaventure	• 8	3	1	0	0	0
at Dayton	• 6	5	0	0	0	0
Massachusetts • UMass	• 14	9	0	1	2	2
at George Washington • GW	• 6	4	1	0	2	2
George Mason	• 8	8	0	1	0	0
North Carolina A&T	• 6	4	2	0	3	3
at St. Bonaventure	• 5	6	0	0	2	2
Duquesne	• 15	7	3	4	0	0
Dayton	• 3	4	2	0	2	2
at Fordham	• 8	3	2	0	2	2
at Va. Commonwealth • VCU	• 17	7	0	2	1	1
Saint Joseph's	• 17	10	0	2	1	1
La Salle	• 4	10	1	1	0	0
at Richmond	• 0	6	1	0	0	0
vs. Duquesne	• 9	4	1	1	0	0
vs. George Washington • GW	• 16	4	0	1	0	0
TOTALS	18	249	149	25	17	23

NO. 0 JALEN JOHNSON - 2017-18 - SOPHOMORE - SAINT LOUIS

OPPONENT	GS	PTS	REB	ASST	BLK	STL
Seattle	• 4	3	1	1	1	1
Rockhurst	• 14	2	2	1	1	1
vs. Virginia Tech	• 7	5	1	0	0	0
vs. Providence	• 2	2	0	0	0	1
Detroit	• 24	3	1	0	0	0
Western Michigan	• 10	4	1	1	0	0
at Butler	• 3	3	0	0	0	0
SIU • Carbondale	• 12	4	0	1	0	0
Houston	• 5	1	1	1	0	0
Murray State	• 10	14	2	1	1	1
at Oregon State [PDX]	• 8	7	0	1	0	0
Campbell	• 17	3	2	1	0	0
Southeast Missouri State	• 3	3	2	0	0	0
at La Salle	• 10	5	0	3	2	2
at Davidson	• 9	4	1	0	2	2
Richmond	• 9	2	1	1	0	0
Rhode Island • URI	• 10	7	0	0	0	0
at George Mason	• 10	5	0	1	1	1
Duquesne	4	2	0	0	0	1
at Massachusetts • UMass	5	3	2	1	0	0
Va. Commonwealth • VCU	0	2	0	0	0	0
Dayton	16	1	0	1	0	0
at Saint Joseph's	11	4	0	0	0	0
Fordham	14	1	1	0	0	0
at St. Bonaventure	9	3	0	0	0	0
La Salle	0	1	0	0	0	0
at Richmond	• 7	3	0	0	0	0
at Dayton	• 2	8	0	0	0	0
George Washington • GW	• 20	6	0	2	0	0
at Duquesne	• 18	3	0	2	1	1
St. Bonaventure	0	6	1	0	0	0
vs. George Washington • GW	• 18	3	1	2	1	1
vs. Davidson	• 10	4	2	0	0	0
TOTALS	24	301	127	22	21	12

NO. 0 JALEN JOHNSON - 2019-20 - RS JUNIOR - LOUISIANA-LAFAYETTE

OPPONENT	GS	PTS	REB	ASST	BLK	STL
Loyola • New Orleans	• 22	9	0	1	1	1
McNeese State	• 21	7	0	5	3	3
at Texas Christian • TCU	• 21	4	1	0	0	0
Youngstown State	• 16	10	1	0	2	2
at Wyoming	• 8	4	0	0	0	0
vs. Detroit	• 18	6	1	0	0	0
vs. UC Irvine • UCI	• 10	5	1	0	0	0
Southeastern Louisiana	• 26	10	2	0	0	0
at Arizona State	• 8	5	0	0	1	1
at Louisiana Tech	• 13	9	0	0	1	1
at Arkansas State	• 10	6	0	0	1	1
Little Rock • UALR	• 26	9	1	0	0	0
UC Santa Barbara	• 12	3	0	1	1	1
South Alabama	• 4	4	0	1	0	0
Troy	• 0	4	1	0	1	1
at Appalachian State	• 13	10	1	0	0	0
at Georgia State	• 12	7	0	0	0	0
at Georgia Southern	• 15	6	2	0	1	1
Texas-Arlington • UTA	• 23	8	1	0	0	0
Texas State	• 18	7	0	1	2	2
Louisiana-Monroe • ULM	• 27	7	2	3	2	2
at Texas-Arlington • UTA	• 15	13	1	0	0	0
at Texas State	• 12	6	0	2	1	1
Georgia State	• 17	10	1	1	0	0
Georgia Southern	• 14	3	2	0	0	0
at South Alabama	• 19	6	0	1	1	1
at Troy	• 20	5	2	2	2	2
at Louisiana-Monroe • ULM	• 15	9	2	0	1	1
Arkansas State	• 12	4	0	0	1	1
at Little Rock • UALR	• 8	3	1	0	0	0
Coastal Carolina	• 19	5	1	2	1	1
Arkansas State [SBT]	• 16	10	0	1	0	0
at Georgia Southern [SBT]	• 21	5	1	0	2	2
TOTALS	33	511	219	25	21	25

NO. 0 JALEN JOHNSON - 2020-21 - RS SENIOR - MSU

OPPONENT	GS	PTS	REB	ASST	BLK	STL
vs. Clemson	5	2	1	0	0	0
vs. Liberty	7	4	2	0	0	0
Texas State	6	4	1	0	0	0
North Texas	10	2	0	0	0	0
Jackson State	3	2	0	1	0	0
vs. Dayton	0	0	0	0	0	0
Central Arkansas	• 15	3	0	1	0	0
Mississippi Valley State	• 10	3	0	0	1	1
at Georgia	• 12	5	0	0	0	0
Kentucky	• 14	2	2	0	0	0
No. 13 Missouri	• 3	2	0	0	0	0
at Vanderbilt	• 10	2	0	1	1	1
Texas A&M	• 6	2	1	0	1	1
Florida	• 3	0	2	0	2	2
Ole Miss	• 3	3	0	1	1	1
at No. 18 Alabama	• 0	0	0	0	0	0
at No. 18 Tennessee	0	1	0	0	1	1
Iowa State	5	0	0	0	0	0
at Arkansas	6	1	0	0	0	0
at South Carolina	DNP					
LSU	DNP					
Vanderbilt	0	0	0	0	0	0
at Ole Miss	0	0	1	0	0	0
South Carolina	0	0	0	0	0	0
No. 6 Alabama	• 7	3	0	0	0	0
at Texas A&M	0	0	0	0	0	0
at Auburn						
TOTALS	11	125	41	10	4	7

NO. 5 IVERSON MOLINAR - 2019-20 - FRESHMAN

OPPONENT	GS	PTS	REB	ASST	BLK	STL
Florida International	• 14	2	2	0	0	0
Sam Houston State	• 2	1	5	1	0	0
Louisiana-Monroe	• 10	2	1	0	0	0
New Orleans	• 10	1	3	1	0	0
vs. Tulane	• 21	2	5	0	0	0
vs. No. 17 Villanova	• 9	1	3	0	1	1
at Coastal Carolina	• 6	2	2	0	0	0
Louisiana Tech	• 7	0	4	0	0	0
vs. Kansas State	8	0	0	0	0	0
Radford	3	0	2	2	0	0
vs. New Mexico State	3	0	0	0	0	0
Kent State	16	3	4	0	0	0
No. 8 Auburn	4	1	0	0	1	1
at Alabama	7	1	1	0	0	0
at LSU	3	1	0	0	0	0
Missouri	4	1	1	0	1	1
Georgia	6	2	1	0	0	0
Arkansas	8	0	0	0	0	0
at Oklahoma [OKC]	4	2	1	0	0	0
at Florida	0	0	0	0	0	0
Tennessee	2	0	0	0	0	0
at No. 15 Kentucky	0	0	0	0	0	0
Vanderbilt	2	2	1	0	0	0
at Ole Miss	0	0	0	0	0	0
at Arkansas	8	1	1	0	0	0
South Carolina	3	1	0	0	0	0
at Texas A&M	5	1	1	0	3	3
Alabama	7	1	0	0	0	0
at Missouri	5	1	0	0	1	1
at South Carolina	3	2	2	0	1	1
Ole Miss	4	1	0	0	0	0
TOTALS	8	184	32	40	4	8

NO. 1 IVERSON MOLINAR - 2020-21 - SOPHOMORE

OPPONENT	GS	PTS	REB	ASST	BLK	STL
vs. Clemson	DNP					
vs. Liberty	DNP					
Texas State	DNP					
North Texas	• 15	5	2	0	1	1
Jackson State	• 21	5	4	0	1	1
vs. Dayton	• 20	3	7	1	2	2
Central Arkansas	• 14	3	1	0	2	2
Mississippi Valley State	• 18	5	5	1	2	2
at Georgia	• 24	3	3	0	0	0
Kentucky	• 17	5	5	0	1	1
No. 13 Missouri	• 20	3	2	0	0	0
at Vanderbilt	• 24	8	1	0	4	4
Texas A&M	• 16	2	4	0	1	1
Florida	• 13	6	3	0	0	0
Ole Miss	• 7	6	3	0	1	1
at No. 18 Alabama	• 19	2	1	0	3	3
at No. 18 Tennessee	• 16	3	1	0	1	1
Iowa State	• 20	3	1	0	0	0
at Arkansas	• 6	3	3	0	0	0
at South Carolina	• 16	4	4	0	0	0
LSU	• 16	0	4	0	0	0
Vanderbilt	• 19	6	1	0	2	2
at Ole Miss	• 17	3	0	0	2	2
South Carolina	9	1	1	0	1	1
No. 6 Alabama	• 11	6	0	1	0	0
at Texas A&M	• 18	5	3	0	1	1
at Auburn						
TOTALS	22	376	90	59	3	25

PLAYER CAREER STATS

NO. 2 JAVIAN DAVIS • 2019-20 • RS FRESHMAN • ALABAMA

OPPONENT	GS	PTS	REB	ASST	BLK	STL
Pennsylvania • Penn	2	2	0	0	0	0
Florida Atlantic • FAU	• 19	9	2	0	1	1
at Rhode Island • URI	• 11	7	1	0	0	0
Furman	• 10	5	0	1	1	1
vs. No. 6 North Carolina	• 5	5	1	0	2	2
vs. Iowa State	7	5	2	0	0	0
vs. Southern Miss • USM	• 6	4	1	0	3	3
Stephen F. Austin • SFA	• 11	2	0	0	2	2
at No. 21 Penn State	• 8	4	0	0	0	0
at Samford	• 6	5	1	2	2	2
vs. Belmont	12	6	0	0	0	0
Richmond	• 2	2	1	0	0	0
at Florida	0	4	0	0	0	0
Mississippi State	4	4	1	1	0	0
at No. 14 Kentucky	4	3	0	1	1	1
No. 4 Auburn	1	3	1	0	0	0
Missouri	2	1	0	0	0	0
at Vanderbilt	2	7	0	3	1	1
Kansas State	0	0	0	0	1	1
at No. 22 LSU	5	1	0	1	0	0
Arkansas	• 11	2	1	3	0	0
Tennessee	• 8	3	0	1	1	1
at Georgia	• 13	8	0	0	1	1
at No. 11 Auburn	• 0	3	0	0	0	0
No. 25 LSU	0	1	0	0	0	0
Texas A&M	0	0	0	0	1	1
at Ole Miss	10	4	1	0	0	0
at Mississippi State	2	3	0	0	0	0
South Carolina	• 20	10	1	0	1	1
Vanderbilt	3	3	0	0	1	1
at Missouri	2	2	0	0	0	0
TOTALS	14	186	118	14	13	19

NO. 2 JAVIAN DAVIS • 2020-21 • RS SOPHOMORE • MSU

OPPONENT	GS	PTS	REB	ASST	BLK	STL
vs. Clemson	3	7	0	0	0	1
vs. Liberty	0	3	2	0	0	0
Texas State	7	8	0	1	0	0
North Texas	2	3	1	1	0	0
Jackson State	11	5	1	0	1	1
vs. Dayton	2	7	0	0	1	1
Central Arkansas	9	8	0	0	0	0
Mississippi Valley State	4	3	1	0	1	1
at Georgia	2	4	1	0	0	0
Kentucky	5	7	2	0	1	1
No. 13 Missouri	DNP					
at Vanderbilt	DNP					
Texas A&M	DNP					
Florida	DNP					
Ole Miss	2	2	1	1	1	2
at No. 18 Alabama	2	4	0	1	0	0
at No. 18 Tennessee	0	1	0	0	0	0
Iowa State	2	6	0	1	0	0
at Arkansas	0	3	1	0	0	0
at South Carolina	0	1	0	0	0	0
LSU	0	1	1	0	0	0
Vanderbilt	1	2	1	0	0	0
at Ole Miss	4	0	1	0	0	0
South Carolina	4	5	2	0	2	2
No. 6 Alabama	0	0	0	0	0	0
at Texas A&M	0	0	0	0	0	0
at Auburn						
TOTALS	0	60	80	15	5	9

NO. 3 D.J. STEWART JR. • 2019-20 • RS FRESHMAN

OPPONENT	GS	PTS	REB	ASST	BLK	STL
Florida International • FIU	8	2	2	0	3	3
Sam Houston State	15	1	2	0	1	1
Louisiana-Monroe • ULM	10	5	0	0	1	1
New Orleans	13	0	1	0	0	0
vs. Tulane	5	3	3	0	1	1
vs. No. 17 Villanova	8	4	0	0	1	1
at Coastal Carolina	11	2	2	2	0	1
Louisiana Tech	7	1	3	0	1	1
vs. Kansas State	• 10	1	2	1	2	2
Radford	• 10	3	3	0	0	0
vs. New Mexico State	0	0	4	0	1	1
Kent State	12	2	2	0	1	1
No. 8 Auburn	3	2	0	0	0	0
at Alabama	2	3	1	0	0	0
at LSU	9	1	0	0	1	1
Missouri	• 0	1	2	0	1	1
Georgia	• 2	1	1	1	2	2
Arkansas	• 14	4	0	2	1	1
at Oklahoma • OU [OKC]	• 12	8	2	0	0	0
at Florida	• 4	3	0	0	1	1
Tennessee	• 20	4	1	0	0	0
at No. 15 Kentucky	• 15	1	0	0	1	1
Vanderbilt	• 7	4	1	0	1	1
at Ole Miss	• 16	4	1	0	1	1
at Arkansas	• 10	3	0	0	2	2
South Carolina	• 16	2	3	0	1	1
at Texas A&M	• 2	4	5	0	2	2
Alabama	• 6	3	2	1	3	3
at Missouri	• 8	3	1	0	0	0
at South Carolina	• 2	2	3	0	2	2
Ole Miss	7	5	2	0	0	0
TOTALS	17	264	79	49	7	31

NO. 3 D.J. STEWART JR. • 2020-21 • RS SOPHOMORE

OPPONENT	GS	PTS	REB	ASST	BLK	STL
vs. Clemson	• 12	6	2	0	2	2
vs. Liberty	• 20	3	4	0	0	0
Texas State	• 23	3	2	0	0	0
North Texas	• 16	3	0	0	1	1
Jackson State	• 11	0	2	0	0	0
vs. Dayton	• 32	2	2	0	0	0
Central Arkansas	• 17	6	5	0	1	1
Mississippi Valley State	• 15	3	0	0	1	1
at Georgia	• 18	7	2	0	0	0
Kentucky	• 19	5	3	0	2	2
No. 13 Missouri	• 24	3	4	0	3	3
at Vanderbilt	• 16	2	3	0	1	1
Texas A&M	• 9	4	4	2	1	1
Florida	• 11	4	3	0	2	2
Ole Miss	• 18	3	0	0	0	0
at No. 18 Alabama	• 27	3	2	1	4	4
at No. 18 Tennessee	• 11	0	1	0	1	1
Iowa State	• 17	3	5	0	2	2
at Arkansas	• 8	3	3	0	5	5
at South Carolina	• 29	3	1	0	3	3
LSU	• 5	1	4	0	1	1
Vanderbilt	• 9	1	3	0	2	2
at Ole Miss	• 16	4	6	1	2	2
South Carolina	• 15	4	5	0	1	1
No. 6 Alabama	• 15	1	4	1	1	1
at Texas A&M	• 14	5	1	1	1	1
at Auburn						
TOTALS	26	427	81	72	6	37

NO. 4 CAMERON MATTHEWS • FRESHMAN

OPPONENT	GS	PTS	REB	ASST	BLK	STL
vs. Clemson	• 8	5	0	0	0	3
vs. Liberty	• 2	2	2	0	1	1
Texas State	• 0	3	5	0	2	2
North Texas	• 0	2	3	0	0	0
Jackson State	• 2	4	2	1	1	1
vs. Dayton	• 5	2	1	1	1	2
Central Arkansas	5	2	2	1	0	0
Mississippi Valley State	2	3	3	0	1	1
at Georgia	2	2	1	0	2	2
Kentucky	2	4	1	0	2	2
No. 13 Missouri	4	3	0	1	0	0
at Vanderbilt	1	0	0	0	1	1
Texas A&M	5	3	1	1	0	0
Florida	2	4	1	0	0	0
Ole Miss	0	0	2	0	1	1
at No. 18 Alabama	6	7	0	0	2	2
at No. 18 Tennessee	• 4	2	0	1	1	1
Iowa State	• 2	2	1	1	1	1
at Arkansas	0	2	0	0	0	0
at South Carolina	0	2	0	0	0	0
LSU	DNP					
Vanderbilt	0	0	2	1	0	0
at Ole Miss	0	3	0	0	0	0
South Carolina	0	3	0	0	0	0
No. 6 Alabama	0	0	0	0	0	0
at Texas A&M	DNP					
at Auburn						
TOTALS	8	52	60	27	8	20

NO. 5 DEIVON SMITH • FRESHMAN

OPPONENT	GS	PTS	REB	ASST	BLK	STL
vs. Clemson	• 2	4	1	0	1	1
vs. Liberty	• 10	5	5	1	2	2
Texas State	• 2	5	3	1	0	0
North Texas	4	3	0	0	0	0
Jackson State	5	5	2	0	2	2
vs. Dayton	2	1	3	0	1	1
Central Arkansas	0	1	2	0	0	0
Mississippi Valley State	1	7	4	0	0	0
at Georgia	13	3	3	1	2	2
Kentucky	2	0	0	0	1	1
No. 13 Missouri	6	4	3	0	2	2
at Vanderbilt	4	3	4	0	0	0
Texas A&M	2	2	0	0	2	2
Florida	5	6	4	0	1	1
Ole Miss	2	1	3	0	0	0
at No. 18 Alabama	5	2	2	0	0	0
at No. 18 Tennessee	6	4	5	0	1	1
Iowa State	10	3	9	0	1	1
at Arkansas	• 0	4	1	1	1	1
at South Carolina	• 8	6	5	1	1	1
LSU	• 12	1	1	0	1	1
Vanderbilt	9	6	6	0	1	1
at Ole Miss	6	2	2	0	2	2
South Carolina	• 6	3	3	0	2	2
No. 6 Alabama	2	3	4	0	2	2
at Texas A&M	7	8	6	0	0	0
at Auburn						
TOTALS	7	131	92	81	5	26

PLAYER CAREER STATS

NO. 11 ANDERSSON GARCIA - FRESHMAN

OPPONENT	GS	PTS	REB	ASST	BLK	STL
vs. Clemson	0	0	0	0	0	0
vs. Liberty	0	0	0	0	0	0
Texas State	0	3	0	0	0	0
North Texas	DNP					
Jackson State	2	2	0	1	1	1
vs. Dayton	DNP					
Central Arkansas	3	0	0	0	0	0
Mississippi Valley State	2	1	1	0	0	1
at Georgia	DNP					
Kentucky	DNP					
No. 13 Missouri	DNP					
at Vanderbilt	DNP					
Texas A&M	DNP					
Florida	DNP					
Ole Miss	DNP					
at No. 18 Alabama	DNP					
at No. 18 Tennessee	DNP					
Iowa State	5	0	2	0	0	1
at Arkansas	DNP					
at South Carolina	DNP					
LSU	DNP					
Vanderbilt	DNP					
at Ole Miss	DNP					
South Carolina	4	1	0	0	0	0
No. 6 Alabama	DNP					
at Texas A&M	DNP					
at Auburn						
TOTALS	0	16	7	3	1	3

NO. 20 DEREK FOUNTAIN - FRESHMAN

OPPONENT	GS	PTS	REB	ASST	BLK	STL
vs. Clemson	DNP					
vs. Liberty	DNP					
Texas State	0	0	0	0	0	0
North Texas	DNP					
Jackson State	2	1	0	0	0	0
vs. Dayton	DNP					
Central Arkansas	DNP					
Mississippi Valley State	0	2	0	0	0	0
at Georgia	DNP					
Kentucky	DNP					
No. 13 Missouri	DNP					
at Vanderbilt	DNP					
Texas A&M	DNP					
Florida	DNP					
Ole Miss	DNP					
at No. 18 Alabama	DNP					
at No. 18 Tennessee	DNP					
Iowa State	7	0	0	0	0	0
at Arkansas	7	4	0	1	0	0
at South Carolina	9	4	2	2	1	1
LSU	20	7	2	1	1	1
Vanderbilt	2	2	0	0	1	1
at Ole Miss	2	3	3	0	1	1
South Carolina	7	3	2	2	0	0
No. 6 Alabama	3	2	1	0	0	0
at Texas A&M	2	5	2	1	0	0
at Auburn						
TOTALS	4	61	33	12	7	4

NO. 24 ABDUL ADO - 2017-18 - RS FRESHMAN

OPPONENT	GS	PTS	REB	ASST	BLK	STL
Alabama State	DNP					
Florida A&M • FAMU	12	7	0	3	1	1
Green Bay	12	11	1	2	1	1
Stephen F. Austin • SFA	4	4	0	5	1	1
Jacksonville State	9	8	0	3	1	1
North Dakota State	5	4	0	0	2	2
Dayton	5	3	0	0	0	0
North Georgia	4	3	0	4	1	1
at No. 25 Cincinnati	0	4	0	3	4	4
UT Martin	6	12	0	3	1	1
Little Rock • UALR	6	13	1	3	2	2
vs. Southern Miss • USM	8	5	3	0	1	1
North Florida • UNF	5	9	0	2	1	1
No. 22 Arkansas	8	9	0	4	1	1
at Ole Miss	5	4	0	1	1	1
at Florida	12	10	1	1	0	0
No. 22 Auburn	10	11	0	2	2	2
Vanderbilt	9	6	1	1	1	1
at Alabama	11	4	0	1	0	0
at Kentucky	2	5	0	1	0	0
Missouri	12	7	0	0	1	1
at South Carolina	16	9	0	4	0	0
Georgia	7	6	1	2	0	0
Alabama	8	5	0	3	0	0
at Missouri	11	7	0	1	0	0
at Vanderbilt	15	7	2	1	2	2
Ole Miss	5	4	0	1	0	0
at Texas A&M	19	9	0	2	0	0
South Carolina	2	3	0	3	0	0
No. 16 Tennessee	3	1	1	1	1	2
at LSU	6	5	0	2	0	0
vs. LSU	3	3	0	3	1	1
vs. No. 13 Tennessee	4	8	0	0	0	0
Nebraska	15	9	1	1	0	0
at Baylor	3	1	0	1	0	0
at Louisville	7	7	1	3	1	1
vs. Penn State	13	8	0	0	0	0
TOTALS	36	282	231	13	67	28

NO. 24 ABDUL ADO - 2018-19 - RS SOPHOMORE

OPPONENT	GS	PTS	REB	ASST	BLK	STL
Austin Peay	11	4	0	3	0	0
Hartford	2	10	1	0	2	2
Long Beach State	2	8	0	2	2	2
vs. Arizona State	2	5	2	3	0	0
vs. Saint Mary's	DNP					
Alcorn State	DNP					
at Dayton	10	4	0	0	0	0
McNeese State	7	2	1	1	0	0
vs. Clemson	4	3	0	0	0	0
Cincinnati	3	4	0	0	1	1
Wofford	3	6	0	2	1	1
vs. Wright State	DNP					
Brigham Young • BYU	7	3	2	4	0	0
at South Carolina	12	5	0	3	2	2
Ole Miss	6	11	0	2	2	2
Florida	4	5	0	2	1	1
at Vanderbilt	4	3	0	2	1	1
at No. 8 Kentucky	0	3	0	3	0	0
No. 16 Auburn	8	3	0	1	1	1
at Alabama	3	7	0	3	0	0
at Ole Miss	4	3	0	1	1	1
No. 21 LSU	2	3	0	1	0	0
No. 5 Kentucky	6	4	0	2	0	0
Alabama	10	1	0	2	2	2
at Arkansas	5	7	1	0	1	1
at Georgia	7	6	0	1	1	1
South Carolina	7	4	1	6	0	0
Missouri	2	2	2	5	1	1
at Auburn	0	4	0	0	0	0
at No. 5 Tennessee	2	2	1	0	0	0
Texas A&M	3	6	0	3	0	0

OPPONENT	GS	PTS	REB	ASST	BLK	STL
vs. Texas A&M	7	4	1	0	0	0
vs. No. 8 Tennessee	2	4	1	2	0	0
vs. Liberty	0	4	0	3	1	1
TOTALS	30	145	140	13	57	20

NO. 24 ABDUL ADO - 2019-20 - RS JUNIOR

OPPONENT	GS	PTS	REB	ASST	BLK	STL
Florida International • FIU	6	4	1	2	0	0
Sam Houston State	0	6	0	5	1	0
Louisiana-Monroe • ULM	6	7	1	4	0	0
New Orleans	1	2	2	0	2	2
vs. Tulane	2	9	2	0	0	0
vs. No. 17 Villanova	2	2	1	0	0	0
at Coastal Carolina	4	4	0	1	0	0
Louisiana Tech	9	8	0	0	0	0
vs. Kansas State	13	9	0	3	0	0
Radford	17	12	1	0	1	1
vs. New Mexico State	4	7	0	0	0	0
Kent State	4	7	0	1	1	1
No. 8 Auburn	6	11	0	9	2	2
at Alabama	3	8	0	2	0	0
at LSU	12	12	0	0	0	0
Missouri	6	4	1	1	0	0
Georgia	4	6	1	4	0	0
Arkansas	2	5	0	0	0	0
at Oklahoma • OU [OKC]	4	5	1	1	1	1
at Florida	6	9	0	3	1	1
Tennessee	6	6	2	0	0	0
at No. 15 Kentucky	7	11	0	4	0	0
Vanderbilt	4	3	2	0	1	1
at Ole Miss	3	6	2	2	0	0
at Arkansas	2	7	0	2	0	0
South Carolina	14	7	0	1	0	0
at Texas A&M	6	6	0	2	1	1
Alabama	8	5	0	2	3	3
at Missouri	6	7	0	2	0	0
at South Carolina	5	5	1	3	1	1
Ole Miss	5	9	2	4	1	1
TOTALS	31	177	209	20	58	16

NO. 24 ABDUL ADO - RS SENIOR

OPPONENT	GS	PTS	REB	ASST	BLK	STL
vs. Clemson	0	7	1	0	0	0
vs. Liberty	14	5	1	1	0	0
Texas State	7	5	1	2	0	0
North Texas	6	9	0	5	2	2
Jackson State	4	8	2	1	0	0
vs. Dayton	2	7	0	0	1	1
Central Arkansas	6	5	0	2	1	1
Mississippi Valley State	4	3	0	1	1	1
at Georgia	5	8	2	3	2	2
Kentucky	5	5	1	4	3	3
No. 13 Missouri	6	7	1	3	0	0
at Vanderbilt	8	8	1	1	0	0
Texas A&M	4	5	0	1	1	1
Florida	11	9	1	3	1	1
Ole Miss	4	9	1	3	1	1
at No. 18 Alabama	6	1	0	3	1	1
at No. 18 Tennessee	6	12	0	1	1	1
Iowa State	0	7	1	0	0	0
at Arkansas	2	1	0	2	0	0
at South Carolina	2	7	0	2	1	1
LSU	2	6	3	0	0	0
Vanderbilt	4	1	0	2	1	1
at Ole Miss	9	7	0	1	0	0
South Carolina	11	8	0	3	1	1
No. 6 Alabama	9	9	1	4	1	1
at Texas A&M	8	6	1	5	0	0
at Auburn						
TOTALS	26	145	165	18	53	19

PLAYER CAREER STATS

NO. 32 QUINTEN POST - 2019-20 - FRESHMAN

OPPONENT	GS	PTS	REB	ASST	BLK	STL
Florida International • FIU	DNP					
Sam Houston State	DNP					
Louisiana-Monroe • ULM		0	0	0	0	0
New Orleans		2	3	0	0	0
vs. Tulane	DNP					
vs. No. 17 Villanova	DNP					
at Coastal Carolina		2	2	0	0	0
Louisiana Tech	DNP					
vs. Kansas State	DNP					
Radford	DNP					
vs. New Mexico State	DNP					
Kent State		3	0	0	1	0
No. 8 Auburn	DNP					
at Alabama	DNP					
at LSU	DNP					
Missouri		0	3	1	0	0
Georgia		2	2	0	0	0
Arkansas	DNP					
at Oklahoma • OU [OKC]	DNP					
at Florida	DNP					
Tennessee		0	0	0	0	0
at No. 15 Kentucky	DNP					
Vanderbilt	DNP					
at Ole Miss	DNP					
at Arkansas	DNP					
South Carolina	DNP					
at Texas A&M	DNP					
Alabama	DNP					
at Missouri	DNP					
at South Carolina	DNP					
Ole Miss		0	2	0	0	0
TOTALS	0	9	12	1	1	0

NO. 32 QUINTEN POST - 2020-21 - SOPHOMORE

OPPONENT	GS	PTS	REB	ASST	BLK	STL
vs. Clemson		0	0	0	0	0
vs. Liberty	DNP					
Texas State		9	5	3	2	0
North Texas		4	2	0	0	0
Jackson State		0	2	0	0	0
vs. Dayton		6	1	0	0	1
Central Arkansas		2	1	0	0	0
Mississippi Valley State		10	1	1	0	0
at Georgia		0	0	0	2	0
Kentucky		2	2	0	0	0
No. 13 Missouri		0	1	0	0	0
at Vanderbilt		3	3	0	0	0
Texas A&M		5	3	0	1	0
Florida		0	0	0	0	0
Ole Miss	DNP					
at No. 18 Alabama		0	1	0	0	0
at No. 18 Tennessee		5	10	0	2	2
Iowa State		7	6	0	1	1
at Arkansas		6	2	1	0	2
at South Carolina		2	4	1	1	1
LSU		1	0	1	0	0
Vanderbilt		0	3	1	1	1
at Ole Miss		0	0	0	0	0
South Carolina		4	5	1	1	0
No. 6 Alabama		0	1	0	1	0
at Texas A&M		6	2	0	0	0
at Auburn						
TOTALS	0	72	55	9	12	8

NO. 35 TOLU SMITH - 2018-19 - FRESHMAN - WESTERN KENTUCKY

OPPONENT	GS	PTS	REB	ASST	BLK	STL
at No. 25 Washington		3	0	0	0	0
UT Martin		6	7	0	0	0
vs. Valparaiso • Valpo		4	2	0	0	0
vs. West Virginia		9	2	1	0	0
vs. Central Florida • UCF		0	2	0	0	0
at Indiana State		0	1	0	0	0
Tennessee State		6	2	1	1	0
at Missouri State		2	0	0	0	0
at Arkansas		6	4	0	0	0
Troy		0	2	0	0	0
at Belmont		6	3	1	0	0
Saint Mary's		4	2	0	2	0
No. 15 Wisconsin		0	0	0	1	0
at Charlotte		4	3	0	2	0
at Old Dominion • ODU		2	1	0	0	0
at Marshall		6	3	0	1	0
Florida International • FIU		6	3	1	0	0
Florida Atlantic • FAU		1	1	1	0	0
Marshall [C-USA]		0	1	0	0	0
at Southern Miss • USM		0	1	0	0	0
at Louisiana Tech		5	9	1	2	0
Texas-San Antonio • UTSA		5	5	0	0	1
Texas-El Paso • UTEP		4	2	0	0	0
at Rice		4	3	0	0	0
at North Texas		4	3	0	0	0
Middle Tennessee		2	1	0	0	0
Alabama-Birmingham • UAB		4	5	0	0	1
at Old Dominion • ODU		4	1	0	0	0
at Alabama-Birmingham • UAB		4	2	0	0	0
Southern Miss • USM		4	3	0	0	0
Texas-San Antonio • UTSA		2	1	1	0	0
vs. North Texas		5	5	1	1	0
vs. Southern Miss • USM		0	4	0	0	1
vs. Old Dominion • ODU		0	0	0	0	0
TOTALS	0	112	89	8	10	3

NO. 35 TOLU SMITH - 2020-21 - RS SOPHOMORE - MSU

OPPONENT	GS	PTS	REB	ASST	BLK	STL
vs. Clemson		12	10	1	2	0
vs. Liberty		20	7	1	2	0
Texas State		12	5	1	1	0
North Texas		12	8	0	1	0
Jackson State		19	12	1	0	0
vs. Dayton		13	7	0	0	0
Central Arkansas		10	10	0	1	0
Mississippi Valley State		13	12	2	0	0
at Georgia		7	6	3	1	2
Kentucky		7	12	2	3	0
No. 13 Missouri		15	9	1	1	1
at Vanderbilt		18	8	0	1	0
Texas A&M		8	6	1	1	0
Florida		27	14	0	3	0
Ole Miss		10	6	2	0	0
at No. 18 Alabama		8	9	2	0	3
at No. 18 Tennessee		5	6	0	0	1
Iowa State		16	7	2	0	2
at Arkansas		10	5	1	0	1
at South Carolina		9	8	1	0	0
LSU		24	11	2	1	0
Vanderbilt		7	6	0	1	0
at Ole Miss		12	6	2	0	1
South Carolina		9	13	2	0	0
No. 6 Alabama		12	13	0	0	1
at Texas A&M		8	6	5	1	1
at Auburn						
TOTALS	26	323	222	32	20	13

NO. 55 KEONDRE MONTGOMERY - FRESHMAN

OPPONENT	GS	PTS	REB	ASST	BLK	STL
vs. Clemson	DNP					
vs. Liberty	DNP					
Texas State		2	0	1	0	0
North Texas	DNP					
Jackson State		0	1	1	0	0
vs. Dayton	DNP					
Central Arkansas		0	0	1	0	0
Mississippi Valley State		5	0	0	0	0
at Georgia	DNP					
Kentucky	DNP					
No. 13 Missouri	DNP					
at Vanderbilt	DNP					
Texas A&M	DNP					
Florida	DNP					
Ole Miss	DNP					
at No. 18 Alabama	DNP					
at No. 18 Tennessee	DNP					
Iowa State		2	1	0	0	0
at Arkansas	DNP					
at South Carolina	DNP					
LSU	DNP					
Vanderbilt	DNP					
at Ole Miss	DNP					
South Carolina		0	0	0	0	1
No. 6 Alabama	DNP					
at Texas A&M	DNP					
at Auburn						
TOTALS	0	9	2	3	0	1

NO. 21 JUSTIN RUMPH - 2019-20 - JUNIOR

OPPONENT	GS	PTS	REB	ASST	BLK	STL
Florida International • FIU	DNP					
Sam Houston State	DNP					
Louisiana-Monroe • ULM	DNP					
New Orleans	DNP					
vs. Tulane	DNP					
vs. No. 17 Villanova	DNP					
at Coastal Carolina	DNP					
Louisiana Tech	DNP					
vs. Kansas State	DNP					
Radford	DNP					
vs. New Mexico State	DNP					
Kent State	DNP					
No. 8 Auburn	DNP					
at Alabama	DNP					
at LSU	DNP					
Missouri	DNP					
Georgia	DNP					
Arkansas	DNP					
at Oklahoma • OU [OKC]	DNP					
at Florida	DNP					
Tennessee	DNP					
at No. 15 Kentucky	DNP					
Vanderbilt	DNP					
at Ole Miss	DNP					
at Arkansas	DNP					
South Carolina	DNP					
at Texas A&M	DNP					
Alabama	DNP					
at Missouri	DNP					
at South Carolina	DNP					
Ole Miss	DNP					
TOTALS	0	0	0	0	0	0

PLAYER CAREER STATS

NO. 21 JUSTIN RUMPH - RS JUNIOR

OPPONENT	GS	PTS	REB	ASST	BLK	STL
vs. Clemson	DNP					
vs. Liberty	DNP					
Texas State	DNP					
North Texas	DNP					
Jackson State	DNP					
vs. Dayton	DNP					
Central Arkansas	DNP					
Mississippi Valley State	3	1	0	0	0	0
at Georgia	DNP					
Kentucky	DNP					
No. 13 Missouri	DNP					
at Vanderbilt	DNP					
Texas A&M	DNP					
Florida	DNP					
Ole Miss	DNP					
at No. 18 Alabama	DNP					
at No. 18 Tennessee	DNP					
Iowa State	DNP					
at Arkansas	DNP					
at South Carolina	DNP					
LSU	DNP					
Vanderbilt	DNP					
at Ole Miss	DNP					
South Carolina	DNP					
No. 6 Alabama	DNP					
at Texas A&M	DNP					
at Auburn						
TOTALS	0	3	0	0	0	0

NO. 25 ISAAC STANSBURY - 2019-20 - FRESHMAN

OPPONENT	GS	PTS	REB	ASST	BLK	STL
Florida International • FIU	DNP					
Sam Houston State	DNP					
Louisiana-Monroe • ULM	DNP					
New Orleans	DNP					
vs. Tulane	DNP					
vs. No. 17 Villanova	DNP					
at Coastal Carolina	DNP					
Louisiana Tech	DNP					
vs. Kansas State	DNP					
Radford	DNP					
vs. New Mexico State	DNP					
Kent State	DNP					
No. 8 Auburn	DNP					
at Alabama	DNP					
at LSU	DNP					
Missouri	DNP					
Georgia	DNP					
Arkansas	DNP					
at Oklahoma • OU [OKC]	DNP					
at Florida	DNP					
Tennessee	DNP					
at No. 15 Kentucky	DNP					
Vanderbilt	DNP					
at Ole Miss	DNP					
at Arkansas	DNP					
South Carolina	DNP					
at Texas A&M	DNP					
Alabama	DNP					
at Missouri	DNP					
at South Carolina	DNP					
Ole Miss	DNP					
TOTALS	0	0	0	0	0	0

NO. 25 ISAAC STANSBURY - 2020-21 - SOPHOMORE

OPPONENT	GS	PTS	REB	ASST	BLK	STL
vs. Clemson	DNP					
vs. Liberty	DNP					
Texas State	DNP					
North Texas	DNP					
Jackson State	DNP					
vs. Dayton	DNP					
Central Arkansas	DNP					
Mississippi Valley State	0	0	1	0	1	1
at Georgia	DNP					
Kentucky	DNP					
No. 13 Missouri	DNP					
at Vanderbilt	DNP					
Texas A&M	DNP					
Florida	DNP					
Ole Miss	DNP					
at No. 18 Alabama	DNP					
at No. 18 Tennessee	DNP					
Iowa State	0	0	0	0	0	1
at Arkansas	DNP					
at South Carolina	DNP					
LSU	DNP					
Vanderbilt	DNP					
at Ole Miss	DNP					
South Carolina	DNP					
No. 6 Alabama	DNP					
at Texas A&M	DNP					
at Auburn						
TOTALS	0	0	0	1	0	2

NO. 30 ANDREW JUNKIN - 2019-20 - RS FRESHMAN

OPPONENT	GS	PTS	REB	ASST	BLK	STL
Florida International • FIU	DNP					
Sam Houston State	DNP					
Louisiana-Monroe • ULM	DNP					
New Orleans	0	0	0	0	0	0
vs. Tulane	DNP					
vs. No. 17 Villanova	DNP					
at Coastal Carolina	0	0	0	1	0	0
Louisiana Tech	DNP					
vs. Kansas State	DNP					
Radford	DNP					
vs. New Mexico State	DNP					
Kent State	DNP					
No. 8 Auburn	DNP					
at Alabama	DNP					
at LSU	DNP					
Missouri	0	0	0	0	0	0
Georgia	DNP					
Arkansas	DNP					
at Oklahoma • OU [OKC]	DNP					
at Florida	DNP					
Tennessee	DNP					
at No. 15 Kentucky	DNP					
Vanderbilt	DNP					
at Ole Miss	DNP					
at Arkansas	DNP					
South Carolina	DNP					
at Texas A&M	DNP					
Alabama	DNP					
at Missouri	DNP					
at South Carolina	DNP					
Ole Miss	DNP					
TOTALS	0	0	0	0	1	0

NO. 30 ANDREW JUNKIN - 2020-21 - RS SOPHOMORE

OPPONENT	GS	PTS	REB	ASST	BLK	STL
vs. Clemson	DNP					
vs. Liberty	DNP					
Texas State	DNP					
North Texas	DNP					
Jackson State	2	0	0	0	0	0
vs. Dayton	DNP					
Central Arkansas	DNP					
Mississippi Valley State	0	0	0	0	0	0
at Georgia	DNP					
Kentucky	DNP					
No. 13 Missouri	DNP					
at Vanderbilt	DNP					
Texas A&M	DNP					
Florida	DNP					
Ole Miss	DNP					
at No. 18 Alabama	DNP					
at No. 18 Tennessee	DNP					
Iowa State	2	0	0	1	1	0
at Arkansas	DNP					
at South Carolina	DNP					
LSU	DNP					
Vanderbilt	DNP					
at Ole Miss	DNP					
South Carolina	DNP					
No. 6 Alabama	DNP					
at Texas A&M	DNP					
at Auburn						
TOTALS	0	4	0	0	1	0

NO. 33 REGGIE MORRIS - 2020-21 - FRESHMAN

OPPONENT	GS	PTS	REB	ASST	BLK	STL
vs. Clemson	DNP					
vs. Liberty	DNP					
Texas State	0	1	0	0	0	0
North Texas	DNP					
Jackson State	0	0	0	0	0	0
vs. Dayton	DNP					
Central Arkansas	DNP					
Mississippi Valley State	0	0	1	0	0	0
at Georgia	DNP					
Kentucky	DNP					
No. 13 Missouri	DNP					
at Vanderbilt	DNP					
Texas A&M	DNP					
Florida	DNP					
Ole Miss	DNP					
at No. 18 Alabama	DNP					
at No. 18 Tennessee	DNP					
Iowa State	0	0	0	0	0	0
at Arkansas	DNP					
at South Carolina	DNP					
LSU	DNP					
Vanderbilt	DNP					
at Ole Miss	DNP					
South Carolina	DNP					
Alabama	DNP					
at Texas A&M	DNP					
at Auburn						
TOTALS	0	0	1	1	0	0

PLAYER SEASON & CAREER HIGHS

NO. 0 JALEN JOHNSON

2020-21 SEASON	CAREER
15 • Central Arkansas • 12/16/20	PTS 27 • Louisiana-Monroe • ULM • 01/25/20 • ULL
5 • at Georgia • 12/30/20	REB 14 • Murray State • 12/12/17 • SLU
4 • 2x • Last: Kentucky • 01/02/21	FGM 10 • Southeastern Louisiana • 12/03/19 • ULL
3 • 4x • Last: at Vanderbilt • 01/09/21	3-PT FGM 5 • 2x • Last: at Duquesne • 02/28/18 • SLU
6 • 2x • Last: Central Arkansas • 12/16/20	FTM 10 • Louisiana-Monroe • ULM • 01/25/20 • ULL
2 • 3x • Last: Florida • 01/16/21	ASST 3 • Duquesne • 02/11/17 • SLU
1 • 4x • Last: Ole Miss • 01/19/21	BLK 5 • McNeese State • 11/09/19 • ULL
2 • Florida • 01/16/21	STL 3 • 2x • Last: McNeese State • 11/09/19 • ULL
38 • Kentucky • 01/02/21	MIN 40 • 6x • Last: at Texas-Arlington • UTA • 01/30/20 • ULL

NO. 1 IVERSON MOLINAR

2020-21 SEASON	CAREER
24 • 2x • Last: at Vanderbilt • 01/09/21	PTS 24 • 2x • Last: at Vanderbilt • 01/09/21
8 • at Vanderbilt • 01/09/21	REB 8 • at Vanderbilt • 01/09/21
10 • vs. Dayton • 12/12/20	FGM 10 • vs. Dayton • 12/12/20
5 • Jackson State • 12/08/20	3-PT FGM 5 • Jackson State • 12/08/20
8 • at No. 18 Alabama • 01/23/21	FTM 8 • at No. 18 Alabama • 01/23/21
7 • vs. Dayton • 12/12/20	ASST 7 • vs. Dayton • 12/12/20
1 • 3x • Last: No. 6 Alabama • 02/27/21	BLK 2 • Radford • 12/18/19
4 • at Vanderbilt • 01/09/21	STL 4 • at Vanderbilt • 01/09/21
44 • Kentucky • 01/02/21	MIN 44 • Kentucky • 01/02/21

NO. 2 JAVIAN DAVIS

2020-21 SEASON	CAREER
11 • Jackson State • 12/08/20	PTS 20 • South Carolina • 02/29/20 • BAMA
8 • 2x • Last: Central Arkansas • 12/16/20	REB 10 • South Carolina • 02/29/20 • BAMA
3 • 2x • Last: Central Arkansas • 12/16/20	FGM 6 • Florida Atlantic • FAU • 11/11/19 • BAMA
1 • 2x • Last: Jackson State • 12/08/20	3-PT FGM 1 • 4x • Last: Jackson State • 12/08/20 • MSU
8 • Jackson State • 12/08/20	FTM 11 • South Carolina • 02/29/20 • BAMA
2 • 3x • Last: South Carolina • 02/24/21	ASST 2 • 5x • Last: South Carolina • 02/24/21 • MSU
1 • 5x • Last: Iowa State • 01/30/21	BLK 3 • 2x • Last: Arkansas • 02/01/20 • BAMA
2 • 3x • Last: South Carolina • 02/24/21	STL 3 • vs. Southern Miss • USM • 11/29/19 • BAMA
27 • Kentucky • 01/02/21	MIN 31 • South Carolina • 02/29/20 • BAMA

NO. 3 D.J. STEWART JR.

2020-21 SEASON	CAREER
32 • vs. Dayton • 12/12/20	PTS 32 • vs. Dayton • 12/12/20
7 • at Georgia • 12/30/20	REB 8 • at Oklahoma • 01/25/20
13 • vs. Dayton • 12/12/20	FGM 13 • vs. Dayton • 12/12/20
5 • Texas State • 11/30/20	3-PT FGM 5 • Texas State • 11/30/20
8 • 2x • Last: South Carolina • 02/24/21	FTM 8 • 2x • Last: South Carolina • 02/24/21
6 • at Ole Miss • 02/20/21	ASST 6 • at Ole Miss • 02/20/21
2 • Texas A&M • 01/13/21	BLK 2 • 3x • Last: Texas A&M • 01/13/21
5 • at Arkansas • 02/02/21	STL 5 • at Arkansas • 02/02/21
47 • 2x • Last: Kentucky • 01/02/21	MIN 47 • 2x • Last: Kentucky • 01/02/21

NO. 4 CAMERON MATTHEWS

2020-21 SEASON	CAREER
8 • vs. Clemson • 11/25/20	PTS 8 • vs. Clemson • 11/25/20
7 • at No. 18 Alabama • 01/23/21	REB 7 • at No. 18 Alabama • 01/23/21
3 • 2x • Last: at No. 18 Alabama • 01/23/21	FGM 3 • 2x • Last: at No. 18 Alabama • 01/23/21
2 • vs. Clemson • 11/25/20	3-PT FGM 2 • vs. Clemson • 11/25/20
2 • 2x • Last: Iowa State • 01/30/21	FTM 2 • 2x • Last: Iowa State • 01/30/21
5 • Texas State • 11/30/20	ASST 5 • Texas State • 11/30/20
1 • 8x • Last: Vanderbilt • 02/13/21	BLK 1 • 8x • Last: Vanderbilt • 02/13/21
3 • vs. Clemson • 11/25/20	STL 3 • vs. Clemson • 11/25/20
36 • vs. Dayton • 12/12/20	MIN 36 • vs. Dayton • 12/12/20

NO. 5 DEIVON SMITH

2020-21 SEASON	CAREER
13 • at Georgia • 12/30/20	PTS 13 • at Georgia • 12/30/20
8 • at Texas A&M • 03/03/21	REB 8 • at Texas A&M • 03/03/21
5 • 2x • Last: LSU • 02/10/21	FGM 5 • 2x • Last: LSU • 02/10/21
3 • at Georgia • 12/30/20	3-PT FGM 3 • at Georgia • 12/30/20
3 • Jackson State • 12/08/20	FTM 3 • Jackson State • 12/08/20
9 • Iowa State • 01/30/21	ASST 9 • Iowa State • 01/30/21
1 • 5x • Last: at South Carolina • 02/06/21	BLK 1 • 5x • Last: at South Carolina • 02/06/21
2 • 8x • Last: No. 6 Alabama • 02/27/21	STL 2 • 8x • Last: No. 6 Alabama • 02/27/21
32 • South Carolina • 02/24/21	MIN 32 • South Carolina • 02/24/21

NO. 11 ANDERSSON GARCIA

2020-21 SEASON	CAREER
5 • Iowa State • 01/30/21	PTS 5 • Iowa State • 01/30/21
3 • Texas State • 11/30/20	REB 3 • Texas State • 11/30/20
2 • 2x • Last: South Carolina • 02/24/21	FGM 2 • 2x • Last: South Carolina • 02/24/21
1 • 2x • Last: Iowa State • 01/30/21	3-PT FGM 1 • 2x • Last: Iowa State • 01/30/21
	FTM
2 • Iowa State • 01/30/21	ASST 2 • Iowa State • 01/30/21
1 • Jackson State • 12/08/20	BLK 1 • Jackson State • 12/08/20
1 • 3x • Last: Iowa State • 01/30/21	STL 1 • 3x • Last: Iowa State • 01/30/21
7 • 2x • Last: Iowa State • 01/30/21	MIN 7 • 2x • Last: Iowa State • 01/30/21

NO. 20 DEREK FOUNTAIN

2020-21 SEASON	CAREER
20 • LSU • 02/10/21	PTS 20 • LSU • 02/10/21
7 • LSU • 02/10/21	REB 7 • LSU • 02/10/21
8 • LSU • 02/10/21	FGM 8 • LSU • 02/10/21
4 • LSU • 02/10/21	3-PT FGM 4 • LSU • 02/10/21
1 • 3x • Last: No. 6 Alabama • 02/27/21	FTM 1 • 3x • Last: No. 6 Alabama • 02/27/21
3 • at Ole Miss • 02/20/21	ASST 3 • at Ole Miss • 02/20/21
2 • 2x • Last: South Carolina • 02/24/21	BLK 2 • 2x • Last: South Carolina • 02/24/21
1 • 4x • Last: at Ole Miss • 02/20/21	STL 1 • 4x • Last: at Ole Miss • 02/20/21
31 • at Ole Miss • 02/20/21	MIN 31 • at Ole Miss • 02/20/21

NO. 24 ABDUL ADO

2020-21 SEASON	CAREER
14 • vs. Liberty • 11/26/20	PTS 19 • at Texas A&M • 02/20/18
12 • at No. 18 Tennessee • 01/26/21	REB 13 • Little Rock • 12/20/17
5 • 2x • Last: Florida • 01/16/21	FGM 8 • at Texas A&M • 02/20/18
	3-PT FGM
5 • South Carolina • 02/24/21	FTM 7 • Radford • 12/18/19
3 • LSU • 02/10/21	ASST 3 • 2x • Last: LSU • 02/10/21
5 • 2x • Last: at Texas A&M • 03/03/21	BLK 9 • No. 8 Auburn • 01/04/20
3 • Kentucky • 01/02/21	STL 4 • at No. 25 Cincinnati • 12/12/17
36 • Ole Miss • 01/19/21	MIN 37 • 2x • Last: at South Carolina • 03/03/20

NO. 32 QUINTEN POST

2020-21 SEASON	CAREER
10 • Mississippi Valley State • 12/21/20	PTS 10 • Mississippi Valley State • 12/21/20
10 • at No. 18 Tennessee • 01/26/21	REB 10 • at No. 18 Tennessee • 01/26/21
4 • 2x • Last: Mississippi Valley State • 12/21/20	FGM 4 • 2x • Last: Mississippi Valley State • 12/21/20
2 • 2x • Last: at Arkansas • 02/02/21	3-PT FGM 2 • 2x • Last: at Arkansas • 02/02/21
2 • Mississippi Valley State • 12/21/20	FTM 2 • 2x • Last: Mississippi Valley State • 12/21/20
3 • Texas State • 11/30/20	ASST 3 • Texas State • 11/30/20
2 • 3x • Last: at No. 18 Tennessee • 01/26/21	BLK 2 • 3x • Last: at No. 18 Tennessee • 01/26/21
2 • 2x • Last: at Arkansas • 02/02/21	STL 2 • 2x • Last: at Arkansas • 02/02/21
16 • 3x • Last: Iowa State • 01/30/21	MIN 16 • 3x • Last: Iowa State • 01/30/21

NO. 35 TOLU SMITH

2020-21 SEASON	CAREER
27 • Florida • 01/16/21	PTS 27 • Florida • 01/16/21
14 • Florida • 01/16/21	REB 14 • Florida • 01/16/21
11 • Florida • 01/16/21	FGM 11 • Florida • 01/16/21
	3-PT FGM
6 • 3x • Last: Texas State • 11/30/20	FTM 6 • 3x • Last: Texas State • 11/30/20
5 • at Texas A&M • 03/03/21	ASST 5 • at Texas A&M • 03/03/21
3 • 2x • Last: Florida • 01/16/21	BLK 3 • 2x • Last: Florida • 01/16/21
3 • at No. 18 Alabama • 01/23/21	STL 3 • at No. 18 Alabama • 01/23/21
38 • Texas A&M • 01/13/21	MIN 38 • Texas A&M • 01/13/21

NO. 55 KEONDRE MONTGOMERY

2020-21 SEASON	CAREER
5 • Mississippi Valley State • 12/21/20	PTS 5 • Mississippi Valley State • 12/21/20
1 • 2x • Last: Iowa State • 01/30/21	REB 1 • 2x • Last: Iowa State • 01/30/21
2 • Mississippi Valley State • 12/21/20	FGM 2 • Mississippi Valley State • 12/21/20
1 • Mississippi Valley State • 12/21/20	3-PT FGM 1 • Mississippi Valley State • 12/21/20
	FTM
1 • 3x • Last: Central Arkansas • 12/16/20	ASST 1 • 3x • Last: Central Arkansas • 12/16/20
	BLK
1 • South Carolina • 02/24/21	STL 1 • South Carolina • 02/24/21
7 • Iowa State • 01/30/21	MIN 7 • Iowa State • 01/30/21



#0 Jalen Johnson

Guard/Forward • 6-6 • 210 • R SR • TR • Baton Rouge, Louisiana • University Lab School • Louisiana-Lafayette

2020-21 OVERALL

PPG	RPG	APG	SPG	BPG
5.2	1.7	0.4	0.3	0.2

2020-21 SEC GAMES

PPG	RPG	APG	SPG	BPG
4.3	1.4	0.4	0.4	0.1

J. JOHNSON'S SEASON/CAREER HIGHS

POINTS	
Season	15 • Central Arkansas • 12/16/2020
Career	27 • Louisiana-Monroe • ULM • 01/25/2020 ULL

REBOUNDS

Season	5 • at Georgia • 12/30/2020
Career	14 • Murray State • 12/12/2017 SLU

FIELD GOALS MADE

Season	4 • Kentucky • 01/02/2021
	4 • Mississippi Valley State • 12/21/2020
Career	10 • Southeastern Louisiana • 12/03/2019 ULL

3-POINT FIELD GOALS MADE

Season	3 • at Vanderbilt • 01/09/2021
	3 • Kentucky • 01/02/2021
	3 • at Georgia • 12/30/2020
	3 • Central Arkansas • 12/16/2020
Career	5 • at Duquesne • 02/28/2018 SLU
	5 • at George Mason • 01/14/2017 SLU

FREE THROWS MADE

Season	6 • Central Arkansas • 12/16/2020
	6 • North Texas • 12/04/2020
Career	10 • Louisiana-Monroe • ULM • 01/25/2020 ULL

ASSISTS

Season	2 • Florida • 01/16/2021
	2 • Kentucky • 01/02/2021
	2 • vs. Liberty • 11/26/2020
Career	3 • Duquesne • 02/11/2017 SLU

BLOCKS

Season	1 • 4x • Last: Ole Miss • 01/19/2021
Career	5 • McNeese State • 11/09/2019 ULL

STEALS

Season	2 • Florida • 01/16/2021
Career	3 • McNeese State • 11/09/2019 ULL
	3 • North Carolina A&T • 02/04/2017 SLU

MINUTES

Season	38 • Kentucky • 01/02/2021
Career	40 • 6x • Last: at Texas-Arlington • UTA • 01/30/2020

J. JOHNSON'S TOP SCORING PERFORMANCES

RK	PTS	OPPONENT	DATE • SCHOOL
1	27	Louisiana-Monroe • ULM	01/25/2020 • ULL
2	26	Southeastern Louisiana	12/03/2019 • ULL
	26	Little Rock • UALR	12/21/2019 • ULL
4	24	Detroit	11/22/2017 • SLU
5	23	Texas-Arlington • UTA	01/16/2020 • ULL
6	22	Loyola • New Orleans	11/05/2019 • ULL
7	21	at Georgia Southern [SBC-T]	03/09/2020 • ULL
	21	at Texas Christian • TCU	11/12/2019 • ULL
	21	McNeese State	11/09/2019 • ULL
10	20	at Troy	02/15/2020 • ULL
	20	George Washington • GW	02/24/2018 • SLU

J. JOHNSON'S GAME-BY-GAME STATISTICS • 2020-21

DATE • OPPONENT	GS	MIN	FG	3FG	FT	REB • O-D-T	PF/D	AST	TO	BLK	STL	PTS
11/25 • vs. Clemson		19	2-4	1-2	0-0	1 • 1 • 2	0	1	1	0	0	5
11/26 • vs. Liberty		20	3-5	1-3	0-0	0 • 4 • 4	1	2	1	0	0	7
11/30 • Texas State		22	2-9	2-7	0-0	0 • 4 • 4	0	1	0	0	0	6
12/04 • North Texas		16	2-4	0-2	6-7	0 • 2 • 2	2	0	1	0	0	10
12/08 • Jackson State		13	1-4	1-2	0-0	0 • 2 • 2	0	0	0	1	0	3
12/12 • vs. Dayton		6	0-0	0-0	0-0	0 • 0 • 0	0	0	0	0	0	0
12/16 • Central Arkansas • UCA		29	3-8	3-5	6-6	0 • 3 • 3	1	0	0	1	0	15
12/21 • Mississippi Valley State		24	4-7	2-5	0-0	1 • 2 • 3	0	0	1	0	1	10
12/30 • at Georgia [SEC]		31	3-11	3-9	3-4	1 • 4 • 5	1	0	0	0	0	12
01/02 • Kentucky [SEC]		38	4-6	3-5	3-4	1 • 1 • 2	1	2	0	0	0	14
01/05 • No. 13/13 Missouri [SEC]		22	1-2	1-2	0-0	1 • 1 • 2	0	0	0	0	0	3
01/09 • at Vanderbilt [SEC]		26	3-5	3-4	1-2	0 • 2 • 2	3	0	2	1	1	10
01/13 • Texas A&M [SEC]		20	2-6	1-3	1-2	1 • 1 • 2	2	1	1	0	1	6
01/16 • Florida [SEC]		19	1-4	0-2	1-2	0 • 0 • 0	0	2	1	0	2	3
01/19 • Ole Miss [SEC]		17	1-5	1-3	0-0	0 • 3 • 3	0	0	1	1	1	3
01/23 • at No. 18/16 Alabama [SEC]		4	0-0	0-0	0-0	0 • 0 • 0	1	0	1	0	0	0
01/26 • at No. 18/17 Tennessee [SEC]		8	0-2	0-2	0-0	0 • 1 • 1	0	0	0	0	1	0
01/30 • Iowa State [SEC/Big 12]		17	2-5	1-3	0-1	0 • 0 • 0	3	0	1	0	0	5
02/02 • at Arkansas [SEC]		14	2-5	1-3	1-2	0 • 1 • 1	2	0	1	0	0	6
02/06 • at South Carolina [SEC]		DNP										
02/10 • LSU [SEC]		DNP										
02/13 • Vanderbilt [SEC]		1	0-0	0-0	0-0	0 • 0 • 0	0	0	0	0	0	0
02/20 • at Ole Miss [SEC]		2	0-0	0-0	0-1	0 • 0 • 0	0	1	0	0	0	0
02/24 • South Carolina [SEC]		5	0-2	0-1	0-0	0 • 0 • 0	0	0	0	0	0	0
02/27 • No. 6/7 Alabama [SEC]		20	3-7	1-4	0-0	1 • 2 • 3	1	0	1	0	0	7
03/03 • at Texas A&M [SEC]		3	0-0	0-0	0-0	0 • 0 • 0	0	0	1	0	0	0
03/06 • at Auburn [SEC]												

J. JOHNSON'S STANDOUT PERFORMANCES

	16-17 • FR • SLU	17-18 • SO • SLU	19-20 • JR • ULL	20-21 • SR • MSU	CAREER
10+ Points	8	16	28	6	58
20+ Points	-	2	9	-	11
Led MSU in Scoring	-	-	-	-	0
5+ Rebounds	12	9	25	1	47
10+ Rebounds	3	1	6	-	10
Double-Doubles	2	1	6	-	9
20+PTS • 10+ REB	-	-	1	-	1
Led MSU in Rebounding	-	-	-	-	0
5+ Field Goals Made	4	6	21	-	31
10+ Field Goals Made	-	-	1	-	1
2+ 3-Point Field Goals Made	9	17	12	6	44
5+ 3-Point Field Goals Made	1	1	-	-	2
5+ Free Throws Made	4	4	11	2	21
10+ Free Throws Made	-	-	1	-	1
2+ Assists	6	6	6	3	21
5+ Assists	-	-	-	-	0
2+ Blocks	4	4	5	-	13
5+ Blocks	-	-	1	-	1
2+ Steals	6	2	6	1	15
5+ Steals	-	-	-	-	0

J. JOHNSON'S CAREER STATISTICS

YEAR	GP-GS	MIN • AVG	FG-FGA	PCT	THREE-POINT			REBOUND			PF-FO	AST	TO	BLK	STL	PTS • AVG	SCHOOL
					FG-FGA	PCT	FT-FTA	PCT	OFF-DEF-TOT	AVG							
2016-17	33-18	791 • 24.0	85-213	39.9	35-96	36.5	44-60	73.3	47-102-149	4.5	88-3	25	44	17	23	249 • 7.5	SAINT LOUIS
2017-18	33-24	896 • 27.2	91-217	41.9	52-132	39.4	67-86	77.9	30-97-127	3.8	76-1	22	42	21	12	301 • 9.1	SAINT LOUIS
2019-20	33-33	1119 • 33.9	172-402	42.8	46-159	28.9	121-146	82.9	73-146-219	6.6	83-0	25	62	21	25	511 • 15.5	LOUISIANA-LAFAYETTE
2020-21	24-11	395 • 16.5	39-101	38.6	25-67	37.3	22-31	71.0	7-34-41	1.7	18-0	10	14	4	7	125 • 5.2	MSU
TOTALS	123-86	3201 • 26.0	387-933	41.5	158-454	34.8	254-323	78.6	157-379-536	4.4	265-4	82	162	63	67	1186 • 9.6	



#1 Iverson Molinar

Guard • 6-3 • 190 • 50 • 1L • Panama City, Panama • Veritas Prep - California

2020-21 OVERALL

PPG	RPG	APG	SPG	BPG
16.3	3.9	2.6	1.1	0.1

2020-21 SEC GAMES

PPG	RPG	APG	SPG	BPG
15.8	3.9	2.3	1.0	0.1

I. MOLINAR'S SEASON/CAREER HIGHS

POINTS	
Season	24 • at Vanderbilt • 01/09/2021
	24 • at Georgia • 12/30/2020
Career	24 • 2x • Last: at Vanderbilt • 01/09/2021

REBOUNDS

Season	8 • at Vanderbilt • 01/09/2021
Career	8 • at Vanderbilt • 01/09/2021

FIELD GOALS MADE

Season	10 • vs. Dayton • 12/12/2020
Career	10 • vs. Dayton • 12/12/2020

3-POINT FIELD GOALS MADE

Season	5 • Jackson State • 12/08/2020
Career	5 • Jackson State • 12/08/2020

FREE THROWS MADE

Season	8 • at No. 18 Alabama • 01/23/2021
Career	8 • at No. 18 Alabama • 01/23/2021

ASSISTS

Season	7 • vs. Dayton • 12/12/2020
Career	7 • vs. Dayton • 12/12/2020

BLOCKS

Season	1 • No. 6 Alabama • 02/27/2021
	1 • Mississippi Valley State • 12/21/2020
	1 • vs. Dayton • 12/12/2020
Career	2 • Radford • 12/18/2019

STEALS

Season	4 • at Vanderbilt • 01/09/2021
Career	4 • at Vanderbilt • 01/09/2021

MINUTES

Season	44 • Kentucky • 01/02/2021
Career	44 • Kentucky • 01/02/2021

I. MOLINAR'S TOP SCORING PERFORMANCES

RK	PTS	OPPONENT	DATE
1	24	at Vanderbilt	01/09/2021
	24	at Georgia	12/30/2020
3	21	Jackson State	12/08/2020
	21	vs. Tulane	11/21/2019
5	20	Iowa State	01/30/2021
	20	No. 13 Missouri	01/05/2021
	20	vs. Dayton	12/12/2020
8	19	Vanderbilt	02/13/2021
	19	at No. 18 Alabama	01/23/2021
10	18	at Texas A&M	03/03/21
	18	Mississippi Valley State	12/21/2020

I. MOLINAR'S GAME-BY-GAME STATISTICS • 2020-21

DATE	OPPONENT	GS	MIN	FG	3FG	FT	REB	O-D-T	PF/D	AST	TO	BLK	STL	PTS
11/25	vs. Clemson													
11/26	vs. Liberty													
11/30	Texas State													
12/04	North Texas	•	29	5-9	1-2	4-6	1	4	5	2	2	1	0	1
12/08	Jackson State	•	29	8-12	5-7	0-0	0	5	5	2	4	2	0	1
12/12	vs. Dayton	•	43	10-23	0-5	0-0	1	2	3	3	7	2	1	2
12/16	Central Arkansas - UCA	•	26	5-13	2-4	2-4	1	2	3	3	1	3	0	2
12/21	Mississippi Valley State	•	27	6-10	2-3	4-4	1	4	5	0	5	0	1	2
12/30	at Georgia [SEC]	•	26	8-14	4-6	4-4	0	3	3	3	3	0	0	24
01/02	Kentucky [SEC]	•	44	8-21	1-3	0-0	1	4	5	2	5	4	0	1
01/05	No. 13/13 Missouri [SEC]	•	34	7-16	1-1	5-5	0	3	3	1	2	2	0	0
01/09	at Vanderbilt [SEC]	•	37	9-11	0-0	6-9	0	8	8	2	1	4	0	4
01/13	Texas A&M [SEC]	•	38	6-11	1-1	3-4	0	2	2	2	4	3	0	1
01/16	Florida [SEC]	•	35	5-13	1-1	2-2	0	6	6	2	3	5	0	0
01/19	Ole Miss [SEC]	•	34	3-10	0-2	1-2	0	6	6	1	3	2	0	1
01/23	at No. 18/16 Alabama [SEC]	•	35	5-19	1-4	8-8	0	2	2	0	1	1	0	3
01/26	at No. 18/17 Tennessee [SEC]	•	24	6-12	2-3	2-2	0	3	3	3	1	2	0	1
01/30	Iowa State [SEC/Big 12]	•	26	8-13	2-3	2-3	0	3	3	1	1	2	0	0
02/02	at Arkansas [SEC]	•	32	1-4	0-1	4-4	0	3	3	3	3	4	0	0
02/06	at South Carolina [SEC]	•	29	5-11	2-5	4-4	0	4	4	2	4	3	0	0
02/10	LSU [SEC]	•	33	5-14	2-6	4-6	0	0	0	0	4	3	0	0
02/13	Vanderbilt [SEC]	•	36	9-13	1-3	0-0	0	6	6	1	1	4	0	2
02/20	at Ole Miss [SEC]	•	31	6-13	2-3	3-3	0	3	3	0	0	2	0	2
02/24	South Carolina [SEC]	•	21	3-8	0-2	3-4	0	1	1	2	1	1	0	1
02/27	No. 6/7 Alabama [SEC]	•	35	5-15	0-1	1-2	1	5	6	4	0	4	1	0
03/03	at Texas A&M [SEC]	•	35	7-12	2-5	2-4	1	4	5	1	3	1	0	1
03/06	at Auburn [SEC]													

I. MOLINAR'S STANDOUT PERFORMANCES

	19-20 • FR	20-21 • SO	CAREER
10+ Points	5	20	25
20+ Points	1	6	7
Led MSU in Scoring	1	10	11
5+ Rebounds	-	10	10
10+ Rebounds	-	-	0
Double-Doubles	-	-	0
20+PTS + 5+ REB	-	2	2
Led MSU in Rebounding	-	2	2
5+ Field Goals Made	3	20	23
10+ Field Goals Made	-	1	1
2+ 3-Point Field Goals Made	3	10	13
5+ 3-Point Field Goals Made	-	1	1
5+ Free Throws Made	1	3	4
10+ Free Throws Made	-	-	0
2+ Assists	10	14	24
5+ Assists	2	3	5
2+ Blocks	1	-	1
5+ Blocks	-	-	0
2+ Steals	1	7	8
5+ Steals	-	-	0

I. MOLINAR'S • SEC RANKINGS

	ALL • SEC	ALL • SEC
Points	16.3 • 15.8	6th • 7th
Field Goal Percentage	47.1 • 45.2	7th • 6th
20+ PTS Games	6 • 3	T-7th • T-12th
Free Throw Percentage	81.6 • 84.7	8th • 4th

I. MOLINAR'S CAREER STATISTICS

YEAR	GP-GS	MIN • AVG	FG-FGA	PCT	THREE-POINT		FT-FTA	PCT	REBOUND	OFF-DEF-TOT	AVG	PF-FO	AST	TO	BLK	STL	PTS • AVG
					FG-FGA	PCT											
2019-20	31-8	476 • 15.4	64-131	48.9	13-35	37.1	43-56	76.8	8-24-32	1.0	47-1	40	32	4	8	184 • 5.9	
2020-21	23-22	739 • 32.1	140-297	47.1	32-71	45.1	64-80	80.0	7-83-90	3.9	40-0	59	58	3	26	376 • 16.3	
TOTALS	54-30	1215 • 22.5	204-428	47.7	45-106	42.5	107-136	78.7	15-107-122	2.3	87-1	99	90	7	34	560 • 10.4	



#2 Javian Davis

Forward • 6-9 • 245 • R SO • TR • Canton, Mississippi • Canton HS • Alabama

2020-21 OVERALL

PPG	RPG	APG	SPG	BPG
2.7	3.6	0.7	0.4	0.2

2020-21 SEC GAMES

PPG	RPG	APG	SPG	BPG
1.5	2.3	0.8	0.4	0.2

J. DAVIS' SEASON/CAREER HIGHS

POINTS		
Season	11 • Jackson State • 12/08/2020	
Career	20 • South Carolina • 02/29/2020	BAMA

REBOUNDS

Season	8 • Central Arkansas • 12/16/2020	
	8 • Texas State • 11/30/2020	
Career	10 • South Carolina • 02/29/2020	BAMA

FIELD GOALS MADE

Season	3 • Central Arkansas • 12/16/2020	
	3 • Texas State • 11/30/2020	
Career	6 • Florida Atlantic • FAU • 11/11/2019	BAMA

3-POINT FIELD GOALS MADE

Season	1 • 2x • Last: Jackson State • 12/08/2020	
Career	1 • Jackson State • 12/08/2020	MSU
	1 • Texas State • 11/30/2020	MSU
	1 • South Carolina • 02/29/2020	BAMA
	1 • at Ole Miss • 02/22/2020	BAMA
	2x BAMA • 2x MSU	

FREE THROWS MADE

Season	8 • Jackson State • 12/08/2020	
Career	11 • South Carolina • 02/29/2020	BAMA

ASSISTS

Season	2 • 3x • Last: South Carolina • 02/24/2021	
Career	2 • South Carolina • 02/24/2021	MSU
	2 • Kentucky • 01/02/2021	MSU
	2 • vs. Liberty • 11/26/2020	MSU
	2 • vs. Iowa State • 11/28/2019	BAMA
	2 • Florida Atlantic • FAU • 11/11/2019	BAMA

BLOCKS

Season	1 • 5x • Last: Iowa State • 01/30/2021	
Career	3 • Arkansas • 02/01/2020	BAMA
	3 • at Vanderbilt • 01/22/2020	BAMA

STEALS

Season	2 • South Carolina • 02/24/2021	
	2 • Ole Miss • 01/19/2021	
Career	3 • vs. Southern Miss • USM • 11/29/2019	BAMA

MINUTES

Season	27 • Kentucky • 01/02/2021	
Career	31 • South Carolina • 02/29/2020	BAMA

J. DAVIS' TOP SCORING PERFORMANCES

RK	PTS	OPPONENT	DATE • SCHOOL
1	20	South Carolina	02/29/2020 • BAMA
2	19	Florida Atlantic • FAU	11/11/2019 • BAMA
3	13	at Georgia	02/08/2020 • BAMA
4	12	vs. Belmont	12/21/2019 • BAMA
5	11	Jackson State	12/08/2020 • MSU
	11	Arkansas	02/01/2020 • BAMA
	11	Stephen F. Austin • SFA	12/06/2019 • BAMA
	11	at Rhode Island • URI	11/15/2019 • BAMA
9	10	at Ole Miss	02/22/2020 • BAMA
10		Furman	11/19/2019 • BAMA

J. DAVIS' GAME-BY-GAME STATISTICS • 2020-21

DATE • OPPONENT	GS	MIN	FG	3FG	FT	REB • O-D-T	PF/D	AST	TO	BLK	STL	PTS
11/25 • vs. Clemson		24	1-6	0-3	1-8	2 • 5 • 7	3	0	1	0	1	3
11/26 • vs. Liberty		12	0-2	0-1	0-0	1 • 2 • 3	2	2	0	0	0	0
11/30 • Texas State		19	3-5	1-2	0-0	3 • 5 • 8	5/D	0	1	1	1	7
12/04 • North Texas		15	1-2	0-1	0-0	1 • 2 • 3	3	1	1	1	0	2
12/08 • Jackson State		18	1-2	1-2	8-14	4 • 1 • 5	4	1	2	0	1	11
12/12 • vs. Dayton		26	1-7	0-2	0-4	4 • 3 • 7	1	0	2	0	1	2
12/16 • Central Arkansas • UCA		22	3-6	0-0	3-4	3 • 5 • 8	1	0	0	0	0	9
12/21 • Mississippi Valley State		13	1-3	0-2	2-2	1 • 2 • 3	3	1	3	0	1	4
12/30 • at Georgia [SEC]		9	1-1	0-0	0-0	2 • 2 • 4	3	1	1	0	0	2
01/02 • Kentucky [SEC]		27	2-5	0-1	1-2	2 • 5 • 7	1	2	2	0	1	5
01/05 • No. 13/13 Missouri [SEC]												DNP
01/09 • at Vanderbilt [SEC]												DNP
01/13 • Texas A&M [SEC]												DNP
01/16 • Florida [SEC]												DNP
01/19 • Ole Miss [SEC]		9	1-1	0-0	0-2	1 • 1 • 2	0	1	0	1	2	2
01/23 • at No. 18/16 Alabama [SEC]		13	1-2	0-0	0-2	2 • 2 • 4	1	0	0	1	0	2
01/26 • at No. 18/17 Tennessee [SEC]		5	0-1	0-0	0-0	0 • 1 • 1	2	0	1	0	0	0
01/30 • Iowa State [SEC/Big 12]		13	1-3	0-0	0-1	1 • 5 • 6	3	0	0	1	0	2
02/02 • at Arkansas [SEC]		5	0-0	0-0	0-0	1 • 2 • 3	1	1	2	0	0	0
02/06 • at South Carolina [SEC]		3	0-1	0-1	0-0	0 • 1 • 1	1	0	1	0	0	0
02/10 • LSU [SEC]		5	0-1	0-0	0-0	0 • 1 • 1	1	1	0	0	0	0
02/13 • Vanderbilt [SEC]		10	0-0	0-0	1-2	1 • 1 • 2	1	1	0	0	0	1
02/20 • at Ole Miss [SEC]		10	2-3	0-0	0-0	0 • 0 • 0	3	1	4	0	0	4
02/24 • South Carolina [SEC]		14	2-3	0-0	0-0	1 • 4 • 5	2	2	1	0	2	4
02/27 • No. 6/7 Alabama [SEC]		3	0-0	0-0	0-0	0 • 0 • 0	1	0	0	0	0	0
03/03 • at Texas A&M [SEC]		3	0-0	0-0	0-0	0 • 0 • 0	2	0	1	0	0	0
03/06 • at Auburn [SEC]												

J. DAVIS' STANDOUT PERFORMANCES

	19-20 • FR • BAMA	20-21 • SO • MSU	CAREER
10+ Points	9	1	10
20+ Points	1	-	1
Led MSU in Scoring	-	-	0
5+ Rebounds	10	8	18
10+ Rebounds	1	-	1
Double-Doubles	1	-	1
20+PTS • 10+ REB	1	-	1
Led MSU in Rebounding	-	2	2
5+ Field Goals Made	3	-	3
10+ Field Goals Made	-	-	0
2+ 3-Point Field Goals Made	-	-	0
5+ 3-Point Field Goals Made	-	-	0
5+ Free Throws Made	6	1	7
10+ Free Throws Made	1	-	1
2+ Assists	2	3	5
5+ Assists	-	-	0
2+ Blocks	3	-	3
5+ Blocks	-	-	0
2+ Steals	4	2	6
5+ Steals	-	-	0

J. DAVIS' CAREER STATISTICS

YEAR	GP-GS	MIN • AVG	FG-FGA	PCT	THREE-POINT		FT-FTA	PCT	REBOUND					PTS • AVG	SCHOOL		
					FG-FGA	PCT			OFF-DEF-TOT	AVG	PF-FO	AST	TO			BLK	STL
2019-20	31-14	494 • 15.9	60-101	59.4	2-8	25.0	64-104	61.5	46-72-118	3.8	76-5	14	34	13	19	186 • 6.0	ALABAMA
2020-21	22-0	279 • 12.7	21-54	38.9	2-15	13.3	16-41	39.0	30-50-80	3.6	44-1	15	23	5	9	60 • 2.7	MSU
TOTALS	53-14	773 • 14.6	81-155	52.3	4-23	17.4	80-145	55.2	76-122-198	3.7	120-6	29	57	18	28	246 • 4.6	



#3 D.J. Stewart Jr.

Guard • 6-6 • 205 • R SO • 1L • Grace, Mississippi • Riverside HS

2020-21 OVERALL

PPG	RPG	APG	SPG	BPG
16.4	3.1	2.8	1.4	0.2

2020-21 SEC GAMES

PPG	RPG	APG	SPG	BPG
15.5	3.1	2.9	1.8	0.4

D.J. STEWART JR'S SEASON/CAREER HIGHS

POINTS	32 • vs. Dayton • 12/12/2020
REBOUNDS	7 • at Georgia • 12/30/2020
FIELD GOALS MADE	13 • vs. Dayton • 12/12/2020
3-POINT FIELD GOALS MADE	5 • Texas State • 11/30/2020
FREE THROWS MADE	8 • Kentucky • 01/02/2021
ASSISTS	6 • at Ole Miss • 02/20/2021
BLOCKS	2 • Texas A&M • 01/13/2021
STEALS	5 • at Arkansas • 02/02/2021
MINUTES	47 • Kentucky • 01/02/2021

REBOUNDS

REBOUNDS	7 • at Georgia • 12/30/2020
CAREER	8 • at Oklahoma • 01/25/2020

FIELD GOALS MADE

FIELD GOALS MADE	13 • vs. Dayton • 12/12/2020
CAREER	13 • vs. Dayton • 12/12/2020

3-POINT FIELD GOALS MADE

3-POINT FIELD GOALS MADE	5 • Texas State • 11/30/2020
CAREER	5 • Texas State • 11/30/2020

FREE THROWS MADE

FREE THROWS MADE	8 • South Carolina • 02/24/2021
CAREER	8 • 2x • Last: South Carolina • 02/24/2021

ASSISTS

ASSISTS	6 • at Ole Miss • 02/20/2021
CAREER	6 • at Ole Miss • 02/20/2021

BLOCKS

BLOCKS	2 • Texas A&M • 01/13/2021
CAREER	2 • Texas A&M • 01/13/2021
	2 • Arkansas • 01/22/2020
	2 • at Coastal Carolina • 11/24/2019

STEALS

STEALS	5 • at Arkansas • 02/02/2021
CAREER	5 • at Arkansas • 02/02/2021

MINUTES

MINUTES	47 • Kentucky • 01/02/2021
CAREER	47 • 2x • Last: Kentucky • 01/02/2021

D.J. STEWART JR'S TOP SCORING PERFORMANCES

RK	PTS	OPPONENT	DATE
1	32	vs. Dayton	12/12/2020
2	29	at South Carolina	02/06/2021
3	27	at No. 18 Alabama	01/23/2021
4	24	No. 13 Missouri	01/05/2021
5	23	Texas State	11/30/2020
6	20	vs. Liberty	11/26/2020
	20	Tennessee	02/01/2020
8	19	Kentucky	01/02/2021
9	18	Ole Miss	01/19/2021
	18	at Georgia	12/30/2020

D.J. STEWART JR'S GAME-BY-GAME STATISTICS - 2020-21

DATE - OPPONENT	GS	MIN	FG	3FG	FT	REB - O-D-T	PF/D	AST	TO	BLK	STL	PTS
11/25 • vs. Clemson	•	38	5-18	1-3	1-3	3 • 3 • 6	2	2	6	0	2	12
11/26 • vs. Liberty	•	37	8-15	1-3	3-4	1 • 2 • 3	2	4	4	0	0	20
11/30 • Texas State	•	30	9-14	5-6	0-0	0 • 3 • 3	2	2	5	0	0	23
12/04 • North Texas	•	34	6-18	0-3	4-6	0 • 3 • 3	0	0	0	0	1	16
12/08 • Jackson State	•	28	3-8	1-2	4-4	0 • 0 • 0	2	2	1	0	0	11
12/12 • vs. Dayton	•	47	13-22	3-5	3-5	0 • 2 • 2	0	2	3	0	0	32
12/16 • Central Arkansas • UCA	•	35	7-13	3-5	0-0	0 • 6 • 6	2	5	2	0	1	17
12/21 • Mississippi Valley State	•	28	5-8	3-4	2-6	0 • 3 • 3	1	0	2	0	1	15
12/30 • at Georgia [SEC]	•	34	8-20	2-7	0-1	2 • 5 • 7	1	2	1	0	0	18
01/02 • Kentucky [SEC]	•	47	5-16	1-5	8-10	0 • 5 • 5	1	4	3	0	2	19
01/05 • No. 13 Missouri [SEC]	•	37	10-14	0-1	4-4	0 • 3 • 3	0	4	4	0	3	24
01/09 • at Vanderbilt [SEC]	•	34	5-11	0-0	6-7	0 • 2 • 2	3	3	1	0	1	16
01/13 • Texas A&M [SEC]	•	37	3-14	1-6	2-2	2 • 2 • 4	3	4	5	2	1	9
01/16 • Florida [SEC]	•	32	4-15	0-3	3-4	0 • 4 • 4	2	3	4	0	2	11
01/19 • Ole Miss [SEC]	•	37	7-16	3-8	1-2	1 • 2 • 3	0	0	3	0	0	18
01/23 • at No. 18/16 Alabama [SEC]	•	33	9-21	2-6	7-7	0 • 3 • 3	2	2	3	1	4	27
01/26 • at No. 18/17 Tennessee [SEC]	•	36	4-13	0-2	3-3	0 • 0 • 0	3	1	1	0	1	11
01/30 • Iowa State [SEC/Big 12]	•	25	5-16	2-5	5-6	2 • 1 • 3	2	5	0	0	2	17
02/02 • at Arkansas [SEC]	•	37	4-10	0-2	0-0	0 • 3 • 3	3	3	4	0	5	8
02/06 • at South Carolina [SEC]	•	35	10-17	4-6	5-5	0 • 3 • 3	3	1	3	0	3	29
02/10 • LSU [SEC]	•	37	2-8	1-5	0-0	0 • 1 • 1	2	4	1	0	1	5
02/13 • Vanderbilt [SEC]	•	34	3-10	3-8	0-0	0 • 1 • 1	2	3	3	0	2	9
02/20 • at Ole Miss [SEC]	•	34	6-12	0-4	4-4	0 • 3 • 3	1	6	3	1	2	16
02/24 • South Carolina [SEC]	•	32	3-5	1-2	8-9	0 • 4 • 4	2	5	4	0	1	15
02/27 • No. 6/7 Alabama [SEC]	•	34	4-12	0-3	7-9	0 • 1 • 1	1	4	4	1	1	15
03/03 • at Texas A&M [SEC]	•	38	5-13	4-9	0-0	1 • 4 • 5	1	1	3	1	1	14
03/06 • at Auburn [SEC]												

D.J. STEWART JR'S STANDOUT PERFORMANCES

	19-20 - FR	20-21 - SO	CAREER
10+ Points	14	22	36
20+ Points	1	6	7
Led MSU in Scoring	1	13	14
5+ Rebounds	2	5	7
10+ Rebounds	-	-	0
Double-Doubles	-	-	0
20+ PTS • 5+ REB	-	-	0
Led MSU in Rebounding	1	-	1
5+ Field Goals Made	6	17	23
10+ Field Goals Made	-	3	3
2+ 3-Point Field Goals Made	5	11	16
5+ 3-Point Field Goals Made	-	1	1
5+ Free Throws Made	2	7	9
10+ Free Throws Made	-	-	0
2+ Assists	16	20	36
5+ Assists	1	4	5
2+ Blocks	2	1	3
5+ Blocks	-	-	0
2+ Steals	7	10	17
5+ Steals	-	1	1

D.J. STEWART JR'S - SEC RANKINGS

	ALL • SEC	ALL • SEC
Points	16.4 • 15.5	5th • 9th
20+ PTS Games	6 • 3	T-7th • T-12th
Field Goal Percentage	42.6 • 40.5	12th • 14th
Free Throw Percentage	79.2 • 86.6	12th • 3rd
Steals	1.4 • 1.8	13th • 4th
Assists	2.9	NR • T-14th

D.J. STEWART JR'S CAREER STATISTICS

YEAR	GP-GS	MIN - AVG	FG-FGA	PCT	THREE-POINT		FT-FTA	PCT	REBOUND					PTS - AVG		
					FG-FGA	PCT			OFF-DEF-TOT	AVG	PF-FO	AST	TO		BLK	STL
2019-20	31-17	919 • 29.6	98-215	45.6	26-79	32.9	42-60	70.0	9-70-79	2.5	71-1	49	44	7	31	264 • 8.5
2020-21	26-26	909 • 34.9	153-359	42.6	41-115	35.7	80-101	79.2	12-69-81	3.1	43-0	72	73	6	37	427 • 16.4
TOTALS	57-43	1828 • 32.1	251-574	43.7	67-194	34.5	122-161	75.8	21-139-160	2.8	114-1	121	117	13	68	691 • 12.1



#4 Cameron Matthews

Guard/Forward • 6-7 • 220 • FR • HS • Olive Branch, Mississippi • Olive Branch HS

2020-21 OVERALL

PPG	RPG	APG	SPG	BPG
2.2	2.5	1.1	0.8	0.3

2020-21 SEC GAMES

PPG	RPG	APG	SPG	BPG
1.7	2.3	0.5	0.6	0.3

C. MATTHEWS' SEASON/CAREER HIGHS

POINTS

Season	8 • vs. Clemson • 11/25/2020
Career	8 • vs. Clemson • 11/25/2020

REBOUNDS

Season	7 • at No. 18 Alabama • 01/23/2021
Career	7 • at No. 18 Alabama • 01/23/2021

FIELD GOALS MADE

Season	3 • at No. 18 Alabama • 01/23/2021
	3 • vs. Clemson • 11/25/2020
Career	3 • 2x • Last: at No. 18 Alabama • 01/23/2021

3-POINT FIELD GOALS MADE

Season	2 • vs. Clemson • 11/25/2020
Career	2 • vs. Clemson • 11/25/2020

FREE THROWS MADE

Season	2 • Iowa State • 01/30/2021
	2 • at No. 18 Tennessee • 01/26/2021
Career	2 • 2x • Last: Iowa State • 01/30/2021

ASSISTS

Season	5 • Texas State • 11/30/2020
Career	5 • Texas State • 11/30/2020

BLOCKS

Season	1 • Vanderbilt • 02/13/2021
	1 • Iowa State • 01/30/2021
	1 • at No. 18 Tennessee • 01/26/2021
	1 • Texas A&M • 01/13/2021
	1 • No. 13 Missouri • 01/05/2021
	1 • Central Arkansas • 12/16/2020
	1 • vs. Dayton • 12/12/2020
	1 • Jackson State • 12/08/2020
Career	1 • 8x • Last: Vanderbilt • 02/13/2021

STEALS

Season	3 • vs. Clemson • 11/25/2020
Career	3 • vs. Clemson • 11/25/2020

MINUTES

Season	36 • vs. Dayton • 12/12/2020
Career	36 • vs. Dayton • 12/12/2020

C. MATTHEWS' TOP SCORING PERFORMANCES

RK	PTS	OPPONENT	DATE
1	8	vs. Clemson	11/25/2020
2	6	at No. 18 Alabama	01/23/2021
3	5	Texas A&M	01/13/2021
	5	Central Arkansas	12/16/2020
	5	vs. Dayton	12/12/2020

C. MATTHEWS' GAME-BY-GAME STATISTICS • 2020-21

DATE • OPPONENT	GS	MIN	FG	3FG	FT	REB • O-D-T	PF/D	AST	TO	BLK	STL	PTS
11/25 • vs. Clemson	•	34	3-4	2-2	0-4	3 • 2 • 5	4	0	2	0	3	8
11/26 • vs. Liberty	•	32	1-2	0-1	0-0	1 • 1 • 2	2	2	2	0	1	2
11/30 • Texas State	•	26	0-3	0-1	0-0	1 • 2 • 3	3	5	0	0	2	0
12/04 • North Texas	•	24	0-1	0-1	0-0	1 • 1 • 2	2	3	2	0	0	0
12/08 • Jackson State	•	20	1-4	0-0	0-2	2 • 2 • 4	0	2	2	1	1	2
12/12 • vs. Dayton	•	36	2-5	0-1	1-4	2 • 0 • 2	5/D	1	0	1	2	5
12/16 • Central Arkansas • UCA	14	2-2	1-1	0-0	0-0	0 • 2 • 2	1	2	1	1	0	5
12/21 • Mississippi Valley State	11	1-1	0-0	0-0	0-0	1 • 2 • 3	1	3	1	0	1	2
12/30 • at Georgia [SEC]	8	1-2	0-1	0-0	0-0	1 • 1 • 2	1	1	0	0	2	2
01/02 • Kentucky [SEC]	12	1-2	0-0	0-1	2-5	2 • 2 • 4	1	1	0	0	2	2
01/05 • No. 13/13 Missouri [SEC]	12	2-2	0-0	0-0	0-0	1 • 2 • 3	1	0	0	1	0	4
01/09 • at Vanderbilt [SEC]	11	0-1	0-1	1-2	0-0-0	3	0	2	0	1	1	1
01/13 • Texas A&M [SEC]	14	2-5	1-2	0-2	2 • 1 • 3	1	1	0	2	1	0	5
01/16 • Florida [SEC]	15	1-4	0-1	0-2	2 • 2 • 4	0	1	0	0	0	0	2
01/19 • Ole Miss [SEC]	14	0-0	0-0	0-0	0 • 0 • 0	2	2	2	0	1	0	0
01/23 • at No. 18/16 Alabama [SEC]	32	3-6	0-2	0-0	2 • 5 • 7	1	0	2	0	2	2	6
01/26 • at No. 18/17 Tennessee [SEC]	•	31	1-3	0-1	2-5	0 • 2 • 2	2	0	2	1	1	4
01/30 • Iowa State [SEC/Big 12]	•	13	0-1	0-1	2-2	2 • 0 • 2	2	1	0	1	1	2
02/02 • at Arkansas [SEC]	14	0-2	0-1	0-0	1 • 1 • 2	2	0	2	0	0	0	0
02/06 • at South Carolina [SEC]	9	0-1	0-0	0-0	1 • 1 • 2	3	0	0	0	0	0	0
02/10 • LSU [SEC]		DNP										
02/13 • Vanderbilt [SEC]	7	0-0	0-0	0-0	0 • 0 • 0	1	2	1	1	1	0	0
02/20 • at Ole Miss [SEC]	4	0-0	0-0	0-0	1 • 2 • 3	0	0	0	0	0	0	0
02/24 • South Carolina [SEC]	6	0-0	0-0	0-1	2 • 1 • 3	0	0	4	0	0	0	0
02/27 • No. 6/7 Alabama [SEC]	1	0-0	0-0	0-0	0 • 0 • 0	1	0	0	0	0	0	0
03/03 • at Texas A&M [SEC]		DNP										
03/06 • at Auburn [SEC]												

C. MATTHEWS' STANDOUT PERFORMANCES

	20-21 • FR	CAREER
5+ Points	5	5
10+ Points	-	0
Led MSU in Scoring	-	0
5+ Rebounds	2	2
10+ Rebounds	-	0
Double-Doubles	-	0
10+PTS • 5+ REB	-	0
Led MSU in Rebounding	-	0
5+ Field Goals Made	-	0
10+ Field Goals Made	-	0
2+ 3-Point Field Goals Made	1	1
5+ 3-Point Field Goals Made	-	0
5+ Free Throws Made	-	0
10+ Free Throws Made	-	0
2+ Assists	8	8
5+ Assists	1	1
2+ Blocks	-	0
5+ Blocks	-	0
2+ Steals	6	6
5+ Steals	-	0

C. MATTHEWS' CAREER STATISTICS

YEAR	GP-GS	MIN • AVG	FG-FGA	PCT	THREE-POINT		FT-FTA	PCT	REBOUND	OFF-DEF-TOT	AVG	PF-FO	AST	TO	BLK	STL	PTS • AVG
					FG-FGA	PCT											
2020-21	24-8	400 • 16.7	21-51	41.2	4-17	23.5	6-25	24.0	28-32-60	2.5	39-1	27	25	8	20	52 • 2.2	
TOTALS	24-8	400 • 16.7	21-51	41.2	4-17	23.5	6-25	24.0	28-32-60	2.5	39-1	27	25	8	20	52 • 2.2	



#5 Deivon Smith

Guard • 6-1 • 165 • FR • HS • Loganville, Georgia • Grayson HS

2020-21 OVERALL

PPG	RPG	APG	SPG	BPG
5.0	3.5	3.1	1.0	0.2

2020-21 SEC GAMES

PPG	RPG	APG	SPG	BPG
5.6	3.4	3.1	1.1	0.2

D. SMITH'S SEASON/CAREER HIGHS

POINTS	
Season	13 • at Georgia • 12/30/2020
Career	13 • at Georgia • 12/30/2020

REBOUNDS

Season	8 • at Texas A&M • 03/03/2021
Career	8 • at Texas A&M • 03/03/2021

FIELD GOALS MADE

Season	5 • LSU • 02/10/2021
	5 • Iowa State • 01/30/2021
Career	5 • 2x • Last: LSU • 02/10/2021

3-POINT FIELD GOALS MADE

Season	3 • at Georgia • 12/30/2020
Career	3 • at Georgia • 12/30/2020

FREE THROWS MADE

Season	3 • Jackson State • 12/08/2020
Career	3 • Jackson State • 12/08/2020

ASSISTS

Season	9 • Iowa State • 01/30/2021
Career	9 • Iowa State • 01/30/2021

BLOCKS

Season	1 • at South Carolina • 02/06/2021
	1 • at Arkansas • 02/02/2021
	1 • at Georgia • 12/30/2020
	1 • Texas State • 11/30/2020
	1 • vs. Liberty • 11/26/2020
Career	1 • 5x • Last: at South Carolina • 02/06/2021

STEALS

Season	2 • No. 6 Alabama • 02/27/2021
	2 • South Carolina • 02/24/2021
	2 • at Ole Miss • 02/20/2021
	2 • Texas A&M • 01/13/2021
	2 • No. 13 Missouri • 01/05/2021
	2 • at Georgia • 12/30/2020
	2 • Jackson State • 12/08/2020
	2 • vs. Liberty • 11/26/2020
Career	2 • 8x • Last: No. 6 Alabama • 02/27/2021

MINUTES

Season	32 • South Carolina • 02/24/2021
Career	32 • South Carolina • 02/24/2021

D. SMITH'S TOP SCORING PERFORMANCES

RK	PTS	OPPONENT	DATE
1	13	at Georgia	12/30/2020
2	12	LSU	02/10/2021
3	10	Iowa State	01/30/2021
	10	vs. Liberty	11/26/2020
5	9	Vanderbilt	02/13/2021
6	8	at South Carolina	02/06/2021
7	7	at Texas A&M	03/03/2021
8	6	South Carolina	02/24/2021
	6	at Ole Miss	02/20/2021
	6	at No. 18 Tennessee	01/26/2021
	6	No. 13 Missouri	01/05/2021

D. SMITH'S GAME-BY-GAME STATISTICS - 2020-21

DATE • OPPONENT	GS	MIN	FG	3FG	FT	REB • O-D-T	PF/D	AST	TO	BLK	STL	PTS
11/25 • vs. Clemson	•	29	1-6	0-3	0-0	0 • 4 • 4	1	1	1	0	1	2
11/26 • vs. Liberty	•	29	3-7	2-2	2-2	0 • 5 • 5	2	5	2	1	2	10
11/30 • Texas State	•	29	1-4	0-2	0-0	0 • 5 • 5	2	3	3	1	0	2
12/04 • North Texas		17	2-3	0-0	0-0	1 • 2 • 3	2	0	2	0	0	4
12/08 • Jackson State		17	1-8	0-2	3-4	0 • 5 • 5	0	2	2	0	2	5
12/12 • vs. Dayton		19	0-0	0-0	2-2	0 • 1 • 1	1	3	3	0	1	2
12/16 • Central Arkansas • UCA		15	0-3	0-2	0-0	0 • 1 • 1	0	2	2	0	0	0
12/21 • Mississippi Valley State		17	0-5	0-4	1-2	2 • 5 • 7	1	4	1	0	0	1
12/30 • at Georgia [SEC]		20	4-8	3-4	2-3	0 • 3 • 3	1	3	2	1	2	13
01/02 • Kentucky [SEC]		9	1-3	0-1	0-0	0 • 0 • 0	1	0	0	0	1	2
01/05 • No. 13/13 Missouri [SEC]		24	2-7	1-1	1-2	0 • 4 • 4	2	3	0	0	2	6
01/09 • at Vanderbilt [SEC]		18	2-5	0-0	0-0	0 • 3 • 3	1	4	1	0	0	4
01/13 • Texas A&M [SEC]		15	1-2	0-0	0-0	0 • 2 • 2	1	0	1	0	2	2
01/16 • Florida [SEC]		26	2-6	0-1	1-2	1 • 5 • 6	4	4	2	0	1	5
01/19 • Ole Miss [SEC]		23	1-5	0-1	0-0	0 • 1 • 1	2	3	1	0	0	2
01/23 • at No. 18/16 Alabama [SEC]		16	2-4	1-2	0-0	1 • 1 • 2	3	2	3	0	0	5
01/26 • at No. 18/17 Tennessee [SEC]		23	2-9	0-3	2-2	1 • 3 • 4	3	5	2	0	1	6
01/30 • Iowa State [SEC/Big 12]		23	5-8	0-2	0-0	0 • 3 • 3	1	9	1	0	1	10
02/02 • at Arkansas [SEC]	•	18	0-3	0-1	0-1	0 • 4 • 4	5/D	1	3	1	1	0
02/06 • at South Carolina [SEC]	•	29	3-12	2-5	0-1	2 • 4 • 6	2	5	4	1	1	8
02/10 • LSU [SEC]	•	29	5-8	2-4	0-1	0 • 1 • 1	0	1	3	0	1	12
02/13 • Vanderbilt [SEC]		29	4-11	1-3	0-1	0 • 6 • 6	2	6	2	0	1	9
02/20 • at Ole Miss [SEC]		21	2-3	0-0	2-3	0 • 2 • 2	3	2	1	0	2	6
02/24 • South Carolina [SEC]	•	32	2-5	2-4	0-0	0 • 3 • 3	2	3	2	0	2	6
02/27 • No. 6/7 Alabama [SEC]		20	1-6	0-1	0-0	0 • 3 • 3	2	4	0	0	2	2
03/03 • at Texas A&M [SEC]		26	2-5	2-4	1-2	0 • 8 • 8	1	6	2	0	0	7
03/06 • at Auburn [SEC]												

D. SMITH'S STANDOUT PERFORMANCES

	20-21 • FR	CAREER
5+ Points	14	14
10+ Points	4	4
Led MSU in Scoring	-	0
5+ Rebounds	8	8
10+ Rebounds	-	0
Double-Doubles	-	0
10+PTS • 5+ ASST	2	2
Led MSU in Rebounding	2	2
5+ Field Goals Made	2	2
10+ Field Goals Made	-	0
2+ 3-Point Field Goals Made	6	6
5+ 3-Point Field Goals Made	-	0
5+ Free Throws Made	-	0
10+ Free Throws Made	-	0
2+ Assists	20	20
5+ Assists	6	6
2+ Blocks	-	0
5+ Blocks	-	0
2+ Steals	8	8
5+ Steals	-	0

D. SMITH'S CAREER STATISTICS

YEAR	GP-GS	MIN • AVG	FG-FGA	PCT	THREE-POINT		FT-FTA	PCT	REBOUND	PF-FO	AST	TO	BLK	STL	PTS • AVG	
					FG-FGA	PCT										OFF-DEF-TOT
2020-21	26-7	575 • 22.1	49-146	33.6	16-52	30.8	17-28	60.7	8-84-92	3.5	45-1	81	46	5	26	131 • 5.0
TOTALS	26-7	575 • 22.1	49-146	33.6	16-52	30.8	17-28	60.7	8-84-92	3.5	45-1	81	46	5	26	131 • 5.0



#11 Andersson Garcia

Guard/Forward • 6-7 • 205 • FR • HS • Moca, Dominican Republic • Hamilton Heights HS - Tennessee

2020-21 OVERALL

PPG	RPG	APG	SPG	BPG
2.0	0.9	0.4	0.4	0.1

2020-21 SEC GAMES

PPG	RPG	APG	SPG	BPG
4.0	1.0	0.0	0.0	0.0

A. GARCIA'S SEASON/CAREER HIGHS

POINTS	
Season	5 • Iowa State • 01/30/2021
Career	5 • Iowa State • 01/30/2021

REBOUNDS

Season	3 • Texas State • 11/30/2020
Career	3 • Texas State • 11/30/2020

FIELD GOALS MADE

Season	2 • South Carolina • 02/24/2021
	2 • Iowa State • 01/30/2021
Career	2 • 2x • Last: South Carolina • 02/24/2021

3-POINT FIELD GOALS MADE

Season	1 • Iowa State • 01/30/2021
	1 • Central Arkansas • 12/16/2020
Career	1 • 2x • Last: Iowa State • 01/30/2021

FREE THROWS MADE

Season	
Career	

ASSISTS

Season	2 • Iowa State • 01/30/2021
Career	2 • Iowa State • 01/30/2021

BLOCKS

Season	1 • Jackson State • 12/08/2020
Career	1 • Jackson State • 12/08/2020

STEALS

Season	1 • Iowa State • 01/30/2021
	1 • Mississippi Valley State • 12/21/2020
	1 • Jackson State • 12/08/2020
Career	1 • 3x • Last: Iowa State • 01/30/2021

MINUTES

Season	7 • Iowa State • 01/30/2021
	7 • Texas State • 11/30/2020
Career	7 • 2x • Last: Iowa State • 01/30/2021

A. GARCIA'S TOP SCORING PERFORMANCES

RK	PTS	OPPONENT	DATE
1	5	Iowa State	01/30/2021
2	4	South Carolina	02/24/2021
3	3	Central Arkansas	12/16/2020
4	2	Mississippi Valley State	12/21/2020
	2	Jackson State	12/08/2020

A. GARCIA'S GAME-BY-GAME STATISTICS - 2020-21

DATE	OPPONENT	GS	MIN	FG	3FG	FT	REB	O-D-T	PF/D	AST	TO	BLK	STL	PTS
11/25	vs. Clemson		2	0-0	0-0	0-0	0	0-0	1	0	1	0	0	0
11/26	vs. Liberty		2	0-0	0-0	0-0	0	0-0	0	0	0	0	0	0
11/30	Texas State		7	0-2	0-0	0-0	2	1-3	0	0	1	0	0	0
12/04	North Texas	DNP												
12/08	Jackson State		5	1-2	0-1	0-1	1	1-2	0	0	1	1	1	2
12/12	vs. Dayton	DNP												
12/16	Central Arkansas • UCA		1	1-1	1-1	0-0	0	0-0	0	0	0	0	0	3
12/21	Mississippi Valley State		4	1-2	0-0	0-0	0	1-1	1	1	0	0	1	2
12/30	at Georgia [SEC]	DNP												
01/02	Kentucky [SEC]	DNP												
01/05	No. 13/13 Missouri [SEC]	DNP												
01/09	at Vanderbilt [SEC]	DNP												
01/13	Texas A&M [SEC]	DNP												
01/16	Florida [SEC]	DNP												
01/19	Ole Miss [SEC]	DNP												
01/23	at No. 18/16 Alabama [SEC]	DNP												
01/26	at No. 18/17 Tennessee [SEC]	DNP												
01/30	Iowa State [SEC/Big 12]		7	2-2	1-1	0-0	0	0-0	0	2	0	0	1	5
02/02	at Arkansas [SEC]	DNP												
02/06	at South Carolina [SEC]	DNP												
02/10	LSU [SEC]	DNP												
02/13	Vanderbilt [SEC]	DNP												
02/20	at Ole Miss [SEC]	DNP												
02/24	South Carolina [SEC]		1	2-2	0-0	0-0	1	0-1	0	0	0	0	0	4
02/27	No. 6/7 Alabama [SEC]	DNP												
03/03	at Texas A&M [SEC]	DNP												
03/06	at Auburn [SEC]													

A. GARCIA'S CAREER STATISTICS

YEAR	GP-GS	MIN	AVG	FG-FGA	PCT	THREE-POINT			PCT	FT-FTA	PCT	REBOUND					PTS	AVG
						FG-FGA	PCT	FT-FTA				OFF-DEF-TOT	AVG	PF-FO	AST	TO		
2020-21	8-0	28	3.5	7-11	63.6	2-3	66.7	0-2	0.0	4-3-7	0.9	2-0	3	3	1	3	16	2.0
TOTALS	8-0	28	3.5	7-11	63.6	2-3	66.7	0-2	0.0	4-3-7	0.9	2-0	3	3	1	3	16	2.0



#20 Derek Fountain

Forward • 6-9 • 210 • FR • HS • Holly Springs, Mississippi • Holly Springs HS

2020-21 OVERALL

PPG	RPG	APG	SPG	BPG
5.1	2.8	1.0	0.3	0.6

2020-21 SEC GAMES

PPG	RPG	APG	SPG	BPG
6.5	3.8	1.5	0.5	0.9

D. FOUNTAIN'S SEASON/CAREER HIGHS

POINTS

Season	20 • LSU • 02/10/2021
Career	20 • LSU • 02/10/2021

REBOUNDS

Season	7 • LSU • 02/10/2021
Career	7 • LSU • 02/10/2021

FIELD GOALS MADE

Season	8 • LSU • 02/10/2021
Career	8 • LSU • 02/10/2021

3-POINT FIELD GOALS MADE

Season	4 • LSU • 02/10/2021
Career	4 • LSU • 02/10/2021

FREE THROWS MADE

Season	1 • No. 6 Alabama • 02/27/2021
	1 • at South Carolina • 02/06/2021
	1 • at Arkansas • 02/02/2021
Career	1 • 3x • Last: No. 6 Alabama • 02/27/2021

ASSISTS

Season	3 • at Ole Miss • 02/20/2021
Career	3 • at Ole Miss • 02/20/2021

BLOCKS

Season	2 • South Carolina • 02/24/2021
	2 • at South Carolina • 02/06/2021
Career	2 • 2x • Last: South Carolina • 02/24/2021

STEALS

Season	1 • at Ole Miss • 02/20/2021
	1 • Vanderbilt • 02/13/2021
	1 • LSU • 02/10/2021
	1 • at South Carolina • 02/06/2021
Career	1 • 4x • Last: at Ole Miss • 02/20/2021

MINUTES

Season	31 • at Ole Miss • 02/20/2021
Career	31 • at Ole Miss • 02/20/2021

D. FOUNTAIN'S TOP SCORING PERFORMANCES

RK	PTS	OPPONENT	DATE
1	20	LSU	02/10/2021
2	9	at South Carolina	02/06/2021
3	7	South Carolina	02/24/2021
	7	at Arkansas	02/02/2021
	7	Iowa State	01/30/2021

D. FOUNTAIN'S GAME-BY-GAME STATISTICS • 2020-21

DATE • OPPONENT	GS	MIN	FG	3FG	FT	REB • O-D-T	PF/D	AST	TO	BLK	STL	PTS
11/25 • vs. Clemson	DNP											
11/26 • vs. Liberty	DNP											
11/30 • Texas State		2	0-0	0-0	0-0	0 • 0 • 0	0	0	0	0	0	0
12/04 • North Texas	DNP											
12/08 • Jackson State		3	1-2	0-1	0-0	1 • 0 • 1	0	0	0	0	0	2
12/12 • vs. Dayton	DNP											
12/16 • Central Arkansas • UCA	DNP											
12/21 • Mississippi Valley State		3	0-0	0-0	0-0	0 • 2 • 2	0	0	0	0	0	0
12/30 • at Georgia [SEC]	DNP											
01/02 • Kentucky [SEC]	DNP											
01/05 • No. 13/13 Missouri [SEC]	DNP											
01/09 • at Vanderbilt [SEC]	DNP											
01/13 • Texas A&M [SEC]	DNP											
01/16 • Florida [SEC]	DNP											
01/19 • Ole Miss [SEC]	DNP											
01/23 • at No. 18/16 Alabama [SEC]	DNP											
01/26 • at No. 18/17 Tennessee [SEC]	DNP											
01/30 • Iowa State [SEC/Big 12]		5	3-3	1-1	0-0	0 • 0 • 0	0	0	0	0	0	7
02/02 • at Arkansas [SEC]		10	2-7	2-5	1-3	1 • 3 • 4	1	0	2	1	0	7
02/06 • at South Carolina [SEC]		29	3-4	2-2	1-1	0 • 4 • 4	2	2	2	2	1	9
02/10 • LSU [SEC]		27	8-12	4-7	0-0	2 • 5 • 7	3	2	2	1	1	20
02/13 • Vanderbilt [SEC]		17	1-5	0-2	0-0	0 • 2 • 2	1	0	1	0	1	2
02/20 • at Ole Miss [SEC]		31	1-2	0-1	0-0	0 • 3 • 3	4	3	2	0	1	2
02/24 • South Carolina [SEC]		26	3-9	1-3	0-0	0 • 3 • 3	3	2	2	2	0	7
02/27 • No. 6/7 Alabama [SEC]		19	1-3	0-2	1-2	1 • 1 • 2	2	1	1	0	0	3
03/03 • at Texas A&M [SEC]		21	1-4	0-1	0-0	0 • 5 • 5	1	2	0	1	0	2
03/06 • at Auburn [SEC]												

D. FOUNTAIN'S STANDOUT PERFORMANCES 20-21 • FR

	20-21 • FR	CAREER
5+ Points	5	5
10+ Points	1	1
20+ Points	1	1
Led MSU in Scoring	-	0
5+ Rebounds	2	2
10+ Rebounds	-	0
Double-Doubles	-	0
10+ PTS • 5+ REB	1	1
20+ PTS • 5+ REB	1	1
Led MSU in Rebounding	-	0
5+ Field Goals Made	1	1
10+ Field Goals Made	-	0
2+ 3-Point Field Goals Made	3	3
5+ 3-Point Field Goals Made	-	0
5+ Free Throws Made	-	0
10+ Free Throws Made	-	0
2+ Assists	5	5
5+ Assists	-	0
2+ Blocks	2	2
5+ Blocks	-	0
2+ Steals	-	0
5+ Steals	-	0

D. FOUNTAIN'S CAREER STATISTICS

YEAR	GP-GS	MIN • AVG	FG-FGA	PCT	THREE-POINT		FT-FTA	PCT	REBOUND	OFF-DEF-TOT	AVG	PF-FO	AST	TO	BLK	STL	PTS • AVG
					FG-FGA	PCT											
2020-21	12-4	193 • 16.1	24-51	47.1	10-25	40.0	3-6	50.0	5-28-33	2.8	17-0	12	12	7	4	4	61 • 5.1
TOTALS	12-4	193 • 16.1	24-51	47.1	10-25	40.0	3-6	50.0	5-28-33	2.8	17-0	12	12	7	4	4	61 • 5.1



#24 Abdul Ado

Forward • 6-11 • 255 • R SR • 3L • Lagos, Nigeria • Hamilton Heights HS - Tennessee

2019-20 OVERALL

PPG	RPG	APG	SPG	BPG
5.6	6.3	0.7	0.7	2.0

2020-21 SEC GAMES

PPG	RPG	APG	SPG	BPG
6.0	6.4	0.7	0.8	2.4

A. ADO'S SEASON/CAREER HIGHS

POINTS	
Season	14 • vs. Liberty • 11/26/2020
Career	19 • at Texas A&M • 02/20/2018

REBOUNDS

Season	12 • at No. 18 Tennessee • 01/26/2021
Career	13 • Little Rock • 12/20/2017

FIELD GOALS MADE

Season	5 • Florida • 01/16/2021
Career	8 • at Texas A&M • 02/20/2018

3-POINT FIELD GOALS MADE

Season	0
Career	0

FREE THROWS MADE

Season	5 • South Carolina • 02/24/2021
Career	7 • Radford • 12/18/2019

ASSISTS

Season	3 • LSU • 02/10/2021
Career	3 • LSU • 02/10/2021 3 • vs. Southern Miss • 12/23/2017

BLOCKS

Season	5 • at Texas A&M • 03/03/2021 5 • North Texas • 12/04/2020
Career	9 • No. 8 Auburn • 01/04/2020

STEALS

Season	3 • Kentucky • 01/02/2021
Career	4 • at No. 25 Cincinnati • 12/12/2017

MINUTES

Season	36 • Ole Miss • 01/19/2021
Career	37 • at South Carolina • 03/03/2020 37 • South Carolina • 02/24/2018

A. ADO'S TOP SCORING PERFORMANCES

RK	PTS	OPPONENT	DATE
1	19	at Texas A&M	02/20/2018
2	17	Radford	12/18/2019
3	16	at South Carolina	01/31/2018
4	15	Nebraska • NIT	03/04/2018
4	15	at Vanderbilt	02/14/2018
6	14	vs. Liberty	11/26/2020
14	14	South Carolina	02/19/2020
8	13	vs. Kansas State	12/14/2019
13	13	vs. Penn State • NIT	03/27/2018
10	12	at LSU	01/11/2020
12	12	at South Carolina	01/08/2019
12	12	Missouri	01/27/2018
12	12	at Florida	01/10/2018
12	12	Green Bay	11/20/2017
12	12	Florida A&M • FAMU	11/18/2017

A. ADO'S GAME-BY-GAME STATISTICS • 2020-21

DATE • OPPONENT	GS	MIN	FG	3FG	FT	REB • O-D-T	PF/D	AST	TO	BLK	STL	PTS
11/25 • vs. Clemson	•	16	0-4	0-0	0-0	3 • 4 • 7	5/D	1	3	0	0	0
11/26 • vs. Liberty	•	34	5-5	0-0	4-5	1 • 4 • 5	3	1	2	1	0	14
11/30 • Texas State	•	14	2-2	0-0	3-4	2 • 3 • 5	3	1	2	2	0	7
12/04 • North Texas	•	27	3-6	0-0	0-0	4 • 5 • 9	4	0	1	5	2	6
12/08 • Jackson State	•	21	1-3	0-0	2-2	3 • 5 • 8	3	2	1	1	0	4
12/12 • vs. Dayton	•	31	1-3	0-0	0-0	2 • 5 • 7	5/D	0	1	0	1	2
12/16 • Central Arkansas • UCA	•	24	3-5	0-0	0-1	2 • 3 • 5	2	0	2	2	1	6
12/21 • Mississippi Valley State	•	23	2-4	0-0	0-1	1 • 2 • 3	2	0	2	1	1	4
12/30 • at Georgia [SEC]	•	32	1-3	0-0	3-5	4 • 4 • 8	4	2	2	3	2	5
01/02 • Kentucky [SEC]	•	34	2-3	0-0	1-1	1 • 4 • 5	3	1	2	4	3	5
01/05 • No. 13/13 Missouri [SEC]	•	33	1-4	0-0	4-4	2 • 5 • 7	1	1	0	3	0	6
01/09 • at Vanderbilt [SEC]	•	33	4-8	0-0	0-0	3 • 5 • 8	4	1	0	1	0	8
01/13 • Texas A&M [SEC]	•	30	2-3	0-0	0-0	1 • 4 • 5	2	0	2	1	1	4
01/16 • Florida [SEC]	•	34	5-5	0-0	1-2	3 • 6 • 9	3	1	0	3	1	11
01/19 • Ole Miss [SEC]	•	36	1-5	0-0	2-2	4 • 5 • 9	0	1	1	3	1	4
01/23 • at No. 18/16 Alabama [SEC]	•	32	3-3	0-0	0-0	0 • 1 • 1	0	0	0	3	1	6
01/26 • at No. 18/17 Tennessee [SEC]	•	32	2-5	0-0	2-5	7 • 5 • 12	1	0	4	1	1	6
01/30 • Iowa State [SEC/Big 12]	•	16	0-1	0-0	0-0	3 • 4 • 7	1	1	3	0	0	0
02/02 • at Arkansas [SEC]	•	23	1-4	0-0	0-0	0 • 1 • 1	0	0	0	2	0	2
02/06 • at South Carolina [SEC]	•	28	1-3	0-0	0-0	3 • 4 • 7	2	0	2	2	1	2
02/10 • LSU [SEC]	•	25	0-0	0-0	2-2	3 • 3 • 6	3	3	2	0	0	2
02/13 • Vanderbilt [SEC]	•	21	2-3	0-0	0-0	0 • 1 • 1	2	0	1	2	1	4
02/20 • at Ole Miss [SEC]	•	31	4-9	0-0	1-1	4 • 3 • 7	3	0	0	1	0	9
02/24 • South Carolina [SEC]	•	23	3-5	0-0	5-6	3 • 5 • 8	0	0	2	3	1	11
02/27 • No. 6/7 Alabama [SEC]	•	29	4-6	0-0	1-2	2 • 7 • 9	0	1	1	4	1	9
03/03 • at Texas A&M [SEC]	•	27	4-5	0-0	0-3	3 • 3 • 6	1	1	2	5	0	8
03/06 • at Auburn [SEC]												

A. ADO'S STANDOUT PERFORMANCES

	17-18 • FR	18-19 • SO	19-20 • JR	20-21 • SR	CAREER
10+ Points	12	4	4	3	23
20+ Points	-	-	-	-	0
Led MSU in Scoring	2	-	-	-	2
5+ Rebounds	25	11	25	22	83
10+ Rebounds	5	2	4	1	12
Double-Doubles	3	-	2	-	5
20+PTS • 10+ REB	-	-	-	-	0
Led MSU in Rebounding	15	3	4	8	30
5+ Field Goals Made	9	1	3	2	15
10+ Field Goals Made	-	-	-	-	0
2+ 3-Point Field Goals Made	-	-	-	-	0
5+ 3-Point Field Goals Made	-	-	-	-	0
5+ Free Throws Made	-	-	2	1	3
10+ Free Throws Made	-	-	-	-	0
2+ Assists	2	3	6	4	15
5+ Assists	-	-	-	-	0
2+ Blocks	19	18	16	15	68
5+ Blocks	1	2	2	2	7
2+ Steals	6	5	3	3	17
5+ Steals	-	-	-	-	0

A. ADO'S • SEC RANKINGS

	ALL • SEC	ALL • SEC
Blocks	2.0 • 2.4	3rd • 2nd
Offensive Rebounds	2.5 • 2.5	6th • 6th
Rebounds	6.4 • 6.4	11th • 10th

A. ADO'S CAREER STATISTICS

YEAR	GP-GS	MIN • AVG	FG-FGA	PCT	THREE-POINT			REBOUND			PF-FO	AST	TO	BLK	STL	PTS • AVG
					FG-FGA	PCT	FT-FTA	PCT	OFF-DEF-TOT	AVG						
2017-18	36-36	953 • 26.5	112-182	61.5	0-0	0.0	58-113	51.3	103-128-231	6.4	93-2	13	71	67	28	282 • 7.8
2018-19	31-30	746 • 24.1	51-83	61.4	0-0	0.0	43-69	62.3	54-86-140	4.5	87-1	13	35	57	20	145 • 4.7
2019-20	31-31	878 • 28.3	69-116	59.5	0-0	0.0	39-64	60.9	100-109-209	6.7	82-2	20	42	58	16	177 • 5.7
2020-21	26-26	709 • 27.3	57-107	53.3	0-0	0.0	31-46	67.4	64-101-165	6.3	57-2	18	38	53	19	145 • 5.6
TOTALS	124-123	3285 • 26.5	289-488	59.2	0-0	0.0	171-292	58.6	321-424-745	6.0	319-7	64	186	235	83	749 • 6.0



#30 Andrew Junkin

Forward • 6-11 • 240 • R SO • 1L • New Hope, Mississippi • New Hope HS

2020-21 OVERALL

PPG **1.3** RPG **0.0** APG **0.0** SPG **0.0** BPG **0.3**

2020-21 SEC GAMES

PPG **0.0** RPG **0.0** APG **0.0** SPG **0.0** BPG **0.3**

A. JUNKIN'S SEASON/CAREER HIGHS

POINTS

Season 2 • Iowa State • 01/30/2021
 2 • Jackson State • 12/08/2020
 Career 2 • Iowa State • 01/30/2021
 2 • Jackson State • 12/08/2020

REBOUNDS

Season

Career

FIELD GOALS MADE

Season 1 • Iowa State • 01/30/2021
 1 • Jackson State • 12/08/2020
 Career 1 • Iowa State • 01/30/2021
 1 • Jackson State • 12/08/2020

3-POINT FIELD GOALS MADE

Season

Career

FREE THROWS MADE

Season

Career

ASSISTS

Season

Career

BLOCKS

Season 1 • Iowa State • 01/30/2021
 Career 1 • Iowa State • 01/30/2021
 1 • at Coastal Carolina • 11/24/2019

STEALS

Season

Career

MINUTES

Season 5 • Iowa State • 01/30/2021
 Career 5 • Iowa State • 01/30/2021

A. JUNKIN'S TOP SCORING PERFORMANCES

RK	PTS	OPPONENT	DATE
1	2	Iowa State	01/30/2021
2	2	Jackson State	12/08/2020

A. JUNKIN'S GAME-BY-GAME STATISTICS • 2020-21

DATE	OPPONENT	GS	MIN	FG	3FG	FT	REB	O-D-T	PF/D	AST	TO	BLK	STL	PTS
11/25	vs. Clemson	DNP												
11/26	vs. Liberty	DNP												
11/30	Texas State	DNP												
12/04	North Texas	DNP												
12/08	Jackson State		3	1-1	0-0	0-0	0	0-0-0	1	0	1	0	0	2
12/12	vs. Dayton	DNP												
12/16	Central Arkansas • UCA	DNP												
12/21	Mississippi Valley State		3	0-0	0-0	0-0	0	0-0-0	0	0	0	0	0	0
12/30	at Georgia [SEC]	DNP												
01/02	Kentucky [SEC]	DNP												
01/05	No. 13/13 Missouri [SEC]	DNP												
01/09	at Vanderbilt [SEC]	DNP												
01/13	Texas A&M [SEC]	DNP												
01/16	Florida [SEC]	DNP												
01/19	Ole Miss [SEC]	DNP												
01/23	at No. 18/16 Alabama [SEC]	DNP												
01/26	at No. 18/17 Tennessee [SEC]	DNP												
01/30	Iowa State [SEC/Big 12]		5	1-1	0-0	0-0	0	0-0-0	1	0	0	1	0	2
02/02	at Arkansas [SEC]	DNP												
02/06	at South Carolina [SEC]	DNP												
02/10	LSU [SEC]	DNP												
02/13	Vanderbilt [SEC]	DNP												
02/20	at Ole Miss [SEC]	DNP												
02/24	South Carolina [SEC]	DNP												
02/27	No. 6/7 Alabama [SEC]	DNP												
03/03	at Texas A&M [SEC]	DNP												
03/06	at Auburn [SEC]													

A. JUNKIN'S CAREER STATISTICS

YEAR	GP-GS	MIN - AVG	FG-FGA	PCT	THREE-POINT		FT-FTA	PCT	REBOUND		PF-FO	AST	TO	BLK	STL	PTS - AVG
					FG-FGA	PCT			OFF-DEF-TOT	AVG						
2019-20	3-0	5 • 1.8	0-1	0.0	0-0	0.0	0-0	0.0	0-0-0	0.0	0-0	0	0	1	0	0 • 0.0
2020-21	3-0	10 • 3.4	2-2	100.0	0-0	0.0	0-0	0.0	0-0-0	0.0	2-0	0	1	1	0	4 • 1.3
TOTALS	6-0	16 • 2.6	2-3	66.7	0-0	0.0	0-0	0.0	0-0-0	0.0	2-0	0	1	2	0	4 • 0.7



#32 Quinten Post

Forward • 7-0 • 240 • SO • 1L • Amsterdam, The Netherlands • Cartesius Lyceum HS

2020-21 OVERALL

PPG	RPG	APG	SPG	BPG
3.0	2.3	0.4	0.3	0.5

2020-21 SEC GAMES

PPG	RPG	APG	SPG	BPG
2.1	2.3	0.3	0.4	0.6

Q. POST'S SEASON/CAREER HIGHS

POINTS	
Season	10 • Mississippi Valley State • 12/21/2020
Career	10 • Mississippi Valley State • 12/21/2020

REBOUNDS

Season	10 • at No. 18 Tennessee • 01/26/2021
Career	10 • at No. 18 Tennessee • 01/26/2021

FIELD GOALS MADE

Season	4 • Mississippi Valley State • 12/21/2020
Career	4 • Texas State • 11/30/2020
Career	4 • 2x • Last: Mississippi Valley State • 12/21/2020

3-POINT FIELD GOALS MADE

Season	2 • at Arkansas • 02/02/2021
Career	2 • vs. Dayton • 12/12/2020
Career	2 • 2x • Last: at Arkansas • 02/02/2021

FREE THROWS MADE

Season	2 • Mississippi Valley State • 12/21/2020
Career	2 • Mississippi Valley State • 12/21/2020
Career	2 • at Coastal Carolina • 11/24/2019

ASSISTS

Season	3 • Texas State • 11/30/2020
Career	3 • Texas State • 11/30/2020

BLOCKS

Season	2 • at No. 18 Tennessee • 01/26/2021
Career	2 • at Georgia • 12/30/2020
Career	2 • Texas State • 11/30/2020
Career	2 • 3x • Last: at No. 18 Tennessee • 01/26/2021

STEALS

Season	2 • at Arkansas • 02/02/2021
Career	2 • at No. 18 Tennessee • 01/26/2021
Career	2 • 2x • Last: at Arkansas • 02/02/2021

MINUTES

Season	16 • Iowa State • 01/30/2021
Career	16 • at No. 18 Tennessee • 01/26/2021
Career	16 • Texas State • 11/30/2020
Career	16 • 3x • Last: Iowa State • 01/30/2021

Q. POST'S TOP SCORING PERFORMANCES

RK	PTS	OPPONENT	DATE
1	10	Mississippi Valley State	12/21/2020
2	9	Texas State	11/30/2020
3	7	Iowa State	01/30/2021
4	6	at Texas A&M	03/03/2021
	6	at Arkansas	02/02/2021
	6	vs. Dayton	12/12/2020
7	5	at No. 18 Tennessee	01/26/2021
	5	Texas A&M	01/13/2021

Q. POST'S GAME-BY-GAME STATISTICS • 2020-21

DATE • OPPONENT	GS	MIN	FG	3FG	FT	REB • O-D-T	PF/D	AST	TO	BLK	STL	PTS
11/25 • vs. Clemson		2	0-0	0-0	0-0	0 • 0 • 0	1	0	1	0	0	0
11/26 • vs. Liberty		DNP										
11/30 • Texas State		16	4-9	1-4	0-1	2 • 3 • 5	4	3	1	2	0	9
12/04 • North Texas		7	2-3	0-1	0-0	1 • 1 • 2	2	0	0	0	0	4
12/08 • Jackson State		10	0-3	0-1	0-0	2 • 0 • 2	1	0	0	0	0	0
12/12 • vs. Dayton		11	2-5	2-4	0-0	1 • 0 • 1	1	0	0	0	1	6
12/16 • Central Arkansas • UCA		4	1-2	0-0	0-0	1 • 0 • 1	0	0	0	0	0	2
12/21 • Mississippi Valley State		14	4-6	0-2	2-3	0 • 1 • 1	0	1	1	0	0	10
12/30 • at Georgia [SEC]		3	0-0	0-0	0-0	0 • 0 • 0	0	0	0	2	0	0
01/02 • Kentucky [SEC]		5	1-2	0-0	0-0	2 • 0 • 2	1	0	1	0	0	2
01/05 • No. 13/13 Missouri [SEC]		6	0-2	0-1	0-0	0 • 1 • 1	3	0	2	0	0	0
01/09 • at Vanderbilt [SEC]		9	1-2	1-2	0-0	0 • 3 • 3	0	0	0	0	0	3
01/13 • Texas A&M [SEC]		10	2-3	1-2	0-0	1 • 2 • 3	1	0	0	1	0	5
01/16 • Florida [SEC]		4	0-0	0-0	0-0	0 • 0 • 0	3	0	2	0	0	0
01/19 • Ole Miss [SEC]		DNP										
01/23 • at No. 18/16 Alabama [SEC]		3	0-0	0-0	0-0	0 • 1 • 1	1	0	1	0	0	0
01/26 • at No. 18/17 Tennessee [SEC]		16	2-4	1-2	0-0	3 • 7 • 10	1	0	1	2	2	5
01/30 • Iowa State [SEC/Big 12]		16	3-5	1-1	0-2	2 • 4 • 6	2	0	1	1	1	7
02/02 • at Arkansas [SEC]		15	2-6	2-6	0-0	1 • 1 • 2	0	1	2	0	2	6
02/06 • at South Carolina [SEC]		12	1-1	0-0	0-0	1 • 3 • 4	2	1	2	1	1	2
02/10 • LSU [SEC]		7	0-2	0-2	1-2	0 • 0 • 0	1	1	0	0	0	1
02/13 • Vanderbilt [SEC]		15	0-5	0-3	0-0	1 • 2 • 3	1	1	1	1	1	0
02/20 • at Ole Miss [SEC]		6	0-1	0-1	0-0	0 • 0 • 0	0	0	0	0	0	0
02/24 • South Carolina [SEC]		12	2-4	0-0	0-0	2 • 3 • 5	1	1	2	1	0	4
02/27 • No. 6/7 Alabama [SEC]		6	0-1	0-1	0-0	0 • 1 • 1	2	0	0	1	0	0
03/03 • at Texas A&M [SEC]		10	3-3	0-0	0-0	1 • 1 • 2	0	0	2	0	0	6
03/06 • at Auburn [SEC]												

Q. POST'S STANDOUT PERFORMANCES

	19-20 • FR	20-21 • SO	CAREER
5+ Points	-	8	8
10+ Points	-	1	1
Led MSU in Scoring	-	-	0
5+ Rebounds	-	4	4
10+ Rebounds	-	1	1
Double-Doubles	-	-	0
10+PTS + 5+ REB	-	-	0
Led MSU in Rebounding	-	-	0
5+ Field Goals Made	-	-	0
10+ Field Goals Made	-	-	0
2+ 3-Point Field Goals Made	-	2	2
5+ 3-Point Field Goals Made	-	-	0
5+ Free Throws Made	-	-	0
10+ Free Throws Made	-	-	0
2+ Assists	-	1	1
5+ Assists	-	-	0
2+ Blocks	-	3	3
5+ Blocks	-	-	0
2+ Steals	-	2	2
5+ Steals	-	-	0

Q. POST'S CAREER STATISTICS

YEAR	GP-GS	MIN • AVG	FG-FGA	PCT	THREE-POINT			FT-FTA	PCT	REBOUND	PF-FO	AST	TO	BLK	STL	PTS • AVG
					FG-FGA	PCT	FT-FTA									
2019-20	8-0	21 • 2.6	3-8	37.5	1-3	33.3	2-2	100.0	3-9-12	1.5	4-0	1	3	1	0	9 • 1.1
2020-21	24-0	219 • 9.1	30-69	43.5	9-33	27.3	3-8	37.5	21-34-55	2.3	28-0	9	21	12	8	72 • 3.0
TOTALS	32-0	240 • 7.5	33-77	42.9	10-36	27.8	5-10	50.0	24-43-67	2.1	32-0	10	24	13	8	81 • 2.5



#35 Tolu Smith

Forward • 6-10 • 245 • R SO • TR • Bay St. Louis, Mississippi • Kahuku HS - Hawaii • Western Kentucky

2020-21 OVERALL

PPG	RPG	APG	SPG	BPG
12.4	8.5	1.2	0.5	0.8

2020-21 SEC GAMES

PPG	RPG	APG	SPG	BPG
11.5	8.5	1.4	0.6	0.8

T. SMITH'S SEASON/CAREER HIGHS

POINTS	
Season	27 • Florida • 01/16/2021
Career	27 • Florida • 01/16/2021

REBOUNDS

Season	14 • Florida • 01/16/2021
Career	14 • Florida • 01/16/2021

FIELD GOALS MADE

Season	11 • Florida • 01/16/2021
Career	11 • Florida • 01/16/2021

3-POINT FIELD GOALS MADE

Season	
Career	

FREE THROWS MADE

Season	6 • Texas State • 11/30/2020
	6 • vs. Liberty • 11/26/2020
	6 • vs. Clemson • 11/25/2020
Career	6 • 3x • Last: Texas State • 11/30/2020

ASSISTS

Season	5 • at Texas A&M • 03/03/2021
Career	5 • at Texas A&M • 03/03/2021

BLOCKS

Season	3 • Florida • 01/16/2021
	3 • Kentucky • 01/02/2021
Career	3 • 2x • Last: Florida • 01/16/2021

STEALS

Season	3 • at No. 18 Alabama • 01/23/2021
Career	3 • at No. 18 Alabama • 01/23/2021

MINUTES

Season	38 • Texas A&M • 01/13/2021
Career	38 • Texas A&M • 01/13/2021

T. SMITH'S TOP SCORING PERFORMANCES

RK	PTS	OPPONENT	DATE
1	27	Florida	01/16/2021
2	24	LSU	02/10/2021
3	20	vs. Liberty	11/26/2020
4	19	Jackson State	12/08/2020
5	18	at Vanderbilt	01/09/2021
6	16	Iowa State	01/30/2021
7	15	No. 13 Missouri	01/05/2021
8	13	Mississippi Valley State	12/21/2020
	13	vs. Dayton	12/12/2020
10	12	No. 6 Alabama	02/27/2021
	12	at Ole Miss	02/20/2021
	12	North Texas	12/04/2020
	12	Texas State	11/30/2020
	12	vs. Clemson	11/25/2020

T. SMITH'S GAME-BY-GAME STATISTICS - 2020-21

DATE • OPPONENT	GS	MIN	FG	3FG	FT	REB • O-D-T	Pf/D	AST	TO	BLK	STL	PTS
11/25 • vs. Clemson	•	36	3-8	0-0	6-12	4 • 6 • 10	3	1	2	2	0	12
11/26 • vs. Liberty	•	34	7-11	0-0	6-8	4 • 3 • 7	4	1	2	2	0	20
11/30 • Texas State	•	30	3-6	0-0	6-7	2 • 3 • 5	0	1	2	1	0	12
12/04 • North Texas	•	31	5-8	0-0	2-3	2 • 6 • 8	4	0	2	1	0	12
12/08 • Jackson State	•	24	8-12	0-0	3-5	5 • 7 • 12	2	1	1	0	0	19
12/12 • vs. Dayton	•	31	5-10	0-0	3-7	4 • 3 • 7	5/D	0	3	0	0	13
12/16 • Central Arkansas • UCA	•	29	4-7	0-0	2-4	4 • 6 • 10	3	0	1	1	0	10
12/21 • Mississippi Valley State	•	23	6-8	0-0	1-4	7 • 5 • 12	3	2	1	0	0	13
12/30 • at Georgia [SEC]	•	36	3-7	0-0	1-1	1 • 5 • 6	3	3	3	1	2	7
01/02 • Kentucky [SEC]	•	34	2-11	0-0	3-5	6 • 6 • 12	3	2	4	3	0	7
01/05 • No. 13/13 Missouri [SEC]	•	32	5-7	0-0	5-6	4 • 5 • 9	2	1	1	1	1	15
01/09 • at Vanderbilt [SEC]	•	31	7-8	0-0	4-8	2 • 5 • 7	3	0	1	1	0	18
01/13 • Texas A&M [SEC]	•	38	4-7	0-0	0-0	3 • 3 • 6	1	1	1	1	0	8
01/16 • Florida [SEC]	•	35	11-13	0-0	5-10	7 • 7 • 14	1	0	1	3	0	27
01/19 • Ole Miss [SEC]	•	30	4-10	0-0	2-2	1 • 5 • 6	4	2	2	0	0	10
01/23 • at No. 18/16 Alabama [SEC]	•	32	4-6	0-0	0-0	4 • 5 • 9	3	2	4	0	3	8
01/26 • at No. 18/17 Tennessee [SEC]	•	24	0-3	0-0	5-6	2 • 4 • 6	5	0	5	0	1	5
01/30 • Iowa State [SEC/Big 12]	•	24	6-9	0-0	4-4	4 • 3 • 7	1	2	0	0	2	16
02/02 • at Arkansas [SEC]	•	34	3-8	0-0	4-8	2 • 3 • 5	1	1	5	0	1	10
02/06 • at South Carolina [SEC]	•	26	3-6	0-0	3-7	2 • 6 • 8	4	1	2	0	0	9
02/10 • LSU [SEC]	•	36	10-11	0-0	4-5	5 • 6 • 11	3	2	2	1	0	24
02/13 • Vanderbilt [SEC]	•	29	3-5	0-0	1-1	1 • 5 • 6	2	0	4	1	0	7
02/20 • at Ole Miss [SEC]	•	30	4-6	0-0	4-6	2 • 4 • 6	1	2	2	0	1	12
02/24 • South Carolina [SEC]	•	26	4-7	0-0	1-2	1 • 12 • 13	3	2	3	0	0	9
02/27 • No. 6/7 Alabama [SEC]	•	35	6-9	0-0	0-2	5 • 8 • 13	3	0	4	0	1	12
03/03 • at Texas A&M [SEC]	•	37	4-7	0-0	0-3	2 • 4 • 6	1	5	3	1	1	8
03/06 • at Auburn [SEC]												

T. SMITH'S STANDOUT PERFORMANCES

	18-19 • FR • WKU	20-21 • SO • MSU	CAREER
10+ Points	-	17	17
20+ Points	-	3	3
Led MSU in Scoring	-	5	5
5+ Rebounds	6	26	32
10+ Rebounds	-	9	9
Double-Doubles	-	7	7
20+PTS • 10+ REB	-	2	2
Led MSU in Rebounding	-	19	19
5+ Field Goals Made	-	11	11
10+ Field Goals Made	-	2	2
2+ 3-Point Field Goals Made	-	-	0
5+ 3-Point Field Goals Made	-	-	0
5+ Free Throws Made	-	6	6
10+ Free Throws Made	-	-	0
2+ Assists	-	10	10
5+ Assists	-	1	1
2+ Blocks	3	4	7
5+ Blocks	-	-	0
2+ Steals	-	3	3
5+ Steals	-	-	0

T. SMITH'S • SEC RANKINGS

	ALL • SEC	ALL • SEC
Offensive Rebounds	3.3 • 2.9	1st • 1st
Double-Doubles	7 • 3	T-1st • T-6th
Rebounds	8.6 • 8.5	2nd • 1st
10+ Rebounds Games	9 • 5	1st • T-1st
Defensive Rebounds	5.2 • 5.5	5th • 2nd

T. SMITH'S CAREER STATISTICS

YEAR	GP-GS	MIN • AVG			THREE-POINT			REBOUND			PF-FO					PTS • AVG	SCHOOL	
		MIN	AVG	PCT	FG-FGA	PCT	FT-FTA	PCT	OFF-DEF-TOT	AVG	PF-FO	AST	TO	BLK	STL			
2018-19	34-0	344	• 10.1	42-72	58.3	0-0	0.0	28-49	57.1	30-59-89	2.6	52-0	8	35	10	3	112 • 3.3	WESTERN KENTUCKY
2020-21	26-26	807	• 31.0	124-210	59.0	0-0	0.0	75-126	59.5	86-136-222	8.5	68-2	32	61	20	13	323 • 12.4	MSU
TOTALS	60-26	1150	• 19.2	166-282	58.9	0-0	0.0	103-175	58.9	116-195-311	5.2	120-2	40	96	30	16	435 • 7.3	



#55 Keondre Montgomery

Guard/Forward • 6-7 • 200 • FR • HS • Jackson, Mississippi • Forest Hill HS

2020-21 OVERALL

PPG	RPG	APG	SPG	BPG
1.3	0.3	0.4	0.1	0.0

2020-21 SEC GAMES

PPG	RPG	APG	SPG	BPG
0.0	0.0	0.0	0.5	0.0

K. MONTGOMERY'S SEASON/CAREER HIGHS

POINTS

Season	5 • Mississippi Valley State • 12/21/2020
Career	5 • Mississippi Valley State • 12/21/2020

REBOUNDS

Season	1 • Iowa State • 01/30/2021
	1 • Jackson State • 12/08/2020
Career	1 • 2x • Last: Iowa State • 01/30/2021

FIELD GOALS MADE

Season	2 • Mississippi Valley State • 12/21/2020
Career	2 • Mississippi Valley State • 12/21/2020

3-POINT FIELD GOALS MADE

Season	1 • Mississippi Valley State • 12/21/2020
Career	1 • Mississippi Valley State • 12/21/2020

FREE THROWS MADE

Season	
Career	

ASSISTS

Season	1 • Central Arkansas • 12/16/2020
	1 • Jackson State • 12/08/2020
	1 • Texas State • 11/30/2020
Career	1 • 3x • Last: Central Arkansas • 12/16/2020

BLOCKS

Season	
Career	

STEALS

Season	1 • South Carolina • 02/24/2021
Career	1 • South Carolina • 02/24/2021

MINUTES

Season	7 • Iowa State • 01/30/2021
Career	7 • Iowa State • 01/30/2021

K. MONTGOMERY'S TOP SCORING PERFORMANCES

RK	PTS	OPPONENT	DATE
1	5	Mississippi Valley State	12/21/2020
2	2	Iowa State	01/30/2021
	2	Texas State	11/30/2020

K. MONTGOMERY'S GAME-BY-GAME STATISTICS • 2020-21

DATE	OPPONENT	GS	MIN	FG	3FG	FT	REB • O-D-T	PF/D	AST	TO	BLK	STL	PTS
11/25	vs. Clemson	DNP											
11/26	vs. Liberty	DNP											
11/30	Texas State		4	1-3	0-0	0-0	0 • 0 • 0	0	1	0	0	0	2
12/04	North Texas	DNP											
12/08	Jackson State		4	0-0	0-0	0-0	0 • 1 • 1	0	1	0	0	0	0
12/12	vs. Dayton	DNP											
12/16	Central Arkansas • UCA		1	0-1	0-1	0-0	0 • 0 • 0	0	1	0	0	0	0
12/21	Mississippi Valley State		4	2-3	1-1	0-0	0 • 0 • 0	1	0	0	0	0	5
12/30	at Georgia [SEC]	DNP											
01/02	Kentucky [SEC]	DNP											
01/05	No. 13/13 Missouri [SEC]	DNP											
01/09	at Vanderbilt [SEC]	DNP											
01/13	Texas A&M [SEC]	DNP											
01/16	Florida [SEC]	DNP											
01/19	Ole Miss [SEC]	DNP											
01/23	at No. 18/16 Alabama [SEC]	DNP											
01/26	at No. 18/17 Tennessee [SEC]	DNP											
01/30	Iowa State [SEC/Big 12]		7	1-6	0-2	0-0	1 • 0 • 1	0	0	1	0	0	2
02/02	at Arkansas [SEC]	DNP											
02/06	at South Carolina [SEC]	DNP											
02/10	LSU [SEC]	DNP											
02/13	Vanderbilt [SEC]	DNP											
02/20	at Ole Miss [SEC]	DNP											
02/24	South Carolina [SEC]		1	0-1	0-0	0-0	0 • 0 • 0	0	0	0	0	1	0
02/27	No. 6/7 Alabama [SEC]	DNP											
03/03	at Texas A&M [SEC]	DNP											
03/06	at Auburn [SEC]												

K. MONTGOMERY'S CAREER STATISTICS

YEAR	GP-GS	MIN • AVG	FG-FGA	PCT	THREE-POINT				REBOUND				PTS • AVG			
					FG-FGA	PCT	FT-FTA	PCT	OFF-DEF-TOT	AVG	PF-FO	AST		TO	BLK	STL
2020-21	7-0	21 • 3.0	4-14	28.6	1-4	25.0	0-0	0.0	1-1-2	0.3	2-0	3	1	0	1	9 • 1.3
TOTALS	7-0	21 • 3.0	4-14	28.6	1-4	25.0	0-0	0.0	1-1-2	0.3	2-0	3	1	0	1	9 • 1.3



Ben Howland

Weber State • 1979

6th Season • Mississippi State

NCAA On-Court Record • 513-285 • 25th Season

MSU On-Court Record • 112-79 • 6th Season

THE BEN HOWLAND FILE

Seasons • School • Position • Years at School

1982 • Gonzaga • Graduate Assistant • 1 Season
 1983-94 • UC Santa Barbara • Assistant Coach • 12 Seasons
 1995-99 • Northern Arizona • Head Coach • 5 Seasons
 2000-03 • Pittsburgh • Head Coach • 4 Seasons
 2004-13 • UCLA • Head Coach • 10 Seasons

2016-Present • Mississippi State • Head Coach • 6 Seasons

BEN HOWLAND'S YEAR-BY-YEAR ON-COURT RECORD

NORTHERN ARIZONA • 1995-99 • 79-59

SEASON	W-L	W-L	CONF FINISH	POSTSEASON
1994-95	9-17	4-10	7th	
1995-96	7-19	3-11	7th	
1996-97	21-7	14-2	1st	NIT First Round
1997-98	21-8	13-3	1st	NCAA First Round
1998-99	21-8	12-4	2nd	

PITTSBURGH • 2000-03 • 89-40

SEASON	W-L	W-L	CONF FINISH	POSTSEASON
1999-2000	13-15	5-11	11th	
2000-01	19-14	7-9	11th • 5th West	NIT Second Round
2001-02	29-6	13-3	T-1st • 1st West	NCAA Sweet 16
2002-03	28-5	13-3	T-1st • T-1st West	NCAA Sweet 16

UCLA • 2004-13 • 233-107

SEASON	W-L	W-L	CONF FINISH	POSTSEASON
2003-04	11-17	7-11	T-7th	
2004-05	18-11	11-7	T-3rd	NCAA First Round
2005-06	32-7	14-4	1st	NCAA Runner-Up
2006-07	30-6	15-3	1st	NCAA Final Four
2007-08	35-4	16-2	1st	NCAA Final Four
2008-09	26-9	13-5	2nd	NCAA Second Round
2009-10	14-18	8-10	T-5th	
2010-11	23-11	13-5	2nd	NCAA Second Round
2011-12	19-14	11-7	T-5th	
2012-13	25-10	13-5	1st	NCAA First Round

MISSISSIPPI STATE • 2016-PRESENT • 112-79

SEASON	W-L	W-L	CONF FINISH	POSTSEASON
2015-16	14-17	7-11	11th	
2016-17	16-16	6-12	12th	
2017-18	25-12	9-9	7th	NIT Final Four
2018-19	23-11	10-8	T-6th	NCAA First Round
2019-20	20-11	11-7	T-4th	
2020-21	14-12	8-9		

NCAA TOURNAMENTS

NCAA SWEET 16	11
NCAA FINAL FOUR	3
NCAA RUNNER-UP	1

CONFERENCE REGULAR SEASON TITLES

2013 • Pac-12	1
2006 • 2007 • 2008 • Pac-10	3
2002 • 2003 • BIG EAST	2
1997 • 1998 • Big Sky	1

CONFERENCE TOURNAMENT TITLES

2006 • 2008 • Pac-10	2
2003 • BIG EAST	1
1998 • Big Sky	1

CONFERENCE COACH OF THE YEAR

2006 • Pac-10	1
2002 • BIG EAST	1
1997 • Big Sky	1

CAREER AND MISSISSIPPI STATE

Over the course of a storied 37-year coaching career, Ben Howland has established himself as a proven winner and ascended to one of college basketball's elite head coaches.

Howland, the most decorated and accomplished coach in school history, has built his career on the foundation of hard work, humility, integrity and service. He has brought stability and a calming influence to the Mississippi State program with three straight 20-win seasons for the fifth time in program history.

Mississippi State has piled up 68 victories since the start of 2017-18 which is fourth-most in program history for a three-year span. The Bulldogs also were in-line for its third consecutive postseason appearance in 2019-20 and logged back-to-back postseason appearances for the first time in nearly a decade highlighted by a 2019 NCAA Tournament trip under Howland's direction.

Mississippi State has captured 30 SEC wins over the last three seasons which is the program's best three-year total in a decade. The Bulldogs also secured 10-plus SEC victories during consecutive seasons for the first time since the 1994-95 and 1995-96 seasons under Richard Williams and earned the program's best SEC regular season finish in 2019-20 going back to the 2010-11 campaign.

The 2020-21 campaign marks Howland's sixth season with the Bulldogs and his 25th season as a head coach.

One of Howland's signature accomplishments has been the rebuilding stamp he has placed on teams throughout his career. He is a staple of March Madness and one of 15 coaches in NCAA history to lead four programs to the Big Dance.

Howland has enjoyed an unprecedented level of success and compiled an impressive list of accolades which include three straight NCAA Final Four runs in 2006-07-08 and a 2006 NCAA Runner-Up finish at UCLA. He is the only coach in NCAA history to appear in the NCAA Final Four and win at least 30 games during three consecutive seasons.

Howland is joined by Michigan State's Tom Izzo and Duke's Mike Krzyzewski as the only active coaches to secure three straight NCAA Final Four berths. He is one of 10 coaches to accomplish the prestigious feat in NCAA history headed by 10-time national champion John Wooden at UCLA.

Overall, Howland's teams have amassed 14 postseason appearances, 14 seasons of 20-plus wins, 11 NCAA Tournament bids, eight regular season conference championships and five NCAA Sweet 16 trips. He has garnered seven national coach of the year accolades and collected conference coach of the year honors in three leagues.

Howland's energetic approach and insatiable drive have helped numerous players achieve their professional dreams. Russell Westbrook, Kevin Love and Jrue Holiday spearhead a list of 24 NBA players who have combined for 14 nods to the NBA All-Star Game.

Westbrook, a five-time All-NBA First-Team honoree and two-time NBA scoring champion, was the 2017 NBA MVP. He was the first player in league history to average a triple-double for a season since Oscar Robertson during the 1960s. Love (Cleveland Cavaliers • 2016) along with Trevor Ariza (Los Angeles Lakers • 2009), Jordan Farmar (Los Angeles Lakers • 2009-10) and Norman Powell (Toronto Raptors • 2019) have each won NBA Championships.

Howland's coaching tree has seven former assistant coaches who have later become head coaches at the college level, headed by Jamie Dixon who succeeded him at Pittsburgh and is the current coach of his alma mater, TCU. He left the cupboard fully-stocked as Northern Arizona, Pitt and UCLA each made NCAA Tournament trips the next season following his departure. Pitt racked up a school-record 31 victories and captured an outright BIG EAST regular season crown, while the Panthers and Bruins made runs to the NCAA Sweet 16.

The foundation for Mississippi State's road back to the 2019 NCAA Tournament was laid by a trio of 1,000-point scorers in Quinndary Weatherspoon, Aric Holman and Lamar Peters. Weatherspoon, a 2019 All-SEC First-Team pick, wrapped up his career as one of three MSU players to dial up over 2,000 career points. He scored his first career NBA points with the San Antonio Spurs during the 2020 season. Holman and Peters each put together successful 2019-20 seasons in the NBA G-League.

Reggie Perry, a top five finalist for the 2020 Karl Malone Award given to the nation's top forward, came away with All-SEC First-Team accolades. Before Perry, the last player in program history to average a season double-double was NBA First-Round pick Arnett Moultrie in 2011-12. Perry and Robert Woodard II became the first Mississippi State duo since Mario Austin and Derrick Zimmerman in 2003 to be selected in the same NBA Draft. The program also had two first-round picks in 1996 with Erick Dampier and Dontae' Jones.

Tyson Carter made program history as the first player to secure the SEC's Sixth-Man of the Year award and became the seventh MSU player to eclipse 1,000 career points under Howland in 2019-20.

The Bulldogs will look to punch their return ticket to March Madness in 2020-21 led by returnees Abdul Ado, Iverson Molinar and D.J. Stewart Jr. The trio will be joined by talented transfers in Javian Davis, Jalen Johnson and Tolu Smith along with a skillful freshmen class headed by Derek Fountain, Andersson Garcia, Cameron Matthews, Keondre Montgomery and Deivon Smith.

PLAYING CAREER • PERSONAL

Born in Lebanon, Oregon, Howland's prep career included stops at Dos Pueblos and Cerritos High Schools in California. He was a two-time all-state honoree by the California Interscholastic Federation (CIF) and a two-time Suburban League Most Valuable Player while at Cerritos.

Howland's college career began at Santa Barbara City College where he was an all-league performer, a team captain and led the Vaqueros to the California state finals in 1978.

A 1979 graduate of Weber State, Howland was named the team's Most Valuable Defensive Player in 1979 and 1980 as the Wildcats captured two Big Sky championships and a pair of NCAA Tournament berths. He played professionally for Club Bohemios in Uruguay's First Division.

Howland and his wife, Kim, a former Weber State cheerleader, have two children – Meredith and Adam – and three grandsons – Benjamin Clark Howland II, Eli and Asher who are the sons of Adam and his wife, Brittney.

Meredith Howland is a pediatric oncology nurse at Mattel Children's Hospital at UCLA, which is one of the nation's top five pediatric cancer centers. Adam Howland serves as the assistant district attorney in Santa Barbara county.