# 2020-21 AUBURN MEN'S BASKETBALL

# SCHEDULE/RESULTS

Overall: 11-11 • Home: 6-4 • Away: 3-6 • Neutral: 2-1 SEC: 5-8 • Home: 2-4 • Away: 3-4

DATE		
DATE Nov. 26	OPPONENT	TIME/RESULT
	! vs. Saint Joseph's (FS1)	W, 96-91 (OT)
Nov. 27	! vs. #1 Gonzaga (FOX)	L, 90-67
Nov. 30	at UCF (ESPN+)	L, 63-55
Dec. 4	South Alabama (SECN)	W, 90-81
Dec. 12	% vs. Memphis (ESPNU)	W, 74-71
Dec. 15	Texas Southern (SECN+)	W, 80-63
Dec. 19	Troy (SECN)	W, 77-41
Dec. 22	Appalachian State (SECN)	W, 67-53
Dec. 30	* Arkansas (ESPN2)	L, 97-85
Jan. 2	* at Texas A&M (SECN)	L, 68-66
Jan. 6	* at Ole Miss (SECN)	L, 72-61
Jan. 9	* Alabama (ESPN2)	L, 94-90
Jan. 13	* at Georgia (SECN)	W, 95-77
Jan. 16	* Kentucky (ÈSPN)	W, 66-59
Jan. 20	* at Arkansas (SECN)	L, 75-73
Jan. 23	* at South Carolina (ESPN2)	W, 109-85
Jan. 26	* #12 Missouri (ESPN2)	W, 88-82
Jan. 30	^ at #2 Baylor (ESPN)	L, 84-72
Feb.2	* Georgia (SECN)	L, 91-86
Feb. 6	* Ole Miss (ESPN2)	L, 86-84 (OT)
Feb. 9	* at Vanderbilt (SECN)	W, 73-67
Feb. 13	* at Kentucky (CBS)	L, 82-80
Feb. 16	* Mississippi State (ESPNU)	PPD
Feb. 20	* at LSU (ESPN)	3:00 pm
Feb. 23	* Florida (ESPN/2/U)	8:00 pm
Feb. 27	* Tennessee (ESPN/2)	11:00 am
Mar. 2	* at Alabama (ESPN/2/U)	6:00 pm

All times Central // Schedule subject to change

- \* Southeastern Conference Game
- ! Fort Myers Tip-Off (Fort Myers, Fla.)

% - Holiday Hoopsgiving (Atlanta, Ga.) ^ - Big 12/SEC Challenge (Waco, Texas)



Auburn Tigers (11-11, 5-8 SEC)

Head Coach: Bruce Pearl, 26th season (598-234), 7th season at AU (136-89) 📕

MATCHUP



# LSU Tigers (13-6, 8-4 SEC)

Head Coach: Will Wade, 8th season (168-83), 4th season at LSU (77-36)

Date / Time	Feb. 20, 2021 / 3:00 pm CT _Baton Rouge, La. / Maravich Center (13,215)	Serie	es History
TV PxP Analyst Radio PxP Analyst Host	ESPN Tom Hart Dalen Cuff AU Sports Network / 93.9 FM / TuneIn Andy Burcham Sonny Smith Brad Law	Neutral Site Last Meeting	LSU leads 86-70 AU leads 38-35 ge LSU leads 47-25 AU leads 6-4 AU, 91-90 (2/8/20) Auburn W1

» LSU holds an 86-70 advantage in all-time series, but Auburn has won 12 of the last 18 dating back to 2009, which including four of the last five overall.

» Auburn is on pace to average 78 points per game for the fifth consecutive season. That has has only been accomplished one time in program history from the 1973-74 season through the 1977-78 campaign.

» Auburn has amassed five 90-point games so far this season, which is tied for the 15thmost in college basketball and tied with Arkansas and LSU for the most in the SEC. It is also tied for the 13th-most 90-point games in a season in the Auburn record books.

» Over the last three-plus seasons, Auburn has scored over 80 points in a game 64 times in 127 games (50.4 percent) since the start of the 2017-18 campaign. That mark is the seventh-best in the country in that span and is second among major college basketball programs behind only Duke.

» JT Thor became the only freshman in the the last decade to have at least 24 points and nine rebounds in a road game at Rupp Arena. Sharife Cooper became the only freshman since at least 2010 to have 14 points, eight assists and six rebounds in a game at Rupp Arena.

» Allen Flanigan has scored in double figures 19 times this season, which is tied for 22nd in the country and first in the SEC with Arkansas' Moses Moody.

» In terms of experience, Auburn averages 0.75 years of experience, which ranks as the youngest team in the country to play a game this season.

# PROBABLE AUBURN STARTERS (BASED ON LAST GAME)

Pos.	No.	Name	Ht.	Wt.	CI.	Hometown (Last School)	PPG	RPG	APG	Blk	Stl	FG%	FT%
G	2	Sharife Cooper	6-1	180	Fr.	Powder Springs, Ga. (McEachern HS)	19.6	4.4	8.6	3	11	.377	.819
F	10	JT Thor	6-10	205	Fr.	Anchorage, Alaska (Norcross HS (Ga.))	9.4	4.6	0.9	26	19	.451	.742
G	22	Allen Flanigan	6-6	215	So.	Little Rock, Ark. (Parkview Magnet HS)	14.3	5.3	2.9	5	20	.474	.776
F	23	Jaylin Williams	6-8	230	So.	Nahunta, Ga. (Brantley County HS)	10.7	5.0	2.3	33	17	.519	.548
G	35	Devan Cambridge	6-6	215	So.	Nashville, Tenn. (Hillcrest Prep (Ariz.))	8.6	3.7	0.8	12	19	.391	.615
G	1	Jamal Johnson	6-4	195	Jr.	Birmingham, Ala. (Memphis)	9.0	2.5	0.7	3	15	.358	.718
F	4	Javon Franklin	6-7	220	Jr.	Little Rock, Ark. (Holmes CC)	1.3	1.4	0.2	8	2	.455	.250
F	5	Chris Moore	6-6	240	Fr.	West Memphis, Ark. (West Memphis HS)	3.3	1.9	0.5	4	6	.625	.600
С	13	Babatunde Akingbola	6-10	245	So.	Ogun, Nigeria (McEachern HS (Ga.))	2.0	2.4	0.2	24	8	.529	.381
G	24	Justin Powell	6-6	205	Fr.	Prospect, Ky. (North Oldham HS)	11.7	6.1	4.7	0	9	.429	.765
С	44	Dylan Cardwell	6-11	250	Fr.	Augusta, Ga. (McEachern HS)	3.9	3.7	0.5	16	10	.706	.583

# **PROBABLE LSU STARTERS (BASED ON LAST GAME)**

Pos.	No.	Name	Ht.	Wt.	CI.	Hometown (Last School)	PPG	RPG	APG	Blk	Stl	FG%	FT%
G	1	Javonte Smart	6-4	205	Jr.	Baton Rouge, La. (Scotlandville Magnet HS)	16.1	3.5	4.1	2	24	.498	.795
F	2	Trendon Watford	6-9	240	So.	Birmingham, Ala. (Mountain Brook HS)	16.2	6.7	3.3	10	23	.472	.704
F	4	Darius Days	6-7	245	Jr.	Raleigh, Fla. (IMG Academy)	12.4	7.9	0.5	5	24	.564	.688
G	15	Aundre Hyatt	6-6	225	So.	Bronx, N.Y. (Miller School)	4.1	2.7	0.3	1	2	.500	.667
G	24	Cameron Thomas	6-4	210	Fr.	Chesapeake, Va. (Oak Hill Academy)	22.6	2.8	1.6	2	17	.404	.901
F	0	Mwani Wilkinson	6-5	215	Fr.	Las Vegas, Nev. (Bishop Gorman HS)	4.1	3.2	0.8	10	17	.789	.722
G	3	Jalen Cook	6-0	205	Fr.	Walker, La. (Walker HS)	3.2	0.8	0.8	0	14	.433	.800
F	11	Josh LeBlanc Sr.	6-7	230	Jr.	Baton Rouge, La. (Madison Prep)	2.7	3.7	0.5	13	18	.679	.275
G	25	Eric Gaines	6-2	155	Fr.	Lithonia, Ga. (Lithonia HS)	2.5	1.2	1.3	3	21	.235	.700

ľ

# MEDIA SPOT CHART

(probable starters in orange based on last game)

2 1	JAMAL JOHNSON           GP-GS PPG RPG APG FG% FT%           2020-20         22-9         9.0         2.5         0.7         358         .718           Career         87-36         6.2         2.4         0.7         .354         .701	JR » G » 6-4 » 195 » Birmingham, Ala. » Memphis • Back-to-back 20-point games off the bench to open SEC play • Team leader and 4th in SEC with 43 3-pointers • Graduated in the fall from the School of Communication	Career-Highs Pts21 Reb8 (2x) Ast3 (3x) Stl3 Min40
2	SHARIFE COOPER           GP-GS         PPG         APG         APG         FG%         FT%           2020-21         11-11         19.6         4.4         8.6         .377         .819           Career         11-11         19.6         4.4         8.6         .377         .819	FR » G » 6-1 » 180 » Powder Springs, Ga. » McEachern HS • 95 ast is 2nd in SEC and 39th nationally in just 11 games • 26 pts in debut tied for most in a freshman debut in AU history • 3rd McDonald's All-American at AU (F. Ford, 1983; K. Barber, 2005)	Career-Highs Pts28 (2x) Reb8 Ast14 Stl3 (2x) Min40
<b>9</b> 4	JAVON FRANKLIN           GP-GS         PPG         RPG         BPG         FG%         FT%           2020-21         18-0         1.3         1.4         0.4         .455         .250           Career         23-0         1.0         1.2         0.3         .455         .250	JR » F » 6-7 » 220 » Little Rock, Ark. » Holmes CC • Had career game at Arkansas w/ 8 pts, 4 reb, 2 blk, 3-4 FG, 2-2 3-pt • Seeing regular minutes after appearing in just 5 games last year • 10.8 pts, 8.2 reb as a freshman at Holmes CC	Career-Highs Pts8 Reb4(2x) Ast2 Blk2 Min12
5	CHRIS MOORE           GP-GS         PPG         RPG         APG         FG%         FT%           2020-21         20-0         3.3         1.9         0.5         .625         .600           Career         20-0         3.3         1.9         0.5         .625         .600	FR » F » 6-6 » 240 » West Memphis, Ark. » West Memphis HS • Had career game vs. #12 Missouri w/ 11 pts, 4-4 FG, 3-3 3-pt • Arkansas Player of the Year as a senior • Took dance class when he was younger	Career-Highs           Pts         11           Reb         6           Ast         2           Stl         3           Min         16 (3x)
10	JTTHOR         GP-GS         PPG         RPG         BPG         FG%         FT%           2020-21         22-22         9.4         4.6         1.2         4.51         .742           Career         22-22         9.4         4.6         1.2         .451         .742	FR » F » 6-10 » 205 » Anchorage, Alaska » Norcross HS • Only freshman in last decade w/ 24 pts, 9 reb at Rupp Arena • Added 10 lbs of muscle since arriving in the summer • Was 5-star in 2021 class, reclassified to join this season	Career-Highs Pts24 Reb9(2x) Ast4 Blk4(2x) Min29
13	"STRETCH" AKINGBOLA           GP-GS PPG RPG BPG FG% FT%           2020-21         22-0         2.0         2.4         1.1         .529         .381           Career         35-0         1.3         1.6         0.8         .500         .381	SO » C » 6-10 » 245 » Ogun, Nigeria » McEachern HS • 5 blk in 8 min vs. #12 Missouri; 1 of 5 in last decade w/ 5 blk in 8 min • Elite defender and best communicator on the team • Has 4 siblings, all sisters	Career-Highs           Pts         7           Reb         8           Ast         2           Blk         5           Min         26
22	ALLEN FLANIGAN           GP-GS PPG RPG APG FG% FT%           2020-21         22-22         14.3         5.3         2.9         .474         .776           Career         53-25         7.8         3.8         1.4         .449         .689	SO » G » 6-6 » 215 » Little Rock, Ark. » Parkview Magnet HS • 14.9 pts, 5.7 reb, 2.9 ast per game in league play • 19 games in double figures leads SEC • Added 15 lbs of muscle in the offseason	Career-Highs           Pts         24           Reb         10           Ast         6 (2x)           Stl         4           Min         36
23	JAYLIN WILLIAMS           GP-GS PPG RPG APG FG% FT%           2020-21         22-22         10.7         5.0         2.3         5.19         .548           Career         36-22         7.5         3.7         1.6         .521         .588	SO » F » 6-8 » 230 » Nahunta, Ga. » Brantley County HS • 12.3 pts, 6.7 reb, 53% FG, 41% 3-pt over last 6 games • 1 of 4 in NCAA w/ 50 ast, 30 blk, 15 stl • Played football in HS and was a WR	Career-Highs Pts24 Reb11 Ast8 Blk5 Min37
24	JUSTIN POWELL           GP-GS         PPG         RPG         APG         FG%         FT%           2020-21         10-7         11.7         6.1         4.7         4.29         .765           Career         10-7         11.7         6.1         4.7         .429         .765	FR » G » 6-6 » 205 » Prospect, Ky. » North Oldham HS • Only freshman in NCAA to avg. 11 pts, 6 reb, 4 ast per game this year • Labeled as the top player from the state of Kentucky • Naturally left-handed, parents taught him everything right-handed	Career-Highs Pts26 (2x) Reb8 (2x) Ast9 (2x) Stl2 (3x) Min33 (2x)
35	DEVAN CAMBRIDGE           GP-GS PPG RPG APG FG% FT%           2020-21         22-14         8.6         3.7         0.8         .391         .615           Career         53-14         6.0         2.9         0.4         .405         .509	SO » G » 6-6 » 215 » Nashville, Tenn. » Hillcrest Prep • 10.5 pts, 48% FG, 8 double-figure games in last 10 games • 26 pts vs. SC in 19-20, most by AU bench player since 2008 (Tolbert, 32) • Has 6 siblings; brother, Desmond, plays at Nevada	Career-Highs           Pts         26           Reb         10           Ast         3           Blk         5           Min         38
<b>4</b> 4	DYLAN CARDWELL           GP-GS PPG RPG BPG FG% FT%           2020-21         22-0         3.9         3.7         0.7         7.06         .583           Career         22-0         3.9         3.7         0.7         .706         .583	FR » C » 6-11 » 250 » Augusta, Ga. » McEachern HS • Leads team with 40 offensive rebounds • First game of season was his first competitive game in over 500 days • Plays hip-hop songs on the piano	Career-Highs           Pts         10           Reb         8           Ast         3           Blk         2 (5x)           Min         29

# 2020-21 NUMERICAL ROSTER

Hometown (Last School)

Auburn, Ala. (Auburn HS)

Athens, Ala. (Athens HS)

Birmingham, Ala. (Memphis) Powder Springs, Ga. (McEachern HS) Little Rock, Ark. (Holmes CC)

West Memphis, Ark. (West Memphis HS) Anchorage, Alaska (Norcross HS (Ga.)) Birmingham, Ala. (Mountain Brook HS) Ogun, Nigeria (McEachern HS (Ga.))

Birmingham, Ala. (Mountain Brook HS) Greensboro, N.C. (Bishop McGuinness HS) Little Rock, Ark. (Parkview Magnet HS) Nahunta, Ga. (Brantley County HS) Prospect, Ky. (North Oldham HS)

Lakewood Ranch, Fla. (The Out-of-Door Academy) Nashville, Tenn. (Hillcrest Prep (Ariz.)) Augusta, Ga. (McEachern HS)

No.	Name	Pos.	Ht.	Wt.	CI.
1	Jamal Johnson	G	6-4	195	Jr.
2	Sharife Cooper	G	6-1	180	Fr.
4	Javon Franklin	F	6-7	220	Jr.
5	Chris Moore	F	6-6	240	Fr.
10	JT Thor	F	6-10	205	Fr.
12	Lior Berman	G	6-4	215	So.
13	Babatunde Akingbo	ola C	6-10	245	So.
14	Preston Cook	G	6-4	205	Jr.
20	Carter Sobera	G	6-5	187	Fr.
21	Ty Cressman	F	6-7	244	So.
22	Allen Flanigan	G	6-6	215	So.
23	Jaylin Williams	F	6-8	230	So.
24	Justin Powell	G	6-6	205	Fr.
25	Chandler Leopard	G	6-3	195	So.
33	Chase Maasdorp	G	6-0	175	R-So.
35	Devan Cambridge	G	6-6	215	So.
44	Dylan Cardwell	С	6-11	250	Fr.

Head Coach: Bruce Pearl (7th season) Assistant Coach: Ira Bowman (3rd season) Assistant Coach: Wes Flanigan (3rd season) Assistant Coach: Steven Pearl (7th season) Director of Operations: Chad Prewett (7th season) Assistant Director of Operations: Mike Burgomaster (5th season) Athletic Trainer: Clark Pearson (12th season) Strength & Conditioning Coach: Damon Davis (12th season) Director of Player Development: Marquis Daniels (3rd season) Video Coordinator: Ian Borders (3rd season)

# **2020-21 ALPHABETICAL ROSTER**

No.	Name	Pos.	Ht.	Wt.	CI.	Hometown (Last School)
13	Babatunde Akingbo	ola C	6-10	245	So.	Ogun, Nigeria (McEachern HS (Ga.))
12	Lior Berman	G	6-4	215	So.	Birmingham, Ala. (Mountain Brook HS)
35	Devan Cambridge	G	6-6	215	So.	Nashville, Tenn. (Hillcrest Prep (Ariz.))
44	Dylan Cardwell	С	6-11	250	Fr.	Augusta, Ga. (McEachern HS)
14	Preston Cook	G	6-4	205	Jr.	Auburn, Ala. (Auburn HS)
2	Sharife Cooper	G	6-1	180	Fr.	Powder Springs, Ga. (McEachern HS)
21	Ty Cressman	F	6-7	244	So.	Greensboro, N.C. (Bishop McGuinness HS)
22	Allen Flanigan	G	6-6	215	So.	Little Rock, Ark. (Parkview Magnet HS)
4	Javon Franklin	F	6-7	220	Jr.	Little Rock, Ark. (Holmes CC)
1	Jamal Johnson	G	6-4	195	Jr.	Birmingham, Ala. (Memphis)
25	Chandler Leopard	G	6-3	195	So.	Athens, Ala. (Athens HS)
33	Chase Maasdorp	G	6-0	175	R-So.	Lakewood Ranch, Fla. (The Out-of-Door Academy)
5	Chris Moore	F	6-6	240	Fr.	West Memphis, Ark. (West Memphis HS)
24	Justin Powell	G	6-6	205	Fr.	Prospect, Ky. (North Oldham HS)
20	Carter Sobera	G	6-5	187	Fr.	Birmingham, Ala. (Mountain Brook HS)
10	JT Thor	F	6-10	205	Fr.	Anchorage, Alaska (Norcross HS (Ga.))
23	Jaylin Williams	F	6-8	230	So.	Nahunta, Ga. (Brantley County HS)

# **ROSTER BY CLASS**

Freshmen (6) - Dylan Cardwell, Sharife Cooper, Chris Moore, Justin Powell, Carter Sobera, JT Thor

Sophomores (8) - Babatunde Akingbola, Lior Berman, Devan Cambridge, Ty Cressman, Allen Flanigan, Chandler Leopard, Chase Maasdorp, Jaylin Williams

Juniors (3) - Preston Cook, Javon Franklin, Jamal Johnson

# **PRONUNCIATION GUIDE**

#### **BABATUNDE AKINGBOLA**

bah-bah-TOON-day AH-king-boh-luh LIOR Berman LEE-oar **DEVAN** Cambridge DEV-in SHUH-reef SHARIFE Cooper JAVON Franklin JAY-vahn

# **QUICK FACTS**

#### UNIVERSITY INFORMATION

Location	Auburn, Ala.
Founded	1856
Enrollment _	30,700
Nickname	Tigers
Colors	Burnt Orange and Navy Blue
Conference	Southeastern (SEC)

#### **ADMINISTRATION**

President	Dr. Jay Gogue
Director of Athletics_	Allen Greene
Athletics Phone	855-282-2010

#### **BASKETBALL STAFF INFORMATION**

Head Coach	Bruce Pearl
Head Coach Alma Mater	Boston College '82
Career Record	
Seasons	
Record at Auburn	136-89 (.604)
Seasons	6
Assistant Coach	Ira Bowman
Alma Mater	
Assistant Coach	
Alma Mater	Auburn '97
Assistant Coach	
Alma Mater	Tennessee '10
Director of Operations	Chad Prewett
Alma Mater	
Assistant Director of Ops	Mike Burgomaster
Alma Mater	Miami '16
Athletic Trainer	Clark Pearson
Alma Mater	Kentucky '96
Strength & Conditioning Co	bach Damon Davis
Alma Mater	Western Illinois '03
Director of Player Developme	ent Marquis Daniels
Alma Mater	Auburn '03
Video Coordinator	Ian Borders
Alma Mater	Louisville '07

#### **PROGRAM INFORMATION**

First Year of Basketball	1905-06
All-Time Record	_ 1403-1223-1 (.534)
All-Time SEC Record	627-756 (.453)
SEC Championships	3 (1960, 1999, 2018)
SEC Tournament Titles	
NCAA Tournament Appeara	nces10
NCAA Tournament Record	
All-Americans	13
All-SEC Selections	93

#### **TEAM INFORMATION**

2019-20 Record	26-5
SEC Record / Finish	12-6 / 2nd
Home / Away / Neutral	_16-1/5-5/4-0
Associated Press Final Ranking_	20
USA Today Final Ranking	20
Letterwinners Returning / Lost _	10 / 8
Starters Returning / Lost	0/5
Newcomers	8

#### ATHLETICS COMMUNICATIONS

Associate A	DKirk Sampson
Associate D	irector (MBB Contact)Cody Voga
Cell	334-750-9023
Email_	voga@auburn.edu

#### SOCIAL MEDIA

@AuburnMBB

#WarEagle

Seniors (0)

#### **BRUCE PEARL**

Head Coach 7th year at Auburn • 136-89 26th year overall • 598-234



• 7 National Coach of the Year Awards, 2006 Basketball Times, CBSsportsline, Sporting News National Coach of the Year

 $\cdot$  2006 & 2008 AP SEC Coach of the Year, 2008 SEC Co-Coach of the Year

• 2008 Rupp Cup Co-winner

• Has advanced to postseason play in 20 of 25 years as a head coach. Following a second-place finish in the SEC with a 25-6 record, including 12-6 in league play, that would be 21 of 25 had the postseason not been canceled due to COVID

• Set single-season wins records at four different schools (29 at Southern Indiana in 1995; 26 at Wisconsin-Milwaukee in 2005; 31 at Tennessee in 2008; 30 at Auburn in 2019)

• Pearl has achieved a top-5 national ranking at Southern Indiana, Tennessee and Auburn. He has been in the top five in 10 seasons (1994-2001 at Southern Indiana, 2007-08 at Tennessee, 2019-20 at Auburn)

• Bruce Pearl's teams have led their conference in scoring 17 of the 25 years that he has been a head coach. His squads were the SEC's scoring champion in four of his six seasons at Tennessee, averaging 77.4 ppg while allowing 70.5 ppg

• One of 12 coaches to lead three different DI programs to the Sweet 16, joining Rick Barnes, Gene Bartow, John Calipari, Lon Kruger, Frank McGuire, Ralph Miller, Rick Pitino, Bill Self, Tubby Smith, Eddie Sutton and Bruce Weber. Including his stint at DII Southern Indiana, Pearl is one of only three coaches to take four programs (with three at the DI level) to the Sweet 16, joining Lon Kruger and Eddie Sutton

• With the win over Kentucky that sent Auburn to its first Final Four in program history, Pearl notched his 100th win as head coach of the Tigers. He is the first coach in Auburn history to have 100 wins in his first five seasons

• Bruce Pearl is the 11th coach in SEC history to win four conference crowns (overall or division) in a 10-year span. He is on the same list as Adolph Rupp (UK), Babe McCarthy (MSU), Billy Donovan (UF), Dale Brown (LSU), Joe Hall (UK), John Calipari (UK), Nolan Richardson (ARK), Rick Pitino (UK), Rick Stansbury (MSU) and Tubby Smith (UK)

• Auburn sold out of season tickets for the sixth straight time in 2019-20, all under Pearl, to continue the school record streak. Prior to Pearl, the only other time the Tigers sold out of season tickets came was 1999-2000

• In 25 full years as a head coach, Bruce Pearl's teams have finished either first or second in conference play 17 times

• At the Division I level, Pearl's teams have topped the 100-point mark 21 times, including a high of 124 in 2009 as well as 121 in the 2007 NCAA Tournament. In his second year as a coach at Southern Indiana the team averaged 101.7 ppg

• In the past four seasons, Auburn has the best non-conference record in the SEC during the regular season at 47-5 (.904), while scheduling regular NCAA Tournament teams in Arizona, Davidson, Dayton, Duke, Iowa State, Middle Tennessee, Murray State, Oklahoma, Texas Tech, UConn and Xavier

	HEAD COA	CHING REC	ORD
Year	School	Record	Postseason
1992-93	Southern Indiana	22-7	NCAA Region 3rd Place
1993-94	Southern Indiana	28-4	NCAA Runner-Up
1994-95	Southern Indiana	29-4	NCAA Champions
1995-96	Southern Indiana	25-4	NCAA Sweet 16
1996-97	Southern Indiana	23-5	NCAA First Round
1997-98	Southern Indiana	27-6	NCAA Sweet 16
1998-99	Southern Indiana	26-6	NCAA Sweet 16
1999-00	Southern Indiana	25-6	NCAA Sweet 16
2000-01	Southern Indiana	26-4	NCAA First Round
	Total	231-46	
2001-02	Milwaukee	16-13	-
2002-03	Milwaukee	24-8	NCAA First Round
2003-04	Milwaukee	20-11	NIT First Round
2004-05	Milwaukee	26-6	NCAA Sweet 16
	Total	86-38	
2005-06	Tennessee	22-8	NCAA Second Round
2006-07	Tennessee	24-11	NCAA Sweet 16
2007-08	Tennessee	31-5	NCAA Sweet 16
2008-09	Tennessee	21-13	NCAA First Round
2009-10	Tennessee	28-9	NCAA Elite Eight
2010-11	Tennessee	19-15	-
	Total	145-61	
2014-15	Auburn	15-20	-
2015-16	Auburn	11-20	-
2016-17	Auburn	18-14	-
2017-18	Auburn	26-8	NCAA Second Round
2018-19	Auburn	30-10	NCAA Final Four
2019-20	Auburn	25-6	(Canceled)
2020-21	Auburn	11-11	
	Total	136-89	
	Career	598-234	

• His teams have been just as successful off the court as Auburn has had 29 graduates in six years – the most in the SEC. In 2018, Auburn received an Academic Progress Rate Public Recognition Award marking the first time the Tigers have been honored since the award began tracking data in 2004. The NCAA annually honors teams earning multiyear Academic Progress Rates in the top 10 percent of all squads in each sport

• Auburn recently secured its fourth perfect APR score of 1,000 in mid-May, something that has never been accomplished in program history

• In the past five years, Auburn men's basketball has averaged an APR of 995 (out of 1,000). In the previous four seasons before Pearl and his staff arrived, Auburn's APR average score was 940

• Pearl started AUTLIVE at Auburn in 2015-16 to benefit cancer patients in the fight to beat cancer. AUTLIVE raises the awareness of cancer prevention and detection while t-shirt sales and donations raise money to benefit cancer patients. He initiated the OUTLIVE program in 2009 at Tennessee in recognition of former Vol Chris Lofton, who beat testicular cancer through early diagnosis and treatment and went on to play the entire 2007-08 season while recovering from his battle with the disease

• On Dec. 19, 2019, Children's Harbor in Birmingham, Ala. dedicated their on-site basketball court in honor of the charitible work done by Coach Pearl and the Pearl family over the last six years.

• Bruce Pearl has raised over \$1.2 million in only six golf tournaments at Auburn. Pearl and his wife, Brandy, have remarkably raised \$770,000 in the last three years benefitting Children's Harbor in Birmingham through the Bruce Pearl Fore the Children Golf Classic. The mission of Children's Harbor is to help children with serious illness and their families

• The Bruce Pearl Family Foundation in conjunction with L5 Foundation, an organization dedicated to addressing the essential and basic needs of cancer patients, donated \$20,000 to five charities in a ceremony in Knoxville in August 2015

• The Pearl family announced on Feb. 27, 2007, a \$100,000 donation to endow a scholarship in the name of former Tennessee player Dane Bradshaw. The Dane Bradshaw Athletic Scholarship Endowment is awarded to the male or female student-athlete at UT who best epitomizes the characteristics of the 2006-07 senior captain

# **TOP PERFORMANCES UNDER PEARL AT AUBURN**

## MOST POINTS TEAM

- 119, vs. Northwestern State (Nov. 27, 2015)
- 119, vs. Winthrop (Nov. 24, 2017)
- 117, vs. Coastal Carolina (Dec. 15, 2016) 3
- 116, vs. CSUN (Nov. 15, 2019) 4
- 5 109, at South Carolina (Jan. 23, 2021)

# MOST POINTS INDIVIDUAL

- 34, Bryce Brown vs. Dayton (Dec. 8, 2018)
- 33, Samir Doughty vs. CSUN (Nov. 15, 2019) 2
- 32, Samir Doughty at Tennessee (Mar. 7, 2020) 3. 4.
- 31, Bryce Brown vs. Norfolk State (Nov. 10, 2017) 31, Mustapha Heron vs. Winthrop (Nov. 24, 2017) 31, Jared Harper at UAB (Dec. 15, 2018)

## MOST REBOUNDS TEAM

- 66, vs. Mississippi College (Nov. 14, 2018)
- 60, vs. Alabama (Feb. 12, 2020) 2
- 56, vs. Saint Joseph's (Nov. 26, 2020) 3.
- 4. 52, vs. Gardner-Webb (Dec. 6, 2017) 52, vs. CSUN (Nov. 15, 2019)

## MOST REBOUNDS INDIVIDUAL

- 19, Cinmeon Bowers at Middle Tennessee (Dec. 12, 2015)
- 18, Cinmeon Bowers vs. Alabama (Jan. 19, 2016) 2
- 18, Cinmeon Bowers vs. Ole Miss (Feb. 20, 2016)
- 17, Cinmeon Bowers vs. Milwaukee (Nov. 14, 2014) 4. 17, Cinmeon Bowers vs. Winthrop (Dec. 17, 2014) 17, Cinmeon Bowers vs. Mississippi State (Jan. 21, 2015) 17, Horace Spencer vs. Mississippi College (Nov. 14, 2018) 17, Austin Wiley vs. Alabama (Feb. 12, 2020)

## **MOST 3-POINTERS TEAM**

- 22, vs. South Alabama (Dec. 4, 2020) 1.
- 21, vs. Coastal Carolina (Dec. 15, 2016) 2
- 18, vs. South Alabama (Nov. 6, 2018) 3.
- 18, vs. LSU (Feb. 8, 2020)
- 17, vs. Northwestern State (Nov. 27, 2015) 5 17, vs. Vanderbilt (Feb. 3, 2018) 17, vs. Arkansas (Feb. 20, 2019) 17, vs. North Carolina (Mar. 29, 2019)
  - 17, vs. CSUN (Nov. 15, 2019)

# **MOST 3-POINTERS INDIVIDUAL**

- 9, Bryce Brown at Arkansas (Feb. 17, 2016) 8, Kareem Canty at Middle Tennessee (Dec. 12, 2015) 2 8, Bryce Brown vs. South Carolina (Mar. 3, 2018)
- 8, Samir Doughty at Tennessee (Mar. 7, 2020) 7, KT Harrell vs. Coastal Carolina (Dec. 5, 2014) 5. 7, Bryce Brown at Ole Miss (Jan. 9, 2019) 7, Bryce Brown vs. Kansas (Mar. 23, 2019) 7, Justin Powell vs. South Alabama (Dec. 4, 2020)

# MOST FT MADE TEAM

- **36, vs. Missouri (Jan. 26, 2021)** 33, vs. Kentucky (Feb. 1, 2020) 1.
- 2
- 3. 31, vs. Arkansas (Feb. 10, 2015)
- 31, at Arkansas (Feb. 27, 2018) 5.
- 30, at South Carolina (Feb. 17, 2018) 30, at Missouri (Feb. 15, 2020)

# MOST FT MADE INDIVIDUAL

- 18, Sharife Cooper vs. Missouri (Jan. 26, 2021) 1.
- 2 15, KT Harrell vs. Georgia (Mar. 3, 2015)
- 15, Jared Harper at UAB (Dec. 15, 2018)
- 4. 14, Jared Harper vs. Ole Miss (Jan. 7, 2017) 14, Samir Doughty vs. Kentucky (Feb. 1, 2020)

# MOST FT ATTEMPTED TEAM

- 46, at Missouri (Feb. 15, 2020)
- 2. 44, vs. Kentucky (Feb. 1, 2020)
- 44, vs. Missouri (Jan. 26, 2021) 43, vs. Saint Joseph's (Nov. 26, 2020) 4.
- 42, vs. Eastern Kentucky (Nov. 17, 2016) 5. 42, vs. Alabama (Jan. 21, 2017)

## MOST FT ATTEMPTED INDIVIDUAL

- 21, Sharife Cooper vs. Missouri (Jan. 26, 2021) 1.
- 2. 18, Cinmeon Bowers vs. Missouri (Jan. 10, 2015) 18, KT Harrell vs. LSU (Mar. 13, 2015)
- 18, Austin Wiley vs. Alabama (Jan. 21, 2017) 5. 17, Jared Harper vs. Ole Miss (Jan. 7, 2017)

# MOST ASSISTS TEAM

- 27, vs. CSUN (Nov. 15, 2019)
- 25, vs. Saint Peter's (Nov. 28, 2018) 2. 3. 24, vs. South Alabama (Nov. 6, 2018)
- 24, vs. South Alabama (Dec. 4, 2020)
- 5. 23, vs. Northwestern State (Nov. 27, 2015) 23, vs. USC Upstate (Nov. 29, 2016) 23, at TCU (Jan. 28, 2017) 23, vs. North Florida (Dec. 29, 2018) 23, vs. Ole Miss (Feb. 6, 2021)

## MOST ASSISTS INDIVIDUAL

- 16, J'Von McCormick vs. CSUN (Nov. 15, 2019)
- 14, Jared Harper vs. Vanderbilt (Feb. 3, 2018) 2.
- 14, Sharife Cooper vs. Ole Miss (Feb. 6, 2021)
- 3. 13, Jared Harper vs. South Alabama (Nov. 6, 2018)
- 13, Jared Harper vs. North Carolina (Mar. 29, 2019) 4.
- 5. 12, Sharife Cooper at Georgia (Jan. 13, 2021)
- 12, Sharife Cooper at South Carolina (Jan. 23, 2021)
- 7. 10, Kareem Canty vs. Northwestern State (Nov. 27, 2015) 10, Jared Harper vs. Gardner-Webb (Dec. 6, 2017) 10, Jared Harper vs. Murray State (Dec. 22, 2018) 10, Jared Harper vs. North Florida (Dec. 29, 2018) 10, J'Von McCormick vs. Texas A&M (Mar. 4, 2020)

# **MOST STEALS TEAM**

- 20, vs. North Florida (Dec. 29, 2018)
- 18, vs. Tennessee (Feb. 22, 2020) 2.
- 16, vs. Saint Peter's (Nov. 28, 2018) 3.
- 14, vs. Georgia (Jan. 20, 2018) 4.
  - 14, vs. Alabama (Feb. 21, 2018)
    - 14, vs. Mississippi College (Nov. 14, 2018)
  - 14, vs. Florida (Mar. 16, 2019) 14, vs. Tennessee (Mar. 17, 2019)
    - 14, vs. New Mexico (Nov. 25, 2019)

# MOST STEALS INDIVIDUAL

- 5, K.C. Ross-Miller vs. Oregon State (Nov. 26, 2014) 5, K.C. Ross-Miller vs. Middle Tennessee (Dec. 29, 2014) 5, Antoine Mason at LSU (Feb. 5, 2015)
- - 5, Malik Dunbar vs. UNC Asheville (Dec. 4, 2018)
  - 5, Chuma Okeke vs. Murray State (Dec. 22, 2018)
  - 5, Chuma Okeke vs. North Florida (Dec. 29, 2018)
  - 5, J'Von McCormick vs. Tennessee (Feb. 22, 2020)

## MOST BLOCKS TEAM

- 14, at Georgia (Jan. 13, 2021) 1. 14, vs. Missouri (Jan. 26, 2021)
- 3. 12, at Missouri (Jan. 10, 2017)
- 12, vs. UNC Asheville (Dec. 4, 2018)
- 5. 11, vs. Boston College (Dec. 12, 2016)
- 11, vs. CSUN (Nov. 15, 2019)

## MOST BLOCKS INDIVIDUAL

- 7, Horace Spencer at Arkansas (Feb. 17, 2016) 2.
  - 6, Horace Spencer vs. Oklahoma State (Jan. 30, 2016)
  - 6, Horace Spencer vs. Boston College (Dec. 12, 2016)
  - 6, Anfernee McLemore vs. Gardner-Webb (Dec. 6, 2017) 6, Anfernee McLemore at Missouri (Jan. 24, 2018)
  - 6, Anfernee McLemore vs. Lehigh (Dec. 21, 2019)

#### **#WAREAGLE**

#### AUBURN MEN'S BASKETBALL

#### AUBURN VS. LSU SERIES

» Auburn and LSU are set to square off for the 157th time in series history on Tuesday. LSU holds an 86-70 advantage all-time, but Auburn has won 12 of the last 18 dating back to 2009, which including four of the last five overall.

» Auburn is 25-47 vs. LSU in Baton Rouge, however, the two teams have split the last 10 duels at the Maravich Center. Auburn is 2-1 at LSU under head coach Bruce Pearl, earning wins in 2015 (81-77) and 2017 (98-75). Auburn dropped an 83-78 decision in its last trip to Baton Rouge in 2019.

» Pearl is 11-6 against LSU in his career and is 2-1 vs. LSU head coach Will Wade with all three matchups taking place at their current schools.

» Last season, Auburn won a thriller against LSU inside Auburn Arena, 91-90 in overtime when J'Von McCormick beat the buzzer on a runner inside the paint.

#### SCORCHING THE NETS

» Auburn has consistently been one of the highest-scoring teams in the SEC under head coach Bruce Pearl. At 78.8 points per game, the Tigers are fourth in the league in scoring.

» Auburn is on pace to average 78 points per game for the fifth consecutive season. That has has only been accomplished one time ever from the 1973-74 season through the 1977-78 campaign. The Tigers averaged 78 points per game last season, 79.7 in 2018-19, 81.9 in 2017-18 and 80.4 in 2016-17.

» Auburn has amassed five 90-point games so far this season, which is tied for the 15th-most in college basketball and tied with Arkansas and LSU for the most in the SEC. It is also tied for the 13th-most 90-point games in a season in the Auburn record books.

» Auburn's record of 90-point games in one season is eight held by five teams: 2018-19, 2017-18, 1998-99, 1991-92 and 1970-71.

#### PLAYER TO WATCH: JT THOR

JT Thor made history with his performance at Kentucky last Saturday. He became the only freshman in the the last decade to have at least 24 points and nine rebounds in a road game at Rupp Arena. Thor is one of just four players overall to hold that stat line since at least 2010, joining ETSU's Isiah Brown, UT Arlington's Brandon Edwards and LSU's Trendon Watford.



#### 80-PIECE

» The Tigers have eclipsed the 80-point plateau 98 times under head coach Bruce Pearl, which is the 17th-most in college basketball since the 2014-15 season.

» Over the last three-plus seasons, Auburn has scored over 80 points in a game 64 times in 127 games (50.4 percent) since the start of the 2017-18 campaign. That mark is the seventh-best in the country in that span and is second among major college basketball behind only Duke. The Tigers lead the SEC in the span, ahead of LSU (57), Alabama (48), Arkansas (47) and Tennessee (44).

Gam	Games w/ 80 Pts Since 2017-18					
Rank	Team	Games wit	h 80+			
1.	Gonzaga		91			
2.	Buffalo		72			
	Duke		72			
4.	Belmont		67			
5.	South Dako	ota State	66			
6.	Marshall		65			
7.	Auburn		63			
8.	North Caro	lina	59			
9.	Creighton		57			
	LSU		57			
	lowa		57			
34.	Alabama		48			
41.	Arkansas		47			
66.	Tennessee		43			

» Auburn has scored more than 80 points in five of the last six SEC games. The Tigers are averaging 87 points in their last six league games.

#### **FIREWORKS IN COLUMBIA**

» Speaking of offense, Auburn produced one of the best offensive performances not only in recent memory but also in program history.

» The Tigers had 109 points on 52 percent from the floor, including 52 percent from 3, and 94 percent from the charity stripe.

## **TALE OF THE TAPE**

	ð	LSU
Scoring Offense	78.8	82.0
Scoring Defense	76.0	74.1
Scoring Margin	+2.8	+7.9
FG Pct	447	.471
FG Pct. Defense	435	.422
3-pt. FG Pct	.337	.344
3-pt. FG Pct. Defense	320	.304
FT Pct	706	.764
Rebounds Per Game	39.3	36.8
Opp. Rebounds Per Game	35.7	36.7
Rebound Margin	+3.6	+0.1
Assists Per Game	15.7	12.7
Turnovers Per Game	16.5	12.3
Opp. Turnovers Per Game	14.3	14.5
Turnover Margin	2.2	+2.2
Assist/Turnover Ratio	1.0	1.0
Steals Per Game	6.4	8.8
Blocks Per Game	6.1	2.7

# LAST 10/SERIES HISTORY

Date	H/A/N	Result
Feb. 8, 2014	A	L, 87-80
Feb. 5, 2015	A	W, 81-77
Feb. 24, 2015	Н	L, 84-61
Mar. 13, 2015	N	_W, 73-70 (OT)
Feb. 2, 2016	Н	L, 80-68
Jan. 18, 2017	Н	W, 78-74
Feb. 21, 2017	A	W, 98-75
Jan. 27, 2018	Н	W, 95-70
Feb. 9, 2019	A	L, 83-78
Feb. 8, 2020	Н	_W, 91-90 (OT)

All Games: LSU leads 86-70 All Games at Auburn: Auburn leads 38-35 All Games at Auburn Arena: Auburn leads 5-3 All Games at BEMC: LSU leads 23-19 All Games at LSU: LSU leads 47-25 All Games at Maravich Center: LSU leads 30-15 Bruce Pearl vs. LSU: 11-6 Will Wade vs. Auburn: 1-2 All Games at Neutral Sites: Auburn leads 6-4 SEC Tournament Games: Auburn leads 5-4U Longest Auburn Streak: 10 ('54-'55/'62-'63) Longest LSU Streak: 11 ('76-'77/'81-'82)

» Auburn's 109 points are the most the Tigers have ever scored in an SEC road game and the sixth-most they have scored against an SEC opponent at any location. It is the Tigers' first 100-point game in an SEC game since a 102-61 victory over Alabama on Feb. 13, 1999, and their first in an SEC road game since a 100-89 win at No. 8 Arkansas on Jan. 23, 1993.

M	Most Points in a SEC Game All-Time					
Points	Opponent	Date	Result			
121	Alabama	Feb. 14, 1970	W, 121-78			
115	LSU	Feb. 14, 1959	W, 115-67			
111	LSU	Feb. 12, 1994	W, 111-83			
110	Ole Miss	Feb. 29, 1992	W, 110-84			
110	LSU	Feb. 24, 1975	W, 110-94			
109	S. Carolina	Jan. 23, 2021	W, 109-86			
107	Tennessee	Mar. 6, 1978	W, 107-94			

#### AUBURN MEN'S BASKETBALL

» The 109 points are the fifth-most points the Tigers have scored in a game under head coach Bruce Pearl. It also marked the eighth time Auburn has reached triple digits under Pearl, which is 13 percent of the Tigers' total 100-point games (61).

» Since the start of the 2010-11 season, it was only the second time the Tigers have shot 50 percent from the field, 50 percent from 3-point range and 90 percent from the free-throw line and first time since Jan. 26, 2019 at Mississippi State (53% FG, 52% 3-pt, 91% FT).

## LET IT FLY

» Auburn set a program record with 22 3-pointers vs. South Alabama in the first home game of the season on Dec. 4. The Tigers are third in the SEC and are 31st in the nation at 9.3 makes from downtown per game.

» As Coach Pearl has said, "As long as the 3 is worth more than the 2, we'll continue to take them." Below are all the games Auburn has hit at least 15 3-pointers as a team.

#### All-Time Games with 15+ 3-Pointers

3s	Opponent	Date
22	South Alabama	Dec. 4, 2020
21	Coastal Carolina	Dec. 15, 2016
18	LSU	Feb. 8, 2020
18	South Alabama	Nov. 6, 2018
18	Temple	Nov. 19, 2004
17	CSUN	Nov. 15, 2019
17	North Carolina	March 29, 2019
17	Arkansas	Feb. 20, 2019
17	Vanderbilt	Feb. 3, 2018
17	Northwestern State	Nov. 27, 2015
16	LSU	Feb. 9, 2019
16	Missouri	Jan. 30, 2019
15	Arkansas	Dec. 30, 2020
15	Tennessee	March 17, 2019
15	Saint Peter's	Nov. 28, 2018
15	Alabama	Feb. 4, 2017
15	Arkansas	Feb. 17, 2016
15	Nicholls State	Nov. 24, 2004
15	Arkansas	Jan. 6, 1996
15	West Florida	Dec. 12, 1994

» Auburn has the most games of 15 or more 3s since Coach Pearl took over prior to the 2014-15 season. The Tigers have 16 games of 15 or more 3s since 2014-15, while the rest of the league has 45 combined (as of games through Feb. 18).

Games with 15+ 3-Pointers Since 2014-15

Team	Games
Auburn	16
Florida	10
Alabama	10
Mississippi State	3
Missouri	3
South Carolina	3
Arkansas	2
LSU	2
Ole Miss	1
Tennessee	1
Texas A&M	1
Vanderbilt	1
Georgia/Kentucky	<i>и</i> О

» Auburn's 16 games of 15 or more 3-pointers since 2014-15 is tied for 11th in the country with Furman. The Tigers trail only Citadel (36), Villanova (28), Belmont (26), Central Michigan (26), North Florida (25), Savannah State (22), VMI (20), Winthrop (19), Akron (18) and IPFW (18). » Auburn has two players in the top 15 in the SEC in total 3-pointers made so far this season. Jamal Johnson is third at 43, while Allen Flanigan is 11th at 36 makes from 3.

» Auburn has finished either first or second in the SEC in 3-pointers made in five of six seasons under Pearl, including setting a conference record with 454 in 2018-19 en route to a run to the Final Four. Last season, Auburn finished third in the league with 8.1 makes from behind the arc.

#### THERE'S A NEW SHARIFE IN TOWN

» There's no doubt that Sharife Cooper has made an immediate impact for Auburn since taking the court. In his first seven career games, Cooper has scored or assisted on 440 of Auburn's 916 points (48 percent.).

» Auburn has averaged 83.3 points on 44.9 percent shooting in Cooper's 11 games in the lineup. The Tigers have recorded 16.1 assists per game and are 198-of-253 (78.3 percent) from the free-throw line in those contests. In the previous 11 games, Auburn averaged 74.4 points and 15.3 assists per game while shooting 139-of-224 (62.1 percent) from the charity stripe.

» Cooper is one of three freshman in the nation with four games of 25 or more points. The Powder Springs, Ga. native has is second behind only LSU's Cameron Thomas, who has 11. Oklahoma State's Cade Cunningham also has four to his name. It took Cooper just six games to reach the feat, while it took Thomas seven and Cunningham 16.

» Cooper's impressive display of passing and his vision has contributed to 95 assists in just 11 games, which has already vaulted him to second in the SEC and 39th in the country. While he ranks third in total assists among freshmen nationally, trailing only Wendell Green of Eastern Kentucky (111) and Posh Alexander of St. John's (98), his 8.6 assists per game is the best among all players in the entire country during the 2020-21 campaign.

# KENPOM.COM

Adjus	ted Efficiency M	1argin
value -	SEC	NCAA
+14.8	8th	58th
	ed Offensive Eff	
Value	SEC	NCAA
12.6	4th	29th
	ed Defensive Eff llowed per 100 pos	
Value	SEC	NCAA
77.8	11th	89th

Player	Team	APG
Sharife Cooper (Fr.)	Auburn	8.6
Cam Mack (Jr.)	Prairie View A&M	8.5
Jalen Moore (Jr.)	Oakland	8.1
Colbey Ross (Sr.)	Pepperdine	7.7
Kendric Davis (Jr.)	SMU	7.6
Kameron Langley (Sr.)	North Carolina A&	Г 7.4
Jason Preston (Jr.)	Ohio	7.4
Chandler Vaudrin (Sr.)	Winthrop	7.1

» Sharife Cooper scored 202 points and dished out 87 assists in his first 10 career games. The only other freshman over the last decade to average 20 points and eight assists over any 10-game stretch is Trae Young (Oklahoma), according to ESPN Stats & Info.

» Cooper made his highly-anticipated debut in an Auburn uniform vs. Alabama, and it will go down as one of the best debuts by a freshman in program history. The consensus 5-star signee had 26 points, nine assists, four rebounds and three steals in 33 minutes for the Tigers.

» Cooper's 26 points tied Eddie Johnson for the most points scored by a freshman in his first game in program history. Johnson had 26 points vs. Clemson on Nov. 30, 2973. Cooper is one of three freshmen in the Auburn record books to score at least 20 points in their debut, joining Johnson and Jay Heard, who had 20 points vs. Southeastern Louisiana on Nov. 13, 1998.

## CLASS OF THE SEC: MOST GRADUATES SINCE 2014

When it comes to graduating players, nobody in the SEC has done it better than head coach Bruce Pearl and Auburn. Since 2014, the Tigers have had 31 student-athletes walk across the graduation stage and earn their degrees, which is the highest number in the SEC. Pictured below is recent graduate Anfernee McLemore, who earned two degrees in his four seasons with the Tigers.



#### AUBURN MEN'S BASKETBALL

» Listed below are some of the best freshman debuts in program history.

Player	Year	Орр.	Stats
Eddie Johnson	1973	Clemson	26p/8r
Wesley Person	1990	Texas So.	14p/7r
Scott Pohlman	1997	Temple	14p/3r
Jay Heard	1998	SE Louisiana	20p/5r
David Hamilton	1998	SE Louisiana	11p/10r
Marquis Daniels	1999	PR-Mayaguez	16p/6r
Toney Douglas	2004	Temple	15p/9r
Justin Powell	2020	Saint Joe's	17p/7r
Sharife Cooper	2020	Alabama	26p/9a

» In addition, Cooper matched Justin Powell and Eddie Johnson for the most points scored by a freshman in their first home game. Cooper's nine dimes tied Powell for the record in a home debut by a freshman in program history.

» For his efforts, Cooper was named the SEC Freshman of the Week after competing in his first competitive basketball game in 315 days.

» Cooper followed up his first career game with a sensational performance at Georgia. The Powder Springs, Ga. native had 28 points and dished out 12 assists to go along with five boards and two steals.

» Cooper had 16 points and 12 assists in a 109-86 rout at South Carolina. He had a double-double in the first half with 10 points and 11 assists.

» More recently, Cooper had 15 points and 14 assists vs. Ole Miss. It is the third point-assist double-double in his first nine career games. He has three of the four point-assist double-doubles accomplished by a freshman at Auburn since the assist became an official statistic prior to the 1983-84 season. Assistant coach Wes Flanigan has the only other one at Tennessee on Jan. 22, 1994.

» Cooper is one of only three players in the country to boast multiple games of 12 assists (three), joining Oakland's Jalen Moore (five) and SMU's Kendric Davis (two).

#### GAMEDAY EXPERIENCE: AUBURN ARENA

Built at a cost of \$86 million, Auburn Arena seats 9,121 fans for basketball games. Auburn Arena replaced the old Beard-Eaves Memorial Coliseum as the home of Tiger basketball for the 2010-11 season. The furthest seat in Auburn Arena is just 43 feet away from the court. Two-thirds of the seats are less than 27 feet in elevation from courtside offering a home environment that is unrivaled.



# **NEW BLOODS VS. BLUE BLOODS**

							Conf.	Tourn.	
	<b>'17-18</b>	<b>'18-19</b>	<b>'19-20</b>	<b>'20-21</b>	Overall	Trophies	Titles	Titles	vs. AU
Auburn	26-8	30-10	25-6	11-11	92-35	4	1	1	-
Kentucky	26-11	30-7	25-6	7-13	88-37	4	1	1	4-4
Kansas	31-8	26-10	28-3	16-7	101-28	6	2	1	0-1
North Carolina	26-11	29-7	14-18	13-7	80-43	1	1	0	0-1
Duke	29-8	32-6	25-6	9-8	95-28	3	0	1	1-0
Michigan State	30-5	32-7	22-9	10-9	94-30	7	3	1	0-0
Ū.						Trophies,	titles and	vs. AU sind	ce 2017-18

» Cooper is the first Auburn player with a points-assists double-double since Jared Harper had 12 points and 10 assists against Murray State on Dec. 22, 2018. He is the first Tiger with a 20-point, 10-assist game since Harper had 20 points and 13 assists against South Alabama on Nov. 6, 2018, in the 2018-19 season opener.

» Cooper is one of two Tigers to have three point-assist double-doubles in a season since the assist became an official NCAA statistic prior to the 1983-84 season. Moochie Norris had three such games during the 1994-95 season.

» Cooper's three point-assist double-doubles are tied for the fifth most among all players in the country and trailing only Oakland's Jalen Moore (eight), Georgia's Sahvir Wheeler (five), SMU's Kendric Davis (four) and Little Rock's Markquis Nowell (four).

» Against Missouri, Cooper had 28 points, eight rebounds and seven assists. He is one of only four in the country to have such a stat line this season, joining Hayden Brown (Citadel), DeVante Carter (Hampton) and Anthony Tarke (Coppin State).

» In that same game, Cooper set an Auburn record after going 18-of-21 from the charity stripe. Cooper's mark bested the 17 that was set by John Mengelt vs. Kentucky (March 2, 1970), Wally Tinker vs. Vanderbilt (Jan. 15, 1968) and Ray Groover vs. Florida State (Dec. 10, 1960). Cooper's 21 free throw attempts tied the single-game record with Ray Groover vs. Florida State (Dec. 10, 1960) and Bryant Smith vs. Georgia (Jan. 3, 1998).

## FLANIGAN ONE OF SEC'S MOST IMPROVED

» With the departure of the five seniors and Isaac Okoro, who went No. 5 in the 2020 NBA Draft, there was plenty of opportunity for those that returned. Enter: Allen Flanigan. The Little Rock, Ark. native is one of Auburn's top scorers at 14.3 points per game after averaging just 3.2 points per contest a season ago. That mark stands at 13th in the SEC. Below is chart of the most improved players in the SEC, which also includes Jaylin Williams.

Player Allen Flanigan (AU)	20-21 14.3	19-20 3.2	Diff. +11.1
Iverson Molinar (MS)	16.9	5.9	+11.0
Tre Mann (UF)	14.1	5.3	+8.8
Emanuel Miller (AM)	14.8	6.4	+8.4
Jaylin Williams (AU)	10.7	2.4	+8.3
Scottie Pippen Jr. (VU)	20.3	12.0	+8.3
D.J. Stewart Jr. (MS)	16.7	8.5	+8.2

» Flanigan has reached double figures in 19 of 22 games this season, including 17 of the last 19 contests. Flanigan has eclipsed the 20-point plateau four times: vs. No. 1 Gonzaga (20), vs. Kentucky (21), at South Carolina (24) and at Kentucky (23).

» Flanigan's 19 double-digit scoring outputs is tied for 22nd among all players in the country and tied for the SEC lead with Arkansas' Moses Moody. Next on the list are Alabama's Jaden Shackelford, Mississippi State's D.J. Stewart Jr., LSU's Cameron Thomas and Georgia's Sahvir Wheeler with 18 each.

#### 10-5-5

» Auburn's do-it-all backcourt tandem of Sharife Cooper and Allen Flanigan have produced a combined eight games of at least 10 points, five rebounds and five assists this season. Cooper has achieved the criteria five times in 11 games, while Flanigan has done so three times.

» Cooper's five games of 10-5-5 leads the SEC and is tied for 23rd in the country, while Flanigan's three such games is tied for second in the league with Herb Jones (Alabama), Dru Smith (Missouri), Jaden Springer (Tennessee), Jalen Tate (Arkansas) and Trendon Watford (LSU).

» Auburn is the only team in the country to have multiple underclassmen with at least three games of 10-5-5 this season.

#### JAY-WILL SHOWCASING HIS TALENT

» In his second season in the program, Jaylin Williams is showcasing why he is one of the top talents in the Southeastern Conference.

» Williams is one of only four players in the country with at least 50 assists, 30 blocks and 15 steals this season.

# **SEC STANDINGS (AS OF FEB. 18)**

SEC	Pct.	н	Α	Overall	Pct.	н	Α	N	Strk
12-1	.923	7-0	5-1	17-5	.773	10-1	5-2	2-2	W2
9-4	.692	5-1	4-3	17-5	.773	13-1	4-4	0-0	W4
8-4	.667	5-1	3-3	13-6	.684	9-2	3-4	1-0	W2
8-5	.615	5-2	3-3	15-5	.750	12-2	3-3	0-0	W1
6-5	.545	4-2	2-3	10-6	.625	5-2	3-4	2-0	L2
7-6	.539	4-2	3-4	12-8	.600	8-3	4-5	0-0	W4
6-6	.500	3-2	3-4	13-6	.684	8-2	4-4	1-0	L3
6-7	.462	4-3	3-4	7-13	.350	4-5	3-5	0-3	W2
6-8	.429	4-3	2-5	13-8	.619	11-3	2-5	0-0	W1
5-8	.385	2-4	3-4	11-11	.500	6-4	3-6	2-1	L1
5-8	.385	2-5	3-3	11-11	.500	8-5	3-3	0-3	L2
3-8	.273	2-4	1-4	5-10	.333	3-4	1-5	1-1	L4
2-6	.250	1-3	1-3	8-7	.533	6-3	2-3	0-1	W1
2-9	.182	1-5	1-4	6-11	.353	5-6	1-5	0-0	L1
	12-1 9-4 8-4 8-5 6-5 7-6 6-6 6-7 6-8 5-8 5-8 5-8 3-8 2-6	12-1       .923         9-4       .692         8-4       .667         8-5       .615         6-5       .545         7-6       .539         6-6       .500         6-7       .462         6-8       .429         5-8       .385         3-8       .273         2-6       .250	$\begin{array}{ccccccc} 12-1 & .923 & 7-0 \\ 9-4 & .692 & 5-1 \\ 8-4 & .667 & 5-1 \\ 8-5 & .615 & 5-2 \\ 6-5 & .545 & 4-2 \\ 7-6 & .539 & 4-2 \\ 6-6 & .500 & 3-2 \\ 6-7 & .462 & 4-3 \\ 6-8 & .429 & 4-3 \\ 5-8 & .385 & 2-4 \\ 5-8 & .385 & 2-4 \\ 5-8 & .385 & 2-4 \\ 2-6 & .250 & 1-3 \end{array}$	$\begin{array}{cccccccccccccccccccccccccccccccccccc$	$\begin{array}{cccccccccccccccccccccccccccccccccccc$	12-1.9237-05-117-5.7739-4.6925-14-317-5.7738-4.6675-13-313-6.6848-5.6155-23-315-5.7506-5.5454-22-310-6.6257-6.5394-23-412-8.6006-6.5003-23-413-6.6846-7.4624-33-47-13.3506-8.4294-32-513-8.6195-8.3852-43-411-11.5003-8.2732-41-45-10.3332-6.2501-31-38-7.533	$ \begin{array}{cccccccccccccccccccccccccccccccccccc$	$ \begin{array}{c ccccccccccccccccccccccccccccccccccc$	$ \begin{array}{cccccccccccccccccccccccccccccccccccc$

» In addition, Williams is one of five underclassmen forwards in the country to average 10.5 points, five rebounds and 2.3 assists per game this season.

» Williams made a statement in his first collegiate start against Saint Joseph's on Nov. 26 when he had 18 points and 11 rebounds, good for his first career double-double.

» Over his last seven games, the Nahunta, Ga. native is averaging 12.3 points per game on 53 percent from the floor (35-of-66), including 41 percent from 3 (12-of-29). Williams is also chipping in a team-best 6.7 rebounds per tilt during that stretch. Defensively, Williams has 11 blocks and two steals in that span.

#### **CAMBRIDGE STAYING HOT**

» Since Sharife Cooper was cleared to play, no Auburn player has benefitted more than Devan Cambridge.

» In the 11 games with Cooper, Cambridge has reached double figures eight times en route to averaging 9.9 points per game. He's shooting 46.5 percent from the floor (40-of-86) and he's playing 25.3 minutes per game.

» Cambridge reached double figures three times in the 11 games prior to Cooper's arrival and averaged 7.4 points per contest while shooting 31.8 percent from the field (28-of-88) in 22.7 minutes per game.

#### CARDWELL BRINGING THE ENERGY

» Dylan Cardwell has brought big energy off the bench for the Tigers as of late - emphasis on "big." Standing in as Auburn's biggest player at 6-foot-11, 250 pounds, the freshman is boasting 4.5 points and 3.1 rebounds per game, while shooting 67.7 percent from the floor in extended action over the past 11 games.

» In the overtime game vs. Ole Miss, Cardwell played a season-high 29 minutes and scored 10 points to go along with six rebounds.

» When Cardwell checked into the season opener vs. Saint Joseph's on Nov. 26, it was his first competitive action in over 500 days as he had to sit out his senior year of high school due to transfer rules in the state of Georgia. The Augusta, Ga. native transferred back to McEachern HS from Oak Hill Academy following his junior season.

#### THOR HAS WHALE OF A GAME AT UK

» JT Thor had a career game at Kentucky last Saturday with 24 points on 8-of-11 from the floor, including 5-of-6 from downtown, and added nine rebounds, two blocks, one assist and one steal.

» Thor became the only freshman in the last decade to post a stat line of 24 points and nine rebounds in Rupp Arena. He is one of just four players overall to do that since at least 2010, joining ETSU's Isiah Brown, UT Arlington's Brandon Edwards and LSU's Trendon Watford.

» A 5-star in the class of 2021, Thor should still be in high school as a senior at Norcross High School in Norcross, Ga., but decided to reclassify and join Auburn this past summer.

#### JOHNSON LEADING BY EXAMPLE

» As one of just two upperclassmen on the roster, junior Jamal Johnson has stepped up and provided a scoring punch for the Tigers this year.

» Johnson produced back-to-back 20-point outings with a career-best 21 vs. Arkansas and 20 at Texas A&M, both coming off the bench.

» Johnson is the first Auburn player to have consecutive 20-point games off the bench since Rasheem Barrett, who scored 28 vs. Jacksonville State on Dec. 31, 2005 and 21 vs. Southern Miss on Jan. 4, 2006.

» Against Ole Miss, Johnson earned his first start as an Auburn Tiger and his first since playing Cincinnati in the American Athletic Conference Tournament semifinals on March 10, 2018 as a member of the Memphis Tigers.

» At Vanderbilt, Johnson saw the rim as wide as the ocean. The junior had 19 points on 5-of-10 from the floor, including 5-of-8 from downtown. At one point, Johnson scored 12 consecutive points for Auburn.

» Prior to the first Kentucky matchup, Johnson had scored in double figures in six consecutive games to extend a career-best streak. His previous best streak was two games, which he accomplished twice in his freshman season at Memphis.

# **OKORO MAKES HISTORY**

Dreams became reality for former Auburn star Isaac Okoro Wednesday night when he was chosen with the No. 5 overall selection in the 2020 NBA Draft by the Cleveland Cavaliers.

Okoro's selection is tied for the third-highest selection in program history behind only Chris Morris (No. 4, 1988) and Chuck Person (No. 4, 1986). Charles Barkley was also chosen No. 5 in the 1984 NBA Draft.

The Powder Springs, Ga. native became the first one-and-done player in program history.

Okoro was just the sixth player in Southeastern Conference history to be named All-SEC, All-Defensive and All-Freshman in the same season.

Following Okoro's No. 5 selection and Chuma Okeke's No. 16 pick in the 2019 NBA Draft, Auburn has produced back-to-back first round draft picks for the first time in program history.

Okoro averaged 12.9 points, 4.4 rebounds, two assists, 0.9 steals and 0.9 blocks in 31.5 minutes per game while starting 28 games as a first-year player in senior-laden lineup. The Tigers posted a 25-6 record during the 2019-20 campaign.

Okoro scored in double figures 20 times and was named the SEC Freshman of the Week twice, becoming just the fourth freshman in program history to earn the conference distinction two times in a season.

Okoro is the second Tiger to be drafted by the Cavaliers, joining Mike Mitchell, who was taken with the 15th selection of the 1978 NBA Draft. Along with Mitchell (1978-82), former lettermen Eddie Johnson (1985-86) and Wesley Person (1997-2002) all played for the Cavs.

# **Auburn NBA Draft Facts**

» Auburn and Florida State are the only two programs in the country to have consecutive first round picks that have improved their ranking by at least 30

Isaac Okoro 40 to 5 = 35 Chuma Okeke 50 to 16 = 34

Mfiondu Kabengele 243 to 27 = 216 Devin Vassell 200 to 11 = 189

» Auburn is one of seven programs to have back-to-back first round picks in the last two drafts (Auburn, Florida State, Kentucky, North Carolina, USC, Vanderbilt, Washington)

» Auburn is one of four SEC programs to have top-16 picks in back-to-back drafts (Auburn (2019-20), Florida (2007-08), Kentucky (1996-97 & 2010-19) and Vanderbilt (2019-20))

## AUBURN MEN'S BASKETBALL

» Following an internship in the fall with 107.5 The Ticket, an ESPN affiliated radio station in Montgomery, Johnson earned bachelor's degree from the School of Communication and proudly wears an SEC Graduate patch. Johnson is now working towards a master's degree from the School of Communication.

## YOUNG SQUAD GAINING EXPERIENCE

» In terms of experience, the Auburn Tigers are the youngest team in head coach Bruce Pearl's career. The team averages 0.75 years of experience, which ranks as the youngest team in the country to play a game this season.

» Auburn has 40 starts combined by freshmen this season, which is sixth in the country behind only Kentucky (57), Kansas State (51), Washington State (47), Duke (42) and North Carolina (41) through games played through Feb. 14.

#### **BLOCK PARTY**

» The Tigers lead the nation with 135 blocks and are third with 6.1 blocks per game.

» The Tigers have posted the two highest block totals by any team in the country this season with 14 at Georgia and vs. Missouri. Those marks are the most by an Auburn team in a SEC game in program history. The next highest total of blocks by a team this season is 12 accomplished by eight different teams.

» At Georgia, Jaylin Williams and Devan Cambridge each racked up five swats, a career high for both players. It is the first time two Tigers blocked at least five shots in a game since Rob Chubb and Willy Kouassi each blocked five shots against Nicholls State on Nov. 25, 2011.

» Against Missouri, Babatunde Akingbola blocked a career-best five shots in only eight minutes. He is the only player in the country to have at least five blocks in eight or fewer minutes this season and is one of just five players to accomplish the feat in the last decade, joining Johndre Jefferson (South Carolina, 2011), Ajdin Penava (Marshall, 2018), Len Springs (Northern Arizona, 2014) and Nicholas West (Alabama A&M, 2014).

## KNOCKING DOWN THE FREEBIES

» Auburn has improved tremendously over the last few games in its free throw shooting. In the last 13 games, the Tigers are shooting 78.2 percent (212-of-271) from the free throw line.

» Auburn's 78.2 free throw percentage leads the SEC since the turn of the new year. Texas A&M (86-of-113) is tied with Alabama (181-of-238) for second in the league at 76.1 percent.

» In the first nine games of 2020-21, Auburn shot just 60.7 percent (125-of-206) from the charity stripe.

#### THE REPLACEMENTS

» Auburn is having to replace over 84 percent of its scoring from last season. That mark stands as the fifth-highest in the country.

Team	Pct. of Pts Lost
Kentucky	94.0%
Rider	87.6%
Radford	85.7%
South Alabama	84.9%
Auburn	84.1%
Arkansas	83.5%
Tulane	82.3%
Utah Valley	79.8%
Central Michiga	n 79.4%
Georgia Souther	m 79.1%

» Auburn and Kentucky are the only two SEC programs to not return a player that averaged five or more points per game from a season ago.

» The Tigers have to replace the winningest class in program history as the 2020 seniors amassed 99 wins, besting the previous mark of 88 set by the 2001 seniors.

» The 2020 class also hold the most wins in a 3-year span with 81, most in a 2-year span with 56 and most in a single year with 30 in 2019.

#### WHOLE LOTTA HEIGHT

» Auburn boasts the ninth-tallest team in the country, averaging 78.7 inches per player - nearly 6-foot-7.

#### NBA DEBUTS: CHUMA OKEKE AND ISAAC OKORO

Former Auburn standouts Chuma Okeke and Isaac Okoro made their professional debuts as the 2020-21 NBA season officially tipped off on Nov. 23. Okeke and Okoro become the 24th and 25th players in program history to play in the NBA. The duo became the first pair of former Tigers to play in the same season since Marquis Daniels (Indiana) and Pat Burke (Phoenix) in 2006-07.



## **DOUBLE-DOUBLES**

#### Sharife Cooper (3)

28 pts, 12 ast at Georgia (Jan. 13) 16 pts, 12 ast at South Carolina (Jan. 23) 15 pts, 14 ast vs. Ole Miss (Feb. 6)

#### Devan Cambridge (1)

13 pts, 10 reb vs. Saint Joseph's (Nov. 25)

#### Allen Flanigan (1)

19 pts, 10 reb vs. Arkansas (Dec. 30)

#### Jaylin Williams (1)

18 pts, 11 reb vs. Saint Joseph's (Nov. 25)

» Auburn's average height of 78.7 inches on the 2020-21 roster is the tallest the Tigers have had over the last 15 seasons.

» Since 2007, Auburn has boasted an average height of 77 inches or more just four times: 77.1 in 2010-11, 77.9 in 2015-16, 77.3 in 2019-20 and 78.7 in 2020-21.

» Auburn's average height over the last 15 seasons is ranked in the middle of the pack nationally (160.5). The Tigers have had a roster in the top 100 in the country in terms of height just three times since 2007: 93rd in 2010-11, 48th in 2015-16 and ninth in 2020-21.

#### TIGERS IN OVERTIME

Auburn is 58-53 in overtime games all-time, including a 9-1 mark since the start of the 2018-19 season. The Tigers defeated Saint Joseph's in overtime in the season opener, but fell to Ole Miss on a buzzer beater in its most recent game that went to overtime.

» The Tigers are 12-3 in overtime under head coach Bruce Pearl.

» Auburn had a 9-game winning streak in overtime snapped when Ole Miss' Devontae Shuler hit a fadeaway buzzer beater on Feb. 6. The Tigers' streak was the second-longest active overtime winning streak behind Florida State (10).

#### **AUBURN VS. TOP-25 OPPONENTS**

» Auburn is 71-216 against teams from the AP Top 25 all-time. In 2018-19, the Tigers set a program record by defeating six top-25 teams, including five in a row from the SEC Tournament title to a trip to the Final Four.

» Auburn has won eight of its last 12 games against the AP Top 25, which is the best stretch in program history by far. The next-closest similar streak was when the Tigers defeated six of nine ranked foes between the 1984-85 and 1985-86 seasons. Auburn is 1-2 against the top 25 this year, dropping a 90-67 decision vs. No. 1 Gonzaga in Fort Myers and an 84-72 result at No. 2 Baylor. Auburn defeated No. 12 Missouri by a score of 88-82.

» Auburn is 12-20 vs. the Top 25 under head coach Bruce Pearl, while Pearl is 37-45 all-time against ranked teams.

# AUBURN POINTS-ASSISTS DOUBLE-DOUBLES ALL-TIME

Season	Player	Points	Assists	Date	Opponent
2020-21	*Sharife Cooper	28	12	Jan. 13, 2021	at Georgia
	*Sharife Cooper	16	12	Jan. 23, 2021	at South Carolina
	*Sharife Cooper	15	14	Feb. 6, 2021	Ole Miss
2018-19	Jared Harper	20	13	Nov. 6, 2018	South Alabama
	Jared Harper	12	10	Dec. 22, 2018	Murray State
2017-18	Jared Harper	14	14	Feb. 3, 2018	Vanderbilt
2015-16	Kareem Canty	17	10	Nov. 27, 2015	Northwestern State
2000-01	Jamison Brewer	10	11	Dec. 4, 2000	Louisiana
1998-99	Doc Robinson	14	10	Jan. 16, 1999	Florida
1995-96	Wes Flanigan	10	11	Nov. 30, 1995	Jacksonville State
	Wes Flanigan	15	10	Jan. 6, 1996	Arkansas
1994-95	Moochie Norris	10	10	Nov. 26, 1994	Lynn
	Moochie Norris	21	10	Dec. 17, 1994	Alabama State
	Moochie Norris	17	10	Jan. 8, 1995	Ole Miss
1993-94	*Wes Flanigan	13	10	Jan. 22, 1994	at Tennessee
1989-90	Derrick Dennison	17	10	Nov. 25, 1989	vs. UConn
1987-88	Terrance Howard	14	12	Dec. 12, 1987	at Illinois
	Johnny Lynn	11	10	Mar. 2, 1988	Ole Miss
1986-87	Johnny Lynn	10	12	Dec. 11, 1986	Austin Peay
	Gerald White	17	10	Mar. 12, 1987	vs. Indiana (NCAA Tournament)
1985-86	Gerald White	12	10	Mar. 22, 1986	vs. Louisville (NCAA Tournament)
1984-85	Gerald White	11	10	Feb. 16, 1985	at Alabama
* freshman			Ass	sists became an official l	NCAA statistic prior to the 1983-84 season

#### STABILITY ON THE BENCH

» Auburn head coach Bruce Pearl is in his seventh season on the bench for the Tigers. He currently sits as the third-longest-tenured coach in the league behind only Kentucky's John Calipari (12) and South Carolina's Frank Martin (nine). No other current coach has been in the SEC in 13 of the last 16 seasons other than Pearl.

» Pearl has won six titles in 12 full seasons in the SEC, which includes three division titles, two regular season championships and one league tournament crown.

» Since 2014-15, there have been 13 coaching changes among the 14 programs in the SEC. Only Auburn, Kentucky and South Carolina have kept the same head coach in the SEC.

» In the six seasons Pearl was at Tennessee (2005-11), there were nine coaching changes among the 12 teams in the SEC. Only Florida, Mississippi State, Tennessee and Vanderbilt had the same head coach from 2005-11.

#### PEARL APPROACHING 600

» Auburn head coach Bruce Pearl is just a few wins away from reaching 600 career wins. Pearl is 67th on the all-times wins list among Division I head coaches and is 21st among active head coaches.

#### By Victories (All-Time)

61.	Jay Wright	1994-P	607
62.	Bob McKillop	1989-P	604
63.	Slats Gill	1928-64	599
64.	Tom Davis	1977-2007	598
	Bruce Pearl	1992-P _	598
66.	Abe Lemons	1955-76	597
67.	John Thompson	1972-99	596
68.	Guy Lewis	1956-86	592
69.	Joe Hutton	1931-65	591

#### **By Victories (Active)**

	by victorie.		
18.	Mark Few	1999-P	619
19.	Jay Wright	1994-P	607
20.	Bob McKillop	1989-P	604
<b>21</b> .	Bruce Pearl	1992-P	598
22.	Lennie Acuff	1990-P	586
23.	Leonard Hamilton	1986-P	573

» Pearl became the sixth-fastest coach in NCAA history to reach 100 career wins (118 games), third-fastest to reach 200 career wins (240 games) and tied for the seventh-fastest to 300 career wins (382 games).

#### PEARL RISING IN SEC RECORD BOOK

» Through his tenures as head coach at two SEC schools - Auburn and Tennessee - Bruce Pearl has won a ton of games. Below is where he stands in the SEC coaching ranks all-time:

#### By Victories (SEC Schools Only)

9.	Joe B. Hall	UK	297
	Hugh Durham	UG	297
11.	Rick Stansbury	MS	293
12.	Bruce Pearl	AU/UT	281
13.	Ray Mears	UT	278
	Roy Skinner	VU	278
15.	Wimp Sanderson	UA	265
	John Mauer	UK/UT/UF	265

#### SEC Regular Season Games

14.	Norm Sloan	UK	126
15.	Joel Eaves	AU	124
16.	Rick Stansbury	MS	122
	Bruce Pearl	AU/UT	122
18.	Hank Crisp	UA	112
18. 19.	Hank Crisp Don DeVoe	UA UT/UF	112 110

#### PEARL ON AUBURN ALL-TIME WINS LIST

» In his seventh season on The Plains, head coach Bruce Pearl is among the greatest to ever toe the bench area in program history.

Head Coach	Years	Record
Joel Eaves	1949-63	213-100
Cliff Ellis	1994-2004	186-125
Sonny Smith	1978-89	173-154
Bruce Pearl	2014-P	136-85
Bill Lynn	1963-73	130-124
Jeff Lebo	2004-10	96-93

# 2020-21 TEAM LEADERS

Led Auburn in Scoring Allen Flanigan	Overall 6	SEC
Jaylin Williams	6	3 3
Sharife Cooper	5	5
Jamal Johnson	4	5 3
Justin Powell	2	0
Devan Cambridge	1	1
JT Thor	1	1
Led Auburn in Rebounds	Overall	SEC
JT Thor	6	5
Jaylin Williams	6	2
Allen Flanigan Justin Powell	4 4	3 0
Dylan Cardwell	4	1
Devan Cambridge	2	2
Sharife Cooper	1	1
Jamal Johnson	1	1
Chris Moore	1	0
Led Auburn in Assists	Overall	SEC
Sharife Cooper	10	10
Justin Powell	6	1
Allen Flanigan Jaylin Williams	4 3	1
Dylan Cardwell	5 1	0
Dylan Cardwell	1	0
Led Auburn in Steals	Overall	SEC
Devan Cambridge	7	5 5
Allen Flanigan Babatunde Akingbola	6 5	2
Jaylin Williams	4	3
JT Thor	4	2
Justin Powell	3	1
Sharife Cooper	2	2
Jamal Johnson	2	2
Jamal Johnson Dylan Cardwell	2 2	2 1
Jamal Johnson Dylan Cardwell Dylan Cardwell	2 2 1	2 1 0
Jamal Johnson Dylan Cardwell	2 2	2 1
Jamal Johnson Dylan Cardwell Dylan Cardwell	2 2 1	2 1 0
Jamal Johnson Dylan Cardwell Dylan Cardwell Chris Moore <b>Led Auburn in Blocks</b> Jaylin Williams	2 2 1 1 2 0 <b>verall</b> 12	2 1 0 0 <b>SEC</b> 6
Jamal Johnson Dylan Cardwell Dylan Cardwell Chris Moore <b>Led Auburn in Blocks</b> Jaylin Williams JT Thor	2 2 1 1 2 0 <b>verall</b> 12 8	2 1 0 0 <b>SEC</b> 6 5
Jamal Johnson Dylan Cardwell Dylan Cardwell Chris Moore <b>Led Auburn in Blocks</b> Jaylin Williams JT Thor Babtunde Akingbola	2 2 1 1 <b>Overall</b> 12 8 7	2 1 0 0 <b>SEC</b> 6 5 5
Jamal Johnson Dylan Cardwell Dylan Cardwell Chris Moore <b>Led Auburn in Blocks</b> Jaylin Williams JT Thor Babtunde Akingbola Dylan Cardwell	2 2 1 1 2 <b>Overall</b> 12 8 7 4	2 1 0 5 5 5 1
Jamal Johnson Dylan Cardwell Dylan Cardwell Chris Moore <b>Led Auburn in Blocks</b> Jaylin Williams JT Thor Babtunde Akingbola Dylan Cardwell Devan Cambridge	2 2 1 1 <b>Overall</b> 12 8 7 4 3	2 1 0 5 5 5 1 3
Jamal Johnson Dylan Cardwell Dylan Cardwell Chris Moore <b>Led Auburn in Blocks</b> Jaylin Williams JT Thor Babtunde Akingbola Dylan Cardwell Devan Cambridge Javon Franklin	2 2 1 1 <b>Overall</b> 12 8 7 4 3 3	2 1 0 5 5 5 1
Jamal Johnson Dylan Cardwell Dylan Cardwell Chris Moore <b>Led Auburn in Blocks</b> Jaylin Williams JT Thor Babtunde Akingbola Dylan Cardwell Devan Cambridge	2 2 1 1 <b>Overall</b> 12 8 7 4 3	2 1 0 5 5 5 1 3 3
Jamal Johnson Dylan Cardwell Dylan Cardwell Chris Moore <b>Led Auburn in Blocks</b> Jaylin Williams JT Thor Babtunde Akingbola Dylan Cardwell Devan Cambridge Javon Franklin Allen Flanigan	2 2 1 1 <b>Overall</b> 12 8 7 4 3 3 2	2 1 0 5 5 5 1 3 3 1
Jamal Johnson Dylan Cardwell Dylan Cardwell Chris Moore Led Auburn in Blocks Jaylin Williams JT Thor Babtunde Akingbola Dylan Cardwell Devan Cambridge Javon Franklin Allen Flanigan Sharife Cooper	2 2 1 1 2 8 7 4 3 3 2 1	2 1 0 5 5 5 1 3 3 1 1
Jamal Johnson Dylan Cardwell Dylan Cardwell Chris Moore Led Auburn in Blocks Jaylin Williams JT Thor Babtunde Akingbola Dylan Cardwell Devan Cambridge Javon Franklin Allen Flanigan Sharife Cooper Jamal Johnson	2 2 1 1 2 8 7 4 3 3 2 1 1	2 1 0 5 5 5 1 3 3 1 1 1
Jamal Johnson Dylan Cardwell Dylan Cardwell Chris Moore Led Auburn in Blocks Jaylin Williams JT Thor Babtunde Akingbola Dylan Cardwell Devan Cambridge Javon Franklin Allen Flanigan Sharife Cooper Jamal Johnson Chris Moore Led Auburn in FT Made Allen Flanigan	2 2 1 1 2 8 7 4 3 3 2 1 1 1 1 9	2 1 0 5 5 5 5 1 3 3 1 1 1 0 0 <b>SEC</b> 5 5 4
Jamal Johnson Dylan Cardwell Dylan Cardwell Chris Moore Led Auburn in Blocks Jaylin Williams JT Thor Babtunde Akingbola Dylan Cardwell Devan Cambridge Javon Franklin Allen Flanigan Sharife Cooper Jamal Johnson Chris Moore Led Auburn in FT Made Allen Flanigan Sharife Cooper	2 2 1 1 2 8 7 4 3 3 2 1 1 1 1 1 9 8	2 1 0 5 5 5 1 3 3 1 1 1 0 0 <b>SEC</b> 6 5 5 5 1 3 3 1 1 1 0 0 <b>SEC</b> 6 5 5 5 4 8
Jamal Johnson Dylan Cardwell Dylan Cardwell Chris Moore Led Auburn in Blocks Jaylin Williams JT Thor Babtunde Akingbola Dylan Cardwell Devan Cambridge Javon Franklin Allen Flanigan Sharife Cooper Jamal Johnson Chris Moore Led Auburn in FT Made Allen Flanigan Sharife Cooper Justin Powell	2 2 1 1 2 8 7 4 3 3 2 1 1 1 1 1 0 <b>Verall</b> 9 8 3	2 1 0 5 5 5 1 3 3 1 1 1 0 0 <b>SEC</b> 6 5 5 5 1 3 3 1 1 1 0 0 <b>SEC</b> 6 5 5 5 1 3 3 1 1 1 1 0 0 0 0 0 <b>SEC</b> 6 5 5 5 5 5 1 0 0 0 0 0 0 0 0 0 0 0 0 0 0
Jamal Johnson Dylan Cardwell Dylan Cardwell Chris Moore Led Auburn in Blocks Jaylin Williams JT Thor Babtunde Akingbola Dylan Cardwell Devan Cambridge Javon Franklin Allen Flanigan Sharife Cooper Jamal Johnson Chris Moore Led Auburn in FT Made Allen Flanigan Sharife Cooper Justin Powell Jamal Johnson	2 2 1 1 12 8 7 4 3 3 2 1 1 1 1 0 <b>Verall</b> 9 8 3 2	2 1 0 5 5 5 1 3 3 1 1 1 0 0 <b>SEC</b> 5 5 5 1 3 3 1 1 1 0 0 <b>SEC</b> 5 5 1 1 3 1 1 1 0 0 1 1 1 1 1 1 1 1 1 1 1 1
Jamal Johnson Dylan Cardwell Dylan Cardwell Chris Moore Led Auburn in Blocks Jaylin Williams JT Thor Babtunde Akingbola Dylan Cardwell Devan Cambridge Javon Franklin Allen Flanigan Sharife Cooper Jamal Johnson Chris Moore Led Auburn in FT Made Allen Flanigan Sharife Cooper Justin Powell Jamal Johnson JT Thor	2 2 1 1 12 8 7 4 3 3 2 1 1 1 1 1 <b>Overall</b> 9 8 3 2 2 2	2 1 0 5 5 5 1 3 3 1 1 1 0 5 5 5 5 5 5 5 5 5 5 5 5 5 5 5 5
Jamal Johnson Dylan Cardwell Dylan Cardwell Chris Moore Led Auburn in Blocks Jaylin Williams JT Thor Babtunde Akingbola Dylan Cardwell Devan Cambridge Javon Franklin Allen Flanigan Sharife Cooper Jamal Johnson Chris Moore Led Auburn in FT Made Allen Flanigan Sharife Cooper Justin Powell Jamal Johnson JT Thor Jaylin Williams	2 2 1 1 12 8 7 4 3 3 2 1 1 1 1 1 <b>Overall</b> 9 8 3 2 2 2 2	2 1 0 5 5 5 1 3 3 1 1 1 0 5 5 5 5 5 5 5 5 5 5 5 5 5 5 5 5
Jamal Johnson Dylan Cardwell Dylan Cardwell Chris Moore Led Auburn in Blocks Jaylin Williams JT Thor Babtunde Akingbola Dylan Cardwell Devan Cambridge Javon Franklin Allen Flanigan Sharife Cooper Jamal Johnson Chris Moore Led Auburn in FT Made Allen Flanigan Sharife Cooper Justin Powell Jamal Johnson JT Thor Jaylin Williams Babatunde Akingbola	2 2 1 1 12 8 7 4 3 3 2 1 1 1 1 1 <b>Overall</b> 9 8 3 2 2 2	2 1 0 5 5 5 1 3 3 1 1 1 0 5 5 5 5 5 5 5 5 5 5 5 5 5 5 5 5
Jamal Johnson Dylan Cardwell Dylan Cardwell Chris Moore Led Auburn in Blocks Jaylin Williams JT Thor Babtunde Akingbola Dylan Cardwell Devan Cambridge Javon Franklin Allen Flanigan Sharife Cooper Jamal Johnson Chris Moore Led Auburn in FT Made Allen Flanigan Sharife Cooper Justin Powell Jamal Johnson JT Thor Jaylin Williams	2 2 1 1 12 8 7 4 3 3 2 1 1 1 1 0 <b>Verall</b> 9 8 3 2 2 2 2 1	2 1 0 5 5 5 1 3 3 1 1 1 0 5 5 5 5 5 5 5 5 5 5 5 5 5 5 5 5

## AUBURN MEN'S BASKETBALL

#### TOP OF THE PACK

» Auburn is at the top of the SEC in terms of non-conference wins. The Tigers were the only team in the league to have won at least 10 non-conference regular season games from 2016-20. Auburn's 47 non-league victories from 2016-2020 are a school record in a 4-year span.

Team	'16-17	<b>'17-18</b>	ʻ18-19ʻ	19-20 <i>'</i>	20-21	Total
AU	11-2	12-1	11-2	13-0	6-2	53-7
AR	11-2	11-2	9-4	12-1	8-0	51-9
MS	9-3	12-1	12-1	9-4	5-3	47-12
UT	8-5	10-2	12-1	8-5	6-0	44-13
GA	9-4	9-3	9-4	10-3	7-0	44-14
UK	10-3	11-2	11-2	10-3	1-6	43-16
LS	8-4	9-3	10-3	9-4	5-1	41-15
ОМ	9-4	7-6	10-3	9-4	5-1	40-18
UA	7-5	9-4	9-4	8-5	5-3	39-20
UF	10-3	9-4	8-5	8-5	3-1	38-18
MU	5-7	10-3	9-3	8-5	6-0	38-18
AM	8-4	11-2	7-5	6-6	5-1	37-18
VU	7-6	6-7	9-4	8-5	4-2	34-24
SC	10-3	9-4	5-8	8-5	1-2	33-22

» The Tigers have earned wins vs. notable opponents in Arizona, Dayton (twice), Davidson, Iowa State, Memphis, Middle Tennessee, Murray State (twice), NC State, Oklahoma, TCU, Texas Tech, UConn (twice), Washington and Xavier (twice).

#### CLASS OF THE SEC

» In the last three seasons, no team in the SEC has won more than Auburn as the Tigers are one of just three programs to amass 70 wins. Listed below are the records of all 14 SEC teams from the 2017-18 season until now.

Team Auburn	ʻ17-18 26-8	'18-19 30-10	ʻ19-20 25-6	Total 81-24
Kentucky	26-11	30-7	25-6	81-24
Tennessee	26-9	31-6	17-14	74-29
Miss. State	25-12	23-11	20-11	68-34
LSU	18-15	28-7	21-10	67-32
Arkansas	23-12	18-16	20-12	61-40
Florida	21-13	20-16	19-12	60-41
Alabama	20-16	18-16	16-15	54-47
Texas A&M	22-13	14-18	16-14	52-45
S. Carolina	17-16	16-16	18-13	51-45
Missouri	20-13	15-17	15-16	50-46
Ole Miss	12-20	20-13	15-17	47-50
Georgia	18-15	11-21	16-16	45-52
Vanderbilt	12-20	9-23	11-21	32-64

#### ONE OF THE NATION'S BEST

» Auburn has won at the 12th-best rate in all of college basketball over the last three seasons.

Team	<b>'17-18</b>	<b>′18-19</b>	<b>'19-20</b>	Total Pct.
Gonzaga	32-5	33-4	31-2	96-11 .897
Virginia	31-3	35-3	23-7	89-13 .873
NMSU	28-6	30-5	25-6	83-17 .830
Duke	29-8	32-6	25-6	86-20 .811
Houston	27-8	33-4	23-8	83-20 .806
Villanova	36-4	26-10	24-7	86-21.804
Kansas	31-8	26-10	28-3	85-21 .802
Michigan St.	30-5	32-7	22-9	84-21.800
Murray State	26-6	28-5	23-9	77-20 .794
Vermont	27-8	27-7	26-7	80-22 .784
Cincinnati	31-5	28-7	20-10	79-22 .782
Auburn	26-8	30-10	25-6	81-24 .771
Kentucky	26-11	30-7	25-6	81-24 .771
UNCG	27-8	29-7	23-9	79-24 .767
Buffalo	27-9	32-4	20-12	79-25 .760

#### **RPI IMPROVEMENT**

» In the four seasons before 2014-15, the Tigers held an average final RPI of 202. Since that point, Auburn has averaged a final RPI of 71.8, including 19 over the last three seasons. Here are the final RPI/NET rankings in the last nine seasons.

2010-11 2011-12 2012-13	253 145 250	
2013-14	160	
2014-15	132	(Under Coach Pearl)
2015-16	160	(Under Coach Pearl)
2016-17	82	(Under Coach Pearl)
2017-18	16	(Under Coach Pearl)
2018-19	14	(Under Coach Pearl)
2019-20	27	(Under Coach Pearl)

#### **DROUGHT BUSTERS**

» Under head coach Bruce Pearl, Auburn has snapped a significant streak held by nearly every team in the SEC.

Team	Streak	Ended
UA	L, 7 at Alabama	W, 82-77 (2/4/17)
ARK	L, 8 overall	W, 90-86 (2/17/16)
UF	L, 11, 21 of 22 overall	W, 76-62 (2/5/19)
UGA	L, 6 of 7 at Georgia	W, 69-68 (2/14/15)
UK	L, 18, 32 of 33 overall	W, 75-70 (1/16/16)
MSU	L, 6 at Miss. St.	W, 76-68 (1/13/18)
MIS	L, 3 at Missouri	W, 77-72 (1/10/17)
OM	L, 8 at Ole Miss	W, 79-70 (1/30/18)
UT	L, 10 at Tennessee	W, 94-84 (1/2/18)
VU	L, 13 overall	W, 93-81 (2/3/18)

#### **ANOTHER 20-WIN SEASON**

» The Tigers have recorded three straight 20-win seasons for the second time all-time after first accomplishing the feat from 1983-84 to 1985-86. After a win against LSU last year, Auburn secured its third consecutive 21-win season, a first in program history for the Tigers.

» Bruce Pearl joins Cliff Ellis and Sonny Smith as the only head coaches to lead Auburn to three 20-win seasons.

» In the 25 seasons that Bruce Pearl has been a head coach, including the 2019-20 campaign, his teams have amassed 20 20-win seasons. In simple math, Coach Pearl has won at least 20 games in a season in 80 percent of his seasons as the head coach.

#### PEARL COACHES IN 200TH GAME AT AU

» Against Ole Miss on Feb. 25 last season, head coach Bruce Pearl coached his 200th game at Auburn. Below are the best records through 200 games in Auburn history:

Head Coach	Years	Record
Cliff Ellis	1994-2000	128-72
Bruce Pearl	2014-P	124-76
Joel Eaves	1949-1958	122-78
Bill Lynn	1963-1971	113-87
Sonny Smith	1978-1985	101-99

#### **BURCHAM ON THE CALL**

» Andy Burcham assumed his new role as Voice of the Auburn Tigers last season, taking the lead as the play-by-play radio broadcaster for the Auburn men's basketball, football and baseball programs. Burcham took over as Auburn's lead announcer this fall following the death in May of his best friend and baseball broadcast partner, Rod Bramblett.

» After calling Auburn women's basketball games for 31 seasons, Burcham made his debut as the primary men's basketball announcer in the season-opening win vs. Georgia Southern on Nov. 5 - what would have been Bramblett's 54th birthday.

» Over the years, Burcham handled playby-play for a few men's basketball games when Bramblett was unavailable, most recently the season opener in 2013.

» Burcham is joined on the call with former Auburn head coach Sonny Smith. Smith was the head coach for 11 seasons from 1978-89 and led the Tigers to a 173-154 record in that span that included five straight NCAA Tournament appearances from 1984-88.

#### MAKE ROOM IN THE TROPHY CASE

» Since the 2017-18 season, Auburn has won four trophies: 2018 SEC title, 2019 SEC Tournament crown, 2019 NCAA Midwest Regional championship and the 2019 Legends Classic.

» The Tigers lead the SEC in trophies in the last two-plus seasons. As a whole, the league has amassed 11 trophies through league championships, conference tournament championships, NCAA regional championships and in-season tournament championships. Auburn has four and Kentucky has three, while Florida, LSU, Tennessee and Texas A&M have all won one.

#### AUBURN TO FORGO 2021 POSTSEASON

» The Auburn men's basketball program will forgo postseason competition for the upcoming 2020-2021 season. The NCAA and the SEC have been notified.

» The athletics department and university administration, in conjunction with Coach Bruce Pearl, made the decision after careful deliberation and in light of the ongoing matter that surfaced in fall 2017 regarding former assistant coach Chuck Person. Auburn has cooperated with the NCAA and will continue to do so.

» We regret the impact this decision has on our student-athletes, yet it was made in the best long-term interest of the program. Because of the ongoing matter, we will not comment further but hope for swift consideration and resolution of the matter.

#### **Bruce Pearl Statement**

» "This was a difficult decision but the right decision. I hate it for our current players. They lost the opportunity for the postseason last year because of COVID, and now they will miss the postseason again. It's a two-year postseason penalty for them. However, we need to take this penalty now to put it behind us."

# **STAT RANKINGS**

	Value	SEC	NCAA
Winning Pct.	500	10th	179th
Scoring Offense			40th
Scoring Defense	76.0	12th	288th
Scoring Margin	+2.8	8th	149th
Field Goal Pct	447	9th	147th
Field Goal Pct. Def.	435	10th	188th
3-pt. FG Per Game	9.3	2nd	29th
3-pt. FG Pct	337	8th_	181st
3-pt. FG Pct. Def	320	6th	104th
Free Throw Pct	706	9th	172nd
Free Throw Made_	337_	1st	8th
Free Throws Att	477	1st	13th
Rebounds	39.3	3rd_	34th
Rebound Margin	+3.6 _	4th	82nd
Off. Rebounds	12.6	4th	30th
Def. Rebounds	26.7	3rd_	92nd
Assists	15.7	1st	49th
Assist/Turnover	_ 0.95	6th	203rd
Turnover Margin	2.1	13th	286th
Turnovers Forced	14.3	10th	109th
Blocks	6.1	3rd	3rd
Steals	6.4	12th	181st

## INDIVIDUAL

3-Point FG A	ttempts
Jamal Johnson	n 122

Jamal Johnson	122	4th	88th
Devan Cambridge_	106	8th	_162nd
Allen Flanigan	104	12th	_ 180th

## 3-Point FG Per Game

Jamal Johnson	2.0	8th	251st

#### **Blocks Per Game**

Jaylin Williams	1.5 _	7th	_82nd
JT Thor	1.2	12th	_159th
Babatunde Akingbola	_1.1 _	15th	179th

## Double-Doubles

Sharife Cooper	3	8th	152nd
----------------	---	-----	-------

#### Free Throws Made

Sharife Cooper	77	4th	61st
Allen Flanigan	76	5th	_ 72nd

#### **Free Throw Attempts**

Allen Flanigan	98	_7th	_84th
Sharife Cooper	94	_9th	_94th

#### Total 3-Point FG Made

Jamal Johnson	43	4th	107th
Allen Flanigan	36	11th	231st

#### **Total Assists**

Sharife Cooper	95	2nd	39th
Allen Flanigan	63	12th	_226th

## **Total Blocks**

Jaylin Williams	_ 33 _	5th	_48th
JT Thor	26_	7th	_88th
Babatunde Akingbola_	24_	11th	_111th

#### **Total Minutes**

Allen Flanigan	653:23	7th	149th
<b>Total Points</b> Allen Flanigan	314	7th	105th

# WINS/LOSSES

Category	Wins	Losses
Scoring Offense	83.2	74.5
Scoring Defense	70.1	82.0
Scoring Margin	+13.1	-7.5
Field Goal Pct.	.470	.424
Field Goal Pct. Def.	.412	.457
3-pt. FG Per Game	9.0	9.6
3-pt. FG Pct.	.345	.329
3-pt. FG Pct. Def.	.303	.335
Free Throw Pct.	.715	.695
Free Throws Made	18.0	12.6
Opp. Free Throws Made	13.5	15.0
Rebounds	41.5	37.0
Rebound Margin	+8.5	-1.3
Off. Rebounds	12.7	12.4
Def. Rebounds	28.8	24.6
Assists	16.1	15.3
Assist/Turnover	1.0	0.9
Turnover Margin	-1.1	-3.2
Turnovers Forced	15.6	14.1
Steals	5.6	7.2
Blocks	6.4	5.9

# **CURRENT STREAKS**

Overall	Lost 1
vs. Unranked	Lost 1
vs. Ranked	
Home	Lost 2
vs. SEC	Lost 2
vs. Non-SEC	
vs. Ranked	Won 4
vs. Unranked	
Deed	1
Road	Lost 1
Road	
vs. SEC	Won 2
vs. SEC vs. Non-SEC vs. Ranked	Won 2 Lost 2
vs. SEC vs. Non-SEC	Won 2 Lost 2 Lost 5
vs. SEC vs. Non-SEC vs. Ranked vs. Unranked	Won 2 Lost 2 Lost 5 Lost 1
vs. SEC vs. Non-SEC vs. Ranked	Won 2 Lost 2 Lost 5 Lost 1

#### **CONSECUTIVE GAMES WITH A 3-POINTER** 5

```
Sharife Cooper
Jamal Johnson _
```

#### **CONSECUTIVE GAMES WITH 10+ POINTS**

4

Sharife Cooper	11
Allen Flanigan	7

#### AUBURN IN THE RANKINGS Date AP Coaches NET Preseason RV -

Nov. 30	-	-	-
Dec. 7	-	-	-
Dec. 14	-	-	-
Dec. 21	-	-	-
Dec. 28	-	-	-
Jan. 4	-	-	76
Jan. 11	-	-	90
Jan. 18	-	-	78
Jan. 25	-	-	64
Feb. 1	-	-	60
Feb. 8	-	-	66
Feb. 15	-	-	65

# **AP POLL**

#WAREAGLE

Rank	School	Record	Points
1	* Gonzaga (59)	20-0	1,595
2	* Baylor (5)	17-0	1,541
3	Michigan	14-1	1,469
4	Ohio State	17-4	1,402
5	Illinois	14-5	1,290
6	Houston	17-2	1,171
7	Virginia	15-3	1,130
8	* Alabama	17-5	1,086
9	Oklahoma	13-5	1,072
10	Villanova	13-3	1,061
11	lowa	15-6	911
12	Texas	13-5	886
13	West Virginia	14-6	837
14	Creighton	16-5	794
15	Texas Tech	14-6	792
16	Florida State	11-3	625
17	USC	17-3	587
18	Virginia Tech	14-4	514
19	* Tennessee	14-5	453
20	* Missouri	13-5	413
21	Wisconsin	15-7	274
22	Loyola-Chicago	18-4	167
23	Kansas	15-7	141
24	* Arkansas	16-5	111
25	San Diego State	15-4	75

Others receiving votes: Oklahoma State 71, Rutgers 49, Belmont 47, Louisville 40, Colorado 31, Oregon 30, Drake 22, Purdue 20, \*Florida 17, Clemson 17, \*LSU 16, UCLA 11, VCU 10, Saint Louis 5, Xavier 4, Toledo 3, UC Santa Barbara 2, Western Kentucky 2, North Carolina 2, BYU 1, Wichita State 1, Wright State 1, Utah State 1

\* - Auburn opponent

# USA TODAY COACHES POLL

Rank	School	Record	Points
1	* Gonzaga (28)	20-0	796
2	* Baylor (4)	17-0	772
3	Michigan	14-1	734
4	Ohio State	17-4	680
5	Illinois	14-5	600
5	Houston	17-2	600
7	Villanova	13-3	573
8	Virginia	15-3	559
9	* Alabama	17-5	521
10	Oklahoma	13-5	493
11	Texas Tech	14-6	412
12	Creighton	16-5	407
13	Texas	13-5	400
14	lowa	15-6	388
15	West Virginia	14-6	360
16	Florida State	11-3	342
17	Virginia Tech	14-4	316
18	USC	17-3	284
19	* Missouri	13-5	246
20	* Tennessee	14-5	191
21	Wisconsin	15-7	123
22	Oklahoma State	13-6	109
23	Loyola-Chicago	18-4	77
24	Kansas	15-7	54
25	Oregon	12-4	52

Others receiving votes: San Diego State 45, Louisville 41, \*Arkansas 32, Rutgers 28, Belmont 28, Purdue 23, Drake 19, Clemson 16, \*Florida 15, UCLA 13, Colorado 13, \*LSU 12, Utah State 7, Seton Hall 5, Winthrop 4, Colorado State 3, St. John's 2, Saint Louis 2, Boise State 2, Xavier 1

\* - Auburn opponent

1

# AUBURN'S RECORD

Overall	11-11
Home	6-4
Away	3-6
Neutral	2-1 5-8
Conference Home	
Away	3-4
Non-Conference	6-3
Home	4-0
Away	0-2
Neutral Overtime	1 1
Ranked opponents	
Unranked opponents	10-9
Wearing white uniforms	/-4
Wearing navy uniforms	2-4
Wearing orange uniforms	2-3
Leading at half	7-3 4-8
Trailing at half Tied at half	4-0
Leading with 5:00 remaining in second half	
Trailing with 5:00 remaining in second half	0-9
Tied with 5:00 remaining in second half	1-1
Has more rebounds than opponent	10-3
Has fewer rebounds than opponent	1-6
Same rebounds as opponent	
Commits more turnovers than opponent Causes more turnovers than opponent	
Same turnovers as opponent	1-0
Has more FT attempts than opponent	7-4
Has fewer FT attempts than opponent	4-7
Same FT attempts as opponent	0-0
Shoots 40% or better from field	9-8
Shoots less than 40% from field Opponent shoots 40% or better from field	2-3 7-10
Opponent shoots less than 40% from field	4-1
Shoots better than opponent	7-2
Opponent shoots better	4-9
Same FG percentage	0-0
Auburn bench outscores opponent's bench	
Opponent's bench outscores Auburn bench Same points off the bench	
Auburn scores 100 or more	
Auburn scores between 90-99	2.1
Auburn scores between 80-89	2-4
Auburn scores between 70-79	3-2
Auburn scores between 60-69	2-3
Auburn scores less than 60	0-0
Opponent scores 100 or more Opponent scores between 90-99	0-0
Opponent scores between 80-89	3-3
Opponent scores between 70-79	2-2
Opponent scores between 60-69	
Opponent scores less than 60	
On Sunday	
On Monday	
On Tuesday On Wednesday	4-1
On Thursday	
On Friday	1-1
On Saturday	4-5
In November	1-2
In December	5-1
In January	4-5 1-3
In February In March	0-0
In April	0-0
Five-plus players score in double-figures	4-3
Four players score in double figures	2-2
Three players score in double figures	4-2
Two players score in double figures	1-3 0-1
One player scores in double figures	0-1

# MISCELLANEOUS STATISTICS

Largest margin of victory	36, vs. Troy (12/19/20)
Smallest margin of victory	3, vs. Memphis (12/12/20)
Largest margin of defeat	23, vs. #1 Gonzaga (11/27/20)
Smallest margin of defeat	2 (4x), last at Kentucky (2/13/21)
Biggest rebound margin +17 (2x	), last vs. Appalachian State (12/22/20)
Biggest rebound deficit	12, vs. #1 Gonzaga (11/27/20)
Average margin of victory/defeat	+13.1/-7.5
Largest halftime lead	33, vs. Troy (12/19/20)
Largest halftime lead blown	12, at Arkansas (1/20/21)
Largest halftime deficit	14, vs. #1 Gonzaga (11/27/20)
Largest halftime deficit overcome to	win4, vs. Kentucky (1/16/21)
Largest overall lead	38, vs. Troy (2H) (12/19/20)
Largest overall lead blown	19, at Arkansas (1H) (1/20/21)
Largest overall deficit	30, vs. #1 Gonzaga (2H) (11/27/20)
Largest deficit overcome to win9	P, vs. Appalachian State (1H) (12/22/20)

# TEAM EXTREMES

Most points scored	109, at South Carolina (1/23/21)
Fewest points scored	
Most rebounds	56, vs. Saint Joseph's (11/26/20)
Fewest rebounds	30, at Texas A&M (1/2/21)
Most assists	24, vs. South Alabama (12/4/20)
Fewest assists	9, vs. Texas Southern (12/15/20)
	22, at UCF (11/30/20)
	9, vs. Texas Southern (12/15/20)
	11, at Georgia (1/13/21)
	2, vs. #12 Missouri (1/26/21)
	14 (2x), last vs. #12 Missouri (1/26/21)
Fewest blocks	2 at Ole Miss (1/6/21)
Best shooting percentage	571 (28-49), vs. Troy (12/19/20)
Worst shooting percentage	
Best 3-pt. percentage	$_537 (22-41)$ , vs. South Alabama (12/4/20)
Worst 3-pt. percentage	174 (4-23), vs. Texas Southern (12/15/20)
Worst FT percentage	364 (8-22), at UCF (11/30/20)
Most points (1st half)	57, at South Carolina (1/23/21)
Fewest points (1st half)	21 (2x), last vs. Kentucky (1/16/21)
	56, vs. Georgia (2/2/21)
	30, at Arkansas (1/20/21)
	12 (2x), last vs. Ole Miss (2/6/21)
Fewest points (OT)	12 (2x), last vs. Ole Miss (2/6/21)

# STARTING LINEUPS

## Record when starting lineup is:

Cambridge, Flanigan, Jones, Thor, Williams	1-2
Cambridge, Flanigan, Johnson, Thor, Williams	0-1
Cambridge, Flanigan, Powell, Thor, Williams	5-2
Cambridge, Cooper, Flanigan, Thor, Williams	1-2
Cooper, Flanigan, Johnson, Thor, Williams	4-4

## Record when starts (Career):

Devan Cambridge	7-7 (7-7)
Sharife Cooper	5-6 (5-6)
Allen Flanigan	11-11 (12-13)
Jamal Johnson	4-5 (4-5)
Justin Powell	5-2 (5-2)
JT Thor	11-11 (11-11)
Jaylin Williams	11-11 (11-11)

# AUBURN INDIVIDUAL GAME HIGHS

<b>D</b> · · ·	
Points	
	28, Sharife Cooper vs. #12 Missouri (1/26/21)
Field Goals Made	9, Jaylin Williams vs. Georgia (2/2/21)
	9, Sharife Cooper at Arkansas (1/20/21)
	9, Sharife Cooper at Georgia (1/13/21)
	9, Justin Powell vs. Memphis (12/12/20)
Field Goal Att.	23, Sharife Cooper at Kentucky (2/13/21)
	22, Sharife Cooper at Georgia (1/13/21)
	1.000 (4-4), Chris Moore vs. #12 Missouri (1/26/21)
3-Point FG Made	7, Justin Powell vs. South Alabama (12/4/20)
	6, Jaylin Williams at Ole Miss (1/6/21)
3-Point FG Att.	14, Jamal Johnson at Texas A&M (1/2/21)
	12, Jamal Johnson at UCF (11/30/20)
3-Pt FG Pct.	1.000 (3-3), Chris Moore vs. #12 Missouri (1/26/21)
	18, Sharife Cooper vs. #12 Missouri (1/26/21)
	10, Sharife Cooper at Vanderbilt (2/9/21)
	10, Sharife Cooper at Georgia (1/13/21)
	21, Sharife Cooper vs. #12 Missouri (1/26/21)
	12, Sharife Cooper at Georgia (1/13/21)
FT Pct.	1.000 (8-8), Allen Flanigan vs. Kentucky (1/16/21)
	1.000 (7-7), JT Thor vs. #1 Gonzaga (11/27/20)
	11, Jaylin Williams vs. Saint Joseph's (11/26/20)
	12, Sharife Cooper at South Carolina (1/23/21)
	12, Sharife Cooper at Georgia (1/13/21)
Steals	4, Allen Flanigan at Arkansas (1/20/21)
	5, Babatunde Akingbola vs. #12 Missouri (1/26/21)
	5, Devan Cambridge at Georgia (1/13/21)
	5, Jaylin Williams at Georgia (1/13/21)
Turnovers	
	5 (3x), last Dylan Cardwell at Kentucky (2/13/21)
	40, Sharife Cooper vs. Ole Miss (OT) (2/6/21)

# **OPPONENT INDIVIDUAL GAME HIGHS**

Points	30, Romello White vs. Ole Miss (2/6/21)
1 01113	29, Michael Flowers vs. South Alabama (12/4/20)
Field Goals Made	14, Romello White vs. Ole Miss (2/6/21)
	11, Michael Flowers vs. South Alabama (12/4/20)
	11, Drew Timme vs. #1 Gonzaga (11/27/20)
	11, Taylor Funk vs. Saint Joseph's (11/26/20)
Field Goal Att.	25, Devontae Shuler vs. Ole Miss (2/6/21)
	20, Michael Flowers vs. South Alabama (12/4/20)
	20, Ryan Daly vs. Saint Joseph's (11/26/20)
FG Pct.	.833 (5-6), Khadim Sy at Ole Miss (1/6/21)
3-Point FG Made	6, AJ Lawson at South Carolina (1/23/21)
	10, Devontae Shuler vs. Ole Miss (2/6/21)
	1.000 (3-3), Khadim Sy at Ole Miss (1/6/21)
	8 (4x), last Isaiah Jackson at Kentucky (2/13/21)
Free Throw Att	13, Toumani Camara at Georgia (1/13/21)
FT Pct 1.000	D (8-8) (2x), Dru Smith last vs. #12 Missouri (1/26/21)
Rebounds	14, Moussa Cisse vs. Memphis (12/12/20)
Assists	10, Devontae Shuler at Ole Miss (1/6/21)
Steals	5, Herbert Jones vs. Alabama (1/9/21)
Blocked Shots	6, Jeremiah Tilmon vs. #12 Missouri (1/26/21)
	6 (2x), last Dylan Disu at Vanderbilt (2/9/21)
	5 (14x), last Scotty Pippen Jr. at Vanderbilt (2/9/21)
Minutes	42, Ryan Daly vs. Saint Joseph's (OT) (11/26/20)

# THE LAST TIME - TEAM

Defeated a ranked team at home	vs. #12 Missouri (1/26/21)
Defeated a ranked team on the road	
Defeated a ranked team at a neutral site	vs. #7 Kentucky (3/31/19)
Defeated a top-10 team at home	vs. #5 Tennessee (3/9/19)
Defeated a top-10 team on the road	
Defeated a top-10 team at a neutral site	vs. #7 Kentucky (3/31/19)
Won in overtimevs. Saint Jos	seph's, 96-91 (OT) (11/26/20)
Lost in overtimevs. C	
Won in double overtimeat Ole	Miss, 83-82 (20T) (1/28/20)
Lost in double overtimeat Ark	ansas, 88-80 (20T) (1/16/13)
Played back-to-back overtime gamesat Arka	nsas, W 79-76 (OT) (2/5/20)
VS.	LSU, W 91-90 (OT) (2/8/20)
vs. Alaba	LSU, W 91-90 (OT) (2/8/20) ama, W 95-91 (OT) (2/12/20)
Played in three straight overtime games _ at Arka	
VS.	LSU, W 91-90 (OT) (2/8/20)
	ama, W 95-91 (OT) (2/12/20)
Played at least three overtimes vs. Ge	eorgia (SECT) (4OT) (3/1/79)
Shot 70% for a half75.0% (18	
Shot 70% for a half (SEC)72.7% (	16-22) at Ole Miss (2/22/03)
Shot 60% for a game61.8% (42	2-68) vs. Winthrop (11/24/17)
Shot 60% for a game (SEC) 61.1% (	33-54) at Arkansas (2/17/16)
Shot less than 30% for game25.8% (	17-66) vs. Clemson (3/18/18)
Shot 100% from the FT line 100% (6-6) vs.	Long Beach State (12/23/11)
Shot 60% from 3-point line65.4% (1	17-26) vs. Vanderbilt (2/3/18)
Shot less than 30% in half24.2% (8-3	3) at Kentucky (1st) (1/16/21)
Shot less than 20% in half 18.2% (6-33	3) vs. Clemson (1st) (3/18/18)
Shot less than 10% in a half8.3	% (2-24) vs. LSU (1st) (1/8/11)
Attempted 50 free throws	52 vs. Vanderbilt (2/6/54)
Attempted 40 free throws	
Attempted 30 free throws in half 30 vs.	#12 Missouri (2nd) (1/26/21)
Made 30 free throws	36 vs. #12 Missouri (1/26/21)
Made 30 free throws (SEC)	36 vs. #12 Missouri (1/26/21)
Made at least 10 3-point field goals	
Made at least 15 3-point field goals	15 vs. Arkansas (12/30/20)
Failed to make 3-point field goal	vs. Kentucky (0-15) (1/19/13)
Had at least 50 rebounds56 vs. Sa	aint Joseph's (OT) (11/26/20)
Had less than 20 rebounds	17 vs. Florida (3/16/19)
Had at least 25 assists	27 vs. CSUN (11/15/19)
Had at least 20 assists	23 vs. Ole Miss (2/6/21)
Had at least 15 steals	_18 vs. Tennessee (2/22/20)
Had at least 10 blocks	14 at Georgia (1/13/21)
Had at least 15 blocks1	7 vs. Nicholls State (11/25/11)
	27 at Arkansas (1/16/13)
	at Vanderbilt (2nd) (2/9/21)
	at Vanderbilt (2nd) (2/9/21)
Scored 60 points in a half	_ 66 vs. CSUN (1st) (11/15/19)
Scored 60 points in a half (SEC) 64 a	it Tennessee (2nd) (2/15/06)
Scored 70 points in a half 72 vs. Northw	vestern State (2nd) (11/27/15)
Scored 100 points10	9 at South Carolina (1/23/21)
	9 at South Carolina (1/23/21)
Scored under 20 points in 1st half	19 vs. Clemson (3/18/18)
Scored under 20 points in 2nd half	14 vs. Tulsa (11/24/14)
Scored under 10 points in a half	
Scored 35 or under points in a game	
	45 at Tennessee (2/9/16)
Scored under 50 points in game (SEC)	45 at Tennessee (2/9/16)

ľ

# THE LAST TIME - INDIVIDUAL

Scored at least 30 points	Samir Doughty (32) at Tennessee (3/7/20)
Scored at least 30 points	
Scored at least 40 points	
Had two players with at least 20 points	JT Thor (24), Allen Flanigan (23) at Kentucky (2/13/21)
Had three players with at least 20 points	JT Thor (24), Allen Flanigan (23) at Kentucky (2/13/21) Samir Doughty (26), J'Von McCormick (23), Devan Cambridge (21) vs. LSU (2/8/20)
Had two players with 25 points	
Had two players with 25 points (SEC)	Diversion (30), KT Harrell (26) vs. Mississippi State (2/14/14)
Scored 20 points in a half	Sharife Cooper (21, 2nd) vs. #12 Missouri (1/26/21)
Scored 20 points in 1st half	
Scored 20 points in 2nd half	
	Bryce Brown (25, 2nd) vs. Kentucky (1/19/19) Sharife Cooper (26) vs. Alabama (1/9/21); (28) at Georgia (1/13/21)
A player had back-to-back 20-point SEC games	Sharife Cooper (26) vs. Alabama (1/9/21); (28) at Georgia (1/13/21)
A player had back-to-back 25-point SEC games	
A player had three straight 25-point SEC games	Chris Denson (29) at LSU (2/8/14):
······································	Chris Denson (29) at LSU (2/8/14); (26) vs. Kentucky (2/12/14); (30) vs. Mississippi State (2/15/14)
A player had four straight 25-point SEC games	Chris Denson (25) at South Carolina (2/5/14); (29) at LSU (2/8/14);
	(26) vs. Kentucky (2/12/14); (30) vs. Mississippi State (2/15/14)
A player had five straight 25-point SEC games	Keenan Carpenter (44) vs. LSU (1/8/89); (28) vs. Mississippi State (2/11/89);
, , , , , , , , , , , , , , , , , , ,	(33) at Florida (2/15/89); (32) at Ole Miss (2/18/89); (29) vs. Kentucky (2/20/89)
A player had back-to-back 20-point games off the bench	Jamal Johnson (21) at Arkansas (12/30/20); (20) at Texas A&M (1/2/21)
Zero players scored in double figures	at Vanderbilt (1/7/12)
Only one player scored in double figures	at Vanderbilt (1/7/12) Jamal Johnson (18) at UCF (11/30/20)
Five players scored in double figures	Devan Cambridge (16), Allen Flanigan (16),
	Devan Cambridge (16), Allen Flanigan (16), Jaylin Williams (16), Sharife Cooper (15), Dylan Cardwell (10) vs. Ole Miss (OT) (2/6/21) Devan Cambridge (16), Allen Flanigan (16),
Five players scored in double figures (SEC)	Jaylin Williams (10), Sharife Cooper (15), Dylan Cardwell (10) vs. Ole Miss (01) (2/8/21) Devan Cambridge (16), Allen Flanigan (16), Jaylin Williams (16), Sharife Cooper (15), Dylan Cardwell (10) vs. Ole Miss (OT) (2/6/21) Sharife Cooper (28), Allen Flanigan (11),
	Jaylin Williams (16), Sharife Cooper (15), Dylan Cardwell (10) vs. Ole Miss (OT) (2/6/21)
All five starters scored in double figures	Sharite Cooper (28), Allen Flanigan (11),
Circular and in the data bits from the	JT Thor (11), Jaylin Williams (11), Jamal Johnson (10) at Georgia (1/13/21)
Six players scored in double figures	Sharife Cooper (28), Devan Cambridge (14), Allen Flanigan (11),
Six players scored in double figures (SEC)	JT Thor (11), Jaylin Williams (11), Jamal Johnson (10) at Georgia (1/13/21) Sharife Cooper (28), Devan Cambridge (14), Allen Flanigan (11),
	JT Thor (11), Jaylin Williams (11), Jamal Johnson (10) at Georgia (1/13/21)
Had at least 15 rebounds (SEC)	
Had at least 20 rebounds	Kelvin Ardister (20) vs. Tennessee (1/4/89)
Had at least 25 rebounds	Rex Frederick (25) at Ole Miss (1/6/58)
Had at least 20 pts & 20 reb	Kelvin Ardister (22 pts, 20 reb) vs. Tennessee (1/4/89)
Had two players with at least 10 rebounds	Kelvin Ardister (22 pts, 20 reb) vs. Tennessee (1/4/89) Jaylin Williams (11) and Devan Cambridge (10) vs. Saint Joseph's (11/26/20) Korvotney Barber (13), Quantez Robertson (10), Lucas Hargrove (10) at Virginia (12/20/08)
Had at least three players with 10 rebounds	Korvotney Barber (13), Quantez Robertson (10), Lucas Hargrove (10) at Virginia (12/20/08)
Had a double-double	Sharife Cooper (15 pts. 14 ast) vs. Ole Miss (OT) (2/6/21)
Had two straight double-doubles	Austin Wiley (15 pts, 11 reb) vs. Ole Miss (2/25/20); (10 pts, 12 reb) at Kentucky (2/29/20)
Had three straight double-doubles	
	(18 pts, 17 reb) vs. Alabama (2/12/20); (22 pts, 10 reb) at Missouri (2/15/20)
Had four straight double-doublesCinr	neon Bowers (19 pts, 19 reb) vs. Middle Tennessee (12/12/15); (13 pts, 12 reb) vs. Mercer (12/15/15);
	(12 pts, 11 reb) at Xavier (12/19/15); (12 pts, 12 reb) vs. New Mexico (12/22/15)
Had five straight double-doubles	Jeff Moore (26 pts, 11 reb) vs. Ole Miss (3/2/88); (20 pts, 11 reb) at LSU (3/5/88);
	vs. Georgia (3/11/88); (13 pts, 13 reb) vs. Bradley (3/17/88); (22 pts, 11 reb) vs. Oklahoma (3/19/88)
Had two players with a double-double	Devan Cambridge (13 pts, 10 reb) and Jaylin Williams (18 pts, 11 reb) vs. Saint Joseph's (11/26/20)
Had a double-double with points and assists	Sharife Cooper (15 pts, 14 ast) vs. Ole Miss (OT) (2/6/21)
Had a triple-double	Kenny Gabriel (24 pts, 13 reb, 10 blk) vs. Bethune-Cookman (1/2/12) Sharife Cooper (14) vs. Ole Miss (OT) (2/6/21)
Had 15 assists	
Had two players with at least five blocks	
Had 10 blocks	
Had five steals	
Made 25 straight free throws	
Hit buzzer-beater shot to win a game	
Played more than 40 minutes	Samir Doughty (41) vs. Alabama (OT) (2/12/20)

TEAM GAME-BY-GAME													
Opponent	PTS	FG-A	Pct.	3FG-A	Pct.	FT-A	Pct.	O-D-TOT	PF	А	то	BLK	STL
Auburn	96	29-68	.426	9-32	.281	29-43	.674	21-35-56	25	16	18	5	5
vs. Saint Joseph's	91	32-74	.432	12-40	.300	15-23	.652	13-26-39	32	20	13	2	3
Auburn	67	22-59	.373	11-35	.314	12-15	.800	9-23-32	17	12	17	7	9
vs. #1 Gonzaga	90	36-68	.529	6-21	.286	12-17	.706	13-31-44	17	19	14	7	7
Auburn	55	20-62	.323	7-34	.206	8-22	.364	19-29-48	20	12	22	5	8
at UCF	63	21-57	.368	7-24	.292	14-19	.737	9-31-40	20	11	19	2	12
Auburn	90	30-54	.556	22-41	.537	8-14	.571	9-25-34	15	24	18	4	6
vs. South Alabama	81	30-58	.517	7-23	.304	14-18	.778	5-18-23	18	9	11	1	12
Auburn	74	27-60	.450	6-24	.250	14-26	.538	13-24-37	18	12	18	3	4
vs. Memphis	71	27-71	.380	6-21	.286	11-23	.478	24-23-47	25	14	18	1	12
Auburn	80	28-61	.459	4-23	.174	20-32	.625	15-22-37	11	9	9	6	8
vs. Texas Southern	63	25-51	.490	5-11	.455	8-9	.889	5-23-28	23	12	18	2	4
Auburn	77	28-49	.571	7-20	.350	14-20	.700	9-30-39	19	19	18	5	9
vs. Troy	41	15-47	.319	3-15	.200	8-16	.500	7-16-23	22	8	19	1	7
Auburn	67	25-52	.481	11-28	.393	6-10	.600	11-27-38	17	17	13	4	3
vs. Appalachian State	53	15-46	.326	6-23	.261	17-21	.810	5-16-21	15	6	7	0	5
Auburn	85	28-54	.519	15-29	.517	14-24	.583	11-23-34	20	18	19	5	6
vs. Arkansas	97	32-65	.492	9-28	.321	24-31	.774	13-21-34	16	13	10	4	13 9
Auburn	66	24-57	.421	11-33	.333	7-9	.778	8-22-30	14 12	16	18	3	,
<u>at Texas A&amp;M</u> Auburn	<u>68</u> 61	25-56 22-61	.446 .361	9-28 10-30	.321 .333	9-11 7-9	.818 .778	10-26-36 13-24-37	<u>13</u> 14	11 13	<u>19</u> 16	2	7
at Ole Miss	72	22-01	.301	7-23	.333 .304	7-9 11-13	.778	8-27-35	14	13	10	2 5	/ 11
Auburn	90	27-59	.456	8-27	.296	24-28	.857	8-31-39	22	17	20	10	9
vs. Alabama	90 94	30-73	.400	10-32	.270	24-20 24-29	.828	15-27-42	25	17	17	5	7 15
Auburn	95	35-62	.565	5-20	.250	20-26	.769	10-30-40	23	14	21	14	11
at Georgia	77	28-67	.418	4-10	.400	17-34	.500	17-21-38	25	8	18	3	13
Auburn	66	23-60	.383	5-24	.208	15-21	.714	16-25-41	19	11	14	4	7
vs. Kentucky	59	23-57	.404	4-17	.235	9-16	.563	15-23-38	20	7	18	6	10
Auburn	73	25-58	.431	7-23	.304	16-24	.667	11-23-34	18	10	17	9	7
at Arkansas	75	30-65	.462	4-15	.267	11-15	.733	13-23-36	20	16	16	5	8
Auburn	109	40-77	.519	14-27	.519	15-16	.938	14-32-46	19	21	14	6	4
at South Carolina	86	28-68	.412	9-24	.375	21-29	.724	12-22-34	16	14	13	4	9
Auburn	88	23-55	.418	6-21	.286	36-44	.818	8-38-46	21	14	12	14	2
vs. #12 Missouri	82	29-76	.382	6-25	.240	18-27	.667	14-25-39	31	12	9	7	7
Auburn	72	28-68	.412	6-25	.240	10-15	.667	17-26-43	16	17	13	4	3
at #2 Baylor	84	31-72	.431	11-30	.367	11-18	.611	17-26-43	15	17	9	7	7
Auburn	86	29-60	.483	8-27	.296	20-26	.769	7-25-32	20	18	14	7	9
vs. Georgia	91	33-67	.493	7-16	.438	18-24	.750	13-27-40	21	14	13	1	7
Auburn	84	30-63	.476	12-29	.414	12-18	.667	13-21-34	17	23	17	5	7
vs. Ole Miss	86	33-66	.500	6-19	.316	14-17	.824	12-23-35	18	13	14	5	9
Auburn	73	21-59	.356	10-27	.370	21-25	.840	14-29-43	18	15	17	5	3
at Vanderbilt	67	24-55	.436	8-22	.364	11-22	.500	8-26-34	21	9	16	7	8
Auburn	80	30-73	.411	11-30	.367	9-10	.900	20-24-44	21	12	17	8	5
at Kentucky	82	27-63	.429	11-24	.458	17-25	.680	15-21-36	15	15	13	10	8
Auburn													
vs. Mississippi State													
Auburn													
at LSU													
Auburn													
vs. Florida													
Auburn													
vs. Tennessee													
Auburn													
at Alabama													

Ī.

# TEAM GAME-BY-GAME (SPECIALTY STATS)

Opponent	BENCH	PAINT	P.O.T.	2ND CH PTS	FTBRK	DUNKS	TIME LEADING	TIME TRAILING	TIME TIED
Auburn	35	40	19	30	19	6	34:16	6:15	4:29
vs. Saint Joseph's	19	34	21	16	12	2	6:15	34:16	4:29
Auburn	25	16	15	2	18	3	0:25	39:04	0:31
vs. #1 Gonzaga	14	52	22	19	23	3	39:04	0:25	0:31
Auburn	36	22	14	8	14	6	0:00	38:49	1:11
at UCF	26	20	14	8	17	1	38:49	0:00	1:11
Auburn	15	14	9	12	5	3	39:48	0:00	0:12
vs. South Alabama	18	42	18	8	18	1	0:00	39:48	0:12
Auburn	15	36	18	11	11	4	10:18	23:35	6:07
vs. Memphis	28	36	21	16	18	2	23:35	10:18	6:07
Auburn	17	40	21	22	12	5	35:44	3:00	1:16
/s. Texas Southern	21	34	13	6	9	3	3:00	35:44	1:16
Auburn	33	32	24	8	22	7	39:33	0:00	0:27
/s. Troy	10	20	8	6	6	3	0:00	39:33	0:27
Auburn	24	26	13	11	21	5	28:22	7:12	4:26
vs. Appalachian State	26	16	11	6	6	0	7:12	28:22	4:26
Auburn	29	20	11	14	20	4	0:19	38:33	1:08
vs. Arkansas	25	36	27	16	22	3	38:33	0:19	1:08
Auburn	26	22	18	14	10	4	2:15	33:25	4:20
at Texas A&M	25	22	17	12	10	1	33:25	2:15	4:20
Auburn	9	22	14	11	6	2	0:00	39:41	0:19
at Ole Miss	34	28	13	11	9	2	39:41	0:00	0:19
Auburn	16	38	13	9	10	8	4:09	31:15	4:36
vs. Alabama	12	40	21	16	14	3	31:15	4:09	4:36
Auburn	24	58	23	6	29	6	39:21	0:00	0:39
at Georgia	30	44	19	16	13	1	0:00	39:21	0:39
Auburn	17	32	20	12	8	4	13:02	19:45	7:13
rs. Kentucky	30	36	12	15	6	3	19:45	13:02	7:13
Auburn	18	32	21	12	12	4	25:17	10:47	3:56
at Arkansas	42	48	20	12	15	4	10:47	25:17	3:56
Auburn	32	46	15	21	16	5	36:46	1:57	1:17
at South Carolina	33	30	11	9	16	3	1:57	36:46	1:17
Auburn	34	34	7	7	23	7	30:02	5:09	4:49
vs. #12 Missouri	22	44	, 12	16	11	6	5:09	30:02	4:49
Auburn	16	44	15	15	4	6	1:01	35:27	3:32
at #2 Baylor	38	32	14	20	12	2	35:27	1:01	3:32
Auburn	17	34	10	14	12	2	0:00	39:38	0:22
/s. Georgia	23	52	13	14	10	2	39:38	0:00	0:22
Auburn	13	36	10	14	10	5	33:02	8:44	3:14
vs. Ole Miss	5	44	17	14	6	1	8:44	33:02	3:14
Auburn	27	18	1/	12	11	3	19:25	17:58	2:37
at Vanderbilt	12	32	10	12	4	1	17:58	19:25	2:37
Auburn	8	32	19	21	7	0	21:33	16:29	1:57
at Kentucky	20	26	24	14	15	6	16:29	21:33	1:57
Auburn	20	20	24	14	15	0	10.27	21.55	1.57
vs. Mississippi State									
Auburn									
at LSU									
Auburn									
vs. Florida									
Auburn									
vs. Tennessee									
Auburn									
at Alabama									

#### #WAREAGLE



6-4 • 195 Jr. • G Birmingham, Ala. (Memphis)



**2020-21 (Junior):** Appeared in all 22 games with nine starts ... posted backto-back 20-point performances off the bench against Arkansas and Texas A&M to begin SEC play ... 21 points against Arkansas on Dec. 30 was a career high ... averaging 10.1 points per game in league play ... leads the team and is tied for third in the SEC with 43 3-pointers made on the season ... knocked down three or more 3s in seven games this season ... made five 3s in a game four times this season, most recently against Vanderbilt on Feb. 9 ... reached double figures 10 times, including seven of 13 SEC games.

**2019-20 (Sophomore):** Averaged 3.5 points, 1.3 rebounds, 0.4 assists and 0.3 steals in 11.1 minutes per game ... appeared in all 31 games off the bench ... team's best 3-point shooter at 38.6 percent (27-of-70) ... knocked down a 3 in 14 games ... made multiple 3s eight times, including three SEC games ... team was 7-1 in those games ... reached double figures three times ... played double-digit minutes in 17 games ... pulled down a season-high five rebounds in the 2019-20 opener vs. Georgia Southern (Nov. 5) ... scored season-best 14 points at South Alabama (Nov. 12) and home against Lipscomb (Dec. 29) ... finished with 10 points on 3 of 5 shooting at Alabama (Jan. 15) in the same arena where his father, Buck, played.

**2018-19:** Took a redshirt and has three seasons of eligibility remaining after transferring from Memphis.

**BEFORE AUBURN:** Averaged 6.9 points and 3.3 rebounds in 34 games for the Memphis Tigers as a freshman during the 2017-18 season ... started 27 contests ... buried 47 3-pointers, good for second on the team ... drained 70 percent of his attempts from the charity stripe ... racked up 22 steals and 16 blocks ... reached double figures 11 times, including his first career game against Alabama ... team was 9-2 when he scored 10-plus points ... tabbed American Athletic Conference Freshman of the Week (Dec. 11) earned American Athletic Conference All-Academic Team honors ... made first career start vs. Bryant (Dec. 9) where he scored 18 points on six makes from downtown to go along with four rebounds and three assists in 33 minutes ... matched his season-high of 18 points in road tilts at USF (Jan. 31) and UConn (Feb. 25) during American Athletic Conference play ... nailed the game-winning 3-point play to take down Samford (Dec. 5) as time expired.

**HIGH SCHOOL AND PERSONAL:** Tabbed as the No. 8 combo guard in the country by 247Sports ... ranked No. 111 by Rivals and No. 151 by 247Sports ... named First Team All-State by the Alabama Sports Writers Association ... averaged 24.8 points, 7.1 rebounds, and 2.7 assists per game during senior season ... as a junior, averaged 18.1 points. 7.1 rebounds and 4.3 assists per contest ... tabbed Second Team All-State following junior season and was named an Alabama Boys Basketball North All-Star with All-Academic Team ... was also selected to the All-Area and All-Metro Team ... played with the Atlanta Xpress in the Under Armour Association before teaming with Team Carroll in the Adidas Gauntlet Circuit ... son of Alfonso "Buck" and Felicia Johnson ... has two siblings: Alfonso III and Trey Johnson ... father, Buck, was the 20th overall pick in the Houston Rockets and Washington Bullets ... enrolled in the College of Liberal Arts.

CAREER HIGHS									
Points	21 vs. Arkansas (12/30/20)								
Rebounds	8 (2x) last at UConn (2/25/18)								
Field Goals	7 vs. Arkansas (12/30/20)								
Field Goals Att.	16 at Texas A&M (1/2/21)								
3-Pt. Field Goals	6 vs. Bryant (12/9/17)								
3-Pt. Field Goals Att	14 at Texas A&M (1/2/21)								
Free Throws	6 (2x) last at UConn (2/25/18)								
Free Throws Att	8 (2x) last at UConn (2/25/18)								
Assists	3 (3x) last vs. Houston (2/22/18)								
Blocks	3 vs. Tulsa (1/6/18)								
Steals	3 vs. Arkansas (12/30/20)								
Minutes	40 vs. Cincinnati (3/10/18)								

2020-21 JOHNSON GAME-BY-GAME												
Opp. St	art	Min.	FG-A	3FG-A	FT-A	O-D-T	ΡF	А	TO	BLK	STL	PTS
Saint Joe's		15	1-6	0-4	2-2	0-0-0	2	1	0	0	0	4
Gonzaga		22	4-12	3-11	0-0	0-2-2	1	1	1	0	0	11
UCF		29	6-14	5-12	1-3	2-3-5	4	2	0	0	0	18
S. Alabama	a	22	3-6	2-5	0-0	2-2-4	1	0	1	0	1	8
Memphis		22	0-4	0-2	1-4	0-3-3	2	1	1	0	0	1
Texas So.		21	1-5	0-2	4-5	0-0-0	0	1	0	0	1	6
Troy		22	1-3	0-2	2-3	1-2-3	0	1	0	0	1	4
App. State		25	5-9	3-6	1-1	0-2-2	4	1	2	0	0	14
Arkansas		23	7-11	5-7	2-2	0-1-1	3	0	0	0	3	21
Texas A&M		26	6-16	5-14	3-3	0-0-0	1	0	1	1	1	20
Ole Miss	*	34	4-14	3-9	0-0	1-3-4	2	1	0	0	1	11
Alabama	*	26	3-6	2-4	2-3	0-2-2	4	1	2	0	1	10
Georgia	*	34	3-6	2-5	2-2	1-3-4	2	2	1	1	2	10
Kentucky	*	29	2-7	0-4	0-0	0-1-1	1	0	0	0	0	4
Arkansas	*	24	3-6	2-3	1-2	1-2-3	4	0	0	0	0	9
S. Carolina	*	27	2-8	1-4	0-0	0-1-1	2	0	0	0	1	5
Missouri	*	26	0-7	0-4	0-0	0-3-3	1	0	1	1	0	0
Baylor	*	21	0-4	0-1	0-0	2-2-4	2	1	0	0	0	2
Georgia	*	25	4-11	2-8	3-4	1-5-6	0	1	1	0	2	13
Ole Miss		21	1-4	1-2	0-0	0-2-2	1	0	2	0	0	3
Vanderbilt		25	5-10	5-8	4-5	1-2-3	3	1	0	0	0	19
Kentucky		23	2-7	2-5	0-0	1-1-2	1	1	0	0	1	6
Miss. State												

LSU

Florida

Tennessee

Alabama

JOHNSON'S MISCELLANEOUS STATS									
	2017-18	2019-20	2020-21	Career					
Games with 10+ Pts	11	3	10	24					
Games with 20+ Pts	0	0	2	2					
Games 5+3s	1	0	4	5					
Games with 5+ Reb	7	1	2	10					
Games with 10+ Reb	0	0	0	0					
Games with 5+ Ast	0	0	0	0					
Games with 10+ Ast	0	0	0	0					
Games with 5+ Blk	0	0	0	0					
Games with 5+ Stl	0	0	0	0					
Double-Doubles	0	0	0	0					

#### JOHNSON'S CAREER STATISTICS

						11113			AIISTICS							
Year	GP-GS	Min-Avg	FG-FGA	Pct	3FG-A	Pct	FT-FTA	Pct	Off-Def-TotAvg	PF-FO	Ast	TO	Blk	Stl	Pts	Avg
2017-1	8* 34-27	901-26.5	70-200	.350	47-141	.333	46-66	.697	25-86-1113.3	65-0	35	32	16	22	233	6.9
2019-2	20 31-0	347-11.2	29-82	.354	27-70	.386	22-32	.688	15-24-391.3	35-0	11	13	2	9	107	3.5
2020-	21 22-9	534-24.3	63-176	.358	43-122	.352	28-39	.718	13-42-552.5	41-0	16	13	3	15	197	9.0
TOTAL	. 87-36	1782-20.5	162-458	.354	117-333	.351	96-137	.701	53-152-2052.4	141-0	62	58	21	46	537	6.2
* while	at Memph	nis														



## SHARIFE COOPER

6-1 • 180 Fr. • G Powder Springs, Ga. (McEachern HS)



2020-21 (Freshman): Played in and started 11 games ... leads the SEC in assists per game (8.6) and is third in scoring with 19.6 points per game ... on pace to be one of only three players since 2010 to average 19 points, eight assists and four rebounds per game (Ja Morant, Murray State, 2018-19 and Kay Felder, Oakland, 2015-16) ... has scored or assisted on 48 percent of Auburn's points since entering the lineup (440 of 916) ... one of only three freshmen nationally to score 25 or more points at least four times this season ... joined the likes of Eric Gordon, Tajuan Porter, Chris Humphries and Carmelo Anthony as only major conference players with three 25-point games in their first four career games ... only Michael Beasley had more (four) ... made Auburn debut against Alabama on Jan. 9 and finished with 26 points, nine assists, four rebounds and three steals in 33 minutes ... with 26 points, tied Eddie Johnson for the most points scored by a freshman in his first game in program history ... posted career-high 28 points in second career game at Georgia on Jan. 13 ... dished out 12 or more assists three times, including a career-high 14 assists against Ole Miss on Jan. 6 ... 14 assists are the most by an SEC player in a game this season and second most in a game by a freshman ... first Auburn player with a points-assists double-double since Jared Harper on Dec. 22, 2018 ... only player in the country with multiple games of 15 points, 12 assists and five rebounds this season ... broke Auburn record for free throws in a game with 18 (18 of 21) against Missouri on Jan. 26 ... shooting team-best 81.9 percent (77 of 94) from the charity stripe and is fourth in the SEC with 77 free throws made ... named SEC Freshman of the Week on Jan. 11 ... became the only freshman and one of two players overall in at least the last decade to post at stat line of 14 points, eight assists and six rebounds in a road game at Rupp Arena ... became one of only two players since at least 2010 to post at least 19 points and seven assists without a turnover in a road SEC game (Riley LaChance, Vanderbilt, at Ole Miss on March 7, 2015)

HIGH SCHOOL AND PERSONAL: Consensus 5-star and top-20 prospect ... highest rated signee in program history, according to 247Sports ... ranked as the 19th player in the country by 247Sports and ESPN and 20th by Rivals ... tabbed as the No. 2 player in the state of Georgia by 247Sports and ESPN ... labeled as the No. 3 point guard nationally by 247Sports and the No. 5 floor general in the country by Rivals and ESPN ... became the third McDonald's All-American signee in program history, joining Frank Ford (1983) and Korvotney Barber (2005) ... tabbed a Sports Illustrated First Team All-American following his senior season ... also was a Third Team Naismith All-American ... played at McEachern High School ... averaged 30.6 points, 7.8 assists and 3.6 steals per game as a senior ... became McEachern High School's all-time leader scorer, eclipsing 2,000 career points on senior night ... guided team to second straight state Final Four ... voted First Team All-Metro ... as a junior, averaged 28.6 points, 8.7 assists, 6.0 rebounds and 4.1 steals per game ... named the 2018-19 USA Today National Player of the Year after leading McEachern to a 32-0 record and a state title his junior year ... was also named MaxPreps Basketball Player of the Year and Georgia Gatorade Player of the Year ... took part in the 2019 USA Basketball Men's Junior National Team July minicamp ... on the AAU circuit, played for Athletes of Tomorrow ... named the Offensive Player of the Year in the Nike EYBL ... averaged 25.3 points, 8.6 assists and 4.9 rebounds per game in Nike EYBL.

	CAREER HIGHS
Points	28 (2x) last vs. Missouri (1/26/21)
Rebounds	8 vs. Missouri (1/26/21)
Field Goals	9 (2x) last at Arkansas (1/20/21)
Field Goals Att	23 at Kentucky (2/13/21)
3-Pt. Field Goals	3 vs. Ole Miss (2/6/21)
3-Pt. Field Goals Att	8 (2x) last at Kentucky (2/13/21)
Free Throws	18 vs. Missouri (1/26/21)
Free Throws Att	21 vs. Missouri (1/26/21)
Assists	14 vs. Ole Miss (2/6/21)
Blocks	2 at South Carolina (1/23/21)
Steals	3 (2x) last vs. Ole Miss (2/6/21)
Minutes	40 vs. Ole Miss (2/6/21)

		202	0-21	COOF	PER G	AME-	BY-	GA	ME			
Орр. 9	Start	Min.	FG-A	3FG-A	FT-A	O-D-T	ΡF	А	ΤO	BLK	STL	PTS
Saint Joe	és	-dnp-										
Gonzaga		-dnp-										
UCF		-dnp-										
S. Alaban	na	-dnp-										
Memphis		-dnp-										
Texas So.		-dnp-										
Troy		-dnp-										
App. Stat		-dnp-										
Arkansas		-dnp-										
Texas A&		-dnp-										
Ole Miss		-dnp-										
Alabama					9-10	1-3-4	3	9	5	0	3	26
Georgia	*	- 55			10-12	0-5-5	3	12	5	0	2	28
Kentucky	/ *	34	3-13	0-5	5-10	0-3-3	0	8	4	0	1	11
Arkansas		57				1-3-4	2	4	4	0	0	25
S. Carolir	na *	2/				1-5-6	4	12	3	2	0	16
Missouri	*	20			18-21	1-7-8	4	7	3	0	0	28
Baylor	*	54				1-6-7	1	5	4	0	0	15
Georgia	*	35		. –	8-10	0-1-1	5	9	4	0	2	19
Ole Miss	*	40				0-1-1	2	14	6	0	3	15
Vanderbi		27			10-11	0-3-3	3	7	0	0	0	19
Kentucky	<i>.</i>	36	6-23	2-8	0-0	2-4-6	2	8	6	1	0	14
Miss. Stat	te											
LSU												

Florida

Tennessee

Alabama

COOPER'S MISCELLANEOUS STATS											
	2020-21	Career									
Games with 10+ Pts	11	11									
Games with 20+ Pts	4	4									
Games 5+3s	0	0									
Games with 5+ Reb	5	5									
Games with 10+ Reb	0	0									
Games with 5+ Ast	10	10									
Games with 10+ Ast	3	3									
Games with 5+ Blk	0	0									
Games with 5+ Stl	0	0									
Double-Doubles	3	3									


#### **COOPER'S CAREER STATISTICS**

Year	GP-GS	Min-Avg	FG-FGA	Pct	3FG-A	Pct	FT-FTA	Pct	Off-Def-TotAvg	PF-FO	Ast	TO	Blk	Stl	Pts	Avg
2020-2	21 11-11	364-33.1	63-167	.377	13-53	.245	77-94	.819	7-41-484.4	29-1	95	44	3	11	216	19.6
TOTAL	11-11	364-33.1	63-167	.377	13-53	.245	77-94	.819	7-41-484.4	29-1	95	44	3	11	216	19.6



#### **JAVON FRANKLIN** 6-7 • 220 Jr. • F

Little Rock, Ark. (Holmes CC)



**2020-21 (Junior):** Appeared in 18 games off the bench ... scored his first career points with a dunk against Gonzaga on Nov. 27 ... posted career highs in points (8), rebounds (4) and blocks (2) against Arkansas on Jan. 20 ... made first two career 3-pointers in same game ... grabbed at least one rebound in 12 of his 18 games, including five games with three or more boards.

**2019-20 (Sophomore):** Averaged 0.2 rebounds and 0.2 assists in 1.2 minutes per game ... appeared in five games off the bench ... first action in an Auburn uniform came against CSUN (Nov. 15) ... pulled down a rebound vs. Georgia (Jan. 11).

**BEFORE AUBURN:** Played one season at Holmes CC (Miss.) ... averaged 10.8 points and 8.2 rebounds as a freshman ... suffered season-ending leg injury one game into his sophomore season ... finished 19th in the country with a 63.2 field goal percentage in 2017-18 ... was 15th in the NJCAA with 72 blocks ... reached double figures in scoring 16 times and nine times in rebounds, while totaling seven double-doubles.

**HIGH SCHOOL AND PERSONAL DATA:** Labeled as a three-star by both Rivals and 247Sports ... chosen as the No. 23 JUCO player in the country by 247Sports ... also the No. 1 JUCO player from Arkansas ... attended Parkview Magnet High School where he averaged 16.0 points, 8.7 rebounds, 2.1 blocks, 1.9 assists and 1.8 steals as a senior in 2016-17 ... led team to 28-6 record and was named the 2017 Full Court Award Player of the Year ... tabbed the 6A McDonald's Arkansas Player of the Year and the state championship MVP ... son of Gavonna Washington ... enrolled in the College of Liberal Arts.

	CAREER HIGHS
Points	8 at Arkansas (1/20/21)
Rebounds	4 (3x) last at Kentucky (2/13/21)
Field Goals	3 at Arkansas (1/20/21)
Field Goals Att	4 at Arkansas (1/20/21)
3-Pt. Field Goals	2 at Arkansas (1/20/21)
3-Pt. Field Goals Att	2 at Arkansas (1/20/21)
Free Throws	1 at Vanderbilt (2/9/21)
Free Throws Att	2 vs. Arkansas (12/30/20)
Assists	2 vs. Arkansas (12/30/20)
Blocks	2 at Arkansas (1/20/21)
Steals	1 at UCF (11/30/20)
Minutes	12 (2x) last at South Carolina (1/23/21)

	2020	-21 EI			GAME-	.RV.	G	ME			
Opp. Star			BFG-A				A		BLK S	сті і	этс
Saint Joe's	-dnp-	0-A.			0-0-1	FI	~	10	DLN		-15
Gonzaga	-unp- 9	1-1	0-0	0-0	0-1-1	0	0	1	1	0	2
UCF	5	0-0	0-0	0-0	0-1-1	0	0	0	0	1	2
S. Alabama	-	0-0	0-0	0-0	0-1-1	0	0	0	0		0
	-dnp-	1.0	0.0	0.0	2.2.4	- 1	0	0	0	0	2
Memphis	5	1-2	0-0	0-0	2-2-4	1	0	0	0	0	2
Texas So.	1	0-0	0-0	0-0	0-0-0	1	0	0	0	0	0
Troy	10	0-0	0-0	0-1	0-1-1	2	1	0	1	0	0
App. State	-dnp-										
Arkansas	3	0-1	0-1	0-2	0-0-0	0	2	0	0	0	0
Texas A&M	9	0-2	0-0	0-0	0-1-1	0	0	0	1	0	0
Ole Miss	3	0-1	0-0	0-0	0-0-0	0	0	0	0	0	0
Alabama	6	0-1	0-0	0-0	0-1-1	0	0	0	0	0	0
Georgia	3	0-0	0-0	0-0	0-1-1	0	0	1	0	0	0
Kentucky	3	0-0	0-0	0-0	1-1-2	0	0	1	0	0	0
Arkansas	12	3-4	2-2	0-0	1-3-4	1	0	1	2	0	8
S. Carolina	12	2-3	0-0	0-0	1-2-3	1	0	2	0	0	4
Missouri	4	2-3	0-1	0-0	0-0-0	1	0	0	0	0	4
Baylor	5	0-0	0-0	0-0	0-0-0	1	0	1	0	0	0
Georgia	3	0-0	0-0	0-0	0-0-0	0	0	0	1	0	0
Ole Miss	-dnp-	- •	- •				5				Ū
Vanderbilt	7	1-3	0-1	1-1	1-2-3	0	0	0	1	0	3
Kentucky	6	0-1	0-0	0-0	1-3-4	0	0	1	1	0	0
Miss. State	0	01		0.0	134	0	0			0	0

LSU

Florida Tennessee

Alabama

FRANKLIN'S MISCELLANEOUS STATS											
	2019-20	2020-21	Career								
Games with 10+ Pts	0	0	0								
Games with 20+ Pts	0	0	0								
Games 5+3s	0	0	0								
Games with 5+ Reb	0	0	0								
Games with 10+ Reb	0	0	0								
Games with 5+ Ast	0	0	0								
Games with 10+ Ast	0	0	0								
Games with 5+ Blk	0	0	0								
Games with 5+ Stl	0	0	0								
Double-Doubles	0	0	0								

#### FRANKLIN'S CAREER STATISTICS

									//////00							
Year	GP-GS	Min-Avg	FG-FGA	Pct	3FG-A	Pct	FT-FTA	Pct	Off-Def-TotAvg	PF-FO	Ast	TO	Blk	Stl	Pts	Avg
2019-2	0 5-0	5-1.0	0-0	.000	0-0	.000	0-0	.000	0-1-10.2	0-0	1	1	0	0	0	0.0
2020-2	21 18-0	98-5.4	10-22	.455	2-5	.400	1-4	.250	7-19-261.4	8-0	3	8	8	2	23	1.3
TOTAL	23-0	103-4.5	10-22	.455	2-5	.400	1-4	.250	7-20-271.2	8-0	4	9	8	2	23	1.0

#### AUBURN MEN'S BASKETBALL





#### CHRIS MOORE 6-6 • 240 Fr. • F West Memphis, Ark. (West Memphis HS)



**2020-21 (Freshman):** Appeared in 20 games off the bench ... second on the team with a 62.5 field-goal percentage (25 of 40) ... field-goal percentage ranks fifth in the SEC among players with 40 or more shot attempts ... scored in 16 of 20 games he's played in ... posted career-high 11 points on 4 of 4 shooting in win over Missouri on Jan. 26 ... pulled down four-plus rebounds in three games, including career-high six rebounds against Troy on Dec. 19.

HIGH SCHOOL AND PERSONAL: Labeled as a four-star prospect by Rivals and a three-star prospect by 247Sports and ESPN ... ranked as the 103rd player in the country by Rivals and 122nd by 247Sports ... tabbed as the No. 3 player out of the state of Arkansas by 247Sports and No. 5 by ESPN ... named the Arkansas Player of the Year following senior season ... played at West Memphis High School ... voted all-state four times, including a first team nod in his final campaign ... became the school's all-time leader in points and rebounds ... is the only player in school history to play four seasons on the varsity squad ... guided West Memphis to the Arkansas state championship game, averaging 18.7 points and 16.3 rebounds per game during the playoffs ... guided team to the No. 1 overall rank in Arkansas ... is a four-time all-conference player ... named the 5A East Player of the Year following junior season in which he averaged 17.2 points, 13 rebounds, 4.9 assists and 1.5 blocks per game while shooting 63 percent ... played for Woodz Elite in the Nike EYBL ... averaged 17.7 points, 6.1 rebounds, 1.3 assists and 1.1 blocks per game on the AAU circuit ... led team to No. 1 national ranking as a sophomore.

	CAREER HIGHS
Points	11 vs. Missouri (1/26/21)
Rebounds	6 vs. Troy (12/19/20)
Field Goals	4 (2x) last vs. Missouri (1/26/21)
Field Goals Att	5 vs. Troy (12/19/20)
3-Pt. Field Goals	3 vs. Missouri (1/26/21)
3-Pt. Field Goals Att	3 vs. Missouri (1/26/21)
Free Throws	3 vs. Saint Joseph's (11/26/20)
Free Throws Att	3 (2x) last at Baylor (1/30/21)
Assists	2 (2x) last vs. Georgia (2/2/21)
Blocks	1 (4x) last at Kentucky (2/13/21)
Steals	3 vs. Troy (12/19/20)
Minutes	16 (3x) last at Ole Miss (1/6/21)

	202	0-21	MOOR	RE G	AME-E	BY-C	SAI	ME			
Opp. Star	t Min.l	FG-A	3FG-A	FT-A	O-D-T	ΡF	А	ΤO	BLK	STL	PTS
Saint Joe's	13	2-2	0-0	3-3	2-0-2	1	2	1	0	0	7
Gonzaga	14	0-2	0-0	1-2	2-2-4	2	0	2	0	0	1
UCF	4	0-1	0-1	0-0	0-0-0	0	0	0	0	1	0
S. Alabama	13	2-4	1-2	0-0	2-3-5	1	0	3	1	1	5
Memphis	8	1-2	0-1	0-0	1-0-1	1	0	0	0	0	2
Texas So.	12	2-2	0-0	0-1	0-1-1	1	0	0	1	0	4
Troy	14	4-5	0-1	0-1	4-2-6	3	0	2	0	3	8
App. State	16	1-2	0-0	0-0	1-0-1	2	0	1	0	0	2
Arkansas	16	0-1	0-1	2-2	1-1-2	1	0	0	0	0	2
Texas A&M	12	0-1	0-0	0-0	0-0-0	1	0	0	0	0	0
Ole Miss	16	2-2	0-0	0-0	0-1-1	0	1	0	0	0	4
Alabama	3	0-0	0-0	0-0	0-1-1	0	0	2	0	0	0
Georgia	-dnp-										
Kentucky	-dnp-										
Arkansas	13	1-3	0-0	1-3	2-1-3	0	1	0	0	0	3
S. Carolina	10	1-1	0-0	0-0	1-0-1	2	1	0	0	0	2
Missouri	14	4-4	3-3	0-0	1-0-1	0	0	0	0	0	11
Baylor	7	1-1	0-0	2-3	2-0-2	0	0	0	0	0	4
Georgia	14	2-3	1-2	0-0	1-2-3	3	2	2	0	1	5
Ole Miss	8	0-0	0-0	0-0	0-0-0	1	1	0	1	0	0
Vanderbilt	11	1-3	1-2	0-0	1-0-1	2	0	3	0	0	3
Kentucky	8	1-1	0-0	0-0	2-0-2	1	1	0	1	0	2
Miss. State											

LSU

Florida Tennessee

Alabama

MOORE'S MISCELLANEOUS STATS											
	2020-21	Career									
Games with 10+ Pts	1	1									
Games with 20+ Pts	0	0									
Games 5+ 3s	0	0									
Games with 5+ Reb	2	2									
Games with 10+ Reb	0	0									
Games with 5+ Ast	0	0									
Games with 10+ Ast	0	0									
Games with 5+ Blk	0	0									
Games with 5+ Stl	0	0									
Double-Doubles	0	0									

#### **MOORE'S CAREER STATISTICS**

					-											
Year	GP-GS	Min-Avg	FG-FGA	Pct	3FG-A	Pct	FT-FTA	Pct	Off-Def-TotAvg	PF-FO	Ast	TO	Blk	Stl	Pts	Avg
2020-2	21 20-0	214-10.7	25-40	.625	6-13	.462	9-15	.600	23-14-371.9	22-0	9	16	4	6	65	3.3
TOTAL	20-0	214-10.7	25-40	.625	6-13	.462	9-15	.600	23-14-371.9	22-0	9	16	4	6	65	3.3

#### AUBURN MEN'S BASKETBALL

#WAREAGLE

10

JT THOR 6-10 • 205 Fr. • F Anchorage, Alaska (Norcross HS)



**2020-21 (Freshman):** Started all 22 games as a freshman ... scored in double figures 11 times, including seven of his last 11 games ... posted career-high 24 points with nine rebounds against Kentucky on Feb. 13 ... averaging 11 points, six rebounds and 1.7 blocks per game since Sharife Cooper entered the lineup ... posted career highs in rebounds (9) and blocks (4) against Alabama on Jan. 9 ... became just the third Division 1 player and only freshman to record 15 points, nine rebounds, four blocks, three assists and two assists in a game this season ... blocked a shot in 13 of his last 17 games and has nine games with two-plus blocks on the season ... 26 total blocks is seventh in the SEC and second among all SEC freshmen ... pulled down five-plus rebounds in 10 of his last 13 games ... one of only four freshmen in the country with at least 200 points, 100 rebounds and 25 blocks this season ... third on the team with 49 free throws made and fourth in free throw percentage (74.2) ... became the only freshman in the the last decade to have at least 24 points and nine rebounds in a road game at Rupp Arena.

HIGH SCHOOL AND PERSONAL: Consensus four-star prospect ... ranked as the No. 45 player in the country by ESPN, No. 51 overall by 247Sports and No. 56 nationally by Rivals ... tabbed as the third-best player in the state of Georgia by ESPN and No. 4 by 247Sports ... labeled as the No. 8 power forward by 247Sports and ESPN and the No. 10 power forward by Rivals ... earned all-state honors from the Georgia Athletic Coaches Association and all-county honors from the Daily Post and the Gwinnett Tipoff Club ... played for Norcross High School and averaged a team-best 14.9 points per game to go along with 6.6 rebounds per contest ... was born in Nebraska, grew up in Alaska and played two seasons at Huntington Prep (W.Va.) before transferring to Norcross for final high school season ... averaged 8.6 points, 6.4 rebounds and 1.7 blocks between the Nike and adidas circuits ... didn't start playing basketball until the seventh grade.

	CAREER HIGHS
Points	24 at Kentucky (2/13/21)
Rebounds	9 (2x) last at Kentucky (2/13/21)
Field Goals	8 at Kentucky (2/13/21)
Field Goals Att.	11 at Kentucky (2/13/21)
3-Pt. Field Goals	5 at Kentucky (2/13/21)
3-Pt. Field Goals Att	6 at Kentucky (2/13/21)
Free Throws	7 vs. Gonzaga (11/27/20)
Free Throws Att	7 (2x) last vs. Alabama (1/9/21)
Assists	4 vs. South Alabama (12/4/20)
Blocks	4 (2x) last vs. Missouri (1/26/21)
Steals	3 (3x) last at Arkansas (1/20/21)
Minutes	29 at Texas A&M (1/2/21)

		20	20-21	ITHO	R GA	ME-B)	(-G/	٩M	E			
Opp. Sta	rt	Min.	FG-A	3FG-A	FT-A	O-D-T	ΡF	А	ΤO	BLK	STL	PTS
Saint Joe's	*	16	2-6	1-4	2-4	1-0-1	5	0	3	0	0	7
Gonzaga	*	16	2-4	0-2	7-7	1-2-3	3	2	3	0	1	11
UCF	*	17	1-6	0-4	1-2	1-0-1	3	1	4	0	0	3
S. Alabama	*	27	3-6	2-4	2-2	1-3-4	1	4	1	0	1	10
Memphis	*	18	3-7	1-2	0-1	0-3-3	2	0	2	0	0	7
Texas So.	*	24	2-6	0-1	3-4	5-2-7	1	0	0	2	3	7
Troy	*	20	4-6	0-1	2-2	0-2-2	1	0	1	2	1	10
App. State	*	24	2-4	1-2	1-2	0-2-2	0	1	2	1	0	6
Arkansas	*	19	1-4	0-2	3-6	2-1-3	1	2	0	2	0	5
Texas A&M	*	29	5-8	0-1	0-0	2-3-5	2	1	2	0	1	10
Ole Miss	*	25	3-9	1-2	2-3	2-3-5	2	1	1	0	1	9
Alabama	*	24	4-7	1-3	6-7	1-8-9	3	2	0	4	3	15
Georgia	*	16	3-3	1-1	4-7	0-8-8	4	1	1	0	0	11
Kentucky	*	23	2-9	0-4	2-2	3-3-6	3	0	1	1	2	6
Arkansas	*	25	3-8	1-3	5-6	2-3-5	2	0	3	2	3	12
S. Carolina	*	23	5-10	1-2	3-3	3-4-7	2	0	0	2	0	14
Missouri	*	28	4-9	3-5	1-2	0-5-5	1	0	1	4	0	12
Baylor	*	25	6-9	1-3	0-0	1-3-4	3	0	1	2	1	13
Georgia	*	25	2-7	0-3	0-0	2-2-4	1	1	1	0	0	4
Ole Miss	*	28	3-8	0-2	2-3	1-2-3	2	2	2	1	1	8
Vanderbilt	*	21	1-6	0-2	0-0	1-5-6	1	0	1	1	0	2
Kentucky	*	28	8-11	5-6	3-3	4-5-9	3	1	1	2	1	24
Miss. State												

LSU

Florida

Tennessee

Alabama

THOR'S MISCELLANEOUS ST	ATS	
	2020-21	Career
Games with 10+ Pts	11	11
Games with 20+ Pts	1	1
Games 5+3s	1	1
Games with 5+ Reb	11	11
Games with 10+ Reb	0	0
Games with 5+ Ast	0	0
Games with 10+ Ast	0	0
Games with 5+ Blk	0	0
Games with 5+ Stl	0	0
Double-Doubles	0	0

#### THOR'S CAREER STATISTICS

Year	GP-GS	Min-Avg	FG-FGA	Pct	3FG-A	Pct	FT-FTA	Pct	Off-Def-TotAvg	PF-FO	Ast	TO	Blk	Stl	Pts	Avg
2020-2	1 22-22	490-22.3	69-153	.451	19-59	.322	49-66	.742	33-69-1024.6	46-1	19	31	26	19	206	9.4
TOTAL	22-22	490-22.3	69-153	.451	19-59	.322	49-66	.742	33-69-1024.6	46-1	19	31	26	19	206	9.4



#### **BABATUNDE AKINGBOLA**

6-10 • 245 So. • C Ogun, Nigeria (McEachern HS)



**2020-21 (Sophomore):** Appeared in all 22 games off the bench ... ranks 14th in the SEC with 1.09 blocks per game ... blocked a shot in 14 games, including five games with two or more blocked shots ... swatted a career-high five shots in only eight minutes against Missouri on Jan. 26 ... only player in the country to have at least five blocks in eight or fewer minutes this season and one of just five players to accomplish the feat in the last decade ... third on the team with a 52.9 field-goal percentage (18 of 34) ... set career highs in points (7), rebounds (8), and minutes played (26) in season opener against St. Joseph's. on Nov. 26 ... grabbed two or more rebounds in nine of his last 11 games.

**2019-20 (Freshman):** Averaged 0.2 points, 0.3 rebounds and 0.4 blocks in 2.3 minutes per game ... appeared in 13 games off the bench, including five in SEC play ... blocked a pair of shots in the first minute his career minute at South Alabama (Nov. 12) ... pulled down a pair of rebounds in five minutes of action vs. New Mexico (Nov. 25) ... scored his first career points with a dunk against Lipscomb (Dec. 29) ... saw a career-high six minutes in regular-season finale at Tennessee (March 7) and blocked a shot.

HIGH SCHOOL AND PERSONAL DATA: Labeled as a four-star prospect by Rivals and a three-star by 247Sports and ESPN ... tabbed as the No. 15 player in Georgia by 247Sports and ESPN ... played at McEachern High School ... was a two-time all-state selection ... team made the Final Four ... averaged 6.0 points, 6.1 rebounds, 3.0 blocks and 1.1 assists per game ... competed with Athletes of Tomorrow on the Nike EYBL circuit ... had 70 rebounds to go along with 27 blocks and shot 56 percent from the floor in 10 games for AOT during Nike 17U circuit ... led team to third-place finish at the 45th annual City of Palms Classic ... son of Akintayo and Temitayo Akingbola ... has four sisters: Yinka, Laide, Kemi and Lola ... goes by the nickname "Stretch" ... enrolled in the Harbert College of Business.

	CAREER HIGHS
Points	7 vs. Saint Joseph's (11/26/20)
Rebounds	8 vs. Saint Joseph's (11/26/20)
Field Goals	2 (5x) last at Georgia (1/13/21)
Field Goals Att	4 at UCF (11/30/20)
3-Pt. Field Goals	1 vs. Saint Joseph's (11/26/20)
3-Pt. Field Goals Att	1 (4x) last at Georgia (1/13/21)
Free Throws	2 (3x) last vs. Memphis (12/12/20)
Free Throws Att	5 vs. Saint Joseph's (11/26/20)
Assists	2 vs. Appalachian State (12/22/20)
Blocks	5 vs. Missouri (1/26/21)
Steals	2 (2x) last vs. Memphis (12/12/20)
Minutes	26 vs. Saint Joseph's (11/26/20)

2	020-	21 AK	INGB	OLA	GAME	-BY	′-G	AM	E		
Opp. Start	Min.	FG-A3	3FG-A	FT-A	O-D-T	ΡF	А	TO	BLK	STL	PTS
Saint Joe's	26	2-3	1-1	2-5	5-3-8	4	1	1	3	2	7
Gonzaga	19	2-3	0-1	0-1	2-2-4	2	0	2	1	0	4
UCF	21	1-4	0-0	2-3	4-1-5	2	0	2	1	0	4
S. Alabama	12	1-1	0-0	0-0	0-0-0	1	0	0	1	0	2
Memphis	17	1-2	0-1	2-2	1-1-2	2	0	1	1	2	4
Texas So.	12	1-1	0-0	0-0	0-0-0	2	0	2	0	0	2
Troy	12	2-3	0-0	1-2	0-1-1	1	0	0	1	0	5
App. State	17	0-3	0-0	0-1	1-2-3	2	2	0	0	1	0
Arkansas	13	1-1	0-0	0-0	0-1-1	3	0	0	3	0	2
Texas A&M	13	2-2	0-0	0-2	1-0-1	0	0	1	1	0	4
Ole Miss	8	0-0	0-0	0-0	0-0-0	3	0	1	1	0	0
Alabama	5	0-1	0-0	0-0	0-2-2	2	0	0	0	0	0
Georgia	16	2-3	0-1	0-0	2-3-5	3	0	1	2	0	4
Kentucky	7	0-0	0-0	0-0	1-1-2	4	0	0	0	0	0
Arkansas	10	1-1	0-0	0-1	2-2-4	0	0	1	2	0	2
S. Carolina	12	1-2	0-0	0-0	0-2-2	1	0	0	1	1	2
Missouri	8	1-1	0-0	1-2	1-3-4	2	0	2	5	1	3
Baylor	7	0-0	0-0	0-2	2-1-3	1	0	0	0	0	0
Georgia	9	0-0	0-0	0-0	1-1-2	2	0	2	0	1	0
Ole Miss	7	0-0	0-0	0-0	0-1-1	3	0	0	0	0	0
Vanderbilt	8	0-1	0-0	0-0	1-1-2	2	0	0	0	0	0
Kentucky	11	0-2	0-0	0-0	1-0-1	2	0	0	1	0	0
Miss. State											

LSU

Florida

Tennessee Alabama

AKINGBOLA'S MISCELLANEOUS STATS												
	2019-20	2020-21	Career									
Games with 10+ Pts	0	0	0									
Games with 20+ Pts	0	0	0									
Games 5+3s	0	0	0									
Games with 5+ Reb	0	3	3									
Games with 10+ Reb	0	0	0									
Games with 5+ Ast	0	0	0									
Games with 10+ Ast	0	0	0									
Games with 5+ Blk	0	1	1									
Games with 5+ Stl	0	0	0									
Double-Doubles	0	0	0									

#### **AKINGBOLA'S CAREER STATISTICS**


									•							
Year	GP-GS	Min-Avg	FG-FGA	Pct	3FG-A	Pct	FT-FTA	Pct	Off-Def-TotAvg	PF-FO	Ast	TO	Blk	Stl	Pts	Avg
2019-2	20 13-0	30-2.3	1-4	.250	0-1	.000	0-0	.000	1-3-40.3	7-0	2	3	5	0	2	0.2
2020-	21 22-0	260-11.8	18-34	.529	1-4	.250	8-21	.381	25-28-532.4	43-0	4	14	24	8	45	2.0
TOTAL	. 35-0	290-8.3	19-38	.500	1-5	.200	8-21	.381	26-31-571.6	50-0	6	17	29	8	47	1.3

#### #WAREAGLE

22

#### ALLEN FLANIGAN 6-6 • 215 So. • G Little Rock, Ark.

(Parkview Magnet HS)



2020-21 (Sophomore): Started all 22 games and taken over as one of the team's primary scoring options ... arguably one of the most improved players in the SEC ... second on the team and 13th in the conference with 14.3 points per game ... averaging 15.7 points per game on 53.1 percent shooting (51 of 96) in Auburn Arena ... scored in double figures in 19 of team's 22 games, including four games with 20 or more points ... put up a career high 24 points against South Carolina on Jan. 23 ... averaging 14.9 points, 5.7 rebounds and 2.9 assists per game in league play, putting him in the top 20 among SEC players in every category ... shooting 48.1 percent (62 of 129) from the field in SEC play, sixth-best in the conference among those with 100 or more shot attempts ... posted first career double-double with 19 points and 10 rebounds vs. Arkansas on Dec. 28 ... ranks top 10 in the SEC in points (314), field goals made (101) and assists (63) and top 15 in rebounds (117) ... leads the team in rebounds (117) and steals (20) and is second with 63 assists ... knocked down 36 3-pointers, tied for 11th-most in the SEC ... second on the team and tied for fifth in the conference with 76 free throws made ... shooting 82 percent (50 of 61) from the charity stripe in league play ... one of three underclassmen in the country with at least 300 points, 100 rebounds and 60 assists.

**2019-20 (Freshman):** Averaged 3.2 points, 2.7 rebounds, 0.4 assists and 0.3 steals in 13.7 minutes per game ... appeared in all 31 games ... earned first career start at Missouri (Feb. 15) ... third-best rebounding guard on the team at 2.7 boards per contest ... pulled down at least four rebounds 10 times, including seven times in SEC play ... was a perfect 4-for-4 and scored eight points in 12 minutes vs. Furman (Dec. 5) ... recorded career-highs in points (12) and rebounds (6) against Georgia (Jan. 11) ... matched career high with six boards in home win vs. Alabama (Feb. 12) ... followed up with six rebounds and hit season-best five free throws at Missouri (Feb. 15) ... posted nine points and five rebounds in 22 minutes at Tennessee (March 7).

HIGH SCHOOL AND PERSONAL DATA: Labeled as a four-star by ESPN and a three-star by Rivals and 247Sports ... selected as the No. 1 player in Arkansas by ESPN and No. 3 by 247Sports ... attended Parkview Magnet High School where he played for his grandfather and local legend Alfred Flanigan ... won two state championships ... named the 5A Gatorade Arkansas Player of the Year ... also chosen as the district's top athlete ... played for the Joe Johnson Hawks in the adidas Gauntlet circuit, averaging 8.4 points, 3.6 rebounds and 1.2 assists per game ... led Hawks to 21-5 record and age division title in the Real Deal in the Rock ... son of Wes and Katrina Flanigan ... has two siblings: Collin and Mike ... father, Wes, was a four-year starter at point guard at Auburn from 1993-97 and is in the top 25 in program history with 1,228 career points ... father, Wes, was also an All-SEC selection in 1996 and is currently an assistant coach at Auburn ... enrolled in the College of Education.

	CAREER HIGHS
Points	24 at South Carolina (1/23/21)
Rebounds	10 vs. Arkansas (12/30/20)
Field Goals	8 at Kentucky (2/13/21)
Field Goals Att	14 (2x) last at Baylor (1/30/21)
3-Pt. Field Goals	4 (4x) last at South Carolina (1/23/21)
3-Pt. Field Goals Att	7 (3x) last at Texas A&M (1/2/21)
Free Throws	8 vs. Kentucky (1/16/21)
Free Throws Att	8 (3x) last at Vanderbilt (2/9/21)
Assists	6 (2x) last at Baylor (1/30/21)
Blocks	1 (7x) last vs. Alabama (1/9/21)
Steals	4 at Arkansas (1/20/21)
Minutes	36 at Texas A&M (1/2/21)

	2	2020	-21 F	LANIG	AN (	GAME	-BY	-G/	٩ME			
Opp. Sta	art	Min.	FG-A	3FG-A	FT-A	O-D-T	ΡF	А	TO	BLK	STL	PTS
Saint Joe's	*	35	3-8	0-2	6-7	3-2-5	4	2	1	0	0	12
Gonzaga	*	30	7-11	4-7	2-3	1-4-5	0	1	1	0	1	20
UCF	*	31	1-6	1-5	0-1	1-6-7	2	3	3	0	1	3
S. Alabama	*	23	5-8	4-6	0-0	1-1-2	1	2	2	0	2	14
Memphis	*	32	5-10	1-5	5-8	1-3-4	0	1	0	0	1	16
Texas So.	*	25	6-12	2-6	4-7	1-2-3	2	0	0	0	2	18
Troy	*	26	4-7	1-4	5-5	0-3-3	3	4	7	1	0	14
App. State	*	31	5-8	3-6	0-0	1-5-6	2	6	1	0	0	13
Arkansas	*	30	6-11	3-7	4-5	3-7-10	3	3	5	0	0	19
Texas A&M	*	36	6-11	4-7	0-0	0-3-3	1	4	6	0	2	16
Ole Miss	*	35	2-8	0-4	0-0	1-5-6	1	5	8	1	2	4
Alabama	*	35	6-12	3-6	4-5	3-5-8	2	4	3	1	1	19
Georgia	*	26	4-8	1-4	2-2	0-4-4	4	3	1	0	0	11
Kentucky	*	32	6-14	1-3	8-8	3-6-9	2	1	2	0	0	21
Arkansas	*	25	2-7	0-4	3-4	0-4-4	4	1	4	0	4	7
S. Carolina	*	33	7-12	4-6	6-6	2-4-6	3	4	4	1	1	24
Missouri	*	26	3-8	0-3	5-6	0-4-4	3	3	3	0	0	11
Baylor	*	34	3-14	1-6	4-6	1-7-8	1	6	5	0	1	11
Georgia	*	29	4-8	0-3	4-6	0-4-4	4	2	3	0	0	12
Ole Miss	*	29	6-8	2-3	2-4	1-3-4	3	2	5	0	2	16
Vanderbilt	*	29	2-9	0-2	6-8	0-7-7	2	5	5	0	2	10
Kentucky	*	31	8-13	1-5	6-7	0-5-5	2	0	5	0	0	23
Miss. State												

LSU

Florida

Tennessee Alabama


FLANIGAN'S MISCELLANEOUS STATS												
2019-20 2020-21 Career												
Games with 10+ Pts	1	18	19									
Games with 20+ Pts	0	4	4									
Games 5+ 3s	0	0	0									
Games with 5+ Reb	6	12	18									
Games with 10+ Reb	0	1	1									
Games with 5+ Ast	0	4	4									
Games with 10+ Ast	0	0	0									
Games with 5+ Blk	0	0	0									
Games with 5+ Stl	0	0	0									
Double-Doubles	0	1	1									

#### FLANIGAN'S CAREER STATISTICS

Year	GP-GS	Min-Avg	FG-FGA	Pct	3FG-A	Pct	FT-FTA	Pct	Off-Def-TotAvg	PF-FO	Ast	TO	Blk	Stl	Pts	Avg
2019-2	0 31-3	429-13.8	39-99	.394	5-35	.143	17-37	.459	24-59-832.7	52-0	11	25	4	8	100	3.2
2020-2	21 22-22	652-29.6	101-213	.474	36-104	.346	76-98	.776	23-94-1175.3	52-0	63	75	5	20	314	14.3
TOTAL	53-25	1081-20.4	140-312	.449	41-139	.295	93-135	.689	47-153-2003.8	104-0	74	100	9	28	414	7.8



#### JAYLIN WILLIAMS 6-8 • 230 So. • F Nahunta, Ga. (Brantley County HS)



**2020-21 (Sophomore):** Joined the starting lineup this year, starting all 22 games ... fourth on the team with 10.7 points per game ... scored a career-high 24 points against Ole Miss on Jan. 6 ... scored in double figures 12 times, including eight games with 15 or more points and two games with 20-plus points ... posted first career double-double with 18 points and 11 rebounds against St. Joseph's on Nov. 26 ... 11 boards was a career high ... shooting 51.9 percent (95 of 183) from the field, which ranks second in the SEC among players who have attempted 150 or more shots ... leads the team in blocks (33) and is third in assists (50) ... has a block or steal in 20 of 22 games ... blocked two or more shots in 12 games, including eight of his last 11... five blocked shots against Georgia on Jan. 13 was a new career high ... ranks fifth in the SEC with 33 blocks and seventh in blocks per game (1.50) ... one of only four players in the country with at least 50 assists, 30 blocks and 15 steals.

**2019-20 (Freshman):** Averaged 2.4 points, 1.8 rebounds, 0.4 assists, 0.4 blocks and 0.4 assists in 7.1 minutes per game ... appeared in 14 games off the bench, including eight in SEC play ... was top contributor off the bench in the final five games of the season, averaging 4.2 points and three rebounds per game while shooting at 53 percent clip in 13 minutes per contest ... recorded first career block in first career game vs. Colgate (Nov. 18) ... made career-long outing with 16 minutes and pulled down six rebounds to go along with two steals and an assist at Georgia (Feb. 19) ... scored career-high eight points and added three steals vs. Tennessee (Feb. 22) ... knocked down first career 3-pointer at Kentucky (Feb. 29).

**HIGH SCHOOL AND PERSONAL DATA:** Labeled as a four-star by both Rivals and 247Sports ... tabbed as the No. 109 prospect nationally by Rivals and No. 120 by 247Sports ... selected as the No. 4 player in the state of Georgia by 247Sports ... played for Brantley County High School where he was a First Team All-State selection as a junior and a senior ... averaged 25 points and 14 rebounds per game ... also played football as a wide receiver ... played for Game Elite on the adidas circuit, averaging 11.9 points, 4.9 rebounds and 1.9 assists while shooting 63 percent from the floor ... produced stat lines of 31 points, 14 assists and 11 rebounds, as well as 27 points, 13 rebounds and four blocks for Game Elite ... son of Shantel Williams ... is an only child ... enrolled in the College of Education.

	CAREER HIGHS
Points	24 at Ole Miss (1/6/21)
Rebounds	11 vs. Saint Joseph's (11/26/20)
Field Goals	9 vs. Georgia (2/2/21)
Field Goals Att	14 (2x) last vs. Georgia (2/2/21)
3-Pt. Field Goals	6 at Ole Miss (1/6/21)
3-Pt. Field Goals Att	10 at Ole Miss (1/6/21)
Free Throws	4 at Ole Miss (1/6/21)
Free Throws Att	4 (4x) last vs. Missouri (1/26/21)
Assists	8 vs. Memphis (12/12/20)
Blocks	5 at Georgia (1/13/21)
Steals	3 vs. Tennessee (2/22/20)
Minutes	37 vs. Saint Joseph's (11/26/20)

		2020	-21 V	VILLIA	MS (	GAME-	-BY-	G/	ME			
Opp. Sta	rt	Min.	FG-A	3FG-A	FT-A	O-D-T	ΡF	А	TO	BLK	STL	PTS
Saint Joe's	*	37	8-13	1-3	1-3	3-8-11	1	3	5	1	2	18
Gonzaga	*	21	0-3	0-1	0-0	1-1-2	4	0	1	2	1	0
UCF	*	24	3-5	0-1	2-4	2-6-8	2	2	1	2	1	8
S. Alabama	*	31	5-8	2-3	1-4	0-4-4	4	4	2	1	1	13
Memphis	*	27	3-8	0-2	0-0	1-2-3	4	8	1	2	0	6
Texas So.	*	27	6-12	0-4	3-4	2-4-6	0	0	2	2	2	15
Troy	*	17	5-6	1-2	0-0	0-6-6	3	2	3	0	2	11
App. State	*	24	6-12	3-8	0-1	1-3-4	2	1	0	1	0	15
Arkansas	*	30	5-8	2-2	1-4	1-1-2	2	2	5	0	0	13
Texas A&M	*	20	1-3	1-3	0-0	1-1-2	3	7	2	0	2	3
Ole Miss	*	30	7-14	6-10	4-4	1-3-4	3	4	3	0	2	24
Alabama	*	21	2-6	0-4	0-0	0-1-1	4	0	4	2	0	4
Georgia	*	33	5-7	0-1	1-2	1-3-4	2	0	2	5	1	11
Kentucky	*	27	3-7	1-3	0-0	0-1-1	3	2	2	2	1	7
Arkansas	*	24	1-5	0-2	0-0	1-3-4	2	2	0	2	0	2
S. Carolina	*	24	8-12	2-3	0-0	2-5-7	2	2	1	0	0	18
Missouri	*	23	0-4	0-1	3-4	0-7-7	4	3	0	2	1	3
Baylor	*	30	7-10	3-6	0-0	3-5-8	4	2	0	2	0	17
Georgia	*	32	9-14	2-5	1-1	2-3-5	0	0	1	3	0	21
Ole Miss	*	28	6-11	4-7	0-0	3-3-6	2	3	0	1	1	16
Vanderbilt	*	29	2-7	0-3	0-0	3-7-10	4	2	5	1	0	4
Kentucky	*	27	3-8	1-4	0-0	2-2-4	3	1	2	2	0	7
Miss. State												

LSU

Florida

Tennessee Alabama

WILLIAMS' MISCELLANEOUS STATS											
	2019-20	2020-21	Career								
Games with 10+ Pts	0	12	12								
Games with 20+ Pts	0	2	2								
Games 5+3s	0	1	1								
Games with 5+ Reb	2	10	12								
Games with 10+ Reb	0	2	2								
Games with 5+ Ast	0	2	2								
Games with 10+ Ast	0	0	0								
Games with 5+ Blk	0	1	1								
Games with 5+ Stl	0	0	0								
Double-Doubles	0	1	1								

#### WILLIAMS' CAREER STATISTICS

	WILLIAMS CARLER STATISTICS															
Year	GP-GS	Min-Avg	FG-FGA	Pct	3FG-A	Pct	FT-FTA	Pct	Off-Def-TotAvg	PF-FO	Ast	TO	Blk	Stl	Pts	Avg
2019-2	20 14-0	100-7.1	15-28	.536	1-9	.111	3-3	1.000	8-17-251.8	12-0	6	6	5	6	34	2.4
2020-	21 22-22	575-26.1	95-183	.519	29-78	.372	17-31	.548	30-79-1095.0	58-0	50	42	33	17	236	10.7
TOTAL	. 36-22	675-18.8	110-211	.521	30-87	.345	20-34	.588	38-96-1343.7	70-0	56	48	38	23	270	7.5



#### JUSTIN POWELL 6-6 • 205 Fr. • G Prospect, Ky. (North Oldham HS)



**2020-21 (Freshman):** Played in the first 10 games with seven starts ... missed the last 11 games due to injury ... tied Auburn record with 26 points in his home debut against South Alabama on Dec. 4 ... scored 26 in back-to-back games vs. South Alabama and Memphis ... one of four freshmen in the SEC to score 20 or more points in a game twice this season ... currently third on the team with 11.7 points per game ... leads the team in rebounds per game (6.1) and second in assists per game (4.7) ... pulled down six or more rebounds in seven of 10 games he's played in ... shooting 76.5 percent (26-34) from the free throw line, good for third on the team.

**HIGH SCHOOL AND PERSONAL:** Labeled as a four-star prospect by ESPN and a three-star prospect by 247Sports and Rivals ... tabbed as the No. 76 player in the country by ESPN and No. 151 by 247Sports ... selected as the top player from the state of Kentucky by ESPN and the second ranked by 247Sports ... tabbed all-state and all-league as a senior after averaging 24.7 points and 8.7 rebounds per game ... also shot 59 percent from the floor ... was named MVP of King of Bluegrass Holiday Classic ... played two years at Trinity High School in Louisville before transferring to Montverde Academy in Florida ... played with Indy Heat in the Nike EYBL circuit ... averaged 13.2 points and shot 50 percent from the floor including 55 percent from 3 ... also averaged 2.8 rebounds and 2.6 assists.

	CAREER HIGHS
Points	26 (2x) last vs. Memphis (12/12/20)
Rebounds	8 (2x) last vs. Appalachian State (12/22/20)
Field Goals	9 vs. Memphis (12/12/20)
Field Goals Att.	13 vs. Memphis (12/12/20)
3-Pt. Field Goals	7 vs. South Alabama (12/4/20)
3-Pt. Field Goals Att	9 vs. South Alabama (12/4/20)
Free Throws	6 vs. Saint Joseph's (11/26/20)
Free Throws Att	6 (3x) last vs. Memphis (12/12/20)
Assists	9 (2x) last vs. Arkansas (12/30/20)
Blocks	<u>_</u>
Steals	2 (3x) last at Texas A&M (1/2/21)
Minutes	33 (2x) last vs. Arkansas (12/30/20)

		202	0-21	POWE	LL G	AME-I	BY-0	GA	ME			
Opp. Sta	rt	Min.	FG-A	3FG-A	FT-A	O-D-T	ΡF	А	ΤO	BLK	STL	PTS
Saint Joe's		28	4-10	3-5	6-6	1-6-7	1	0	0	0	0	17
Gonzaga		22	3-8	1-3	0-0	1-5-6	0	3	2	0	1	7
UCF		24	3-11	1-7	1-4	0-7-7	4	3	3	0	2	8
S. Alabama	*	31	7-9	7-9	5-6	0-4-4	2	9	1	0	0	26
Memphis	*	33	9-13	4-6	4-6	1-7-8	0	2	5	0	1	26
Texas So.	*	32	6-11	1-4	2-2	2-5-7	1	6	3	0	0	15
Troy	*	23	1-4	1-1	0-0	0-4-4	1	8	1	0	0	3
App. State	*	32	2-5	1-2	4-5	1-7-8	0	5	3	0	1	9
Arkansas	*	33	1-8	0-3	2-3	2-4-6	2	9	7	0	2	4
Texas A&M	*	21	0-5	0-3	2-2	1-3-4	0	2	1	0	2	2
Ole Miss	-	dnp-										
Alabama	-	dnp-										
Georgia	-	dnp-										
Kentucky	-	dnp-										
Arkansas	-(	dnp-										
S. Carolina	-	dnp-										
Missouri	-	dnp-										
Baylor	-	dnp-										
Georgia	-	dnp-										
Ole Miss	-	dnp-										
Vanderbilt	-	dnp-										
Kentucky	-(	dnp-										
Miss. State												
LSU												
Florida												
Tennessee												
Alabama												

POWELL'S MISCELLANEOUS STATS										
	2020-21	Career								
Games with 10+ Pts	4	4								
Games with 20+ Pts	2	2								
Games 5+3s	1	1								
Games with 5+ Reb	7	7								
Games with 10+ Reb	0	0								
Games with 5+ Ast	5	5								
Games with 10+ Ast	0	0								
Games with 5+ Blk	0	0								
Games with 5+ Stl	0	0								
Double-Doubles	0	0								


#### **POWELL'S CAREER STATISTICS**

Year	GP-GS	Min-Avg	FG-FGA	Pct	3FG-A	Pct	FT-FTA	Pct	Off-Def-TotAvg	PF-FO	Ast	TO	Blk	Stl	Pts	Avg
2020-2	1 10-7	275-27.5	36-84	.429	19-43	.442	26-34	.765	9-52-616.1	11-0	47	26	0	9	117	11.7
TOTAL	10-7	275-27.5	36-84	.429	19-43	.442	26-34	.765	9-52-616.1	11-0	47	26	0	9	117	11.7



## **DEVAN CAMBRIDGE**

6-6 • 215 So. • G Nashville, Tenn. (Hillcrest Prep)



**2020-21 (Sophomore):** Appeared in all 22 games with 14 starts ... scored in double figures 11 times, including eight of his last 11 games ... averaging 9.9 points per game in that span ... posted season-high 16 points against Ole Miss on Feb. 6 ... scoring 10.0 points per game in Auburn Arena where he's shooting 39.2 percent from 3 and 45.8 percent from the field ... third on the team with 30 3-pointers made ... posted first career double-double with 13 points and a career-high 10 rebounds against St. Joseph's on Nov. 26 ... blocked a career-high five shots in win over Georgia on Jan. 13 ... with Jaylin Williams, only set of teammates in Division I to block at least five shots in the same game this season.

**2019-20 (Freshman):** Averaged 4.2 points, 2.3 rebounds, 0.4 blocks and 0.4 steals in 13.2 minutes per game ... played in all 31 games off the bench ... led team in blocks and steals three times and scoring once ... played 10-plus minutes 17 times ... was team's second-best three-point shooter at 37 percent (27-of-73) ... scored career-high 26 points on 10-of-14 shooting vs. South Carolina (Jan. 22) ... 26 points were the most points scored by an Auburn freshman since Danjel Purifoy scored 27 points in back-to-back games in 2016 ... knocked down career-high seven 3-pointers en route to 21 points against LSU (Feb. 8) ... scored four or more points in 12 games and had at least eight points in four of his last eight games ... pulled down four or more rebounds in seven games with five heading into SEC play ... racked up a block or a steal 15 times ... named to AD Honor Roll after maintaining a 3.5 or higher combined GPA for the previous spring and fall semesters.

**HIGH SCHOOL AND PERSONAL DATA:** Labeled as a three-star by both Rivals and 247Sports ... tabbed as the No. 8 player in the state of Arizona by 247Sports ... averaged 13 points, 6.5 rebounds, 2.3 blocks and 1.7 steals in 22 games during senior season for Hillcrest Prep in Phoenix, Ariz ... Shot 49 percent from the field, including 38 percent from three ... played on the Nike EYBL circuit with Athletes of Tomorrow, averaging 15.1 points, 5.1 rebounds, 1.3 assists and 1.3 blocks per game in 13 games ... son of Desmond Cambridge and Teon Cotton ... has six siblings: Desmond Jr., Jaloni, Jasiah, Jordyn and Kennedy ... father, Desmond Sr., was an all-conference player at Alabama A&M where he set the NCAA record for steals in a season with 160 – a record that still stands after the 2018-19 season – while also averaging 20.7 points per game ... brother, Desmond Jr., is a junior on the basketball team at Nevada ... enrolled in the College of Education.

R HIGHS
26 vs. South Carolina (1/22/20)
10 vs. Saint Joseph's (11/26/20)
10 vs. South Carolina (1/22/20)
14 vs. South Carolina (1/22/20)
7 vs. LSU (2/8/20)
11 vs. South Alabama (12/4/20)
4 (3x) last vs. Ole Miss (2/6/21)
8 vs. Saint Joseph's (11/26/20)
3 at Baylor (1/30/21)
5 at Georgia (1/13/21)
3 (3x) last vs. Georgia (2/2/21)
38 vs. Ole Miss (2/6/21)

	2	020-	21 C A	MBRI	DGE	GAME	-B)	<b>/-</b> G	AM	E		
Opp. Sta	rt	Min.	FG-A	3FG-A	FT-A	O-D-T	ΡF	А	ΤO	BLK	STL	PTS
Saint Joe's	*	30	4-12	1-9	4-8	2-8-10	2	2	2	0	0	13
Gonzaga	*	21	2-8	2-5	0-0	0-1-1	1	1	3	0	3	6
UCF	*	18	2-9	0-3	0-2	2-2-4	0	1	2	0	0	4
S. Alabama	*	23	4-11	4-11	0-2	1-1-2	1	2	2	0	2	12
Memphis	*	21	2-7	0-4	0-1	1-0-1	2	0	1	0	0	4
Texas So.	*	26	2-7	1-5	3-7	0-3-3	2	0	0	0	0	8
Troy	*	19	2-6	2-4	0-0	0-1-1	1	0	1	0	0	6
App. State	*	15	0-4	0-4	0-0	2-2-4	1	0	1	0	0	0
Arkansas	*	21	5-6	5-6	0-0	0-4-4	3	0	0	0	1	15
Texas A&M	*	28	3-8	1-5	2-2	0-6-6	3	2	2	0	1	9
Ole Miss	*	32	2-10	0-5	0-0	2-3-5	2	1	2	0	1	4
Alabama		25	4-6	1-3	1-1	0-2-2	3	1	2	1	0	10
Georgia		26	6-10	1-4	1-1	2-2-4	1	1	4	5	3	14
Kentucky		26	5-8	3-5	0-0	2-3-5	3	0	1	1	2	13
Arkansas		24	0-3	0-3	1-2	0-1-1	1	2	1	0	0	1
S. Carolina		19	4-8	2-5	0-0	1-2-3	1	0	0	0	1	10
Missouri		28	3-5	0-2	2-2	1-4-5	1	0	1	1	0	8
Baylor		26	4-11	0-4	2-2	2-2-4	0	3	2	0	0	10
Georgia		19	3-7	2-4	4-5	0-2-2	3	1	0	1	3	12
Ole Miss	*	38	5-12	2-7	4-4	2-5-7	1	0	2	2	0	16
Vanderbilt	*	28	4-9	3-6	0-0	2-1-3	0	0	1	1	0	11
Kentucky	*	24	2-7	0-2	0-0	2-2-4	1	0	0	0	2	4
Miss. State												

LSU Florida

Tennessee

Alabama

CAMBRIDGE'S MISCELLANEOUS STATS											
	2019-20	2020-21	Career								
Games with 10+ Pts	4	11	15								
Games with 20+ Pts	2	0	2								
Games 5+ 3s	2	1	3								
Games with 5+ Reb	3	6	9								
Games with 10+ Reb	0	1	1								
Games with 5+ Ast	0	0	0								
Games with 10+ Ast	0	0	0								
Games with 5+ Blk	0	1	1								
Games with 5+ Stl	0	0	0								
Double-Doubles	0	1	1								


#### CAMBRIDGE'S CAREER STATISTICS

					0/1				01/1101100							
Year	GP-GS	Min-Avg	FG-FGA	Pct	3FG-A	Pct	FT-FTA	Pct	Off-Def-TotAvg	PF-FO	Ast	TO	Blk	Stl	Pts	Avg
2019-2	0 31-0	408-13.2	49-115	.426	27-79	.342	5-18	.278	20-51-712.3	34-0	4	22	11	12	130	4.2
2020-2	21 22-14	525-23.9	68-174	.391	30-106	.283	24-39	.615	24-57-813.7	33-0	17	30	12	19	190	8.6
TOTAL	53-14	933-17.6	117-289	.405	57-185	.308	29-57	.509	44-108-1522.9	67-0	21	52	23	31	320	6.0



#### DYLAN CARDWELL 6-11 • 250 Fr. • C Augusta Ga

Augusta, Ga. (McEachern HS)



**2020-21 (Freshman):** Appeared in all 22 games off the bench ... shooting 70.6 percent (36 of 51) from the field, which leads the team and is tops in the SEC among players who have attempted at least 50 shots ... scored career-high 10 points on 5 of 7 shooting against Georgia on Feb. 6 ... put up eight or more points in four games, including three of his last seven ... leads the team with 40 offensive rebounds ... pulled down four-plus rebounds in 12 games, including a career-high eight boards against Kentucky on Jan. 16 ... ranks third among SEC freshmen with 16 blocks ... recorded career-high three steals vs. Georgia on Jan. 13 ... one of four players in the country shooting better than 70 percent with at least 80 rebounds and 15 blocks.

**HIGH SCHOOL AND PERSONAL:** Tabbed as a 4-star prospect by Rivals and a 3-star prospect by 247Sports and ESPN ... ranked 125th overall in the 2020 class by Rivals and 151st by 247Sports ... chosen as a top-15 player in the state of Georgia by 247Sports (13) and ESPN (14) ... listed as the No. 15 center by Rivals and the No. 25 center by 247Sports ... tabbed as the 56thbest player in his region by ESPN ... played two seasons at Oak Hill Academy (Va.) before transferring back to McEachern High School (Ga.) for senior season ... averaged 3.8 points and 3.8 rebounds, while shooting 68 percent from the floor as a junior ... on the AAU circuit, played for Athletes of Tomorrow ... averaged 6.7 points, 8.7 rebounds and 2.2 blocks per game on the Nike EYBL circuit ... at the 2019 Peach Jam, averaged 5.2 points, seven rebounds and 2.5 blocks per contest ... is the nephew of Auburn football's associate head coach and defensive line coach Rodney Garner.

	CAREER HIGHS
Points	10 vs. Ole Miss (2/6/21)
Rebounds	8 vs. Kentucky (1/16/21)
Field Goals	5 vs. Ole Miss (2/6/21)
Field Goals Att	7 (2x) last vs. Ole Miss (2/6/21)
3-Pt. Field Goals	· · · · · · · · · · · · · · · ·
3-Pt. Field Goals Att	-
Free Throws	6 vs. Missouri (1/26/21)
Free Throws Att	7 vs. Missouri (1/26/21)
Assists	3 vs. Saint Joseph's (11/26/20)
Blocks	2 (5x) last vs. Georgia (2/2/21)
Steals	3 at Georgia (1/13/21)
Minutes	29 vs. Ole Miss (2/6/21)

2	020-	-21 C/	ARDW	ELL	GAME	-BY	-G	AME			
Opp. Start	Min. I	FG-A	3FG-A	FT-A	O-D-T	ΡF	А	TO I	BLK S	STLF	PTS
Saint Joe's	11	0-0	0-0	0-0	3-1-4	3	3	3	1	0	0
Gonzaga	14	0-0	0-0	0-0	1-3-4	2	1	1	2	1	0
UCF	15	3-4	0-0	0-0	1-0-1	3	0	4	2	0	6
S. Alabama	11	0-0	0-0	0-0	1-5-6	0	1	2	0	0	0
Memphis	15	1-2	0-0	0-2	4-1-5	2	0	1	0	0	2
Texas So.	18	1-2	0-0	1-2	4-3-7	1	1	1	1	0	3
Troy	21	2-2	0-0	4-6	0-1-1	0	0	0	0	1	8
App. State	16	3-4	0-0	0-0	3-2-5	4	1	1	2	1	6
Arkansas	16	2-3	0-0	0-0	1-3-4	2	0	1	0	0	4
Texas A&M	11	1-1	0-0	0-0	3-3-6	3	0	1	0	0	2
Ole Miss	16	2-2	0-0	1-2	1-4-5	1	0	1	0	0	5
Alabama	26	2-4	0-0	2-2	1-3-4	1	0	2	2	1	6
Georgia	14	3-3	0-0	0-0	1-0-1	4	0	4	1	3	6
Kentucky	22	2-2	0-0	0-1	4-4-8	3	0	2	0	1	4
Arkansas	12	2-2	0-0	0-0	1-0-1	2	0	2	1	0	4
S. Carolina	12	4-7	0-0	0-0	2-0-2	1	0	2	0	0	8
Missouri	19	1-2	0-0	6-7	0-3-3	4	1	1	1	0	8
Baylor	14	1-2	0-0	0-0	1-0-1	2	0	0	0	1	2
Georgia	13	0-0	0-0	0-0	0-3-3	2	2	0	2	0	0
Ole Miss	29	5-7	0-0	0-2	4-2-6	2	1	0	0	0	10
Vanderbilt	17	1-2	0-0	0-0	2-1-3	1	0	1	1	0	2
Kentucky	11	0-0	0-0	0-0	2-0-2	5	0	1	0	1	0
Miss. State											

LSU

Florida

Tennessee

Alabama

CARDWELL'S MISCELLANEOUS	STATS	
	2020-21	Career
Games with 10+ Pts	1	1
Games with 20+ Pts	0	0
Games 5+3s	0	0
Games with 5+ Reb	8	8
Games with 10+ Reb	0	0
Games with 5+ Ast	0	0
Games with 10+ Ast	0	0
Games with 5+ Blk	0	0
Games with 5+ Stl	0	0
Double-Doubles	0	0

#### CARDWELL'S CAREER STATISTICS

					•											
Year	GP-GS	Min-Avg	FG-FGA	Pct	3FG-A	Pct	FT-FTA	Pct	Off-Def-TotAvg	PF-FO	Ast	TO	Blk	Stl	Pts	Avg
2020-2	21 22-0	346-15.7	36-51	.706	0-0	.000	14-24	.583	40-42-823.7	48-1	11	31	16	10	86	3.9
TOTAL	22-0	346-15.7	36-51	.706	0-0	.000	14-24	.583	40-42-823.7	48-1	11	31	16	10	86	3.9

Att.

# **SEASON STATS**



# 2020-21 Auburn Men's Basketball **Combined Team Statistics** All games

## Page 1/1 as of Feb 14, 2021

Game Records					Score by Periods				
Record	Overal	Home	Away	Neutral	Team	1st	2nd	ОТ	тот
ALL GAMES	11-11	6-4	3-6	2-1		792	918	24	1734
CONFERENCE	5-8	2-4	3-4	0-0	Auburn				-
NON-CONFERENCE	6-3	4-0	0-2	2-1	Opponents	756	896	21	1673

Теа	m Box Score																					
No	Player				Tota	I	3-Poi	nt	F-Thro	ow		Rebo	ounds	5								
NO.	Player	GP-GS	MIN	AVG	FG-FGA	FG%	3FG-FGA	3FG%	FT-FTA	FT%	OFF	DEF	тот	AVG	PF	DQ	Α	то	BLK	STL	PTS	AVG
2	COOPER, Sharife	11-11	365:52	33.3	63-167	.377	13-53	.245	77-94	.819	7	41	48	4.4	29	1	95	44	3	11	216	19.6
22	FLANIGAN, Allen	22-22	653:23	29.7	101-213	.474	36-104	.346	76-98	.776	23	94	117	5.3	52	0	63	75	5	20	314	14.3
24	POWELL, Justin	10-7	275:11	27.5	36-84	.429	19-43	.442	26-34	.765	9	52	61	6.1	11	0	47	26	0	9	117	11.7
23	WILLIAMS, Jaylin	22-22	575:40	26.2	95-183	.519	29-78	.372	17-31	.548	30	79	109	5.0	58	0	50	42	33	17	236	10.7
10	THOR, JT	22-22	491:19	22.3	69-153	.451	19-59	.322	49-66	.742	33	69	102	4.6	46	1	19	31	26	19	206	9.4
1	JOHNSON, Jamal	22-9	532:12	24.2	63-176	.358	43-122	.352	28-39	.718	13	42	55	2.5	41	0	16	13	3	15	197	9.0
35	CAMBRIDGE, Devan	22-14	527:23	24.0	68-174	.391	30-106	.283	24-39	.615	24	57	81	3.7	33	0	17	30	12	19	190	8.6
44	CARDWELL, Dylan	22-0	344:45	15.7	36-51	.706	0-0	.000	14-24	.583	40	42	82	3.7	48	1	11	31	16	10	86	3.9
0	JONES, Tyrell	7-3	79:56	11.4	6-24	.250	3-13	.231	8-12	.667	0	9	9	1.3	9	0	8	14	1	4	23	3.3
5	MOORE, Chris	20-0	215:02	10.8	25-40	.625	6-13	.462	9-15	.600	23	14	37	1.9	22	0	9	16	4	6	65	3.3
13	AKINGBOLA, Babatunde	22-0	259:15	11.8	18-34	.529	1-4	.250	8-21	.381	25	28	53	2.4	43	0	4	14	24	8	45	2.0
12	BERMAN, Lior	6-0	17:30	2.9	3-8	.375	3-7	.429	0-0	.000	0	1	1	0.2	0	0	0	0	0	0	9	1.5
4	FRANKLIN, Javon	18-0	97:15	5.4	10-22	.455	2-5	.400	1-4	.250	7	19	26	1.4	8	0	3	8	8	2	23	1.3
25	LEOPARD, Chandler	3-0	04:18	1.4	1-2	.500	1-2	.500	0-0	.000	1	0	1	0.3	0	0	0	0	0	0	3	1.0
33	MAASDORP, Chase	3-0	03:12	1.1	1-1	1.000	0-0	.000	0-0	.000	0	2	2	0.7	0	0	1	0	0	0	2	0.7
14	COOK, Preston	4-0	07:49	2.0	1-2	.500	0-0	.000	0-0	.000	0	1	1	0.3	1	0	2	2	0	1	2	0.5
Теа	im										41	38	79					16				
Tot	al	22	4450		596-1334	.447	205-609	.337	337-477	.706	276	588	864	39.3	401	3	345	362	135	141	1734	78.8
Ор	ponents	22	4450		601-1381	.435	157-491	.320	314-457	.687	263	522	785	35.7	443	16	279	315	84	194	1673	76.0

## Team Statistics

	AUB	OPP	Date	Opponent		Score
Scoring	1734	1673	11/26/2020	vs Saint Joseph's	Wot	96-91
Points per game	78.8	76.0	11/27/2020	vs Gonzaga	L	67-90
Scoring margin	+2.8	-	11/30/2020	at UCF	L	55-63
Field goals-att	596-1334	601-1381	12/04/2020	South Alabama	W	90-81
Field goal pct	.447	.435	12/12/2020	vs Memphis	W	74-71
3 point fg-att	205-609	157-491	12/15/2020	Texas Southern	W	80-63
3-point FG pct	.337	.320	12/19/2020	Troy	W	77-41
3-pt FG made per game	9.3	7.1	12/22/2020	Appalachian St.	W	67-53
Free throws-att	337-477	314-457	12/30/2020	Arkansas	L	85-97
Free throw pct	.706	.687	01/02/2021	at Texas A&M	L	66-68
F-Throws made per game	15.3	14.3	01/06/2021	at Ole Miss	L	61-72
Rebounds	864	785	01/09/2021	Alabama	L	90-94
Rebounds per game	39.3	35.7	01/13/2021	at Georgia	w	95-77
Rebounding margin	+3.6	-	01/16/2021	Kentucky	W	66-59
Assists	345	279	01/20/2021	at Arkansas	L	73-75
Assists per game	15.7	12.7	01/23/2021	at South Carolina	W	109-86
Turnovers	362	315	01/26/2021	Missouri	w	88-82
Turnovers per game	16.5	14.3	01/30/2021	at Baylor	L	72-84
Turnover margin	-2.1	14.5	02/02/2021	Georgia	L	86-91
Assist/turnover ratio	1.0	0.9	02/06/2021	Ole Miss	Lot	84-86
Steals	1.0	194	02/09/2021	at Vanderbilt	W	73-67
Steals per game	6.4	8.8	02/13/2021	at Kentucky	L	80-82
Blocks	135	84				
Blocks per game	6.1	<b>64</b> 3.8				
Winning streak	0.1	3.0				
Home win streak	0	-				
Attendance	18240	18512				
Home games-Avg/Game	18240	9-2057				
Neutral site-Avg/Game	10-1824	3-162				
Neutral Site-Avy/Galle	-	5-102				

# **SEC STATS**



i

# 2020-21 Auburn Men's Basketball Combined Team Statistics In Conference games

## Page 1/1 as of Feb 14, 2021

Game Records					Score by Periods				
Record	Overall	Home	Away	Neutral	Team	1st	2nd	ОТ	тот
ALL GAMES	5-8	2-4	3-4	0-0	Auburn	462	582	12	1056
CONFERENCE	5-8	2-4	3-4	0-0				12	
NON-CONFERENCE	0-0	0-0	0-0	0-0	Opponents	455	567	14	1036

	Diama				Tota		3-Poi	nt	F-Thre	w		Rebo	ounds	;								
NO.	Player	GP-GS	MIN	AVG	FG-FGA	FG%	3FG-FGA	3FG%	FT-FTA	FT%	OFF	DEF	тот	AVG	PF	DQ	Α	то	BLK	STL	PTS	AVG
2	COOPER, Sharife	10-10	331:54	33.2	57-150	.380	12-48	.250	75-92	.815	6	35	41	4.1	28	1	90	40	3	11	201	20.1
22	FLANIGAN, Allen	13-13	390:46	30.1	62-129	.481	19-57	.333	50-61	.820	13	61	74	5.7	34	0	37	54	3	14	193	14.8
23	WILLIAMS, Jaylin	13-13	341:49	26.3	52-106	.491	19-48	.396	10-15	.667	17	40	57	4.4	34	0	28	27	20	8	133	10.2
10	THOR, JT	13-13	308:05	23.7	44-99	.444	13-36	.361	31-42	.738	23	52	75	5.8	27	0	11	14	19	12	132	10.2
1	JOHNSON, Jamal	13-8	337:07	25.9	42-113	.372	30-77	.390	17-21	.810	6	26	32	2.5	25	0	7	8	3	12	131	10.1
35	CAMBRIDGE, Devan	13-6	332:23	25.6	46-99	.465	20-57	.351	15-17	.882	14	37	51	3.9	23	0	8	16	12	14	127	9.8
44	CARDWELL, Dylan	13-0	214:00	16.5	25-35	.714	0-0	.000	9-14	.643	22	26	48	3.7	31	1	4	18	8	6	59	4.5
24	POWELL, Justin	2-2	53:18	26.7	1-13	.077	0-6	.000	4-5	.800	3	7	10	5.0	2	0	11	8	0	4	6	3.0
5	MOORE, Chris	11-0	117:58	10.7	12-19	.632	5-8	.625	3-5	.600	9	6	15	1.4	11	0	7	7	2	1	32	2.9
12	BERMAN, Lior	3-0	09:49	3.3	2-5	.400	2-4	.500	0-0	.000	0	1	1	0.3	0	0	0	0	0	0	6	2.0
4	FRANKLIN, Javon	12-0	64:23	5.4	8-19	.421	2-5	.400	1-3	.333	5	14	19	1.6	3	0	2	6	6	1	19	1.6
13	AKINGBOLA, Babatunde	13-0	120:42	9.3	8-14	.571	0-1	.000	1-5	.200	10	17	27	2.1	27	0	0	8	16	3	17	1.3
14	COOK, Preston	1-0	02:47	2.8	0-0	.000	0-0	.000	0-0	.000	0	0	0	0.0	0	0	2	1	0	0	0	0.0
Теа	m										25	25	50					9				
Tot	al	13	2625		359-801	.448	122-347	.352	216-280	.771	153	347	500	38.5	245	2	207	216	92	86	1056	81.2
Op	ponents	13	2625		369-837	.441	94-283	.332	204-293	.696	165	312	477	36.7	256	11	163	187	64	125	1036	79.7

Team	Statistics

**Team Results** 

i cum otatiotico			Team Results				
	AUB	OPP	Date	Opponent		Score	Att.
Scoring	1056	1036	12/30/2020	Arkansas	L	85-97	1824
Points per game	81.2	79.7	01/02/2021	at Texas A&M	L	66-68	907
Scoring margin	+1.5	-	01/06/2021	at Ole Miss	L	61-72	853
Field goals-att	359-801	369-837	01/09/2021	Alabama	L	90-94	1824
Field goal pct	.448	.441	01/13/2021	at Georgia	W	95-77	1638
3 point fg-att	122-347	94-283	01/16/2021	Kentucky	W	66-59	1824
3-point FG pct	.352	.332	01/20/2021	at Arkansas	L	73-75	4400
3-pt FG made per game	9.4	7.2	01/23/2021	at South Carolina	W	109-86	3250
Free throws-att	216-280	204-293	01/26/2021	Missouri	W	88-82	1824
Free throw pct	.771	.696	02/02/2021	Georgia	L	86-91	1824
F-Throws made per game	16.6	15.7	02/06/2021	Ole Miss	Lot	84-86	1824
Rebounds	500	477	02/09/2021	at Vanderbilt	W	73-67	95
Rebounds per game	38.5	36.7	02/13/2021	at Kentucky	L	80-82	3075
Rebounding margin	+1.8	-					
Assists	207	163					
Assists per game	15.9	12.5					
Turnovers	216	187					
Turnovers per game	16.6	14.4					
Turnover margin	-2.2	-					
Assist/turnover ratio	1.0	0.9					
Steals	86	125					
Steals per game	6.6	9.6					
Blocks	92	64					
Blocks per game	7.1	4.9					
Winning streak	0	-					
Home win streak	0	-					
Attendance	10944	14218					
Accentuance	10944	14210					
Home games-Avg/Game	6-1824	7-2031					

# LAST 5 GAMES



1

# 2020-21 Auburn Men's Basketball Combined Team Statistics Specific games

## Page 1/1 as of Feb 14, 2021

Game Records				_ Score by Periods							
Record	Overall	Home	Away	Neutral	Team	1st	2nd	ОТ	тот		
ALL GAMES	1-4	0-2	1-2	0-0	Auburn	159	224	12	395		
CONFERENCE	1-3	0-2	1-1	0-0				12			
NON-CONFERENCE	0-1	0-0	0-1	0-0	Opponents	163	233	14	410		

Теа	m Box Score																					
No	No. Player				Total		3-Point		F-Throw			Rebounds										
NO.	Flayer	GP-GS	MIN	AVG	FG-FGA	FG%	3FG-FGA	3FG%	FT-FTA	FT%	OFF	DEF	тот	AVG	PF	DQ	Α	то	BLK	STL	PTS	AVG
2	COOPER, Sharife	5-5	173:09	34.6	25-72	.347	8-26	.308	24-28	.857	3	15	18	3.6	13	1	43	20	1	5	82	16.4
22	FLANIGAN, Allen	5-5	150:48	30.2	23-52	.442	4-19	.211	22-31	.710	2	26	28	5.6	12	0	15	23	0	5	72	14.4
23	WILLIAMS, Jaylin	5-5	144:35	28.9	27-50	.540	10-25	.400	1-1	1.000	13	20	33	6.6	13	0	8	8	9	1	65	13.0
35	CAMBRIDGE, Devan	5-3	132:42	26.5	18-46	.391	7-23	.304	10-11	.909	8	12	20	4.0	5	0	4	5	4	5	53	10.6
10	THOR, JT	5-5	124:37	24.9	20-41	.488	6-16	.375	5-6	.833	9	17	26	5.2	10	0	4	6	6	3	51	10.2
1	JOHNSON, Jamal	5-2	112:46	22.6	12-36	.333	10-24	.417	7-9	.778	5	12	17	3.4	7	0	4	3	0	3	41	8.2
5	MOORE, Chris	5-0	45:13	9.0	5-8	.625	2-4	.500	2-3	.667	6	2	8	1.6	7	0	4	5	2	1	14	2.8
44	CARDWELL, Dylan	5-0	81:37	16.3	7-11	.636	0-0	.000	0-2	.000	9	6	15	3.0	12	1	3	2	3	2	14	2.8
4	FRANKLIN, Javon	4-0	19:12	4.8	1-4	.250	0-1	.000	1-1	1.000	2	5	7	1.8	1	0	0	2	3	1	3	0.8
12	BERMAN, Lior	1-0	00:52	0.9	0-0	.000	0-0	.000	0-0	.000	0	0	0	0.0	0	0	0	0	0	0	0	0.0
13	AKINGBOLA, Babatunde	5-0	39:29	7.9	0-3	.000	0-0	.000	0-2	.000	5	4	9	1.8	10	0	0	2	1	1	0	0.0
Tea	im										9	6	15					2				
Tot	al	5	1025		138-323	.427	47-138	.341	72-94	.766	71	125	196	39.2	90	2	85	78	29	27	395	79.0
Op	ponents	5	1025		148-323	.458	43-111	.387	71-106	.670	65	123	188	37.6	90	2	68	65	30	39	410	82.0

	AUB	OPP
Scoring	395	410
Points per game	79.0	82.0
Scoring margin	-3.0	-
Field goals-att	138-323	148-323
Field goal pct	.427	.458
3 point fg-att	47-138	43-111
3-point FG pct	.341	.387
3-pt FG made per game	9.4	8.6
Free throws-att	72-94	71-106
Free throw pct	.766	.670
F-Throws made per game	14.4	14.2
Rebounds	196	188
Rebounds per game	39.2	37.6
Rebounding margin	+1.6	-
Assists	85	68
Assists per game	17.0	13.6
Turnovers	78	65
Turnovers per game	15.6	13.0
Turnover margin	-2.6	-
Assist/turnover ratio	1.1	1.0
Steals	27	39
Steals per game	5.4	7.8
Blocks	29	30
Blocks per game	5.8	6.0
Winning streak	0	-
Home win streak	0	-
Attendance	3648	5520
Home games-Avg/Game	2-1824	3-1840
Neutral site-Avg/Game	-	0-0

Team Results										
Date	Opponent		Score	Att.						
01/30/2021	at Baylor	L	72-84	2350						
02/02/2021	Georgia	L	86-91	1824						
02/06/2021	Ole Miss	Lot	84-86	1824						
02/09/2021	at Vanderbilt	w	73-67	95						
02/13/2021	at Kentucky	L	80-82	3075						