



2019 AUBURN BASEBALL

AUBURN ATHLETICS COMMUNICATIONS: 392 SOUTH DONAHUE DRIVE || AUBURN, AL 36849 || AUBURNTIGERS.COM || @AUBURN_BASEBALL

2019 SCHEDULE

Day	Date	Opponent	Time/Result
FRI.	FEB. 15	GEORGIA SOUTHERN (SECN+)	W, 11-2
SAT.	FEB. 16	GEORGIA SOUTHERN (SECN+)	L, 5-7 (13)
SUN.	FEB. 17	GEORGIA SOUTHERN	W, 4-3 (13)
TUE.	FEB. 19	ALABAMA A&M (SECN+)	W, 10-1
WED.	FEB. 20	ALABAMA A&M	W, 10-2
Fri.	Feb. 22	at UCF (UCFKnights.TV)	W, 4-1
Sat.	Feb. 23	at UCF (UCFKnights.TV)	L, 1-6
Sun.	Feb. 24	at UCF (UCFKnights.TV)	W, 13-9
FRI.	MAR. 1	CINCINNATI (SECN+)	W, 5-0
SAT.	MAR. 2	CINCINNATI (SECN+)	W, 5-0
SAT.	MAR. 2	CINCINNATI (SECN+)	W, 9-5
TUE.	MAR. 5	UT MARTIN (SECN+)	W, 15-9
WED.	MAR. 6	UT MARTIN (SECN+)	W, 2-0
FRI.	MAR. 8	UTSA (SECN+)	W, 6-0
SAT.	MAR. 9	UTSA	W, 5-0
SAT.	MAR. 9	UTSA	W, 8-3
Tue.	Mar. 12	at South Alabama (JagNation TV)	W, 6-2
FRI.	MAR. 15	#21 TENNESSEE* (SECN+)	W, 2-0
SAT.	MAR. 16	#21 TENNESSEE* (SECN+)	W, 5-2
SUN.	MAR. 17	#21 TENNESSEE* (SECN+)	W, 5-3
Tue.	Mar. 19	at UAB (C-USA TV)	W, 13-5
Fri.	Mar. 22	at #4 MISSISSIPPI STATE (SECN+)	6:00 pm
Sat.	Mar. 23	at #4 MISSISSIPPI STATE (SECN+)	2:00 pm
Sun.	Mar. 24	at #4 MISSISSIPPI STATE (SECN+)	1:00 pm
Tue.	Mar. 26	vs. ALABAMA% (SECN)	6:00 pm
Fri.	Mar. 29	at South Carolina (SECN+)	6:00 pm
Sat.	Mar. 30	at South Carolina (SECN)	12:00 pm
Sun.	Mar. 31	at South Carolina (SECN)	11:00 am
TUE.	APR. 2	GEORGIA TECH (SECN+)	6:00 pm
THU.	APR. 4	#9 ARKANSAS (ESPNU)	6:30 pm
FRI.	APR. 5	#9 ARKANSAS (SECN+)	6:00 pm
SAT.	APR. 6	#9 ARKANSAS (SECN+)	2:00 pm
TUE.	APR. 9	JACKSONVILLE STATE (SECN+)	6:00 pm
Fri.	Apr. 12	at #18 TEXAS A&M (SECN+)	6:30 pm
Sat.	Apr. 13	at #18 TEXAS A&M (SECN+)	2:00 pm
Sun.	Apr. 14	at #18 TEXAS A&M (SECN+)	1:00 pm
Tue.	Apr. 16	at Georgia Tech (ACC Extra)	5:00 pm
THU.	APR. 18	#20 OLE MISS (SECN+)	6:00 pm
FRI.	APR. 19	#20 OLE MISS (SECN+)	6:00 pm
SAT.	APR. 20	#20 OLE MISS (SECN+)	1:00 pm
Tue.	Apr. 23	at Jacksonville State (ESPN+)	6:00 pm
Thu.	Apr. 25	at #6 VANDERBILT (ESPNU)	6:30 pm
Fri.	Apr. 26	at #6 VANDERBILT (SECN)	7:00 pm
Sat.	Apr. 27	at #6 VANDERBILT (SECN+)	12:00 pm
FRI.	MAY 3	ALABAMA (SECN+)	6:00 pm
SAT.	MAY 4	ALABAMA (SECN)	7:00 pm
SUN.	MAY 5	ALABAMA (SECN)	3:00 pm
TUE.	MAY 7	UAB (SECN+)	6:00 pm
FRI.	MAY 10	#8 GEORGIA (SECN+)	6:00 pm
SAT.	MAY 11	#8 GEORGIA (SECN+)	2:00 pm
SUN.	MAY 12	#8 GEORGIA (SECN+)	1:00 pm
TUE.	MAY 14	NORTH ALABAMA	6:00 pm
Thu.	May 16	at #11 LSU (SECN+)	6:30 pm
Fri.	May 17	at #11 LSU (SECN+)	7:00 pm
Sat.	May 18	at #11 LSU (SECN+)	2:00 pm

POSTSEASON

Tue.	May 21	SEC Tournament	TBA
Fri.	May 31	NCAA Regionals	TBA
Fri.	Jun. 7	NCAA Super Regionals	TBA
Sat.	Jun. 15	NCAA College World Series	TBA

Home games in **BOLD CAPS**

All home games at Plainsman Park | All times central % - 11th annual MAX Capital City Classic (Montgomery, Ala.)

Rankings reflect USA TODAY Coaches Poll



GAMES 22-24

STARKVILLE, MISS. (Dudy Noble Field, Polk-DeMent Stadium)



#12 AUBURN TIGERS (19-2, 3-0 SEC)

Head Coach: Butch Thompson (Birmingham-Southern, 1992)

Career Record: 161-96 (5th season) | Record at Auburn: 122-84 (4th season)

at



#4 MISSISSIPPI STATE BULLDOGS (20-2, 2-1 SEC)

Head Coach: Chris Lemonis (The Citadel, 1992)

Career Record: 161-93-2 (5th season) | Record at MSU: 20-2 (1st season)

» QUICK HITTERS

- Auburn's 14-game winning streak is the second longest streak in the country and tied for the fifth longest streak in program history.
- The Tigers have outscored their opponents 99-38 during the streak.
- The team's 19 wins and .905 winning percentage are tied for fourth in the country this season.
- Auburn's 19-2 start is tied with the 1999 and 2018 teams for the second best record through 21 games in program history.
- The Tigers would become the third team in program history - joining the 1997 and 1999 teams - to start a season 20-2 with a win Friday.
- The Tigers have won back-to-back series in Starkville for the first time since winning three straight road series against the Bulldogs from 1993-97.
- Auburn and Mississippi State have each won 99 games since the start of the 2017 season.
- The 99 wins since in the last two-plus seasons are tied for the fourth most in the conference.
- Tanner Burns makes his 23rd straight start in an Auburn uniform this weekend.

PITCHING MATCHUP

AUBURN		MISSISSIPPI STATE	
FRI	SO RHP Tanner Burns (3-0, 0.54)	vs.	R-JR LHP Ethan Small (2-0, 1.50)
SAT	TBA	vs.	FR RHP JT Ginn (5-0, 2.59)
SUN	TBA	vs.	R-JR RHP Keegan James (2-1, 2.89)

GAME INFO

Date: Friday-Sunday, Mar. 22-24, 2019
Game Time: 6 pm CT / 2 pm CT / 1 pm CT
Site: Starkville, Miss. / Dudy Noble Field (15,000+)
TV: SEC Network+
Radio: WTGZ-93.9 FM | WQSI - 95.9 FM
Talent: Paul Ellen (pxp)
Live Stats: StatBroadcast.com
Twitter Updates: @AuburnBaseball
Postgame Recap: AuburnTigers.com
Series History: Auburn trails, 92-107-1
Auburn: Auburn leads, 51-40
Starkville: Auburn trails, 34-57
Neutral: Auburn trails, 7-10-1
Last Meeting: Auburn won, 7-5, in Auburn (4/15/18)
Streak: W1

AUBURN

19-2, 3-0 SEC

Team Leaders

Batting Average:	JR IF Rankin Woley (.325)
Runs:	SO IF Edouard Julien (22)
2B:	JR IF Rankin Woley (7)
HR:	SO IF Edouard Julien (5)
RBI:	SO IF Edouard Julien (22)
Stolen Bases:	Two tied (10-11)

MISSISSIPPI STATE

20-2, 2-1 SEC

Head Coach: Chris Lemonis (The Citadel, 1992)

Career: 161-93-2 (5th season)

at MSU: 20-2 (1st season)

Team Leaders

Batting Average:	SR OF Jake Mangum (.406)
2B:	SR OF Jake Mangum (10)
HR:	SO IF Justin Foscoe (6)
RBI:	SO IF/OF Tanner Allen (26)

POTENTIAL STARTING LINEUP

Pos.	#	Player	AVG	AB	R	H	2B	3B	HR	RBI	SB-SBA	BB
C	6	Matt Scheffler	.288	59	13	17	3	0	1	9	5-6	5
1B	4	Rankin Woley	.325	83	16	27	7	1	1	21	2-2	9
2B	9	Ryan Bliss	.247	77	15	19	4	1	1	12	5-5	12
3B	10	Edouard Julien	.292	72	22	21	4	0	5	22	2-2	18
SS	17	Will Holland	.253	75	16	19	3	0	0	6	10-11	16
LF	1	Judd Ward	.261	69	13	18	2	2	1	10	1-2	15
CF	16	Kason Howell	.292	72	14	21	4	0	0	14	10-11	9
RF	41	Steven Williams	..256	78	18	20	3	0	2	10	2-2	15
DH	24	Conor Davis	..286	70	10	20	3	0	3	12	1-1	3

AUBURN'S RECORD WHEN...

	2019	Under Thompson
Overall	19-2	122-84
SEC	3-0	42-51
Non-Conference	16-2	74-29
Postseason	0-0	9-8
Home	15-1	86-36
Away	4-1	25-40
Neutral	0-0	11-8
Current streak	W14	W14
Last 5 games	5-0	5-0
Last 10 games	10-0	10-0

Situational:

AU scores first	10-1	82-28
Opp. scores first	9-1	40-56
AU scores 4+ runs	17-1	109-34
AU scores 3 runs or less	2-1	13-50
AU leads after 7 innings	17-0	102-8
8 innings	19-0	118-6
AU trails after 7 innings	0-1	7-63
8 innings	0-2	2-67
Game tied after 7 innings	2-1	12-10
8 innings	0-0	1-8
Extra Innings	1-1	2-9
1-run games	1-0	23-25
2-run games	3-1	13-2
3-run games	2-0	15-12
Games decided by 5+ runs	10-1	62-24
vs. LH Starter	3-1	36-27
vs. RH Starter	16-1	84-57
More hits than opponent	11-0	89-14
Fewer hits than opponent	3-2	19-65
Hits are tied	5-0	12-6
AU has 10+ hits	8-0	73-31
Opp. has 10+ hits	5-1	29-53
Hit a home run	10-0	77-25
Opp. hits a home run	5-1	46-50
AU quality start	5-0	47-17
Opp. quality start	5-0	14-35
AU commits no errors	7-0	49-20
Opp. commits no error	5-0	30-43

By Day:

Sunday	3-0	18-16
Monday	0-0	0-2
Tuesday	4-0	27-11
Wednesday	2-0	10-2
Thursday	0-0	4-8
Friday	5-0	30-17
Saturday	5-2	32-27
Day Games (first pitch before 6 p.m.)	11-1	70-46
Night Games (first pitch after 6 p.m.)	8-1	52-38
Doubleheaders	4-0	16-8

By Month:

February	6-2	26-7
March	13-0	49-20
April	0-0	26-25
May	0-0	14-27
June	0-0	6-4

By Jersey:

White	6-0	39-15
Blue	2-1	18-15
Orange	5-0	27-14
Gray	3-0	13-25
Pinstripes	3-1	15-11
Blue/Camo Hat	0-0	1-1
Cream Throwback	0-0	8-2

UNIVERSITY INFORMATION

Location	Auburn, Ala.
Enrollment	29,776
Founded	October 1, 1856
Nickname	Tigers
Colors	Burnt Orange and Navy Blue
President	Dr. Steven Leath
Athletics Director	Allen Greene
Conference	Southeastern (SEC West)
Stadium / Capacity	Samford Stadium-Hitchcock Field at Plainsman Park / 4,096
Ticket Office Phone	855-282-2010

BASEBALL COACHING / SUPPORT STAFF

Head Coach	Butch Thompson (Birmingham-Southern, 1992)
Record at Auburn / Seasons	122-84 (.592) / 4th
Career Coaching Record / Seasons	161-96 (.626) / 5th

Assistant Coach	Karl Nonemaker (Vanderbilt, 2002)
Assistant Coach	Gabe Gross (Auburn, 2012)
Volunteer Assistant	Steve Smith (Baylor, 1986)

Athletic Admin.	Randall Dickey (Ouachita Baptist, 1983)
Player Development & Data Analyst	Blake Beck (Troy, 2014)
Athletic Trainer	Anthony Sandersen (South Dakota State, 2004)
Strength & Conditioning	Chris Joyner (Minnesota State - Mankato, 2001)

PROGRAM HISTORY

Modern Era Program Record (since 1949)	1,931-1,317-4 (.594)
College World Series Appearances / Last	4 / 1997
College World Series Record	3-8 (.273)
NCAA Regional Appearances / Last	21 / 2018
NCAA Regional Record	48-45 (.516)
NCAA Super Regional Appearances / Last	2 / 2018
NCAA Super Regional Record	1-4 (.200)
Last Postseason Opponent	Florida / 2018
Result	Gainesville (Fla.) Super Regional Lost, 3-2

POSTSEASON HISTORY

College World Series Appearances: 4 (1967, 1976, 1994, 1997)

Super Regional Appearances: 2 (1999, 2018)

NCAA Regional Appearances: 21 (1963, 1967, 1976, 1978, 1987, 1989, 1993-95, 1997-2003, 2005, 2010, 2015, 2017, 2018)

NCAA Regional Titles: 6 (1967, 1976, 1994, 1997, 1999, 2018)

MEDIA RELATIONS

Baseball Contact: George Nunnelley, Asst. Director - Athletics Comm.
Cell: 502-609-9982
Email: gnunnelley@auburn.edu
Twitter: @gnunnelley
Associate AD: Kirk Sampson

2019 AUBURN BASEBALL ROSTER

No.	Name	Pos.	Cl.	B/T	Ht.	Wt.	Exp.	Hometown (Previous School)
1	Judd Ward	OF	So.	L/R	6-1	195	1L	Russellville, Ala. (Russellville)
2	Everett Lau	IF/OF	Jr.	L/R	5-10	185	JC	Oahu, Hawaii (College of San Mateo)
3	Devin Warner	OF/IF	Fr.	S/R	6-3	205	HS	Cartersville, Ga. (Cartersville)
4	Rankin Woley	IF	Jr.	R/R	6-0	210	JC	Atlanta, Ga. (Chattahoochee Valley)
5	Jarrett Eaton	OF	Fr.	L/R	5-9	162	HS	Mobile, Ala. (St. Paul's Episcopal)
6	Matt Scheffler	C	Jr.	R/R	6-2	190	JC	Kirkland, Wash. (Pierce)
7	Ed Johnson	IF	Fr.	R/R	6-1	175	HS	Trussville, Ala. (Hewitt-Trussville)
8	Bailey Horn	LHP	R-So.	L/L	6-2	212	JC	West, Texas (McLennan)
9	Ryan Bliss	IF	Fr.	R/R	5-9	165	HS	LaGrange, Ga. (Troup)
10	Edouard Julien	IF	So.	L/R	6-1	183	1L	Quebec City, Canada (Cardinal-Roy)
11	Chase Hall	C	R-Jr.	R/R	6-2	215	RS	Roanoke, Ala. (Southern Union)
12	Ryan Hoerter	RHP	So.	R/R	6-6	191	1L	Kenosha, Wisc. (Indian Trail)
13	Davis Daniel	RHP	Jr.	R/R	6-1	190	2L	Montgomery, Ala. (St. James)
14	Elliott Anderson	LHP	Jr.	L/L	6-3	212	2L	Cartersville, Ga. (Cartersville)
16	Kason Howell	OF	Fr.	R/R	6-0	185	HS	Argyle, Texas (Liberty Christian)
17	Will Holland	IF	Jr.	R/R	5-11	185	2L	Lawrenceville, Ga. (Collins Hill)
18	Brooks Fuller	LHP	Fr.	L/L	6-2	215	HS	Auburn Ala. (Auburn)
19	Brody Moore	IF	Fr.	R/R	6-0	185	HS	Oneonta, Ala. (Oneonta)
20	Cody Greenhill	RHP	So.	R/R	6-4	216	1L	Russellville, Ala. (Russellville)
21	Jackson Henderson	IF/OF	Jr.	R/R	6-0	175	JC	Selma, Ala. (Lurleen B. Wallace)
22	Ford Luttrell	RHP	R-Fr.	L/R	6-0	181	RS	Madison, Ala. (Bob Jones)
23	Peyton Glavine	LHP	So.	R/L	5-11	176	1L	Alpharetta, Ga. (Blessed Trinity Catholic)
24	Conor Davis	IF	Jr.	R/R	6-3	227	2L	Roswell, Ga. (Blessed Trinity Catholic)
25	Dawson Sweatt	LHP	Fr.	R/L	6-2	190	HS	Fayetteville, Ga. (Starr's Mill)
26	Troy Bearden	OF/C	Fr.	R/R	6-2	220	HS	Trussville, Ala. (Next Level Baseball Academy)
29	Carson Skipper	LHP	Fr.	L/L	6-3	195	HS	Trussville, Ala. (Hewitt-Trussville)
31	Blake Schilleci	LHP	Sr.	L/L	5-10	198	1L	Birmingham, Ala. (Wallace-Hanceville)
32	Tanner Burns	RHP	So.	R/R	6-0	205	1L	Decatur, Ala. (Decatur)
33	Will Morrison	RHP	Fr.	R/R	6-2	180	HS	Cullman, Ala. (Cullman)
36	Kyle Gray	LHP	R-Jr.	L/L	5-10	205	JC	Austin, Texas (Blinn)
37	Ryan Watson	RHP	Jr.	R/R	6-5	215	2L	Auburn, Ala. (Auburn)
38	Brett Olson	IF	R-Sr.	L/L	6-2	225	1L	Newport Beach, Calif. (Corona Del Mar)
40	Garrett Wade	LHP	Fr.	L/L	6-2	205	HS	Hartselle, Ala. (Hartselle)
41	Steven Williams	OF/C	So.	L/R	6-3	216	1L	Albany, Ga. (Deerfield-Windsor)
43	Richard Fitts	RHP	Fr.	R/R	6-3	185	HS	Helena, Ala. (Helena)
44	Jack Owen	LHP	So.	L/L	6-2	174	1L	Aliso Viejo, Calif. (J Serra)

COACHES & STAFF

30	Butch Thompson	Head Coach	Fourth Year
35	Karl Nonemaker	Assistant Coach	Second Year
39	Gabe Gross	Assistant Coach	Second Year
34	Steve Smith	Volunteer Assistant Coach	Second Year
	Greg Drye	Director of Operations	Fourth Year
	Randall Dickey	Athletic Administrator	Fifth Year
	Anthony Sandersen	Athletic Trainer	Second Year
	Blake Beck	Player Development & Data Analyst	Third Year
	Chris Joyner	Strength & Conditioning	First Year

PRONUNCIATION GUIDE

Ryan HOERTER HOR-ter
 EDOUARD JULIEN ED-whah joo-lee-EN
 Everett LAU Rhymes with 'now'
 Ford LUTTRELL LUH-trull
 Blake SCHILLECI sha-LAY-see
 Rankin WOLEY WOE-lee

30 BUTCH THOMPSON HEAD COACH

THE AUBURN SKIPPER

- Seven College World Series appearances / 16 postseason appearances
- 2013 National Runner-up (Mississippi State)
- 2001 National Champion (Birmingham-Southern)
- 2014 Baseball America/ABCA National Assistant Coach of the Year
- 2006 FCA Coach of the Year
- Coached 14 pitchers who went on to pitch in the Major Leagues
- Recruited and coached 29 pitchers who were drafted out of college that weren't drafted out of high school

Butch Thompson enters his fourth season at the helm of the program in 2019. Thompson, who spent three seasons as an assistant coach and recruiting coordinator at Auburn from 2006-08, returned to the Plains after seven seasons at Mississippi State as both associate head coach and pitching coach.

Butch Thompson was named Auburn's head baseball coach on October 22, 2015 and enters his fourth season with the Tigers in 2019.

Thompson, who spent three seasons as an assistant coach and recruiting coordinator at Auburn from 2006-08, returned to The Plains after seven seasons at Mississippi State as both associate head coach and pitching coach.

Widely regarded as one of the premier pitching coaches in the country, he has seen 14 of his former pitchers make their Major League Baseball debuts, including eight since 2014. Thompson has also turned 29 pitchers who went undrafted out of high school into MLB draft picks.

Thompson had three pitchers drafted in the first 11 rounds in 2014 and five pitchers drafted, including three in the top 10 rounds, in 2013. He added a first-round selection in the 2016 draft, a third-round pick in Keegan Thompson in 2017 and the first No. 1 overall pick in program history in Casey Mize in 2018.

Along with his pitching pedigree, Thompson is also considered one of the top recruiters in the country. Since 2003, he has secured 12 recruiting classes that were ranked in the top 10 by either Baseball America or Perfect Game, including the No. 5 signing class in 2017 and a program record No. 4 class in 2018. His classes signed from 2006-08 at Auburn each ranked in the top 18 nationally, including the No. 5 class in 2008.

A native of Amory, Miss., Thompson has coached 26 Division I All-Americans and 38 all-conference performers. He has made 16 postseason appearances, including seven trips to the College World Series, and guided Birmingham-Southern to a NAIA National Championship in 2001 and was a national runner-up at Mississippi State in 2013.

Thompson was named the 2006 Fellowship of Christian Athletes SEC Coach of the Year while at Auburn and the 2014 Baseball America and American Baseball Coaches Association (ABCA) National Assistant Coach of the Year while at Mississippi State.

Thompson has already made his mark in his first three seasons at Auburn as he became the fourth head coach in program history to notch his 100th win in his third season at the helm. Thompson has guided the Tigers to a 103-82 overall record and has taken the team to back-to-back NCAA regionals for the first time in 15 years. After tying the 2010 team for the most wins (43) in a season since 1999 and advancing to its first super regional since that same season, Auburn's 2018 team finished the year ranked No. 9 by USA TODAY, marking the program's highest ranking to end a season since 1998.

In seven seasons at MSU, Thompson made four NCAA regional trips, two Super Regionals, won the SEC Tournament and advanced to the College World Series finishing as NCAA runner-up in 2013. In three of the last four seasons, the Bulldogs' staff ERA finished no higher than 3.06. Thompson's 2013 pitching staff was one of two nationally to finish in the top 15 in ERA, strikeouts per nine innings and hits allowed per nine innings.

In addition to his experience at Auburn and Mississippi State, Thompson also spent five seasons at Georgia from 2002-05, including a trip to the College World



Series in 2004. While there he guided the development of future Major Leaguers Josh Fields, Mitchell Boggs and Brooks Brown.

Thompson launched his coaching career as pitching coach and top assistant at Huntingdon College (Ala.) in 1993, before returning to his alma mater in Birmingham, where he helped lead the Panthers to back-to-back Southern States Conference championships and in 1995 coached BSC to its first NAIA World Series berth.

Thompson left BSC briefly to serve as head coach at Jefferson State Community College in Birmingham in 1997. While at JSCC, he was honored as the Regional Tournament Coach of the Year, the ABCA Alabama Junior College Coach of the Year and the Southeast Region Coach of the Year after guiding JSCC to a 39-21 mark, the AJCAA Region 22 State Championship and a third-place finish in the NJCAA Division II World Series.

He returned to Birmingham-Southern as top assistant the following season, beginning a four-year run during the most successful span in BSC baseball history. The Panthers won 196 games, four TranSouth Conference Championships and made three-consecutive appearances in the NAIA World Series. BSC's 2001 team posted a school-best 55-11 mark and captured the NAIA National Championship.

In 2002, Thompson joined the SEC baseball coaching fraternity as a pitching coach and recruiting coordinator at Georgia and has been a part of the league for the past 17 seasons.

Thompson currently serves as the large-school representative for the Alabama Baseball Coaches Association and is an All-American committee member representing the South region for the ABCA.

Thompson prepped at Amory (Miss.) High School and later starred as a pitcher at Itawamba (Miss.) Community College from 1989-90. On Oct. 25, 2014, Thompson was inducted into the ICC Athletic Hall of Fame.

He earned a bachelor's degree in history at BSC in 1992 and completed a master's degree in sports administration at UAB in 1996. He is married to the former Robin Ashe of Birmingham, Ala., and they are the parents of three daughters --- Anna, Olivia and Madelyn Gail.

NATIONAL POLLS

NEWS & NOTES

BASEBALL AMERICA

Mar. 18

1. UCLA
2. Mississippi State*
3. Stanford
4. Texas
5. Vanderbilt*
6. N.C. State
7. Oregon State
8. North Carolina
9. Florida
10. Louisville
11. Georgia*
12. LSU*
13. Texas Tech
14. East Carolina
15. Arkansas*
- 16. AUBURN**
17. Texas A&M*
18. Ole Miss*
19. Coastal Carolina
20. Arizona State
21. Florida State
22. UC Irvine
23. Michigan
24. South Carolina*
25. Clemson

D1 BASEBALL

Mar. 18

1. UCLA
2. Mississippi State*
3. Stanford
4. Louisville
5. Georgia*
6. N.C. State
7. Oregon State
8. Vanderbilt*
9. Texas
10. LSU*
11. Arkansas*
- 12. AUBURN**
13. Texas A&M*
14. Florida
15. Arizona State
16. North Carolina
17. Coastal Carolina
18. Ole Miss*
19. Texas Tech
20. East Carolina
21. Florida State
22. TCU
23. UC Irvine
24. Michigan
25. Oklahoma

USA TODAY

Mar. 18

1. UCLA
- T2. Oregon State
- T2. Stanford
4. Mississippi State*
5. N.C. State
6. Vanderbilt*
7. Louisville
8. Georgia*
9. Arkansas*
10. Arizona State
11. LSU*
- 12. AUBURN**
13. Nort Carolina
14. Florida
15. Texas
16. Coastal Carolina
17. Texas Tech
18. Texas A&M*
19. Florida State
20. Ole Miss*
21. East Carolina
22. Tennessee*
23. Clemson
24. Michigan
25. Oklahoma

NCBWA

Mar. 18

1. UCLA
2. Mississippi State*
3. Stanford
4. Oregon State
5. Vanderbilt*
6. Georgia*
7. Louisville
8. Arkansas*
9. LSU*
10. N.C. State
11. Texas
12. Arizona State
13. Texas Tech
- 14. AUBURN**
15. North Carolina
16. Florida
17. Florida State
18. Coastal Carolina
19. Texas A&M*
20. Ole Miss*
21. East Carolina
22. Michigan
23. UC Irvine
24. TCU
25. Clemson
26. Oklahoma
27. Tennessee*
28. UC Santa Barbara
29. Baylor
30. Illinois

PERFECT GAME

Mar. 18

1. UCLA
2. Mississippi State*
3. Stanford
4. Oregon State
5. Louisville
6. Vanderbilt*
- 7. AUBURN**
8. N.C. State
9. North Carolina
10. Arkansas*
11. Texas
12. Georgia*
13. Florida
14. LSU*
15. Ole Miss*
16. East Carolina
17. Texas A&M*
18. Texas Tech
19. Coastal Carolina
20. TCU
21. Arizona State
22. Florida State
23. UC Irvine
24. UConn
25. Oklahoma

COLLEGIATE BASEBALL

Mar. 18

1. N.C. State
2. Mississippi State*
3. UCLA
4. Oregon State
5. Arizona State
6. Vanderbilt*
7. LSU*
8. Stanford
9. Georgia*
10. Arkansas*
11. Coastal Carolina
- 12. AUBURN**
13. Florida
14. Florida State
15. Louisville
16. North Carolina
17. Texas
18. Texas Tech
19. Texas A&M*
20. Clemson
21. East Carolina
22. UC Santa Barbara
23. Illinois
24. UC Irvine
25. Oklahoma
26. Baylor
27. San Diego
28. Ole Miss*
29. Miami
30. Michigan

AUBURN IN THE POLLS

BA D1 CB NC PG USA

Pre.	17	22	23	19	15	20
2/18	18	22	26	22	15	--
2/25	18	21	29	22	15	--
3/4	17	19	27	18	15	18
3/11	17	18	23	17	15	17
3/18	16	12	12	14	7	12

UP NEXT

• The Tigers take on Alabama (18-4, 1-2 SEC) in the 11th annual Capital City Classic at Riverwalk Stadium in Montgomery, Alabama, next Tuesday at 6:30 p.m. CT. The game will be broadcast on SEC Network.

SCOUTING THE BULLDOGS

• Mississippi State is 20-2 overall and 2-1 in conference play after winning its SEC opening series at Florida last weekend.
 • On the mound, Mississippi State has turned in the fifth best ERA in the country at 2.27. The Bulldogs have recorded 10 or more strikeouts in 19 of 22 games played this season. Mississippi State also ranks first in strikeouts per nine innings (11.9), second in strikeout-to-walk ratio (4.60) and third in WHIP (0.99).
 • Offensively, Mississippi State is in the top five in the country in hits (244) and doubles (58). Senior outfielder Jake Mangum leads the team in batting average (.406), runs (25), hits (39) and doubles (10). Mangum recently moved into the top 15 on the SEC's all-time hits leaderboard.

WINNING STREAK

• Auburn's 14-game winning streak is the second longest in the country and tied for the fifth longest in program history.
 • The Tigers would tie for the third longest winning streak in program history with a win Friday (1967 and 2018).
 • The program's longest winning streak stands at 17 straight games to start the 1997 season.

TURNING BACK THE CLOCK

• Auburn has won 99 games dating back to the start of the 2017 season, and the team's 80 wins from 2017-18 marked the most wins since winning 87 games from 1999-2000.
 • The Tigers 99 wins are tied with Mississippi State and Texas A&M for the fourth most in the SEC during the span - Florida (117), Arkansas (111), LSU (107).
 • Auburn's 19 wins and .905 winning percentage this season are tied for the fourth best in the country.

SHUTTING 'EM OUT

• Auburn is tied for the national lead with six shutouts this season, all of which came in a 10-game span, and the team's 2.11 ERA leads the country.
 • The Tigers six shutouts are already one more than last season and the seventh most in a single-season in program history. The single-season record is nine in 1988.
 • The Tigers didn't allow a run in 33.1 innings from Mar. 6-9, marking a program record in the category.

SHOVING IT IN THE STRIKE ZONE

• Auburn's pitching staff also ranks in the top 10 in walks allowed per nine innings (2.76; 6th), WHIP (1.05; 7th) and strikeout-to-walk ratio (3.52; 8th).
 • Starting pitchers have struck out 117 batters and issued 23 walks in 90.1 innings of work this season.
 • The Tigers have struck out 211 batters through 21 games. It marks the second highest strikeout total through 21 games in the Stat Crew era (1993). The 1997 team struck out 246 batters through 21 games and went on to set the single-season record with 629 strikeouts.
 • The team has walked just two batters in a three-game series on two occasions this season. The two walks issued against Cincinnati and UTSA are the fewest walks issued in a series since 1995.

PUTTING 'EM IN MOTION

- Auburn has stolen 40-of-44 bases this season and ranks 22nd in the country in the category.
- The Tigers stole 26 straight bases from Feb. 19-Mar. 17 and are 34 for the last 35.
- The team's six stolen bases in the series finale vs. Tennessee were the most in a game since 2016, and the 11 stolen bases in the series were the most in a series in the Stat Crew era (1993). They were also the most in a three-game span since 2012.
- The 40 stolen bases are the most through 21 games since the team stole 57 bases in the first 21 games of 2012. The total is also just 10 shy of the team's total in 66 games a season ago.
- Eleven players, including all nine members of Auburn's regular starting lineup, have stolen a base this season.

TBGJ

- Tanner Burns and Jack Owen are a combined 6-0 with a 0.43 ERA this season.
- The sophomore duo has turned in a 0.61 WHIP and have struck out 81 batters while issuing just seven walks in 52.1 innings.
- Burns and Owen have allowed just one earned run in their last 46.0 combined innings pitched.
- They earned back-to-back SEC Pitcher of the Week honors after turning in the only two complete-game shutouts in the SEC this season.
- Burns and Owen also rank first and second in the SEC in ERA and WHIP this season.

THE DOCTOR WILL SEE YOU NOW

- Burns was named the SEC Pitcher of the Week, the NCBWA and Perfect Game/Rawlings National Pitcher of the Week, and the Golden Spikes Award Performer of the Week after tossing a complete-game shutout and matching the Auburn single-game record with 15 strikeouts vs. Cincinnati on Mar. 1.
- Burns hasn't allowed a run and has 34 strikeouts and just two walks in his last three starts and 22.2 IP. He is just an inning shy of tying Keegan Thompson's consecutive scoreless inning streak.
- In his last nine starts, Burns is 6-0 with a 1.23 ERA (8 ER in 58.1 IP).

TAKING THE NEXT STEP

- Owen made it back-to-back SEC Pitchers of the Week for the Tigers after turning in a complete-game shutout vs. UTSA on Mar. 9.
- Owen needed just 98 pitches to get through the game, marking the fewest pitches in a complete-game effort since Keegan Thompson finished a game in 90 pitches in 2014.
- Owen didn't allow a run in 20.2 innings prior to last Saturday and set the program record with 28.2 innings without allowing an earned run dating back to last season.

CONSECUTIVE SCORELESS INNINGS

Name	Dates	IP
1. Jack Owen	5/22/18-3/16/19	28.2 #
2. John Powell	5/19-6/4/94	27.1 #
3. Keegan Thompson	5/15/15-3/10/17	25.0 #
4. Keegan Thompson	2/17-3/10/17	23.2 ^
5. Tanner Burns	3/1-pres.	22.2
6. Bryan Woodall	2/9-23/07	21.2 # ^
Chris Morrison	3/18-4/2/95	21.2 #
Joe Beckwith	2/26-3/17/96	21.0 ^
9. Jack Owen	2/23-3/17/19	20.2
10. Michael Nix	3/23-4/15/03	20.1

includes unearned runs | ^ to begin a season

IT'S GOTTA BE THE NUMBER

- Casey Mize and Tanner Burns have served as Auburn's ace in the last two seasons and have both worn jersey number 32.
- Here is a comparison of their stats through non-conference play:
Casey Mize (2018): 5-0, 1.93 ERA, 32.2 IP, 15 H, 3 BB, 51 K, .134 B/AVG
Tanner Burns (2019): 3-0, 0.54 ERA, 33.1 IP, 15 H, 5 BB, 48 K, .133 B/AVG

SEC OPENERS

- Auburn has won each of its last three SEC opening series and is 8-1 in the nine games.
- The Tigers have won all four SEC opening games under head coach Butch Thompson.

LATE-INNING LEAD

- Auburn is 17-0 when leading after seven and 19-0 when leading after eight this season.
- The Tigers are 102-8 when ahead after seven and 118-6 when ahead after eight under head coach Butch Thompson.
- Conversely, Auburn is 0-1 when trailing after seven and 0-2 when trailing after eight this season. The Tigers are 7-63 and 2-67, respectively, under Coach Thompson.

NON-CONFERENCE SUCCESS

- Auburn started the 2018 season 15-0, marking the second-best start in program history, and went 22-4 overall in non-conference play, including 11-1 on the weekend.
- Dating back to the 2017 season, the Tigers are 55-14 in the non-conference and 31-6 against non-conference foes on the weekend.

CONFERENCE SLATE

- Nine of Auburn's 10 SEC series are against teams that currently rank in the top 25 of at least one poll, and eight of the team's conference series are against NCAA Regional teams from a year ago, including four NCAA Super Regional teams and two teams that advanced to the College World Series in Arkansas and Mississippi State.
- The Tigers five road trips in league play are to Mississippi State, South Carolina, Texas A&M, Vanderbilt and LSU. All Five teams made the 2018 NCAA Tournament and three - Mississippi State, South Carolina and Vanderbilt - advanced to a super regional.

WOAH-LEY

- Rankin Woley leads the team in batting average (.325), hits (27) and doubles (seven) while rankings second in RBI (21) and tied for third on the team in runs (16).
- Woley was named a NJCAA First Team All-American in 2018 and set the Chattahoochee Valley single-season record for hits (93), doubles (27) and RBI (93).

DYNAMIC BULLPEN DUO

- Cody Greenhill and Elliott Anderson have made a combined 17 relief appearances this season and have posted a combined 1.30 ERA in 34.2 innings pitched.
- Anderson didn't allow a run in his first 13.1 innings this season and 15.2 innings dating back to last season. He has struck out 24 batters in 19.0 innings pitched and is holding opponents to a .200 average.
- Greenhill, who was to the 2019 NCBWA Preseason Stopper of the Year watch list, leads the team with three saves and is holding hitters to a .204 average.

CANADIAN CRUSHER

- Edouard Julien drove in the game-tying and go-ahead runs in the bottom of the eighth inning vs. Tennessee Sunday and has driven in two runs in each of the last three games.
- Julien broke Frank Thomas' freshman RBI record and led the SEC and all freshmen nationally with 69 RBI a season ago.
- He has recorded 22 HR and 91 RBI in his first 82 games at Auburn.

HOME SWEET HOME

- Auburn went 29-6 in games played at Plainsman Park last season, marking the most home wins in a season since 1997 (30) and the second-most home wins all-time.
- The Tigers are 44-7 at home since the start of the 2018 season and 67-20 at home since 2017.

CORE POWER

- The Tigers return 41 home runs between the core trio of Julien (17), Will Holland (12) and Williams (12). The 41 home runs between the three players are the most among any returning trio in the SEC this season.
- Julien, Holland and Williams also drove in a combined 172 runs last season, totaling 16 more RBI than any other returning trio in the SEC this season.

WEALTH OF EXPERIENCE

- The team's 43 returning home runs are the most since 2011 (62) and its 214 RBI are the most since 2016 (246).
- The Tigers also bring back 156 appearances, 25 wins, 362.0 innings pitched and 330 strikeouts. Those are the highest totals returning since 2016, 2014, 2014 and 2012, respectively.

THE GABE GROSS EFFECT

- In its first season under hitting coach Gabe Gross, Auburn set a program record for hit-by-pitches (84) and ranked in the top 10 in program history in a number of additional offensive categories.
 - Home runs: 73; 5th
 - Walks: 309; 5th
 - RBI: 423; 8th
 - Runs: 467; 8th
 - Extra-base hits: 201; 10th
 - Total bases: 977; 10th

PRESEASON RECOGNITION

- Burns and Holland garnered a wealth of preseason recognition, including becoming the first Auburn duo to be named to the Golden Spikes Award preseason watch list in the same season.
- Burns: Preseason First Team All-SEC, Golden Spikes Award preseason watch list, Second Team Preseason All-American by D1 Baseball, Third Team Preseason All-American by Collegiate Baseball.
- Holland: Golden Spikes Award preseason watch list, Second Team Preseason All-American by Perfect Game, Third Team All-American by D1 Baseball and NCBWA.

BIG LEAGUE TIGERS

- In 2018, former Auburn pitcher Trey Wingenter became the 51st player in Auburn history to appear in the Major Leagues. He made his debut for the New York Yankees on July 14. Cooper, who has since been traded to the Miami Marlins, joined Toronto's Josh Donaldson and Los Angeles' Grant Dayton as former Tigers in the big leagues last season. Dayton has also since been traded to the Atlanta Braves.

TIGERS IN THE DRAFT

- Auburn had seven players selected in the 2018 MLB Draft, including the program's first No. 1 overall draft pick in Casey Mize.
- The seven players drafted were the most in a season since 2010 (11) and tied for the second most in program history.
- The Tigers have had multiple players drafted every year since 2006 and at least one player selected for 44 straight years, which is tied for the longest streak in the SEC.

PACKED HOUSE

- Auburn sold a record number of season tickets in 2019 (2,163), which surpassed its previous record of 1,991 tickets sold a season ago.
- The Tigers have welcomed 50, 885 fans through the gates of Plainsman Park this season, which ranks 12th in the country.
- The average attendance of 3,180 fans ranks 15th in the country.

TAKE 'EM TO SCHOOL

- Auburn has 11 players on its team that chose to attend Auburn rather than sign a professional contract, including four freshmen from the 2018 draft in June.

Player	Year	Round	Team
Ryan Bliss	2018	30th	Boston
Tanner Burns	2017	37th	NY (AL)
Davis Daniel	2018	11th	Milwaukee
	2016	34th	Chicago (NL)
Peyton Glavine	2017	37th	LA (AL)
Ryan Hoerter	2017	36th	Pittsburgh
Kason Howell	2018	20th	Boston
Edouard Julien	2017	37th	Philadelphia
Garrett Wade	2018	38th	Tampa Bay
Devin Warner	2018	30th	Arizona
Ryan Watson	2016	39th	LA (NL)
Steven Williams	2017	35th	NY (AL)

THE LAST TIME...

BATTING SUPERLATIVES

5 hits in a game Anfernee Grier at Kennesaw St. [5-for-6] (4/12/16)
 6 hits in a game Tyler Johnstone vs. Elon [6-for-7, 2B, 3B] (2/25/05)

Reached base 6 times Edouard Julien vs. Alabama A&M [3-3, 1 BB, 2 HBP] (4/3/18)

4 runs in a game Will Holland at Alabama (G2 - 4/21/18)
 5 runs in a game Edouard Julien vs. Alabama A&M (4/3/18)
 6 runs in a game never

10-game hitting streak **Ryan Bliss, 10 games, (2/17-3/5/19)**
 15-game hitting streak Jonah Todd, 16 games, (4/8-5/7/17)
 20-game hitting streak A. Grier, 22 games, (5/31/15-3/22/16)
 25-game hitting streak Justin Fradejas, 27 games (3/23-5/7/10)
 30-game hitting streak Casey Dunn, 31 games (2/22 [G1]-4/15/97)

3 doubles in a game Jordan Ebert vs. Southern (2/26/16)
 4 doubles in a game Ken Dempsey vs. Georgia (1971)

2 triples in a game Jay Gonzalez vs. Alabama State (2/28/12)
 3 triples in a game never

2 home runs in one game **Edouard Julien vs. Alabama A&M (2/20/19)**
 3 home runs in one game Tony Caldwell at Kentucky (4/9/11)

7 RBI in a game Steven Williams vs. Longwood (2/17/18)
 8 RBI in a game Justin Bryant at Georgia (3/19/10)
 9 RBI in a game Hunter Morris at Georgia (3/21/10)
 10 RBI in a game Bob Berry vs. Huntington (4/15/82)

Grand slam home run Edouard Julien vs. #4 Ole Miss (5/23/18)
Inside-the-park home run **Edouard Julien vs. Georgia Southern (2/17/19)**
 HR to begin game Will Holland at #5 Ole Miss (5/12/18)
 Two HR in one inning Dan Glevenyak at Jacksonville State (8th) (5/7/13)
HR in consecutive at-bats **Edouard Julien vs. Alabama A&M (2/20/19)**
HR in three consecutive at-bats **Edouard Julien vs. Alabama A&M/UCF (2/20-22/19)**
HR in consecutive games **Steven Williams vs. at UCF vs. Cincinnati (2/24-3/1/19)**
 HR in three consecutive games Brendan Venter (5/5-7/18)
 HR in three consecutive SEC games Trent Mummy (4/17-23/10)
 HR in four consecutive games Joseph Sanders (5/10-15/08)
 HR in four consecutive SEC games Mike Bianucci (5/2-9/08)
 HR in five consecutive games Tim Lemons (4/6-10/85)
 Walk-off HR Conor Davis vs. #6 South Carolina (4/2/17)
 Pinch-hit HR Edouard Julien vs. BYU (G1 - 3/3/18)
 Pinch-hit grand slam Edouard Julien vs. BYU (G1 - 3/3/18)
 HR in first at-bat of season Steven Williams vs. Longwood (2/17/18)
 HR in both games of DH Dylan Ingram at #7 Mississippi St. (4/29/17)

Hit for the cycle Clete Thomas [3B, 1B, 1B, HR, 2B] vs. Arkansas (4/3/05)

Hit from both sides of plate in same inning Damon Haecker [5th inn.] vs. Jacksonville St. (3/15/17)
 Two hits in same inning Josh Anthony [HR, 2B] vs. Army (6/2/18)

Stole home Justin Hargett vs. Davidson (Grn 2) [4th] (3/3/10)
Stole two bases in a game **Will Holland/Kason Howell vs. #21 Tennessee (3/17/19)**
 Stole three bases in a game Anfernee Grier vs. Southern (2/26/16)

Hit by a pitch 2+ times in a game **Edouard Julien vs. UT Martin (2) (3/5/19)**
 Hit by a pitch 3+ times in a game Dan Glevenyak at Alabama (4) (4/11/14)

Scored 20 or more runs 20 at Alabama (G2 - 4/21/18)
 Scored 25 or more runs 25 vs. Longwood (2/17/18)
 Scored 30 or more runs 32 vs. Troy (3/2/94)

Scored 5 runs in an Inning **5, vs. UTSA (1st) (3/9/19)**
 Scored 6 runs in an Inning 6, at Alabama (6th) (4/20/18)
 Scored 7 runs in an Inning 7, vs. #17 Vanderbilt (5th) (5/6/18)
Scored 8 runs in an Inning **8, at UAB (5th) (3/19/19)**
 Scored 9+ runs in an Inning 9, vs. Army (5th) (6/2/18)
 Scored 10+ runs in an Inning 11, at Alabama (8th) (G1 - 4/21/18)
 Recorded 10+ hits in an Inning 11, vs. Furman (5th) (2/12/00)
 Scored in every inning vs. Coppin State (3/18/14)

Recorded 15 or more hits **18, vs. UT Martin (3/5/19)**
 Recorded 20 or more hits 20, vs. BYU (G1 - 3/3/18)

Hit 3 or more home runs in an inning 3, vs. Northeastern (6th) (G1 - 3/10/18)
Hit 3 or more home runs in a game **3, at UCF (2/24/19)**
 Hit 5 or more home runs in a game 6, vs. Northeastern (G1 - 3/10/18)
 Hit 7 or more home runs in a game 7, vs. Mississippi State (5/8/10)
 Hit back-to-back home runs J. Anthony & W. Holland vs. Army (5th) (6/2/18)
 Hit back-to-back-to-back home runs B. Fletcher, H. Morris & K. Patterson vs. Mississippi State (5th) (5/8/10)

Had 5+ doubles 5, vs. N.C. State (6/3/18)
 Had 6+ doubles 6, vs. Georgia Tech (3/13/18)
 Had 7+ doubles 8, vs. BYU (G1 - 3/3/18)
 Had 8+ doubles 8, vs. BYU (G1 - 3/3/18)
 Had 9+ doubles vs. Tennessee (10) (5/15/10)

Stole 5+ bases in a game 5, vs. Bethune-Cookman (5/6/14)
 Stole 6+ bases in a game 6, vs. #21 Tennessee (3/17/19)
 Stole 7+ bases in a game 7, vs. Presbyterian (5/8/12)
 Stole 8+ bases in a game 8, vs. Alcorn State (2/22/12)

Walked 10+ times 13, vs. Alabama A&M (4/3/18)
 Did not strike out in a game vs. Belmont (3/11/12)

PITCHING SUPERLATIVES

INDIVIDUAL
 Nine-inning no-hitter Casey Mize vs. Northeastern (3/9/18)
 Nine-inning no-hitter (combined) Mike Mueller [2.0], Lee Carter [1.0], Brandon Channell [1.0], Reid Price [1.0], Andrew Skinner [1.0], Arnold Hughey [1.0], Ken Clayton [1.0], Cory Duettt [0.2], Sean Jones [0.1] vs. UAB (3/19/02)

Seven-inning no-hitter Jason Johnson vs. LaGrange College (4/30/91)

Nine-inning perfect game Eric Brandon vs. Murray State (3/2/02)
 Seven-inning perfect game Jason Johnson vs. LaGrange College (4/30/91)

Nine-inning one-hitter (individual) Keegan Thompson vs. Presbyterian (3/1/14)
 Nine-inning one-hitter (combined) Justin Camp [6.2], Terrance Dedrick [1.1], Jay Wade [0.2], Rocky McCord [0.1], at Kennesaw St. (3/11/14)
 Five-inning one-hitter Kevin Davis [3.2], Jacob Milliman [1.1], vs. Radford (2/22/15)

Nine-inning two-hitter **Tanner Burns [9.0] vs. Cincinnati (3/1/19)**

Complete game **Jack Owen vs. UTSA (3/9/19)**
Complete game shutout **Jack Owen vs. UTSA (3/9/19)**
 Consecutive complete games K. Thompson vs. Arkansas & LSU (4/4 & 4/11/15)

Struck out 10 batters **10 by Tanner Burns vs. UTSA (3/8/19)**
 Struck out 11 batters 11 by Casey Mize vs. Army (6/2/18)
 Struck out 12 batters 12 by Casey Mize at Kentucky (3/23/18)
 Struck out 13 batters 13 by Casey Mize vs. Texas A&M (3/16/18)
Struck out 15 batters **15 by Tanner Burns vs. Cincinnati (3/1/19)**

TEAM
Struck out 15 batters **Garrett Wade [8], Kyle Gray [1], Will Morrison [1], Carson Skipper [5] vs. UT Martin (3/6/19)**
Struck out 16 batters **Garrett Wade [8], Kyle Gray [2], Elliott Anderson [6] at South Alabama (3/12/19)**
Struck out 17 batters **Carson Skipper [8], Elliott Anderson [2], Will Morrison [5], Blake Schilleci [2] vs. Alabama A&M (2/19/19)**

Struck out 15 batters consecutive games vs. Ga State, at Missouri (4/5-7/16)
Shut out an opponent **2-0 vs. #21 Tennessee (3/15/19)**
Consecutive shutouts **6-0 vs. UTSA / 5-0 vs. UTSA (3/8-9/19)**
Three straight shutouts **2-0 vs. UT Martin / 6-0 vs. UTSA / 5-0 vs. UTSA (3/6-9/19)**
Shut out an SEC opponent **2-0 vs. #21 Tennessee (3/15/19)**
 Shut out an SEC opponent on the road 5-0 at Alabama (G1 - 4/21/18)
 Consecutive SEC shutouts 5-0 and 4-0 at Miss. State (3/27-28/15)
 Consecutive SEC shutouts on the road 5-0 and 4-0 at Miss. State (3/27-28/15)
 Was shut out 7-0 vs. #4 Ole Miss (5/25/18)
 Was held to one hit vs. #24 Missouri (4/1/18)
 Was no hit vs. #13 Arkansas (5/25/17)

FIELDING SUPERLATIVES
 2 errors in a game Josh Anthony vs. Texas A&M (3/17/18)
 3 errors in a game Luke Jarvis vs. Presbyterian (3/11/17)
 4 errors in a game Brett Burnham at Alabama (4/5/00)

3 double plays turned in a game vs. Alabama A&M (4/3/18)
 4 double plays turned in a game vs. Georgia Tech (4/4/17)
 5 double plays turned in a game never

Triple play (Auburn) vs. Memphis (5/22/78)
 Triple play (Opponent) at Florida [4th] (3/15/08)

Threw a runner out at HP to end game Will Holland vs. Presbyterian (3/12/17)

MISC. SUPERLATIVES
Won 10 or more consecutive games **14 (2/24-present)**
 Won 15 or more consecutive games 15 (2/16-3/10/18 [G1])
 Won 8 or more consecutive SEC games 9 (4/1-21/95)
 Lost 5 or more consecutive games 7 (5/6-5/13/17)

Home winning streak 21 (1964-66)
 Road winning streak 14 (1967/1995)
 Season-opening winning streak 17 (2/7-3/5/97)

Extra-innings victory **4-3, 13 innings vs. Georgia Southern (2/17/19)**
 Extra-innings loss 8-7, 10 innings at #16 Florida State (6/4/17)

Swept a 3-game series **vs. #21 Tennessee (3/15-17/19)**
 Swept a road series at Alabama (4/20-21/18)
 Swept a road SEC series at Alabama (4/20-21/18)
Swept a SEC series **vs. #21 Tennessee (3/15-17/19)**
 Swept a 4-game series Maine (2/15-17/13)
Swept a doubleheader **vs. UTSA (3/9/19)**

Allowed 3 runs or fewer in a series **3 vs. UTSA (3/8-9/19)**
 Allowed 3 runs or fewer in a SEC series 3 vs. Miss. State (3/27-29/15)
Allowed 4 runs or fewer in a series **3 vs. UTSA (3/8-9/19)**
 Allowed 4 runs or fewer in a SEC series 4 vs. Georgia (4/23-25/15)
 Allowed 3 runs or fewer in a road series 3 vs. Miss. State (3/27-29/15)
 Allowed 3 runs or fewer in a SEC road series 3 vs. Miss. State (3/27-29/15)

Overcome a deficit of 7+ runs 7 runs, [7-0, 12-8] vs. Florida A&M (2/22/17)

Won a 1-0 game vs. Mercer (5/30/15) [NCAA Regional]
 Lost a 1-0 game vs. Ohio State (2/15/14)

Walk-off win **vs. Georgia Southern (13 inn.) (2/17/19)**
 Walk-off loss at #1 Florida (11 inn.) (6/11/18)

HITTER PROFILES

9 • RYAN BLISS IF

5-9 • 165 • FR • LaGrange, Ga. • Troup County
 • Coming off a season-high three hits Tuesday at UAB
 • Drafted in the 30th rd of the 2018 MLB Draft by Boston

CAREER STATISTICS

YEAR	AVG	GP-GS	AB	R	H	2B	3B	HR	RBI	SB-A
2019	.247	21-21	77	15	19	4	1	1	12	5-5

SEASON HIGHS

At Bats: 5, three times
Runs: 2, three times
Hits: 3, at UAB (3/19)
Doubles: 1, four times
HR: 1, vs. Cincinnati (3/2)
RBI: 2, four times

24 • CONOR DAVIS IF

6-3 • 227 • JR • Roswell, Ga. • Blessed Trinity
 • Broke a 4-4 tie with the team's first grand slam of the season in the eight-run fifth inning at UAB (3/19)
 • Is hitting .333 (10-for-30) with two HR and nine RBI in his last eight games

CAREER STATISTICS

YEAR	AVG	GP-GS	AB	R	H	2B	3B	HR	RBI	SB-A
2017	.282	52-38	163	22	46	11	0	1	29	1-4
2018	.268	53-47	164	26	44	9	0	2	34	3-6
2019	.286	18-17	70	10	20	3	0	3	12	1-1
TOTAL	.277	123-102	397	58	110	23	0	6	75	5-11

CAREER HIGHS

At Bats: 8, vs. Alabama (5/7/17)
Runs: 3, vs. Longwood (2/17/18)
Hits: 3, four times
Doubles: 2, at Texas A&M (4/9/17)
HR: 1, six times
RBI: 5, vs. Vanderbilt (5/6/18)

SEASON HIGHS

At Bats: 5, three times
Runs: 2, at UCF (2/24)
Hits: 2, six times
Doubles: 1, three times
HR: 1, three times
RBI: 4, at UAB (3/19)

11 • CHASE HALL C

6-2 • 215 • R-JR • Roanoke, Ala. • Southern Union
 • Recorded his first hit and drove in a pair of runs vs. Alabama A&M last Tuesday (2/19)

CAREER STATISTICS

YEAR	AVG	GP-GS	AB	R	H	2B	3B	HR	RBI	SB-A
2019	.143	6-4	14	0	2	1	0	0	2	0-0

SEASON HIGHS

At Bats: 5, vs. AAMU (2/19)
Hits: 1, two times
Doubles: 1, vs. AAMU (2/19)
RBI: 2, vs. AAMU (2/19)

21 • JACKSON HENDERSON IF

6-0 • 175 • JR • Selma, Ala. • Lurleen B. Wallace
 • Scored the game-tying run in the bottom of the ninth inning in game two vs. Georgia Southern (2/16)

CAREER STATISTICS

YEAR	AVG	GP-GS	AB	R	H	2B	3B	HR	RBI	SB-A
2017*	.356	31	59	16	21	1	1	0	6	3-5
2018*	.242	49	124	23	30	8	0	1	14	8-8
2019	.000	3-0	1	1	0	0	0	0	0	0-0

CAREER HIGHS

At Bats: 4, seven times*
Runs: 3, at Huntingdon (4/21/18)*
Hits: 3, at Wallace-Selma (3/8/18)*
Doubles: 1, nine times*
RBI: 4, Enterprise State (4/21/18)*
 *JUCO

SEASON HIGHS

At Bats: 1, vs. AAMU (2/19)
Runs: 1, vs. GS (2/16)
Hits: --
Doubles: --
RBI: --

17 • WILL HOLLAND IF

5-11 • 185 • JR • Lawrenceville, Ga. • Collins Hill
 • Scored the game-winning run in the eighth inning of the series finale vs. Tennessee (3/17)
 • Has multiple hits in back-to-back games for the first time this season
 • Named a preseason All-American and member of the Golden Spikes Award watch list

CAREER STATISTICS

YEAR	AVG	GP-GS	AB	R	H	2B	3B	HR	RBI	SB-A
2017	.209	45-41	134	23	28	7	1	3	18	4-4
2018	.313	66-65	249	61	78	18	0	12	52	9-11
2019	.253	20-20	75	16	19	3	0	0	6	10-11
TOTAL	.273	131-126	458	100	125	28	1	15	76	23-26

CAREER HIGHS

At Bats: 6, three times
Runs: 4, at Alabama (4/21 - G2)
Hits: 4, two times
Doubles: 2, two times
HR: 2, two times
RBI: 4, two times

SEASON HIGHS

At Bats: 6, vs. UTM (3/5)
Runs: 3, vs. GS (2/15)
Hits: 4, vs. UTM (3/5)
Doubles: 1, three times
HR: --
RBI: 2, at UCF (2/24)

16 • KASON HOWELL OF

6-0 • 185 • FR • Argyle, Texas • Liberty Christian
 • Drafted in the 20th rd of the 2018 MLB Draft by Boston

CAREER STATISTICS

YEAR	AVG	GP-GS	AB	R	H	2B	3B	HR	RBI	SB-A
2019	.292	21-21	72	14	21	4	0	0	14	10-11

SEASON HIGHS

At Bats: 4, 12 times
Runs: 3, vs. AAMU (2/19)
Hits: 3, vs. AAMU (2/20)
Doubles: 1, four times
RBI: 3, vs. UTSA (3/9)

10 • EDOUARD JULIEN IF

6-1 • 183 • SO • Quebec City, Quebec • Cardinal-Roy
 • Drove in the game-tying and go-ahead run on a two-out, two-RBI single in the eighth innings vs. Tennessee (3/17)
 • Has multiple RBI in three straight games and a team-high nine games this season
 • Led the SEC and all freshmen nationally and broke Frank Thomas' Auburn freshman record with 69 RBI in 2018

CAREER STATISTICS

YEAR	AVG	GP-GS	AB	R	H	2B	3B	HR	RBI	SB-A
2018	.275	62-59	207	47	57	7	0	17	69	7-10
2019	.292	20-20	72	22	21	4	0	5	22	2-2
TOTAL	.280	82-79	279	69	78	11	0	22	91	9-12

CAREER HIGHS

At Bats: 5, eight times
Runs: 5, vs. Alabama A&M (4/3/18)
Hits: 3, five times
Doubles: 2, Alabama A&M (4/3/18)
HR: 2, vs. AAMU (2/20/19)
RBI: 4, six times

SEASON HIGHS

At Bats: 5, three times
Runs: 3, two times
Hits: 3, vs. UTM (3/5)
Doubles: 1, four times
HR: 2, vs. AAMU (2/20)
RBI: 3, three times

2 • EVERETT LAU IF/OF

5-10 • 185 • JR • Oahu, Hawaii • College of San Mateo
 • Collected three hits and drove in a season-high five runs, including a three-run HR, vs. UT Martin (3/5)
 • Two-time Golden Gate League First Team All-Conference

CAREER STATISTICS

YEAR	AVG	GP-GS	AB	R	H	2B	3B	HR	RBI	SB-A
2017*	.381	33-42	126	38	48	9	4	0	32	--
2018*	.381	45-45	181	48	69	17	2	4	45	--
2019	.250	9-6	24	4	6	1	0	1	6	1-1

SEASON HIGHS

At Bats: 6, vs. UTM (3/5)
Runs: 2, vs. UTM (3/5)
Hits: 3, vs. UTM (3/5)
Doubles: 1, vs. UTM (3/5)
HR: 1, vs. UTM (3/5)
RBI: 5, vs. UTM (3/5)
 *JUCO

6 • MATT SCHEFFLER C

6-2 • 190 • JR • Kirkland, Wash. • Pierce
 • Leads the team with a .417 average in the last 10 games
 • Has driven in a run in four straight games
 • Hit his first HR in an Auburn uniform to break a scoreless tie in the sixth inning in game two vs. UTSA (3/9)
 • 2018 Tacoma Athletic Commission Player of the Year

CAREER STATISTICS

YEAR	AVG	GP-GS	AB	R	H	2B	3B	HR	RBI	SB-A
2017*	.349	36-36	126	26	44	5	1	2	19	--
2018*	.369	42-42	160	51	59	12	2	1	22	--
2019	.288	19-17	59	13	17	3	0	1	9	5-6

SEASON HIGHS

At Bats: 5, three times
Runs: 2, two times
Hits: 3, at UCF (2/24)
Doubles: 1, three times
HR: 1, vs. UTSA (3/9)
RBI: 1, nine times
 *JUCO

1 • JUDD WARD OF

6-1 • 195 • SO • Russellville, Ala. • Russellville
 • Went 3-for-8 with a RBI vs. Tennessee
 • Is hitting .333 (5-for-15) in the last five games

CAREER STATISTICS

YEAR	AVG	GP-GS	AB	R	H	2B	3B	HR	RBI	SB-A
2018	.250	37-21	84	9	21	2	1	0	8	0-2
2019	.261	21-20	69	13	18	2	2	1	10	1-2
TOTAL	.255	58-41	153	22	39	4	3	1	18	1-4

CAREER HIGHS

At Bats: 5, eight times
Runs: 2, two times
Hits: 3, vs. GS (2/16/19)
Doubles: 1, four times
HR: 1, vs. AAMU (2/20/19)
RBI: 3, at UCF (2/24/19)

SEASON HIGHS

At Bats: 5, five times
Runs: 2, two times
Hits: 3, vs. GS (2/16/19)
Doubles: 1, two times
HR: 1, vs. AAMU (2/20)
RBI: 3, at UCF (2/24)

41 • STEVEN WILLIAMS OF

6-3 • 216 • SO • Albany, Ga. • Deerfield-Windsor
 • Had his 25-game on-base streak snapped last Sunday

CAREER STATISTICS

YEAR	AVG	GP-GS	AB	R	H	2B	3B	HR	RBI	SB-A
2018	.291	65-65	244	54	71	10	1	12	51	1-1
2019	.256	21-21	78	18	20	3	0	2	10	2-2
TOTAL	.283	86-86	322	72	91	13	1	14	61	3-3

CAREER HIGHS

At Bats: 6, vs. Bryant (2/23/18)
Runs: 4, two times
Hits: 4, three times
Doubles: 2, vs. BYU (G1 - 3/3/18)
HR: 1, 14 times
RBI: 7, vs. Longwood (2/17/18)

SEASON HIGHS

At Bats: 5, three times
Runs: 3, vs. UC (3/2)
Hits: 3, two times
Doubles: 1, three times
HR: 1, two times
RBI: 3, at UCF (2/24)

4 • RANKIN WOLEY IF

6-0 • 210 • JR • Atlanta, Ga. • Chattahoochee Valley
 • Reached base in 17 straight games to start his Auburn career
 • Leads the team in average, hits and doubles
 • Named a 2018 NJCAA First Team All-American and the Alabama Community College Conference Player of the Year

CAREER STATISTICS

YEAR	AVG	GP-GS	AB	R	H	2B	3B	HR	RBI	SB-A
2017*	.267	26-8	45	8	12	4	1	0	5	0-0
2018*	.460	60-60	202	58	93	27	1	11	93	1-1
2019	.325	21-21	83	16	27	7	1	1	21	2-2

CAREER HIGHS

At Bats: 6, vs. GS (2/17/19)
Runs: 3, vs. Gulf Coast State (3/2/18)*
Hits: 4, two times*
Doubles: 3, vs. Faulkner (2/17/18)*
HR: 2, vs. Miami Dade (2/10/18)*
RBI: 5, at Wallace-Selma (4/21/18)

SEASON HIGHS

At Bats: 6, vs. GS (2/17)
Runs: 2, four times
Hits: 3, vs. AAMU (2/19)
Doubles: 2, UC (3/2)
HR: 1, at UCF (2/24)
RBI: 3, vs. UC (3/2)

*at LSU
 *JUCO

PITCHER PROFILES

14 • ELLIOTT ANDERSON LHP

6-3 • 212 • JR • Cartersville, Ga. • Cartersville

- Didn't allow a run in 13.1 innings to start the season and 15.2 innings dating back to last year
- Made an appearance in three straight games last week and picked up the win in the series opener vs. Tennessee (3/15)

CAREER STATISTICS

YEAR	ERA	W-L	G/S	IP	H	R	ER	BB	K	BAA
2017	6.39	1-0	14/0	12.2	20	9	9	8	9	.370
2018	3.64	5-0	24/0	29.2	25	18	12	15	32	.229
2019	0.47	3-0	9/0	19.0	14	1	1	5	24	.200
TOTAL	3.23	9-0	47/0	61.1	59	28	22	28	65	.253

CAREER HIGHS

Innings: 4.1, vs. Cincinnati (3/2/19)
Hits: 4, at Mississippi State (4/29/17)
Runs: 4, vs. South Alabama (3/7/17)
Earned Runs: 4, vs. South Alabama (3/7/17)
Strikeouts: 7, two times
Walks: 2, three times
Pitches: 69, vs. Cincinnati (3/2/19)

SEASON HIGHS

Innings: 4.1, vs. UC (3/2)
Hits: 3, three times
Runs: 1, vs. UC (3/2)
Earned Runs: 1, vs. UC (3/2)
Strikeouts: 7, vs. GS (2/15)
Walks: 2, at UCF (2/22)
Pitches: 69, vs. UC (3/2)

32 • TANNER BURNS RHP

6-0 • 205 • SO • Decatur, Ala. • Decatur

- Hasn't allowed a run in his last three starts (22.2 IP) and has struck out 34 batters with two walks in the span
- Tabbed the SEC Pitcher of the Week after matching the Auburn single-game record with 15 K vs. Cincinnati (3/1)
- Named a preseason All-American and member of the Golden Spikes Award watch list

CAREER STATISTICS

YEAR	ERA	W-L	G/S	IP	H	R	ER	BB	K	BAA
2018	3.01	7-4	17/17	86.2	73	41	29	37	77	.225
2019	0.54	3-0	5/5	33.1	15	2	2	5	48	.133
TOTAL	2.33	10-4	22/22	120.0	88	43	31	42	125	.201

CAREER HIGHS

Innings: 9.0, vs. Cincinnati (3/1/19)
Hits: 7, vs. Northeastern (6/2/18)
Runs: 4, four times
Earned Runs: 4, vs. Vanderbilt (5/5/18)
Strikeouts: 15, vs. Cincinnati (3/1/19)
Walks: 4, two times
Pitches: 111, vs. Tennessee (3/15/19)

SEASON HIGHS

Innings: 9.0, vs. UC (3/1)
Hits: 4, two times
Runs: 1, two times
Earned Runs: 1, two times
Strikeouts: 15, vs. UC (3/1)
Walks: 2, at UCF (2/22)
Pitches: 111, vs. UT (3/15)

13 • DAVIS DANIEL RHP

6-1 • 190 • JR • Montgomery, Ala. • St. James

- Drafted by Milwaukee in the 11th rd of the 2018 MLB Draft and elected to return to school
- Rated a top-100 junior by Perfect Game

CAREER STATISTICS

YEAR	ERA	W-L	G/S	IP	H	R	ER	BB	K	BAA
2017	5.89	4-3	17/16	70.1	75	47	46	26	61	.273
2018	4.86	3-4	19/10	66.2	74	40	36	32	70	.278
2019	4.50	0-0	1/1	2.0	4	2	1	0	4	.364
TOTAL	5.37	7-7	37/27	139.0	153	89	83	58	135	.277

CAREER HIGHS

Innings: 8.0, at Tennessee (4/15/17)
Hits: 9, at Texas A&M (4/9/17)
Runs: 7, two times
Earned Runs: 7, two times
Strikeouts: 8, two times
Walks: 4, three times
Pitches: 109, vs. Missouri (3/31/18)

SEASON HIGHS

Innings: 2.0, vs. GS (2/15)
Hits: 4, vs. GS (2/15)
Runs: 2, vs. GS (2/15)
Earned Runs: 1, vs. GS (2/15)
Strikeouts: 4, vs. GS (2/15)
Walks: --
Pitches: 47, vs. GS (2/15)

43 • RICHARD FITTS RHP

6-23 • 185 • FR • Helena, Ala. • Helena

- Pitched 1.1 scoreless innings and struck out a pair of batters in his own backyard in Birmingham

CAREER STATISTICS

YEAR	ERA	W-L	G/S	IP	H	R	ER	BB	K	BAA
2019	4.32	1-0	6/0	8.1	11	4	4	3	6	.314

SEASON HIGHS

Innings: 2.1, vs. GS (2/17)
Hits: 2, five times
Runs: 1, four times
Earned Runs: 1, four times
Strikeouts: 2, two times
Walks: 2, at UAB (3/19)
Pitches: 47, vs. GS (2/15)

18 • BROOKS FULLER LHP

6-12 • 215 • FR • Auburn, Ala. • Auburn

- Earned his first collegiate win after throwing 3.2 innings of relief in the series-clincher vs. Tennessee (3/16)
- Named the 2018 ASWA Pitcher and Player of the Year

CAREER STATISTICS

YEAR	ERA	W-L	G/S	IP	H	R	ER	BB	K	BAA
2019	1.38	1-0	6/1	13.0	7	7	2	9	7	.152

SEASON HIGHS

Innings: 3.2, vs. UT (3/16)
Hits: 2, two times
Runs: 3, vs. UTM (3/5)
Earned Runs: 1, two times
Strikeouts: 3, two times
Walks: 3, vs. UTM (3/5)
Pitches: 63, vs. UT (3/16)

23 • PEYTON GLAVINE LHP

5-11 • 176 • SO • Alpharetta, Ga. • Blessed Trinity

- Hasn't allowed a run and has struck out seven batters in his first five appearances and 4.0 IP this season

CAREER STATISTICS

YEAR	ERA	W-L	G/S	IP	H	R	ER	BB	K	BAA
2018	27.00	0-0	5/0	3.0	10	9	9	2	5	.526
2019	0.00	0-0	5/0	4.0	3	0	0	3	7	.200
TOTAL	11.57	0-0	10/0	7.0	13	9	9	5	12	.382

CAREER HIGHS

Innings: 1.0, five times
Hits: 5, vs. Northeastern (3/10/18)
Runs: 6, vs. Northeastern (3/10/18)
Earned Runs: 6, vs. Northeastern (3/10/18)
Strikeouts: 3, vs. Longwood (2/17/18)
Walks: 2, vs. AAMU (2/20/19)
Pitches: 35, vs. AAMU (2/20/19)

SEASON HIGHS

Innings: 1.0, three times
Hits: 3, vs. AAMU (2/20)
Runs: --
Earned Runs: --
Strikeouts: 2, three times
Walks: 2, vs. AAMU (2/20)
Pitches: 35, vs. AAMU (2/20)

36 • KYLE GRAY LHP

5-10 • 205 • R-JR • Austin, Texas • Blinn

- Earned his first win in an Auburn uniform after throwing the final 1.2 scoreless innings in the series finale vs. Tennessee (3/17)
- Ranked in the top-50 in the NJCAA in strikeouts and K/9.0 in 2018

CAREER STATISTICS

YEAR	ERA	W-L	G/S	IP	H	R	ER	BB	K	BAA
2017*	7.85	0-0	11/--	18.1	27	16	16	9	25	--
2018*	2.73	7-1	12/--	66.0	56	25	20	19	91	--
2019	5.00	1-1	5/2	9.0	8	7	5	7	7	.235

CAREER HIGHS

Innings: 7.0, four times*
Hits: 9, at Alvin (4/20/18)*
Runs: 6, two times*
Earned Runs: 6, two times*
Strikeouts: 12, vs. Laredo (3/24/18)*
Walks: 4, vs. Temple (2/16/18)*
Pitches: --
 *JUCO

SEASON HIGHS

Innings: 3.0, vs. GS (2/17)
Hits: 3, at UCF (2/23)
Runs: 4, at UCF (2/23)
Earned Runs: 4, at UCF (2/23)
Strikeouts: 4, vs. GS (2/17)
Walks: 2, three times
Pitches: 69, vs. GS (2/17)

20 • CODY GREENHILL RHP

6-4 • 216 • SO • Russellville, Ala. • Russellville

- Struck out four batters in 2.0 innings and earned his third save of the season vs. Tennessee (3/15)
- Earned a spot on the 2019 NCBA Stopper of the Year Award watch list

CAREER STATISTICS

YEAR	ERA	W-L	G/S	IP	H	R	ER	BB	K	BAA
2018	2.30	6-3	21/0	58.2	53	17	15	19	55	.242
2019	2.30	0-0	8/0	15.2	11	5	4	4	10	.204
TOTAL	2.30	6-3	29/0	74.1	64	22	19	23	65	.234

CAREER HIGHS

Innings: 5.0, at Florida (4/27/18)
Hits: 6, two times
Runs: 3, two times
Earned Runs: 3, at N.C. State (6/3/18)
Strikeouts: 5, two times
Walks: 3, vs. Georgia State (2/20/18)
Pitches: 86, at N.C. State (6/3/18)

SEASON HIGHS

Innings: 2.2, two times
Hits: 4, vs. GS (2/16)
Runs: 2, vs. UTSA (3/9)
Earned Runs: 1, four times
Strikeouts: 4, vs. UTSA (3/9)
Walks: 2, vs. UT (3/17)
Pitches: 37, vs. UT (3/17)

8 • BAILEY HORN LHP

6-2 • 212 • R-SO • West, Texas • McLennan

- Earned his first win in an Auburn uniform after throwing 3.0 scoreless and hitless innings at UAB (3/19)
- Rated a top-75 junior college prospect by Perfect Game
- Eleven months removed from partial TJ surgery

CAREER STATISTICS

YEAR	ERA	W-L	G/S	IP	H	R	ER	BB	K	BAA
2017*	3.86	7-0	15/--	77.0	68	44	33	34	77	--
2019	8.59	1-0	4/2	7.1	10	7	7	3	3	.323

CAREER HIGHS

Innings: 7.1, vs. Grayson (3/8/17)*
Hits: 7, two times*
Runs: 6, vs. San Jac-North (5/30/17)*
Earned Runs: 6, vs. San Jac (5/30/17)*
Strikeouts: 8, at North Central Texas (4/19/17)*
Walks: 4, three times*
Pitches: --
 *JUCO

SEASON HIGHS

Innings: 3.0, two times
Hits: 5, at UCF (2/24)
Runs: 4, at UCF (2/24)
Earned Runs: 4, at UCF (2/24)
Strikeouts: 2, at UAB (3/19)
Walks: 1, three times
Pitches: 52, vs. GS (2/17)

33 • WILL MORRISON RHP

6-2 • 180 • FR • Cullman, Ala. • Cullman

- Struck out five of eight batters faced vs. AAMU (2/19)
- Named the 2018 6A Pitcher of the Year by AL.com
- Two-time Collegiate Baseball First Team High School All-American

CAREER STATISTICS

YEAR	ERA	W-L	G/S	IP	H	R	ER	BB	K	BAA
2019	5.14	0-0	5/0	7.0	7	4	4	2	7	.269

SEASON HIGHS

Innings: 2.0, three times
Hits: 2, two times
Runs: 2, vs. GS (2/16)
Earned Runs: 2, vs. GS (2/16)
Strikeouts: 5, vs. AAMU (2/19)
Walks: 1, two times
Pitches: 40, vs. AAMU (2/19)

44 • JACK OWEN LHP

6-2 • 174 • SO • Aliso Viejo, Calif. • JSerra Catholic

- Named the SEC Pitcher of the Week after throwing the first complete-game shutout of his career vs. UTSA (3/9)
- Turned in 10 strikeouts in 7.0 scoreless inning in his first weekend start vs. Cincinnati (3/2)
- Didn't allow an earned run in a record 28.2 IP dating back to last season before giving up a solo HR last Saturday

CAREER STATISTICS

YEAR	ERA	W-L	G/S	IP	H	R	ER	BB	K	BAA
2018	5.97	2-2	14/7	34.2	43	24	23	16	35	.312
2019	0.31	3-0	5/3	29.0	16	2	1	2	33	.162
TOTAL	3.39	5-2	19	10	1	1	1	2	63.2	.249

CAREER HIGHS

Innings: 9.0, vs. UTSA (3/9/19)
Hits: 9, at Georgia Tech (3/20/18)
Runs: 6, at Georgia Tech (3/20/18)
Earned Runs: 4, at Georgia Tech (3/20/18)
Strikeouts: 10, vs. Cincinnati (3/2/19)
Walks: 2, five times
Pitches: 98, vs. UTSA (3/9/19)

SEASON HIGHS

Innings: 9.0, vs. UTSA (3/9)
Hits: 4, two times
Runs: 1, two times
Earned Runs: 1, vs. UT (3/16)
Strikeouts: 10, vs. UT (3/2)
Walks: 2, vs. GS (2/17)
Pitches: 98, vs. UTSA (3/9)

29 • CARSON SKIPPER LHP

6-3 • 195 • FR • Trussville, Ala. • Hewitt-Trussville

- Has made three straight weekend starts and is tied for the team lead with three wins
- Three-time ASWA 7A First Team All-State honoree
- 2018 AL.com All-Birmingham Player of the Year

CAREER STATISTICS

YEAR	ERA	W-L	G/S	IP	H	R	ER	BB	K	BAA
2019	2.86	3-0	7/4	22.0	21	10	7	5	25	.247

SEASON HIGHS

Innings: 4.2, vs. UTSA (3/9)
Hits: 5, two times
Runs: 4, vs. Cincinnati (3/2)
Earned Runs: 3, two times
Strikeouts: 8, vs. AAMU (2/19)
Walks: 3, at UCF (2/24)
Pitches: 70, vs. UTSA (3/9)

40 • GARRETT WADE LHP

6-2 • 205 • FR • Hartselle, Ala. • Hartselle

- Has made three straight midweek starts and turned in two outings of 5.0 innings with eight strikeouts
- Named a 2017 Under Armour All-American and the 2018 Alabama Gatorade Player of the Year
- Drafted in the 38th rd of the 2018 MLB Draft by Tampa Bay

CAREER STATISTICS

YEAR	ERA	W-L	G/S	IP	H	R	ER	BB	K	BAA
2019	2.30	3-0	5/3	15.2	9	5	4	11	23	.167

SEASON HIGHS

Innings: 5.0, two times
Hits: 3, two times
Runs: 4, at UAB (3/19)
Earned Runs: 3, at UAB (3/19)
Strikeouts: 8, two times
Walks: 4, two times
Pitches: 91, at USA (3/12)

37 • RYAN WATSON RHP

6-5 • 215 • JR • Auburn, Ala. • Auburn

CAREER STATISTICS

YEAR	ERA	W-L	G/S	IP	H	R	ER	BB	K	BAA
2017	5.17	1-1	22/2	31.1	39	21	18	11	22	.298
2018	4.76	0-0	7/2	11.1	13	6	6	5	9	.310
2019	3.72	0-1	5/0	9.2	9	4	4	1	5	.265
TOTAL	4.82	1-2	34/4	52.1	61	31	28	17	36	.295

CAREER HIGHS

Innings: 3.1, three times
Hits: 5, two times
Runs: 3, two times
Earned Runs: 3, two times
Strikeouts: 3, two times
Walks: 3, vs. Memphis (3/14/18)
Pitches: 60, vs. Memphis (3/14/18)

SEASON HIGHS

Innings: 3.1, vs. GS (2/16)
Hits: 3, at UCF (2/23)
Runs: 2, vs. GS (2/16)
Earned Runs: 2, vs. GS (2/16)
Strikeouts: 2, vs. GS (2/16)
Walks: 1, vs. UTM (3/5)
Pitches: 44, vs. GS (2/16)

BIG INNINGS

Innings with four or more runs

AUBURN - 10

Date	Opponent	Inn.	Batters	R	H	E	Score
2/15	Georgia Southern	1	10	5	4	1	5-1
2/16	Georgia Southern	3	8	4	4	1	4-0
2/19	Alabama A&M	3	9	4	2	2	5-1
2/24	at UCF	4	7	4	4	0	9-6
3/2	Cincinnati (G2)	1	8	4	2	1	4-2
3/5	UT Martin	3	9	4	6	0	5-6
3/8	UTSA	3	8	4	3	1	4-0
3/9	UTSA (G2)	1	8	5	5	0	5-0
3/16	Tennessee	5	9	4	3	0	5-1
3/19	at UAB	5	13	8	5	1	8-4

Record with a big inning: 9-1
Record without a big inning: 10-1

OPPONENT - 2

Date	Opponent	Inn.	Batters	R	H	E	Score
2/24	at UCF	2	8	4	5	1	3-5
3/19	at UAB	2	8	4	2	1	4-0

Record when allowing a big inning: 2-0
Record when not allowing a big inning: 17-2

AUBURN IN THE NATIONAL AND SEC RANKINGS

TEAM	TOTAL	NCAA	SEC
ERA	2.11	1	1
Strikeouts	6	1	1
BB/9.0 IP	2.76	6	2
WHIP	1.05	7	4
K-BB Ratio	3.52	8	4
Hits Allowed/9.0 IP	6.66	13	6
Stolen Bases	40	22	4
Sac Flies	13	24	3
Walks	107	44	8
K/9.0 IP	9.7	43	10
Runs	144	47	13

INDIVIDUAL

9 RYAN BLISS	TOTAL	NCAA	SEC
Sac Flies	3	37	4

32 TANNER BURNS

WHIP	TOTAL	NCAA	SEC
WHIP	0.60	6	1
Strikeouts	48	7	2
Complete Games	1	8	1
ERA	0.54	11	3
H/9.0 IP	4.05	17	3
K-BB Ratio	9.60	22	8
K/9.0 IP	12.96	35	7

17 WILL HOLLAND

Stolen Bases	TOTAL	NCAA	SEC
Stolen Bases	10	48	4

16 KASON HOWELL

Sac Flies	TOTAL	NCAA	SEC
Sac Flies	4	7	1
Stolen Bases	10	48	4

44 JACK OWEN

K-BB Ratio	TOTAL	NCAA	SEC
K-BB Ratio	16.50	3	1
ERA	0.31	4	1
WHIP	0.62	7	2
Complete Games	1	8	1
BB/9.0 IP	0.62	8	1
H/9.0 IP	4.97	43	8

GAMEDAY EXPERIENCE: SAMFORD STADIUM-HITCHCOCK FIELD AT PLAINSMAN PARK

» Auburn's baseball home for the past 68 seasons, Samford Stadium-Hitchcock Field at Plainsman Park seats 4,096, including 3,227 chairback seats. Auburn's baseball field has been called a renaissance of Camden Yard proportions and received a new 24x64 foot video board, sound system and lighting prior to 2017.



PITCHING CAREERS

ELLIOTT ANDERSON'S CAREER APPEARANCES

2017 - FRESHMAN YEAR

Date	Opp (Res.)	DEC	QS	IP	H	R	ER	BBSO	HR	ERA	NP
2/17	GEORGE WASHINGTON (W, 9-0)	-	-	1.0	0	0	0	0	1	0.00	9
2/22	FLORIDA A&M (W, 12-8)	-	-	0.0	2	3	3	2	0	27.00	14
3/3	LIPSCOMB (W, 8-0)	-	-	0.1	1	0	0	1	1	20.25	20
3/7	SOUTH ALABAMA (L, 3-14)	-	-	0.2	3	4	4	2	1	31.50	22
3/10	PRESBYTERIAN (L, 8-11)	-	-	0.2	0	0	0	0	0	23.62	2
3/15	JACKSONVILLE STATE (W, 10-1)	-	-	2.0	3	0	0	0	1	13.50	25
4/25	TROY (L, 2-5)	-	-	1.2	2	0	0	2	0	9.95	22
4/29	at #7 Mississippi State (W, 5-3)	W	-	2.1	4	1	1	0	1	8.31	36
5/7	ALABAMA (L, 9-11)	-	-	0.2	0	0	0	1	0	7.71	11
5/9	at UAB (L, 2-8)	-	-	1.1	2	1	1	1	1	7.59	31
5/12	at #10 LSU (L, 3-5)	-	-	0.1	1	0	0	0	0	7.36	3
5/20	OLE MISS (L, 4-8)	-	-	1.1	1	0	0	0	1	6.57	19
5/24	vs. #4 Florida (L, 4-5)	-	-	0.0	0	0	0	1	0	6.57	5
6/5	at #16 Florida State (L, 0-6)	-	-	0.1	1	0	0	0	0	6.39	8

2018 - SOPHOMORE YEAR

Date	Opp (Res.)	DEC	QS	IP	H	R	ER	BBSO	HR	ERA	NP
2/18	LONGWOOD (W, 3-0)	-	-	2.0	1	0	0	1	2	0.00	31
2/21	TROY (W, 6-5)	-	-	0.1	3	3	0	1	0	0.00	21
2/24	BRYANT (W, 13-4)	W	-	2.1	0	0	0	0	0	0.00	34
2/27	at #15 South Alabama (W, 7-6)	W	-	1.0	1	2	2	1	2	3.18	19
3/2	BYU (W, 4-3)	-	-	0.0	1	0	0	0	0	3.18	2
3/6	at UAB (W, 11-8)	-	-	1.0	2	2	0	0	1	2.70	21
3/13	GEORGIA TECH (W, 12-7)	W	-	3.1	2	3	3	1	3	4.50	45
3/17	#6 TEXAS A&M (W, 11-5)	-	-	1.0	2	1	1	1	1	4.91	26
3/20	at Georgia Tech (L, 6-4)	-	-	2.0	2	0	0	2	4	4.15	45
3/23	at #8 Kentucky (L, 5-4)	-	-	0.0	0	0	0	0	0	4.15	1
3/25	at #8 Kentucky (L, 13-3)	-	-	0.0	1	2	2	1	0	5.54	13
3/27	vs. Alabama (W, 5-2)	-	-	0.0	0	0	0	1	0	5.54	5
4/3	ALABAMA A&M (W, 19-5)	W	-	1.2	0	0	0	0	1	4.91	18
4/10	at Samford (L, 12-3)	-	-	1.2	0	1	0	1	1	4.41	28
4/14	MISSISSIPPI STATE (L, 7-2)	-	-	1.0	0	0	0	1	1	4.15	20
4/17	UAB (W, 12-2)	W	-	4.0	0	0	0	1	7	3.37	48
4/24	SAMFORD (W, 7-2)	-	-	3.2	3	0	0	1	4	2.88	51
4/26	at #1 Florida (L, 3-1)	-	-	0.2	1	0	0	1	1	2.81	16
5/5	#17 VANDERBILT (W, 11-5)	-	-	0.2	2	1	1	1	0	3.08	10
5/10	at #5 Ole Miss (L, 5-4)	-	-	0.2	1	0	0	0	0	3.08	10
5/11	at #5 Ole Miss (L, 8-3)	-	-	1.0	1	1	1	0	1	3.21	15
5/15	at Troy (L, 9-5)	-	-	0.1	2	2	2	0	1	3.81	9
5/25	vs. #4 Ole Miss (L, 7-0)	-	-	0.1	0	0	0	0	1	3.77	4
6/2	vs. Army (W, 12-1)	-	-	1.0	1	0	0	0	2	3.64	18

2019 - JUNIOR YEAR

Date	Opp (Res.)	DEC	QS	IP	H	R	ER	BBSO	HR	ERA	NP
2/15	GEORGIA SOUTHERN (W, 11-2)	W	-	4.0	2	0	0	0	7	0.00	45
2/19	ALABAMA A&M (W, 10-1)	-	-	2.0	1	0	0	2	0	0.00	29
2/22	at UCF (W, 4-1)	-	-	2.0	3	0	0	2	2	0.00	42
2/24	at UCF (W, 13-9)	-	-	1.0	0	0	0	0	0	0.00	9
3/3	CINCINNATI (W, 9-5)	W	-	4.1	3	1	1	1	6	0.68	69
3/8	UTSA (W, 6-0)	-	-	2.0	0	0	0	0	0	0.59	19
3/12	at South Alabama (W, 6-2)	-	-	2.0	3	0	0	0	6	0.52	38
3/15	#21 TENNESSEE (W, 2-0)	W	-	0.1	0	0	0	1	0	0.51	6
3/16	#21 TENNESSEE (W, 5-2)	-	-	1.1	2	0	0	1	1	0.47	27

TANNER BURNS' CAREER APPEARANCES

*-Starter

2018 - FRESHMAN YEAR

Date	Opp (Res.)	DEC	QS	IP	H	R	ER	BBSO	HR	ERA	NP
2/18	*LONGWOOD (W, 3-0)	W	-	5.0	4	0	0	0	6	0.00	64
2/24	*BRYANT (W, 3-1)	-	X	7.0	2	1	1	2	8	0.75	96
3/3	*BYU (W, 9-5)	W	-	5.0	4	1	1	2	4	1.06	79
3/10	*NORTHEASTERN (L, 2-1)	L	-	4.1	5	2	2	4	5	1.69	84
3/18	*#6 TEXAS A&M (L, 5-1)	L	-	5.0	5	3	2	3	4	2.05	84
3/25	*at #8 Kentucky (L, 13-3)	L	-	2.0	4	4	3	3	2	1.28	50
4/1	*#24 MISSOURI (L, 5-0)	L	-	5.0	1	4	0	3	6	1.24	94
4/8	*at #5 Arkansas (L, 5-4)	-	X	6.0	4	2	1	2	7	0.29	94
4/15	*MISSISSIPPI STATE (W, 7-5)	-	-	4.2	5	3	3	1	4	1.26	71
4/21	*at Alabama (W, 5-0)	W	X	7.0	4	0	0	1	7	0.29	99
4/27	*at #1 Florida (W, 11-5)	-	-	4.0	3	3	3	2	6	2.62	85
5/5	*#17 VANDERBILT (W, 11-5)	W	-	5.0	5	4	4	2	5	1.30	79
5/12	*at #5 Ole Miss (L, 10-3)	-	-	1.2	3	3	3	1	0	3.36	40
5/17	*LSU (W, 11-4)	W	X	6.0	6	4	2	2	4	1.33	97
5/23	*vs. #4 Ole Miss (W, 9-3)	W	X	7.0	6	3	1	2	3	0.33	105
6/1	*vs. Northeastern (W, 13-4)	W	X	6.0	7	3	2	1	2	1.32	96
6/10	*vs. #1 Florida (W, 3-2)	-	X	6.0	5	1	1	4	3	0.31	97

2019 - SOPHOMORE YEAR

Date	Opp (Res.)	DEC	QS	IP	H	R	ER	BBSO	HR	ERA	NP
2/16	*GEORGIA SOUTHERN (L, 5-7)	-	-	5.0	3	1	1	1	7	1.80	74
2/22	*at UCF (W, 4-1)	W	-	5.2	2	1	1	2	7	0.69	96
3/1	*CINCINNATI (W, 5-0)	W	X	9.0	2	0	0	0	15	0.92	104
3/8	*UTSA (W, 6-0)	W	X	7.0	4	0	0	1	10	0.68	99
3/15	*#21 TENNESSEE (W, 2-0)	-	X	6.2	4	0	0	1	9	0.54	111

DAVIS DANIEL'S CAREER APPEARANCES

*-Starter

2017 - FRESHMAN YEAR

Date	Opp (Res.)	DEC	QS	IP	H	R	ER	BBSO	HR	ERA	NP	
2/19	*GEORGE WASHINGTON (W, 4-3)	-	-	4.1	7	2	2	0	3	0	4.15	75
2/26	*HOLY CROSS (W, 13-4)	-	-	4.1	5	2	2	0	6	1	4.15	72
3/5	*LIPSCOMB (L, 7-8)	-	-	1.1	5	5	5	2	1	0	8.10	45
3/8	*KENNESAW STATE (W, 6-4)	-	-	2.0	1	0	0	0	1	0	6.75	19
3/12	*PRESBYTERIAN (W, 8-0)	W	X	6.0	3	0	0	2	8	0	4.50	92
3/19	*#5 FLORIDA (W, 6-5)	-	-	2.1	3	4	4	1	0	0	5.75	45
3/26	*at Georgia (W, 4-1)	W	X	6.0	4	0	0	1	6	0	4.44	-
4/1	*#6 SOUTH CAROLINA (L, 0-7)	L	-	5.1	4	4	4	2	4	0	4.83	93
4/9	*at Texas A&M (L, 1-3)	L	-	5.1	9	3	3	1	5	0	4.86	90
4/15	*at Tennessee (W, 8-1)	W	X	8.0	3	0	0	3	5	0	4.00	101
4/22	*#16 ARKANSAS (L, 3-7)	-	-	5.0	5	3	3	2	3	1	4.14	92
4/29	*at #7 Mississippi State (W, 17-8)	-	-	4.1	6	7	7	2	1	3	4.97	81
5/7	*ALABAMA (L, 9-11)	-	-	4.0	5	3	3	1	5	1	5.09	67
5/13	at #10 LSU (L, 1-9)	-	-	1.1	0	2	2	3	0	0	5.28	29
5/19	*OLE MISS (W, 9-1)	W	X	6.1	4	1	1	3	8	0	4.91	106
5/25	*vs. #13 Arkansas (L, 0-12)	L	-	3.1	6	7	7	2	5	2	5.58	65
6/4	*at #16 Florida State (L, 7-8)	-	-	1.0	5	4	3	1	0	0	5.89	42

2018 - SOPHOMORE YEAR

Date	Opp (Res.)	DEC	QS	IP	H	R	ER	BBSO	HR	ERA	NP	
2/17	*LONGWOOD (W, 25-1)	W	-	3.0	1	0	0	1	3	0	0.00	52
2/24	*BRYANT (13-4)	-	-	3.2	7	4	4	0	2	1	5.40	74
3/3	*BYU (W, 21-4)	W	-	6.0	6	4	4	2	5	1	5.68	93
3/10	*NORTHEASTERN (W, 14-8)	-	-	3.1	7	1	1	2	4	0	5.06	73
3/17	*#6 TEXAS A&M (W, 11-5)	-	-	4.2	5	3	1	4	5	0	4.35	94
3/25	*at #8 Kentucky (W, 4-3)	-	-	5.0	3	1	1	4	4	0	3.86	92
3/31	*#24 MISSOURI (L, 2-1)	L	X	6.2	5	2	1	2	7	0	3.34	109
4/7	*at #5 Arkansas (L, 13-2)	L	-	2.0	4	4	3	2	0	0	3.93	42
4/10	at Samford (L, 12-3)	-	-	1.1	4	2	2	1	2	1	4.29	33
4/14	*MISSISSIPPI STATE (L, 7-2)	L	-	3.0	7	6	6	2	5	0	5.35	69
4/21	at Alabama (W, 20-5)	W	-	4.1	2	1	1	1	3	0	5.02	53
4/28	at #1 Florida (L, 12-3)	-	-	0.1	3	2	2	2	0	0	5.40	21
5/6	*#17 VANDERBILT (W, 14-0)	-	-	1.0	1	0	0	0	2	0	5.28	18
5/10	*at #5 Ole Miss (L, 5-4)	L	-	5.0	6	5	5	2	5	2	5.66	77
5/18	LSU (L, 6-2)	-	-	2.1	1	0	0	1	5	0	5.40	42
5/22	vs. Kentucky (W, 4-3 [11])	-	-	5.1	6	2	2	2	6	0	5.21	82
6/3	at #11 N.C. State (W, 15-7)	-	-	1.1	2	1	1	0	2	0	5.25	16
6/9	at #1 Florida (L, 8-2)	-	-	3.0	3	2	2	0	4	2	5.28	42
6/11	at #1 Florida (L, 3-2)	-	-	5.1	1	0	0	4	6	0	4.86	87

2019 - JUNIOR YEAR

Date	Opp (Res.)	DEC	QS	IP	H	R	ER	BBSO	HR	ERA	NP	
2/15	*GEORGIA SOUTHERN (W, 11-2)	-	-	2.0	4	2	1	0	4	0	4.50	47

RICHARD FITT'S CAREER APPEARANCES

2019 - FRESHMAN YEAR

Date	Opp (Res.)	DEC	QS	IP	H	R	ER	BBSO	HR	ERA	NP
2/17											

KYLE GRAY'S CAREER APPEARANCES

*-Starter

2019 - REDSHIRT JUNIOR YEAR

Date	Opp (Res.)	DEC	QS	IP	H	R	ER	BB	SO	HR	ERA	NP
2/17	*GEORGIA SOUTHERN (W, 4-3)	-	-	3.0	2	2	0	2	3	0	0.00	69
2/23	*at UCF (L, 1-6)	L	-	1.1	3	4	4	2	1	0	8.31	36
3/6	UT MARTIN (W, 2-0)	-	-	1.0	1	0	0	0	1	0	6.75	16
3/12	at South Alabama (W, 6-2)	-	-	2.0	1	1	1	1	2	1	5.79	30
3/17	#21 TENNESSEE (W, 5-3)	W	-	1.2	1	0	0	2	0	0	5.00	29

CODY GREENHILL'S CAREER APPEARANCES

2018 - FRESHMAN YEAR

Date	Opp (Res.)	DEC	QS	IP	H	R	ER	BB	SO	HR	ERA	NP
2/16	LONGWOOD (W, 6-0)	-	-	1.0	1	0	0	1	0	0	0.00	23
2/20	GEORGIA STATE (W, 3-2)	W	-	3.1	0	0	0	3	4	0	0.00	66
2/24	BRYANT (W, 13-4)	-	-	2.0	3	0	0	0	4	0	0.00	39
2/27	at #15 South Alabama (W, 7-6)	-	-	2.0	2	0	0	1	1	0	0.00	26
3/3	BYU (W, 9-5)	-	-	3.1	5	1	1	1	4	0	0.77	48
3/6	at UAB (W, 11-8)	-	-	2.0	0	0	0	0	3	0	0.66	20
3/10	NORTHEASTERN (L, 2-1)	-	-	4.2	1	0	0	1	4	0	0.49	59
4/3	ALABAMA A&M (W, 19-5)	-	-	1.0	1	0	0	0	1	0	0.47	15
4/8	at #5 Arkansas (L, 5-4)	L	-	1.2	1	1	1	2	1	0	0.86	33
4/15	MISSISSIPPI STATE (W, 7-5)	W	-	4.1	5	2	2	0	5	0	1.42	78
4/21	at Alabama (W, 5-0)	-	-	2.0	2	0	0	1	4	0	1.32	38
4/27	at #1 Florida (W, 11-5)	W	-	5.0	6	2	2	2	3	0	1.67	81
5/5	#17 VANDERBILT (W, 11-5)	-	-	3.1	1	0	0	2	3	0	1.51	44
5/12	at #5 Ole Miss (L, 10-3)	L	-	4.2	3	1	1	1	3	1	1.56	69
5/17	LSU (W, 11-4)	-	-	3.0	3	0	0	0	2	0	1.45	39
5/19	LSU (W, 14-5)	-	-	2.0	3	3	1	1	3	1	1.59	38
5/22	vs. Kentucky (W, 4-3[11])	W	-	3.0	3	0	0	0	2	0	1.49	36
5/25	vs. #4 Ole Miss (L, 7-0)	-	-	2.2	4	2	2	2	2	2	1.76	48
6/3	at #11 N.C. State (W, 15-7)	W	-	4.1	6	3	3	2	5	1	2.11	86
6/10	vs. #1 Florida (W, 3-2)	W	-	3.0	2	1	1	1	1	1	2.16	42
6/11	at #1 Florida (L, 3-2)	L	-	0.1	1	1	1	0	0	1	2.30	8

2019 - SOPHOMORE YEAR

Date	Opp (Res.)	DEC	QS	IP	H	R	ER	BB	SO	HR	ERA	NP
2/16	GEORGIA SOUTHERN (L, 5-7)	-	-	2.2	4	1	1	1	0	0	3.38	34
2/22	at UCF (W, 4-1)	-	-	1.1	0	0	0	0	1	0	2.25	18
3/2	CINCINNATI (W, 5-0)	-	-	2.0	0	0	0	1	1	0	1.29	27
3/5	UT MARTIN (W, 15-9)	-	-	2.0	1	1	1	0	0	0	2.00	15
3/9	UTSA (W, 8-3)	-	-	2.0	3	2	1	0	4	0	2.45	36
3/15	#21 TENNESSEE (W, 2-0)	-	-	2.0	0	0	0	0	4	0	2.08	26
3/17	#21 TENNESSEE (W, 5-3)	-	-	2.2	3	1	1	2	0	1	2.30	37

RYAN HOERTER'S CAREER APPEARANCES

*-Starter

2018 - FRESHMAN YEAR

Date	Opp (Res.)	DEC	QS	IP	H	R	ER	BB	SO	HR	ERA	NP
2/17	LONGWOOD (W, 25-1)	-	-	1.0	1	0	0	0	0	0	0.00	9
2/24	BRYANT (W, 13-4)	-	-	1.0	0	0	0	0	1	0	0.00	13
3/6	*at UAB (W, 11-8)	-	-	3.0	3	4	4	2	1	1	7.20	64
3/13	*GEORGIA TECH (W, 12-7)	-	-	1.0	1	0	0	4	1	0	6.00	35
3/25	at #8 Kentucky (L, 13-3)	-	-	1.0	3	2	2	0	1	1	7.71	18
4/3	ALABAMA A&M (W, 19-5)	-	-	1.0	0	0	0	1	1	0	6.75	18
4/7	at #5 Arkansas (L, 13-2)	-	-	0.2	1	0	0	0	0	0	6.23	10

BAILEY HORN'S CAREER APPEARANCES

2019 - REDSHIRT SOPHOMORE YEAR

Date	Opp (Res.)	DEC	QS	IP	H	R	ER	BB	SO	HR	ERA	NP
2/17	GEORGIA SOUTHERN (W, 4-3)	-	-	3.0	2	0	0	1	0	0	0.00	52
2/24	*at UCF (W, 13-9)	-	-	1.0	5	4	4	0	0	1	9.00	30
3/5	*UT MARTIN (W, 15-9)	-	-	0.1	3	3	3	1	1	0	14.54	18
3/19	at UAB (W, 13-5)	W	-	3.0	0	0	0	1	2	0	8.59	34

WILL MORRISON'S CAREER APPEARANCES

2019 - FRESHMAN YEAR

Date	Opp (Res.)	DEC	QS	IP	H	R	ER	BB	SO	HR	ERA	NP
2/16	GEORGIA SOUTHERN (L, 5-7)	-	-	0.1	2	2	2	0	0	0	54.00	8
2/19	ALABAMA A&M (W, 10-1)	-	-	2.0	1	0	0	1	5	0	7.71	40
2/24	at UCF (W, 13-9)	-	-	2.0	1	1	1	0	0	1	6.23	23
3/6	UT MARTIN (W, 2-0)	-	-	0.2	1	0	0	1	1	0	5.40	21
3/19	at UAB (W, 13-5)	-	-	2.0	2	1	1	0	1	0	5.14	22

JACK OWEN'S CAREER APPEARANCES

*-Starter

2018 - FRESHMAN YEAR

Date	Opp (Res.)	DEC	QS	IP	H	R	ER	BB	SO	HR	ERA	NP
2/17	LONGWOOD (W, 25-1)	-	-	1.0	1	1	1	2	1	0	9.00	29
3/3	BYU (W, 21-4)	-	-	3.0	2	0	0	0	1	0	2.25	33
3/13	GEORGIA TECH (W, 12-7)	-	-	3.0	2	0	0	1	5	0	1.29	45
3/20	*at Georgia Tech (L, 6-4)	L	-	3.1	9	6	6	2	3	1	6.10	56
3/27	*vs. Alabama (W, 5-2)	W	-	4.0	1	0	0	2	4	0	4.40	73
4/1	#24 MISSOURI (L, 5-0)	-	-	1.0	1	0	0	0	1	0	4.11	18
4/3	ALABAMA A&M (W, 19-5)	-	-	1.0	4	2	2	0	1	1	4.96	26
4/7	at #5 Arkansas (L, 13-2)	-	-	0.0	1	4	4	3	0	0	7.16	20
4/10	*at Samford (L 12-3)	L	-	1.0	5	4	4	0	0	1	8.83	23
4/24	*SAMFORD (W, 7-2)	W	-	5.1	6	2	2	0	5	0	7.54	77
5/8	*SOUTH ALABAMA (W, 10-4)	-	-	4.0	3	3	2	1	6	0	7.09	66
5/11	at #5 Ole Miss (L, 8-3)	-	-	1.0	1	0	0	0	1	0	6.83	10

5/15	*at Troy (L, 9-5)	-	-	4.1	5	1	1	2	6	0	6.19	93
5/22	*vs. Kentucky (W, 4-3 [11])	-	-	2.2	2	1	1	3	1	1	5.97	43

2019 - SOPHOMORE YEAR

Date	Opp (Res.)	DEC	QS	IP	H	R	ER	BB	SO	HR	ERA	NP
2/17	GEORGIA SOUTHERN (W, 4-3)	W	-	4.2	4	0	0	2	4	0	0.00	67
2/23	at UCF (L, 1-6)	-	-	4.1	3	1	0	0	8	0	0.00	79
3/2	*CINCINNATI (W, 5-0)	W	X	7.0	3	0	0	0	10	0	0.00	88
3/9	*UTSA (W, 5-0)	W	X	9.0	4	0	0	0	7	0	0.00	98
3/16	*#21 TENNESSEE (W, 5-2)	-	-	4.0	2	1	1	0	4	1	0.31	55

BLAKE SCHILLECI'S CAREER APPEARANCES

2018 - JUNIOR YEAR

Date	Opp (Res.)	DEC	QS	IP	H	R	ER	BB	SO	HR	ERA	NP
2/20	GEORGIA STATE (W, 3-2)	-	-	0.2	0	0	0	1	1	0	0.00	14
2/23	BRYANT (W, 15-7)	-	-	1.2	2	3	3	0	0	1	11.57	36
3/6	at UAB (W, 11-8)	-	-	0.2	1	0	0	1	1	0	9.00	11
3/10	NORTHEASTERN (W, 14-8)	-	-	0.1	1	1	1	1	0	1	10.80	11
3/14	MEMPHIS (W, 5-4)	-	-	1.2	1	0	0	0	1	0	7.20	22
3/25	at #8 Kentucky (L, 13-3)	-	-	0.2	3	2	2	0	0	0	9.53	15

2019 - SENIOR YEAR

Date	Opp (Res.)	DEC	QS	IP	H	R	ER	BB	SO	HR	ERA	NP
2/19	ALABAMA A&M (W, 10-1)	-	-	1.0	0	0	0	0	2	0	0.00	9

CARSON SKIPPER'S CAREER APPEARANCES

*-Starter

2019 - FRESHMAN YEAR

Date	Opp (Res.)	DEC	QS	IP	H	R	ER	BB	SO	HR	ERA	NP
2/15	GEORGIA SOUTHERN (W, 11-2)	-	-	3.0	3	0	0	1	1	0	0.00	48
2/19	*ALABAMA A&M (W, 10-1)	W	-	4.0	2	1	0	0	8	0	0.00	67
2/24	at UCF (W, 13-9)	W	-	2.0	3	3	3	3	1	1	3.00	58
3/2	*CINCINNATI (W, 9-5)	-	-	3.0	5	4	3	0	4	1	4.50	59
3/6	UT MARTIN (W, 2-0)	-	-	2.1	0	0	0	0	5	0	3.77	31
3/9	*UTSA (W, 8-3)	W	-	4.2	5	0	0	0	5	0	2.84	70
3/17	*#21 TENNESSEE (W, 5-3)	-	-	3.0	3	2	1	1	1	0	2.86	

SUPERLATIVES AND MISCELLANEOUS NOTES

STARTS BY POSITION

STARTING PITCHER

Tanner Burns	5	4-1
Carson Skipper	4	4-0
Jack Owen	3	3-0
Garrett Wade	3	3-0
Bailey Horn	2	2-0
Kyle Gray	2	1-1
Davis Daniel	1	1-0
Brooks Fuller	1	1-0

CATCHER

Matt Scheffler	17	16-1
Chase Hall	4	3-1

FIRST BASE

Rankin Woley	21	19-2
--------------	----	------

SECOND BASE

Ryan Bliss	20	18-2
Everett Lau	1	1-0

THIRD BASE

Edouard Julien	20	18-2
Ed Johnson	1	1-0

SHORTSTOP

Will Holland	20	18-2
Ryan Bliss	1	1-0

LEFT FIELD

Judd Ward	20	18-2
Conor Davis	1	1-0

CENTER FIELD

Kason Howell	21	19-2
--------------	----	------

RIGHT FIELD

Steven Williams	21	19-2
-----------------	----	------

DESIGNATED HITTER

Conor Davis	16	14-2
Everett Lau	5	5-0

2019 AUBURN & OPPONENT HIGHS

TEAM BATTING AUBURN OPPONENT

Runs in a game	15, vs. UTM (3/5)	9, two times
Runs in an inning	8, [5th] at UAB (3/19)	4, two times
Most Hits in a game	18, vs. UTM (3/5)	12, GS (2/16)
Fewest Hits in a game	3, vs. UTM (3/6)	2, UC (3/1)
Hits in an inning	6, [3rd] vs. UTM (3/5)	5, [2nd] UCF (2/24)
2B in a game	4, two times	5, UTM (3/5)
3B in a game	2, vs. AAMU (2/19)	1, UT (3/17)
HR in a game	3, two times	4, UCF (2/24)
SB in a game	6, vs. UT (3/17)	4, UT (3/17)
LOB in a game	13, vs. UTM (3/5)	16, GS (2/17)
K in a game	11, vs. UC (3/1)	17, AAMU (2/19)
BB in a game	9, three times	7, UAB (3/19)

TEAM PITCHING AUBURN OPPONENT

K in a game	17, vs. AAMU (2/19)	11, UC (3/1)
BB in a game	7, at UAB (3/19)	9, three times
Pitchers used	7, vs. GS (2/16)	7, UAB (3/19)
Total Quality Starts	5	5

TEAM FIELDING AUBURN OPPONENT

Errors in a game	3, vs. GS (2/17)	4, AAMU (2/19)
DP turned in a game	2, at UCF (2/24)	2, three times

IND. BATTING AUBURN OPPONENT

Hits in a game	4, Holland vs. UTM (3/5)	5, Harford [UTM] (3/5)
Runs in a game	3, five times	4, Stoner [UTM] (3/5)
2B in a game	2, Woley vs. UC (3/1)	2, Harford [UTM] (3/5)
3B in a game	1, five times	1, Ferguson [UT] (3/17)
HR in a game	2, Julien vs. AAMU (2/20)	2, Beaver [UCF] (2/24)
RBI in a game	5, Lau vs. UTM (3/5)	5, Hartford [UTM] (3/5)
XBH in a game	2, four times	2, three times
SB in a game	2, six times	2, Charleston [UT] (3/15)
BB in a game	3, three times	3, three times
HBP in a game	2, two times	2, Curry [GS] (2/17)
K in a game	3, five times	4, three times
Hitting Streak	10 g, Bliss (2/17-3/5)	3 g, six times
Consec. G w/HR	Williams (2/24-3/1)	N/A

IND. PITCHING AUBURN

K by a starter	15, Burns vs. UC (3/1)	7, two times
K by a reliever	8, Owen at UCF (2/23)	6, Shawver [UC] (3/1)
BB by a starter	4, Wade two times	5, Linginfelter [UT] (3/16)
BB by a reliever	3, two times	5, Whitehead [UCF] (2/24)
IP by a starter	9.0, two times	7.2, Stallings [UT] (3/15)
IP by a reliever	4.2, Owen vs. GS (2/17)	4.2, Dalton [USA] (3/12)

MISCELLANEOUS AUBURN

Biggest comeback win	5, UTM (3/5)
Biggest blown lead loss	4, vs. GS (2/16)
Largest margin of victory	9, two times
Largest margin of defeat	5, at UCF (2/23)
Longest game, Time	4:34, vs. GS (2/17)
Longest game, Time (9 inn)	3:50, at UCF (2/24)
Shortest game, Time (9 inn)	2:20, UTSA (3/9 - G1)
Longest game, Innings	13, two times
Largest crowd, Home	4,096, vs. GS (2/16)
Largest crowd, Road	4,037, at UAB (3/19)
Largest crowd, Neutral	N/A

STARTS BY ORDER

LEADOFF

Will Holland	11	10-1
Judd Ward	10	9-1

2ND SPOT

Steven Williams	11	10-1
Will Holland	9	8-1
Rankin Woley	1	1-0

3RD SPOT

Edouard Julien	10	9-1
Rankin Woley	6	5-1
Steven Williams	5	5-0

CLEANUP

Rankin Woley	12	11-1
Edouard Julien	6	5-1
Steven Williams	2	2-0
Conor Davis	1	2-0

5TH SPOT

Ryan Bliss	6	6-0
Conor Davis	6	5-1
Edouard Julien	4	4-0
Steven Williams	3	2-1
Rankin Woley	2	2-0

6TH SPOT

Conor Davis	10	9-1
Ryan Bliss	7	6-1
Everett Lau	3	3-0
Kason Howell	1	1-0

7TH SPOT

Kason Howell	12	11-1
Ryan Bliss	8	7-1
Everett Lau	1	1-0

8TH SPOT

Judd Ward	9	9-0
Kason Howell	8	7-1
Everett Lau	2	2-0
Chase Hall	1	1-0
Matt Scheffler	1	0-1

9TH SPOT

Matt Scheffler	16	16-0
Chase Hall	3	2-1
Ed Johnson	1	1-0
Judd Ward	1	0-1

PITCHING NOTES

2019 BULLPEN BY NUMBERS

Total App.....	56
Saves/Opp.....	6/8
IR/IRS.....	40/14
BA Against.....	.213
ERA.....	1.96

SAVES/OPP

Richard Fitts.....	0/1
Brooks Fuller.....	1/1
Cody Greenhill.....	3/4
Carson Skipper.....	2/2

INHERITED RUNNERS/SCORED

Elliott Anderson.....	2/2
Richard Fitts.....	3/0
Brooks Fuller.....	5/2
Peyton Glavine.....	2/0
Cody Greenhill.....	9/2
Bailey Horn.....	2/0
Will Morrison.....	1/1
Jack Owen.....	2/1
Carson Skipper.....	4/2
Garrett Wade.....	1/1
Ryan Watson.....	7/3

1ST BATTER FACED/RETIRED

Elliott Anderson.....	9/5
Richard Fitts.....	6/4
Brooks Fuller.....	5/4
Kyle Gray.....	3/3
Cody Greenhill.....	8/6
Peyton Glavine.....	5/4
Bailey Horn.....	2/2
Will Morrison.....	5/3
Jack Owen.....	2/1
Blake Schilleci.....	1/1
Carson Skipper.....	3/2
Garrett Wade.....	2/0
Ryan Watson.....	5/4

RELIEF ERA

Peyton Glavine.....	0.00
Bailey Horn.....	0.00
Jack Owen.....	0.00
Blake Schilleci.....	0.00
Garrett Wade.....	0.00
Elliott Anderson.....	0.47
Brooks Fuller.....	1.80
Kyle Gray.....	1.93
Cody Greenhill.....	2.30
Carson Skipper.....	3.68
Ryan Watson.....	3.72
Richard Fitts.....	4.32
Will Morrison.....	5.14

BP SCORELESS IP (current/long)

Elliott Anderson.....	5.2	15.2
Davis Daniel.....	5.2	5.2
Richard Fitts.....	1.2	2.1
Brooks Fuller.....	--	5.0
Peyton Glavine.....	4.1	4.1
Kyle Gray.....	1.1	3.0
Cody Greenhill.....	--	11.0
Ryan Hoerter.....	2.0	2.0
Bailey Horn.....	6.0	6.0
Will Morrison.....	1.1	3.0
Jack Owen.....	3.1	7.1
Blake Schilleci.....	1.0	3.2
Carson Skipper.....	2.1	3.1
Garrett Wade.....	4.0	4.0
Ryan Watson.....	1.1	4.2

2019 Auburn Baseball
Team Game-by-Game for Auburn (as of Mar 20, 2019)
Pitching (All games)

Date	Opponent	ip	h	r	er	bb	so	2b	3b	hr	wp	bk	hbp	dp	ibb	score	w-l	sv	era
Feb 15	GEORGIA SOUTHE	9.0	9	2	1	1	12	2	0	0	0	0	0	0	0	11-2	1-0	1	1.00
Feb 16	GEORGIA SOUTHE	13.0	12	7	7	3	11	1	0	2	4	0	1	1	1	5-7	1-1	1	3.27
Feb 17	GEORGIA SOUTHE	13.0	10	3	1	6	7	1	0	0	1	0	2	1	2	4-3	2-1	1	2.31
Feb 19	ALABAMA A&M	9.0	4	1	0	1	17	2	0	0	0	0	2	0	0	10-1	3-1	1	1.84
Feb 20	ALABAMA A&M	9.0	8	2	0	5	10	2	0	0	1	0	0	1	0	10-2	4-1	1	1.53
Feb 22	at UCF	9.0	5	1	1	4	10	1	0	0	0	0	1	0	0	4-1	5-1	2	1.45
Feb 23	at UCF	8.0	9	6	5	2	9	2	0	0	0	0	0	0	0	1-6	5-2	2	1.93
Feb 24	at UCF	9.0	11	9	9	3	3	1	0	4	0	0	2	2	0	13-9	6-2	2	2.73
Mar 01	CINCINNATI	9.0	2	0	0	0	15	1	0	0	0	0	0	0	0	5-0	7-2	2	2.45
Mar 02	CINCINNATI	9.0	3	0	0	1	11	1	0	0	0	0	0	0	0	5-0	8-2	3	2.23
Mar 02	CINCINNATI	9.0	8	5	4	1	11	3	0	2	1	0	0	0	0	9-5	9-2	4	2.38
Mar 05	UT MARTIN	9.0	10	9	6	5	3	5	0	0	0	0	2	0	0	15-9	10-2	4	2.66
Mar 06	UT MARTIN	9.0	3	0	0	3	15	0	0	0	2	0	1	0	0	2-0	11-2	5	2.47
Mar 08	TEXAS AT SAN AN	9.0	4	0	0	1	10	1	0	0	1	0	0	1	0	6-0	12-2	5	2.30
Mar 09	TEXAS AT SAN AN	9.0	4	0	0	0	7	0	0	0	0	0	0	1	0	5-0	13-2	5	2.15
Mar 09	TEXAS AT SAN AN	9.0	10	3	2	1	12	1	0	0	0	0	1	0	0	8-3	14-2	5	2.15
Mar 12	at South Alabama	9.0	6	2	2	5	16	0	0	2	0	1	0	0	0	6-2	15-2	5	2.14
*Mar 15	TENNESSEE	9.0	4	0	0	2	13	0	0	0	0	1	0	0	0	2-0	16-2	6	2.02
*Mar 16	TENNESSEE	9.0	6	2	2	3	8	0	0	1	0	0	0	0	0	5-2	17-2	6	2.02
*Mar 17	TENNESSEE	9.0	10	3	2	6	2	2	1	1	0	0	0	1	1	5-3	18-2	6	2.02
Mar 19	at UAB	9.0	7	5	4	7	9	2	0	0	0	0	0	0	0	13-5	19-2	6	2.11
Totals		196.0	145	60	46	60	211	28	1	12	10	1	13	8	4	144-60	19-2	6	2.11

AUBURN STARTING PITCHER BREAKDOWN

Starter	Quality		Run	RS/	Auburn
	GS	Starts	Support	Start	Record
T. Burns	5	3	16	3.2	4-1
C. Skipper	4	0	15	3.8	4-0
J. Owen	3	2	8	2.7	3-0
G. Wade	3	0	5	1.7	3-0
B. Horn	2	0	3	1.5	2-0
K. Gray	2	0	1	0.5	1-1
D. Daniel	1	0	5	5.0	1-0
B. Fuller	1	0	3	3.0	1-0

Auburn Overall Rankings			Auburn SEC-Only Rankings		
Category	Rank	No.	Category	Rank	No.
ERA	1st	2.11	ERA	1st	1.33
Opp BA	T-5th	.204	Opp BA	5th	.202
Hits Allowed	5th	145	Hits Allowed	T-4th	20
Walks	T-2nd	60	Walks	T-7th	11
Strikeouts	9th	211	Strikeouts	T-9th	23

AUBURN PITCHING BREAKDOWN

	W-L	ERA	IP	H	R	ER	BB	K	HR	AVG	W-L	ERA	IP	H	R	ER	BB	K	HR	AVG	
STARTERS	9-1	2.29	90.1	64	32	23	23	117	4	.194	HOME	15-1	1.48	152.0	107	37	25	39	164	6	.196
RELIEVERS	10-1	1.96	105.2	81	28	23	37	94	8	.213	ROAD	4-1	4.30	44.0	38	23	21	21	47	6	.230
TOTALS	19-2	2.11	196.0	145	60	46	60	211	12	.204	NEUT.	--	--	--	--	--	--	--	--	--	--

HITTING NOTES

2019 MULTI-HIT GAMES

	2	3	4	5+	Total
Rankin Woley	7	1	-	-	8
Edouard Julien	5	1	-	-	6
Steven Williams	4	2	-	-	6
Conor Davis	6	-	-	-	6
Will Holland	4	-	1	-	5
Ryan Bliss	3	1	-	-	4
Kason Howell	3	1	-	-	4
Matt Scheffler	3	1	-	-	4
Judd Ward	3	1	-	-	4
Everett Lau	1	1	-	-	2

CAREER MULTI-HIT GAMES

	2	3	4	5+	Total
Will Holland	24	7	2	-	33
Conor Davis	28	4	-	-	32
Edouard Julien	17	5	-	-	22
Steven Williams	11	8	3	-	22
Judd Ward	8	1	-	-	9
Rankin Woley	7	1	-	-	8
Ryan Bliss	3	1	-	-	4
Kason Howell	3	1	-	-	4
Matt Scheffler	3	1	-	-	4
Everett Lau	1	1	-	-	2

2019 MULTI-RBI GAMES

	2	3	4	5+	Total
Edouard Julien	6	3	-	-	9
Rankin Woley	6	1	-	-	7
Ryan Bliss	4	-	-	-	4
Conor Davis	2	-	1	-	3
Judd Ward	1	1	-	-	2
Steven Williams	1	1	-	-	2
Everett Lau	-	-	-	1	1
Will Holland	1	-	-	-	1
Chase Hall	1	-	-	-	1
Kason Howell	-	1	-	-	1

CAREER MULTI-RBI GAMES

	2	3	4	5+	Total
Edouard Julien	11	10	6	-	27
Conor Davis	13	4	3	1	21
Will Holland	11	7	2	-	20
Steven Williams	8	5	2	1	16
Rankin Woley	6	1	-	-	7
Judd Ward	3	1	-	-	4
Ryan Bliss	4	-	-	-	4
Chase Hall	1	-	-	-	1
Kason Howell	-	1	-	-	1
Everett Lau	-	-	-	1	1

CAREER STARTS

	Career	Consec.
Will Holland	126	16
Conor Davis	102	6
Steven Williams	86	86
Edouard Julien	79	17
Judd Ward	41	8
Ryan Bliss	21	21
Kason Howell	21	21
Rankin Woley	21	21
Matt Scheffler	17	5
Everett Lau	6	1
Chase Hall	4	1
Ed Johnson	1	-

TEAM NOTES

Auburn Overall SEC Rankings			Auburn SEC-Only Rankings		
Category	Rank	No.	Category	Rank	No.
Avg.	11th	.272	Avg.	8th	.227
Hits	12th	191	Hits	T-10th	20
2B	12th	35	2B	T-6th	3
HR	13th	15	HR	T-13th	0
BB	8th	107	BB	9th	10

2019 AUBURN HOME RUNS

No.	Player (#)	Opponent (Date)	On	Outs	Inn.	Pitcher
1	Edouard Julien (1)	Georgia Southern (2/17)	0	0	7th	Edwards (R)
2	Edouard Julien (2)	Alabama A&M (2/20)	0	0	5th	Mendoza (L)
3	Judd Ward (1)	Alabama A&M (2/20)	0	0	8th	Figueroa (R)
4	Edouard Julien (3)	Alabama A&M (2/20)	1	2	8th	Figueroa (R)
5	Edouard Julien (4)	at UCF (2/22)	1	0	2nd	Schuermann (L)
6	Conor Davis (1)	at UCF (2/24)	1	0	2nd	Spicer (R)
7	Steven Williams (1)	at UCF (2/24)	1	1	3rd	Spicer (R)
8	Rankin Woley (1)	at UCF (2/24)	0	2	4th	Sinclair (R)
9	Steven Williams (2)	Cincinnati (3/1)	1	1	7th	Shawver (L)
10	Ryan Bliss (1)	Cincinnati (3/2)	0	2	3rd	Batcho (L)
11	Edouard Julien (5)	UT Martin (3/5)	0	1	4th	Cannon (R)
12	Everett Lau (1)	UT Martin (3/5)	2	1	7th	O'Doherty (R)
13	Conor Davis (2)	UT Martin (3/6)	0	2	4th	Bullington (R)
14	Matt Scheffler (1)	UTSA (3/9)	0	2	5th	Foust (R)
15	Conor Davis (3)	at UAB (3/19)	3	2	5th	Wesson (R)

AUBURN CAREER HOME RUN BREAKDOWN

	1R	2R	3R	GS	Career	Home	Road	Last
Bliss	1	--	--	--	1	1	0	3/02/19
Davis	1	1	3	1	6	4	2	3/19/19
Holland	8	5	1	--	15	9	7	6/02/18
Julien	6	5	8	3	22	12	10	3/5/19
Lau	--	--	1	--	1	1	--	3/5/19
Scheffler	1	--	--	--	1	1	--	3/9/19
Ward	1	0	0	0	1	1	0	2/20/19
Williams	5	5	3	1	14	8	6	3/01/19
Woley	1	--	--	--	1	--	1	2/24/19

HITTING STREAKS

	Current	'19	Career
Ryan Bliss	1	10	10
Kason Howell	2	5	5
Rankin Woley	3	5	5
Judd Ward	1	5	5
Edouard Julien	4	5	6
Conor Davis	2	7	11
Matt Scheffler	-	6	5
Chase Hall	-	1	1
Brody Moore	1	1	1
Will Holland	2	5	8
Steven Williams	1	5	6
Everett Lau	-	2	2

REACHED BASE STREAKS

	Current	'19	Career
Steven Williams	1	19	25
Rankin Woley	3	17	17
Judd Ward	1	13	13
Edouard Julien	8	11	14
Ryan Bliss	1	10	10
Kason Howell	2	10	10
Matt Scheffler	3	9	9
Will Holland	8	8	18
Conor Davis	2	7	19
Everett Lau	-	5	5
Chase Hall	-	3	3
Ed Johnson	1	1	1
Brody Moore	1	1	1
Brett Olson	1	1	2

BUNT HITS

Player	No.
Judd Ward	2
Ryan Bliss	1
Kason Howell	1
Edouard Julien	1
TOTAL	5

SAC BUNTS

Player	No.
Steven Williams	3
Kason Howell	2
Ryan Bliss	1
Will Holland	1
Judd Ward	1
Matt Scheffler	1
TOTAL	9

SAC FLIES

Player	No.
Kason Howell	4
Ryan Bliss	3
Rankin Woley	2
Edouard Julien	1
Judd Ward	1
Steven Williams	1
Matt Scheffler	1
TOTAL	13

OUTFIELD ASSISTS

Player	No.
Judd Ward	3
Kason Howell	1
TOTAL	4

PINCH HITS

Player	No.
TOTAL	0

AUBURN 2019 GAME-BY-GAME STARTING LINEUPS

DATE	OPP	1	2	3	4	5	6	7	8	9	SP
2/15	Georgia Southern	Ward	Holland	Williams	Woley	Julien	Davis	Bliss	Howell	Scheffler	Daniel
2/16	Georgia Southern	Holland	Williams	Woley	Julien	Davis	Bliss	Howell	Scheffler	Ward	Burns
2/17	Georgia Southern	Ward	Holland	Williams	Woley	Julien	Davis	Bliss	Howell	Hall	Gray
2/19	Alabama A&M	Ward	Holland	Williams	Woley	Bliss	Howell	Lau	Hall	Johnson	Skipper
2/20	Alabama A&M	Ward	Woley	Williams	Davis	Julien	Bliss	Howell	Lau	Scheffler	Fuller
2/22	at UCF	Ward	Holland	Williams	Woley	Julien	Davis	Bliss	Howell	Scheffler	Burns
2/23	at UCF	Ward	Holland	Julien	Woley	Williams	Davis	Bliss	Howell	Hall	Gray
2/24	at UCF	Ward	Holland	Julien	Woley	Williams	Davis	Bliss	Howell	Scheffler	Horn
3/1	Cincinnati	Ward	Holland	Julien	Woley	Williams	Davis	Bliss	Howell	Scheffler	Burns
3/2	Cincinnati	Ward	Holland	Julien	Williams	Woley	Davis	Bliss	Howell	Scheffler	Owen
3/3	Cincinnati	Ward	Holland	Julien	Woley	Williams	Davis	Bliss	Howell	Scheffler	Skipper
3/5	UT Martin	Holland	Williams	Julien	Woley	Bliss	Lau	Howell	Ward	Scheffler	Horn
3/6	UT Martin	Holland	Williams	Julien	Woley	Bliss	Davis	Howell	Lau	Scheffler	Wade
3/8	UTSA	Holland	Williams	Julien	Woley	Bliss	Davis	Howell	Ward	Scheffler	Burns
3/9	UTSA	Holland	Williams	Julien	Woley	Bliss	Lau	Howell	Ward	Scheffler	Owen
3/10	UTSA	Holland	Williams	Julien	Woley	Bliss	Davis	Howell	Ward	Hall	Skipper
3/12	at South Alabama	Holland	Williams	Woley	Julien	Davis	Bliss	Howell	Ward	Scheffler	Wade
3/15	Tennessee*	Holland	Williams	Woley	Julien	Davis	Bliss	Howell	Ward	Scheffler	Burns
3/16	Tennessee*	Holland	Williams	Woley	Julien	Davis	Bliss	Howell	Ward	Scheffler	Owen
3/17	Tennessee*	Holland	Williams	Woley	Julien	Davis	Bliss	Howell	Ward	Scheffler	Skipper
3/19	at UAB	Holland	Williams	Woley	Julien	Davis	Bliss	Howell	Ward	Scheffler	Wade
3/22	at Mississippi State*										
3/23	at Mississippi State*										
3/24	at Mississippi State*										
3/26	vs. Alabama%										
3/29	at South Carolina*										
3/30	at South Carolina*										
3/31	at South Carolina*										
4/2	Georgia Tech										
4/4	Arkansas*										
4/5	Arkansas*										
4/6	Arkansas*										
4/9	Jacksonville State										
4/12	at Texas A&M*										
4/13	at Texas A&M*										
4/14	at Texas A&M*										
4/16	at Georgia Tech										
4/18	Ole Miss*										
4/19	Ole Miss*										
4/20	Ole Miss*										
4/23	at Jacksonville State										
4/25	at Vanderbilt*										
4/26	at Vanderbilt*										
4/27	at Vanderbilt*										
5/3	Alabama*										
5/4	Alabama*										
5/5	Alabama*										
5/7	UAB										
5/10	Georgia*										
5/11	Georgia*										
5/12	Georgia*										
5/14	North Alabama*										
5/16	at LSU*										
5/17	at LSU*										
5/18	at LSU*										

* - SEC Game

% - MAX Capital City Classic (Montgomery, Ala.)

AUBURN 2019 GAME-BY-GAME STARTERS

DATE	OPP	SP	C	1B	2B	3B	SS	LF	CF	RF	DH
2/15	Georgia Southern	Daniel	Scheffler	Woley	Bliss	Julien	Holland	Ward	Howell	Williams	Davis
2/16	Georgia Southern	Burns	Scheffler	Woley	Bliss	Julien	Holland	Ward	Howell	Williams	Davis
2/17	Georgia Southern	Gray	Hall	Woley	Bliss	Julien	Holland	Ward	Howell	Williams	Davis
2/19	Alabama A&M	Skipper	Hall	Woley	Bliss	Johnson	Holland	Ward	Howell	Williams	Lau
2/20	Alabama A&M	Fuller	Scheffler	Woley	Lau	Julien	Bliss	Ward	Howell	Williams	Davis
2/22	at UCF	Burns	Scheffler	Woley	Bliss	Julien	Holland	Ward	Howell	Williams	Davis
2/23	at UCF	Gray	Hall	Woley	Bliss	Julien	Holland	Ward	Howell	Williams	Davis
2/24	at UCF	Horn	Scheffler	Woley	Bliss	Julien	Holland	Ward	Howell	Williams	Davis
3/1	Cincinnati	Burns	Scheffler	Woley	Bliss	Julien	Holland	Ward	Howell	Williams	Lau
3/2	Cincinnati	Owens	Scheffler	Woley	Bliss	Julien	Holland	Ward	Howell	Williams	Davis
3/3	Cincinnati	Skipper	Scheffler	Woley	Bliss	Julien	Holland	Ward	Howell	Williams	Davis
3/5	UT Martin	Horn	Scheffler	Woley	Bliss	Julien	Holland	Ward	Howell	Williams	Lau
3/6	UT Martin	Wade	Scheffler	Woley	Bliss	Julien	Holland	Davis	Howell	Williams	Lau
3/8	UTSA	Burns	Scheffler	Woley	Bliss	Julien	Holland	Ward	Howell	Williams	Davis
3/9	UTSA	Owen	Scheffler	Woley	Bliss	Julien	Holland	Ward	Howell	Williams	Lau
3/10	UTSA	Skipper	Hall	Woley	Bliss	Julien	Holland	Ward	Howell	Williams	Davis
3/12	at South Alabama	Wade	Scheffler	Woley	Bliss	Julien	Holland	Ward	Howell	Williams	Davis
3/15	Tennessee*	Burns	Scheffler	Woley	Bliss	Julien	Holland	Ward	Howell	Williams	Davis
3/16	Tennessee*	Owen	Scheffler	Woley	Bliss	Julien	Holland	Ward	Howell	Williams	Davis
3/17	Tennessee*	Skipper	Scheffler	Woley	Bliss	Julien	Holland	Ward	Howell	Williams	Davis
3/19	at UAB	Wade	Scheffler	Woley	Bliss	Julien	Holland	Ward	Howell	Williams	Davis
3/22	at Mississippi State*										
3/23	at Mississippi State*										
3/24	at Mississippi State*										
3/26	vs. Alabama%										
3/29	at South Carolina*										
3/30	at South Carolina*										
3/31	at South Carolina*										
4/2	Georgia Tech										
4/4	Arkansas*										
4/5	Arkansas*										
4/6	Arkansas*										
4/9	Jacksonville State										
4/12	at Texas A&M*										
4/13	at Texas A&M*										
4/14	at Texas A&M*										
4/16	at Georgia Tech										
4/18	Ole Miss*										
4/19	Ole Miss*										
4/20	Ole Miss*										
4/23	at Jacksonville State										
4/25	at Vanderbilt*										
4/26	at Vanderbilt*										
4/27	at Vanderbilt*										
5/3	Alabama*										
5/4	Alabama*										
5/5	Alabama*										
5/7	UAB										
5/10	Georgia*										
5/11	Georgia*										
5/12	Georgia*										
5/14	North Alabama*										
5/16	at LSU*										
5/17	at LSU*										
5/18	at LSU*										

* - SEC Game

^ - MAX Capital City Classic (Montgomery, Ala.)

OVERALL STATS



**2019 Auburn Baseball
Overall Statistics for Auburn (as of Mar 19, 2019)
(All games Sorted by Batting avg)**



Record: 19-2 Home: 15-1 Away: 4-1 SEC: 3-0

Player	avg	gp-gs	ab	r	h	2b	3b	hr	rbi	tb	slg%	bb	hp	so	gdp	ob%	sf	sh	sb-att	po	a	e	fld%	
4 Woley, Rankin	.325	21-21	83	16	27	7	1	1	21	39	.470	9	3	24	4	.402	2	0	2-2	171	15	1	.995	
16 Howell, Kason	.292	21-21	72	14	21	4	0	0	14	25	.347	9	3	16	0	.375	4	2	10-11	56	1	2	.966	
10 Julien, Edouard	.292	20-20	72	22	21	4	0	5	22	40	.556	18	4	24	1	.453	1	0	2-2	7	28	4	.897	
6 Scheffler, Matt	.288	19-17	59	13	17	3	0	1	9	23	.390	5	4	6	1	.377	1	1	5-6	168	19	2	.989	
24 Davis, Conor	.286	18-17	70	10	20	3	0	3	12	32	.457	3	1	12	3	.324	0	0	1-1	2	0	0	1.000	
1 Ward, Judd	.261	21-20	69	13	18	2	2	1	10	27	.391	15	4	13	0	.416	1	1	1-2	37	3	1	.976	
41 Williams, Steven	.256	21-21	78	18	20	3	0	2	10	29	.372	15	2	16	1	.385	1	3	2-2	43	0	0	1.000	
17 Holland, Will	.253	20-20	75	16	19	3	0	0	6	22	.293	16	3	14	3	.404	0	1	10-11	12	46	5	.921	
9 Bliss, Ryan	.247	21-21	77	15	19	4	1	1	12	28	.364	12	0	18	1	.337	3	1	5-5	27	43	1	.986	

19 Moore, Brody	1.000	2-0	1	1	1	0	1	0	0	3	3.000	0	0	0	0	1.000	0	0	0-0	0	0	0	.000	
2 Lau, Everett	.250	9-6	24	4	6	1	0	1	6	10	.417	2	1	6	1	.333	0	0	1-1	4	3	0	1.000	
11 Hall, Chase	.143	6-4	14	0	2	1	0	0	2	3	.214	1	1	1	1	.250	0	0	0-0	41	2	2	.956	
7 Johnson, Ed	.000	2-1	4	0	0	0	0	0	0	0	.000	1	0	1	0	.200	0	0	0-0	3	1	0	1.000	
5 Eaton, Jarrett	.000	4-0	2	1	0	0	0	0	0	0	.000	0	0	0	0	.000	0	0	1-1	1	0	0	1.000	
3 Warner, Devin	.000	2-0	2	0	0	0	0	0	0	0	.000	0	0	1	0	.000	0	0	0-0	0	0	0	.000	
21 Henderson, Jackso	.000	3-0	1	1	0	0	0	0	0	0	.000	0	0	1	0	.000	0	0	0-0	1	0	0	1.000	
38 Olson, Brett	.000	1-0	0	0	0	0	0	0	0	0	.000	1	0	0	0	1.000	0	0	0-0	0	0	0	.000	
Totals	.272	21	703	144	191	35	5	15	124	281	.400	107	26	153	16	.382	13	9	40-44	588	186	21	.974	
Opponents	.204	21	710	60	145	28	1	12	48	211	.297	60	13	211	7	.277	5	9	21-24	547	192	34	.956	

LOB - Team (167), Opp (149). DPs turned - Team (8), Opp (18). IBB - Team (6), Julien, E. 4, Holland, W. 1, Howell, K. 1, Opp (4). Picked off - Scheffler, M 2, Holland, W. 1, Howell, K. 1.

(All games Sorted by Earned run avg)

Player	era	w-l	app	gs	cg	sho	sv	ip	h	r	er	bb	so	2b	3b	hr	b/avg	wp	hp	bks	sfa	sha
44 Owen, Jack	0.31	3-0	5	3	1	1/1	0	29.0	16	2	1	2	33	2	0	1	.162	1	0	0	0	2
14 Anderson, Elliott	0.47	3-0	9	0	0	0/2	0	19.0	14	1	1	5	24	4	0	1	.200	1	1	0	0	0
32 Burns, Tanner	0.54	3-0	5	5	1	1/2	0	33.1	15	2	2	5	48	3	0	0	.133	1	1	0	0	0
40 Wade, Garrett	2.30	3-0	5	3	0	0/1	0	15.2	9	5	4	11	23	2	0	1	.167	2	1	1	0	2
20 Greenhill, Cody	2.30	0-0	8	0	0	0/2	3	15.2	11	5	4	4	10	2	0	1	.204	1	3	0	1	0
29 Skipper, Carson	2.86	3-0	7	4	0	0/1	2	22.0	21	10	7	5	25	3	1	2	.247	1	1	0	0	1

23 Glavine, Peyton	0.00	0-0	5	0	0	0/0	0	4.0	3	0	0	3	7	1	0	0	.200	0	0	0	0	0
31 Schilleci, Blake	0.00	0-0	1	0	0	0/0	0	1.0	0	0	0	0	2	0	0	0	.000	0	0	0	0	0
18 Fuller, Brooks	1.38	1-0	6	1	0	0/0	1	13.0	7	7	2	9	7	0	0	1	.152	1	1	0	0	0
37 Watson, Ryan	3.72	0-1	5	0	0	0/0	0	9.2	9	4	4	1	5	2	0	1	.265	0	0	0	2	1
43 Fitts, Richard	4.32	1-0	6	0	0	0/0	0	8.1	11	4	4	3	6	3	0	1	.314	0	0	0	0	1
13 Daniel, Davis	4.50	0-0	1	1	0	0/0	0	2.0	4	2	1	0	4	0	0	0	.364	0	0	0	0	0
36 Gray, Kyle	5.00	1-1	5	2	0	0/1	0	9.0	8	7	5	7	7	2	0	1	.235	1	2	0	1	1
33 Morrison, Will	5.14	0-0	5	0	0	0/1	0	7.0	7	4	4	2	7	1	0	1	.269	1	3	0	1	0
8 Horn, Bailey	8.59	1-0	4	2	0	0/0	0	7.1	10	7	7	3	3	3	0	1	.323	0	0	0	0	1
Totals	2.11	19-2	21	21	2	6/4	6	196.0	145	60	46	60	211	28	1	12	.204	10	13	1	5	9
Opponents	6.22	2-19	21	21	0	0/0	0	182.1	191	144	126	107	153	35	5	15	.272	29	26	7	13	9

PB - Team (4), Scheffler, M 2, Hall, C. 2, Opp (1). Pickoffs - Team (3), Greenhill, C 1, Scheffler, M 1, Skipper, C. 1, Opp (4). SBA/ATT - Scheffler, M (18-21), Owen, J. (3-4), Burns, T. (3-4), Hall, C. (3-3), Daniel, D. (2-2), Fitts, R. (2-2), Skipper, C. (2-2), Gray, K. (2-2), Wade, G. (1-2), Morrison, W. (1-1), Horn, B. (1-1), Watson, R. (1-1), Fuller, B. (1-1), Anderson, E. (1-1), Greenhill, C (1-1).

SEC STATS



2019 Auburn Baseball
Conference statistics for Auburn (as of Mar 18, 2019)
(SEC games only Sorted by Batting avg)



Record: 3-0 Home: 3-0 Away: 0-0 SEC: 3-0

Player	avg	gp-gs	ab	r	h	2b	3b	hr	rbi	tb	slg%	bb	hp	so	gdp	ob%	sf	sh	sb-att	po	a	e	fld%	
1 Ward, Judd	.375	3-3	8	0	3	0	0	0	1	3	.375	1	0	1	0	.444	0	0	0-0	7	1	0	1.000	
17 Holland, Will	.300	3-3	10	3	3	0	0	0	0	3	.300	2	0	2	1	.417	0	0	4-4	2	9	2	.846	
10 Julien, Edouard	.300	3-3	10	1	3	1	0	0	4	4	.400	2	0	4	0	.417	0	0	0-0	3	5	0	1.000	
6 Scheffler, Matt	.286	3-3	7	2	2	0	0	0	3	2	.286	1	1	0	0	.444	0	0	1-2	24	1	1	.962	
24 Davis, Conor	.273	3-3	11	1	3	1	0	0	0	4	.364	0	0	0	2	.273	0	0	0-0	0	0	0	.000	
41 Williams, Steven	.200	3-3	10	1	2	0	0	0	0	2	.200	1	0	4	0	.273	0	1	0-0	5	0	0	1.000	
16 Howell, Kason	.200	3-3	10	2	2	1	0	0	0	3	.300	0	1	4	0	.273	0	0	2-2	10	0	0	1.000	
4 Woley, Rankin	.167	3-3	12	0	2	0	0	0	1	2	.167	0	0	3	1	.167	0	0	1-1	26	3	0	1.000	
9 Bliss, Ryan	.000	3-3	9	2	0	0	0	0	0	0	.000	3	0	3	0	.250	0	0	1-1	2	9	0	1.000	

2 Lau, Everett	.000	1-0	1	0	0	0	0	0	0	0	.000	0	0	0	0	.000	0	0	1-1	0	0	0	.000	
5 Eaton, Jarrett	.000	1-0	0	0	0	0	0	0	0	0	.000	0	0	0	0	.000	0	0	1-1	0	0	0	.000	
Totals	.227	3	88	12	20	3	0	0	9	23	.261	10	2	21	4	.320	0	1	11-12	81	29	3	.973	
Opponents	.202	3	99	5	20	2	1	2	4	30	.303	11	1	23	0	.288	0	0	6-6	72	29	6	.944	

LOB - Team (17), Opp (25). DPs turned - Team (1), Opp (5). IBB - Team (0), Opp (1). Picked off - Scheffler, M 1.

(SEC games only Sorted by Earned run avg)

Player	era	w-l	app	gs	cg	sho	sv	ip	h	r	er	bb	so	2b	3b	hr	b/avg	wp	hp	bk	sfa	sha
32 Burns, Tanner	0.00	0-0	1	1	0	0/1	0	6.2	4	0	0	1	9	0	0	0	.167	0	0	0	0	0
20 Greenhill, Cody	1.93	0-0	2	0	0	0/1	1	4.2	3	1	1	2	4	0	0	1	.188	0	1	0	0	0
44 Owen, Jack	2.25	0-0	1	1	0	0/0	0	4.0	2	1	1	0	4	0	0	1	.143	0	0	0	0	0
18 Fuller, Brooks	2.45	1-0	1	0	0	0/0	0	3.2	2	1	1	2	3	0	0	0	.154	0	0	0	0	0
29 Skipper, Carson	3.00	0-0	1	1	0	0/0	0	3.0	3	2	1	1	1	0	1	0	.250	0	0	0	0	0

14 Anderson, Elliott	0.00	1-0	2	0	0	0/1	0	1.2	2	0	0	2	1	0	0	0	.286	0	0	0	0	0
36 Gray, Kyle	0.00	1-0	1	0	0	0/0	0	1.2	1	0	0	2	0	1	0	0	.200	0	0	0	0	0
37 Watson, Ryan	0.00	0-0	1	0	0	0/0	0	1.0	2	0	0	0	1	0	0	0	.400	0	0	0	0	0
23 Glavine, Peyton	0.00	0-0	1	0	0	0/0	0	0.1	0	0	0	1	0	0	0	0	.000	0	0	0	0	0
43 Fitts, Richard	0.00	0-0	1	0	0	0/0	0	0.1	1	0	0	0	0	1	0	0	.500	0	0	0	0	0
Totals	1.33	3-0	3	3	0	1/1	1	27.0	20	5	4	11	23	2	1	2	.202	0	1	0	0	0
Opponents	3.00	0-3	3	3	0	0/0	0	24.0	20	12	8	10	21	3	0	0	.227	1	2	0	0	1

PB - Team (1), Scheffler, M 1. Pickoffs - Team (0), Opp (1). SBA/ATT - Scheffler, M (6-6), Gray, K. (2-2), Burns, T. (2-2), Watson, R. (1-1), Greenhill, C (1-1).

HOME GAMES



**2019 Auburn Baseball
Overall Statistics for Auburn (as of Mar 17, 2019)
(Home games Sorted by Batting avg)**



Record: 15-1 Home: 15-1 Away: 0-0 SEC: 3-0

Player	avg	gp-gs	ab	r	h	2b	3b	hr	rbi	tb	slg%	bb	hp	so	gdp	ob%	sf	sh	sb-att	po	a	e	fld%	
4 Woley, Rankin	.349	16-16	63	10	22	6	1	0	18	30	.476	6	2	18	3	.417	1	0	1-1	133	12	1	.993	
16 Howell, Kason	.339	16-16	56	11	19	4	0	0	12	23	.411	8	1	14	0	.418	2	1	9-10	41	1	2	.955	
10 Julien, Edouard	.327	15-15	55	18	18	3	0	4	18	33	.600	10	4	17	0	.457	1	0	2-2	6	23	4	.879	
6 Scheffler, Matt	.293	14-13	41	9	12	1	0	1	8	16	.390	5	3	4	1	.400	1	1	3-4	129	17	1	.993	
24 Davis, Conor	.265	13-12	49	6	13	2	0	1	4	18	.367	2	0	10	2	.294	0	0	1-1	2	0	0	1.000	
17 Holland, Will	.264	15-15	53	13	14	2	0	0	3	16	.302	14	2	8	2	.435	0	0	9-10	7	36	4	.915	
41 Williams, Steven	.262	16-16	61	13	16	3	0	1	6	22	.361	8	2	16	1	.361	1	2	0-0	32	0	0	1.000	
1 Ward, Judd	.260	16-15	50	9	13	2	0	1	5	18	.360	9	4	10	0	.406	1	1	1-2	29	3	0	1.000	
9 Bliss, Ryan	.193	16-16	57	13	11	1	1	1	8	17	.298	10	0	12	1	.300	3	1	5-5	23	32	1	.982	

19 Moore, Brody	1.000	1-0	1	0	1	0	1	0	0	3	3.000	0	0	0	0	1.000	0	0	0-0	0	0	0	.000	
2 Lau, Everett	.250	9-6	24	4	6	1	0	1	6	10	.417	2	1	6	1	.333	0	0	1-1	4	3	0	1.000	
11 Hall, Chase	.167	4-3	12	0	2	1	0	0	2	3	.250	1	0	0	1	.231	0	0	0-0	33	2	1	.972	
7 Johnson, Ed	.000	2-1	4	0	0	0	0	0	0	0	.000	1	0	1	0	.200	0	0	0-0	3	1	0	1.000	
5 Eaton, Jarrett	.000	3-0	2	0	0	0	0	0	0	0	.000	0	0	0	0	.000	0	0	1-1	1	0	0	1.000	
3 Warner, Devin	.000	2-0	2	0	0	0	0	0	0	0	.000	0	0	1	0	.000	0	0	0-0	0	0	0	.000	
21 Henderson, Jackso	.000	3-0	1	1	0	0	0	0	0	0	.000	0	0	1	0	.000	0	0	0-0	1	0	0	1.000	
38 Olson, Brett	.000	1-0	0	0	0	0	0	0	0	0	.000	1	0	0	0	1.000	0	0	0-0	0	0	0	.000	
Totals	.277	16	531	107	147	26	3	10	90	209	.394	77	19	118	12	.381	10	6	33-37	456	149	16	.974	
Opponents	.196	16	545	37	107	22	1	6	28	149	.273	39	10	164	5	.261	3	6	14-17	412	152	24	.959	

LOB - Team (124), Opp (110). DPs turned - Team (6), Opp (13). IBB - Team (3), Howell, K. 1, Julien, E. 1, Holland, W. 1, Opp (4). Picked off - Scheffler, M 2, Howell, K. 1.

(Home games Sorted by Earned run avg)

Player	era	w-l	app	gs	cg	sho	sv	ip	h	r	er	bb	so	2b	3b	hr	b/avg	wp	hp	bk	sfa	sha		
32 Burns, Tanner	0.33	2-0	4	4	1	1/2	0	27.2	13	1	1	3	41	2	0	0	.138	1	0	0	0	0		
44 Owen, Jack	0.36	3-0	4	3	1	1/1	0	24.2	13	1	1	2	25	1	0	1	.159	1	0	0	0	2		
14 Anderson, Elliott	0.64	3-0	6	0	0	0/2	0	14.0	8	1	1	3	16	4	0	1	.160	1	0	0	0	0		
18 Fuller, Brooks	1.38	1-0	6	1	0	0/0	1	13.0	7	7	2	9	7	0	0	1	.152	1	1	0	0	0		
29 Skipper, Carson	1.80	2-0	6	4	0	0/1	2	20.0	18	7	4	2	24	3	1	1	.234	1	1	0	0	0		
20 Greenhill, Cody	2.70	0-0	6	0	0	0/2	2	13.1	11	5	4	4	9	2	0	1	.234	1	3	0	1	0		

40 Wade, Garrett	0.00	2-0	3	1	0	0/1	0	9.0	4	0	0	3	13	1	0	0	.133	2	1	0	0	1		
36 Gray, Kyle	0.00	1-0	3	1	0	0/1	0	5.2	4	2	0	4	4	1	0	0	.200	1	2	0	1	1		
23 Glavine, Peyton	0.00	0-0	4	0	0	0/0	0	3.0	3	0	0	3	5	1	0	0	.250	0	0	0	0	0		
31 Schilleci, Blake	0.00	0-0	1	0	0	0/0	0	1.0	0	0	0	0	2	0	0	0	.000	0	0	0	0	0		
37 Watson, Ryan	3.68	0-1	4	0	0	0/0	0	7.1	6	3	3	1	5	2	0	1	.240	0	0	0	1	1		
13 Daniel, Davis	4.50	0-0	1	1	0	0/0	0	2.0	4	2	1	0	4	0	0	0	.364	0	0	0	0	0		
43 Fitts, Richard	5.40	1-0	4	0	0	0/0	0	5.0	7	3	3	1	2	3	0	0	.333	0	0	0	0	1		
33 Morrison, Will	6.00	0-0	3	0	0	0/1	0	3.0	4	2	2	2	6	0	0	0	.333	1	2	0	0	0		
8 Horn, Bailey	8.10	0-0	2	1	0	0/0	0	3.1	5	3	3	2	1	2	0	0	.333	0	0	0	0	0		
Totals	1.48	15-1	16	16	2	6/4	5	152.0	107	37	25	39	164	22	1	6	.196	10	10	0	3	6		
Opponents	6.09	1-15	16	16	0	0/0	0	137.1	147	107	93	77	118	26	3	10	.277	25	19	6	10	6		

PB - Team (2), Scheffler, M 2, Opp (1). Pickoffs - Team (3), Skipper, C. 1, Scheffler, M 1, Greenhill, C 1, Opp (3). SBA/ATT - Scheffler, M (11-14), Burns, T. (3-4), Hall, C. (3-3), Owen, J. (2-3), Daniel, D. (2-2), Wade, G. (0-1), Fitts, R. (1-1), Greenhill, C (1-1), Horn, B. (1-1), Fuller, B. (1-1), Skipper, C. (1-1), Anderson, E. (1-1), Watson, R. (1-1).

AWAY GAMES



**2019 Auburn Baseball
Overall Statistics for Auburn (as of Mar 20, 2019)
(Away games Sorted by Batting avg)**



Record: 4-1 Home: 0-0 Away: 4-1 SEC: 0-0

Player	avg	gp-gs	ab	r	h	2b	3b	hr	rbi	tb	slg%	bb	hp	so	gdp	ob%	sf	sh	sb-att	po	a	e	fld%	
9 Bliss, Ryan	.400	5-5	20	2	8	3	0	0	4	11	.550	2	0	6	0	.455	0	0	0-0	4	11	0	1.000	
24 Davis, Conor	.333	5-5	21	4	7	1	0	2	8	14	.667	1	1	2	1	.391	0	0	0-0	0	0	0	.000	
6 Scheffler, Matt	.278	5-4	18	4	5	2	0	0	1	7	.389	0	1	2	0	.316	0	0	2-2	39	2	1	.976	
1 Ward, Judd	.263	5-5	19	4	5	0	2	0	5	9	.474	6	0	3	0	.440	0	0	0-0	8	0	1	.889	
4 Woley, Rankin	.250	5-5	20	6	5	1	0	1	3	9	.450	3	1	6	1	.360	1	0	1-1	38	3	0	1.000	
41 Williams, Steven	.235	5-5	17	5	4	0	0	1	4	7	.412	7	0	0	0	.458	0	1	2-2	11	0	0	1.000	
17 Holland, Will	.227	5-5	22	3	5	1	0	0	3	6	.273	2	1	6	1	.320	0	1	1-1	5	10	1	.938	
10 Julien, Edouard	.176	5-5	17	4	3	1	0	1	4	7	.412	8	0	7	1	.440	0	0	0-0	1	5	0	1.000	
16 Howell, Kason	.125	5-5	16	3	2	0	0	0	2	2	.125	1	2	2	0	.238	2	1	1-1	15	0	0	1.000	

11 Hall, Chase	.000	2-1	2	0	0	0	0	0	0	0	.000	0	1	1	0	.333	0	0	0-0	8	0	1	.889	
19 Moore, Brody	.000	1-0	0	1	0	0	0	0	0	0	.000	0	0	0	0	.000	0	0	0-0	0	0	0	.000	
5 Eaton, Jarrett	.000	1-0	0	1	0	0	0	0	0	0	.000	0	0	0	0	.000	0	0	0-0	0	0	0	.000	
Totals	.256	5	172	37	44	9	2	5	34	72	.419	30	7	35	4	.382	3	3	7-7	132	37	5	.971	
Opponents	.230	5	165	23	38	6	0	6	20	62	.376	21	3	47	2	.325	2	3	5-5	135	40	10	.946	

LOB - Team (43), Opp (39). DPs turned - Team (2), Opp (5). IBB - Team (3), Julien, E. 3. Picked off - Holland, W. 1.

(Away games Sorted by Earned run avg)

Player	era	w-l	app	gs	cg	sho	sv	ip	h	r	er	bb	so	2b	3b	hr	b/avg	wp	hp	bk	sfa	sha
14 Anderson, Elliott	0.00	0-0	3	0	0	0/0	0	5.0	6	0	0	2	8	0	0	0	.300	0	1	0	0	0
44 Owen, Jack	0.00	0-0	1	0	0	0/0	0	4.1	3	1	0	0	8	1	0	0	.176	0	0	0	0	0
32 Burns, Tanner	1.59	1-0	1	1	0	0/0	0	5.2	2	1	1	2	7	1	0	0	.105	0	1	0	0	0
33 Morrison, Will	4.50	0-0	2	0	0	0/0	0	4.0	3	2	2	0	1	1	0	1	.214	0	1	0	1	0
40 Wade, Garrett	5.40	1-0	2	2	0	0/0	0	6.2	5	5	4	8	10	1	0	1	.208	0	0	1	0	1
8 Horn, Bailey	9.00	1-0	2	1	0	0/0	0	4.0	5	4	4	1	2	1	0	1	.313	0	0	0	0	1

20 Greenhill, Cody	0.00	0-0	2	0	0	0/0	1	2.1	0	0	0	0	1	0	0	0	.000	0	0	0	0	0
23 Glavine, Peyton	0.00	0-0	1	0	0	0/0	0	1.0	0	0	0	0	2	0	0	0	.000	0	0	0	0	0
43 Fitts, Richard	2.70	0-0	2	0	0	0/0	0	3.1	4	1	1	2	4	0	0	1	.286	0	0	0	0	0
37 Watson, Ryan	3.86	0-0	1	0	0	0/0	0	2.1	3	1	1	0	0	0	0	0	.333	0	0	0	1	0
36 Gray, Kyle	13.50	0-1	2	1	0	0/0	0	3.1	4	5	5	3	3	1	0	1	.286	0	0	0	0	0
29 Skipper, Carson	13.50	1-0	1	0	0	0/0	0	2.0	3	3	3	3	1	0	0	1	.375	0	0	0	0	1
Totals	4.30	4-1	5	5	0	0/0	1	44.0	38	23	21	21	47	6	0	6	.230	0	3	1	2	3
Opponents	6.60	1-4	5	5	0	0/0	0	45.0	44	37	33	30	35	9	2	5	.256	4	7	1	3	3

PB - Team (2), Hall, C. 2. Pickoffs - Team (0), Opp (1). SBA/ATT - Scheffler, M (5-5), Owen, J. (1-1), Morrison, W. (1-1), Fitts, R. (1-1), Wade, G. (1-1), Skipper, C. (1-1).

LAST FIVE GAMES



**2019 Auburn Baseball
Overall Statistics for Auburn (as of Mar 20, 2019)
(Last Five Sorted by Batting avg)**



Record: 5-0 Home: 3-0 Away: 2-0 SEC: 3-0

Player	avg	gp-gs	ab	r	h	2b	3b	hr	rbi	tb	slg%	bb	hp	so	gdp	ob%	sf	sh	sb-att	po	a	e	fld%	
1 Ward, Judd	.333	5-5	15	2	5	0	1	0	3	7	.467	3	0	1	0	.444	0	0	0-0	9	1	1	.909	
24 Davis, Conor	.316	5-5	19	3	6	1	0	1	6	10	.526	0	1	0	2	.350	0	0	0-0	0	0	0	.000	
17 Holland, Will	.300	5-5	20	6	6	0	0	0	1	6	.300	2	1	5	1	.391	0	0	5-5	4	12	2	.889	
4 Woley, Rankin	.238	5-5	21	1	5	1	0	0	3	6	.286	1	0	5	1	.261	1	0	2-2	44	4	0	1.000	
9 Bliss, Ryan	.235	5-5	17	3	4	1	0	0	1	5	.294	4	0	6	0	.381	0	0	1-1	3	16	0	1.000	
6 Scheffler, Matt	.214	5-5	14	4	3	1	0	0	4	4	.286	1	2	0	0	.353	0	0	2-3	46	2	1	.980	
10 Julien, Edouard	.211	5-5	19	3	4	2	0	0	6	6	.316	4	0	7	1	.348	0	0	0-0	3	8	0	1.000	
41 Williams, Steven	.176	5-5	17	4	3	0	0	0	1	3	.176	5	0	4	0	.364	0	1	1-1	6	0	0	1.000	
16 Howell, Kason	.176	5-5	17	3	3	1	0	0	1	4	.235	1	1	4	0	.250	1	0	3-3	14	0	0	1.000	

11 Hall, Chase	.000	1-0	1	0	0	0	0	0	0	0	.000	0	0	0	0	.000	0	0	0-0	3	0	0	1.000	
2 Lau, Everett	.000	1-0	1	0	0	0	0	0	0	0	.000	0	0	0	0	.000	0	0	1-1	0	0	0	.000	
19 Moore, Brody	.000	1-0	0	1	0	0	0	0	0	0	.000	0	0	0	0	.000	0	0	0-0	0	0	0	.000	
5 Eaton, Jarrett	.000	2-0	0	1	0	0	0	0	0	0	.000	0	0	0	0	.000	0	0	1-1	0	0	0	.000	
Totals	.242	5	161	31	39	7	1	1	26	51	.317	21	5	32	5	.344	2	1	16-17	135	47	4	.978	
Opponents	.202	5	163	12	33	4	1	4	10	51	.313	23	1	48	0	.303	1	2	8-8	126	46	11	.940	

LOB - Team (33), Opp (43). DPs turned - Team (1), Opp (6). IBB - Team (0), Opp (1). Picked off - Scheffler, M 1.

(Last Five Sorted by Earned run avg)

Player	era	w-l	app	gs	cg	sho	sv	ip	h	r	er	bb	so	2b	3b	hr	b/avg	wp	hp	bk	sfa	sha		
32 Burns, Tanner	0.00	0-0	1	1	0	0/1	0	6.2	4	0	0	1	9	0	0	0	.167	0	0	0	0	0		
14 Anderson, Elliott	0.00	1-0	3	0	0	0/1	0	3.2	5	0	0	2	7	0	0	0	.313	0	0	0	0	0		
20 Greenhill, Cody	1.93	0-0	2	0	0	0/1	1	4.2	3	1	1	2	4	0	0	1	.188	0	1	0	0	0		
44 Owen, Jack	2.25	0-0	1	1	0	0/0	0	4.0	2	1	1	0	4	0	0	1	.143	0	0	0	0	0		
18 Fuller, Brooks	2.45	1-0	1	0	0	0/0	0	3.2	2	1	1	2	3	0	0	0	.154	0	0	0	0	0		
36 Gray, Kyle	2.45	1-0	2	0	0	0/0	0	3.2	2	1	1	3	2	1	0	1	.167	0	0	0	0	0		
40 Wade, Garrett	5.40	1-0	2	2	0	0/0	0	6.2	5	5	4	8	10	1	0	1	.208	0	0	1	0	1		

8 Horn, Bailey	0.00	1-0	1	0	0	0/0	0	3.0	0	0	0	1	2	0	0	0	.000	0	0	0	0	1		
43 Fitts, Richard	0.00	0-0	2	0	0	0/0	0	1.2	3	0	0	2	2	1	0	0	.375	0	0	0	0	0		
23 Glavine, Peyton	0.00	0-0	2	0	0	0/0	0	1.1	0	0	0	1	2	0	0	0	.000	0	0	0	0	0		
37 Watson, Ryan	0.00	0-0	1	0	0	0/0	0	1.0	2	0	0	0	1	0	0	0	.400	0	0	0	0	0		
29 Skipper, Carson	3.00	0-0	1	1	0	0/0	0	3.0	3	2	1	1	1	0	1	0	.250	0	0	0	0	0		
33 Morrison, Will	4.50	0-0	1	0	0	0/0	0	2.0	2	1	1	0	1	1	0	0	.286	0	0	0	1	0		
Totals	2.00	5-0	5	5	0	1/1	1	45.0	33	12	10	23	48	4	1	4	.202	0	1	1	1	2		
Opponents	5.36	0-5	5	5	0	0/0	0	42.0	39	31	25	21	32	7	1	1	.242	3	5	0	2	1		

PB - Team (1), Scheffler, M 1. Pickoffs - Team (0), Opp (1). SBA/ATT - Scheffler, M (8-8), Gray, K. (2-2), Burns, T. (2-2), Greenhill, C (1-1), Wade, G. (1-1), Fitts, R. (1-1), Watson, R. (1-1).

LAST 10 GAMES



2019 Auburn Baseball
Overall Statistics for Auburn (as of Mar 20, 2019)
(Last 10 Sorted by Batting avg)



Record: 10-0 Home: 8-0 Away: 2-0 SEC: 3-0

Player	avg	gp-gs	ab	r	h	2b	3b	hr	rbi	tb	slg%	bb	hp	so	gdp	ob%	sf	sh	sb-att	po	a	e	fld%	
6 Scheffler, Matt	.417	9-9	24	9	10	1	0	1	6	14	.583	3	3	0	0	.516	1	0	3-4	79	6	1	.988	
24 Davis, Conor	.333	8-8	30	5	10	1	0	2	9	17	.567	0	1	4	2	.355	0	0	1-1	2	0	0	1.000	
17 Holland, Will	.325	10-10	40	9	13	1	0	0	1	14	.350	4	2	7	1	.413	0	0	6-6	6	26	2	.941	
4 Woley, Rankin	.263	10-10	38	4	10	1	0	0	8	11	.289	4	1	10	2	.341	1	0	2-2	80	9	1	.989	
1 Ward, Judd	.259	10-9	27	4	7	0	1	0	4	9	.333	5	1	4	0	.394	0	0	0-0	15	1	1	.941	
10 Julien, Edouard	.257	10-10	35	11	9	3	0	1	11	15	.429	8	3	10	1	.435	0	0	0-0	4	15	1	.950	
16 Howell, Kason	.235	10-10	34	5	8	2	0	0	6	10	.294	3	1	9	0	.300	2	0	6-6	25	1	1	.963	
9 Bliss, Ryan	.206	10-10	34	8	7	2	0	0	4	9	.265	6	0	9	0	.310	2	0	3-3	15	24	0	1.000	
41 Williams, Steven	.189	10-10	37	8	7	1	0	0	3	8	.216	8	0	9	1	.333	0	1	1-1	15	0	0	1.000	

11 Hall, Chase	.250	2-1	4	0	1	0	0	0	0	1	.250	1	0	0	0	.400	0	0	0-0	16	0	0	1.000	
2 Lau, Everett	.231	4-3	13	2	3	1	0	1	5	7	.538	0	0	2	1	.231	0	0	1-1	0	0	0	.000	
3 Warner, Devin	.000	1-0	1	0	0	0	0	0	0	0	.000	0	0	0	0	.000	0	0	0-0	0	0	0	.000	
5 Eaton, Jarrett	.000	3-0	1	1	0	0	0	0	0	0	.000	0	0	0	0	.000	0	0	1-1	1	0	0	1.000	
19 Moore, Brody	.000	1-0	0	1	0	0	0	0	0	0	.000	0	0	0	0	.000	0	0	0-0	0	0	0	.000	
7 Johnson, Ed	.000	1-0	0	0	0	0	0	0	0	0	.000	1	0	0	0	1.000	0	0	0-0	3	0	0	1.000	
Totals	.267	10	318	67	85	13	1	5	57	115	.362	43	12	64	8	.369	6	1	24-25	270	91	7	.981	
Opponents	.198	10	324	24	64	11	1	4	20	89	.275	33	5	95	2	.280	2	2	10-12	246	90	16	.955	

LOB - Team (67), Opp (72). DPs turned - Team (3), Opp (9). IBB - Team (0), Opp (1). Picked off - Scheffler, M 2.

(Last 10 Sorted by Earned run avg)

Player	era	w-l	app	gs	cg	sho	sv	ip	h	r	er	bb	so	2b	3b	hr	b/avg	wp	hp	bks	sfa	sha
32 Burns, Tanner	0.00	1-0	2	2	0	0/2	0	13.2	8	0	0	2	19	1	0	0	.170	1	0	0	0	0
44 Owen, Jack	0.69	1-0	2	2	1	1/0	0	13.0	6	1	1	0	11	0	0	1	.140	0	0	0	0	0
29 Skipper, Carson	0.90	1-0	3	2	0	0/1	1	10.0	8	2	1	1	11	0	1	0	.216	1	0	0	0	0
18 Fuller, Brooks	1.23	1-0	3	0	0	0/0	0	7.1	4	4	1	6	3	0	0	0	.148	0	1	0	0	0
40 Wade, Garrett	3.09	2-0	3	3	0	0/1	0	11.2	6	5	4	10	18	1	0	1	.150	0	1	1	0	1
20 Greenhill, Cody	3.12	0-0	4	0	0	0/1	1	8.2	7	4	3	2	8	1	0	1	.219	0	3	0	0	0

14 Anderson, Elliott	0.00	1-0	4	0	0	0/2	0	5.2	5	0	0	2	7	0	0	0	.227	0	0	0	0	0
23 Glavine, Peyton	0.00	0-0	3	0	0	0/0	0	2.1	0	0	0	1	4	0	0	0	.000	0	0	0	0	0
36 Gray, Kyle	1.93	1-0	3	0	0	0/1	0	4.2	3	1	1	3	3	1	0	1	.188	1	0	0	0	0
37 Watson, Ryan	3.00	0-0	2	0	0	0/0	0	3.0	4	1	1	1	2	2	0	0	.333	0	0	0	1	0
33 Morrison, Will	3.38	0-0	2	0	0	0/1	0	2.2	3	1	1	1	2	1	0	0	.300	0	0	0	1	0
43 Fitts, Richard	4.50	1-0	4	0	0	0/0	0	4.0	7	2	2	2	4	3	0	0	.368	0	0	0	0	0
8 Horn, Bailey	8.10	1-0	2	1	0	0/0	0	3.1	3	3	3	2	3	1	0	0	.250	0	0	0	0	1
Totals	1.80	10-0	10	10	1	4/3	2	90.0	64	24	18	33	95	11	1	4	.198	3	5	1	2	2
Opponents	6.48	0-10	10	10	0	0/0	0	82.0	85	67	59	43	64	13	1	5	.267	13	12	4	6	1

PB - Team (2), Scheffler, M 2. Pickoffs - Team (1), Skipper, C. 1, Opp (2). SBA/ATT - Scheffler, M (9-11), Burns, T. (3-4), Gray, K. (2-2), Fitts, R. (2-2), Owen, J. (0-1), Wade, G. (1-1), Greenhill, C (1-1), Hall, C. (1-1), Watson, R. (1-1).

GAMES SUMMARY



**2019 Auburn Baseball
Games Summary for Auburn (as of Mar 20, 2019)
(All games)**



Score by innings	1	2	3	4	5	6	7	8	9	EX	Total
Auburn	20	10	21	11	25	14	16	22	4	1	144
Opponents	9	18	6	5	2	6	3	8	1	2	60

Record when ...

Overall	19-2	After 6 leading	16-1
Conference	3-0 trailing	1-1
Non-Conference	16-2 tied	2-0
Home games	15-1	After 7 leading	17-0
Away games	4-1 trailing	0-1
Neutral site	0-0 tied	2-1
Day games	11-1	After 8 leading	19-0
Night games	8-1 trailing	0-2
vs Left starter	3-1 tied	0-0
vs Right starter	16-1		
1-Run games	1-0	Hit 0 home runs	9-2
2-Run games	3-1	... 1 home run	7-0
5+Run games	10-1	... 2+ home runs	3-0
Extra innings	1-1		
Shutouts	6-0	Opponent 0 home runs	14-1
	 1 home run	2-0
Scoring 0-2 runs	2-1 2+ HRs	3-1
..... 3-5 runs	7-1		
..... 6-9 runs	4-0	Made 0 errors	7-0
..... 10+ runs	6-0 1 error	6-2
	 2+ errors	6-0
Opponent 0-2 runs	12-0		
..... 3-5 runs	5-0	Opp. made 0 errors	5-0
..... 6-9 runs	2-2 1 error	4-1
..... 10+ runs	0-0 2+ errors	10-1
Scored in 1st inning	8-0	Out-hit opponent	11-0
Opp. scored in 1st	5-1	Out-hit by opponent	3-2
Scores first	10-1	Hits are tied	5-0
Opp. scores first	9-1		

Record when team scores:

Runs	0	1	2	3	4	5	6	7	8	9	10+
W-L	0-0	0-1	2-0	0-0	2-0	5-1	2-0	0-0	1-0	1-0	6-0

Record when opponent scores:

Runs	0	1	2	3	4	5	6	7	8	9	10+
W-L	6-0	2-0	4-0	3-0	0-0	2-0	0-1	0-1	0-0	2-0	0-0

Record when leading after:

Inn.	1	2	3	4	5	6	7	8
W-L	6-0	7-0	9-1	12-1	15-1	16-1	17-0	19-0

Record when trailing after:

Inn.	1	2	3	4	5	6	7	8
W-L	2-1	5-1	6-1	3-1	1-1	1-1	0-1	0-2


Record when tied after:

Inn.	1	2	3	4	5	6	7	8
W-L	11-1	7-1	4-0	4-0	3-0	2-0	2-1	0-0


Current winning streak: 14
 Longest winning streak: 14
 Longest losing streak: 1

Home attendance : 50885 (14 dates avg = 3634)
 Away attendance : 11829 (5 dates avg = 2365)
 Total attendance: 62714 (19 dates avg = 3300)

TV/RADIO ROSTER




1 JUDD WARD



2 EVERETT LAU




3 DEVIN WARNER




4 RANKIN WOLEY




5 JARRETT EATON



6 MATT SCHEFFLER



7 ED JOHNSON



8 BAILEY HORN




9 RYAN BLISS



10 EDOUARD JULIEN



11 CHASE HALL




12 RYAN HOERTER




13 DAVIS DANIEL




14 ELLIOT ANDERSON




16 KASON HOWELL




17 WILL HOLLAND



18 BROOKS FULLER



19 BRODY MOORE



20 CODY GREENHILL



21 JACKSON HENDERSON



22 FORD LUTTRELL



23 PEYTON GLAVINE



24 CONOR DAVIS



25 DAWSON SWEATT



26 TROY BEARDEN




29 CARSON SKIPPER




31 BLAKE SCHILLECI




32 TANNER BURNS



33 WILL MORRISON




36 KYLE GRAY



37 RYAN WATSON




38 BRETT OLSON



40 GARRETT WADE



41 STEVEN WILLIAMS



43 RICHARD FITTS



44 JACK OWEN



30 BUTCH THOMPSON



35 KARL NONEMAKER



39 GABE GROSS



34 STEVE SMITH