

2020 AUBURN BASEBALL

AUBURN ATHLETICS COMMUNICATIONS: 392 SOUTH DONAHUE DRIVE || AUBURN, AL 36849 || AUBURNTIGERS.COM || @AUBURN_BASEBALL

2020 SCHEDULE Time/Result Date Opponent Day FRI FEB. 14 ILLINOIS-CHICAGO (SECN+) W, 5-3 FEB. 15 ILLINOIS-CHICAGO (SECN+) SAT W. 18-1 FEB. 15 ILLINOIS-CHICAGO W, 7-3 SUN FEB. 16 ILLINOIS-CHICAGO W, 14-0 (7) FEB. 19 OAKLAND W, 17-1 FRI FEB. 21 UCF **3 PM** FEB. 22 UCF 2 PM SAT FEB. 23 UCF SUN 1 PM FEB. 25 ALABAMA A&M THE 5 PM WED FEB. 26 ALABAMA A&M 5 PM FRI FEB. 28 WRIGHT STATE 6 PM FEB. 29 WRIGHT STATE 2 PM SAT SUN MAR. 1 WRIGHT STATE 1 PM MAR. 3 SAMFORD TUE 6 PM FRI MAR. 6 CHICAGO STATE **6 PM** SAT MAR. 7 CHICAGO STATE 2 PM MAR. 8 CHICAGO STATE SUN 1 PM TUE MAR. 10 GEORGIA TECH 6 PM WED MAR, 11 WOFFORD **6 PM** FRI MAR. 13 TEXAS A&M* **6 PM** SAT MAR. 14 TEXAS A&M* 2 PM SUN MAR. 15 TEXAS A&M* 1 PM MAR. 17 ALABAMA STATE 6 PM TUE Fri Mar. 20 at Missouri* 6:30 pm Sat Mar. 21 at Missouri* 2 pm Sun Mar. 22 at Missouri* 1 pm Thu Mar. 26 at Alabama* 6 pm Mar. 27 at Alabama* 7:30 pm Fri Sat Mar. 28 at Alabama³ 1 pm Tue Mar. 31 at UAB 6 pm **APR. 3** MISSISSIPPI STATE* FRI **6 PM APR. 4 MISSISSIPPI STATE*** 2 PM SAT SUN APR. 5 MISSISSIPPI STATE* 11 AM Tue Apr. 7 at Georgia Tech 3 pm Thu Apr. 9 at Georgia^{*} 6 pm Fri Apr. 10 at Georgia* 6 pm Sat Apr. 11 at Georgia* 12 pm Apr. 14 at Samford Tue 6:30 pm THU APR. 16 KENTUCKY* 6 PM FRI **APR. 17 KENTUCKY* 8 PM** SAT **APR. 18 KENTUCKY*** 2 PM TUE APR. 21 FLORIDA A&M 5 PM Fri Apr. 24 at Arkansas³ 6:30 pm Sat Apr. 25 at Arkansas³ 6:30 pm Sun Apr. 26 at Arkansas 1:30 pm FRI MAY 1 FLORIDA* **6 PM** MAY 2 FLORIDA* 2 PM SAT SUN MAY 3 FLORIDA* 1 PM MAY 5 **6 PM** TUE UAB Fri May 8 at Ole Miss* 6:30 pm Sat May 9 at Ole Miss* 7 pm Sun May 10 at Ole Miss* 1:30 pm THU MAY 14 LSU* 6 PM FRI MAY 15 LSU* **6 PM** MAY 16 LSU* 3:30 PM **POSTSEASON** May 19-24 SEC Tournament **TBA** May 29-June 1 NCAA Regionals TBA June 5-8 NCAA Super Regionals TBA lune 13-24 NCAA College World Series TBA

Home games in **BOLD CAPS**

All home games at Plainsman Park | All times central



GAMES 6-8 AUBURN, ALA. (Samford Stadium-Hitchcock Field at Plainsman Park)



#8 AUBURN TIGERS (5-0, 0-0 SEC)

Head Coach: Butch Thompson (Birmingham-Southern, 1992)

Career Record: 185-131 (6th season) | Record at Auburn: 146-110 (5th season)



UCF KNIGHTS (4-1, 0-0 AAC)

Head Coach: Greg Lovelady (Miami, 2001)

Career Record: 239-122 (7th season) | Record at UCF: 115-66 (4th season)

» QUICK HITTERS

- Auburn enters the weekend 5-0 and has outscored its opponents 61-8.
- The 53-run margin of victory is the largest through five games since 1951.
- The Tigers have scored 61 runs and struck out 62 batters in the first five games. Those numbers are the most through five games since 2000 and 1997, respectively.
- Ryan Bliss and Rankin Woley are tied for the league lead in hits. Woley also leads the league in doubles, while Bliss is tied for the lead in RBI.
- Bliss is one of two players in the country to rank in the top 10 in hits, runs, doubles and RBI.
- Auburn starting pitchers are 5-0 with a 2.05 ERA through five games. They have also struck out 35 batters and issued 10 walks in 22.0 innings.
- The Auburn pitching staff has struck out 10 or more batters in five straight games. The team hasn't accomplished the feat in six straight games since doing it seven times to open the 1997 season.

PITCHING MATCHUP		
AUBURN	UCF	
FRI JR RHP Tanner Burns	(1-0, 5.40) vs. R-SO LHP Colton Gordon	(1-0, 1.42)
SAT JR LHP Jack Owen	(1-0, 1.80) vs. R-JR RHP Trevor Holloway	(1-0, 0.00)
SUN R-IR HP Bailey Horn	(1-0, 0,00) vs. TBD	

GAME INFO

Date: Friday-Sunday, Feb. 21-23, 2020

Game Time: 3 pm / 2 pm / 1 pm CT

Site: Auburn, Ala./ Plainsman Park (4,096)

TV: SEC Network+

Talent (Fri): Brit Bowen (pxp), Mark Fuller (color)

Talent (Sat-Sun): Wiley Ballard (pxp), Mark Fuller (color)

Radio: WTGZ-93.9 FM | AuburnTigers.com | TuneIn

Talent: Andy Burcham, Brad Law **Live Stats:** StatBroadcast.com

Twitter Updates: @AuburnBaseball Postgame Recap: AuburnTigers.com

Series History: Auburn leads, 7-2

Auburn: Auburn leads, 2-0

Orlando: Auburn leads, 3-2

Neutral Site: Auburn leads, 2-0 Last Meeting: Auburn 13, UCF 9 (Feb. 24, 2019)

Streak: W1

AUBURN 5-0, 0-0 SEC

Team Leaders

Batting Average: SR IF Rankin Woley (.524)
Runs: SO IF Ryan Bliss (9)
2B: SR IF Rankin Woley (6)
HR: Two tied (1)
RBI: SO IF Ryan Bliss (10)
Stolen Bases: Three tied (1-1)

UCF 4-1, 0-0 AAC

Head Coach: Greg Lovelady (Miami, 2001) **Career:** 239-122 (7th season)

at UCF: 115-66 (4th season)
Team Leaders

Batting Average: Two tied (.400)
2B: Two tied (2)
HR: Five tied (1)
RBI: R-SR UTL **Jordan Rathbone** (5)

POT	POTENTIAL STARTING LINEUP												
Pos.	#	Player	AVG	AB	R	Н	2B	3B	HR	RBI	SB-SBA	ВВ	
С	6	Matt Scheffler	.417	12	5	5	1	0	0	4	1-1	3	
1B	24	Conor Davis	.300	3	10	5	1	0	0	6	0-1	6	
2B	47	Garrett Farquhar	.333	12	4	4	0	0	0	7	1-1	0	
3B	4	Rankin Woley	.524	21	5	11	6	0	0	8	0-0	1	
SS	9	Ryan Bliss	.500	22	9	11	4	0	0	10	0-1	1	
LF	10	Tyler Miller	.250	16	6	4	0	1	0	4	0-0	3	
CF	1	Judd Ward	.300	20	7	6	3	1	1	3	0-1	4	
RF	19	Brody Moore	.308	13	3	4	0	0	0	3	1-1	1	
DH	34	John Samuel Shenker	.333	9	4	3	1	0	0	2	0-0	3	



AUBURN'S RECORD WHEN...

AGBORN 5 RECORD WITEN		Under
	2020	Thompson
Overall	5-0	146-110
SEC		53-66
Non-Conference	5-0	81-34
Postseason		15-13
Home	5-0	98-44
Away		33-51
Neutral		13-13
Current streak	W5	W5
Last 5 games		
Last 10 games		
Clausal and I		
Situational:	4.0	04.76
AU scores first	<u>4-0</u> 1-0	94-36
Opp. scores first AU scores 4+ runs	5-0	<u>52-74</u> 133-44
AU scores 3 runs or less	<u>5-0</u>	13-66
AU leads after 7 innings	5-0	119-10
8 innings	5-0	139-9
AU trails after 7 innings	<u> </u>	11-83
8 innings		4-88
Game tied after 7 innings		15-14
8 innings		2-9
Extra Innings		6-10
1-run games		29-28
2-run games	1-0	17-7
3-run games		18-16
Games decided by 5+ runs	3-0	70-34
vs. LH Starter	2-0	45-32
vs. RH Starter	3-0	100-78
More hits than opponent	5-0	106-19
Fewer hits than opponent		25-84
Hits are tied		13-8
AU has 10+ hits	4-0	88-41
Opp. has 10+ hits		37-69
Hit a home run	2-0	92-36
Opp. hits a home run	3-0	60-65
AU quality start		51-18
Opp. quality start		19-46
AU commits no errors	3-0	62-27
Opp. commits no error	3-0	38-55
By Day:		
Sunday	1-0	22-20
Monday		1-2
Tuesday		30-16
Wednesday	1-0	11-4
Thursday		5-11
Friday	1-0	36-23
Saturday	1-0	38-34
Day Games (first pitch before 6 p.m.)	5-0	85-57
Night Games (first pitch after 6 p.m.)		61-53
Doubleheaders	2-0	20-10
By Month:		
February	5-0	31-7
March		52-24
April		<u>31-36</u>
May		21-35
June		10-7
By Jersey:		
White	1-0	45-21
Blue	1-0	23-21
Orange	2-0	33-21
Gray		16-30
Pinstripes	1-0	19-13
Cream Throwback		8-2

UNIVERSITY INFORMATION

Location Auburn, Ala. **Enrollment** 30, 440 October 1, 1856 Founded Nickname **Tigers** Colors Burnt Orange and Navy Blue **President** Dr. Jay Gogue **Athletics Director** Allen Greene Conference Southeastern (SEC West) Stadium / Capacity Samford Stadium-Hitchcock Field at Plainsman Park / 4,096 **Ticket Office Phone** 855-282-2010

BASEBALL COACHING / SUPPORT STAFF

Butch Thompson (Birmingham-Southern, 1992) **Head Coach** Record at Auburn / Seasons 146-110 (.570) / 5th **Career Coaching Record / Seasons** 185-131 (.585) / 6th **Assistant Coach** Karl Nonemaker (Vanderbilt, 2002) **Assistant Coach** Gabe Gross (Auburn, 2012) Tim Hudson (Auburn) **Volunteer Assistant Student Assistant** Dan Gamache (Auburn) **Director of Operations** Greg Drye (Southern Miss, 1998) Special Asst. to Head Coach Randall Dickey (Ouachita Baptist, 1983) Player Development & Data Analyst Blake Logan (Auburn, 2017) Athletic Trainer Anthony Sandersen (South Dakota State, 2004) Strength & Conditioning Chris Joyner (Minnesota State - Mankato, 2001)

PROGRAM HISTORY

Modern Era Program Record (since 1949) 1,954-1,343-4 (.593) College World Series Appearances / Last 5 / 2019 **College World Series Record** 3-10 (.231) NCAA Regional Appearances/ Last 22 / 2019 **NCAA** Regional Record 51-45 (.531) NCAA Super Regional Appearances / Last 3 / 2019 **NCAA Super Regional Record** 3-5 (.375) **Last Postseason Opponent** Louisville / 2019 College World Series Result Lost, 5-3

POSTSEASON HISTORY

College World Series Appearances: 5 (1967, 1976, 1994, 1997, 2019)

Super Regional Appearances: 3 (1999, 2018, 2019)

NCAA Regional Appearances: 22 (1963, 1967, 1976, 1978, 1987, 1989, 1993-95, 1997-2003, 2005, 2010, 2015, 2017, 2018, 2019)

NCAA Regional Titles: 7 (1967, 1976, 1994, 1997, 1999, 2018, 2019)

MEDIA RELATIONS

Baseball Contact: George Nunnelley, Asst. Director - Athletics Comm.

Cell: 502-609-9982

Email: gnunnelley@auburn.edu

Twitter: @gnunnelley

Associate AD: Kirk Sampson







2020 AUBURN BASEBALL ROSTER										
No.	Name	Pos.	CI.	В/Т	Ht.	Wt.	Exp.	Hometown (Previous School)		
1	Judd Ward	OF	Jr.	L/R	6-1	195	2L	Russellville, Ala. (Russellville)		
}	Brayton Brown	OF	Fr.	R/R	5-9	180	HS	Selma, Ala. (Morgan Academy)		
1	Rankin Woley	IF	Sr.	R/R	6-0	210	1L	Atlanta, Ga. (Chattahoochee Valley)		
5	Kason Howell	OF	So.	R/R	6-0	185	1L	Argyle, Texas (Liberty Christian)		
5	Matt Scheffler	C	Sr.	R/R	6-2	190	1L	Kirkland, Wash. (Pierce)		
3	Bailey Horn	LHP	R-Jr.	L/L	6-2	212	1L	West, Texas (McLennan)		
9	Ryan Bliss	IF	So.	R/R	5-9	165	1L	LaGrange, Ga. (Troup)		
0	Tyler Miller	IF	So.	L/R	6-2	193	JC	Spanish Fort, Ala. (East Mississippi)		
1	Chase Hall	C	R-Sr.		6-2	215	1L	Roanoke, Ala. (Southern Union)		
3	Mason Greer	IF	Fr.	L/R	6-0	205	HS	Colleyville, Texas (Colleyville Heritage)		
4	Brooks Fuller	LHP	So.	L/L	6-2	215	1L	Auburn Ala. (Auburn)		
6	Austin Turner	OF	Fr.	L/L	5-11	170	HS	Buford, Ga. (Buford)		
8	Mason Barnett	RHP	Fr.	R/R	6-1	205	HS	Cartersville, Ga. (Cartersville)		
9	Brody Moore	IF	So.	R/R	6-0	185	1L	Oneonta, Ala. (Oneonta)		
20	Cody Greenhill	RHP	Jr.	R/R	6-4	216	2L	Russellville, Ala. (Russellville)		
21	Trace Bright	RHP	Fr.	R/R	6-4	185	HS	Montgomery, Ala. (Trinity Presbyterian		
22	Garrett Wade	LHP	So.	L/L	6-2	205	1L	Hartselle, Ala. (Hartselle)		
23	Peyton Glavine	LHP	Jr.	R/L	5-11	180	2L	Alpharetta, Ga. (Blessed Trinity)		
24	Conor Davis	IF	Sr.	R/R	6-3	227	3L	Roswell, Ga. (Blessed Trinity)		
25	Johnny Ceccoli	IF	Fr.	L/R	6-2	210	HS	Tyler, Texas (All Saints Episcopal)		
26	Hayden Mullins	LHP	Fr.	L/L	6-0	185	HS	Gallatin, Tenn. (Hendersonville)		
27	Seb Thomas	RHP	Fr.	R/R	6-5	250	HS	Brookhaven, Ga. (Marist)		
28	Nate LaRue	C	Fr.	R/R	6-3	210	HS	Mobile, Ala. (McGill-Toolen)		
29	Carson Skipper	LHP	So.	L/L	6-3	210	1L	Trussville, Ala. (Hewitt-Trussville)		
31	Ramsey David	RHP	Fr.	R/R	6-3	180	HS	Dacula, Ga. (Buford)		
32	Tanner Burns	RHP	Jr.	R/R	6-0	215	2L	Decatur, Ala. (Decatur)		
34	John Samuel Shenker		R-So.		6-3	250	HS	Albany, Ga. (Colquitt County)		
37	Ryan Watson	RHP	Sr.	R/R	6-5	215	3L	Auburn, Ala. (Auburn)		
38	Drew Baker	RHP	So.	R/R	6-2	185	JC	Montgomery, Ala. (Chipola)		
40 41	Blake Burkhalter	RHP	Fr.	R/R	6-0	185	HS	Dothan, Ala. (Northview)		
41 42	Steven Williams	OF RHP	Jr.	L/R	6-3	216	2L	Albany, Ga. (Deerfield-Windsor)		
43	Richard Fitts		So.	R/R	6-3	200	1L	Helena, Ala. (Helena)		
44 4.c	Jack Owen	LHP	Jr.	L/L	6-2	174	2L	Aliso Viejo, Calif. (J Serra)		
46 47	Jackson Reynolds	RHP IF	So.	R/R	6-5	185	JC	Opelika, Ala. (Shelton State)		
17	Garrett Farquhar	IF	Jr.	R/R	5-11	185	JC	Hoover, Ala. (Shelton State)		
			COACHE	S & S1	TAFF					
0	Butch Thompson	Н	ead Coad	ch				Fifth Year		
35	Karl Nonemaker	A	ssistant	Coach				Third Year		
39	Gabe Gross		ssistant					Third Year		
15	Tim Hudson	V	olunteer	Assist	ant Coa	ach		First Year		
	Dan Gamache		tudent A			h		First Year		
	Greg Drye		irector o					Fifth Year		
	Randall Dickey		pecial As		the Hea	ıd Coad	:h	Sixth Year		
	Anthony Sandersen		thletic T					Third Year		
	Blake Logan		ayer Dev				nalyst			
	Chris Joyner	St	trength 8	S Cond	itioning	3		Second Year		
_			_							
lok-	PRONUNCIATION GL		l loo							
	ıy CECCOLI tt FARQUHAR									
	II FARQUHAR IN Howell									
	SCHEFFLER									
	JUILLI LER	JIILI'I	101							
	Samuel SHENKER	SHAN	K-er							







BUTCH THOMPSON

HEAD COACH

THE AUBURN SKIPPER

- Eight College World Series appearances / 17 postseason appearances
- 2013 National Runner-up (Mississippi State)
- · 2001 National Champion (Birmingham-Southern)
- 2014 Baseball America/ABCA National Assistant Coach of the Year
- · 2006 FCA Coach of the Year
- · Coached 14 pitchers who went on to pitch in the Major Leagues
- Recruited and coached 31 pitchers who were drafted out of college that weren't drafted out of high school

Butch Thompson enters his fifth season at the helm of the program in 2020, posting a record of 141-110 in his first four seasons. He led the program to the first College World Series appearance in 22 years in 2019 and has taken the Tigers to three straight regionals for the first time since 2001-03.

Butch Thompson was named Auburn's head baseball coach on October 22, 2015 and enters his fifth season with the Tigers in 2020.

Thompson, who spent three seasons as an assistant coach and recruiting coordinator at Auburn from 2006-08, returned to The Plains after seven seasons at Mississippi State as both associate head coach and pitching coach.

A native of Amory, Miss., Thompson has coached 27 Division I All-Americans and 39 all-conference performers. He has seen 14 of his former pitchers make their Major League Baseball debuts, including eight since 2014. Thompson has also turned 31 pitchers who went undrafted out of high school into MLB draft picks.

Thompson had three pitchers drafted in the first 11 rounds in 2014 and five pitchers drafted, including three in the top 10 rounds, in 2013. He added a firstround selection in the 2016 draft, a third-round pick in Keegan Thompson in 2017 and the first No. 1 overall pick in program history in Casey Mize in 2018.

Along with his pitching pedigree, Thompson is also considered one of the top recruiters in the country. Since 2003, he has secured 13 recruiting classes that were ranked in the top 10 by either Baseball America or Perfect Game, including the No. 5 signing class in 2017 and a program record No. 4 class in 2018. His classes signed from 2006-08 at Auburn each ranked in the top 18 nationally, including the No. 5 class in 2008, which included All-American and SEC Player of the Year Hunter Morris.

In 27 years of coaching at the collegiate level, including 18 in the Southeastern Conference, Thompson has coached eight College World Series participants, including leading the Tigers to the program's first trip to the College World Series in 22 years in 2019. Thompson has also coached one national champion and a national runner-up, won nine conference championships and made 17 postseason appearances. He has also served as an assistant under three National Coach of the Year recipients.

Thompson was named the 2006 Fellowship of Christian Athletes SEC Coach of the Year while at Auburn and the 2014 Baseball America and American Baseball Coaches Association (ABCA) National Assistant Coach of the Year while at Mississippi State.

Thompson has returned the Tigers to prominence in four seasons on The Plains as he has guided the team to a 141-110 overall record and three straight NCAA Tournament appearances for the first time since 2001-03, including back-to-back super regionals for the first time in program history. After advancing to the College World Series a season ago and a winner-take-all game three in the Gainesville Super Regional in 2018, the Tigers have finished each of the last two seasons ranked as high as No. 8 and No. 9, respectively. It marks the third time in program history the team has finished back-to-back seasons in the top 10.

Entering the postseason as the No. 2 seed in the Atlanta Regional, Auburn became the only program to swept a regional on the road in each of the last two seasons before also becoming the first team to defeat North Carolina in a Chapel Hill Super Regional, punching its ticket to Omaha for the first time since 1997.

In seven seasons at MSU, Thompson made four NCAA regional trips, two Super Regionals, won the SEC Tournament and advanced to the College World Series finishing as NCAA runner-up in 2013. In three of his last four seasons in Starkville, the Bulldogs' staff ERA finished no higher than 3.06. Thompson's 2013 pitching staff was one of two nationally to finish in the top 15 in ERA, strikeouts per nine



innings and hits allowed per nine innings.

In addition to his experience at Auburn and Mississippi State, Thompson also spent four seasons at Georgia from 2002-05, including a trip to the College World Series in 2004. While there, he guided the development of future Major Leaguers Josh Fields, Mitchell Boggs and Brooks Brown.

Thompson launched his coaching career as pitching coach and top assistant at Huntingdon College (Ala.) in 1993, before returning to his alma mater in Birmingham, where he helped lead the Panthers to back-to-back Southern States Conference Championships and in 1995 coached BSC to its first NAIA World Series berth.

Thompson left BSC briefly to serve as head coach at Jefferson State Community College in Birmingham in 1997. While at JSCC, he was honored as the Regional Tournament Coach of the Year, the ABCA Alabama Junior College Coach of the Year and the Southeast Region Coach of the Year after guiding JSCC to a 39-21 mark, the AJCAA Region 22 State Championship and a thirdplace finish in the NJCAA Division II World Series.

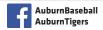
He returned to Birmingham-Southern as top assistant the following season, beginning a four-year run during the most successful span in BSC baseball history. The Panthers won 196 games and four TranSouth Conference Championships and made three-consecutive appearances in the NAIA World Series. BSC's 2001 team posted a school-best 55-11 mark and captured the NAIA National Championship.

In 2002, Thompson joined the SEC baseball coaching fraternity as a pitching coach and recruiting coordinator at Georgia and has been a part of the league for the past 17 seasons.

Thompson currently serves as the large-school representative for the Alabama Baseball Coaches Association and is an All-American committee member representing the South region for the ABCA.

Thompson prepped at Amory (Miss.) High School and later starred as a pitcher at Itawamba (Miss.) Community College from 1989-90. On Oct. 25, 2014, Thompson was inducted into the ICC Athletic Hall of Fame.

He earned a Bachelor's Degree in History at BSC in 1992 and completed a Master's Degree in Sports Administration at UAB in 1996. He is married to the former Robin Ashe of Birmingham, Ala., and they are the parents of three daughters, Anna, Olivia and Madelyn.





• UCF enters the weekend with a 4-1 record after sweeping

Siena in a four-game series to start the season and

• Offensively, the Knights are hitting .258 with 15 extra-

base hits, including five home runs by different players.

Nick Romano and Ben McCabe lead the way with .400

batting averages, while Jordan Rathbone leads the team

from a power and run production standpoint with five RBI.

• On the mound, UCF has turned in a 2.40 ERA through

five games. The Knights have struck out 66 batters in

45.0 innings of work, including 58 batters in four games

against Siena. Friday night starter Colton Gordon struck

· Auburn has scored 61 runs in its first five games, marking

• The Tigers lead the SEC and rank in the top five in the

• The team has 10 or more hits in four straight contests

and has scored 10 or more runs in three of five games this

season. Auburn had 10 or more hits in five straigt games in 2018 and in spans of six and eight straight games in 2016.

• Rankin Woley and Ryan Bliss are a combined 22-for-43

(512) with 14 runs scored, 10 doubles and 18 RBI through

• Bliss is one of two players in the country to rank in the

top 10 in hits (11), runs (9), doubles (4) and RBI (10). He is

· Woley leads the league in doubles (6) and is tied with

Bliss for the league lead in hits. He also ranks in the top

• Auburn has struck out 62 batters in its first five games.

marking the most strikeouts through five games since 1997.

• The team has recorded double digit strikoutes in all five

games this season, marking the first time to accomplish

• The Tigers rank fourth in the country in strikeouts and

tied for the SEC lead in both hits and RBI.

the feat in five straight games since 2004.

14th in strikeouts per nine innings (13.0).

five in total bases (17) and RBI (8).

NCAA in average (.375), hits (66), doubles (22) and runs.

out 10 batters in 6.1 innings in the season opener.

the most runs through five games since 2000.

dropping its midweek contest against Stetson.

NATIONAL POLLS

BASEBALL AMERICA

Week 1

- 1. Michigan
- 2. Florida*
- 3. Miami
- 4. Texas Tech
- 5. Vanderhilt
- 6. Louisville
- 7. Georgia*
- 8. Arizona State
- 9. Mississippi State*
- 10. UCLA
- 11. Arkansas*

12. AUBURN

- 13. LSU*
- 14. Florida State
- 15 Ole Miss*
- 16. Oklahoma
- 17. Duke
- 18. N.C. State
- 19. North Carolina
- 20. Wake Forest
- 21. Georgia Tech*
- 22. Arizona
- 23. Dallas Baptist
- 24. Oklahoma State

NCBWA

Week 1

25. Fast Carolina

1. Texas Tech

2. Miami

3. Georgia*

5. Florida*

4. Vanderbilt

6. Arkansas*

8. Louisville

9. Michigan

11. UCLA

13. LSU*

18. Duke

10. AUBURN

12. N.C. State

14. Arizona State

15. Florida State

16. East Carolina

19. Texas A&M*

21. Wake Forest

22. Georgia Tech*

27. Dallas Bantist

28. Cal State Fullerton

29. Oklahoma State

20. Ole Miss*

23. Arizona

25. TCU

30. Texas

24. Oklahoma

26. Stanford

17. North Carolina

7. Mississippi State*

D₁ BASEBALL

Week 1

- 1. Miami
- 2. Florida* 3. Louisville
- 4. Vanderbilt
- 5. Georgia*
- 6. Texas Tech
- 7. Arkansas*

8. AUBURN

- 9. Michigan
- 10. Mississippi State*
- 11. LSU*
- 12. Florida State
- 13. Arizona State
- 14. UCLA
- 15. N.C. State
- 16. Duke
- 17. Ole Miss*
- 18. Wake Forest
- 19. Georgia Tech*
- 20. Texas A&M* 21. East Carolina
- 22. North Carolina
- 23. Oklahoma
- 24. Cal State Fullerton
- 25. Stanford

USA TODAY

NEWS & NOTES

SCOUTING THE KNIGHTS

SWINGING HOT STICKS

DYNAMIC DUO

five games this season.

PUNCHING 'EM OUT

Preseason

- 1. Vanderbilt
- 2. Louisville
- 3. Texas Tech
- 4. Georgia*
- 5. Arkansas*
- 6. Mississippi State*
- 7. Miami
- 8. UCLA

9. AUBURN

- 10. Florida* 11. Michigan
- 12. LSU*
- 13. Arizona State
- 14. Florida State*
- 15. Stanford
- 16. North Carolina
- 17. Oklahoma State
- 18 N.C. State
- 19. East Carolina
- 20. Duke
- 21. Texas A&M*
- 22. Georgia Tech*
- 23. Ole Miss*
- 24. Wake Forest
- 25. Oregon State

COLLEGIATE BASEBALL PERFECT GAME Week 1

- 1. Louisville 2. Vanderbilt
- 3. Texas Tech 4. Arkansas*
- 5. AUBURN
- 6. Miami 7. Mississippi State*
- 8. Arizona State
- 9. UCLA
- 10. Georgia*
- 11. Duke
- 12. Michigan
- 13. Florida* 14. Florida State
- 15. Oklahoma
- 16. Ole Miss*
- 17. North Carolina
- 18. Stanford
- 19. N.C. State
- 20. LSU³
- 21. Texas A&M*
- 22. East Carolina
- 23. Texas
- 24. Oklahoma State 25. Virginia

Week 1

- 1. Texas Tech
- 2. Miami
- 3. Michigan
- 4. Louisville
- 5. Vanderbilt 6. Mississippi State*
- 7. Georgia*

8. AUBURN

- 9. Arkansas*
- 10. UCLA 11. Arizona State
- 12. LSU*
- 13. North Carolina
- 14. Florida*
- 15. Florida State
- 16. N.C. State
- 17. Wake Forest
- 18. Arizona
- 19. Ole Miss*
- 20. TCU
- 21. Texas A&M*
- 22. Texas
- 23. East Carolina
- 24. Central Michigan
- 25. Cal State Fullerton 26. UC Santa Barbara
- 27. Grand Canyon
- 28. Oklahoma State 29. Georgia Tech* 30. South Alabama

PACKED PLAINSMAN PARK

- Auburn has welcomed 16,342 fans through the gates of Plainsman Park this season, including 13,747 during opening weekend. The Tigers currently rank 10th in the country in total attendance and 16th in average attendance.
- The attendance of 3,753 on Opening Night was the thirdlargest recorded for a season opener in program history.
- The 2020 season marks the first time in program history that reserved season tickets have been sold out. The team has increased season ticket sales in each of head coach Butch Thompsons five seasons - 1,638 (2016), 1,645 (2017), 1,991 (2018), 2,163 (2019) and 2,297 (2020).

AUBURN IN THE POLLS BA D1 CB NC PG USA

Pre. 13 8 8 10 6 2/17 12 8 8 10 5







5







WELCOME HOME, HUDDY

- Former Auburn great and 17-year MLB veteran Tim Hudson returns to the Auburn baseball program as the volunteer assistant and pitching coach in 2020.
- Hudson posted a 222-133 record with a 3.49 ERA in his MLB career and is the winningest MLB pitcher in SEC history. Eligible for the Hall of Fame ballot next year, Hudson was a four-time All-Star and 2014 World Series champion with the San Francisco Giants. He is a member of the Atlanta Braves Hall of Fame and Alabama Sports Hall of Fame.

HISTORIC RUN

- Auburn's appearance in the 2019 College World Series was the team's fifth all-time and the first since 1997.
- The Tigers have been to three straight regionals for the first time since 2001-03 and two straight super regionals for the first time in program history.
- The team has won 118 games in the last three seasons, marking the most wins in a three-year span since winning 124 games from 1999-2001.

STRONG STARTS

- Auburn started the 2018 season 15-0, marking the second-best start in program history, and and was 20-2 to start the 2019 season, which was tied for the best 22-game start in history.
- Auburn is 43-10 (.811) against non-conference opponents in the regular season dating back to 2018, including 25-3 (.893) on the weekend.

PRESEASON RECOGNITION

- Coming off an All-American campaign in 2019, junior right-hander Tanner Burns has been named preseason All-SEC, a preseason All-American by Baseball America, Collegiate Baseball, D1 Baseball and Perfect Game, and a member of the Golden Spikes Award watch list for the second straight season.
- Burns went 4-4 with a 2.82 ERA in 2019 and joined Casey Mize as just the second pitcher since 2000 to strike out 100 or more batters in a season.

GAP-TO-GAP

- Auburn ranks second in the country with 22 doubles this season (trailing Troy 29).
- The 22 doubles are the most through five games in the Stat Crew era (since 1993) and the most in any five-game stretch since hitting 26 doubles in five games from Feb. 8-13, 2000.

BULL IN THE PEN

- Junior reliever Cody Greenhill recorded his 18th career save in Friday's season opener, ranking sixth in program history in the category. He would move into a tie for fourth in program history with two more saves.
- Greenhill ranked tied for second in the league with 12 saves in 2019, including seven in SEC play.
- He joined Burns as a preseason All-American, earning the recognition from NCBWA. He was also named preseason All-SEC and to the NCBWA Stopper of th Year Award watch list for the second straight season.

ALL-SEC TIGER TRIO

- Senior infielder Rankin Woley joined Burns and Greenhill as a preseason All-SEC honoree, marking the first time Auburn had multiple members recognized by the league's head coaches in the preseason.
- The Tigers were one of four teams joining Arkansas, Mississippi State and Vanderbilt with three or more preseason all-SEC honorees.

GARNERING ATTENTION

- Auburn was picked by the league's head coaches to finish tied for third in the SEC West.
- The team picked up two first-place votes in the division and one vote as the overall conference champion.
- The third place finish is the highest Auburn has been picked in the sixth addition of the preseason coaches poll.

WEALTH OF EXPERIENCE

 Auburn returns seven everyday starters and 10 pitchers, including eigth who threw 35 or more innings, from last year's College World Series team.

HOME SWEET HOME

- Auburn opens the 2020 season with 23 consecutive games at Plainsman Park and has 37 home games on the schedule.
- The Tigers are 55-16 (.775) at home since the start of the 2018 season.

TIGERS IN THE DRAFT

- Auburn had five players selected in the 2019 MLB Draft, imarking the 14th straight season the team has had multiple players drafted
- The Tigers have also had at least one player selected for 45 straight years, which is tied for the longest streak in the SEC.

BIG LEAGUE TIGERS

- In 2018, former Auburn pitcher Trey Wingenter became the 51st player in Auburn history to appear in the Major Leagues. He made his MLB debut for the San Diego Padres on Aug. 7, 2018.
- Wingenter was one of three former Tigers to spend the entirety of the 2019 season on a big league roster, joining Josh Donaldson (Braves) and Garrett Cooper (Marlins). Grant Dayton also appeared for the Braves last season.
- Coming off a 2018 season in which he spent some time on the DL, Donaldson bounced back with the Braves and hit 37 home runs with 94 RBI en route to being named the NL Comeback Player of the Year.

TAKE 'EM TO SCHOOL

 Auburn has 12 players on its team that chose to attend Auburn rather than sign a professional contract, including four players who were selected in the 2019 draft in June.

Player	Year	Round	Team
Drew Baker	2019	16th	LA (NL)
Ryan Bliss	2018	30th	Boston
Tanner Burns	2017	37th	NY (AL)
Peyton Glavine	2017	37th	LA (AL)
Mason Greer	2019	37th	Arizona
Kason Howell	2018	20th	Boston
Nate LaRue	2019	25th	Toronto
Tyler Miller	2018	23rd	Pittsburgh
Jack Owen	2019	21st	St. Louis
Garrett Wade	2018	38th	Tampa Bay
Ryan Watson	2016	39th	LA (NL)
Steven Williams	2017	35th	NY (AL)

GAMEDAY EXPERIENCE: SAMFORD STADIUM-HITCHCOCK FIELD AT PLAINSMAN PARK

» Auburn's baseball home for the past 70 seasons, Samford Stadium-Hitchcock Field at Plainsman Park seats 4,096, including 3,227 chairback seats. Auburn's baseball field has been called a renaissance of Camden Yard proportions and received a new 24x64 foot video board, sound system and lighting prior to 2017.







vs. UAB (3/19/02)

THE LAST TIME... **BATTING SUPERLATIVES** PITCHING SUPERLATIVES Anfernee Grier at Kennesaw St. [5-for-6] (4/12/16) Tyler Johnstone vs. Elon [6-for-7, 2B, 3B] (2/25/05) 5 hits in a game 6 hits in a game INDIVIDUAL Nine-inning no-hitter Casev Mize vs. Northeasterm (3/9/18) (combined)

Mike Mueller [2.0], Lee Carter [1.0],
Brandon Channell [1.0], Reid Price [1.0], Andrew Skinner [1.0], Arnold
Hughey [1.0], Ken Clayton [1.0], Cory Dueitt [0.2], Sean Jones [0.1] Nine-inning no-hitter (combined) Reached base 6 times Edouard Julien vs. Alabama A&M [3-3, 1BB, 2 HBP] (4/3/18) 4 runs in a game Judd Ward vs. Illinois-Chicago (G1 - 2/15/20) 5 runs in a game 6 runs in a game Edouard Julien vs. Alabama A&M (4/3/18) Seven-inning no-hitter Jason Johnson vs. LaGrange College (4/30/91) Conor Davis, 10 games (4/19-5/7) Matt Scheffler, 10 games (4/18-5/7) Nine-inning perfect game Seven-inning perfect game Eric Brandon vs. Murray State (3/2/02) Jason Johnson vs. LaGrange College (4/30/91) 10-game hitting streak Jonah Todd, 16 games, (4/8-5/7/17) A. Grier, 22 games, (5/31/15-3/22/16) Justin Fradejas, 27 games (3/23-5/7/10) 15-game hitting streak idual) Keegan Thompson vs. Presbyterian (3/1/14) pined) Justin Camp [6.2], Terrance Dedrick [1.1], Jay Wade [0.2], Rocky McCord [0.1], at Kennesaw St. (3/11/14) Kevin Davis [3.2], Jacob Milliman [1.1], vs. Radford (2/22/15) Nine-inning one-hitter (individual) Nine-inning one-hitter (combined) 20-game hitting streak 25-game hitting streak 30-game hitting streak Casey Dunn, 31 games (2/22 [G1]-4/15/97) Five-inning one-hitter 3 doubles in a game Jordan Ebert vs. Southern (2/26/16) 4 doubles in a game Ken Dempsey vs. Georgia (1971) Tanner Burns [9.0] vs. Cincinnati (3/1/19) Nine-inning two-hitter 2 triples in a game Jay Gonzalez vs. Alabama State (2/28/12) Jack Owen vs. UTSA (3/9/19) Jack Owen vs. UTSA (3/9/19) K. Thompson vs. Arkansas & LSU (4/4 & 4/11/15) 3 triples in a game Complete game Complete game shutout Consecutive complete games Conor Davis vs. #17 Ole Miss (4/19/19) 2 home runs in one game 3 home runs in one game Tony Caldwell at Kentucky (4/9/11) 10 by Tanner Burns vs. UTSA (3/8/19) 11 by Casey Mize vs. Army (6/2/18) Struck out 10 batters 7 RBI in a game Steven Williams vs. Longwood (2/17/18) Struck out 11 batters 12 by Casey Mize at Kentucky (3/23/18) 13 by Casey Mize vs. Texas A&M (3/16/18) 8 RBI in a game Justin Bryant at Georgia (3/19/10) Hunter Morris at Georgia (3/21/10) Struck out 12 batters Struck out 13 batters 9 RBI in a game 10 RBI in a game Bob Berry vs. Huntington (4/15/82) Struck out 15 batters 15 by Tanner Burns vs. Cincinnati (3/1/19) Conor Davis at UAB (3/20/19) Grand slam home run TEAM Inside-the-park home run Edouard Julien vs. Georgia Southern (2/17/19) Will Holland at #5 Ole Miss (5/12/18) Dan Glevenyak at Jacksonville State (8th) (5/7/13) Struck out 15+ batters Garrett Wade [8], Kyle Gray [2] Elliott Anderson [6] at South Alabama (3/12/19) Brooks Fuller [4], Ryan Watson [4], Elliott Anderson [3], HR to begin game Two HR in one inning Struck out 20+ batters Cody Greenhill [4], Carson Skipper [3], Garrett Wade [2] vs. #9 Arkansas (4/5/19)
Struck out 15 batters consecutive games

vs. Ga State, at Missouri (4/5-7/16)
Shut out an opponent

14- [7] vs. Illinois-Chicago (2/16/20)
Consecutive shutouts

6-0 vs. UTSA / 5-0 vs. UTSA (3/8-9/19)
Three straight shutouts

2-0 vs. UT Martin / 6-0 vs. UTSA / 5-0 vs. UTSA (3/6-9/19) Edouard Julien vs. Alabama A&M (2/20/19) Edouard Julien vs. Alabama A&M/at UCF (2/20-22/19) Steven Williams vs. at UCF/vs. Cincinnati(2/24-3/1/19) HR in consecutive at-bats HR in three consecutive at-bats HR in consecutive games Brendan Venter (5/5-7/18)
Trent Mummey (4/17-23/10)
Joseph Sanders (5/10-15/08)
Mike Bianucci (5/2-9/08) HR in three consecutive games HR in three consecutive SEC games HR in four consecutive games
HR in four consecutive SEC games
HR in five consecutive games 7-0 at #12 Texas A&M (4/13/19) 7-0 at #12 Texas A&M (4/13/19) 7-0 at #12 Texas A&M (4/13/19) 5-0 and 4-0 at Miss. State (3/27-28/15) 5-0 and 4-0 at Miss. State (3/27-28/15) 4-0 at #12 Texas A&M (4/12/19) vs. #24 Missouri (4/11/18) Shut out an SEC opponent on the road Consecutive SEC shutouts Tim Lemons (4/6-10/85) Steven Williams at # 7 Georgia Tech (6/1/19) Edouard Julien vs. BYU (G1 - 3/3/18) Edouard Julien vs. BYU (G1 - 3/3/18) Walk-off HR Consecutive SEC shutouts on the road Pinch-hit HR Was shut out Pinch-hit grand slam Was held to one hit Steven Williams vs. Longwood (2/17/18) Dylan Ingram at #7 Mississippi St. (4/29/17) vs. #13 Arkansas (5/25/17) HR in first at-bat of season Was no hit HR in both games of DH FIELDING SUPERLATIVES Will Holland at #7 Georgia Tech (6/1/19) Luke Jarvis vs. Presbyterian (3/11/17) Brett Burnham at Alabama (4/5/00) Hit for the cycle Judd Ward [3B, 1B, HR, 2B] vs. Illinois-Chicago (G1 - 2/15/20) 2 errors in a game 3 errors in a game Hit from both sides of plate 4 errors in a game Damon Haecker [5th inn.] vs. Jacksonvile St. (3/15/17) Johnny Ceccoli [HR, 1B] vs. Oakland (2/19/20) in same inning Two hits in same inning 3 double plays turned in a game 4 double plays turned in a game vs. Alabama (5/3/19) vs. Georgia Tech (4/4/17) Justin Hargett vs. Davidson (Gm 2) [4th] (G1 - 3/3/10) Ryan Bliss vs. Alabama (5/5/19) 5 double plays turned in a game Stole home Stole two bases in a game Anfernee Grier vs. Southern (2/26/16) Stole three bases in a game Triple play (Auburn) vs. Memphis (5/22/78) Triple play (Opponent) at Florida [4th] (3/15/08) Farquhar & Shenker vs. Illinois-Chicago (2) (G1 - 2/15/20) Hit by a pitch 2 times in a game Dan Glevenyak at Alabama (4) (4/11/14) Hit by a pitch 3+ times in a game Threw a runner out at HP to end game Will Holland vs. Presbyterian (3/12/17) 20 at Alabama (G2 - 4/21/18) MISC. SUPERLATIVES Scored 20 or more runs Scored 25 or more runs 25 vs. Longwood (2/17/18) Won 10 or more consecutive games Scored 30 or more runs 32 vs. Troy (3/2/94) Won 15 or more consecutive games Won 8 or more consecutive SEC games 5, vs. Coastal Carolina (8th) (5/31/19) Lost 5 or more consecutive games Scored 5 runs in an Inning 6, vs. Oakland (8th) (2/19/20) 7, vs. Oakland (2nd) (2/19/20) Scored 6 runs in an Inning Scored 7 runs in an Inning Home winning streak Scored 8 runs in an Inning 8, at UAB (5th) (3/19/19 Road winning streak Scored 9 runs in an Inning
Scored 10+ runs in an Inning 9, vs. Alabama (9th) (5/5/19) 11, vs. Illinois-Chicago (4th) (2/16/20) Season-opening winning streak Extra-innings victory 11, vs. Furman (5th) (2/12/00 5-4, 11 innings at #20 LSU (5/18/19)

Recorded 10+ hits in an Inning

Recorded 15-19 hits Recorded 20 or more hits

Scored in every inning

Had 5 doubles

21, at #4 Mississippi State (3/24/19) Hit 3 or more home runs in an inning 3, vs. Northeastern (6th) (G1 - 3/10/18) Hit 3 or more home runs in a game Hit 5 or more home runs in a game 3, vs. #17 Ole Miss (4/19/19) 6, vs. Northeastern (G1 - 3/10/18) Hit 7 or more home runs in a game 7, vs. Mississippi State (5/8/10) S. Williams & R. Woley at #4 Mississippi State (6th) (3/22/19) Hit back-to-back home runs S. V Hit back-to-back-to-back home runs B. Fletcher, H. Morris & K. Patterson vs. Mississippi State (5th) (5/8/10)

Had 6 doubles Had 7 doubles Had 8 doubles Had 9+ doubles Stole 5 bases in a game Stole 6 bases in a game Stole 7 bases in a game Stole 8 bases in a game

AuburnBaseball

AuburnTigers

Walked 10+ times Did not strike out in a game vs. Belmont (3/11/12)

5, vs. Oakland (2/19/20) 6, vs. Georgia Tech (3/13/18) 7, vs. Alabama A&M (3/1/16) 8, vs. BYU (G1 - 3/3/18) 10, vs. Tennessee (5/15/10)

vs. Coppin State (3/18/14)

17, vs. Illinois-Chicago (G1 - 2/15/20)

5, vs. Bethune-Cookman (5/6/14) 6, vs. #21 Tennessee (3/17/19) 7, vs. Presbyterian (5/8/12) 8, vs. Alcorn State (2/22/12)

Won a 1-0 game Lost a 1-0 game Walk-off win Walk-off loss

@AuburnBaseball

11, vs. #9 Arkansas (G2 - 4/5/19)

6-9, 15 innings vs. #9 Arkansas (G2 - 4/5/19)

vs. #21 Tennessee (3/15-17/19)

vs. #21 Tennessee (3/15-17/19)

Illinois-Chicago (2/14-16/20) Illinois-Chicago (2/15/20)

at Alabama (4/20-21/18) at Alabama (4/20-21/18)

15 (2/24-3/22)

15 (2/24-3/22 9 (4/1-21/95)

7 (5/6-5/13/17)

14 (1967/1995)

17 (2/7-3/5/97)

21 (1964-66)

Overcome a deficit of 7+ runs 7 runs, [7-0, 12-8] vs. Florida A&M (2/22/17)

vs. Mercer (5/30/15) [NCAA Regional] vs. Ohio State (2/15/14) at #7 Georgia Tech (9 inn.) (6/1/19) vs. #6 Mississippi State (9 inn.) (6/16/19)

Extra-innings loss

Swept a SEC series

Swept a 3-game series Swept a road series Swept a road SEC series

Swept a 4-game series Swept a doubleheader

Allowed 3 runs or fewer in a series Allowed 3 runs or fewer in a SEC series

Allowed 4 runs or fewer in a series Allowed 4 runs or fewer in a SEC series Allowed 3 runs or fewer in a road series

Allowed 3 runs or fewer in a SEC road series



HITTER PROFILES

9 • RYAN BLISS

5-9 • 165 • SO • LaGrange, Ga. • Troup County

- · Has multiple hits and RBI in four of five games
- Turned in a career high four hits and matched a career high with four RBI vs. Oakland
- Is tied for the league lead in hits and RBI

CAREER STATISTICS

YEAR	AVG	GP-GS	AB	R	н	2B	3B	HR	RBI	SB-A	
2019	.281	66-66	249	50	70	11	1	3	37	11-13	
2020	.500	5-5	22	9	11	4	0	0	10	0-1	
TOTAL	.299	71-71	271	59	81	15	1	3	47	11-14	

CAREER HIGHS

At Bats: 6, vs. Oakland (2/19/20) Runs: 4, vs. Georgia (5/11/19) Hits: vs. Oakland (2/19/20) Doubles: 2, vs. UIC (2/14/20) HR: 1, three times RBI: 4. three times

SEASON HIGHS

ΙF

6, vs. Oakland (2/19) 2, four times 4. vs. Oakland (2/19) 2, vs. UIC (2/14)

4. two times

3 • BRAYTON BROWN OF

5-9 • 180 • FR • Selma, Ala. • Morgan Academy

- · Earned his first career start in LF vs. Oakland
- · Is 2-for-2 in pinch-hitting opportunities

CAREER STATISTICS

YEAR	AVG	GP-GS	AB	R	н	2B	3B	HR	RBI	SB-A
2020	.750	3-1	4	3	3	2	0	0	2	0-0

SEASON HIGHS

At Bats: 4. vs. Oakland (2/19) Runs: 3, vs. Oakland (2/19) Hits: 1, three times Doubles: 1. two times RBI: 1, two times

25 • JOHNNY CECCOLI

ΙF

- 6-2 210 FR Tyler, Texas All Saints Episcopal
- Hit his first career home run in a pinch hit to leadoff the bottom of the 8th inning vs. Oakland
- Came back around and hit a RBI single later in the inning

CAREER STATISTICS

YEAR	AVG	GP-GS	AB	R	Н	2B	3B	HR	RBI	SB-A
2020	.500	3-1	6	2	3	0	0	1	4	0-0

SEASON HIGHS

At Bats: 4. vs. UIC (2/15 - G1) Runs: 1, two times Hits: 2, vs. Oakland (2/19) HR: 1. vs. Oakland (2/19) RBI: 2, two times

24 • CONOR DAVIS

6-3 • 227 • SR • Roswell, Ga. • Blessed Trinity

- Has reached base in all five games a total of 10 times
- · Ranks T-4th in the league in walks (6)

CAREER STATISTICS

YEAR	AVG	GP-GS	AB	R	н	2B	3B	HR	RBI	SB-A
2017	.282	52-38	163	22	46	11	0	1	29	1-4
2018	.268	53-47	164	26	44	9	0	2	34	3-6
2019	.290	63-62	252	35	73	14	1	8	36	2-2
2020	.300	5-5	10	5	3	1	0	0	6	0-1
TOTAL	.282	173-152	589	88	166	35	1	11	105	6-13

CAREER HIGHS

At Bats: 8, vs. Alabama (5/7/17) Runs: 3, vs. Longwood (2/17/18) Hits: 3. nine times Doubles: 2, three times HR: 2, vs. Ole Miss (4/19/19)

RBI: 5, vs. Vanderbilt (5/6/18)

SEASON HIGHS

3, two times 2, vs. Oakland (2/19) 1. three times 1, vs. Oakland (2/19)

2. two times

47 • GARRETT FARQUHAR

5-11 • 185 • JR • Hoover, Ala. • Shelton State

- · Has a hit and has driven in a run in all three starts
- · Has yet to strike out this season

CARFER STATISTICS

l	YEAR	AVG	GP-GS	AB	R	Н	2B	3B	HR	RBI	SB-A		
l	2020	.333	4-3	12	4	4	0	0	0	7	1-1		

SEASON HIGHS

At Bats: 5, vs. UIC (2/16) Runs: 2, vs. UIC (2/15 - G1) Hits: 2, vs. UIC (2/16) RBI: 4. vs. UIC (2/16)

13 • MASON GREER

6-0 • 205 • FR • Colleyville, Texas • Colleyville

· Drove in his first run game one of Saturday's DH and recorded his first hit in Sunday's finale

CAREER STATISTICS

YEAR	AVG	GP-GS	AB	R	Н	2B	3B	HR	RBI	SB-A
2020	.200	3-0	5	1	1	1	0	0	1	0-0

SEASON HIGHS

At Bats: 2, two times Runs: 1, vs. UIC (2/16) Hits: 1, vs. UIC (2/16) Doubles: 1 vs. LIIC (2/16) RBI: 1, vs. UIC (2/15 - G1)

CHASE HALL

6-2 • 215 • R-SR • Roanoke, Ala. • Southern Union

CAREER STATISTICS

YEAR	AVG	GP-GS	AB	R	Н	2B	3B	HR	RBI	SB-A
2019	.160	13-7	25	2	4	1	0	0	4	0-0

CAREER HIGHS

At Bats: 5, vs. Alabama A&M (2/19/19)		
Runs: 2, at Jacksonville State (4/23/19)		
Hits: 1, four times		
Doubles: 1, vs. Alabama A&M (2/19/19)		
RBI: 2, vs. Alabama A&M (2/19/19)		

5 • KASON HOWELL

6-0 • 185 • SO • Argyle, Texas • Liberty Christian

· Left Friday's season opener in the bottom of the 8th inning with a hamstring injury

CAREER STATISTICS

YEAR	AVG	GP-GS	AB	R	Н	2B	3B	HR	RBI	SB-A	
2019	.262	63-63	225	31	59	10	0	0	28	14-16	
2020	.250	1-1	4	1	1	1	0	0	0	0-0	
TOTAL	.262	64-64	229	32	60	11	0	0	28	14-16	

CADEED MICHS

CAREER HIUHS
At Bats: 6, at Mississippi State (3/24/19)
Runs: 3, vs. Alabama A&M (2/19/19)
Hits: 3, two times
Doubles: 1, 11 times
DRI-3 vs LITSA (3/9/19)

SEASON HIGHS

/14)

/14)

SEASON HIGHS

ts: 6, at Mississippi State (3/24/19)	4, vs. UIL (2/
: 3, vs. Alabama A&M (2/19/19)	1, vs. UIC (2/
3, two times	1, vs. UIC (2/
les: 1, 11 times	1, vs. UIC (2/
3, vs. UTSA (3/9/19)	

28 • NATE LARUE

6-3 • 210 • FR • Mobile, Ala. • McGill-Toolen

- · Made his first career start behind the plate in game one of Saturday's DH
- Recorded his first career hit Saturday and came off the bench to go 1-for-1 Sunday

CAREER STATISTICS

YEAR	AVG	GP-GS	AB	R	н	2B	3B	HR	RBI	SB-A
2020	.286	3-1	7	2	2	0	0	0	0	0-0

SEASON HIGHS

At Bats: 5. vs. UIC (2/15 - G1) Runs: 1, two times Hits: 1. two times

10 • TYLER MILLER

6-2 • 193 • SO • Spanish Fort, Ala. • EMCC

- · Has started in three different positions DH, LF, RF
- Hit a RBI triple in his first career at-bat

CARFER STATISTICS

YEAR	AVG	GP-GS	AB	R	н	2B	3B	HR	RBI	SB-A
2020	.250	5-5	16	6	4	0	1	0	4	0-0

SEASON HIGHS

At Bats: 4, two times Hits: 1. four times RBI: 2. vs. UIC (2/15 - G1)

19 • BRODY MOORE

6-0 • 185 • SO • Oneonta, Ala. • Oneonta

· Drove in a career high two runs in game one of Saturday's DH and turned in his third career multi-hit game in the nightcap

CAREER STATISTICS

	YEAR	AVG	GP-GS	AB	R	н	2B	3B	HR	RBI	SB-A
	2019	.333	13-4	27	6	9	1	1	0	4	0-1
	2020	.308	5-2	13	3	4	0	0	0	3	1-1
	ΤΩΤΔΙ	325	18-6	40	9	13	1	1	Π	7	1-7

CAREER HICHE

CAREER HIGHS	SEASON HIGHS
At Bats: 5, vs. Alabama (5/5/19)	4, two times
Runs: 2, two times	1, three times
Hits: 3, vs. Alabama (5/5/19)	2, vs. UIC (2/15 - G2)
Doubles: 1, at Jacksonville State (4/23/19)	
RBI: 2, vs. UIC (2/15/20 - G1)	2, vs. UIC (2/15 - G1)

6 · MATT SCHEFFLER

0F

6-2 • 190 • SR • Kirkland, Wash. • Pierce

- Matched a career high with three hits vs. Oakland
- Threw out a base runner at each base in the game

CAREER STATISTICS

YEAR	AVG	GP-GS	AB	R	н	2B	3B	HR	RBI	SB-A
2019	.260	61-59	219	30	57	12	0	2	28	5-6
2020	.417	4-4	12	5	5	1	0	0	4	1-1
TOTAL	.268	65-63	231	35	62	13	0	2	32	6-7

CAREER HIGHS	SEASON HIGHS
At Bats: 6, at Mississippi State (3/24/19)	4, vs. UIC (2/14)
Runs: 2, five times	2, two times
Hits: 3, two times	3, vs. Oakland (2/19)
Doubles: 1, 13 times	1, vs. UIC (2/16)

HR: 1. two times **RBI:** 3, vs. Georgia (5/11/19) 2, vs. UIC (2/16)

34 • **JOHN SAMUEL SHENKER** IF 6-3 • 250 • R-SO • Albany, Ga. • Colquitt County

- · Has started three straight games at DH
- · Leads qualifying hitters with a .571 OBP

CAREER STATISTICS

R H 2B 3B HR RBI YEAR AVG GP-GS AB SR-A 2020 .333 4-3 9 4 3 1 0 0 2

SEASON HIGHS

At Bats: 4, vs. UIC (2/15 - G2) Runs: 2. vs. UIC (2/16) Hits: 2, vs. UIC (2/16) Doubles: 1, vs. UIC (2/15 - G1) RRI: 1 two times

16 • AUSTIN TURNER

5-11 • 170 • FR • Buford, Ga. • Buford

· Recorded his first career hit and RBI vs. Oakland

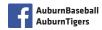
CAREER STATISTICS

 YEAR
 AVG
 GP-GS
 AB
 R
 H
 2B
 3B
 HR
 RBI
 SB-A

 2020
 .250
 4-0
 4
 1
 1
 0
 0
 0
 1
 0-0

SEASON HIGHS

At Bats: 2, two times Runs: 1, vs. Oakland (2/19) Hits: 1, 1, vs. Oakland (2/19) RBI: 1, 1, vs. Oakland (2/19)





R ER BB

1 • JUDD WARD

0F

6-1 • 195 • JR • Russellville, Ala. • Russellville

- · Became the first Auburn player to hit for the cycle since Clete Thomas in 2005 in game one of Saturday's DH
- Has played all three outfield positions this season

CAREER STATISTICS

YEAR	AVG	GP-GS	AB	R	н	2B	3B	HR	RBI	SB-A
2018	.250	37-21	84	9	21	2	1	0	8	0-2
2019	.272	66-65	257	42	70	12	2	5	34	5-7
2020	.300	5-5	20	7	6	3	1	1	3	0-1
TOTAL	.269	108-91	361	58	97	17	4	6	45	5-10

SEASON HIGHS
6, vs. UIC (2/15 - G1)
4, vs. UIC (2/15 - G1)
4, vs. UIC (2/15 - G1)
1, three times
1, vs. UIC (2/15 - G1)
2, vs. UIC (2/15 - G1)

41 • STEVEN WILLIAMS

OF

2, vs. UIC (2/15 - G2)

4, vs. Oakland (2/19)

6-3 • 216 • JR • Albany, Ga. • Deerfield-Windsor

- Reached base in all four games and drove in a run in three of four contests vs. UIC
- Left Sunday's series finale in the top of the second inning with a hamstring injury

CAREER STATISTICS

١
1
3
)
ļ
)

CAREER HIGHS

RBI: 7, vs. Longwood (2/17/18)

R

Hi

AREER HIGHS	SEASON HIGHS
t Bats: 6, two times	4, vs. UIC (2/15 - G1)
uns: 4, three times	2, vs. UIC (2/15 - G1)
lits: 4, four times	2, vs. UIC (2/14)
oubles: 2, vs. BYU (G1 - 3/3/18)	1, two times
IR: 1. 21 times	

4 • RANKIN WOLEY ΙF

6-0 • 210 • SR • Atlanta, Ga. • Chattahoochee Valley

- · Named Preseason Second Team All-SEC at first base
- Leads the league with six doubles and is tied for the league lead with Bliss with 11 hits
- · Has hit a double in four straight games, including two doubles in a pair of contests
- · Drove in a career high four runs vs. Oakland

CAREER STATISTICS

YEAR	AVG	GP-GS	AB	R	н	2B	3B	HR	RBI	SB-A
2019	.277	64-64	256	36	71	17	1	3	45	2-2
2020	.524	5-5	21	5	11	6	0	0	8	0-0
TOTAL	.296	69-69	277	41	82	23	1	3	53	2-2

RBI: 4, vs. Oakland (2/19)

CAREER HIGHS	SEASON HIGHS
At Bats: 7, vs. Arkansas (4/5/19)	6, vs. Oakland (2/19)
Runs: 2, nine times	2, two times
Hits: 4, vs. UIC (2/15/20 - G1)	4, vs. UIC (2/15 - G1)
Doubles: 2, four times	2, two times
HR: 1, three times	

PITCHER PROFILES

38 • DREW BAKER

6-2 • 185 • SO • Montgomery, Ala. • Chipola

• Pitched a scoreless inning with two strikeouts in his Auburn debut in game two of Saturday's DH

CAREER STATISTICS

YEAR	ERA	W-L	G/S	IP	Н	R	ER	ВВ	К	BAA
2020	0.00	0-0	2/0	2.0	3	0	0	1	4	.333

SEASON HIGHS

Innings: 1.0, two times Hits: 2, vs. Oakland (2/19) Runs: 0, two times Earned Runs: 0, two times Strikeouts: 2. two times Walks: 1, vs. Oakland (2/19) Pitches: 25, vs. Oakland (2/19)

18 • MASON BARNETT RHP

6-1 • 205 • FR • Cartersville, Ga. • Cartersville

· Made his Auburn debut in game two of Saturday's DH

CAREER STATISTICS

YEAR	ERA	W-L	G/S	IP	Н	R	ER	BB	K	BAA
2020	13.50	0-0	2/0	2.0	4	3	3	1	4	.400

SEASON HIGHS

Innings: 1.0, two times
Hits: 4, vs. UIC (2/15 - G2)
Runs: 3, vs. UIC (2/15 - G2)
Earned Runs: 3, vs. UIC (2/15 - G2)
Strikeouts: 2, two times
Walks: 1, vs. UIC (2/15 - G2)
Pitches: 32, vs. UIC (2/15 - G2)

40 • B. BURKHALTER

RHP

RHP

6-0 • 185 • FR • Dothan, Ala. • Northview

· Made his Auburn debut in game two of Saturday's DH

CAREER STATISTICS

YEAR	ERA	W-L	G/S	IΡ	н	R	ER	BB	K	BAA	
2020	0.00	0-0	1/0	1.0	1	0	0	1	1	.333	
SEASON HIGHS											

Innings: 1.0, vs. UIC (2/15 - G2) Hits: 1, vs. UIC (2/15 - G2) **Runs:** 0, vs. UIC (2/15 - G2) Earned Runs: 0, vs. UIC (2/15 - G2) Strikeouts: 1. vs. UIC (2/15 - G2) Walks: 1, vs. UIC (2/15 - G2) Pitches: 14, vs. UIC (2/15 - G2)

32 • TANNER BURNS

6-0 • 215 • IR • Decatur, Ala. • Decatur

• Picked up the win in Friday's season opener

Named preseason All-SEC and a preseason All-American by Baseball America, Collegiate Baseball, D1 Baseball and Perfect Game

CAREER STATISTICS

YEAR	ERA	W-L	G/S	IP	н	R	ER	BB	K	BAA	
2018	3.01	7-4	17/17	86.2	73	41	29	37	77	.225	
2019	2.82	4-4 1	16/15	79.2	65	35	25	23	101	.218	
2020	5.40	1-0	1/1	5.0	4	3	3	1	7	.211	
TOTAL	2.99	12-8	34/33	171.1	142	79	57	61	185	.221	

CAREER HIGHS	SEASON HIGHS
Innings: 9.0, vs. Cincinnati (3/1/19)	5.0, vs. UIC (2/14)
Hits: 7, three times	4, vs. UIC (2/14)
Runs: 5, three times	3, vs. UIC (2/14)
Earned Runs: 4, two times	3, vs. UIC (2/14)
Strikeouts: 15, vs. Cincinnati (3/1/19)	7, vs. UIC (2/14)
Walks: 4, three times	1, vs. UIC (2/14)
Pitches: 115. at South Carolina (3/29/19)	81. vs. UIC (2/14)

43 • RICHARD FITTS

6-23 • 185 • FR • Helena, Ala. • Helena

· Picked up his first win as a starting pitcher in game two of Saturday's DH - previously 0-3 with a 12.15 ERA

IP H

CAREER STATISTICS YEAR ERA W-L G/S

2019 5.31	5-3 21/5	62.2	78	37	37	17	47	.305	
2020 0.00	1-0 1/1	5.0	2	0	0	3	7	.118	
TOTAL 4.92	6-3 22/6	67.2	80	37	37	20	54	.293	
CAREER HIGH	łS			SEA	ASON H	IGHS			
Innings: 6.1, v	s. UNA (5/14	5.0,	vs. U	IC (2/15	- G2)				
Hits: 7, three	times					2, vs. UIC (2/15 - G2)			
Runs: 6, at No	orth Carolina	(6/10	/19)			0, vs. UIC (2/15 - G2)			
Earned Runs:	6, at North C	arolin	a (6/	10/1	9)	0,	vs. U	IC (2/15	- G2)
Strikeouts: 8,	7,	vs. U	IC (2/15	- G2)					
Walks: 3, thre	3,	vs. U	IC (2/15	- G2)					
Pitches: 93, at	85,	vs. U	IC (2/15	- G2)					

18 • BROOKS FULLER LHP

6-2 • 215 • SO • Auburn, Ala. • Auburn

• Lowered his ERA to 3.94 in 12 relief appearances in 2019

CAREER STATISTICS

YEAR	ERA	W-L	G/S	IP	н	R	ER	BB	K	BAA
2019	4.50	2-2	20/8	44.0	39	30	22	35	36	.239
2020	0.00	0-0	1/0	2.0	2	0	0	0	3	.286
TOTAL	4.30	2-2	21/8	46.0	41	30	22	35	39	.241

CAREER HIGHS SEASON HIGHS Innings: 6.0, at Texas A&M (4/13/19) 2.0, vs. UIC (2/16) Hits: 5, vs. Ole Miss (4/20/19) 2, vs. UIC (2/16) Runs: 4, two times 0, vs. UIC (2/16)

Earned Runs: 4. vs. North Alabama (5/14/19) 0. vs. UIC (2/16) Strikeouts: 6, vs. Ole Miss (4/20/19) 3, vs. UIC (2/16) Walks: 4, at South Carolina (3/30/19) 0, vs. UIC (2/16) Pitches: 93 at Texas A&M (4/13/19) 34. vs. UIC (2/16)

23 • PEYTON GLAVINE LHP

5-11 • 180 • JR • Alpharetta, Ga. • Blessed Trinity

· Didn't allow a run in six of his nine appearances in 2019

CARFER STATISTICS

Walks: 2. two times

Pitches: 34, at Mississippi State (3/23/19)

YEAR	ERA	W-L	G/S	IP	Н	R	ER	BB	K	BAA
2018	27.00	0-0	5/0	3.0	10	9	9	2	5	.526
2019	5.62	1-0	9/0	8.0	10	5	5	8	12	.294
TOTAL	L 11.45	1-0	14/0	11.0	20	14	14	10	17	.377

CAREER HIGHS SEASON HIGHS Innings: 1.2, two times Hits: 5. vs. Northeastern (3/10/18) Runs: 6, vs. Northeastern (3/10/18) Earned Runs: 6. vs. Northeastern (3/10/18) Strikeouts: 3, vs. Longwood (2/17/18)

20 • CODY GREENHILL RHP

6-4 • 216 • JR • Russellville, Ala. • Russellville

- Ranks sixth in program history with 17 career saves
- Named preseason All-SEC and a preseason All-American by NCBWA
- Also made the NCBWA Stopper of the Year Award watch list for the second straight season

CAREER STATISTICS

Pitches: 90. at LSU (5/18/19)

YEAR	ERA	W-L	G/S	IP	Н	R	ER	ВВ	K	BAA
2018	2.30	6-3	21/0	58.2	53	17	15	19	55	.242
2019	3.45	2-3	28/0	57.1	53	27	22	18	44	.243
2020	0.00	0-0	1/0	4.0	0	0	0	1	6	.000
TOTAL	2.78	8-6	50/0	120.0	106	44	37	38	105	.236

CAREER HIGHS	SEASON HIGHS
Innings: 5.1, at LSU (5/18/19)	4.0, vs. UIC (2/14)
Hits: 7, at Mississippi State (3/24/19)	0, vs. UIC (2/14)
Runs: 5, at Mississippi State (3/24/19)	0, vs. UIC (2/14)
Earned Runs: 5, at Mississippi State (3/24/19)	0, vs. UIC (2/14)
Strikeouts: 6, vs. Illinois-Chicago (2/14/20)	6, vs. UIC (2/14)
Walks: 3, three times	1. vs. UIC (2/14)

60. vs. UIC (2/14)







8 • BAILEY HORN

LHP

6-2 • 212 • R-JR • West, Texas • McLennan

· Led qualifying pitchers with a 2.70 ERA in three starts and four appearances in the postseason in 2019

CAREER STATISTICS

YEAR	ERA	W-L	G/S	ΙP	Н	R	ER	BB	K	BAA
2019	5.97	4-2	18/5	37.2	34	28	25	20	31	.238
2020	0.00	1-0	1/1	4.0	1	0	0	2	7	.083
TOTAL	5.40	5-2	19/6	41.2	35	28	25	22	38	.226

CAREER HIGHS	SEASON HIGHS
Innings: 6.0, at Georgia Tech (6/2/19)	4.0, vs. UIC (2/16)
Hits: 5, at UCF (2/24/19)	1, vs. UIC (2/16)
Runs: 4, four times	0, vs. UIC (2/16)
Earned Runs: 4, two times	0, vs. UIC (2/16)
Strikeouts: 7, vs. Illinois-Chicago (2/16/20)	7, vs. UIC (2/16)
Walks: 6, at North Carolina (6/9/19)	2, vs. UIC (2/16)
Pitches: 88, at Georgia Tech (6/2/19)	62, vs. UIC (2/16)

LHP 26 • HAYDEN MULLINS

6-0 • 185 • FR • Gallatin, Tenn. • Hendersonville

· Made his Auburn debut in Sunday's series finale

CAREER STATISTICS

YEAR	ERA	W-L	G/S	ΙP	Н	R	ER	ВВ	K	BAA
2020	0.00	0-0	1/0	1.0	1	0	0	0	1	.250

SEASON HIGHS

Innings: 1.0, vs. UIC (2/16) Hits: 1, vs. UIC (2/16) Runs: 0, vs. UIC (2/16) **Earned Runs:** 0, vs. UIC (2/16) Strikeouts: 1, vs. UIC (2/16) Walks: 0. vs. UIC (2/16) Pitches: 13, vs. UIC (2/16)

44 • JACK OWEN

LHP

2. two times

6-2 • 174 • JR • Aliso Viejo, Calif. • JSerra Catholic

- Didn't allow an earned run in 26.1 consecutive innings to start the 2019 season
- Was selected by the St. Louis Cardinals in the 21st round of the 2019 MLB Draft

CAREER STATISTICS

YEAR	ERA	W-L	G/S	IP	Н	R	ER	BB	K	BAA
2018	5.97	2-2	14/7	34.2	43	24	23	16	35	.312
2019	2.75	4-2	14/10	68.2	64	22	21	14	59	.247
2020	1.80	1-0	1/1	5.0	3	1	1	3	8	.167
TOTAL	3.74	7-4	29/18	108.1	110	47	45	33	102	.265

CAREER HIGHS	SEASON HIGHS
Innings: 9.0, vs. UTSA (3/9/19)	5.0, vs. UIC (2/15 - G1)
Hits: 9, at Georgia Tech (3/20/18)	3, vs. UIC (2/15 - G1)
Runs: 6, two times	1, vs. UIC (2/15 - G1)
Earned Runs: 6, two times	1, vs. UIC (2/15 - G1)
Strikeouts: 10, vs. Cincinnati (3/2/19)	8, vs. UIC (2/15 - G1)
Walks: 3, four times	3, vs. UIC (2/15 - G1)
Pitches: 102, vs. LSU (5/23/19)	71, vs. UIC (2/15 - G1)

29 • CARSON SKIPPER LHP

6-3 • 210 • SO • Trussville, Ala. • Hewitt-Trussville

Lowered his ERA to 4.50 in games played at Plainsman Park in 2019

CARFER STATISTICS

YEAR	ERA	W-L	G/S	ΙP	Н	R	ER	BB	K	BAA
2019	7.46	3-3	17/8	35.0	45	33	29	23	38	.306
2020	0.00	0-0	2/0	3.0	2	0	0	0	4	.200
TOTAL	6.87	3-3	19/8	38.0	47	33	29	23	42	.299

CAREER HIGHS SEASON HIGHS Innings: 4.2, vs. UTSA (3/9/19) 2.0. vs. Oakland (2/19) Hits: 5, four times 2, vs. Oakland (2/19) Runs: 5, two times 0, two times Earned Runs: 5, vs. Arkansas (4/5/19) Strikeouts: 8, vs. Alabama A&M (2/19/19) 0, two times

Walks: 4, at Georgia Tech (4/16/19) 0, two times Pitches: 78, vs. Arkansas (4/5/19) 28, vs. Oakland (2/19)

27 • SEB THOMAS

RHP

6-5 • 250 • FR • Brookhaven, Ga. • Marist

· Made his Auburn debut in game one of Saturday's DH

CAREER STATISTICS

YEAR	ERA	W-L	G/S	ΙP	н	R	ER	ВВ	K	BAA
2020	0.00	0-0	2/0	2.0	0	0	0	1	1	.000

SEASON HIGHS

Innings: 1.0. two times Hits: 0, two times Runs: 0, two times Earned Runs: 0, two times Strikeouts: 1, vs. UIC (2/15 - G1) Walks: 1, vs. UIC (2/15 - G1) Pitches: 14, vs. UIC (2/15 - G1)

22 • GARRETT WADE

LHP

6-2 • 205 • SO • Hartselle, Ala. • Hartselle

• Turned in a 2.89 ERA in eight relief appearances in 2019

CAREER STATISTICS

YEAR	ERA	W-L	G/S	ΙP	Н	R	ER	BB	K	BAA	
2019	4.86	3-0	15/7	33.1	33	23	18	27	41	.260	
2020	0.00	0-0	1/0	1.0	0	0	0	2	1	.000	
TOTAL	4.72	3-0	16/7	34.1	33	23	18	29	42	.258	
CAREE	R HIG	HS							SE	ASON H	IGHS
Inning	s: 5.0,	two tii	mes					1.0,	vs. Oa	akland (2/19
Hits: 6	, vs. Ja	cksonv	0,	vs. Oa	akland (2/19					
Runs: 5, vs. Jacksonville State (4/9/19) 0, vs. Oal											2/19
Farner	Runs:	η.	vs N:	hnclsl	2/19						

CARLLER IIIGIIS	JEAJOR IIIGIIJ
Innings: 5.0, two times	1.0, vs. Oakland (2/19)
Hits: 6, vs. Jacksonville State (4/9/19)	0, vs. Oakland (2/19)
Runs: 5, vs. Jacksonville State (4/9/19)	0, vs. Oakland (2/19)
Earned Runs: 5, vs. Jacksonville State (4/9/19)	0, vs. Oakland (2/19)
Strikeouts: 8, two times	1, vs. Oakland (2/19)
Walks: 5, vs. Alabama (3/26/19)	2, vs. Oakland (2/19)
Pitches: 91, at South Alabama (3/12/19)	19, vs. Oakland (2/19)

37 • RYAN WATSON

RHP

6-5 • 215 • JR • Auburn, Ala. • Auburn

- Turned in a 3.52 ERA in four relief appearances during the postseason in 2019
- · Hasn't allowed a run in a career high 6.2 IP

CAREER STATISTICS

YEAR	ERA	W-L	G/S	ΙP	Н	R	ER	BB	K	BAA
2017	5.17	1-1	22/2	31.1	39	21	18	11	22	.298
2018	4.76	0-0	7/2	11.1	13	6	6	5	9	.310
2019	4.87	1-1	24/1	40.2	44	24	22	18	41	.284
2020	0.00	0-0	1/0	2.0	3	0	0	0	2	.333
TOTAL	4.85	2-2	54/5	85.1	99	51	46	34	74	.294

CAREER HIGHS	SEASON HIGHS
Innings: 3.1, four times	2.0, vs. UIC (2/15 - G1)
Hits: 5, two times	3, vs. UIC (2/15 - G1)
Runs: 5, at Mississippi State (3/23/19)	0, vs. UIC (2/15 - G1)
Earned Runs: 5, at MIssissippi State (3/23/19)	0, vs. UIC (2/15 - G1)
Strikeouts: 5, two times	2, vs. UIC (2/15 - G1)
Walks: 3, two times	0, vs. UIC (2/15 - G1)
Pitches: 60, vs. Memphis (3/14/18)	37, vs. UIC (2/15 - G1)

BIG INNINGS

Innings with four or more runs

AUBURN - 6

Date	Opponent	Inn.	Batters	R	н	Е	Score
2/15	Illinois-Chicago (G1)	4	9	4	4	0	7-1
2/15	Illinois-Chicago (G1)	6	10	6	6	0	13-1
2/15	Illinois-Chicago (G2)	1	8	4	4	0	4-0
2/16	Illinois-Chicago	4	15	11	7	2	12-0
2/19	Oakland	2	11	7	6	2	7-1
2/19	Oakland	8	11	6	5	1	17-1

Record with a big inning: 4-0 Record without a big inning: 1-0

Date Opponent

Record when allowing a big inning: 0-0 Record when not allowing a big inning: 5-0

AUBURN IN THE NATIONAL AND SEC RANKINGS

(As of Feb. 20)

TOTAL NCAA SEC

TEAM

Doubles	22	2	1
Sac flies	7	3	1
Hits	66	3	1
Batting average	.375	4	1
Runs	61	5	2
On-base percentage	.468	8	2
Scoring	12.2	9	3
Shutouts	1	11	5
K/9.0 IP	13.0	14	2
Slugging percentage	.557	14	4
Walks	28	18	4
ERA	1.67	19	4
Triples	2	20	1
Hit by pitch	9	22	3
Double plays	4	25	2

9 RYAN BLISS	TOTAL	NCAA	SEC
Hits	11	2	1
Doubles	4	7	2
Runs	9	7	3
RBI	10	9	1

21 TRACE BRIGHT	TOTAL	NCAA	SEC
Wins		5	1
32 TANNER BURNS Wins	TOTAL	NCAA 5	SEC 1

	·		
24 CONOR DAVIS Sac flies Walks	TOTAL 3 6	NCAA 1 20	SEC 1 4
47 G. FARQUHAR	TOTAL	NCAA	SEC

43 RICHARD FITTS Wins	TOTAL	NCAA 5	SEC 1
Toughest to K	0.0	1	1

20 CODY GREENHILL Saves	TOTAL	NCAA 17	SEC 1
8 BAILEY HORN	TOTAL	NCAA	SEC

10 TYLER MILLER Triples	TOTAL	NCAA 14	SEC 1
44 JACK OWEN Wins	TOTAL	NCAA 5	SEC 1

Wins

Hits Total bases

1 JUDD WARD

Triples	1	14	1
Doubles	3	22	4
4 RANKIN WOLEY	TOTAL	NCAA 1	SEC 1

17

TOTAL NCAA SEC

17

5

OPPONENT - o

Inn. Batters R н E Score

@AuburnBaseball



@AUBURNBASEBALL	
-----------------	--

A
J

PITCHING CAREERS

DREW BAKER'S CAREER APPEARANCE																											
	c	Е	1	A	۸	١.	П	۸	_	n	n	٨	•	_	n	٨	•	_	76	D	/E	1/	э л	11	:\A/	DE	n

<u> 2020 -</u>	· SOPHOMORE YEAR											
Date	Opp (Res.)	DEC	QS	ΙP	Н	R	ER	BB	50	HR	ERA	NP
2/15	ILLINOIS-CHICAGO (W, 7-3)	-	-	1.0	1	0	0	0	2	0	0.00	15
2/19	OAKLAND (W, 17-1)	-	-	1.0	2	0	0	1	2	0	0.00	25

MASON BARNETT'S CAREER APPEARANCES

2020 -	FRESHMAN YEAR											
Date	Opp (Res.)	DEC	QS	ΙP	Н	R	ER	BB	50	HR	ERA	NP
2/15	ILLINOIS-CHICAGO (W, 7-3)	-	-	1.0	4	3	3	1	2	0	27.00	32
2/19	OAKLAND (W, 17-1)	-	-	1.0	0	0	0	0	2	0	13.50	10

TRACE BRIGHT'S CAREER APPEARANCES

*-Starter	
2020 - FRESHMAN YEAR	
D-+- (D)	

Date	Opp (Res.)	DEC	QS	ΙP	Н	R EF	R BB	50	HR	ERA	NP
2/19	*OAKLAND (W, 17-1)	W	-	3.0	2	1	1 1	6	1	3.00	59

BLAKE BURKHALTER'S CAREER APPEARANCES

	DEAILE BOILLIA		C/I	·			71117					
2020 -	- FRESHMAN YEAR											
Date	Opp (Res.)	DEC	QS	ΙP	Н	R	ER	BB	50	HR	ERA	NP
2/15	ILLINOIS-CHICAGO (W, 7-3)	-	-	1.0	1	0	0	1	1	0	0.00	14

TANNER BURNS' CAREER APPEARANCES

*-Starter	
2018 - FRESHMAN YEAR	
Data One (Das)	

Date	Opp (Res.)	DEC (าร	ΙP	Н	D	ER	BBS	50	HR	ERA	NP
2/18	*LONGWOOD (W. 3-0)	W	Ų,	5.0	4	n	n	n n	6	n	0.00	64
,	, ,	VV				_	_	_	-	•		
2/24	*BRYANT (W, 3-1)	-	Χ	7.0	2	1	1	2	8	0	0.75	96
3/3	*BYU (W, 9-5)	W	-	5.0	4	1	1	2	4	1	1.06	79
3/10	*NORTHEASTERN (L, 2-1)	L	-	4.1	5	2	2	4	5	0	1.69	84
3/18	*#6 TEXAS A&M (L, 5-1)	L	-	5.0	5	3	2	3	4	1	2.05	84
3/25	*at #8 Kentucky (L, 13-3)	L	-	2.0	4	4	3	3	2	1	2.86	50
4/1	*#24 MISSOURI (L, 5-0)	L	-	5.0	1	4	0	3	6	1	2.43	94
4/8	*at #5 Arkansas (L, 5-4)	-	Χ	6.0	4	2	1	2	7	0	2.29	94
4/15	*MISSISSIPPI STATE (W, 7-5)	-	-	4.2	5	3	3	1	4	1	2.66	71
4/21	*at Alabama (W, 5-0)	W	Χ	7.0	4	0	0	1	7	0	2.29	99
4/27	*at #1 Florida (W, 11-5)	-	-	4.0	3	3	3	2	6	2	2.62	85
5/5	*#17 VANDERBILT (W, 11-5)	W	-	5.0	5	4	4	2	5	1	3.00	79
5/12	*at #5 Ole Miss (L, 10-3)	-	-	1.2	3	3	3	3	1	0	3.36	40
5/17	*LSU (W, 11-4)	W	Χ	6.0	6	4	2	2	4	1	3.33	97
5/23	*vs. #4 Ole Miss (W, 9-3)	W	Χ	7.0	6	3	1	2	3	0	3.13	105
6/1	*vs. Northeastern (W, 13-4)	W	Χ	6.0	7	3	2	1	2	1	3.12	96
6/10	*vs. #1 Florida (W, 3-2)	-	Χ	6.0	5	1	1	4	3	0	3.01	97

2019 - SOPHOMORE YEAR

Date	Opp (Res.)	DEC (QS	ΙP	Н	R	ER	BB:	SO	HR	ERA	NP
2/16	*GEORGIA SOUTHERN (L, 5-7)	-	-	5.0	3	1	1	1	7	0	1.80	74
2/22	*at UCF (W, 4-1)	W	-	5.2	2	1	1	2	7	0	1.69	96
3/1	*CINCINNATI (W, 5-0)	W	Χ	9.0	2	0	0	0	15	0	0.92	104
3/8	*UTSA (W, 6-0)	W	Χ	7.0	4	0	0	1	10	0	0.68	99
3/15	*#21 TENNESSEE (W, 2-0)	-	Χ	6.2	4	0	0	1	9	0	0.54	111
3/22	*at #4 Mississippi State (W, 6-5) -	-	5.0	5	5	4	3	4	0	1.41	100
3/29	*at South Carolina (W, 4-2)	W	Χ	6.2	4	2	1	2	7	1	1.40	115
4/5	*#9 ARKANSAS (W, 6-3)	-	Χ	6.0	7	3	3	2	10	1	1.76	106
4/12	*at #12 Texas A&M (L, 0-4)	L	Χ	6.0	5	3	3	1	7	0	2.05	95
4/19	*#17 OLE MISS (L, 3-5)	L	-	5.0	7	3	3	3	7	1	2.32	99
4/25	*at #4 Vanderbilt (L, 6-12)	L	-	2.1	4	5	3	4	4	1	2.66	56
5/11	*#7 GEORGIA (W, 4-3)	-	-	5.2	6	3	3	0	4	2	2.83	97
5/18	*at #20 LSU (W, 5-4)	-	-	4.0	4	1	1	0	4	0	2.80	57
6/1	*at #3 Georgia Tech (W, 6-5)	-	-	3.0	5	5	1	0	2	0	2.81	58
6/10	*at #14 North Carolina (W, 14-7)	-	-	2.0	0	0	0	1	3	0	2.73	26
6/16	vs. #6 Mississippi State (L, 4-5)	L	-	0.2	3	3	1	2	1	0	2.82	21

Date	Upp (Res.)	DEL QS	IP.	<u>H</u>	R E	<u> </u>	<u> RR 20</u>	HR	ERA	<u> </u>
2/14	*ILLINOIS-CHICAGO (W, 5-3)	W -	5.0	4	3	3	1 7	1	5.40	81

RICHARD FITT'S CAREER APPEARANCES

×		c	+	_		١.	_	
	-	_	L	а	П	Lŧ	-	г

-Star	ter											
2019 -	FRESHMAN YEAR											
Date	Opp (Res.)	DEC	QS	ΙP	Н	R	ER	BB	SO	HR	ERA	NP
2/17	GEORGIA SOUTHERN (W, 4-3)	-	-	2.1	2	1	1	1	0	0	3.86	47
2/24	at UCF (W, 13-9)	-	-	2.0	2	1	1	0	2	1	4.15	27
3/5	UT MARTIN (W, 15-9)	W	-	2.0	2	1	1	0	1	0	4.26	26
3/9	UTSA (W, 8-3)	-	-	0.1	2	1	1	0	1	0	5.40	9
3/17	#21 TENNESSEE (W, 5-3)	-	-	0.1	1	0	0	0	0	0	5.14	7
3/19	at UAB (W, 13-5)	-	-	1.1	2	0	0	2	2	0	4.32	31
3/23	at #4 Mississippi State (L, 2-15)	-	-	1.0	4	3	3	0	1	1	6.75	22
3/26	vs. Alabama (L, 3-6)	-	-	3.2	3	0	0	1	1	0	4.85	65
3/31	at South Carolina (W, 7-5)	W	-	5.0	3	0	0	2	2	0	3.50	64
4/6	*#9 ARKANSAS (L, 0-8)	L	-	4.1	5	5	5	3	2	1	4.84	74
4/14	*at #12 Texas A&M (L, 1-4)	L	-	3.0	5	3	3	0	2	0	5.33	56
4/18	#17 OLE MISS (W, 7-4)	W	-	4.1	4	0	0	0	4	0	4.55	57

AuburnBaseball
AuburnTigers

П	4/26	*at #4 Vanderbilt (L, 2-5)	L	-	2.1	6	4	4	1	3	1	5.34	77
Ш	5/5	*ALABAMA (W, 17-7)	-	-	3.2	7	3	3	0	3	1	5.55	64
'	5/11	*#7 GEORGIA (L, 8-10)	-	-	0.0	3	3	3	0	0	1	6.31	13
	5/14	NORTH ALABAMA (W, 8-7)	-	-	6.1	4	1	1	2	8	0	5.57	82
	5/22	vs. #2 Vanderbilt (L, 1-11)	-	-	4.0	7	3	3	1	5	1	5.67	75
	6/1	at #3 Georgia Tech (W, 6-5)	W	-	6.0	4	0	0	0	4	0	5.02	84
	6/10	at #14 North Carolina (W, 14-7)	W	-	5.1	7	6	6	3	4	2	5.49	93
	6/16	vs. #6 Mississippi State (L, 4-5)	-	-	2.0	1	1	1	0	0	0	5.46	20
	6/19	vs. #7 Louisville (L, 3-5)	-	-	3.1	4	1	1	1	2	0	5.31	48
	2020 -	SOPHOMORE YEAR											
	Date	Opp (Res.)	DEC (ŞS	IP	<u>H</u>	R E	R	BBS	0 F	IR_	ERA	NP
	2/15	*ILLINOIS-CHICAGO (W, 7-3)	W	-	5.0	2	0	0	3	7	0	0.00	85

BROOKS FULLER'S CAREER APPEARANCES

	DKUUKS FULLE	K J L	HKE	EK A	PP	EA	KAN	CED				
*-Star	ter											
2019 -	FRESHMAN YEAR											
Date	Opp (Res.)	DEC	QS	ΙP	Н	R	ER	BB	50	HR	ERA	NP
2/16	GEORGIA SOUTHERN (L, 5-7)	-	-	1.0	1	1	1	1	0	1	9.00	21
2/20	*ALABAMA A&M (W, 10-2)	-	-	3.0	2	2	0	2	3	0	2.25	46
3/2	CINCINNATI (W, 9-5)	-	-	1.2	0	0	0	0	1	0	1.59	14
3/5	UT MARTIN (W, 15-9)	-	-	2.2	2	3	0	3	0	0	1.08	42
3/9	UTSA (W, 8-3)	-	-	1.0	0	0	0	1	0	0	0.96	17
3/16	#21 TENNESSEE (W, 5-2)	W	-	3.2	2	1	1	2	3	0	1.38	63
3/23	at #4 Mississippi State (L, 2-15)	-	-	3.2	4	1	1	3	3	0	1.62	67
3/30	*at South Carolina (L, 0-4)	L	-	5.0	3	2	2	4	4	1	2.08	88
4/5	*#9 ARKANSAS (L, 6-9)	-	-	3.1	3	3	2	4	4	0	2.52	76
4/9	JACKSONVILLE STATE (L, 6-11)	-	-	0.0	0	1	1	2	0	0	2.88	15
4/13	*at #12 Texas A&M (W, 7-0)	W	Χ	6.0	4	0	0	3	4	0	2.32	93
4/20	*#17 OLE MISS (W, 6-5)	-	-	4.2	5	3	3	2	6	2	2.78	79
4/26	*at #4 Vanderbilt (L, 5-9)	L	-	1.2	4	4	2	2	1	1	3.13	37
5/4	*ALABAMA (L, 6-7)	-	-	3.0	3	2	2	2	3	0	3.35	61
5/11	#7 GEORGIA (L, 8-10)	-	-	0.2	0	0	0	0	1	0	3.29	4
5/14	*NORTH ALABAMA (W, 8-7)	-	-	1.1	3	4	4	3	1	0	4.04	36
5/17	at #20 LSU (L, 1-5)	-	-	1.0	1	1	1	1	1	0	4.15	16
5/18	at #20 LSU (W, 5-4)	-	-	0.1	0	0	0	0	0	0	4.12	3
5/22	vs. #2 Vanderbilt (L, 1-11)	-	-	0.1	2	2	2	0	1	0	4.50	17
5/23	vs. #17 LSU (L, 3-4)	-	-	0.0	0	0	0	0	0	0	4.50	2
2020 -	SOPHOMORE YEAR											
Nate	Onn (Res.)	DEC (าร	IP I	Н	R	FR	RRS	n F	IR.	FRΔ	NP

Date Opp (Res.) DEC QS IP H R ER BBSO HR ERA NP 2/16 *ILLINOIS-CHICAGO (W, 14-0) - - 2.0 2 0 0 3 0 0.00 34

PEYTON GLAVINE'S CAREER APPEARANCES

2018 -	FRESHMAN YEAR											
Date	Opp (Res.)	DEC	QS	ΙP	Н	R	ER	BB	50	HR	ERA	NP
2/17	LONGWOOD (W, 25-1)	-	-	1.0	0	0	0	0	3	0	0.00	15
2/23	BRYANT (W, 15-7)	-	-	1.0	0	0	0	1	1	0	0.00	26
3/3	BYU (W, 9-5)	-	-	0.2	4	3	3	0	0	0	10.12	18
3/10	NORTHEASTERN (W, 14-8)	-	-	0.0	5	6	6	1	0	0	30.38	19
3/25	at #8 Kentucky (L, 13-3)	-	-	0.1	1	0	0	0	1	0	27.00	9

2019 -	SOPHOMORE YEAR											
Date	Opp (Res.)	DEC ()S	ΙP	Н	R	ER	BBS	50	HR	ERA	NP
2/16	GEORGIA SOUTHERN (L, 5-7)	-	-	0.2	0	0	0	0	1	0	0.00	11
2/20	ALABAMA A&M (W, 10-2)	-	-	1.0	3	0	0	2	2	0	0.00	35
3/9	UTSA (W, 8-3)	-	-	1.0	0	0	0	0	2	0	0.00	12
3/17	#21 TENNESSEE (W, 5-3)	-	-	0.1	0	0	0	1	0	0	0.00	8
3/19	at UAB (W, 13-5)	-	-	1.0	0	0	0	0	2	0	0.00	14
3/23	at #4 Mississippi State (L, 2-15)	-	-	1.2	3	1	1	1	2	0	1.59	34

CODY GREENHILL'S CAREER APPEARANCES

2018 -	- FRESHMAN YEAR											
Date	Opp (Res.)	DEC (QS	ΙP	Н	R	ER	BBS	50	HR	ERA	NP
2/16	LONGWOOD (W, 6-0)	-	-	1.0	1	0	0	1	0	0	0.00	23
2/20	GEORGIA STATE (W, 3-2)	W	-	3.1	0	0	0	3	4	0	0.00	66
2/24	BRYANT (W, 13-4)	-	-	2.0	3	0	0	0	4	0	0.00	39
2/27	at #15 South Alabama (W, 7-6)	-	-	2.0	2	0	0	1	1	0	0.00	26
3/3	BYU (W, 9-5)	-	-	3.1	5	1	1	1	4	0	0.77	48
3/6	at UAB (W, 11-8)	-	-	2.0	0	0	0	0	3	0	0.66	20
3/10	NORTHEASTERN (L, 2-1)	-	-	4.2	1	0	0	1	4	0	0.49	59
4/3	ALABAMA A&M (W, 19-5)	-	-	1.0	1	0	0	0	1	0	0.47	15
4/8	at #5 Arkansas (L, 5-4)	L	-	1.2	1	1	1	2	1	0	0.86	33
4/15	MISSISSIPPI STATE (W, 7-5)	W	-	4.1	5	2	2	0	5	0	1.42	78
4/21	at Alabama (W, 5-0)	-	-	2.0	2	0	0	1	4	0	1.32	38
4/27	at #1 Florida (W, 11-5)	W	-	5.0	6	2	2	2	3	0	1.67	81
5/5	#17 VANDERBILT (W, 11-5)	-	-	3.1	1	0	0	2	3	0	1.51	44
5/12	at #5 Ole Miss (L, 10-3)	L	-	4.2	3	1	1	1	3	1	1.56	69
5/17	LSU (W, 11-4)	-	-	3.0	3	0	0	0	2	0	1.45	39
5/19	LSU (W, 14-5)	-	-	2.0	3	3	1	1	3	1	1.59	38
5/22	vs. Kentucky (W, 4-3[11])	W	-	3.0	3	0	0	0	2	0	1.49	36
5/25	vs. #4 Ole Miss (L, 7-0)	-	-	2.2	4	2	2	0	2	2	1.76	48
6/3	at #11 N.C. State (W, 15-7)	W	-	4.1	6	3	3	2	5	1	2.11	86
6/10	vs. #1 Florida (W, 3-2)	W	-	3.0	2	1	1	1	1	1	2.16	42

и	ч	
_	4	vI
	Δ	Δ

	2020 AUBURN BASEBA	GAME NOTES	
6/11	at #1 Florida (L, 3-2)	L - 0.1 1 1 1 0 0 1 2.30 8 2/17 GEORGIA SOUTHERN (W, 4-3)	W - 4.2 4 0 0 2 4 0 0.00 67
		2/23 at UCF (L, 1-6)	4.1 3 1 0 0 8 0 0.00 79
	- SOPHOMORE YEAR	3/2 *CINCINNATI (W, 5-0)	W X 7.0 3 0 0 0 10 0 0.00 88 W X 9.0 4 0 0 0 7 0 0.00 98
<u>Date</u> 2/16	Opp (Res.) [GEORGIA SOUTHERN (L, 5-7)	<u>OS IP H R ER BBSO HR ERA NP</u> 3/9 *UTSA (W, 5-0) 2.2 4 1 1 1 0 0 3.38 34 3/16 *#21 TENNESSEE (W, 5-2)	W X 9.0 4 0 0 0 7 0 0.00 98 4.0 2 1 1 0 4 1 0.31 55
	at UCF (W, 4-1)	1.1 0 0 0 0 1 0 2.25 18 4/20 #17 OLE MISS (W, 6-5)	2.1 0 0 0 1 1 0 0.29 29
3/2	CINCINNATI (W, 5-0)	2.0 0 0 0 1 1 0 1.29 27 4/27 at #4 Vanderbilt (L. 5-9)	2.1 3 1 1 1 3 0 0.53 43
3/5	UT MARTIN (W, 15-9)	2.0 1 1 1 0 0 0 2.00 15 5/3 *ALABAMA (W, 5-1) 2.0 3 2 1 0 4 0 2.45 36 5/10 *#7 GEORGIA (L, 2-11)	W - 5.0 5 1 1 2 0 0 0.70 63 L - 3.2 7 6 6 1 3 1 1.91 65
3/9 3/15	UTSA (W, 8-3) #21 TENNESSEE (W, 2-0)	2.0 3 2 1 0 4 0 2.45 36 5/10 * #7 GEORGIA (L, 2-11) 2.0 0 0 0 0 4 0 2.08 26 5/17 *at #20 LSU (L, 1-5)	L - 7.0 8 4 4 1 6 0 2.37 97
3/17	#21 TENNESSEE (W, 5-3)	2.2 3 1 1 2 0 1 2.30 37 5/23 *vs. #17 LSU (L, 3-4)	5.2 5 1 1 1 5 0 2.29 102
	at #4 Mississippi State (W, 6-5)	2.0 1 0 0 0 2 0 2.04 23 5/31 *vs. Coastal Carolina (W, 16-7)	
	at #4 Mississippi State (L, 15-20) at South Carolina (W, 4-2)	2.1 7 5 5 0 2 0 4.05 42 6/8 *at #14 North Carolina (W, 11-; 1.0 0 0 0 0 1 0 3.86 20 6/16 *vs. #6 Mississippi State (L, 4	·
3/29 3/31	at South Carolina (W, 4-2) at South Carolina (W, 7-5)	1.0 0 0 0 0 1 0 3.86 20 6/16 "VS. #6 MISSISSIPPI STATE (L, 4"	-, -, -, -, -, -, -, -, -, -, -, -, -, -
4/5	#9 ARKANSAS (W, 6-3)	1.0 0 0 0 0 2 0 3.47 14 2020 - JUNIOR YEAR	
4/5	#9 ARKANSAS (L, 6-9)	3.0 3 0 0 2 4 0 3.08 54 <u>Date Opp (Res.)</u>	DEC QS IP H R ER BBSO HR ERA NP W - 5.0 3 1 1 3 8 1 1.80 71
	at #12 Texas A&M (W, 7-0)	2.1 0 0 0 1 2 0 2.03 31	W - 5.0 5 1 1 5 6 1 1.80 /1
	#17 OLE MISS (W, 7-4) #17 OLE MISS (W, 6-5)	2.0 0 0 0 0 3 0 2.64 31 V - 3.0 3 2 2 0 0 1 2.94 25 JACKSON REYN	NOLDS' CAREER APPEARANCES
	at #4 Vanderbilt (L, 5-9)	12 5 3 3 0 2 0 357 32 <u>2020 - SOPHOMORE YEAR</u>	DEC 05 ID II D ED DD 60 IID EDA IID
5/3	ALABAMA (W, 5-1)	- 1.0 0 0 0 0 2 0 3.47 13 <u>Date Opp (Res.)</u> - 2/15 ILLINOIS-CHICAGO (W, 18-1)	DEC QS IP H R ER BB SO HR ERA NP 1.0 1 0 0 2 0 0 0.00 25
5/4	ALABAMA (L, 6-7)	L - 1.U 3 2 U 1 U U 3.38 18 · · · · ·	1.0 1 0 0 2 0 0 0.00 23
5/11 5/18	#7 GEORGIA (W, 4-3) at #20 LSU (W, 5-4)	51 6 3 7 3 1 0 309 90 CARSON SKIP	PER'S CAREER APPEARANCES
	vs. #21 Tennessee (W,5-3)	0.2 0 0 0 0 1 0 3.00 16 *-Starter 2019 - FRESHMAN YEAR	
	vs. #17 LSU (L, 3-4)	L - 2.2 3 3 2 1 1 0 3.24 42 Tate Onn (Res.)	DEC QS IP H R ER BB SO HR ERA NP
6/2	at #3 Georgia Tech (W, 4-1)	3.0 1 1 1 0 4 1 3.23 39 2/15 GEORGIA SOUTHERN (W, 11-2	
6/8 6/10	at #14 North Carolina (W, 11-7) at #14 North Carolina (W, 14-7)	2/19 "ALABAMA A&M (W, IU-I)	W - 4.0 2 1 0 0 8 0 0.00 67
	vs. #6 Mississippi State (L, 4-5)	1.2 3 1 1 1 0 0 3.45 45 2/24 at UCF (W, 13-9) 0.2 1 0 0 1 1 0 3.45 17 3/2 *CINCINNATI (W, 9-5)	W - 2.0 3 3 3 3 1 1 3.00 58 3.0 5 4 3 0 4 1 4.50 59
		3/6 UT MARTIN (W, 2-0)	2.1 0 0 0 0 5 0 3.77 31
	- JUNIOR YEAR	3/9 *UTSA (W, 8-3)	W - 4.2 5 0 0 0 5 0 2.84 70
<u>Date</u>	Opp (Res.) [ILLINOIS-CHICAGO (W, 5-3)	<u> </u>	3.0 3 2 1 1 1 0 2.86 46
2/14	ILLINOIS-CITICAGO (VV, 3-3)	4.0 0 0 1 6 0 0.00 60 3/23 *at #4 Mississippi State (L, 2- 3/24 at #4 Mississippi State (L, 15-	
	BAILEY HORN'S	AREER APPEARANCES 3/30 *at South Carolina (W, 7-5)	1.0 4 3 3 2 1 0 6.38 43
	- REDSHIRT SOPHOMORE YEAR	4/5 #9 ARKANSAS (W, 6-3)	0.2 1 0 0 0 1 0 6.20 8
<u>Date</u> 2/17	Opp (Res.) GEORGIA SOUTHERN (W, 4-3)	C QS IP H R ER BB SO HR ERA NP 4/5 #9 ARKANSAS (L, 6-9) - 3.0 2 0 0 1 0 0 0.00 52 4/9 IACKSONVILLE STATE (L 6-11	L - 3.0 3 5 5 3 3 2 7.16 78
2/24	*at UCF (W, 13-9)	- 3.0 2 0 0 1 0 0 0.00 52 4/9 JACKSONVILLE STATE (L, 6-11	
3/5	*UT MARTIN (W, 15-9)	- 0.1 3 3 3 1 1 0 14.54 18 4/23 at Jacksonville State (W, 14-2)	
3/19	at UAB (W, 13-5)	- 3.0 0 0 0 1 2 0 8.59 34 4/25 at #4 Vanderbilt (L, 6-12)	1.1 3 2 2 3 1 0 6.89 43
3/24 3/31	at #4 Mississippi State (L, 15-20)	- 1.2 4 4 3 2 1 0 10.00 35 5/7 *UAB (L, 4-6) - 1.2 2 2 2 0 1 2 10.12 26	L - 2.1 5 4 4 0 3 0 7.46 48
4/2	at South Carolina (W, 7-50 GEORGIA TECH (L, 3-9)	- 0.2 0 0 0 0 1 0 9.53 16 2020 - SOPHOMORE YEAR	
4/6	#9 ARKANSAS (L, 0-8)	- 0.0 0 0 0 1 0 0 9.53 5 <u>Date Opp (Res.)</u>	DEC QS IP H R ER BBSO HR ERA NP
4/16	at #16 Georgia Tech (L, 6-11)	- 1.1 2 2 2 1 2 0 9.95 35 2/15 ILLINOIS-CHICAGO (W, 7-3)	1.0 0 0 0 0 2 0 0.00 16
4/23	at Jacksonville State (W, 14-2)	- 1.0 1 0 0 0 3 0 9.22 23 2/19 OAKLAND (W, 17-1) - 0.1 0 0 0 0 0 9.00 2	2.0 2 0 0 0 2 0 0.00 28
5/4 5/5	ALABAMA (L, 6-7) ALABAMA (W, 17-7)		AS' CAREER APPEARANCES
5/17	at #20 LSU (L, 1-7)	- 3.2 2 2 2 0 2 2 8.57 53 <u>2020 - FRESHMAN YEAR</u>	
		- 4.0 1 1 1 1 6 1 6.83 56 <u>Date Opp (Res.)</u>	DEC QS IP H R ER BB SO HR ERA NP
6/2	*at #3 Georgia Tech (W, 4-1)	X 6.0 2 0 0 1 4 0 6.10 88 2/15 ILLINOIS-CHICAGO (W, 18-1) - 3.1 3 2 2 6 3 0 6.03 74 2/19 OAKLAND (W, 17-1)	1.0 0 0 0 1 1 0 0.00 14 1.0 0 0 0 0 0 0 0.00 6
6/9 6/19	*at #14 North Carolina (L, 0-2) *vs. #7 Louisville (L, 3-5)	- 3.1 3 2 2 6 3 0 6.03 74 2/19 OAKLAND(W, 17-1) - 3.1 3 4 2 3 3 1 5.97 65	1.0 0 0 0 0 0 0 0.00 0
0, .5	13:/ 200.31 (2, 3-3,	GARRETT WA	ADEIC CADEED ADDEADANCEC
	- REDSHIRT JUNIOR YEAR	2019 - FRESHMAN YEAR	ADE'S CAREER APPEARANCES
	Opp (Res.)	Date Opp (Dec.)	
2/16		OS IP H RER BBSO HR ERA NP Date Opp (Res.) 2/16 GEORGIA SOUTHERN (L. 5-7)	DEC QS IP H R ER BB SO HR ERA NP
	*ILLINOIS-CHICAGO (W, 14-0)	COS IP H R ER BB SO HR ERA NP Date Opp (Res.) 2/16 GEORGIA SOUTHERN (L, 5-7) 2/20 ALABAMA A& M (W, 10-2)	
	*ILLINOIS-CHICAGO (W, 14-0)	2/16 GEORGIA SOUTHERN (L, 5-7) 2/20 ALABAMA A&M (W, 10-2) 2/36 *UT MARTIN (W, 2-0)	DEC QS IP H R ER BB SO HR ERA NP 0.0 0 0 0 0 1 0 0.00 4 W - 4.0 3 0 0 1 4 0 0.00 61 W - 5.0 1 0 0 2 8 0 0.00 72
	*ILLINOIS-CHICAGO (W, 14-0) HAYDEN MULLIN - FRESHMAN YEAR	2/16 GEORGIA SOUTHERN (L, 5-7) 2/20 ALABAMA A&M (W, 10-2) 3/6 *UT MARTIN (W, 2-0) 3/12 *at South Alabama (W, 6-3)	DEC QS IP H R ER BB SO HR ERA NP - - 0.0 0 0 1 0 0.00 4 W - 4.0 3 0 1 4 0 0.00 61 W - 5.0 1 0 0 2 8 0 0.00 72 W - 5.0 2 1 1 4 8 1 0.95 91
Date	*ILLINOIS-CHICAGO (W, 14-0) HAYDEN MULLIN - FRESHMAN YEAR Opp (Res.)	2/16 GEORGIA SOUTHERN (L, 5-7) 2/20 ALABAMA A&M (W, 10-2) 3/6 *UT MARTIN (W, 2-0) 3/12 *at South Alabama (W, 6-3) 3/19 *at UAB (W, 13-5)	DEC QS IP H R ER BB SO HR ERA NP - - 0.0 0 0 0 1 0 0.00 4 W - 4.0 3 0 0 1 4 0 0.00 61 W - 5.0 1 0 0 2 8 0 0.00 72 W - 5.0 2 1 1 4 8 1 0.95 91 - 1.2 3 4 3 4 2 0 2.30 40
	*ILLINOIS-CHICAGO (W, 14-0) HAYDEN MULLIN - FRESHMAN YEAR Opp (Res.)	2/16 GEORGIA SOUTHERN (L, 5-7) 2/20 ALABAMA A&M (W, 10-2) 3/6 *UT MARTIN (W, 2-0) 3/12 *at South Alabama (W, 6-3) 3/19 *at UAB (W, 13-5) 3/24 at #4 Mississippi State (L, 15-3) 3/26 *vs. Alabama (L, 3-6)	DEC QS IP H R ER BB SO HR ERA NP - 0.00 0 0 0 0 1 0 0.00 4 W - 4.0 3 0 0 1 4 0 0.00 61 W - 5.0 1 0 0 2 8 0 0.00 72 W - 5.0 2 1 1 4 8 1 0.95 91 - 1.2 3 4 3 4 2 0 2.30 40 20) - 0.01 1 2 2 1 0 0 3.45 8 - 3.2 4 3 2 5 4 0 3.72 69
Date	*ILLINOIS-CHICAGO (W, 14-0) HAYDEN MULLIN - FRESHMAN YEAR Opp (Res.) ILLINOIS-CHICAGO (W, 14-0)	2/16 GEORGIA SOUTHERN (L, 5-7) 2/20 ALABAMA A&M (W, 10-2) 3/6 *UT MARTIN (W, 2-0) 3/12 *at South Alabama (W, 6-3) 3/19 *at UAB (W, 13-5) 3/19 *at UAB (W, 13-5) 3/24 at #4 Mississippi State (L, 15-3) 3/26 *vs. Alabama (L, 3-6) 4/2 *GEORGIA TECH (L, 3-9)	DEC QS IP H R ER BB SO HR ERA NP 0.0 0 0 0 0 1 4 0 0.00 61 W - 4.0 3 0 0 1 4 0 0.00 72 W - 5.0 1 0 0 2 8 0 0.00 72 W - 5.0 2 1 1 4 8 1 0.95 91 1.2 3 4 3 4 2 0 2.30 40 20) 0.0 1 2 2 1 0 0 3.45 8 3.2 4 3 2 5 4 0 3.72 69 3.0 5 3 3 3 3 0 4.43 60
<u>Date</u> 2/16 *-Sta	*ILLINOIS-CHICAGO (W, 14-0) HAYDEN MULLIN - FRESHMAN YEAR Opp (Res.) ILLINOIS-CHICAGO (W, 14-0) JACK OWEN'S rter	2/16 GEORGIA SOUTHERN (L, 5-7) 2/20 ALABAMA A&M (W, 10-2) 3/6 *UT MARTIN (W, 2-0) 3/12 *at South Alabama (W, 6-3) 3/19 *at UAB (W, 13-5) 3/24 at #44 Mississippi State (L, 15-3) 3/26 *vs. Alabama (L, 3-6) 4/2 *GEORGIA TECH (L, 3-9) 4/5 #9 ARKANSAS (L, 6-9)	DEC QS IP H R ER BB SO HR ERA NP 0.0 0 0 0 0 1 0 0.00 4 W - 4.0 3 0 0 1 4 0 0.00 61 W - 5.0 1 0 0 2 8 0 0.00 72 W - 5.0 2 1 1 4 8 1 0.95 91 - 1.2 3 4 3 4 2 0 2.30 40 20) 0.0 1 2 2 1 0 0 3.45 8 - 3.2 4 3 2 5 4 0 3.72 69 3.0 5 3 3 3 3 0 4.43 60 1.0 1 0 0 1 2 0 0 4.24 17
<u>Date</u> 2/16 *-Sta	*ILLINOIS-CHICAGO (W, 14-0) HAYDEN MULLIN - FRESHMAN YEAR Opp (Res.) ILLINOIS-CHICAGO (W, 14-0) JACK OWEN'S rter - FRESHMAN YEAR	2/16 GEORGIA SOUTHERN (L, 5-7) 2/20 ALABAMA A&M (W, 10-2) 3/6 *UT MARTIN (W, 2-0) 3/12 *at SUAH Alabama (W, 6-3) 3/19 *at UAB (W, 13-5) 3/24 at #4 Mississippi State (L, 15-3/26 *vs. Alabama (L, 3-6) 4/2 *GEORGIA TECH (L, 3-9) 4/3 *BEER APPEARANCES 4/2 *GEORGIA TECH (L, 3-9) 4/3 *BEER APPEARANCES 4/4 *SECONDIAL TECH (L, 6-1) 4/5 *BARKANSAS (L, 6-9) 4/9 *BARKANSAS (L, 6-9) 4/9 *BARKANSAS (L, 6-9) 4/9 *BARKANSAS (L, 6-9)	DEC QS IP H R ER BB SO HR ERA NP 0.0 0 0 0 0 1 4 0 0.00 61 W - 4.0 3 0 0 1 4 0 0.00 72 W - 5.0 1 0 0 2 8 0 0.00 72 W - 5.0 2 1 1 4 8 1 0.95 91 1.2 3 4 3 4 2 0 2.30 40 20) 0.0 1 2 2 1 0 0 3.45 8 3.2 4 3 2 5 4 0 3.72 69 3.0 5 3 3 3 3 0 4.43 60
<u>Date</u> 2/16 *-Sta 2018 <u>Date</u>	*ILLINOIS-CHICAGO (W, 14-0) HAYDEN MULLIN - FRESHMAN YEAR Opp (Res.) ILLINOIS-CHICAGO (W, 14-0) JACK OWEN'S rter - FRESHMAN YEAR	2/16 GEORGIA SOUTHERN (L, 5-7)	DEC QS IP H R ER BB SO HR ERA NP 0.0 0 0 0 0 1 0 0.00 4 W - 4.0 3 0 0 1 4 0 0.00 72 W - 5.0 1 0 0 2 8 0 0 0.00 72 W - 5.0 2 1 1 4 8 1 0.95 91 1.2 3 4 3 4 2 0 2.30 40 - 0.0 1 2 2 1 0 0 3.45 8 - 0.3 2 4 3 2 5 4 0 3.72 69 - 1 10 1 0 0 1 2 0 4.24 17 11
*-Sta 2018 Date 2/17 3/3	*ILLINOIS-CHICAGO (W, 14-0) HAYDEN MULLIN - FRESHMAN YEAR Opp (Res.) ILLINOIS-CHICAGO (W, 14-0) JACK OWEN'S rter - FRESHMAN YEAR Opp (Res.) LONGWOOD (W, 25-1) BYU (W, 21-4)	2/16 GEORGIA SOUTHERN (L, 5-7)	DEC QS IP H R ER BB SO HR ERA NP 0.0 0 0 0 0 1 0 0.00 4 W - 4.0 3 0 0 1 4 0 0.00 61 W - 5.0 1 0 0 2 8 0 0.00 72 W - 5.0 2 1 1 4 8 1 0.95 91 1.2 3 4 3 4 2 0 2.30 40 20) 0.0 1 2 2 1 0 0 3.45 8 3.2 4 3 2 5 4 0 3.72 69 3.2 4 3 2 5 4 0 3.72 69 3.0 5 3 3 3 3 0 4.43 60 1.0 1 0 0 1 2 0 4.24 17 11) 3.0 6 5 5 3 2 0 5.47 66 2.2 5 4 1 1 2 0 5.28 63 0.1 0 0 0 0 0 0 0 5.22 1 - 0 1.1 0 0 0 0 0 0 0 5.22 1
*-Sta 2018 Date 2/17 3/3 3/13	*ILLINOIS-CHICAGO (W, 14-0) HAYDEN MULLIN - FRESHMAN YEAR Opp (Res.) ILLINOIS-CHICAGO (W, 14-0) JACK OWEN'S rter - FRESHMAN YEAR Opp (Res.) LONGWOOD (W, 25-1) BYU (W, 21-4) GEORGIA TECH (W, 12-7)	2/16 GEORGIA SOUTHERN (L, 5-7)	DEC QS IP H R ER BB SO HR ERA NP 0.00 0 0 0 0 1 0 0.00 4 W - 4.0 3 0 0 1 4 0 0.00 61 W - 5.0 1 0 0 2 8 0 0.00 72 W - 5.0 2 1 1 4 8 1 0.95 91 - 1.2 3 4 3 4 2 0 2.30 40 20) 0.0 1 2 2 1 0 0 3.45 8 - 0 3.2 4 3 2 5 4 0 3.72 69 - 3.2 4 3 2 5 4 0 3.72 69 3.0 5 3 3 3 3 0 4.43 60 - 1.0 10 10 0 1 2 0 4.24 17 11) 3.0 6 5 5 3 2 0 5.47 66 2.2 5 4 1 1 2 0 5.28 63 - 0 1.1 2 1 1 0 0 0 5.28 63 - 0 1.1 2 1 1 0 0 0 5.28 19 1.2 0 0 0 0 2 3 0 5.01 31
*-Sta 2018 Date 2/17 3/3 3/13 3/20	*ILLINOIS-CHICAGO (W, 14-0) HAYDEN MULLIN - FRESHMAN YEAR Opp (Res.) ILLINOIS-CHICAGO (W, 14-0) JACK OWEN'S rter - FRESHMAN YEAR Opp (Res.) LONGWOOD (W, 25-1) BYU (W, 21-4) GEORGIA TECH (W, 12-7) *at Georgia Tech (L, 6-4)	2	DEC QS IP H R ER BB SO HR ERA NP 0.0 0 0 0 0 1 0 0.00 61 W - 4.0 3 0 0 1 4 0 0.00 61 W - 5.0 1 0 0 2 8 0 0.00 72 W - 5.0 2 1 1 4 8 1 0.95 91 - 1 1.2 3 4 3 4 2 0 2.30 40 20) - 0 1.2 3 4 3 4 2 0 2.30 40 20) - 1 0 1 2 2 1 0 0 3.45 8 - 1 3.2 4 3 2 5 4 0 3.72 69 - 3.2 4 3 2 5 4 0 3.72 69 - 1 3.0 5 3 3 3 3 0 4.43 60 - 1 1.0 1 0 0 1 2 0 4.24 17 11) - 2 3.0 6 5 5 3 2 0 5.47 66 - 1 2.2 5 4 1 1 2 0 5.28 63 - 1 1.1 2 1 1 0 1 0 5.28 19 - 1 1.1 2 1 1 0 0 5.28 19 - 1 1.2 0 0 0 0 2 3 0 5.01 31
*-Sta 2018 Date 2/17 3/3 3/13	*ILLINOIS-CHICAGO (W, 14-0) HAYDEN MULLIN - FRESHMAN YEAR Opp (Res.) ILLINOIS-CHICAGO (W, 14-0) JACK OWEN'S rter - FRESHMAN YEAR Opp (Res.) LONGWOOD (W, 25-1) BYU (W, 21-4) GEORGIA TECH (W, 12-7)	2	DEC QS IP H R ER BB SO HR ERA NP 0.0 0 0 0 0 1 0 0.00 4 W - 4.0 3 0 0 1 4 0 0.00 61 W - 5.0 1 0 0 2 8 0 0.00 72 W - 5.0 2 1 1 4 8 1 0.95 91 1.2 3 4 3 4 2 0 2.30 40 20) - 0.0 1 2 2 1 0 0 3.45 8 3.2 4 3 2 5 4 0 3.72 69 1.0 1 0 0 1 2 0 4.24 17 11) 3.0 6 5 5 3 3 0 4.43 60 1.0 1 0 0 1 2 0 4.24 17 11) 3.0 6 5 5 3 2 0 5.47 66 2.2 5 4 1 1 2 0 5.28 63 0.1 0 0 0 0 0 0 5.22 1 1.1 2 1 1 0 1 0 5.28 19 1.2 0 0 0 2 3 0 5.01 31 1.2 0 0 0 0 0 1 0 4.86 15
*-Sta 2018 - 2/17 3/3 3/13 3/20 3/27 4/1 4/3	*ILLINOIS-CHICAGO (W, 14-0) HAYDEN MULLIN - FRESHMAN YEAR Opp (Res.) ILLINOIS-CHICAGO (W, 14-0) JACK OWEN'S rter - FRESHMAN YEAR Opp (Res.) LONGWOOD (W, 25-1) BYU (W, 21-4) GEORGIA TECH (W, 12-7) *at Georgia Tech (L, 6-4) *vs. Alabama (W, 5-2) #24 MISSOURI (L, 5-0) ALABAMA A&M (W, 19-5)	2	DEC QS IP H R ER BB SO HR ERA NP 0.0 0 0 0 0 1 0 0.00 4 W - 4.0 3 0 0 1 4 0 0.00 61 W - 5.0 1 0 0 2 8 0 0.00 72 W - 5.0 2 1 1 4 8 1 0.95 91 1.2 3 4 3 4 2 0 2.30 40 20) 0.0 1 2 2 1 0 0 3.45 8 3.2 4 3 2 5 4 0 3.72 69 3.0 5 3 3 3 3 0 4.43 60 1.0 1 0 0 1 2 0 4.24 17 11) 3.0 6 5 5 3 2 0 5.47 66 2.2 5 4 1 1 2 0 5.28 63 0.1 0 0 0 0 0 0 5.22 1 1.1 2 1 1 0 1 0 5.28 19 1.2 0 0 0 0 2 3 0 5.01 31 1.0 0 0 0 0 0 1 0 4.86 15
*-Sta 2018 · Date 2/17 3/3 3/13 3/20 3/27 4/1 4/3 4/7	*ILLINOIS-CHICAGO (W, 14-0) HAYDEN MULLIN - FRESHMAN YEAR Opp (Res.) ILLINOIS-CHICAGO (W, 14-0) JACK OWEN'S rter - FRESHMAN YEAR Opp (Res.) LONGWOOD (W, 25-1) BYU (W, 21-4) GEORGIA TECH (W, 12-7) *at Georgia Tech (L, 6-4) *vs. Alabama (W, 5-2) #24 MISSOURI (L, 5-0) ALABAMA A&M (W, 19-5) at #5 Arkansas (L, 13-2)	2	DEC QS IP H R ER BB SO HR ERA NP 0.0 0 0 0 0 1 0 0.00 4 W - 4.0 3 0 0 1 4 0 0.00 61 W - 5.0 1 0 0 2 8 0 0.00 72 W - 5.0 2 1 1 4 8 1 0.95 91 1.2 3 4 3 4 2 0 2.30 40 20) - 0.0 1 2 2 1 0 0 3.45 8 3.2 4 3 2 5 4 0 3.72 69 1.0 1 0 0 1 2 0 4.24 17 11) 3.0 6 5 5 3 3 0 4.43 60 1.0 1 0 0 1 2 0 4.24 17 11) 3.0 6 5 5 3 2 0 5.47 66 2.2 5 4 1 1 2 0 5.28 63 0.1 0 0 0 0 0 0 5.22 1 1.1 2 1 1 0 1 0 5.28 19 1.2 0 0 0 2 3 0 5.01 31 1.2 0 0 0 0 0 1 0 4.86 15
*-Sta 2018 : Date 2/17 3/3 3/13 3/20 3/27 4/1 4/3 4/7 4/10	*ILLINOIS-CHICAGO (W, 14-0) HAYDEN MULLIN - FRESHMAN YEAR Opp (Res.) ILLINOIS-CHICAGO (W, 14-0) JACK OWEN'S rter - FRESHMAN YEAR Opp (Res.) LONGWOOD (W, 25-1) BYU (W, 21-4) GEORGIA TECH (W, 12-7) *at Georgia Tech (L, 6-4) *vs. Alabama (W, 5-2) #24 MISSOURI (L, 5-0) ALABAMA A&M (W, 19-5)	C OS	DEC QS IP H R ER BB SO HR ERA NP 0.0 0 0 0 0 1 0 0.00 4 W - 4.0 3 0 0 1 4 0 0.00 61 W - 5.0 1 0 0 2 8 0 0.00 72 W - 5.0 2 1 1 4 8 1 0.95 91 1.2 3 4 3 4 2 0 2.30 40 20) 0.0 1 2 2 1 0 0 3.45 8 3.2 4 3 2 5 4 0 3.72 69 3.0 5 3 3 3 3 0 4.43 60 1.0 1 0 0 1 2 0 4.24 17 11) 3.0 6 5 5 3 2 0 5.47 66 2.2 5 4 1 1 2 0 5.28 63 0.1 0 0 0 0 0 0 5.22 1 1.1 2 1 1 0 1 0 5.28 19 1.2 0 0 0 0 2 3 0 5.01 31 1.0 0 0 0 0 0 1 0 4.86 15
*-Sta 2018 : Date 2/17 3/3 3/13 3/20 3/27 4/1 4/3 4/7 4/10	*ILLINOIS-CHICAGO (W, 14-0) HAYDEN MULLIN - FRESHMAN YEAR Opp (Res.) ILLINOIS-CHICAGO (W, 14-0) JACK OWEN'S rter - FRESHMAN YEAR Opp (Res.) LONGWOOD (W, 25-1) BYU (W, 21-4) GEORGIA TECH (W, 12-7) *at Georgia Tech (L, 6-4) *vs. Alabama (W, 5-2) #24 MISSOURI (L, 5-0) ALABAMA A&M (W, 19-5) at #5 Arkansas (L, 13-2) *at Samford (L 12-3)	C OS IP H R ER BB SO HR ERA NP	DEC QS IP H R ER BB SO HR ERA NP 0.00 0 0 0 0 1 0 0.00 4 W - 4.0 3 0 0 1 4 0 0.00 61 W - 5.0 1 0 0 2 8 0 0.00 72 W - 5.0 2 1 1 4 8 1 0.95 91 - 1 1.2 3 4 3 4 2 0 2.30 40 20) 0.0 1 2 2 1 0 0 3.45 8 - 3.2 4 3 2 5 4 0 3.72 69 - 3.0 5 3 3 3 3 0 4.43 60 1.0 1 0 0 1 2 0 4.24 17 11) 3.0 6 5 5 3 2 0 5.47 66 2.2 5 4 1 1 2 0 5.28 63 - 0 1.1 2 1 1 0 0 0 5.28 63 - 0 1.1 2 1 1 0 5.28 19 1.1 2 1 1 0 1 5.28 19 1.2 0 0 0 2 3 0 5.01 31 1.0 0 0 0 0 0 1 0 4.86 15
*-Sta 2018 : Date 2/17 3/3 3/13 3/20 3/27 4/1 4/3 4/7 4/10 4/24 5/8 5/11	*ILLINOIS-CHICAGO (W, 14-0) HAYDEN MULLIN - FRESHMAN YEAR Opp (Res.) ILLINOIS-CHICAGO (W, 14-0) ACK OWEN'S Tter - FRESHMAN YEAR Opp (Res.) LONGWOOD (W, 25-1) BYU (W, 21-4) GEORGIA TECH (W, 12-7) *at Georgia Tech (L, 6-4) *vs. Alabama (W, 5-2) #24 MISSOURI (L, 5-0) ALABAMA A&M (W, 19-5) at #5 Arkansas (L, 13-2) *at Samford (L 12-3) *SAMFORD (W, 7-2) *SOUTH ALABAMA (W, 10-4) at #5 Ole Miss (L, 8-3)	C OS IP H R ER BB SO HR ERA NP	DEC QS IP H R ER BB SO HR ERA NP 0.0 0 0 0 0 1 0 0.00 4 W - 4.0 3 0 0 1 4 0 0.00 61 W - 5.0 1 0 0 2 8 0 0.00 72 W - 5.0 2 1 1 4 8 1 0.95 91 1.2 3 4 3 4 2 0 2.30 40 20) 0.0 1 2 2 1 0 0 3.45 8 3.2 4 3 2 5 4 0 3.72 69 3.0 5 3 3 3 3 0 4.43 60 1.0 1 0 0 1 2 0 4.24 17 11) 3.0 6 5 5 3 2 0 5.47 66 2.2 5 4 1 1 2 0 5.28 63 0.1 0 0 0 0 0 5.22 1 1.1 2 1 1 0 1 0 5.28 19 1.2 0 0 0 0 2 3 0 5.01 31 1.0 0 0 0 0 0 4.86 15
*-Sta 2018 : Date 2/17 3/3 3/13 3/27 4/1 4/3 4/7 4/104 5/8 5/11 5/15	*ILLINOIS-CHICAGO (W, 14-0) HAYDEN MULLIN - FRESHMAN YEAR Opp (Res.) ILLINOIS-CHICAGO (W, 14-0) JACK OWEN'S rter - FRESHMAN YEAR Opp (Res.) LONGWOOD (W, 25-1) BYU (W, 21-4) GEORGIA TECH (W, 12-7) *at Georgia Tech (L, 6-4) *vs. Alabama (W, 5-2) #24 MISSOURI (L, 5-0) ALABAMA A&M (W, 19-5) at #5 Arkansas (L, 13-2) *at Samford (L 12-3) *SAMFORD (W, 7-2) *SOUTH ALABAMA (W, 10-4) at #5 Ole Miss (L, 8-3) *at Troy (L, 9-5)	2	DEC QS P H R ER BB SO HR ERA NP 0.0 0 0 0 1 0 0.00 4 W - 4.0 3 0 0 1 4 0 0.00 61 W - 5.0 1 0 0 2 8 0 0.00 72 W - 5.0 2 1 1 4 8 1 0.95 91 - - 1.2 3 4 3 4 2 0 2.30 40 20) 0.0 1 2 2 1 0 0 3.45 8 - - 3.2 4 3 2 5 4 0 3.72 69 - - 3.0 5 3 3 3 3 0 4.43 60 - - 1.0 1 0 0 1 2 0 4.24 17 11) - 3.0 6 5 5 3 2 0 5.47 66 - - 2.2 5 4 1 1 2 0 5.28 63 - - 0.1 0 0 0 0 0 0 5.22 1 - - 1.1 2 1 1 0 1 0 5.28 19 - - 1.2 0 0 0 0 0 0 0 0 10 DEC QS IP H R ER BB SO HR ERA NP ON'S CAREER APPEARANCES
*-Sta 2018 : Date 2/17 3/3 3/13 3/20 3/27 4/1 4/3 4/7 4/10 4/24 5/8 5/11	*ILLINOIS-CHICAGO (W, 14-0) HAYDEN MULLIN - FRESHMAN YEAR Opp (Res.) ILLINOIS-CHICAGO (W, 14-0) ACK OWEN'S Tter - FRESHMAN YEAR Opp (Res.) LONGWOOD (W, 25-1) BYU (W, 21-4) GEORGIA TECH (W, 12-7) *at Georgia Tech (L, 6-4) *vs. Alabama (W, 5-2) #24 MISSOURI (L, 5-0) ALABAMA A&M (W, 19-5) at #5 Arkansas (L, 13-2) *at Samford (L 12-3) *SAMFORD (W, 7-2) *SOUTH ALABAMA (W, 10-4) at #5 Ole Miss (L, 8-3)	C OS IP H R ER BB SO HR ERA NP	DEC QS P H R ER BB SO HR ERA NP -
*-Sta 2018 : Date 2/17 3/3 3/13 3/20 3/27 4/10 4/24 5/8 5/11 5/15 5/22 2019 :	*ILLINOIS-CHICAGO (W, 14-0) HAYDEN MULLIN - FRESHMAN YEAR Opp (Res.) ILLINOIS-CHICAGO (W, 14-0) JACK OWEN'S rter - FRESHMAN YEAR Opp (Res.) LONGWOOD (W, 25-1) BYU (W, 21-4) GEORGIA TECH (W, 12-7) *at Georgia Tech (L, 6-4) *vs. Alabama (W, 5-2) #24 MISSOURI (L, 5-0) ALABAMA A&M (W, 19-5) at #5 Arkansas (L, 13-2) *at Samford (L 12-3) *SAMFORD (W, 7-2) *SOUTH ALABAMA (W, 10-4) at #5 Ole Miss (L, 8-3) *at Troy (L, 9-5) *vs. Kentucky (W, 4-3 [11]) - SOPHOMORE YEAR	C OS IP H R ER BB SO HR ERA NP	DEC QS P H R ER BB SO HR ERA NP -
*-Sta 2018 : Date 2/17 3/3 3/13 3/20 3/27 4/10 4/24 5/8 5/11 5/15 5/22 2019 :	*ILLINOIS-CHICAGO (W, 14-0) HAYDEN MULLIN - FRESHMAN YEAR Opp (Res.) ILLINOIS-CHICAGO (W, 14-0) JACK OWEN'S rter - FRESHMAN YEAR Opp (Res.) LONGWOOD (W, 25-1) BYU (W, 21-4) GEORGIA TECH (W, 12-7) *at Georgia Tech (L, 6-4) *vs. Alabama (W, 5-2) #24 MISSOURI (L, 5-0) ALABAMA A&M (W, 19-5) at #5 Arkansas (L, 13-2) *at Samford (L 12-3) *SAMFORD (W, 7-2) *SOUTH ALABAMA (W, 10-4) at #5 Ole Miss (L, 8-3) *at Troy (L, 9-5) *vs. Kentucky (W, 4-3 [11]) - SOPHOMORE YEAR	C OS IP H R ER BB SO HR ERA NP	DEC QS P H R ER BB SO HR ERA NP -





7	Δ_{T}
4	-7

DEC OS IP H R ER BB SO HR ERA NP	3/11 3/14 3/17 3/21 3/24 3/28 4/2 4/8 4/11 4/15 4/18 4/23 5/7 5/9 5/20 5/25	PRESBYTERIAN (W, 7-5) UAB (W, 4-0) #5 FLORIDA (W, 14-3) at Georgia Tech (W, 7-4) at Georgia (W, 2-1) vs. Alabama (W, 4-3) *#6 SOUTH CAROLINA (W, 6-5) at Texas A6M (L, 3-6) at Samford (W, 16-15) at Tennessee (W, 8-1) at Kennesaw State (W, 15-7) *#16 ARKANSAS (W, 11-6) ALABAMA (L, 9-11) at UAB (L, 2-8) OLE MISS (L, 4-8) vs. #13 Arkansas (L, 0-12)	W L	- 1 2.1 - 1 1 2 1 1 1 1 1 1 1 1	0 0 2 2 2 0 0 2 2 1 0 4 0 3 0 1 0 2 0 2 0 5 1 2 4 0 0	0 (1 1 0 (1 1 1 0 (1 1 1 1 0 (1 1 1 2 1 1 2 2 2 3 1 1 0 (1	0 2 0 0 1 0 0 1 1 0 0 2 1 0 1 1 0 1 1 0 2 1 2 0 1 0 3 0 0 0 1 2	1 2 2 0 0 3 1 0 1 1 1 0 2 0 0		3.38 2.45 2.70 2.31 2.84 2.35 2.60 2.95 3.10 3.80 4.07 4.21 5.13 4.94 4.80	37 23 28 17 - 43 33 23 21 16 20 43 27 16 15 50
Date Opp (Res.) DEC QS IP H R ER BB SO HR ERA NP			-	- 1.	1 3	2	2 0	0	0	5.17	23
Date Opp (Res.) DEC QS IP H R ER BBSO HR ERA NP	Date 2/17 2/20 3/6 3/14 3/20 3/25	Opp (Res.) LONGWOOD (W, 25-1) *GEORGIA STATE (W, 3-2) at UAB (W, 11-8) *MEMPHIS (W, 5-4) at Georgia Tech (L, 6-4) at #8 Kentucky (L, 13-3)	- - - -	- 1.0 - 3.1 - 0.0 - 3.1 - 1.2 - 1.0	0 5 1 4 0 2	0 0 2 2 0 0 3 3 0 0 1 1	0 0 1 3 1	1 2 0 2 3 1	0 0 0 0 0	0.00 4.70 4.15 5.87 4.82 5.23	13 47 5 60 25 24
2/16 GEORGIA SOUTHERN (L, 5-7) L - 3.1 2 2 2 0 2 1 5.40 44											
Date Opp (Res.) DEC QS IP H R ER BBSO HR ERA NP	2/16										
	2/20 2/23 3/5 3/17 3/23 3/26 3/30 4/5 4/9 4/13 4/14 4/16 4/23 4/27 5/4 5/5 5/7 5/11 5/18 5/25 5/31 6/9	ALABAMA A&M (W, 10-20 at UCF (L, 1-6) UT MARTIN (W, 15-9) #21 TENNESSEE (W, 5-3) at #4 Mississippi State (L, 2-15) vs. Alabama (L, 3-6) at South Carolina (L, 0-4) #9 ARKANSAS (L, 6-9) JACKSONVILLE STATE (L, 6-11) at #12 Texas A&M (W, 7-0) at #12 Texas A&M (L, 1-4) at #16 Georgia Tech (L, 6-11) *at Jacksonville State (W, 14-2) at #4 Vanderbilt (L, 5-9) ALABAMA (L, 6-7) ALABAMA (W, 17-7) UAB (L, 4-6) #7 GEORGIA (L, 8-10) at #20 LSU (W, 5-4) vs. #2 Vanderbilt (L, 1-11) vs. Coastal Carolina (W, 16-7) at #14 North Carolina (L, 0-2)		- 1.0	2 2 4 5 2 1 C 1 C 2 1 C	0 0 1 1 1 1 1 1 1 1 1 1 1 1 1 1 1 1 1 1	0 0 1 0 2 1 0 0 0 0 1 0 3 2 1 0 0 1 0 1 0 1 0 1 0 1 1 0 0 1 1 1 0 0 1	-1		5.40 4.15 4.05 4.15 4.15 7.59 7.94 6.59 5.51 5.50 5.51 4.91 5.52 5.40 5.53 5.40 5.53 5.40 5.53 5.40 5.53 5.540 5.53 5.540 5.55 5.55 5.50	44 12 33 31 15 30 21 43 43 40 10 7 45 54 15 16 14 29 47 19 29 47





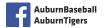


SUPERLATIVES AND MISCELLANEOUS NOTES

STARTS BY POSITION								
STARTING PITCHE	R							
Trace Bright	1	1-0						
Tanner Burns	1	1-0						
Richard Fitts	1	1-0						
Bailey Horn	1	1-0						
Jack Owen	1	1-0						
CATCHER								
Matt Scheffler	4	4-0						
Nate LaRue	1	1-0						
FIRST BASE								
Conor Davis	5	5-0						
SECOND BASE								
Garrett Farquhar	3	3-0						
Brody Moore	2	2-0						
THIRD BASE								
Rankin Woley	5	5-0						
SHORTSTOP								
Ryan Bliss	5	5-0						
LEFT FIELD								
Tyler Miller	3	3-0						
Brayton Brown	1	1-0						
Judd Ward	1	1-0						
CENTER FIELD								
Judd Ward	4	4-0						
Kason Howell	1	1-0						
RIGHT FIELD								
Steven Williams	4	4-0						
Tyler Miller	1	1-0						
DESIGNATED HITT	ER							
J.S. Shenker	3	3-0						
Johnny Ceccoli	1	1-0						
Tyler Miller	1	1-0						

2020 AUBURN & OPPONENT HIGHS										
TEAM BATTING	AUBURN	OPPONENT								
Runs in a game	18, vs. UIC (2/15 - G1)	3, two times								
Runs in an inning	11, [4th] vs. UIC (2/16)	3, [9th] UIC (2/15 - G2)								
Most Hits in a game	17, vs. UIC (2/15 - G1)	8, UIC (2/15 - G2)								
Fewest Hits in a game	9, vs. UIC (2/14)	4, two times								
Hits in an inning	7, [4th] vs. UIC (2/16)	4, [9th] UIC (2/15 - G2)								
2B in a game	5, two times	1, three times								
3B in a game	1, two times	1, UIC (2/15 - G2)								
HR in a game	1, two times	1, three times								
SB in a game	1, three times	1, UIC (2/15 - G2)								
LOB in a game	11, vs. Oakland (2/19)	10, UIC (2/15 - G1)								
K in a game	10, two times	14, UIC (2/15 - G2)								
BB in a game	9, two times	6, UIC (2/15 - G1)								
TEAM PITCHING	AUBURN	OPPONENT								
K in a game	14, vs. UIC (2/15 - G2)	10, two times								
BB in a game	6, vs. UIC (2/15 - G1)	9, two times								
Pitchers used	6, vs. Oakland (2/19)	5, vs. Oakland (2/19)								
Total Quality Starts	0	0								
TEAM FIELDING	AUBURN	OPPONENT								
Errors in a game	1, two times	4, vs. Oakland (2/19)								
DP turned in a game	2, vs. UIC (2/15 - G1)	None								
IND. BATTING	AUBURN	OPPONENT								
Hits in a game	4, three times	4, Bottcher [UIC] (2/15 - G2)								
Runs in a game	4, Ward vs. UIC (2/15 - G1)	1, eight times								
2B in a game	2, three times	1, three times								
3B in a game	1, two times	1, Bottcher [UIC] (2/15 - G2)								
HR in a game	1, two times	1, three times								
RBI in a game	4, four times	2, Figueroa [UIC] (two times)								
XBH in a game	3, Ward vs. UIC (2/15 - G1)	1, seven times								
SB in a game	1, three times	1, Bottcher [UIC] (2/15 - G2)								
BB in a game	3, two times	3, Lin-Peistrup [UIC] (2/15 - G1)								
HBP in a game	2, two times	None								
K in a game	2, eight times	3, six times								
Hitting Streak	5 g, two times	3 g, Figueroa [UIC]								
Consec. G w/HR	None	None								
IND. PITCHING	AUBURN									
K by a starter	8, Owen vs. UIC (2/15 - G1)	6, McCabe [UIC] (2/15 - G2)								
K by a reliever	6, Greenhill vs. UIC (2/14)	5, Nolin [OAK] (2/19)								
BB by a starter	3, Owen vs. UIC (2/15 - G1)	5, Nicholson [UIC] (2/16)								
BB by a reliever	2, Reynolds vs. UIC (2/15 - G1)	3, Nolin [OAK] (2/19)								
IP by a starter	5.0, three times	6.0, Key [UIC] (2/14)								
IP by a reliever	4.0, Greenhill vs. UIC (2/14)	3.0, Nolin [OAK] (2/19)								
MISCELLANEOUS	AUBURN									
Biggest comeback win	None									
Biggest blown lead loss	None									
Largest margin of victor	y 17, vs. UIC (2/15 - G1)									

STARTS B	Y ORDE	R
LEADOFF		
Judd Ward	5	5-0
2ND SPOT		
Ryan Bliss	5	5-0
3RD SPOT		
Steven Williams	4	4-0
Conor Davis	1	1-0
CLEANUP		
Conor Davis	4	4-0
Tyler Miller	1	1-0
5TH SPOT		
Tyler Miller	4	4-0
Rankin Woley	1	1-0
6TH SPOT		
Rankin Woley	4	4-0
J.S. Shenker	1	1-0
7TH SPOT		
J.S. Shenker	2	2-0
Johnny Ceccoli	1	1-0
Garrett Farquhar	1	1-0
Matt Scheffler	1	1-0
8TH SPOT		
Matt Scheffler	3	3-0
Brody Moore	1	1-0
Nate LaRue	1	1-0
9TH SPOT		
Garrett Farquhar	2	2-0
Brayton Brown	1	1-0
Kason Howell	1	1-0
Brody Moore	1	1-0





Largest martin of defeat

Longest game, Time

Longest game, Innings

Largest crowd, Home

Largest crowd, Road

Largest crowd, Neutral

None

None

None

9, four times

Longest game, Time (9 inn) 3:26, vs. Oakland (2/19) Shortest game, Time (9 inn) 2:37, vs. UIC (2/14)

3:26, vs. Oakland (2/19)

4,061, vs. UIC (2/15 - G2)



PITCHING NOTES

2020 BULLPEN BY NUMBERS 15 1/1 0/0 233 1.29

INHERITED RUNNERS/S	COREI
Drew Baker	0/0
Mason Barnett	0/0
Blake Burkhalter	0/0
Brooks Fuller	0/0
Cody Greenhill	0/0
Hayden Mullins	0/0
Jackson Reynolds	0/0
Carson Skipper	0/0
Seb Thomas	0/0
Ryan Watson	0/0

1ST BATTER FACED/RET	IRED
Drew Baker	2/0
Mason Barnett	2/1
Blake Burkhalter	1/0
Brooks Fuller	1/1
Cody Greenhill	1/1
Hayden Mullins	1/1
Jackson Reynolds	1/0
Carson Skipper	2/2
Seb Thomas	2/2
Garrett Wade	1/0
Ryan Watson	1/0

	RELIE	F ERA
Drew Baker		0.00
Blake Burkhalter		0.00
Brooks Fuller		0.00
Cody Greenhill		0.00
Hayden Mullins		0.00
Jackson Reynolds		0.00
Carson Skipper		0.00
Seb Thomas		0.00
Garrett Wade		0.00
Ryan Watson		0.00
Mason Barnett		13.50

BP SCORELESS IP (current	/long)
Drew Baker2.0	1.0
Mason Barnett1.1	0.1
Blake Burkhalter1.0	1.0
Tanner Burns	0.1
Richard Fitts0.1	11.1
Brooks Fuller2.0	5.0
Peyton Glavine	4.1
Cody Greenhill 5.1	11.2
Bailey Horn	6.2
Hayden Mullins1.0	1.0
Jack Owen 1.2	7.1
Jackson Reynolds1.0	1.0
Carson Skipper3.0	3.1
Seb Thomas2.0	1.0
Garrett Wade 4.1	4.0
Ryan Watson6.2	6.2

2020 Auburn Baseball Team Game-by-Game for Auburn (as of Feb 20, 2020) Pitching (All games)

Date	Opponent	ip	h	r	er	bb	SO	2b	3b	hr	wp	bk	hbp	dp	ibb	score	w-l	SV	era
Feb 14	ILLINOIS-CHICAGO	9.0	4	3	3	2	13	1	0	1	1	0	0	0	0	5-3	1-0	1	3.00
Feb 15	ILLINOIS-CHICAGO	9.0	7	1	1	6	11	0	0	1	0	0	0	2	0	18-1	2-0	1	2.00
Feb 15	ILLINOIS-CHICAGO	9.0	8	3	3	5	14	1	1	0	2	0	0	1	0	7-3	3-0	1	2.33
Feb 16	ILLINOIS-CHICAGO	7.0	4	0	0	2	11	0	0	0	0	0	0	1	0	14-0	4-0	1	1.85
Feb 19	OAKLAND	9.0	6	1	1	4	13	1	0	1	2	0	0	0	0	17-1	5-0	1	1.67
Totals		43.0	29	8	8	19	62	3	1	3	5	0	0	4	0	61-8	5-0	1	1.67

Quality RS/ Auburn

Starter	GS	Starts	Support	Start	Record
T. Bright	1	0	7	7.0	1-0
T. Burns	1	0	5	5.0	1-0
R. Fitts	1	0	6	6.0	1-0
B. Horn	1	0	12	12.0	1-0
J. Owen	1	0	7	7.0	1-0

AUBURN STARTING PITCHER BREAKDOWN

Auburn Ov	erall Ran	kings	Auburn SEC-Only Rankings							
Category	Rank	No.	Category	Rank	No.					
ERA	T-4th	1.67	ERA							
Орр ВА	7th	.195	Орр ВА							
Hits Allowed	T-9th	29	Hits Allowed							
Walks	12th	19	Walks							
Strikeouts	1st	62	Strikeouts							

							AUI	BURN	PITCI	HING B	REAKDO	NWC									
STARTERS	5-0	2.05	22.0	12	5	5	10	35	3	.158	HOME	5-0	1.67	43.0	29	8	8	19	62	3	.195
RELIEVERS	0-0	1.29	21.0	17	3	3	9	27	0	.233	ROAD	-	-	-	-	-	-	-	-	-	_
TOTALS	5-0	1.67	43.0	29	8	8	19	62	3	.195	NEUT.	-	-	-	-	-	-	-	-	-	-





TEAM NOTES



HITTING NOTES

202	o N	4UL	TI-	ніт	GAMES
					Total
Ryan Bliss	3	-	1	-	4
Rankin Woley	1	1	1	-	3
Johnny Ceccoli	1	-	-	-	1
Garrett Farquhar	1	-	-	-	1
Brody Moore	1	-	-	-	1
Matt Scheffler	-	1	-	-	1
J.S. Shenker	1	-	-	-	1
Judd Ward	-	-	1	-	1
Steven Williams	1	-	-	-	1

CAREE	R M	1UL	.TI-	ніт	GAME
	2	3	4	5+	Total
Conor Davis	39	9	-	-	48
Steven Williams	22	8	4	-	34
Judd Ward	18	7	1	-	26
Ryan Bliss	21	4	1	-	26
Rankin Woley	17	5	1	-	23
Kason Howell	13	2	-	-	15
Matt Scheffler	12	2	-	-	14
Brody Moore	2	1	-	-	3
Johnny Ceccoli	1	-	-	-	1
Garrett Farquhar	1	-	-	-	1
J.S. Shenker	1	-	-	-	1

202	0 1	1UL	JI-	RBI	GAMES
	2	3	4	5+	Total
Ryan Bliss	-	-	2	-	2
Johnny Ceccoli	2	-	-	-	2
Conor Davis	2	-	-	-	2
Garrett Farquhar	1	-	1	-	2
Rankin Woley	1	-	1	-	2
Tyler Miller	1	-	-	-	1
Brody Moore	1	-	-	-	1
Matt Scheffler	1	-	-	-	1
Judd Ward	1	-	-	-	1
Steven Williams	1	-	-	-	1

CAREE	R M	IUL	JI-	RBI	GAMES
	2	3	4	5+	Total
Conor Davis	18	5	4	1	28
Steven Williams	12	8	2	2	24
Rankin Woley	10	4	1	-	15
Ryan Bliss	8	2	3	-	13
Judd Ward	6	3	1	-	10
Matt Scheffler	4	1	-	-	5
Johnny Ceccoli	2	-	-	-	2
Garrett Farquhar	1	-	1	-	2
Kason Howell	1	1	-	-	2
Chase Hall	1	-	-	-	1
Tyler Miller	1	-	-	-	1

	ΓΔ	REER START
	Career	Consec
Conor Davis	152	56
Steven Williams	133	-
Judd Ward	93	58
Ryan Bliss	71	71
Rankin Woley	69	24
Kason Howell	64	
Matt Scheffler	63	3
Chase Hall	7	
Brody Moore	6	-
Tyler Miller	5	5
Garrett Farguhar	. 3	5 2 3 1
J.S. Shenker	3	3
Brayton Brown	1	1
Johnny Ceccoli	1	-
Nate LaRue	1	

Auburn Ov	erall SEC R	ankings	Auburn S	EC-Only Ra	nkings
Category	Rank	No.	Category	Rank	No.
Avg.	1st	.375	Avg.		
Hits	1st	66	Hits		
2B	1st	22	2B		
HR	T-10th	2	HR		
BB	4th	28	BB		

	2020 AUBURN HOME RUNS							
No.	Player (#)	Opponent (Date)	On	Out	ts Inn.	Pitcher		
1 2	Judd Ward (1) Johnny Ceccoli (1)	Illinois-Chicago (2/15) Oakland (2/19)	0	0	6th 8th	Oliff (R) Hoffman (L)		

AUBURN CAREER HOME RUN BREAKDOWN										
	1R	2R	3R	GS	Career	Home	Road	Last		
Bliss	3				3	1	2	6/1/19		
Ceccoli	1				1	1		2/19/20		
Davis	5	2	3	1	11	6	5	6/19/19		
Scheffler	1	1			2	1	1	5/18/19		
Ward	3	1	2	0	6	3	3	2/15/20		
Williams	6	7	7	1	21	10	11	6/8/19		
Woley	2		1		3		3	4/27/19		

l	HITT	ING S	TREAKS
	Current	'20	Career
Ryan Bliss	6	5	10
Rankin Woley	5	5	5
Tyler Miller	-	4	4
Brayton Brown	3	3	3
Garrett Farquha	r 3	3	3
Brody Moore	-	3	3
Judd Ward	-	3	7
Johnny Ceccoli	2	2	2
Conor Davis	1	2	11
Nate LaRue	-	2	2
Matt Scheffler	2	2	10
J.S. Shenker	-	2	2
Steven Williams	s 2	2	6
Mason Greer	-	1	1
Kason Howell	4	1	5
Chase Hall	-	-	2

REAG	CHED B	ASE S	TREAKS
	urrent	'20	Career
Ryan Bliss	6	5	10
Conor Davis	10	5	19
Judd Ward	5	5	18
Rankin Woley	5	5	17
Brody Moore	4	4	4
Tyler Miller	-	4	4
Steven Williams	13	4	25
Matt Scheffler	8	4	13
J.S. Shenker	4	4	4
Brayton Brown	3	3	3
Johnny Ceccoli	3	3	3
Garrett Farquhar	3	3	3
Nate LaRue	-	2	2
Mason Greer	-	1	1
Kason Howell	12	1	17
Chase Hall	-	-	3

BUNT HITS

Player No.
Player No. Ryan Bliss
TOTAL1
SAC BUNTS
Player No. Judd Ward1
TOTAL23
SAC FLIES
Player No.
Conor Davis
Ryan Bliss
Judd Ward1
Steven Williams1
TOTAL7
TUTAL7
OUTFIELD ASSISTS
Player No.
TOTAL
PINCH HITS
Player No.
Brayton Brown 2
Johnny Ceccoli1
Mason Greer1

Player	No.
Brayton Brown	
Johnny Ceccoli	1
Mason Greer	
TOTAL	4



9 Howell

Farquhar Moore

Farquhar Brown



SP Burns

Owen

Fitts

Horn

Bright

									@AUI
			AUBUF	RN 2019 GA	ME-BY-GA	ME STARTI	ING LINEU	IPS	
DATE	OPP	1	2	3	4	5	6	7	8
2/14	Illinois-Chicago	Ward	Bliss	Williams	Davis	Miller	Woley	Scheffler	Moore
2/15	Illinois-Chicago	Ward	Bliss	Williams	Davis	Miller	Woley	Ceccoli	LaRue
2/15	Illinois-Chicago	Ward	Bliss	Williams	Davis	Miller	Woley	Shenker	Scheffler
2/16	Illinois-Chicago	Ward	Bliss	Williams	Davis	Miller	Woley	Shenker	Scheffler
2/19	Oakland	Ward	Bliss	Davis	Miller	Woley	Shenker	Farquhar	Scheffler
2/20	UCF								
2/21	UCF								
2/22	UCF								
2/25 2/26	Alabama A&M Alabama A&M								
2/28	Wright State								
2/29	Wright State								
3/1	Wright State								
3/3	Samford								
3/6	Chicago State								
3/7	Chicago State								
3/8	Chicago State								
3/10	Georgia Tech								
3/13	Texas A&M*								
3/14	Texas A&M*								
3/15	Texas A&M*								
3/17	Alabama State								
3/20	at Missouri* at Missouri*								
3/21 3/22	at Missouri*								
3/26	at Alabama*								
3/27	at Alabama*								
3/28	at Alabama*								
3/31	at UAB								
4/3	Mississippi State*								
4/4	Mississippi State*								
4/5	Mississippi State								
4/7	at Georgia Tech								
4/9	at Georgia*								
4/10	at Georgia*								
4/11 4/14	at Georgia* at Samford								
4/16	Kentucky*								
4/17	Kentucky*								
4/18	Kentucky*								
4/21	Florida Á&M								
4/24	at Arkansas*								
4/25	at Arkansas*								
4/26	at Arkansas*								
5/1	Florida*								
5/2	Florida*								
5/3	Florida*								
5/5 5/8	UAB at Ole Miss*								
5/9	at Ole Miss*								
5/10	at Ole Miss*								
5/14	LSU*								
5/15	LSU*								
5/16	LSU*								
-									

^{* -} SEC Game





9													
	AUBURN 2019 GAME-BY-GAME STARTERS												
DATE	OPP	SP	С	1B	2B	3B	SS	LF	CF	RF	DH		
2/14	Illinois-Chicago	Burns	Scheffler	Davis	Moore	Woley	Bliss	Ward	Howell	Williams	Miller		
2/15	Illinois-Chicago	Owen	LaRue	Davis	Farquhar	Woley	Bliss	Miller	Ward	Williams	Ceccoli		
2/15	Illinois-Chicago	Fitts	Scheffler	Davis	Moore	Woley	Bliss	Miller	Ward	Williams	Shenker		
2/16	Illinois-Chicago	Horn	Scheffler	Davis	Farquhar	Woley	Bliss	Miller	Ward	Williams	Shenker		
2/19	Oakland	Bright	Scheffler	Davis	Farquhar	Woley	Bliss	Brown	Ward	Miller	Shenker		
2/20	UCF				·	•							
2/21	UCF												
2/22	UCF												
2/25	Alabama A&M												
2/26	Alabama A&M												
2/28	Wright State												
2/29	Wright State												
3/1	Wright State												
3/3	Samford												
3/6	Chicago State												
3/7	Chicago State												
3/8	Chicago State												
3/10	Georgia Tech												
3/13	Texas A&M*												
3/14	Texas A&M*												
3/15	Texas A&M*												
3/17	Alabama State												
3/20	at Missouri*												
3/21	at Missouri*												
3/22	at Missouri*												
3/26	at Alabama*												
3/27	at Alabama*												
3/28	at Alabama*												
3/31	at UAB												
4/3	Mississippi State*												
4/4	Mississippi State*												
4/5	Mississippi State												
4/7	at Georgia Tech												
4/9	at Georgia*												
4/10	at Georgia*												
4/11	at Georgia*												
4/14	at Samford												
4/16	Kentucky*												
4/17	Kentucky*												
4/18	Kentucky*												
4/21	Florida A&M												
4/24	at Arkansas*												
4/25	at Arkansas*												
4/26	at Arkansas*												
5/1	Florida*												
5/2	Florida*												
5/3	Florida*												
5/5	UAB												
5/8	at Ole Miss*												
5/9 5/10	at Ole Miss*												
5/10	at Ole Miss*												
5/14	LSU*												
5/15 5/16	LSU* LSU*												
5/16	LJU												

^{* -} SEC Game





OVERALL STATS



2020 Auburn Baseball Overall Statistics for Auburn (as of Feb 19, 2020) (All games Sorted by Batting avg)



Record: 5-0 Home: 5-0 Away: 0-0 SEC: 0-0

Player	avg	gp-gs	ab	r	h	2b	3b	hr	rbi	tb	slg%	bb	hp	so g	jdp	ob%	sf	sh	sb-att	ро	а	e fld%
4 Woley, Rankin	.524	5-5	21	5	11	6	0	0	8	17	.810	1	1	4	0	.565	0	0	0-0	2	8	0 1.000
9 Bliss, Ryan	.500	5-5	22	9	11	4	0	0	10	15	.682	1	0	1	0	.500	1	0	0-1	9	4	0 1.000
6 Scheffler, Matt	.417	4-4	12	5	5	1	0	0	4	6	.500	3	1	2	0	.563	0	0	1-1	44	5	0 1.000
41 Williams, Steven	.364	4-4	11	3	4	2	0	0	4	6	.545	3	0	1	0	.467	1	0	0-0	4	0	0 1.000
47 Farquhar, Garrett	.333	4-3	12	4	4	0	0	0	7	4	.333	0	2	0	0	.429	0	0	1-1	6	3	1 .900
34 Shenker, John Sam	.333	4-3	9	4	3	1	0	0	2	4	.444	3	2	4	0	.571	0	0	0-0	1	0	0 1.000
19 Moore, Brody	.308	5-2	13	3	4	0	0	0	3	4	.308	1	1	2	0	.400	0	0	1-1	10	5	0 1.000
1 Ward, Judd	.300	5-5	20	7	6	3	1	1	3	14	.700	4	0	7	0	.400	1	1	0-1	3	0	0 1.000
24 Davis, Conor	.300	5-5	10	5	3	1	0	0	6	4	.400	6	1	1	0	.500	3	0	0-1	26	2	0 1.000
10 Miller, Tyler	.250	5-5	16	6	4	0	1	0	4	6	.375	3	0	1	0	.350	1	0	0-0	1	0	0 1.000
3 Brown, Brayton	.750	3-1	4	3	3	2	0	0	2	5	1.250	2	1	1	0	.857	0	0	0-0	1	0	0 1.000
25 Ceccoli, Johnny	.500	3-1	6	2	3	0	0	1	4	6	1.000	1	0	2	0	.571	0	0	0-0	0	0	0 .000
28 LaRue, Nate	.286	3-1	7	2	2	0	0	0	0	2	.286	0	0	1	0	.286	0	0	0-0	15	2	0 1.000
5 Howell, Kason	.250	1-1	4	1	1	1	0	0	0	2	.500	0	0	0	0	.250	0	0	0-0	2	0	0 1.000
16 Turner, Austin	.250	4-0	4	1	1	0	0	0	1	1	.250	0	0	2	0	.250	0	0	0-0	2	0	0 1.000
13 Greer, Mason	.200	3-0	5	1	1	1	0	0	1	2	.400	0	0	0	0	.200	0	0	0-0	0	0	1 .000
11 Hall, Chase	.000	1-0	0	0	0	0	0	0	0	0	.000	0	0	0	0	.000	0	0	0-0	1	0	0 1.000
Totals	.375	5	176	61	66	22	2	2	59	98	.557	28	9	29	0	.468	7	1	3-6	129	33	2 .988
Opponents	.195	5	149	8	29	3	1	3	7	43	.289	19	0	62	3	.286	0	2	1-2	117	35	7 .956

LOB - Team (43), Opp (33). DPs turned - Team (4). Picked off - Williams, S. 1.

(All games Sorted by Earned run avg)

Player	era	w-I	app gs	cq	sho	sv	ip	h	r	er	bb	so	2b	3b	hr I	b/avg	wp	hp	bk s	sfa s	sha
43 Fitts, Richard	0.00	1-0	1 1	0	0/0	0	5.0	2	0	0	3	7	0	0	0	.118	0	0	0	0	0
20 Greenhill, Cody	0.00	0-0	1 0	0	0/0	1	4.0	0	0	0	1	6	0	0	0	.000	0	0	0	0	0
8 Horn, Bailey	0.00	1-0	1 1	0	0/1	0	4.0	1	0	0	2	7	0	0	0	.083	0	0	0	0	1
44 Owen, Jack	1.80	1-0	1 1	0	0/0	0	5.0	3	1	1	3	8	0	0	1	.167	0	0	0	0	0
32 Burns, Tanner	5.40	1-0	1 1	0	0/0	o	5.0	4	3	3	1	7	1	0	1	.211	1	0	0	0	0
	ı																				
29 Skipper, Carson	0.00	0-0	2 0	0	0/0	0	3.0	2	0	0	0	4	1	0	0	.200	1	0	0	0	0
14 Fuller, Brooks	0.00	0-0	1 0	0	0/1	0	2.0	2	0	0	0	3	0	0	0	.286	0	0	0	0	0
37 Watson, Ryan	0.00	0-0	1 0	0	0/0	0	2.0	3	0	0	0	2	0	0	0	.333	0	0	0	0	0
27 Thomas, Seb	0.00	0-0	2 0	0	0/0	0	2.0	0	0	0	1	1	0	0	0	.000	0	0	0	0	0
38 Baker, Drew	0.00	0-0	2 0	0	0/0	0	2.0	3	0	0	1	4	0	0	0	.333	1	0	0	0	0
26 Mullins, Hayden	0.00	0-0	1 0	0	0/1	0	1.0	1	0	0	0	1	0	0	0	.250	0	0	0	0	0
40 Burkhalter, Blake	0.00	0-0	1 0	0	0/0	0	1.0	1	0	0	1	1	0	0	0	.333	0	0	0	0	0
46 Reynolds, Jackson	0.00	0-0	1 0	0	0/0	0	1.0	1	0	0	2	0	0	0	0	.333	0	0	0	0	0
22 Wade, Garrett	0.00	0-0	1 0	0	0/0	0	1.0	0	0	0	2	1	0	0	0	.000	0	0	0	0	0
21 Bright, Trace	3.00	1-0	1 1	0	0/0	o	3.0	2	1	1	1	6	0	0	1	.200	1	0	0	0	1
18 Barnett, Mason	13.50	0-0	2 0	0	0/0	0	2.0	4	3	3	1	4	1	1	0	.400	1	0	0	0	0
Totals	1.67	5-0	5 5	0	1/1	1	43.0	29	8	8	19	62	3	1	3	.195	5	0	0	0	2
Opponents	10.15	0-5	5 5	0	0/0	ol	39.0	66	61	44	28	29	22	2	2	.375	12	9	0	7	1

PB - Team (0), Opp (1). Pickoffs - Team (1), Scheffler, M 1, Opp (1). SBA/ATT - LaRue, N. (0-1), Scheffler, M (1-1), Reynolds, J. (0-1), Fitts, R. (1-1).







GAMES SUMMARY



2020 Auburn Baseball Games Summary for Auburn (as of Feb 20, 2020) (All games)



Score by innings	1	2	3	4	5	6	7	8	9	Total
Auburn	10	7	2	17	1	8	8	8	0	61
Opponents	0	1	2	2	0	0	0	0	3	8

Opponents		U	_		_ 0	0 (, ,	5	U	
Record when Overall Conference Non-Conference Home games Away games Neutral site Day games Night games vs Left starter vs Right starter 1-Run games 2-Run games 5+Run games Extra innings Shutouts Scoring 0-2 runs 3-5 runs 6-9 runs 10+ runs Opponent 0-2 runs 3-5 runs 10+ runs Opponent 0-2 runs 10+ runs					_ 0		After After After Hit 0 h 1 2+ h 1 Mad pp. mad	nome ru home r 2+ H e 0 erro 1 erro 2+ erro	ng ed ng ng ed ng ng ed ns un ns un Rs ors ors ors	5-0 0-0 0-0 4-0 0-0 4-0 0-0 0-0 3-0 2-0 0-0 3-0 2-0 0-0 3-0 2-0 0-0
Sco O	4-0 0-0 4-0 1-0			Out-hit t-hit by Hit		enț	5-0 0-0 0-0			
Record when Runs 0 W-L 0-0 Record when Runs 0	1 0-0 0 opponen	2)-0	3 0-0 res:	4 0-0 4	5 1-0 5	6 0-0 6	7 1-0 7	8 0-0 8	9 0-0 9	10+ 3-0
W-L 1-0 Record when Inn. 1 W-L 4-0	2-0 0 leading a)-0	2-0 4 5-0	0-0 5 5-0	0-0 6 5-0	0-0 7 4-0	0-0 8 4-0	0-0	0-0	0-0
Record when Inn. 1 W-L 0-0	2	3	4 0-0	5 0-0	6 0-0	7 0-0	8 0-0			
Record when Inn. 1 W-L 1-0	2 0-0 0	3)-0	4 0-0	5 0-0	6 0-0	7 0-0	8 0-0			
Current winnin	ia streak:	כ								

Current winning streak: 5 Longest winning streak: 5 Longest losing streak: 0

Home attendance : 16342 (5 dates avg = 3268) Away attendance : 0 (0 dates avg = 0) Total attendance: 16342 (5 dates avg = 3268)






TV/RADIO ROSTER



1 JUDD WARD



3 BRAYTON BROWN



4 RANKIN WOLEY



5 KASON HOWELL



6 MATT SCHEFFLER



8 BAILEY HORN



g RYAN BLISS



10 TYLER MILLER



11 CHASE HALL



13 MASON GREER



14 BROOKS FULLER




16 AUSTIN TURNER



18 MASON BARNETT



19 BRODY MOORE



20 CODY GREENHILL



21 TRACE BRIGHT



22 GARRETT WADE



23 PEYTON GLAVINE



24 CONOR DAVIS



25 JOHNNY CECCOLI



26 HAYDEN MULLINS



27 SEB THOMAS



28 NATE LARUE



29 CARSON SKIPPER



31 RAMSEY DAVID



32 TANNER BURNS



34 JOHN SAMUEL SHENKER



37 RYAN WATSON



38 DREW BAKER




40 BLAKE BURKHALTER



41 STEVEN WILLIAMS



43 RICHARD FITTS



44 JACK OWEN



46 JACKSON REYNOLDS



47 GARRETT FARQUHAR





35 KARL NONEMAKER



39 GABE GROSS



15 TIM HUDSON

