

# 2022 AUBURN BASEBALL

AUBURN ATHLETICS COMMUNICATIONS: 392 SOUTH DONAHUE DRIVE || AUBURN, AL 36849 || AUBURNTIGERS.COM || @AUBURN\_BASEBALL

	22 SCH		
Day Evi	Date	Opponent	Time/Result
Fri Sat	Feb. 18 Feb. 19	vs. Oklahoma vs. #12 Texas Tech	L, O-3 W, 2-1
Sun	Feb. 19	vs. Kansas State	W, 2-1 W, 12-1
WED	FEB. 23	TROY	W, 12-1 W, 13-1
FRI	FEB. 25	YALE	W, 15 1 W, 9-0
SAT	FEB. 26	YALE	W, 4-3
SAT	FEB. 26	YALE	L, 4-5 (10)
TUE	MAR. 1	ALABAMA STATE	W, 13-7
WED	MAR. 2	UAB	W, 16-1
FRI	MAR. 4	RHODE ISLAND	W, 7-2
SAT	MAR. 5	RHODE ISLAND	W, 16-0
SAT	MAR. 5	RHODE ISLAND	W, 12-0
SUN	MAR. 6	RHODE ISLAND	W, 14-1
Wed	Mar. 9	vs. Tennessee Tech	W, 4-3
FRI	MAR. 11	MIDDLE TENNESSEE	L, 8-10
SAT SUN	MAR. 12	MIDDLE TENNESSEE MIDDLE TENNESSEE	W, 10-7
THU	MAR. 13 MAR. 17	#1 OLE MISS	L, 3-4 (8) L, 6-13
FRI	MAR. 17 MAR. 18	#1 OLE MISS	W, 19-5
SAT	MAR. 19	#1 OLE MISS	L, 2-15
Tue	Mar. 22	vs. South Alabama	W, 13-12
Fri	Mar. 25	at Texas A&M	6:30 pm
Sat	Mar. 26	at Texas A&M	2 pm
Sun	Mar. 27	at Texas A&M	1 pm
TUE	MAR. 29	JACKSONVILLE STATE	6 PM
Thu	Mar. 31	at #18 LSU	6 pm
Fri	Apr. 1	at #18 LSU	6:30 pm
Sat	Apr. 2	at #18 LSU	1 pm
Tue	Apr. 5	at UAB	6 pm
FRI	APR. 8	#1 VANDERBILT	6 PM
SAT	APR. 9	#1 VANDERBILT	4 PM
SUN	APR. 10	#1 VANDERBILT	1 PM
<b>TUE</b> Thu	<b>APR. 12</b> Apr. 14	SAMFORD at Miss. State	<b>6 PM</b> 7 pm
Fri	Apr. 14 Apr. 15	at Miss. State	6 pm
Sat	Apr. 15 Apr. 16	at Miss. State	1 pm
TUE	APR. 19	ALABAMA STATE	6 PM
WED	APR. 20	KENNESAW STATE	6 PM
FRI	APR. 22	SOUTH CAROLINA	6 PM
SAT	APR. 23	SOUTH CAROLINA	2 PM
SUN	APR. 24	SOUTH CAROLINE	1 PM
Tue	Apr. 26	at Jacksonville State	6 pm
Fri	Apr. 29	at #5 Tennessee	6 pm
Sat	Apr. 30	at #5 Tennessee	6 pm
Sun	Apr. 31	at #5 Tennessee	1 pm
FRI	MAY 6	#4 ARKANSAS	6 PM
SAT	MAY 7	#4 ARKANSAS	4:30 PM
<b>SUN</b> Tue	<b>MAY 8</b> May 10	#4 ARKANSAS	1 PM
FRI	MAY 13	at Troy <b>ALABAMA</b>	6 pm <b>7:30 PM</b>
SAT	MAY 13 MAY 14	ALABAMA	2 PM
SUN	MAY 15	ALABAMA	3 PM
Tue	May 17	at Samford	6 pm
Thu	May 19	at Kentucky	5:30 pm
Fri	May 20	at Kentucky	5:30 pm
Sat	, May 21	at Kentucky	1 pm
	SEASON		-
May 2		SEC Tournament	ТВА
June 3		NCAA Regionals	TBA
June 1	0-13	NCAA Super Regionals	TBA
June 1	7-27	College World Series	TBA
		ome games in <b>BOLD CAPS</b> es at Plainsman Park   All ti	

All home games at Plainsman Park | All times central ^ SEC Tournament



 GAMES 22-24
 BRYAN-COLLEGE STATION, TX (OLSEN FIELD AT BLUE BELL PARK)

 Image: State of the stat

- Auburn ranks third in the SEC and 17th in the country with a .316 team average.
- The Tigers are also top 20 in the NCAA in hits (225), runs (187), scoring (8.9) and OBP (0.428).
- Rambusch is currently riding an 11-game hitting streak and is 22-for-45 with 13 runs, five doubles, one triple, one home run and 13 RBI during the span.
- He has multiple hits a team-best 11 games, including five straight and eight of the last 10, and ranks second in the league and 13th in the country with 35 hits.
- Sonny DiChiara is the only player in the NCAA to rank in the top five in average (.471), OBP (.618) and slugging (1.039).
- DiChiara is tied for third among active players with 48 career home runs.
- Auburn is 12-14 all-time against Texas A&M, including 4-8 in Bryan-College Station.
- The Tigers won the first series at Blue Bell Park in 2013 but have lost three straight.
- Auburn is 4-1 in games away from Plainsman Park this season, but this weekend will mark the team's first true road games of the year.

### PITCHING MATCHUP

PITCHING MATCHUP								
AUBURN			TEXAS A&M					
FRI   JR LHP Hayden Mullins	(2-1, 3.65)	VS.	SO RHP Nathan D	Dettmer (1-2, 5.0				
SAT   JR RHP Trace Bright	(2-1, 1.98)	VS.	JR RHP Micah Dal	llas (3-0, 3.0				
SUN   TBA		VS.	FR LHP <b>Ryan Pra</b>	<b>ger</b> (0-0, 2.5				
GAME INFO			AUBURN	15-6, 1-2 SE				
Date: Friday-Sunday, Mar. 25-27, 2022			Team Leaders					
Game Time: 6:30 p.m. / 2 p.m. / 1 p.m. /	СТ		Batting Average:	SR IF Sonny DiChiara (.47				
Site: Bryan-College Station, TX / Blue B	ell Park (6,100)		Runs:	Two tied (22				
TV: SEC Network+			2B:	Two tied (8				
Radio: 93.9 FM   AuburnTigers.com			HR:	SR IF Sonny DiChiara (				
Talent: Andy Burcham, Brad Law			RBI:	R-SO C/OF Ryan Dyal (24				
Live Stats: StatBroadcast.com			Stolen Bases:	R-JR IF Blake Rambusch (5-9				
Twitter Updates: @AuburnBaseball				•				
Postgame Recap: AuburnTigers.com			TEXAS A&M	13-7, 2-1 SE				
Series History: Auburn trails, 12-14			Team Leaders					
Auburn: Auburn leads, 7-5				50 JE /05 Ja als Maraa / 202				
Bryan-College Station: Auburn trails, 4	-8		Batting Average:	SO IF/OF Jack Moss (.39)				
Neutral: Series tied, 1-1			Runs:	JR OF Brett Minnich (18				
Last Meeting: Auburn 8, Texas A&M 5 (	5/16/21)		2B:	GR C Troy Claunch (8				
Streak: W1			HR:	SO OF Logan Britt (5				
			RBI:	JR OF Brett Minnich (1)				
			Stolen Bases:	GR OF <b>Dylan Rock</b> (8-1				

POT	ENT	IAL STARTING LIN	EUP									
Pos.	#	Player	AVG	AB	R	Н	2B	3B	HR	RBI	SB-SBA	BB
С	6	Ryan Dyal	.261	69	21	18	4	0	4	24	0-0	13
1B	17	Sonny DiChiara	.471	51	20	24	8	0	7	20	0-0	18
2B	11	Garrett Farquhar	.265	34	12	9	1	0	2	8	0-0	4
ЗB	11	Blake Rambusch	.412	85	22	35	5	1	2	19	5-9	8
SS	4	Brody Moore	.315	73	22	23	4	0	1	9	1-1	13
LF	31	Mike Bello	.467	15	5	7	2	0	0	5	0-0	3
CF	5	Kason Howell	.342	79	19	27	7	1	2	20	4-4	10
RF	8	Bryson Ware	.275	69	18	19	8	1	1	18	3-3	8
DH	19	Brooks Carlson	.324	34	13	11	0	0	1	5	0-0	6



### AUBURN'S RECORD WHEN...

		Under
	2022	Thompson
Overall	15-6	194-148
SEC	1-2	64-88
Non-Conference	14-4	118-49
Postseason	0-0	15-14
Home	11-5	132-68
Away	0-0	42-61
Neutral	4-1	18-17
Current streak	W1	W1
Last 5 games	2-3	2-3
Last 10 games	6-4	6-4
Situational:		
AU scores first	7-1	130-49
Opp. scores first	8-5	64-99
AU scores 4+ runs	14-3	176-66
AU scores 3 runs or less	1-3	18-82
AU leads after 7 innings	12-1	157-15
8 innings	13-1	177-13
AU trails after 7 innings	1-4	13-107
8 innings	0-4	4-116
Game tied after 7 innings	1-0	19-22
8 innings	1-0	6-13
Extra Innings	0-2	9-17
1-run games	4-2	40-41
2-run games	0-1	21-15
3-run games	1-1	21-19
Games decided by 5+ runs	10-2	94-45
vs. LH Starter	4-2	59-48
vs. RH Starter	11-4	136-99
More hits than opponent	9-2	143-27
Fewer hits than opponent	3-3	32-110
Hits are tied	3-1	17-12
AU has 10+ hits	12-2	120-58
Opp. has 10+ hits	4-3	47-93
Hit a home run	9-3	126-60
Opp. hits a home run	4-5	79-94
AU quality start	2-2	63-22
Opp. quality start	0-1	25-56
AU commits no errors	8-2	85-38
Opp. commits no error	7-3	52-75
<u>By Day:</u>		
Sunday	3-1	31-27
Monday	0-0	1-2
Tuesday	2-0	39-16
Wednesday	3-0	17-6
Thursday	0-1	7-15
Friday	3-2	47-34
Saturday	4-2	49-46
Day Games (first pitch before 6 p.m.)	7-4	113-79
Night Games (first pitch after 6 p.m.)	8-2	<u>81-69</u>
Doubleheaders	4-2	25-15
Du Mantha		
By Month: February	гэ	45 14
	<u>5-2</u> 10-4	45-14
March		71-39
April	0-0	38-46
May	<u>0-0</u> 0-0	28-41
June	0-0	10-7
By Jersey:		
White	5-2	55-32
Blue	0-2	33-31
Orange	5-0	44-29
Gray	1-0	21-35
Pinstripes	4-2	31-19
Cream Throwback	0-0	8-2

## UNIVERSITY INFORMATION

Location	Auburn, Ala.
Enrollment	31,526
Founded	October 1, 1856
Nickname	Tigers
Colors	Burnt Orange and Navy Blue
President	Dr. Jay Gogue
Athletics Director	Allen Greene
Conference	Southeastern (SEC West)
Stadium / Capacity	Samford Stadium-Hitchcock Field
	at Plainsman Park / 4,096
Ticket Office Phone	855-282-2010

# **Ticket Office Phone**

## **BASEBALL COACHING / SUPPORT STAFF**

Head Coach	Butch Thompson (Birmingham-Southern, 1992)					
Record at Auburn / S	ieasons	194-148 (.567) / 7th				
Career Coaching Record / Season		233-169 (.580) / 8th				
Assistant Coach	Kai	'l Nonemaker (Vanderbilt, 2002)				
Assistant Coach		Gabe Gross (Auburn, 2012)				
Volunteer Assistant		Tim Hudson (Auburn, 2021)				
Director of Player Development		Aaron Everett (UT Martin, 2012)				
<b>Director of Operations</b>		Greg Drye (Southern Miss, 1998)				
Athletic Trainer	Anthony Sander	sen (South Dakota State, 2004)				
Strength & Conditionin	g Chris Joyner (N	1innesota State - Mankato, 2001)				

## **PROGRAM HISTORY**

Modern Era Program Record (sin	ce 1949)	2,003-1,381-4 (.592)
<b>College World Series Appearance</b>	es / Last	5 / 2019
College World Series Record		3-10 (.231)
NCAA Regional Appearances/ La	ist	22 / 2019
NCAA Regional Record		51-45 (.531)
NCAA Super Regional Appearance	ces / Last	3 / 2019
NCAA Super Regional Record		3-5 (.375)
Last Postseason Opponent	Louisville / 2	019 College World Series
Result		Lost, 5-3

### **POSTSEASON HISTORY**

College World Series Appearances: 5 (1967, 1976, 1994, 1997, 2019)

Super Regional Appearances: 3 (1999, 2018, 2019)

NCAA Regional Appearances: 22 (1963, 1967, 1976, 1978, 1987, 1989, 1993-95, 1997-2003, 2005, 2010, 2015, 2017, 2018, 2019)

NCAA Regional Titles: 7 (1967, 1976, 1994, 1997, 1999, 2018, 2019)

## MEDIA RELATIONS

Baseball Contact: George Nunnelley, Asst. Director - Athletics Comm. Cell: 502-609-9982 Email: gnunnelley@auburn.edu Twitter: @gnunnelley Associate AD: Kirk Sampson





#### Wt. Exp. Ht. Hometown (Previous School) No. Name Pos. CI. B/T Blake Rambusch IF/OF R-Jr. R/R 5-9 JC Austin, Texas (Grayson College) 1 175 2 losh Hall 0F R-Jr. L/R 5-9 192 1L Birmingham, Ala. (Ole Miss) 4 IF 3L Brody Moore Sr. 5-11 183 Oneonta, Ala. (Oneonta) R/R 5 Kason Howell 0F Sr. R/R 6-0 180 3L Argyle, Texas (Liberty Christian) 6 С 1L Senoia, Ga. (East Coweta) Ryan Dyal R-So. L/R 5-10 197 7 IF Plano, Texas (Plano Senior) Cole Foster So. S/R 6-1 190 1L 8 Brvson Ware OF 6-2 193 1L Madison, Miss. (Pearl River CC) lr. R/R 9 Cade Granzow RHP Fr. R/R 6-3 220 HS Franklin, Tenn. (Brentwood) 11 Garrett Farguhar IF 5-11 2L Hoover, Ala. (Shelton State CC) 5th R/R 187 R-Fr. R/R 13 Ben Schorr С 6-0 185 RS Columbus, Ga. (Columbus) 14 Brooks Fuller LHP Sr. L/L 6-3 210 3L Auburn, Ala. (Auburn) 16 Cam Hill IF/LHP So. L/L 6-5 214 1L Madison, Ala. (Bob Jones) Hoover, Ala. (Samford) 17 Sonny DiChiara IF Sr. R/R 6-1 263 TR 18 Mason Barnett RHP 6-0 218 2L Cartersville, Ga. (Cartersville) R/R Ir. 19 **Brooks** Carlson IF Gr. R/R 5-11 192 TR Mobile, Ala. (Samford) 20 6-0 194 2L Gallatin, Tenn. (Hendersonville) Hayden Mullins LHP lr. L/L 21 Trace Bright RHP ]r. R/R 6-4 199 2L Montgomery, Ala. (Trinity Presbyterian) 22 Garrett Wade LHP 6-3 199 2L Hartselle, Ala, (Hartselle) R-Ir. L/L 6-1 23 Parker Carlson RHP R/R 170 HS Mobile, Ala. (Faith Academy) Fr. 27 Bobby Peirce Scottsdale, Ariz. (South Mountain CC) OF R-Ir. R/R 6-2 181 1L 28 Nate LaRue C/RHP ]r. R/R 6-3 217 2L Mobile, Ala. (McGill-Toolen) 29 Carson Skipper LHP L/L 6-2 211 3L Trussville, Ala. (Trussville) Sr. OF 190 HS Oak Ridge, N.J. (Pope John XXIII) 31 Mike Bello Fr. L/L 6-1 Smiths Station. Ala. (Smiths Station) 32 Carson Swilling RHP So. R/R 5-11 196 1L Brenham, Texas (Brenham) 34 Ben Bosse RHP Fr. 194 HS R/R 6-1 37 Mason Land IF |r. L/R 5-10 173 JC Cantonment, Fla. (Chattahoochee Valley CC) 40 Blake Burkhalter RHP R/R 6-0 204 2L Dothan, Ala. (Northview) ]r. 200 HS Marietta, Ga. (Harrison) 41 John Armstrong RHP Fr. R/R 5-11 43 RHP 6-2 198 TR Springville, Ala, (Samford) Chase Isbell lr. R/R 44 Grant Newton RHP R-Jr. R/R 6-4 236 TR Orange County, Calif. (Santa Ana College) 45 loseph Gonzalez RHP So. R/R 6-4 230 1L Humacao, P.R. (Leadership Christian Academy) 46 Chase Allsup RHP Fr. R/R 6-1 220 HS Dothan, Ala. (Dothan) 47 Tommy Sheehan LHP Gr. L/L 6-0 209 TR Brielle, N.J. (Notre Dame) 50 Jake Wyandt С TR Laurel, Md. (Presbyterian) Gr. R/R 5-11 195 Galena, Mo. (Neosho County CC) 51 Luke Burk IF R/R 6-0 219 IC lr. JC McDonough, Ga. (Chattahoochee Valley CC) 52 Jordan Armstrong RHP Sr. R/R 6-2 184 54 Konner Copeland LHP So. L/L 6-2 178 JC Mobile, Ala. (Pensacola State CC) 57 RHP 6-2 TR Canton, Ohio (Lipscomb) Tyler Drabick Gr. R/R 193 72 IF Helena, Ala. (Helena) Brody Moss Fr. L/R 5-11 173 HS

2022 AUBURN BASEBALL ROSTER

### **COACHES & STAFF**

30	Butch Thompson	Head Coach
35	Karl Nonemaker	Assistant Coach
39	Gabe Gross	Assistant Coach
15	Tim Hudson	Volunteer Assistant Coach
	Aaron Everett	Director of Player Development
	Greg Drye	Director of Operations
	Chris Joyner	Strength & Conditioning
	Anthony Sandersen	Athletic Trainer
	Jeremy Page	Athletic Trainer Intern

### **PRONUNCIATION GUIDE**

Ben BOSSE	BOSSY
Sonny DICHIARA	De-SHARE-uh
Ryan DYAL	DIAL
Garrett FARQUHAR	FAR-kwar
Cade GRANZOW	Gran-ZO
KASON Howell	KAY-son
Chase ISBELL	IZ-bull
Ben SCHORR	SHORE
Jake WYANDT	Why-ANDT

AuburnBaseball AuburnTigers



#### **BUTCH THOMPSON** 30

### HEAD COACH

### THE AUBURN SKIPPER

- Eight College World Series appearances / 17 postseason appearances
- 2013 National Runner-up (Mississippi State)
- 2001 National Champion (Birmingham-Southern)
- 2014 Baseball America/ABCA National Assistant Coach of the Year
- 2006 FCA Coach of the Year
- · Coached 18 pitchers who went on to pitch in the Major Leagues

• Recruited and coached 33 pitchers who were drafted out of college that weren't drafted out of high school

Butch Thompson enters his seventh season at the helm of the program in 2021, posting a record of 179-142 in his first six seasons. He led the program to the first College World Series appearance in 22 years in 2019 and took the Tigers to three straight regionals for the first time since 2001-03.

Butch Thompson was named Auburn's head baseball coach on October 22, 2015 and enters his seventh season with the Tigers in 2021.

Thompson, who spent three seasons as an assistant coach and recruiting coordinator at Auburn from 2006-08, returned to The Plains after seven seasons at Mississippi State as both associate head coach and pitching coach.

A native of Amory, Miss., Thompson has coached 31 Division I All-Americans and 40 all-conference performers. He has seen 18 of his former pitchers make their Major League Baseball debuts, including 12 since 2014. Thompson has also turned 33 pitchers who went undrafted out of high school into MLB draft picks.

Thompson had three pitchers drafted in the first 11 rounds in 2014 and five pitchers drafted, including three in the top 10 rounds, in 2013. He added a first-round selection in the 2016 draft, a third-round pick in Keegan Thompson in 2017 and the first No. 1 overall pick in program history in Casey Mize in 2018. With Tanner Burns also going as a supplemental first round pick in 2020, Auburn became one of four programs with a pair of pitchers drafted in the first round from 2018-20.

Along with his pitching pedigree, Thompson is also considered one of the top recruiters in the country. Since 2003, he has secured 14 recruiting classes that were ranked in the top 10 by either Baseball America or Perfect Game, including the No. 5 signing class in 2017 and a program record No. 4 class in 2018. His classes signed from 2006-08 at Auburn each ranked in the top 18 nationally, including the No. 5 class in 2008, which included All-American and SEC Player of the Year Hunter Morris.


In 29 years of coaching at the collegiate level, including 20 in the Southeastern Conference, Thompson has coached eight College World Series participants, including leading the Tigers to the program's first trip to the College World Series in 22 years in 2019. Thompson has also coached one national champion and a national runner-up, won nine conference championships and made 17 postseason appearances. He has also served as an assistant under three National Coach of the Year recipients.

Thompson was named the 2006 Fellowship of Christian Athletes SEC Coach of the Year while at Auburn and the 2014 Baseball America and American Baseball Coaches Association (ABCA) National Assistant Coach of the Year while at Mississippi State.

Thompson has returned the Tigers to prominence in five seasons on The Plains as he has guided the team to a 179-142 overall record and took the team to three straight NCAA Tournament appearances for the first time since 2001-03, including back-to-back super regionals for the first time in program history. After advancing to the College World Series in 2019 and a winner-take-all game three in the Gainesville Super Regional in 2018, the Tigers finished those respective seasons ranked as high as No. 8 and No. 9. It marked the third time in program history the team has finished back-to-back seasons in the top 10.

Entering the 2019 postseason as the No. 2 seed in the Atlanta Regional, Auburn became the only program to sweep a regional on the road in each of the last two potseasons before also becoming the first team to defeat North Carolina in a Chapel Hill Super Regional in 2019, punching its ticket to Omaha for the first time since 1997.

In seven seasons at MSU, Thompson made four NCAA regional trips, two Super Regionals, won the SEC Tournament and advanced to the College World Series finishing as NCAA runner-up in 2013. In three of his last four seasons in Starkville, the Bulldogs' staff ERA finished no higher than 3.06. Thompson's 2013 pitching staff was one of two nationally to finish in the top 15 in ERA, strikeouts per nine innings and hits allowed per nine innings.



In addition to his experience at Auburn and Mississippi State. Thompson also spent four seasons at Georgia from 2002-05, including a trip to the College World Series in 2004. While there, he guided the development of future Major Leaguers Josh Fields, Mitchell Boggs and Brooks Brown.

Thompson launched his coaching career as pitching coach and top assistant at Huntingdon College (Ala.) in 1993, before returning to his alma mater in Birmingham, where he helped lead the Panthers to back-to-back Southern States Conference Championships and in 1995 coached BSC to its first NAIA World Series berth.

Thompson left BSC briefly to serve as head coach at lefferson State Community College in Birmingham in 1997. While at JSCC, he was honored as the Regional Tournament Coach of the Year, the ABCA Alabama Junior College Coach of the Year and the Southeast Region Coach of the Year after guiding ISCC to a 39-21 mark, the AJCAA Region 22 State Championship and a thirdplace finish in the NJCAA Division II World Series.

He returned to Birmingham-Southern as top assistant the following season, beginning a four-year run during the most successful span in BSC baseball history. The Panthers won 196 games and four TranSouth Conference Championships and made three-consecutive appearances in the NAIA World Series. BSC's 2001 team posted a school-best 55-11 mark and captured the NAIA National Championship.

In 2002, Thompson joined the SEC baseball coaching fraternity as a pitching coach and recruiting coordinator at Georgia and has been a part of the league for the past 17 seasons.

Thompson currently serves as the large-school representative for the Alabama Baseball Coaches Association and is an All-American committee member representing the South region for the ABCA.

Thompson prepped at Amory (Miss.) High School and later starred as a pitcher at Itawamba (Miss.) Community College from 1989-90. He is a member of both the ICC Athletic Hall of Fame (Class of 2014) and MACCC Hall of Fame (Class of 2021).

Thompson earned a Bachelor's Degree in History at BSC in 1992 and completed a Master's Degree in Sports Administration at UAB in 1996. He is married to the former Robin Ashe of Birmingham, Ala., and they are the parents of three daughters --- Anna, Olivia and Madelyn Gail.



4

### NATIONAL POLLS

BASEBALL AMERICA	D1 BASEBALL	USA TODAY
Mar. 21	Mar. 21	Mar. 21
1. Ole Miss*	1. Ole Miss*	1. Vanderbilt*
2. Oregon State	2. Texas	2. Ole Miss*
5	3. Arkansas*	3. Texas
3. Texas		
4. Virginia	4. Vanderbilt*	4. Arkansas*
5. Vanderbilt*	5. Tennessee*	5. Tennessee*
6. Arkansas*	6. Oregon State	6. Oregon State
7. Tennessee*	7. Florida State	7. Florida
8. Florida State	8. Florida	8. Virginia
		9. Arizona
9. Florida	9. Oklahoma State	
10. Oklahoma State	10. Virginia	10. Florida State
11. Notre Dame	11. Arizona	11. Texas Tech*
12. Arizona	12. Notre Dame	12. North Carolina
13. Liberty	13. North Carolina	13. Oklahoma State
14. North Carolina	14. Georgia Tech	14. Georgia
15. Louisville	15. Liberty	15. Notre Dame
16. Georgia Tech	16. Texas Tech*	16. Georgia Tech
17. Georgia	17. Georgia	17. Liberty
18. Stanford	18. Louisville	18. LSU*
19. Gonzaga	19. TCU	19. TCU
20. Clemson	20. Texas State	20. Maryland
21. Maryland	21. LSU*	21. Texas State
22. Texas State	22. Maryland	22. Louisville
23. Texas Tech*	23. Gonzaga	23. Clemson
24. Miami	24. Clemson	24. Stanford
25. Old Dominion	25. Connecticut	25. Gonzaga
NCBWA	PERFECT GAME	COLLEGIATE BASEBALL
Mar. 21	Mar. 21	Mar. 21
1. Vanderbilt*	1. Tennessee*	1. Vanderbilt*
2. Arkansas*	2. Vanderbilt*	2. Tennessee*
3. Tennessee*	3. Texas	3. Virginia
4. Texas	4. Oklahoma State	4. Texas
5. Ole Miss*	5. Ole Miss*	5. Arkansas*
6. Oregon State	6. Arkansas*	6. North Carolina
7. Florida	7. Oregon State	7. Georgia
8. Virginia	8. Virginia	8. Ole Miss*
	5	
9. Arizona	9. Notre Dame	9. Texas State
10. Florida State	10. Florida State	10. Arizona
11. Texas Tech*	11. Texas Tech*	11. Oregon State
12. Georgia Tech	12. Georgia Tech	12. Georgia Tech
13. North Carolina	13. TCU	13. Florida
14. Oklahoma State	14. Florida	14. LSU*
15. Notre Dame	15. Arizona	15. Louisville
16. LSU*	40 11 1	
	16. Liberty	16. Texas Tech*
17. Georgia	16. Liberty 17. North Carolina	16. Texas Tech* 17. Purdue
17. Georgia 18. Liberty		
10 111 1	17. North Carolina	17. Purdue
18. Liberty 19. Stanford	17. North Carolina 18. Connecticut 19. Louisville	17. Purdue 18. Old Dominion 19. Notre Dame
18. Liberty 19. Stanford 20. TCU	17. North Carolina 18. Connecticut 19. Louisville 20. Texas State	17. Purdue 18. Old Dominion 19. Notre Dame 20. Liberty
18. Liberty 19. Stanford 20. TCU 21. Texas State	17. North Carolina 18. Connecticut 19. Louisville 20. Texas State 21. LSU*	17. Purdue 18. Old Dominion 19. Notre Dame 20. Liberty 21. Oregon
18. Liberty 19. Stanford 20. TCU 21. Texas State 22. Maryland	17. North Carolina 18. Connecticut 19. Louisville 20. Texas State 21. LSU* 22. Miami	17. Purdue 18. Old Dominion 19. Notre Dame 20. Liberty 21. Oregon 22. Florida State
18. Liberty 19. Stanford 20. TCU 21. Texas State 22. Maryland 23. Gonzaga	17. North Carolina 18. Connecticut 19. Louisville 20. Texas State 21. LSU* 22. Miami 23. Maryland	17. Purdue 18. Old Dominion 19. Notre Dame 20. Liberty 21. Oregon 22. Florida State 23. Miami
18. Liberty 19. Stanford 20. TCU 21. Texas State 22. Maryland	17. North Carolina 18. Connecticut 19. Louisville 20. Texas State 21. LSU* 22. Miami	17. Purdue 18. Old Dominion 19. Notre Dame 20. Liberty 21. Oregon 22. Florida State
18. Liberty 19. Stanford 20. TCU 21. Texas State 22. Maryland 23. Gonzaga	17. North Carolina 18. Connecticut 19. Louisville 20. Texas State 21. LSU* 22. Miami 23. Maryland	17. Purdue 18. Old Dominion 19. Notre Dame 20. Liberty 21. Oregon 22. Florida State 23. Miami
18. Liberty 19. Stanford 20. TCU 21. Texas State 22. Maryland 23. Gonzaga 24. Louisville	<ol> <li>17. North Carolina</li> <li>18. Connecticut</li> <li>19. Louisville</li> <li>20. Texas State</li> <li>21. LSU*</li> <li>22. Miami</li> <li>23. Maryland</li> <li>24. Wake Forest</li> </ol>	17. Purdue 18. Old Dominion 19. Notre Dame 20. Liberty 21. Oregon 22. Florida State 23. Miami 24. Gonzaga
18. Liberty 19. Stanford 20. TCU 21. Texas State 22. Maryland 23. Gonzaga 24. Louisville	<ol> <li>17. North Carolina</li> <li>18. Connecticut</li> <li>19. Louisville</li> <li>20. Texas State</li> <li>21. LSU*</li> <li>22. Miami</li> <li>23. Maryland</li> <li>24. Wake Forest</li> </ol>	17. Purdue 18. Old Dominion 19. Notre Dame 20. Liberty 21. Oregon 22. Florida State 23. Miami 24. Gonzaga
18. Liberty 19. Stanford 20. TCU 21. Texas State 22. Maryland 23. Gonzaga 24. Louisville	<ol> <li>17. North Carolina</li> <li>18. Connecticut</li> <li>19. Louisville</li> <li>20. Texas State</li> <li>21. LSU*</li> <li>22. Miami</li> <li>23. Maryland</li> <li>24. Wake Forest</li> </ol>	17. Purdue 18. Old Dominion 19. Notre Dame 20. Liberty 21. Oregon 22. Florida State 23. Miami 24. Gonzaga
18. Liberty 19. Stanford 20. TCU 21. Texas State 22. Maryland 23. Gonzaga 24. Louisville	<ol> <li>17. North Carolina</li> <li>18. Connecticut</li> <li>19. Louisville</li> <li>20. Texas State</li> <li>21. LSU*</li> <li>22. Miami</li> <li>23. Maryland</li> <li>24. Wake Forest</li> </ol>	17. Purdue 18. Old Dominion 19. Notre Dame 20. Liberty 21. Oregon 22. Florida State 23. Miami 24. Gonzaga
18. Liberty 19. Stanford 20. TCU 21. Texas State 22. Maryland 23. Gonzaga 24. Louisville	<ol> <li>17. North Carolina</li> <li>18. Connecticut</li> <li>19. Louisville</li> <li>20. Texas State</li> <li>21. LSU*</li> <li>22. Miami</li> <li>23. Maryland</li> <li>24. Wake Forest</li> </ol>	17. Purdue 18. Old Dominion 19. Notre Dame 20. Liberty 21. Oregon 22. Florida State 23. Miami 24. Gonzaga
18. Liberty 19. Stanford 20. TCU 21. Texas State 22. Maryland 23. Gonzaga 24. Louisville	<ol> <li>17. North Carolina</li> <li>18. Connecticut</li> <li>19. Louisville</li> <li>20. Texas State</li> <li>21. LSU*</li> <li>22. Miami</li> <li>23. Maryland</li> <li>24. Wake Forest</li> </ol>	17. Purdue 18. Old Dominion 19. Notre Dame 20. Liberty 21. Oregon 22. Florida State 23. Miami 24. Gonzaga
18. Liberty 19. Stanford 20. TCU 21. Texas State 22. Maryland 23. Gonzaga 24. Louisville 25. Old Dominion	<ol> <li>17. North Carolina</li> <li>18. Connecticut</li> <li>19. Louisville</li> <li>20. Texas State</li> <li>21. LSU*</li> <li>22. Miami</li> <li>23. Maryland</li> <li>24. Wake Forest</li> </ol>	17. Purdue 18. Old Dominion 19. Notre Dame 20. Liberty 21. Oregon 22. Florida State 23. Miami 24. Gonzaga
18. Liberty 19. Stanford 20. TCU 21. Texas State 22. Maryland 23. Gonzaga 24. Louisville	<ol> <li>17. North Carolina</li> <li>18. Connecticut</li> <li>19. Louisville</li> <li>20. Texas State</li> <li>21. LSU*</li> <li>22. Miami</li> <li>23. Maryland</li> <li>24. Wake Forest</li> </ol>	17. Purdue 18. Old Dominion 19. Notre Dame 20. Liberty 21. Oregon 22. Florida State 23. Miami 24. Gonzaga
18. Liberty 19. Stanford 20. TCU 21. Texas State 22. Maryland 23. Gonzaga 24. Louisville 25. Old Dominion AUBURN IN THE POLLS	<ol> <li>17. North Carolina</li> <li>18. Connecticut</li> <li>19. Louisville</li> <li>20. Texas State</li> <li>21. LSU*</li> <li>22. Miami</li> <li>23. Maryland</li> <li>24. Wake Forest</li> </ol>	17. Purdue 18. Old Dominion 19. Notre Dame 20. Liberty 21. Oregon 22. Florida State 23. Miami 24. Gonzaga
18. Liberty 19. Stanford 20. TCU 21. Texas State 22. Maryland 23. Gonzaga 24. Louisville 25. Old Dominion AUBURN IN THE POLLS <u>BA D1 CB NC PG USA</u> Pre. NR NR NR NR NR	<ol> <li>17. North Carolina</li> <li>18. Connecticut</li> <li>19. Louisville</li> <li>20. Texas State</li> <li>21. LSU*</li> <li>22. Miami</li> <li>23. Maryland</li> <li>24. Wake Forest</li> </ol>	17. Purdue 18. Old Dominion 19. Notre Dame 20. Liberty 21. Oregon 22. Florida State 23. Miami 24. Gonzaga
18. Liberty 19. Stanford 20. TCU 21. Texas State 22. Maryland 23. Gonzaga 24. Louisville 25. Old Dominion AUBURN IN THE POLLS BA D1 CB NC PG USA Pre. NR NR NR NR NR 2/21 NR NR NR NR NR NR	<ol> <li>17. North Carolina</li> <li>18. Connecticut</li> <li>19. Louisville</li> <li>20. Texas State</li> <li>21. LSU*</li> <li>22. Miami</li> <li>23. Maryland</li> <li>24. Wake Forest</li> </ol>	17. Purdue 18. Old Dominion 19. Notre Dame 20. Liberty 21. Oregon 22. Florida State 23. Miami 24. Gonzaga
18. Liberty 19. Stanford 20. TCU 21. Texas State 22. Maryland 23. Gonzaga 24. Louisville 25. Old Dominion <b>AUBURN IN THE POLLS</b> <u>BA D1 CB NC PG USA</u> Pre. NR NR NR NR NR 2/21 NR NR NR NR NR NR 2/28 NR NR NR NR NR NR	<ol> <li>17. North Carolina</li> <li>18. Connecticut</li> <li>19. Louisville</li> <li>20. Texas State</li> <li>21. LSU*</li> <li>22. Miami</li> <li>23. Maryland</li> <li>24. Wake Forest</li> </ol>	17. Purdue 18. Old Dominion 19. Notre Dame 20. Liberty 21. Oregon 22. Florida State 23. Miami 24. Gonzaga
18. Liberty 19. Stanford 20. TCU 21. Texas State 22. Maryland 23. Gonzaga 24. Louisville 25. Old Dominion AUBURN IN THE POLLS BA D1 CB NC PG USA Pre. NR NR NR NR NR 2/21 NR NR NR NR NR NR	<ol> <li>17. North Carolina</li> <li>18. Connecticut</li> <li>19. Louisville</li> <li>20. Texas State</li> <li>21. LSU*</li> <li>22. Miami</li> <li>23. Maryland</li> <li>24. Wake Forest</li> </ol>	17. Purdue 18. Old Dominion 19. Notre Dame 20. Liberty 21. Oregon 22. Florida State 23. Miami 24. Gonzaga
<ul> <li>18. Liberty</li> <li>19. Stanford</li> <li>20. TCU</li> <li>21. Texas State</li> <li>22. Maryland</li> <li>23. Gonzaga</li> <li>24. Louisville</li> <li>25. Old Dominion</li> </ul> <b>BUBURN IN THE POLLS BA D1 CB NC PG USA</b> Pre. NR NR NR NR NR NR Pre. NR NR NR NR NR NR Pre. NR NR NR NR NR NR 2/21 NR NR NR NR NR NR 2/21 NR NR NR NR NR NR 2/23 NR NR NR NR NR NR 3/7 NR NR NR NR NR NR NR 3/7 NR NR NR NR NR NR NR	<ol> <li>17. North Carolina</li> <li>18. Connecticut</li> <li>19. Louisville</li> <li>20. Texas State</li> <li>21. LSU*</li> <li>22. Miami</li> <li>23. Maryland</li> <li>24. Wake Forest</li> </ol>	17. Purdue 18. Old Dominion 19. Notre Dame 20. Liberty 21. Oregon 22. Florida State 23. Miami 24. Gonzaga
18. Liberty 19. Stanford 20. TCU 21. Texas State 22. Maryland 23. Gonzaga 24. Louisville 25. Old Dominion <b>AUBURN IN THE POLLS</b> <b>BA D1 CB NC PG USA</b> Pre. NR NR NR NR NR 2/21 NR NR NR NR NR NR 2/28 NR NR NR NR NR NR 3/7 NR NR NR NR NR NR 3/4 NR NR NR NR NR NR NR	<ol> <li>17. North Carolina</li> <li>18. Connecticut</li> <li>19. Louisville</li> <li>20. Texas State</li> <li>21. LSU*</li> <li>22. Miami</li> <li>23. Maryland</li> <li>24. Wake Forest</li> </ol>	17. Purdue 18. Old Dominion 19. Notre Dame 20. Liberty 21. Oregon 22. Florida State 23. Miami 24. Gonzaga
<ol> <li>Liberty</li> <li>Stanford</li> <li>Stanford</li> <li>TCU</li> <li>Trexas State</li> <li>Gonzaga</li> <li>Gonzaga</li> <li>Louisville</li> <li>Old Dominion</li> </ol> <b>BA</b> D1 CB NC PG USA Pre. NR NR NR NR NR NR Pre. NR NR NR NR NR NR Pre. NR	<ol> <li>17. North Carolina</li> <li>18. Connecticut</li> <li>19. Louisville</li> <li>20. Texas State</li> <li>21. LSU*</li> <li>22. Miami</li> <li>23. Maryland</li> <li>24. Wake Forest</li> </ol>	17. Purdue 18. Old Dominion 19. Notre Dame 20. Liberty 21. Oregon 22. Florida State 23. Miami 24. Gonzaga

### NEWS & NOTES

### SCOUTING THE AGGIES

• Texas A&M enters the weekend with a 13-7 overall record and is coming off a series win at No. 8 LSU to begin SEC play followed by a 15-8 midweek win at Rice.

• The Aggies are led by first-year head coach Jim Schlossnagle, who spent the last 18 seasons as the head coach at TCU.

• Offensively, Texas A&M is hitting .266 as a team and is led by sophomore Jack Moss' .397 clip. Seven starters hit .300 or higher during SEC opening weekend at LSU.

• On the mound, the Aggies have turned in a 4.17 ERA with 183 strikeouts and 57 walks in 175.0 innings. None of the team's starters factored into a decision last weekend.

### STARTING TO SWING IT

• Auburn has registered double digit hits in 11 of the last 14 games and is hitting .348 while averaging 10.2 runs during the stretch.

• The Tigers had 10+ hits in six straight games from Mar. 1-6, marking the longest such streak since 2016.

 Auburn has also scored double digit runs in eight of the last 14 games, including a season-high 19 runs against No.
 1 Ole Miss last Friday.

### **RAMBUSCH RAKES**

• Junior college transfer Blake Rambusch, who ranked 11th in the NJCAA with a .444 average a season ago, ranks second in the SEC and 13th in the NCAA with 35 hits in his first 21 games at the Division I level.

• Rambusch leads the team with 11 multi-hit games, including five straight and eight in the last 10 contests.

• The redshirt junior has reached base in 78 of the last 79 games dating back to the final 13 games of his freshman season at Grayson College in 2019.

• Rambusch is currently riding an 11-game hitting streak and is 22-for-45 (.489) with 13 runs, five doubles, a triple, homer and 13 RBI during the streak.

### SONNY KEEPS ON SLUGGING

• Senior transfer Sonny DiChiara leads the SEC in average (.471), on-base percentage (.618) and slugging percentage (1.039), and is the only player in the country to rank in the top five in all three categories.

• Fifteen of DiChiara's first 24 hits are for extra bases and he has an extra-base hit in 11 of 17 games this season, including multiple extra-base hits on four occasions.

• DiChiara has reached multiple times in 16 of 17 games.

• He has homered seven times in the last 14 games, including in each of his first two career SEC games and his first career SEC at-bat.

### MIKEY MAKING THE MOST OF IT

• Freshman outfielder Mike Bello made his first career start Friday vs. No. 1 Ole Miss and went 3-for-3 with four runs, a walk, hit-by-pitch and two RBI.

• Bello became the first Auburn freshman to reach base five times in a game since Steven Williams did so in the first game of the 2018 Raleigh Regional.

• Bello, who drove in the game-winning run vs. South Alabama Tuesday, is 5-for-10 and had reached base nine times since being inserted into the starting lineup.

5



#### COMEBACK KIDS

· Tuesday's six-run comeback win against South Alabama marked Auburn's largest comeback win since defeating Florida A&M after trailing 7-0 on Feb. 22, 2017.

### **CARLSON'S CAREER**

· Graduate transfer Brooks Carlson turned in a .344 career average in four seasons and 186 games at Samford.

· He hit .340 or higher in three of his four years and was named First Team All-SoCon in 2019 and First Team All-America by Collegiate Baseball in 2020.

· Carlson turned in a season-high three hits vs. South Alabama Tuesday and is 7-for-14 in his last four games.

### NCAA ACTIVE RANKS

 A pair of newcomers in Carlson and DiChiara rank in the top five among active players in a pair of offensive categories.

· DiChiara leads Auburn with seven homers this season and is tied for third among active players with 48 career home runs.

 Carlson is fifth among active players with 249 career hits. He also ranks in the top 10 in career doubles (50), RBI (149) and total bases (385).

#### LIKE FATHER, LIKE SON

· Senior infielder Brody Moore is the son of former Auburn and All-SEC shortstop Brandon Moore (1991-94).

· After wearing No. 19 and playing second base/utility in his first three seasons on the Plains, Brody has a new number and position in 2022 - No. 4 and shortstop - just like his dad. • Brandon hit .332 in four years and 242 games in an Auburn uniform. Brody, who collected his 100th career hit against Middle Tennessee, is a .307 hitter in parts of four seasons and 99 games, including 87 starts.

#### HOWELL'S HEATING UP

· After going hitless in the first three games of the season, senior outfielder Kason Howell is hitting .380 (27-for-71) with 19 runs, seven doubles, a triple, two homers and 17 RBI in the last 18 games.

· Howell has matched a career best with three hits on five occasions already this season.

· He hit a walk-off homer to clinch the series against Yale three weekends ago. The walkoff homer was the first of Howell's career and the first by an Auburn player since Steven Williams in the 2019 Atlanta Regional.

#### **DYAL-ED IN**

· Redshirt sophomore Ryan Dyal was named a Collegiate Baseball National Player of the Week after leading the SEC with 12 RBI in six games from Mar. 1-6.

• Dyal went 6-for-12 with three doubles, two homers and 10 RBI against Rhode Island.

#### WYANDT ON WATCH LIST

• Graduate transfer Jake Wyandt was named to the Buster Posey Award watch list last week. • Wyandt has collected a hit in seven of the last eight games and is hitting .391 with seven runs, a double, homer and 11 RBI during the span.

#### **PITCHING STARTED ON POINT**

. The Auburn pitching staff allowed 28 runs through the first 14 games, marking the fewest since allowing 24 runs in the first 14 recorded scores from the 1940 season (the 13th game was a tie with no recorded score), and went 12-2 during the stretch.

 However, the Tigers have allowed 66 runs in the last seven games and are 3-4 in the span.

### **STRIKING 'EM OUT**

• Auburn struck out a season high 19 batters in the series opener against Yale on Feb. 25.

 The 19 strikeouts were the most in a game since striking out 20 in a 15-inning contest against Arkansas in 2019 and tied for the most in a nine-inning game in the Stat Crew era (since at least 1994).

#### **BURKY AND SKIP IN THE BULLPEN**

• Junior Blake Burkhalter and senior Carson Skipper were two of nine SEC relievers named to the NCBWA Stopper of the Year Watch List. Auburn was one of two SEC programs with multiple honorees (Vanderbilt).

• It marks the fifth straight season an Auburn pitcher has been recognized on the list, including the second straight for Skipper.

#### **ONE-RUN AFFAIRS**

• After going 6-11 one-run games last year, Auburn is 4-2 in one-run games this season, including Tuesday's wild 13-12 win against South Alabama.

• A year ago, thirteen of Auburn's 30 SEC games, including seven of its first 10, were decided by one run and seven more were decided by two runs.

• The Tigers went 4-9 in one-run games and 6-14 in games decided by two runs or less in league play.

#### **BIG SHOES TO FILL**

· Auburn is forced to replace its top three hitters and five everyday starters from a year ago in shortstop Ryan Bliss, third baseman Rankin Woley, first baseman Tyler Miller and outfielders Steven Williams and Judd Ward. • The quintet combined to hit .296 with 192

runs, 50 doubles, 58 home runs and 191 RBI.

#### **TWENTY-SIX YEARS IN THE MAKING**

 Volunteer assistant and pitching coach Tim Hudson, who began his time on the Plains as a player in the fall of 1995, recently earned his degree in interdisciplinary studies with emphases on health promotion and philanthropy studies on Dec. 11, 2021.

#### **MLB SUCCESS ON STAFF**

· Auburn's coaching staff has 54 years of experience in professional baseball, including 32 years in the MLB between pitching coach Tim Hudson (17 years), hitting coach Gabe Gross (seven years), strength coach Chris Joyner (eight years).

• Other members of the coaching and support staff with professional experience include assistant coach Karl Nonemaker, director of player development Aaron Everett and athletic trainer Anthony Sandersen.

#### **AUBURN IN THE MLB DRAFT**

 The 2021 MLB Draft marked the 47th consecutive year Auburn had at least one player selected, tied for the longest active streak in the SEC.

• Ryan Bliss was drafted by the Arizona Diamondbacks in the second round with the 42nd overall pick in last year's draft, becoming the fifth-highest position player and ninthhighest draft pick overall in Auburn history.

· It marked the sixth straight season Auburn had a top-five-round pick, marking the first time in program history to accomplish the feat.

### AUBURN IN THE NATIONAL AND SEC RANKINGS

(as of Mar. 22)

TEAM			
Sacrifice flies Runs Shutouts On-base percentage Walks Batting average Hits Scoring Doubles Double plays	<b>TOTAL</b> 17 187 3 .428 116 .316 225 8.9 48 17	NCAA 2 11 13 12 16 17 18 18 21 25	<b>SEC</b> 1 2 3 3 3 3 4 4 4 3 2
21 TRACE BRIGHT Starts	<b>TOTAL</b> 5	<b>NCAA</b> 19	<b>SEC</b> 1



Casev Mize vs. Northeasterm (3/9/18)

Eric Brandon vs. Murray State (3/2/02) Jason Johnson vs. LaGrange College (4/30/91)

Keegan Thompson vs. Presbyterian (3/1/14) Tanner Burns [7.0], Cody Greenhill [2.0] vs. Chicago State (3/6/20) Kevin Davis [3.2], Jacob Milliman [1.1], vs. Radford (2/22/15)

vs. UAB (3/19/02)

### THE LAST TIME...

BATTING SUPERLATIVES 5 hits in a game 6 hits in a game

Reached base 6 times

4 runs in a game 5 runs in a game 6 runs in a game

**10-game hitting streak** 15-game hitting streak 20-game hitting streak 25-game hitting streak 30-game hitting streak

3 doubles in a game 4 doubles in a game

2 triples in a game 3 triples in a game

2 home runs in one game 3 home runs in one game

7 RBI in a game 8 RBI in a game 9 RBI in a game 10 RBI in a game

Grand slam home run Inside-the-park home run HR to begin game Two HR in one inning HR in consecutive at-bats HR in three consecutive at-bats HR in consecutive games HR in three consecutive games HR in three consecutive SEC games HR in four consecutive games HR in four consecutive SEC games HR in five consecutive games Walk-off HR Pinch-hit HR Pinch-hit grand slam HR in first at-bat of season HR in both games of DH

Hit for the cycle

Hit from both sides of plate in same inning Two hits in same inning

Stole home Stole two bases in a game Stole three bases in a game

Hit by a pitch 2 times in a game Hit by a pitch 3+ times in a game

Scored 20 or more runs Scored 25 or more runs Scored 30 or more runs

Scored 5 runs in an Inning Scored 6 runs in an Inning Scored 7 runs in an Inning Scored 8 runs in an Inning Scored 9 runs in an Inning Scored 10+ runs in an Inning Recorded 10+ hits in an Inning Scored in every inning

Recorded 15-19 hits Recorded 20 or more hits

Hit 3 or more home runs in an inning Hit 3 or more home runs in a game Hit 5 or more home runs in a game Hit 7 or more home runs in a game Hit back-to-back home runs Hit back-to-back-to-back home runs

### Had 5 doubles Had 6 doubles

Had 7 doubles Had 8 doubles Had 9+ doubles

Stole 5 bases in a game Stole 6 bases in a game Stole 7 bases in a game Stole 8 bases in a game

Walked 10+ times Did not strike out in a game

Anfernee Grier at Kennesaw St. [5-for-6] (4/12/16) Tyler Johnstone vs. Elon [6-for-7, 2B, 3B] (2/25/05) Bryson Ware vs. Alabama A&M [3-5, 3 BB] (2/24/21)

> Mike Bello vs. #1 Ole Miss (3/18/22) Rankin Woley vs. #18 Boston College (3/6/21) Bryson Ware vs. Alabama A&M (2/24/21)

Blake Rambusch, 11 games (3/5-pres) Jonah Todd, 16 games, (4/8-5/7/17) A. Grier, 22 games, (5/31/15-3/22/16) Justin Fradejas, 27 games (3/23-5/7/10) Casey Dunn, 31 games (2/22 [G1]-4/15/97)

Ryan Bliss vs. LSU (5/6/21) Ken Dempsey vs. Georgia (1971)

Jay Gonzalez vs. Alabama State (2/28/12)

Kason Howell at Missouri (5/20/21) Tony Caldwell at Kentucky (4/9/11)

Brody Moore vs. Alabama A&M (2/24/21) Justin Bryant at Georgia (3/19/10) Hunter Morris at Georgia (3/21/10) Bob Berry vs. Huntington (4/15/82)

Rvan Dval vs. Rhode Island (3/6/22) Ryan Dyal vs. Rhode Island (3/6/22) Kason Howell at Alabama (4/15/21) Ryan Bliss vs. #11 Ole Miss (5/25/21) Dan Glevenyak at Jacksonville State (8th) (5/7/13) Steven Williams vs. Texas A&M (5/15/21) Edouard Julien vs. Alabama A&M/at UCF (2/20-22/19) Sonny DiChiara vs. #1 Ole Miss (3/18-19/22) Sonny DiChiara vs. #1 Ole Miss (3/18-19/22) Trent Mummey (4/17-23/10) Joseph Sanders (5/10-15/08) Mike Bianucci (5/2-9/08) Mike Bianucci (5/2-9/08 Tim Lemons (4/6-10/85) Kason Howell vs. Yale (G1 - 2/26/22) Cam Hill vs. Kentucky (3/26/21) Edouard Julien vs. BYU (G1 - 3/3/18) Steven Williams vs. Longwood (2/17/18) Dylan Ingram at #7 Mississippi St. (4/29/17)

Judd Ward [3B, 1B, HR, 2B] vs. Illinois-Chicago (G1 - 2/15/20)

Damon Haecker [5th inn.] vs. Jacksonvile St. (3/15/17 Cam Hill [2B, 1B] vs. Rhode Island [1st] (G2 - 3/5/22)

Josh Hall vs. Kansas State (2/20/22) Blake Rambusch vs. Rhode Island (G1 - 3/5/22) Anfernee Grier vs. Southern (2/26/16)

**Ryan Dyal vs. UAB (3/2/22)** Dan Glevenyak at Alabama (4) (4/11/14)

20 vs. Wright State (2/29/20) 25 vs. Longwood (2/17/18) 33 vs. Alabama A&M (2/24/21)

5, vs. South Alabama (5th) (3/22/22) 6, vs. #1 Ole Miss (7th) (3/18/22) 7, vs. South Alabama (4th) (3/22/22 8, at UAB (5th) (3/19/19) **9, vs. Rhode Island (1st) (G1 - 3/5/22)** 14, vs. Alabama A&M (4th) (2/24/21) 11, vs. Furman (5th) (2/12/00) vs. Coppin State (3/18/14)

> 15, vs. South Alabama (3/22/22) 27, vs. Alabama A&M (2/24/21)

3, vs. Northeastern (6th) (G1 - 3/10/18) 4, vs. Rhode Island (3/6/22) 6, vs. Texas A&M (5/15/21) 7, vs. Mississippi State (5/8/10) R. Woley & S. Williams vs. Samford (3rd) (4/20/21) R. Bliss, T. Miller & R. Woley vs. Texas A&M (1st) (5/15/21)

> **5, vs. Yale (2/25/22)** 6, vs. Jacksonville State (4/21/21) 7, vs. Chicago State (3/8/20) 8, vs. BYU (G1 - 3/3/18) 11, vs. Alabama A&M (2/24/21)

5, vs. Bethune-Cookman (5/6/14) 6, vs. #21 Tennessee (3/17/19) 7, vs. Presbyterian (5/8/12 8, vs. Alcorn State (2/22/12)

> 12, vs. #1 Ole Miss (3/18/22) vs. Belmont (3/11/12)

(combined) Brandon Channell [1.0], Reid Price [1.0], Andrew Skinner [1.0], Arnold Hughey [1.0], Ken Clayton [1.0], Cory Dueitt [0.2], Sean Jones [0.1] Jason Johnson vs. LaGrange College (4/30/91)

Seven-inning no-hitter

PITCHING SUPERLATIVES

Nine-inning no-hitter (combined)

INDIVIDUAL Nine-inning no-hitter

Nine-inning perfect game Seven-inning perfect game

Nine-inning one-hitter (individual) Nine-inning one-hitter (combined)

Five-inning one-hitter

Nine-inning two-hitter

Complete game Complete game shutout Consecutive complete games

Struck out 10 batters Struck out 11 batters Struck out 12 batters Struck out 13 batters Struck out 15 batters

#### TEAM Struck out 15+ batters

Struck out 20+ batters

Struck out 15 batters consecutive games Shut out an opponent Consecutive shutouts Three straight shutouts Shut out an SEC opponent Shut out an SEC opponent on the road Consecutive SEC shutouts Consecutive SEC shutouts on the road Was shut out Was held to one hit Was no hit

#### FIELDING SUPERLATIVES 2 errors in a game

3 errors in a game 4 errors in a game

#### 3 double plays turned in a game

4 double plays turned in a game 5 double plays turned in a game

Triple play (Auburn) Triple play (Opponent)

Threw a runner out at HP to end game

### MISC. SUPERLATIVES

Won 10 or more consecutive games Won 15 or more consecutive games Won 8 or more consecutive SEC games Lost 5 or more consecutive games

Home winning streak Road winning streak Season-opening winning streak

Extra-innings victory Extra-innings loss

Swept a 3-game series Swept a road series Swept a road SEC series Swept a SEC series Swept a 4-game series Swept a doubleheader

Allowed 3 runs or fewer in a four-game series Allowed 3 runs or fewer in a SEC series Allowed 4 runs or fewer in a series Allowed 4 runs or fewer in a SEC series Allowed 3 runs or fewer in a road series Allowed 3 runs or fewer in a SEC road series

Overcome a deficit of 7+ runs

Won a 1-0 game

Walk-off win Walk-off loss

Tanner Burns [9.0] vs. Cincinnati (3/1/19) Jack Owen vs. UTSA (3/9/19) Jack Owen vs. UTSA (3/9/19) K. Thompson vs. Arkansas & LSU (4/4 & 4/11/15) 10 by Tanner Burns vs. Chicago State (3/6/20) 11 by Jordan Armstrong vs. Yale (2/25/22) 12 by Casey Mize at Kentucky (3/23/18) 13 by Casey Mize vs. Texas A&M (3/16/18) 15 by Tanner Burns vs. Cincinnati (3/1/19) Jor. Armstrong [11], Joh. Armstrong [2], Allsup [2], Jor. Armstrong [11], Joh. Armstrong [2], Alisup [2], Swiller [1], Bosse [3] vs. Yale (2/25/22) Fuller [4], Watson [4], Anderson [3], Greenhill [4], Skipper [3], Wade [2] vs. #9 Arkansas (4/5/19) ve games vs. Ga State, at Missouri (4/5-7/16) 12-0 [7] vs. Rhode Island (G2 - 3/5/22) 16-0 / 12-0 [7] vs. Rhode Island (3/5/22) 2-0 vs. UT Martin / 6-0 vs. UTSA / 5-0 vs. UTSA (3/6-9/19) 3-0 at Missouri (5/21/21) he road 3-0 at Missouri (5/21/21)

3-0 at Missouri (5/21/21) 3-0 at Missouri (5/21/21) 5-0 and 4-0 at Miss. State (3/27-28/15) 5-0 and 4-0 at Miss. State (3/27-28/15) **3-0 vs. Klahoma (2/18/22)** vs. #24 Missouri (4/118) vs. #13 Arkansas (5/25/17)

Jake Wyandt vs. #1 Ole Miss (3/17/22) Luke Jarvis vs. Presbyterian (3/11/17) Brett Burnham at Alabama (4/5/00)

vs. Middle Tennessee (G2 - 3/13/22) at #1 Arkansas (4/3/21) never

> vs. Memphis (5/22/78) at Florida [4th] (3/15/08)

Will Holland vs. Presbyterian (3/12/17)

15 (2/24-3/22/19) 15 (2/24-3/22/19) 9 (4/1-21/95)

> 21 (1964-66) 14 (1967/1995) 17 (2/7-3/5/97)

3-4, vs. Middle Tennessee [8 inn] (G2 - 3/13/22)

at Alabama (4/20-21/18) at Alabama (4/20-21/18) vs. #21 Tennessee (3/15-17/19) Rhode Island (3/4-6/22) Rhode Island (3/5/22)

2, vs. Chicago State (3/6-8/20) 3, vs. Rhode Island (3/4-6/22) 3 vs. Miss. State (3/27-29/15) 3 vs. UTSA (3/8-9/19) 4, vs. Georgia (4/23-25/15) 3 vs. Miss. State (3/27-29/15) 3 vs. Miss. State (3/27-29/15)

7 runs. [7-0, 12-8] vs. Florida A&M (2/22/17)

vs. Mercer (5/30/15) [NCAA Regional] vs. Ohio State (2/15/14)

> vs. Yale [9 inn.] (G1 - 2/26/22) at Alabama [9 inn.] (4/17 /21)





Allowed 3 runs or fewer in a three-game series

Lost a 1-0 game

5 (4/2-11/21)

10-6, at #20 Georgia [14 inn] (4/30/21)

vs. Presbyterian (2/19-21/21)

# HITTER PROFILES

### 31 · MIKE BELLO

6-1 • 190 • FR • Oak Ridge, N.J. • Pope John XXIII

- Made his first career start Friday vs. No. 1 Ole Miss Went 3-for-3 with 4 R, BB, HBP, 2 RBI
- Became the first AU freshman to reach base five times
- in a game since Steven Williams in 2018 CAREER STATISTICS

YEAR	AVG	GP-GS	AB	R	н	2B	зB	HR	RBI	SB-A
2022	.467	11-3	15	5	7	2	0	0	5	0-0
SEASO	N HIG	HS							C/	REER HIG
AB: 4,	vs. S	Alabama	a (3/22	2)				4, vs	. S. Al	abama (3/
R: 4, v	s. Ole	Miss (3/	18)					4, vs	. Ole N	/liss (3/18/
H: 3, v:	s. Ole l	Miss (3/	18)					3, vs	. Ole N	/liss (3/18/
2B: 1, t	wo tir	nes								1, two tir
HR:										
RBI: 2,	two t	imes								2, two tir

### 51 • LUKE BURK

6-0 • 219 • JR • Galena, Mo. • Neosho County CC
<ul> <li>Registered his first Auburn hit vs. UAB (3/2)</li> </ul>

#### CAREER STATISTICS VEAR AVG GP-GS AB R H 2B 2B HR RBI

2020*	.460	17-/	50	14	23	4	0	3	13	3-4			
2021*	.270	39-/	126	31	34	6	0	5	22	0-1			
2022	.143	9-0	7	1	1	0	0	0	0	0-0			
TOTAL	.317	65-0	183	46	58	10	0	8	35	3-5			
SEASON HIGHS CAREER HIGHS													
<b>AB:</b> 2, t	wo tir	mes			6, at Allen County (3/7/20)								
<b>R:</b> 1, vs	. UAB	(3/2)								3, four ti	mes		
<b>H:</b> 1, vs	. UAB	(3/2)					4, vs. Allen County (3/5/20)						
2B:								2, י	vs. Ot	tawa (3/1	/20)		
HR:										1, eight ti	mes		
RBI:							3, five time						

### 19 · BROOKS CARLSON

#### 5-11 • 192 • GR • Mobile, Ala. • Samford

- Logged season bests in H, R and RBI vs. S. Alabama
- Is 7-for-14 with five runs in his last four games
- Ranks 5th among active NCAA players in career hits
- Rated by Baseball America as the No. 21 impact transfer Two-time All-SoCon, 2020 All-America

#### CAREER STATISTICS

YEAR	AVG	GP-GS	AB	R	н	2B	зB	HR	RBI	SB-A	
2018*	.343	62-61	230	48	79	16	1	10	47	1-3	
2019*	.345	59-59	226	47	78	17	2	6	41	0-1	
2020*	.500	15-15	50	18	25	4	0	3	19	0-1	
2021*	.301	50-49	186	38	56	13	1	6	37	2-2	
2022	.324	11-8	34	13	11	0	0	1	5	0-0	
TOTAL	.343	197-192	726	164	249	50	4	26	149	3-7	
SEASO	N HIG	HS							C	AREER HIGH	
AB: 5, 1	three	times								6, three tim	
R: 3, vs	s. Rho	de Islan	d (3/5	5)						3, eight tim	
H: 3, vs	5. S. A	labama	(3/22	)						4, four tim	
2B:								2, five times			
HR: 1, \	vs. Rh	ode Isla	nd (3,	/6)						1, 26 tim	
RBI: 2,	two t	imes							7, a	at VMI (5/7/2	

### 17 • SONNY DICHIARA

6-1 • 263 • SR • Hoover, Ala. • Samford

- Reached base multiple times in 16 of 17 games
- Ranks T-3rd among active players in career HR Rated by Baseball America as the No. 14 impact transfer
- Rated by D1 Baseball as the No. 15 first baseman Two-time All-SoCon, 2019 Freshman All-America

#### CAREER STATISTICS

YEAR	AVG	GP-GS	AB	R	н	2B	зB	HR	RBI	SB-A
2019*	.293	55-55	198	40		7	0	21	55	0-0
2020*	.328	15-15	61	9	20	3	0	2	21	0-0
2021*	.273	56-56	194	44	53	9	0	18	46	0-0
2022	.471	17-17	51	20	24	8	0	7	20	0-0
TOTAL	.308	143-143	504	113	155	27	0	48	142	0-0
SEASON HIGHS CAR										AREER HIGHS
AB: 5, 1	vs. Ya	le (2/25)	)							6, two times

AD: 5, VS. Tale (2/25)
R: 3, three times
H: 3, vs. Yale (2/25)
2B: 2, vs. Oklahoma (2/18)
HR: 1, seven times
RBI: 4, two times

6 • RYAN DYA
--------------

- 5-10 197 R-SO Senoia, Ga. East Coweta
- Named a Collegiate Baseball National Player of the Week after leading the league with 12 RBI from Mar. 1-6
- Became the first AU player with multiple outfield assists in same inning since 1996

#### 

0F

IF

SB-A

LAREE	RSIA	INSTICS	)								
YEAR	AVG	GP-GS	AB	R	н	2B	зВ	HR	RBI	SB-A	
2021	.200	31-22	70	18	14	2	0	3	7	1-1	
2022	.261	21-21	69	21	18	4	0	4	24	0-0	
TOTAL	.230	52-43	139	39	32	6	0	7	31	1-1	
SEASON HIGHS CAREER HIGHS											
AB: 5, 1	two ti	mes								5, four	times
<b>R:</b> 3, vs	. Troy	(2/23)								3, two	times
<b>H:</b> 2, si	x time	25							2	2, seven	times
2 <b>B:</b> 1, f	our tir	nes				1, two times					
HR: 1, 1	our ti	mes								1, seven	times
RBI: 4,	vs. Rl	node Isla	and (3	/6)			4, vs. Rhode Island (3/6/22)				

#### 11 • GARRETT FARQUHAR IF

#### 5-11 • 187 • 5th • Hoover, Ala. • Shelton State

Went 2-for-4 with a solo HR vs. S. Alabama Started at 2B in the last three games and is 3-for-10 with four runs and four RBI

CAREE	CAREER STATISTICS												
YEAR	AVG	GP-GS	AB	R	н	2B	зB	HR	RBI	SB-A			
2018*	.331	52-/	175	39	58	8	2	1	32	10-13			
2019*	.363	55-/	168	54	61	11	2	2	31	14-16			
2020	.263	13-10	38	15	10	2	0	0	10	1-1			
2021	.375	20-5	32	8	12	4	0	0	7	1-1			
2022	.265	18-8	34	12	9	1	0	2	8	0-0			
AU	.298	51-23	104	35	31	7	0	2	25	2-2			
TOTAL	.336	158-23	447	128	150	26	4	5	88	26-31			

#### SEASON HIGHS AI

IF

IF

3. five times

2, eight times 6, at Wofford (4/26/21)

4, at Austin Peay (2/21/21)

2, vs. Oklahoma (2/18/22)

SEASON HIGHS	CAREER HIGHS
AB: 6, vs. UAB (3/2)	6, vs. UAB (3/2/22)
R: 2, three times	4, two times
H: 2, two times	3, seven times
2B: 1, vs. UAB (3/2)	2, two times
HR: 1, two times	1, four times
RBI: 2, three times	4, two times

### 7 • COLE FOSTER

#### 6-1 • 190 • SO • Plano, Texas • Plano Senior

 Has missed the last five games with an injury Rated by D1 Baseball as the No. 32 second baseman and No. 19 SEC prospect for the 2023 MLB Draft Rated by Perfect Game as the No. 58 sophomore CAREER STATISTICS YEAR AVG GP-GS AB R н 2B 3B HR RBI SB-A 2021 292 15-4 74 5 7 З n 0 1 **N-N** 16-16 .240 12 18 50 8 2022 2 0 1 0-1 74 13 TOTAL .257 31-20 19 5 0 19 0-1 SEASON HIGHS CAREER HIGHS

AB: 5, vs. MTSU (3/11)	5, vs. MTSU (3/11/22)
R: 2, vs. UAB (3/2)	3, vs. AAMU (2/24/21)
H: 2, vs. Troy (2/23)	2, two times
<b>2B:</b> 1, two times	1, five times
HR: 1, vs. Alabama State (3/1)	1, vs. Alabama State (3/1/22)
RBI: 4, vs. Alabama State (3/1)	4, vs. Alabama State (3/1/22)

### 2 · IOSH HALL

#### 5-9 • 192 • R-JR • Homewood, Ala • Ole Miss

Became the first AU player since 2010 to steal home vs. K-State (2/20)

CAREE	R STA	TISTICS									
YEAR	AVG	GP-GS	AB	R	н	2B	3B	HR	RBI	SB-A	
2019*	.171	54-9	35	12	6	0	1	1	7	10-11	
2021	.326	20-10	43	10	14	2	2	0	9	5-6	
2022	.238	13-5	21	3	5	1	0	0	0	1-1	
AU	.297	33-15	64	13	19	3	2	0	9	6-7	
TOTAL	.253	87-24	99	25	25	3	3	1	16	16-18	
SEASO	N HIG	HS						C/	AREER HIGHS		
<b>AB:</b> 5, v	/s. Kai	nsas Sta	te (2/	20)		5, two times					
<b>R:</b> 1, th	ree tir	nes				3, vs. AAMU (2/23/21)					
H: 2, vs	. Kans	sas State	e (2/2	0)		3, vs. AAMU (2/23/21)					
2B: 1, v	s. Yale	e (2/25)								1, three times	
HR:						1, vs. Ark-Pine Bluff (3/20/19)					
RBI:								З, \	/s. AA	MU (2/23/21)	

### 16 · CAM HILL

С

BB:

IF

0F

### 6-5 • 214 • SO • Madison, Ala • Bob Jones

• Is hitting .351 (13-for-37) since the start of March Rated by Perfect Game as the No. 88 sophomore

IF/LHP

CAREE	AREER STATISTICS												
YEAR	AVG	GP-GS	5 AB	R	н	2B	3B	HR	RBI	SB-A			
2021	.270	35-30	) 111	19	30	6	1	5	22	0-0			
2022	.310	16-12	2 42	8	13	4	0	0	8	0-1			
TOTAL	.281	51-42	2 153	27	43	10	1	5	30	0-1			
SEASO	N HIG	HS						C/	AREER HI	GHS			
AB: 4, four times 5, two times													
<b>R:</b> 3, vs	. Alab	ama S	tate (3	/1)				4, at	: Miss	ouri (5/20	)/21)		
<b>H:</b> 3, vs	. Alab	ama S	tate (3	/1)						3, four ti	mes		
2 <b>B:</b> 1, fe	our tir	nes					2,	vs. T	exas A	4&M (5/16	5/21)		
HR:										1, five ti			
<b>RBI:</b> 2,	two ti	mes				4	4, vs.	Bost	ton Co	ollege (3/6	5/21)		
CAREE	R STA	TISTIC	s										
YEAR	ERA	W-L	G/S	IP	Н	R	ER	BB	K	BAA			
2021	19.29	2-0	10/0	7.0	14	16	15	11	8	.438			
2022	0.00	0-0	1/0	1.0	0	0	0	0	1	.000			
TOTAL	16.88	2-0	11/0	8.0	14	16	15	11	9	.400			
SEASO	N HIG	HS							C/	AREER HI	GHS		
IP: 1.0,	vs. Rł	node Is	land (3	/5)						1.0, six ti	mes		
Н:							4, vs. Boston College (3/7/21)						
R:							5, vs	Bos	ton Co	ollege (3/7	7/21)		
ER:							5, vs. Boston College (3/7/21)						
K: 1, vs	. Rhoc	le Islar	ıd (3/5	)						2, two ti	mes		

3. two times PC: 11, vs. Rhode Island (3/5) 35. vs. North Alabama (5/18/21)

#### 5 • KASON HOWELL OF

6-0 • 180 • SR • Argyle, Texas • Liberty Christian

- Hit a 3-run HR in last Friday's 19-5 win vs. Ole Miss Went on a nine-game hitting streak from Mar. 1-13, hitting .455 during the span Leads the team with five three-hit games, matching a
- career best in the category

Rated by D1 Baseball as the No. 116 outfielde
CAREER STATISTICS

CARLE	YEAR         AVG         GP-GS         AB         R         H         2B         3B         HR         RBI         SB-A           2019         .262         63-63         225         31         59         10         0         0         28         14-16												
YEAR	AVG	GP-GS	AB	R	н	2B	зB	HR	RBI	SB-A			
2019	.262	63-63	225	31	59	10	0	0	28	14-16			
2020	.359	11-10	39	8	14	7	0	0	6	0-0			
2021	.260	52-51	177	29	46	12	0	8	30	8-13			
2022	.342	21-21	79	19	27	7	1	2	20	4-4			
TOTAL	.281	147-145	520	87	146	36	1	10	84	26-33			
SEASO	N HIG	HS							C,	AREER H	IGHS		
AB: 5, 9	six tin	ıes								6, three t	times		
<b>R:</b> 2, si	x time	25								3, three t	times		
H: 3, fi	ve tim	ies								3, 10 t	times		
2 <b>B:</b> 2, v	/s. Ala	bama Si	tate (	3/1)						2, two t	times		
HR: 1, t	two ti	mes								2, two t	times		
<b>RBI:</b> 3,	vs. Ol	e Miss (ä	3/18)					5, at	: Miss	ouri (5/2	0/21)		

### 37 • MASON LAND

5-10 • 173 • JR • Cantonment, Fla. • Chatt Valley · Is 2-for-3 with a walk in pinch hit opportunities

IF

IF

CAREER STATISTICS 
 YEAR
 AVG
 GP-GS
 AB

 2020\*
 .250
 3-1
 4
 R H 2B зB HR RBI SB-A 0 4 2 Π 0-0 1 0 7 Π 51-/ 166 58 61 10 2021\* .367 43 4-4

2021		JI-/	100	20	01	10			40		
2022	.500	8-0	6	2	3	0	0	0	0	0-0	
TOTAL	369	62-1	176	62	65	10	1	7	43	4-4	
SEASO	N HIGH	IS							CA	REER HIG	HS
AB: 2,	vs. Ole l	Miss (3	/19)							5, four tim	ıes
<b>R:</b> 1, tv	vo time:	s								4, two tim	1es
<b>H:</b> 1, th	nree tim	es								4, two tim	ıes
2B:							2, v	s. Sr	nead S	State (5/9/	21)
HR:						2, ۱	vs. Wa	llace	e-Dotl	1an (4/29/	21)
RBI:						5, a	at Luri	een I	B. Wa	llace (4/7/	21)

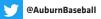
### 4 • BRODY MOORE

5-11 • 183 • SR • Oneonta, Ala. • Oneonta

- Drove in a pair of go-ahead runs in the comeback win vs. S. Alabama (3/22)
- Collected his 100th career hit with a RBI single in the first inning of the doubleheader vs. MTSU (3/13)
- Hit his first HR of the season and drove in a season-high four runs in the series opener against MTSU (3/11)

R STA	TISTICS	5							
AVG	GP-GS	AB	R	н	2B	зB	HR	RBI	SB-A
.333	13-4	27	6	9	1	1	0	4	0-1
.339	17-14	56	11	19	1	1	0	9	5-5
.292	49-49	192	25	56	11	0	2	32	1-4
.315	20-20	73	22	23	4	0	1	9	1-1
.307	99-87	348	64	107	17	2	3	54	7-11
	AVG .333 .339 .292 .315	AVG GP-GS .333 13-4 .339 17-14 .292 49-49 .315 20-20	.333 13-4 27 .339 17-14 56 .292 49-49 192 .315 20-20 73	AVG         CP-CS         AB         R           .333         13-4         27         6           .339         17-14         56         11           .292         49-49         192         25           .315         20-20         73         22	AVG         GP-CS         AB         R         H           .333         13-4         27         6         9           .339         17-14         56         11         19           .292         49-49         192         25         56           .315         20-20         73         22         23	AVG         CP-CS         AB         R         H         2B           .333         13-4         27         6         9         1           .339         17-14         56         11         19         1           .292         49-49         192         25         56         11           .315         20-20         73         22         23         4	AVG         CP-CS         AB         R         H         2B         3B           .333         13-4         27         6         9         1         1           .339         17-14         56         11         19         1         1           .292         49-49         192         25         56         11         1           .315         20-20         73         22         23         4         0	AVG         CP-CS         AB         R         H         2B         3B         HR           .333         13-4         27         6         9         1         1         0           .333         13-4         27         6         9         1         1         0           .339         17-14         56         11         19         1         1         0           .292         49-49         192         25         56         11         0         2           .315         20-20         73         22         23         4         0         1	AVG         GP-GS         AB         R         H         2B         3B         HR         RBI           .333         13-4         27         6         9         1         1         0         4           .339         17-14         56         11         19         1         1         0         9           .292         49-49         192         25         56         11         0         2         32

AuburnBaseball AuburnTigers





SEASON HIGHS	CAREER HIGHS
AB: 6, vs. Alabama State (3/1)	6, three times
R: 3, three times	3, four times
H: 3, vs. MTSU (3/11)	4, two times
2B: 2, vs. Rhode Island (3/5)	2, two times
HR: 1, vs. MTSU (3/11)	1, three times
RBI: 4, vs. MTSU (3/11)	7, vs. AAMU (2/24/21)

## 27 • BOBBY PEIRCE

6-2 • 181 • R-JR • Scottsdale, Ariz. • S. Mou

Went 2-for-3 with a 3B, 2 RBI and the game win run vs. South Alabama (3/22)

CAREE	R STA	TISTICS	5								
YEAR	AVG	GP-GS	AB	R	н	2B	зB	HR	RBI	SB-A	
2019*	.315	56/-	203	34	64	8	4	8	27	7-9	
2020*	.273	3/-	11	3	3	1	0	0	2	0-0	
2021	.200	8/2	15	3	3	1	0	0	4	0-0	
2022	.300	8-0	10	1	3	0	1	0	2	0-0	
AU	.240	16-2	25	4	6	1	1	0	6	0-0	
TOTAL	.305	75/2	239	41	73	10	5	8	35	7-9	
SEASO	N HIG	HS							C/	AREER I	
AB: 3, 1	vs. S. /	Alabama	a (3/2	2)		5, 10 times					
<b>R:</b> 1, vs	. S. Al	abama (	(3/22)			3, vs. Alabama A&M (2/24/21)					
<b>H:</b> 2, vs	5. S. Al	abama	(3/22)	)						3, five	
2B:						1, 10 times					
HR:										1, eight	
<b>RBI:</b> 2,	vs. S.	Alabam	ia (3/2	22)		4	, vs. F	Parad	ise Va	illey (2/2	

### **1 • BLAKE RAMBUSCH**

5-9 • 175 • R-JR • Austin, Texas • Grayson

- Is hitting .489 during his 11-game hitting streak
- Has reached base in 78 of the last 79 games dating back to the final 13 games of 2019
- Rated by D1 Baseball as the No. 28 third baseman and No. 60 SEC prospect for the 2022 MLB Draft
- Ranked 11th in NJCAA with .444 average in 2021

#### CADEED STATISTICS

LAREER ST	ATISTICS	)									
YEAR AVG	GP-GS	AB	R	н	2B	зB	HR	RBI	SB-A		
2019* .333	55-/	174	52	58	14	2	4	46	4-4		
2021* .444	45-/	160	60	71	16	3	3	40	33-34		
2022 .412	21-21	85	22	35	5	1	2	19	5-9		
TOTAL .391	121-21	419	134	164	35	6	9	105	42-47		
SEASON HIGHS CAREER HIGH											
<b>AB:</b> 6, vs. Ol	e Miss (3	/18)				7, at McLennan (3/18/21)					
R: 4, vs. Kar	isas Stat	e (2/	20)						4, four t	times	
H: 4, vs. Ole	Miss (3/	18)							4, six t	times	
2B: 2, vs. Ol	e Miss (3	/18)				З,	vs. V	/. OK	State (3/	6/21)	
HR: 1, two ti	mes					1, nine times					
RBI: 4, vs. 0	le Miss (	3/18)							4, three	times	

### 8 · BRYSON WARE

#### 6-2 • 193 • JR • Madison, Miss. • Pearl River

Is the first AU player with multiple 6+ RBI games in the same season since Tony Caldwell in 2011

CAREER STATISTICS											
YEAR	AVG	GP-GS	AB	R	н	2B	зB	HR	RBI	SB-A	
2020*	.321	16-/	53	14	17	3	3	5	17	4-5	
2021	.254	43-37	138	36	35	6	1	6	26	4-5	
2022	.275	21-19	69	18	19	8	1	1	18	3-3	
AU	.261	64-56	207	54	54	14	2	7	44	3-3	
TOTAL	.275	80-56	260	68	71	17	5	12	61	11-13	
SEASO									C/	AREER HIC	нs
<b>AB:</b> 5, 1	three 1	times								i, seven tir	
<b>R:</b> 3, vs	s. UAB	(3/2)						6, 1	vs. AA	MU (2/24,	/21)
H: 3, tv	vo tim	es								3, six tir	nes
2 <b>B:</b> 2, \	/s. UA	B (3/2)							2, vs.	UAB (3/2/	22)
HR: 1, 1	/s. Tro	y (2/23)								1, 12 tir	nes
<b>RBI:</b> 6,	two t	imes								6, two tir	nes

### 50 • JAKE WYANDT

5-11 • 185 • GR • Laurel, Md. • Presbyterian

• Has a hit in 7 of the last 8, hitting .391 during span

CAREE	R STA	TISTICS	i							
YEAR	AVG	GP-GS	AB	R	н	2B	зB	HR	RBI	SB-A
2018*	.208	30-/	53	22	11	2	0	2	14	11-14
2019*	.253	40-/	91	29	23	4	1	1	12	17-18
2020*	.133	10-7	15	0	2	0	0	0	0	0-0
2021*	.228	41-39	123	21	28	6	1	3	16	3-8
2022	.250	14-12	36	7	9	1	0	1	12	1-1
TOTAL	.230	134-58	318	79	73	13	2	7	54	32-41
SEASO	N HIG	HS							C/	AREER HIGHS

SEASON HIGHS
AB: 4, two times

R: 3, vs. UAB (3/2) H: 2, two times 2B: 1. vs. Tennessee Tech (3/9) HR: 1, vs. Rhode Island (3/6) RBI: 4. vs. Rhode Island (3/6)

(2/24/21)		6-1 • 220 • FR • Dothan, Ala. • Dothan												
OF		las m	ultiple	Ks in						-Sta	te (2/2	0)		
untain	<b>YEAR</b> 2022	ERA	W-L					<b>ER</b> 2	<b>BB</b> 7	<b>К</b> 15	<b>BAA</b> .219			
nning	SEASO	N HIG	HS							CA	REER H	IGH		

IF

OF

С

5. three times 3, vs. UAB (3/2/22)

, 1, seven times

3, at Auburn (2/20/21)

2, at EKU (2/27/21 - G2)

4, vs. Rhode Island (3/6/22)

N HIGHS **IP:** 2.0, vs. Tennessee Tech (3/9) **H:** 3, vs. MTSU (3/13) 2.0, vs. Tennessee Tech (3/9/22) R: 4, vs. Ole Miss (3/18) 4, vs. Ole Miss (3/18/22) ER: 2, vs. Ole Miss (3/18) 2. vs. Ole Miss (3/18/22) K: 3, three times BB: 2, two times PC: 49, vs. Ole Miss (3/18) 49. vs. Ole Miss (3/18/22)

46 • CHASE ALLSUP

#### RHP 41 • J. ARMSTRONG

PITCHER PROFILES

RHP

3, vs. MTSU (3/13/22)

CAREER HIGHS

3, three times

2, two times

5-11 • 200 • FR • Marietta, Ga. • Harrison

Tied for the team lead with nine appearances

CARE	R STA	TISTIC	S										
YEAR	ERA	W-L	G/S	IP	н	R	ER	BB	К	BAA			
2022	3.86	0-0	9/0	4.2	5	6	2	5	8	.278			
SEASO	N HIG	HS							CA	REER HI			
IP: 1.0	vs. OL	(2/18)	)	1.0, vs. OU (2/18/2									
H: 2, v	s. Ole N	Aiss (3	/17)		2, vs. Ole Miss (3/17/2								
R: 3, t	wo tim	es				3. two tim							
ER: 2,	vs. Ole	Miss (	3/17)					2, vs. (	)le M	liss (3/17			
K: 2, t	wo time	es								2, two ti			
BB: 2,	two tin	nes				2. two tim							
PC: 19,	vs. Ole	Miss	(3/18)				1	9, vs. (	) Dle M	liss (3/17			

#### 52 • J. ARMSTRONG RHP

#### 6-2 • 184 • SR • McDonough, Ga. • Chatt Valley

- Didn't allow a run in his first 10.0 IP Pitched 5.1 scoreless and struck out a career high 11 in
- his first career AU start vs. Yale (2/25) 2021 NJCAA Second Team All-America and Alabama
- Community College Conference Pitcher of the Year Ranked second in NJCAA in ERA in 2021

CAREER STATISTICS											
YEAR	ERA	W-L	G/S	IP	н	R	ER	BB	К	BAA	
2019*	3.19	8-4	17/13	79.0	70	38	28	29	77	.222	
2020*	2.57	2-2	6/6	35.0	34	15	10	4	41	.245	
2021*	1.65	11-0	13/13	71.0	48	23	13	15	79	.179	
2022	4.40	1-1	5/3	14.1	17	7	7	5	22	.288	
2022	4.15	1-1	4/3	13.0	13	6	6	5	19	.255	
TOTAL	2.62	22-7	41/35	199.1	169	83	58	53	219		
SEASON HIGHS CAREER HIGHS											

IP: 5.1, vs. Yale (2/25)	8.0, at Coastal Ala-Monroeville (5/8/21)
H: 4, four times	11, at Coastal Ala-Bay Minette (3/30/19)
R: 4, vs. MTSU (3/11)	6, three times
ER: 4, vs. MTSU (3/11)	5, vs. Gordon State (2/2/19)
K: 11, vs. Yale (2/25)	11, vs. Yale (2/25/22)
BB: 2, two times	4, two times
PC: 73, vs. Yale (2/25)	73, vs. Yale (2/25/22)

#### 18 • MASON BARNETT RHP

- 6-0 218 JR Cartersville, Ga. Cartersville
- Rated by D1 Baseball as the No. 89 starting pitcher and
- No. 23 SEC prospect for the 2022 MLB Draft Rated by Perfect Game as the No. 48 junior

### CAREER STATISTICS

YEAR	ERA	W-L	G/S	IP	н	R	ER	BB	К	BAA
2020	3.52	0-0	6/0	7.2	5	4	3	3	16	.192
2021	5.40	2-4	16/6	40.0	39	28	24	21	43	.265
2022	5.94	1-1	7/4	16.2	19	12	11	7	20	.292
TOTAL	5.32	3-5	29/10	64.1	63	44	38	31	79	.265

### SEASON HIGHS

IP: 5.0, vs. UAB (3/2) H: 6, two times R: 5, vs. Ole Miss (3/17) ER: 5, vs. Ole Miss (3/17) K: 8, vs. UAB (3/2) BB: 2, two times PC: 88, vs. Tennessee Tech (3/9)

34 • BEN BOSSE RHP											
6-1 • 194 • FR • Brenham, Texas • Brenham • Struck out the side in his AU debut vs. Yale (2/25)											
CAREER STATISTICS YEAR ERA W-L G/S IP H R ER BB K BAA											
2022		0-0	6/0		Н 2	<b>R</b> 2	<b>ER</b> 2	<b>BB</b> 2	К 5	<b>BAA</b> .154	
SEASO	N HIG	HS							CAI	REER H	IIGHS
IP: 1.0	, three	times				1.0, three times					
<b>H:</b> 2, v	s. S. Al	abama	(3/22)			2, vs. S. Alabama (3/22/22)					
<b>R:</b> 1, t\	vo time	es				1, two times					
ER: 1, 1	two tim	ies								1, two t	times
K: 3. v	s. Yale	(2/25)				3. vs. Yale (2/25/22)					

#### 21 • TRACE BRIGHT RHP

1. two times

RHP

18, vs. Yale (2/25/22)

6-4 • 199 • JR • Montgomery, Ala. • Trinity

- Became the first pitcher to turn in three straight quality starts since Tanner Burns did it twice in 2019
- Held a no-hitter thru 5.1 and struck out a career best eight vs. URI (3/5)

CAREE	R STA	TISTIC	s								
YEAR	ERA	W-L	G/S	IP	н	R	ER	BB	К	BAA	
2020	8.38	1-1	3/3	9.2	10	9	9	7	12	.278	
2021	6.98	4-4	19/11	49.0	53	42	38	18	43	.276	
2022	1.98	2-1	5/5	27.1	17	10	6	10	28	.179	
TOTAL	5.55	7-6	27/19	86.0	80	61	53	35	83	.248	
SEASO	N HIG	HS					CA	REER HI			
IP: 6.0	three	times							6.	D, four ti	
<b>H:</b> 6, vs	5. MTS	U (3/1	3)							6, two ti	
<b>R:</b> 6, vs	s. Ole N	Aiss (3	/19)				7, at Ole Miss (3/21/21)				
ER: 3, t	wo tin	nes					7, at Ole Miss (3/21/21				
K: 8, vs	s. Rhoo	nd (3/!		8, vs. Rhode Island (3/5/22							
BB: 3, 1	wo tir						3, four ti				
PC: 91,	vs. MT	'SU (3,	(13)					91, v	s. MT	SU (3/13	

#### 40 • B. BURKHALTER RHP

6-0 • 204 • JR • Dothan, Ala. • Northview

- Logged a career high 2.2 IP and earned the win vs.
- S. Alabama (3/22) Earned a save or a win in 6 of his first 9 appearancecs
- Named to the NCBWA Stopper of the Year watch list
- Rated by D1 Baseball as the No. 23 relief pitcher

	STATISTICS
CARLER	JIAIIJIICJ

BB: 1. two times

PC: 18, vs. Yale (2/25)

LAREER STATISTILS											
YEAR	ERA	W-L	G/S	IP	н	R	ER	BB	К	BAA	
2020	2.08	0-0	4/0	4.1	6	1	1	3	3	.462	
2021	1.71	1-0	17/0	21.0	14	5	4	16	30	.182	
2022	3.60	3-0	9/0	15.0	9	7	6	1	19	.164	
TOTAL	2.45	4-0	30/0	40.1	29	13	11	20	52	.200	
SEASON HIGHS CAREER HIGH											IGHS
IP: 2.2	, vs. S.	Alaba	ma (3/	22)		2.2, vs. S. Alabama (3/22/22)					
H: 5, v	s. Ole N	Aiss (3	/19)			5, vs. Ole Miss (3/19/22)					
R: 5, v	s. Ole N	Aiss (3	/19)			5, vs. Ole Miss (3/19/22)					
ER: 5, 1	vs. Ole	Miss (	3/19)			5, vs. Ole Miss (3/19/22)					
<b>K:</b> 4, tv	vo tim	es				4, five times					
BB: 1, \	/s. S. A	ia (3/2	2, four times								
<b>PC</b> : 50	, vs. S.	Alaba	ma (3/	22)		50, vs. S. Alabama (3/22/22)					

### 23 • P. CARLSON

- 6-1 170 FR Mobile, Ala. Faith Academy
- Earned his first career win and struck out four in 3.0 innings of relief vs. URI (3/6)

AuburnTigers

7.0

9, vs. Little Rock (3/13/21)

LAREER HIGHS
D, vs. Little Rock (3/13/21)
6, three times
6, at Ole Miss (3/20/21)
5, two times

5, at Arkansas (4/3/21)

91, vs. Little Rock (3/13/21)

54 •	54 • K. LUPELAND LHP									
6-2 • 178 • SO • Mobile, Ala. • Pensacola State										
<ul> <li>2021 NJCAA Third Team All-America and Florida Panhandle Conference Pitcher of the Year</li> <li>Ranked fourth in NJCAA in ERA in 2021</li> </ul>										
CAREER ST	CAREER STATISTICS									
YEAR ERA	W-L	G/S	IP	н	R	ER	BB	к	BAA	
2021* 1.74	7-1	12/8	57.0	43	14	11	16	81	.211	
2022 0.00	0-0	1/1	2.1	5	1	0	2	1	.455	
TOTAL 1.67	7-1	13/9	59.1	48	15	11	18	82		
SEASON HIG	БНS							CA	REER H	IGHS
IP: 2.1, vs. A	labama !	State (	3/1)					7.	0, two t	imes
H: 5, vs. Ala	bama St	ate (3/	'1)		11, at Chipola (3/20/21)					0/21)
<b>R:</b> 1, vs. Alat	ama Sta	ate (3/	1)			4, two times				
ER:			4, vs. Miami-Dade (5/6/21)							

(21) mes /21) 12. at NW FL State (4/30/21) 2, seven times

52, vs. Alabama State (3/1/22)

RHP

LHP

RHP

### 57 • TYLER DRABICK

### 6-2 • 193 • GR • Canton, Ohio • Lipscomb

- Struck out a pair in a scoreless inning vs. Ole Miss (3/18) Earned the win and matched a career best with five
- strikeouts in his Auburn debut vs. Alabama State (3/1) Rated by Baseball America as the No. 94 impact transfer

#### CAREER STATISTICS

K: 1, vs. Alabama State (3/1)

BB: 2, vs. Alabama State (3/1)

PC: 52, vs. Alabama State (3/1)

CAREER STATISTICS											
YEAR	ERA	W-L	G/S	IP	н	R	ER	BB	К	BAA	
2018*	3.52	0-0	11/1	15.1	12	7	6	6	14	.203	
2019*	3.73	1-0	14/0	31.1	20	20	13	15	29	.163	
2020*	11.57	0-1	5/0	4.2	10	6	6	2	3	.435	
2021*	2.81	1-0	23/0	32.0	20	11	10	13	46	.180	
2022	5.79	1-0	5/0	4.2	3	3	3	5	8	.188	
TOTAL	3.89	3-1	58/1	88.0	65	47	38	41	100		
SEASON HIGHS CAREER HIG											

SEASUN HIGHS	LAREER HIGHS
IP: 2.1, vs. Alabama State (3/1)	3.2, vs. Toledo (5/3/19)
H: 1, three times	5, two times
R: 2, vs. S. Alabama (3/22)	5, at Northern Illinois (4/19/19)
ER: 2, vs. S. Alabama (3/22)	5, at Northern Illinois (4/19/19)
K: 5, vs. Alabama State (3/1)	5, four times
BB: 2, vs. Alabama State (3/1)	2, eight times
PC: 46. vs. Alabama State (3/1)	46, vs. Alabama State (3/1/22)

### 14 • BROOKS FULLER

6-3 • 210 • SR • Auburn, Ala. • Auburn

			• • •		,		• •					
CAREE	R STA	TISTIC	S									
YEAR	ERA	W-L	G/S	IP	н	R	ER	BB	к	BAA		
2019	4.50	2-2	20/8	44.0	39	30	22	35	36	.239		
2020	2.25	1-1	3/2	8.0	11	3	2	1	7	.333		
2021	8.50	0-0	16/0	18.0	24	18	17	17	20	.316		
2022 4	40.50	0-0	3/0	1.1	6	6	6	4	2	.600		
TOTAL	5.93	3-3	42/10	71.1	80	57	47	57	65	.284		
SEASON HIGHS CAREEI												
<b>P:</b> 1.0,	vs. Tro	oy (2/2	:3)			6.0, at Texas A&M (4/13/19						
<b>H:</b> 3, vs	. Alaba	ama S	tate (3	1/1)					5	, three		
<b>R:</b> 4, vs	. Alaba	ama S	tate (3	3/1)				5, v	s. Bay	/lor (2/2		
ER: 4, \	/s. Alat	bama	State	(3/1)				5, v	s. Bay	/lor (2/2		
K: 2, vs	. Troy	(2/23)					e	5, vs. (	)le Mi	iss (4/2		
BB: 2, \	vs. Alat	oama	State	(3/1)		4	, at S	outh	Caroli	na (3/3		
PC: 27,	vs. Ala	ibama	State	(3/1)			93,	at Te>	as A8	5M (4/		

### 45 • J. GONZALEZ

6-4 • 230 • SO • Humacao, PR • Leadership CA

- Turned in his second scoreless start and logged a career best 6.2 innings vs. URI (3/5)
- Struck out a career best eight in the outing Rated by Baseball America as the No. 41 college

### prospect for the 2023 MLB Draft

CAREER YEAR 2021	<u>STA</u> ERA	TISTIC W-L								
	ERA	W-L	C/S	10						
2021			u/ J	IP	н	R	ER	BB	К	BAA
	6.17	2-3	21/5	42.1	51	30	29	10	30	.293
2022	1.72	2-0	4/4	15.2	15	3	3	5	15	.273
TOTAL	4.97	4-3	25/9	58.0	66	33	32	15	45	.288
SEASON	I HIGI	IS							CA	REER
IP: 6.2, \	/s. Rh	ode Is	and (	3/5)		6	5.2, vs	. Rho	de Isl	and (3
H: 7, vs.	Yale	(2/26)					8	, vs. K	Centu	:ky (3/
R: 3, vs.	Yale	(2/26)					9, ۱	vs. Mi	ss. St	ate (4
ER: 2, vs	. Yale	2/28	5)				9, ۱	vs. Mi	ss. St	ate (4
K: 8, vs.	Rhod	le Isla	nd (3/!	5)			8, vs	. Rho	de Isl	and (3
<b>BB:</b> 3, vs	. Tex	as Tec	h (2/19	3)				5, at	Arkar	ısas (4
PC: 89, \	/s. Rh	ode Is	and (	3/5)		8	89, vs	. Rho	de Isl	and (3

### 9 • CADE GRANZOW

- 6-3 220 FR Franklin, Tenn. Brentwood Didn't allow a run in his first four appearances
- Pitched a season high 1.2 innings vs. S. Alabama (3/22)

CAREE	R STA	TISTIC	s								
YEAR	ERA	W-L	G/S	IP	н	R	ER	BB	К	BAA	
2022	1.69	0-0	5/0	5.1	5	1	1	1	4	.278	
SEASO	N HIGI	HS							CAI	REER HIC	зHS
IP: 1.2,	vs. S. /	Alaban	na (3/2	2)			1.2, v	s. S. A	labar	na (3/22/	22)
<b>H:</b> 2, v	s. S. Al	abama	(3/22)				2, v	s. S. A	labar	na (3/22/	22)
<b>R:</b> 1, vs	. S. Ala	abama	(3/22)				1, v	s. S. A	labar	na (3/22/	22)
ER: 1, \	/s. S. A	labam	a (3/22	)			1, v	s. S. A	labar	na (3/22/	22)
K: 2, v	s. Rhoc	le Islar	nd (3/5)				2, vs	. Rhoo	le Isl	and (3/5/	22)
BB: 1, \	/s. Yale	2/26	)					1, ۱	/s. Ya	ale (2/26/	22)
PC: 24	vs. S.	Alabar	na (3/2	2)			24, v	s. S. A	labar	na (3/22/	22)

### 43 • CHASE ISBELL

### 6-2 • 198 • JR • Springville, Ala. • Samford

- Made his AU debut and threw a scoreless inning with a
- strikeout vs. S. Alabama (3.22) Coming off partial Tommy John surgery

; ;; ; ;; ;; ;														
CAREER STATISTICS														
YEAR	ERA	W-L	G/S	IP	н	R	ER	BB	К	BAA				
2020*	3.38	1-0	5/0	5.1	3	4	2	7	6	.167				
2021*	2.32	4-2	26/0	31.0	19	9	8	13	44	.173				
2022	0.00	0-0	1/0	1.0	1	0	0	0	1	.250				
TOTAL	2.41	5-2	32/0	37.1	23	13	10	20	51					
SEASO	N HIGI	HS							CA	REER HIGHS				

#### SEASON HIGHS IP: 1.0, vs. S. Alabama (3/22)

H: 1. vs. S. Alabama (3/22) R: FD.

K: 1, vs. S. Alabama (3/22) PC: 18, vs. S. Alabama (3/22)

# 28 • NATE LARUE

#### 6-3 • 217 • JR • Mobile, Ala. • McGill-Toolen

CADEED CTA	TICTICS								
CAREER STA YEAR ERA	W-L	_	IP	н	R	ER	BB	к	BAA
2021 9.00		1/0			1	1	0		
2022 1.69	0-0	5/0	5.1	7	1	1	3	4	.318
TOTAL 2.84	0-0	6/0	6.1	9	2	2	3	5	.346
SEASON HIGI	HS							CA	
IP: 2.0, vs. Ala	abama S	State (	3/1)		2	.0, vs	. Alat	oama !	State (3,
H: 2, two tim								2	2, three
<b>R:</b> 1, vs. MTSI									1, two
ER: 1, vs. MTS						-			1, two
K: 2, vs. Alab									State (3)
BB: 2, vs. Ala									State (3)
<b>PC</b> : 37, vs. Ala	abama s	state	(3/1)		3	/, vs.	Alab	ama s	State (3)
CAREER STA		;							
	GP-GS	AB	R	н	2B	зB		RBI	SB-A
2020 .294	8-3	17	6	5	1	0	0	2	0-0
2021 .219	16-10		8	7	2	0	-	5	0-0
2022 .267	9-3		3	4	1	0	0		0-0
TOTAL .250	33-16	64	17	16	4	0	2	11	0-0
SEASON HIG									REER H
AB: 4, three t									UIC (2/1
R: 1, three tin								4	2, three
11. 1. 6	es								2, two 1, three
	M: /7								
H: 1, four time 2B: 1, vs. Ole I	Miss (3,	(17)							
			(20)						1, two 2, two

### 20 • HAYDEN MULLINS

#### 6-0 • 194 • IR • Gallatin, Tenn. • Hendersonville

- Earned his first career SEC win in a career best 5.0
- innings against No. 1 Ole Miss (3/18)

• R	ated I	by D1	Basel	oall as	s th	e No	. 72 9	SEC p	rosp	ect	
CAREE	R STA	TISTIC	s								
YEAR	ERA	W-L	G/S	IP	н	R	ER	BB	К	BAA	
2020	3.68	1-0	5/0	7.1	4	3	3	6	10	.174	
2021	2.38	2-0	7/0	11.1	10	4	3	4	19	.222	
2022	3.65	2-1	5/2	12.1	7	5	5	9	11	.171	
TOTAL	3.19	5-1	17/2	31.0	21	12	11	19	40	.193	
SEASO	N HIGI	HS							CA	REER HI	GHS
IP: 5.0,	vs. Ol	e Miss	(3/18)				5.0	), vs. (	Dle M	iss (3/18	/22)
H: 2, tv	vo time	es					З, ۱	/s. Lit	tle R	ock (3/14	/21)
R: 3, vs	. OU (2	2/18)								3, two ti	mes
ER: 3, v	s. OU	(2/18)								3, two ti	mes
K: 5, vs	. Rhod	le Islar	nd (3/6	i)				1	B, at I	JAB (3/9	/21)
<b>BB:</b> 4, \	/s. Ole	Miss (	3/18)				4	l, vs. (	Dle M	iss (3/18	/22)
							PC	: 88, י	/s. 01	e Miss (3	/18)
							88	l, vs. (	Dle M	iss (3/18	/22)

#### 47 • TOMMY SHEEHAN LHP

#### 6-0 • 209 • GR • Brielle, N.J. • Notre Dame

- Earned the 3.0-inning save in his first career relief appearances against URI (3/6)
- Earned his first AU win in 3.2 IP vs. MTSU (3/13)
- Rated by D1 Baseball as the No. 34 impact transfer

#### CADEED STATISTICS

RHP

RHP

3.0, at ETSU (5/21/21)

4. at Wofford (4/20/21) 3, at Wofford (4/20/21)

3, at Wofford (4/20/21)

6, at ETSU (5/21/21)

57, at ETSU (5/21/21)

RHP/C

LHP

2, four times

LARE	ERDI	AIIJ	TICS							
YEAR	ERA	W-L	G/S	IP	н	R	ER	BB	К	BAA
2018*	5.74	2-4	14/14	62.2	62	43	40	41	27	.264
2019*	4.58	5-6	15/15	92.1	100	62	47	23	62	.268
2020*	2.70	3-0	4/4	23.1	18	7	7	5	22	.202
2021*	6.75	0-1	2/2	8.0	10	6	6	5	10	.303
2022	4.05	1-0	5/2	13.1	11	6	6	7	11	.229
TOTAL	4.78	11-11	40/37	199.2	201	124	106	81	132	
SEAS	ON H	GHS							CAR	EER HIGH
IP: 3.2	vs. M	TSU (3	/13)						9.	0, two tim
H: 5, v:	s. Ole M	Aiss (3	/19)			13	3, vs.	North	Carol	ina (4/13/1
		1. 17	(40)						<b>C</b> 1	· / / / / / / /

#### R: 3, vs. Ole Miss (3/19) 11, vs. North Carolina (4/13/19) ER: 3, vs. Ole Miss (3/19) 8. vs. North Carolina (4/13/19) K: 5, vs. Rhode Island (3/6) 9, at UAB (2/14/20) BB: 3, vs. Troy (2/23) 6, vs. Purdue (2/24/18) PC: 52, vs. MTSU (3/13) 112. vs. North Carolina (4/13/19)

#### 29 • CARSON SKIPPER LHP

6-2 • 211 • SR • Trussville, Ala. • Hewitt-Trussville

- Turned in 4.0 scoreless and earned the win in the series opener against URI (3/4)
- Pitched a career high 5.2 IP in the series opener against Middle Tennessee (3/11)
- Named to the NCBWA Stopper of the Year watch list for the second straight season

#### **CAREER STATISTICS**

YEAR	ERA	W-L	G/S	IP	н	R	ER	BB	К	BAA
2019	7.46	3-3	17/8	35.0	45	33	29	23	38	.306
2020	1.00	0-0	7/0	9.0	5	1	1	3	12	.167
2021	4.25	2-2	19/0	29.2	29	16	14	9	37	.248
2022	1.65	1-0	5/0	16.1	14	8	3	3	16	.222
TOTAL	4.70	6-5	48/8	90.0	93	58	47	38	103	.261
SEAS	ол ні	GHS							CAR	EER H
IP: 5.2	. vs. M	TSU (3	/11)					5.2.	vs. M1	SU (3.

IP: 5.2, vs. MTSU (3/11)	5.2, vs. MTSU (3/11/22)
H: 6, vs. MTSU (3/11)	6, vs. MTSU (3/11/22)
R: 5, vs. Ole Miss (3/17)	5, three times
ER: 2, vs. MTSU (3/11)	5, vs. Arkansas (4/5/19)
K: 4, three times	8, vs. AAMU (2/19/19)
BB: 2, vs. Yale (2/26)	4, at Georgia Tech (4/16/19)
PC: 71, vs. MTSU (3/11)	78, vs. Arkansas (4/5/19)

#### 32 • CARSON SWILLING RHP

5-11 • 196 • SO • Smiths Station, Ala. • Smiths D'A de al 1.1.1.2.4 . . .

•	Pitched a season-nigh 3.1 scoreless innings and struck
	out four vs. Ole Miss (3/17)


CARE	ER ST	ATIS	TICS								
YEAR	ERA	W-L	G/S	IP	н	R	ER	BB	к	BAA	
2021	3.34	1-2	21/0	29.2	28	15	11	14	33	.248	
2022	3.48	0-2	7/0	10.1	6	4	4	8	13	.171	
TOTAL	3.38	1-4	28/0	40.0	34	19	15	22	46	.230	
SEAS	ол ні	GHS						1	CARI	EER HI	IGHS
IP: 3.1,	vs. Ole	e Miss	(3/17)				3.2	2, at L	ipsco	mb (3/1	16/21
H: 2, th	nree tir	nes						5, a	at Geo	orgia (5,	/1/21
<b>R:</b> 2, vs	5. S. Al	abama	a (3/22	)					3	, three t	time
ER: 2, \	/s. S. A	labarr	1a (3/2	2)						3, two f	time
K: 4, vs	s. Ole N	Aiss (3	/17)					5, a	at Geo	orgia (5,	/1/21
BB: 2, 1	three t	imes								3, two	times
PC: 58,	vs. Ol	e Miss	(3/17)					67, a	at Geo	orgia (5,	/1/21

### 22 • GARRETT WADE

6-3 • 199 • R-JR • Hartselle, Ala. • Hartselle Made his first annearance since March 2020 vs. TTU

LHP

• 1	viaue i	IIS III:	er aht	Jearai	ice	SIIIC	e Ma		020	vs. ITU	
CARE	ER ST	ATIS	TICS								
YEAR	ERA	W-L	G/S	IP	н	R	ER	BB	К	BAA	
2019	4.86	3-0	15/7	33.1	33	23	18	27	41	.260	
2020	0.00	0-0	4/0	4.0	1	0	0	4	5	.100	
2022	10.80	0-0	4/0	1.2	0	2	2	3	3	.000	
TOTA	4.62	3-0	23/7	39.0	34	25	20	34	49	.239	
SEASON HIGHS CAREER HIGHS											
IP: 1.0	, vs. UA	B (3/2	)			5.0, two tim					
H:									6, vs.	JSU (4/9	
<b>R:</b> 1, t	wo time	25							5, vs.	JSU (4/9	
ER: 1,	two tim	ies							5, vs.	JSU (4/9	
<b>K:</b> 1, tl	nree tim	ıes								8, two t	
BB: 2,	vs. Tex	as Tec	h (2/19	<del>)</del> )			5	i, vs. A	labaı	ma (3/28	
PC: 15	, vs. Tex	as Te	:h (2/1	9)		91	, at S	outh /	Alaba	ma (3/12	



@AUBURNBASEBALL

## **PITCHING CAREERS**

	CHASE ALLSOP	JUA	REE			MR	ANU					
<u> 2022 -</u>	FRESHMAN YEAR											
Date	Opp (Res.)	DEC	QS	IP	Н	R	ER	BB	SO	HR	ERA	NP
2/20	vs. Kansas State (W, 12-1)	-	-	1.0	0	0	0	0	3	0	0.00	14
2/25	YALE (W, 9-0)	-	-	1.0	0	0	0	2	2	0	0.00	25
3/2	UAB (W, 16-1)	-	-	1.0	0	0	0	1	2	0	0.00	20
3/9	vs. Tennessee Tech (W, 4-3)	-	-	2.0	2	0	0	1	З	0	0.00	39
3/13	MIDDLE TENNESSEE-G1 (W, 10-7	7) -	-	1.1	З	1	0	1	3	0	0.00	35
3/18	#1 OLE MISS (W, 19-5)	-	-	1.1	2	4	2	2	2	1	2.35	49

# JOHN ARMSTRONG'S CAREER APPEARANCES

JUHN ARMSTRU		LAR	CER.	API	- 24	ARAI	NUE	2			
FRESHMAN YEAR											
Opp (Res.)	DEC	QS	IP	Н	R	ER	BB	SO	HR	ERA	NP
vs. Oklahoma (L, O-3)	-	-	1.0	0	0	0	0	1	0	0.00	8
vs. #12 Texas Tech (W, 2-1)	-	-	0.2	0	0	0	1	0	0	0.00	13
YALE (W, 9-0)	-	-	0.2	0	0	0	0	2	0	0.00	9
YALE-G2 (L, 4-5 [10])	-	-	0.2	1	0	0	0	1	0	0.00	12
ALABAMA STATE (W, 13-7)	-	-	0.2	1	0	0	0	2	0	0.00	16
vs. Tennessee Tech (W, 4-3)	-	-	0.1	1	0	0	0	1	0	0.00	5
MIDDLE TENNESSEE (L, 8-10)	-	-	0.1	0	З	0	2	1	0	0.00	18
#1 OLE MISS (L, 6-13)	-	-	0.0	2	3	2	2	0	0	4.15	19
vs. South Alabama (W, 13-12)	-	-	0.1	0	0	0	0	0	0	3.86	4
	FRESHMAN YEAR Opp (Res.) vs. Oklahoma (L, 0-3) vs. #12 Texas Tech (W, 2-1) YALE (W, 9-0) YALE-G2 (L, 4-5 [10]) ALABAMA STATE (W, 13-7) vs. Tennessee Tech (W, 4-3) MIDDLE TENNESSEE (L, 8-10) #1 OLE MISS (L, 6-13)	FRESHMAN YEAR           Opp (Res.)         DEC           vs. Oklahoma (L, 0-3)         -           vs. #12 Texas Tech (W, 2-1)         -           YALE (W, 9-0)         -           YALE-G2 (L, 4-5 [10])         -           ALABAMA STATE (W, 13-7)         -           vs. Tennessee Tech (W, 4-3)         -           MIDDLE TENNESSEE (L, 8-10)         -           #1 0LE MISS (L, 6-13)         -	FRESHMAN YEAR           Opp (Res.)         DEC         QS           vs. Oklahoma (L, 0-3)         -         -           vs. #12 Texas Tech (W, 2-1)         -         -           YALE (W, 9-0)         -         -           YALE-G2 (L, 4-5 [10])         -         -           ALABAMA STATE (W, 13-7)         -         -           MIDDLE TENNESSEE (L, 8-10)         -         -           #1 0LE MISS (L, 6-13)         -         -	FRESHMAN YEAR           Opp (Res.)         DEC         QS         IP           vs. Oklahoma (L, 0-3)         -         -         1.0           vs. #12 Texas Tech (W, 2-1)         -         -         0.2           YALE (W, 9-0)         -         -         0.2           YALE-G2 (L, 4-5 [10])         -         -         0.2           ALABAMA STATE (W, 13-7)         -         0.2           vs. Tennessee Tech (W, 4-3)         -         0.1           MIDDLE TENNESSEE (L, 8-10)         -         0.1           #1 0LE MISS (L, 6-13)         -         0.0	FRESHMAN YEAR           Opp (Res.)         DEC         QS         IP         H           vs. 0klahoma (L, 0-3)         -         -         1.0         0           vs. tl2 Texas Tech (W, 2-1)         -         -         0.2         0           YALE (W, 9-0)         -         -         0.2         1           YALE-G2 (L, 4-5 [10])         -         -         0.2         1           ALABAMA STATE (W, 13-7)         -         0.1         1           MIDDLE TENNESSEE (L, 8-10)         -         0.1         0           #1 0LE MISS (L, 6-13)         -         0.0         2	FRESHMAN YEAR           Opp (Res.)         DEC         QS         IP         H         R           vs. Oklahoma (L, 0-3)         -         -         1.0         0         0           vs. Oklahoma (L, 0-3)         -         -         0.2         0         0           vs. #12 Texas Tech (W, 2-1)         -         -         0.2         0         0           YALE (W, 9-0)         -         -         0.2         1         0           YALE-G2 (L, 4-5 [10])         -         -         0.2         1         0           ALABAMA STATE (W, 13-7)         -         -         0.2         1         0           vs. Tennessee Tech (W, 4-3)         -         -         0.1         1         0           MIDDLE TENNESSEE (L, 8-10)         -         -         0.1         0         3           #10LE MISS (L, 6-13)         -         -         0.0         2         3	FRESHMAN YEAR           Opp (Res.)         DEC         QS         IP         H         R         R           vs. Oklahoma (L, 0-3)         -         -         1.0         0         0         0           vs. Oklahoma (L, 0-3)         -         -         1.0         0         0         0           vs. Oklahoma (L, 0-3)         -         -         0.2         0         0         0           vs. #12 Texas Tech (W, 2-1)         -         -         0.2         0         0         0           YALE (W, 9-0)         -         -         0.2         1         0         0           YALE-G2 (L, 4-5 [10])         -         -         0.2         1         0         0           ALABAMA STATE (W, 13-7)         -         -         0.1         1         0         0           Ws. Tennessee Tech (W, 4-3)         -         -         0.1         1         0         0           MIDDLE TENNESSEE (L, 8-10)         -         -         0.0         2         3         2	FRESHMAN YEAR           Opp (Res.)         DEC         QS         IP         H         R         ER         BB           vs. Oklahoma (L, 0-3)         -         -         1.0         0         0         0         0           vs. Atl2 Texas Tech (W, 2-1)         -         -         0.2         0         0         0         0         0         0           YALE (W, 9-0)         -         -         0.2         1         0         0         0         0           YALE-G2 (L, 4-5 [10])         -         -         0.2         1         0         0         0           ALABAMA STATE (W, 13-7)         -         -         0.2         1         0         0         0           ws. Tennessee Tech (W, 4-3)         -         -         0.1         1         0         0         0           MIDDLE TENNESSEE (L, 8-10)         -         -         0.1         0         3         0         2         4	Opp (Res.)         DEC         QS         IP         H         R         ER         BB         SO           vs. Oklahoma (L, 0-3)         -         -         1.0         0         0         0         1         0           vs. #12 Texas Tech (W, 2-1)         -         -         0.2         0	FRESHMAN YEAR           Opp (Res.)         DEC         QS         IP         H         R         R         BB         SO         HR           vs. Oklahoma (L, 0-3)         -         -         1.0         0         0         0         1         0           vs. #12 Texas Tech (W, 2-1)         -         -         0.2         0         0         1         0           YALE (W, 9-0)         -         -         0.2         1         0         0         1         0           YALE-G2 (L, 4-5 [10])         -         -         0.2         1         0         0         1         0           ALABAMA STATE (W, 13-7)         -         0.2         1         0         0         1         0           Ws. Tennessee Tech (W, 4-3)         -         -         0.1         1         0         0         1         0           MIDDLE TENNESSEE (L, 8-10)         -         -         0.1         3         2         1         0           #1 0LE MISS (L, 6-13)         -         -         0.0         2         3         2         0         0	FRESHMAN YEAR         DEC         QS         IP         H         R         R         BB         SO         HR         ERA           vs. Oklahoma (L, 0-3)         -         -         1.0         0         0         0         1         0         0.00           vs. Oklahoma (L, 0-3)         -         -         1.0         0         0         0         1         0         0.00           vs. #12 Texas Tech (W, 2-1)         -         -         0.2         0         0         1         0         0.00           YALE (W, 9-0)         -         -         0.2         1         0         0         1         0         0.00           YALE-G2 (L, 4-5 [10])         -         -         0.2         1         0         0         1         0         0.00           ALABAMA STATE (W, 13-7)         -         0.2         1         0         0         1         0         0.00           ws. Tennessee Tech (W, 4-3)         -         -         0.1         1         0         0.00           MIDDLE TENNESSEE (L, 8-10)         -         -         0.1         0         3         2         1         0         0.00 <tr< td=""></tr<>

#### JORDAN ARMSTRONG'S CAREER APPEARANCES

\*-Starter

2019 - FRESHMAN YEAR AT CHATTAHOOCHEE VALLEY

<u> 2019 -</u>	FRESHMAN YEAR AT CHATTAHO	DOCHI	EE V	ALLE	ΞY							
Date	Opp (Res.)	DEC	QS	IP	Н	R	ER	BB	SO	HR	ERA	NP
2/2	*vs. Gordon State (L, 2-6)	L	-	4.0	3	6	5	4	2	1	11.25	
2/9	*at Pensacola State (W, 9-3)	W	-	5.2	7	3	2	1	9	0	6.52	
2/15	ABRAHAM BALDWIN (W, 11-7)	-	-	2.0	2	2	2	1	2	0	6.94	
2/22	at Tallahassee (W, 6-4)	W	-	4.1	5	1	1	2	4	0	5.63	
3/5	GORDON STATE (L, 2-12)	-	-	1.0	1	0	0	0	2	0	5.29	
3/5	*at Wallace-Selma (W, 7-4)	W	Х	7.0	4	З	З	2	5	0	4.88	
3/16	*ENTERPRISE STATE (W, 10-2)	W	-	5.0	2	1	0	1	6	0	4.03	
3/23	at Lawson State (L, 1-6)	-	-	3.0	2	1	1	0	2	0	3.94	
3/30	*at Coastal Alabama-BM (W, 9-8	3) -	-	5.0	11	З	1	2	2	0	3.65	
4/7	*at Coastal Alabama-BR (L, 2-3)	L	Х	6.1	8	3	З	2	9	2	3.74	
4/12	*at Coastal Alabama-MO (L, 1-2)	L	Х	6.0	2	2	1	2	7	0	3.47	
4/20	*BISHOP STATE (W, 3-2)	W	Х	6.0	2	2	2	2	7	0	3.42	
4/27	*WALLACE-DOTHAN (W, 4-0)	W	Х	7.0	3	0	0	3	3	0	3.03	
5/4	*LURLEEN B. WALLACE (W, 12-2	) W	-	3.0	2	0	0	3	3	0	2.89	
5/10	*at Wallace State (W, 7-2)	W	Х	6.0	5	2	2	2	7	0	2.90	
5/15	*vs. Lurleen B. Wallace (W, 9-8)	-	-	3.0	4	3	3	1	5	1	3.15	
5/27	*vs. Central Arizona (L, 2-10)	L	-	4.2	7	6	2	1	2	0	3.19	
- /												
2020 -	SOPHOMORE YEAR AT CHATTA	HOOC	HF \	/AI I	FΥ							
Date	Opp (Res.)	DEC			H	R	ER	BB	SO	HR	ERA	NP
2/1	*at LaGrange (W, 11-5)	-	-	4.0	8	3	2	0	6	0	4.50	
2/8	*vs. St. Johns River State (L, 1-2)	L	-	5.0	6	2	2	1	8	0	4.00	
2/15	*SNEAD STATE (L, 1-4)	Ĺ	-	6.0	7	4	4	0	9	1	4.80	
2/22	*at Tallahassee (W, 7-1)	Ŵ	Х	7.0	4	1	0	0	9	0	3.27	
2/29	*at Gordon State (L, 5-6)		-	6.0	6	5	2	3	3	0	3.21	
3/8	*COASTAL ALABAMA-BM (W, 1-0)	w	Х	7.0	3	0	0	0	6	0	2.57	
5,0			~	/.0	5		0	Ũ		Ŭ	2.57	
2021 -	JUNIOR YEAR AT CHATTAHOOCH	F VA	IIF)	/								
Date	Opp (Res.)	DEC		IP	н	R	ER	BB	SO	HR	ERA	NP
2/2	*GORDON STATE (W, 7-2)	-	-	1.0	0	0	0	1	2	0	0.00	
2/4	*CALHOUN (W, 10-0)	W	-	4.0	1	0	0	1	4	0	0.00	
2/19	*vs. John A. Logan (W, 8-2)	W	-	5.0	3	2	1	0	7	0	0.90	
2/25	*at Snead State (W, 13-5)	W	-	4.0	4	4	4	4	6	1	3.21	
3/6	*at Coastal Alabama-Mo (W, 1-0		Х	7.0	3	0	0	1	6	0	2.14	
3/13	*at Wallace-Selma (W, 14-1)	Ŵ	_	5.0	2	1	0	2	4	0	1.73	
3/20	*COASTAL ALABAMA-BR (W, 4-1)		Х	7.0	5	1	1	1	10	Ő	1.64	
3/27	*at Coastal Alabama-BM (L, 3-4)		-	5.0	6	3	2	3	3	0	1.89	
4/3	*ENTERPRISE STATE (W, 5-0)	w	Х	7.0	4	0	0	0	8	0	1.60	
4/11	*LURLEEN B. WALLACE (W, 4-3		X	6.0	4	3	2	0	8	Ő	1.76	
4/18	*vs. Bishop State (W, 10-0)	w	-	5.0	2	0	0	0	5	0	1.61	
4/29	*WALLACE-DOTHAN (W, 8-3)	Ŵ	Х	7.0	4	3	1	1	7	0	1.57	
5/8	*at Coastal Alabama-Mo (W, 14-6)	Ŵ	-	8.0		6	2	1	, 9	0	1.65	
5/0				0.0	10	0	2		2	0	1.05	
2022 -	SENIOR YEAR											
Date	Opp (Res.)	DEC	QS	IP	Н	P	ER	RR	SO	HD	ERA	NP
2/18	vs. Oklahoma (L, 0-3)	-		4.0	1	0	0	2	5	0	0.00	64
2/25	*YALE (W, 9-0)	W	_	5.1	4	0	0	0	11	0	0.00	73
3/4	*RHODE ISLAND (W, 7-2)	-	-	3.0	4	2	2	2	3	1	1.46	70
3/11	*MIDDLE TENNESSEE (L, 8-10)	L	_	0.2	4	4	4	1	0	0	4.15	28
3/19	#1 OLE MISS (L, 2-15)	-	_	1.1	4	1	1	0	3	0	4.40	32
5/15		-	-	1.1	4	1	1	U	L	0	4.40	22

MASON BARNETT'S CAREER APPEARANCES

2020	- FRESHMAN YEAR	1 30			1.	LA	RAI	UCL.	2			
Date		DEC	٥c	п	ц	п	ER	DD	c۵	HR	ERA	NP
2/15	ILLINOIS-CHICAGO (W, 7-3)	-	-	1.0	4	3	3	1		0	27.00	32
2/15		2	-		4			0		0	13.50	10
	OAKLAND (W, 17-1) ALABAMA A&M (W, 10-0)	-	-	1.0 1.0		0	0 0	1		0	9.00	10
2/25		-	-		-	-		1	-	-		
3/1	WRIGHT STATE (W, 6-0)			1.0		0	0			0	6.75	21
3/8	CHICAGO STATE (W, 9-0)	-	-	1.0	1		0	0	3	0	5.40	19
3/10	GEORGIA TECH (L, 2-6)	-	-	2.2	0	1	0	0	5	0	3.52	35
2021 -	SOPHOMORE YEAR											
Date	Opp (Res.)	DEC	QS	IP	Н	R	ER	BB	SO	HR	ERA	NP
2/21	*PRESBYTERIAN (W, 2-1 [10])	-	-	4.0	3	0	0	2	4	0	0.00	65
2/26	vs. #25 Oklahoma (L, 3-4 [10])	-	-	1.1	2	1	1	3	1	0	1.69	42
3/6	*#18 BOSTON COLLEGE (W, 16-1	) W	-	5.1	2	1	0	2	3	0	0.84	75
3/13	*LITTLE ROCK (W, 6-0)	Ŵ	Х	7.0	2	0	0	1	9	0	0.51	91
3/20	*at #4 Ole Miss (L, 5-6)	L	-	3.0	5	6	4	2	4	0	2.18	72
3/27	*KENTUCKY (L, 6-7)	-	_	5.1	6	5	5	0	8	2	3.46	84
4/1	at #1 Arkansas (W, 2-1)	S	_	1.0	0	0	0	1		0	3.33	15
4/3	at #1 Arkanass (U, 5-6 [10])	-	_	1.2	2	1	1	5	0	0	3.45	45
4/11	#4 MISSISSIPPI STATE (L, 10-19)		-	2.0	4	2	2	0	1	0	3.82	33
		, - L	-	2.0	4	2	2	2	1	0	3.82 4.22	33 34
4/17	at Alabama (L, 9-10)		-									
4/21	*JAX STATE (W, 8-7 [10])	-	-	1.0	0	0	0	0	1	0	4.09	14
4/25	#10 FLORIDA (L, 4-6)	L	-	3.0	2	1	0	0	4	0	3.75	42
4/29	at #20 Georgia (L, 0-4)	-	-	1.0	2	2	2	1		1	4.14	24
5/6	LSU (L, 3-8)	-	-	1.0	2	1	1	0	2	0	4.26	18
5/15	TEXAS A&M (L, 9-11)	-	-	2.0	1	3	3	1		0	4.72	36
5/22	at Missouri (L, 6-7)	L	-	0.0	2	3	3	1	0	0	5.40	14
2022 -	- JUNIOR YEAR											
	Opp (Res.)	DEC	QS	IP	Н	R	ER	BB	SO	HR	ERA	NP
2/20	vs. Kansas State (W, 12-1)	-	-	1.0	0	0	0	1		0	0.00	13
2/23	TROY (W, 13-1)	-	-	1.0	0	0	0	0	0	0	0.00	6
2/26	YALE-G1 (W, 4-3)	-	-	1.0	1	0	0	1		0	0.00	20
3/2	*UAB (W, 16-1)	W	-	5.0	2	1	1	0	8	0	1.12	66
3/9	*vs. Tennessee Tech (W, 4-3)	••		4.2		3	2	2		0	2.13	88
3/17	*#1 OLE MISS (L, 6-13)	L	-	3.0	6	5	5	2	6	2	4.60	64
3/22	*vs. South Alabama (W, 13-12)	-	_	1.0	4	3	3	1		0	5.94	39
J/22	vs. 500(11 Alabailla (vv, 15-12)	_	-	1.0	4	J	J	'		U	J.J4	77
	BEN BOSSE'S	5 CAR	EER	APP	ΡEA	RA	NCE	<u>S</u>				
	- FRESHMAN YEAR	DEC	~~			-			~~		<b>FR</b> 4	
Date		DEC								HR	ERA	NP
2/25	YALE (W, 9-0)	-	-	1.0	0	0	0	0	3	0	0.00	18
2/26	YALE-G2 (L, 4-5 [10])	-	-	0.0	0	1	1	1		0	9.00	5
3/2	UAB (W, 16-1)	-	-	1.0	0	0	0	1	-	0	4.50	9
3/5	RHODE ISLAND-G2 (W, 16-0)	-	-	1.0	0	0	0	0	1	0	3.00	8
3/13	MIDDLE TENNESSEE-G2 (L, 3-4)	-	-	0.2	0	0	0	0	0	0	2.45	1
3/22	vs. South Alabama (W, 13-12)	-	-	0.1	2	1	1	0	1	0	4.50	13
	TRACE BRIGHT	''S CA	REE	RA	PPE	AR		ES				
2020	- FRESHMAN YEAR											
	Opp (Res.)	DEC	05	IP	н	R	ER	BR	so	HR	ERA	NP
2/19	*OAKLAND (W, 17-1)	W		3.0	2	1		1		1	3.00	59
2/15			_	1.0							5.00	20

2/26	*ALABAMA A&M (W, 12-6)	-	-	4.2	З	4	4	3	6	0	5.87	80
3/11	*WOFFORD (L, 3-4)	L	-	2.0	5	4	4	З	0	0	8.38	50
2021 -	SOPHOMORE YEAR											
Date	Opp (Res.)	DEC	QS	IP	Н	R	ER	BB	SO	HR	ERA	NP
2/19	PRESBYTERIAN (W, 14-3)	-	-	1.0	2	0	0	0	2	0	0.00	28
2/23	*ALABAMA A&M (W, 18-2 [7])	W	-	4.0	2	2	1	0	7	0	1.80	55
2/28	*vs. Texas A&M (W, 6-1)	W	Х	6.0	3	0	0	2	1	0	0.82	86
3/7	*#18 BOSTON COLLEGE (L, 9-11 [10	)]) -	-	5.0	3	1	1	1	3	0	1.12	69
3/14	*LITTLE ROCK (L, 6-12)	L	-	4.1	5	6	6	0	5	2	3.54	74
3/21	*at #4 Ole Miss (L, 11-19)	L	-	1.1	4	7	7	3	2	0	6.23	53
3/26	KENTUCKY (L, 6-8 [10])	-	-	3.0	5	4	4	2	2	2	6.93	58
4/2	at #1 Arkansas (L, 5-6)	-	-	1.0	З	З	З	0	2	0	7.71	24
4/3	at #1 Arkansas (L, 5-6 [10])	L	-	0.2	2	1	1	1	0	0	7.86	11
4/10	#4 MISSISSIPPI STATE (L, 2-7)	-	-	3.1	1	1	1	1	3	1	7.28	38
4/13	*at #20 Georgia Tech (W, 7-3)	W	-	4.0	З	2	2	1	1	1	6.95	39
4/17	at Alabama (L, 9-10)	-	-	1.2	2	2	2	1	3	1	7.13	38
4/20	*SAMFORD (W, 6-4)	-	-	1.0	1	2	2	1	2	1	7.43	19
4/23	#10 FLORIDA (L, 2-4)	L	-	1.1	1	2	2	2	2	0	7.65	32
5/1	*at #20 Georgia (W, 9-7)	W	-	2.0	2	2	2	2	2	0	7.71	42
5/7	*LSU (L, 6-9)	-	-	1.1	2	2	1	0	0	0	7.68	20
5/12	at Samford (L, 1-6)	-	-	0.2	1	2	2	1	1	1	7.99	22
5/16	*TEXAS A&M (W, 5-4)	-	-	4.0	6	З	1	0	3	1	7.49	74
5/22	*at Missouri (L, 6-7)	-	-	3.1	5	0	0	0	2	0	6.98	40
2022 -	JUNIOR YEAR											
Date	Opp (Res.)	DEC	QS	IP	Н	R	ER	BB	SO	HR	ERA	NP
2/20	*vs. Kansas State (W, 12-1)	W	-	5.0	2	1	0	2	5	0	0.00	75
2/26	*YALE-G2 (L, 4-5 [10])	-	Х	6.0	З	0	0	3	6	0	0.00	83
3/5	*RHODE ISLAND-G2 (W, 12-0)	W	Х	6.0	1	0	0	0	8	0	0.00	78
3/13	*MIDDLE TENNESSEE-G2 (L, 3-4	l) -	Х	6.0	6	3	З	З	4	0	1.17	91
3/19	*#1 OLE MISS (L, 2-15)	Ĺ	-	4.1	5	6	3	2	5	0	1.98	82
-	• • •											



11





### BLAKE BURKHALTER'S CAREER APPEARANCES

	- FRESHMAN YEAR	ERS										
	Opp (Res.)		nc	IP	ц	D	FD	BB	s٥	μр	ERA	NP
2/15	ILLINOIS-CHICAGO (W, 7-3)	DEC	<u><u></u><u></u><u></u><u></u><u></u><u></u><u></u><u></u><u></u><u></u><u></u><u></u><u></u><u></u><u></u><u></u><u></u><u></u><u></u></u>	1.0	1	0	0	1	1	0	0.00	14
		2	-	1.0	3	1	1	1	0	0	4.50	20
2/23	UCF (L, 2-12)	-	-									
2/26	ALABAMA A&M (W, 12-6)	-	-	1.1	1	0	0	1	2	0	2.70	23
3/8	CHICAGO STATE (W, 9-0)	-	-	1.0	1	0	0	0	0	0	2.08	8
2024												
	SOPHOMORE YEAR											
	Opp (Res.)	DEC	QS	IP	Н		ER		50		ERA	NP
2/20	PRESBYTERIAN (W, 6-1)	-	-	1.0	2	0	0	1	1	0	0.00	25
2/24	ALABAMA A&M (W, 33-0)	-	-	1.0	0	0	0	0	2	0	0.00	19
2/28	vs. Texas A&M (W, 6-1)	-	-	1.0	0	0	0	1	0	0	0.00	11
3/7	#18 BOSTON COLLEGE (L,9-11 [10])	) -	-	2.1	0	0	0	1	3	0	0.00	35
3/13	LITTLE ROCK (W, 6-0)	-	-	2.0	2	0	0	1	4	0	0.00	34
3/16	at Lipscomb (W, 9-7)	-	-	0.2	2	2	1	2	2	1	1.12	25
3/20	at #4 Ole Miss (L, 5-6)	-	-	1.0	0	0	0	2	0	0	1.00	18
3/27	KENTUCKY (L, 6-7)	-	-	1.2	1	1	1	1	3	1	1.69	22
4/2	at #1 Arkansas (L, 5-6)	-	-	0.2	0	0	0	1	0	0	1.59	19
4/11	#4 MISSISSIPPI STATE (L, 10-19)	-	-	0.1	0	0	0	2	1	0	1.54	14
4/21	JAX STATE (W, 8-7 [10])	-	-	2.0	1	1	1	0	2	1	1.98	31
5/1	at #20 Georgia (W, 9-7)	-	-	1.0	1	0	0	1	1	0	1.84	21
5/7	LSU (L, 6-9)	-	-	0.2	0	0	0	0	1	0	1.76	8
5/12	at Samford ()	-	-	1.0	1	1	1	2	1	0	2.20	27
5/15	TEXAS A&M (L, 9-11)	-	-	0.2	0	0	0	0	1	0	2.12	8
5/18	NORTH ALABAMA (W, 14-6)	w	_	2.1	3	0	0	1	4	0	1.86	48
5/22	at Missouri (L, 6-7)	-	-	1.2	1		0	0	4	0	1.71	31
5/22		-	-	1.2		U	U	U	4	U	1.71	51
2022												
	- JUNIOR YEAR	DEC	05		D.	P	ED	pp	c 0	υr		ND
	Opp (Res.)	DEC	QS -		H		ER		<u>50</u>		ERA	NP 1C
2/19	vs. #12 Texas Tech (W, 2-1)	S		2.0		0	0	0	1	0	0.00	16
2/26	YALE-G1 (W, 4-3)	W	-	2.0		0	0	0	2	0	0.00	21
3/1	ALABAMA STATE (W, 13-7)	-	-	1.1		1	1	0	2	0	1.69	21
3/4	RHODE ISLAND (W, 7-2)	S	-	2.0		0	0	0	4	0	1.23	26
3/9	vs. Tennessee Tech (W, 4-3)	W	-	1.1		0	0	0	4	0	1.04	19
3/13	MIDDLE TENNESSEE-G1 (W, 10-7	') S	-	2.0		0	0	0	2	0	0.84	34
3/13	MIDDLE TENNESSEE-G2 (L, 3-4)	-	-	1.0		0	0	0	0	0	0.77	21
3/19	#1 OLE MISS (L, 2-15)	-	-	0.2		5	5	0	1	3	4.38	19
3/22	vs. South Alabama (W, 13-12)	W	-	2.2	1	1	0	1	3	0	3.60	50
	PARKER CARLSO	N'S	CAR	EER /	API	PEA	ARA	NCE	5			
<u> 2022 -</u>	- FRESHMAN YEAR											
Date	Opp (Res.)	DEC	QS	IP	Н	R	ER	BB	SO	HR	ERA	NP
2/23	TROY (W, 13-1)	-	-	1.0	0	0	0	0	1	0	0.00	8
2/26	YALE-G2 (L, 4-5 [10])	-	-	1.0	2	1	1	0	1	1	4.50	17
2/26 3/6	YALE-G2 (L, 4-5 [10]) RHODE ISLAND (W, 14-1)	w	-	1.0 3.0		1 1	1 1	0 1	1 4	1 1	4.50 3.60	17 40
		W	-		2							
3/6	RHODE ISLAND (W, 14-1)	W	-	3.0	2	1	1	1	4	1	3.60	40
3/6	RHODE ISLAND (W, 14-1)	W ') -	-	3.0 0.2	2 3	1 3	1 3	1 0	4 2	1	3.60	40
3/6 3/13	RHODE ISLAND (W, 14-1) MIDDLE TENNESSEE-G1 (W, 10-7	W ') - ND'S	- - CAF	3.0 0.2	2 3	1 3	1 3	1 0	4 2	1	3.60	40
3/6 3/13	RHODE ISLAND (W, 14-1) MIDDLE TENNESSEE-G1 (W, 10-7 <u>KONNER COPELA</u> FRESHMAN YEAR AT PENSACOL	W ') - ND'S	- - <u>CAF</u> ATE	3.0 0.2 REER	2 3 <b>AP</b>	1 3	1 3	1 0	4 2	1 1	3.60	40
3/6 3/13 <u>2021 -</u>	RHODE ISLAND (W, 14-1) MIDDLE TENNESSEE-G1 (W, 10-7 <u>KONNER COPELA</u> FRESHMAN YEAR AT PENSACOL	W ') - <u>ND'S</u> A ST/	- - <u>CAF</u> ATE	3.0 0.2 REER	2 3 <b>AP</b> H	1 3	1 3 <b>ARA</b>	1 0	4 2 <b>5</b>	1 1	3.60 7.94	40 24
3/6 3/13 <u>2021 -</u> Date	RHODE ISLAND (W, 14-1) MIDDLE TENNESSEE-G1 (W, 10-7 KONNER COPELA FRESHMAN YEAR AT PENSACOL Opp (Res.)	W ) - <u>ND'S</u> <u>A ST/</u> <u>DEC</u> -	- - <u>CAF</u> ATE QS	3.0 0.2 REER	2 3 <b>AP</b> H 2	1 3 PE	1 3 <b>ARA</b> ER	1 0 NCE BB	4 2 <u>:</u> 5 50	1 1 HR	3.60 7.94 ERA	40 24
3/6 3/13 <u>2021 -</u> <u>Date</u> 1/22 1/30	RHODE ISLAND (W, 14-1) MIDDLE TENNESSEE-G1 (W, 10-7 <u>KONNER COPELA</u> FRESHMAN YEAR AT PENSACOL. Opp (Res.) vs. Seminole State (L, 6-7) vs. Coastal Alabama - Br (W, 4-0	W ) - <u>ND'S</u> <u>A ST/</u> <u>DEC</u> -	- - <u>CAF</u> <u>ATE</u> QS -	3.0 0.2 REER IP 3.0	2 3 <b>AP</b> H 2 0	1 3 PE R 0	1 3 <b>AR</b> <u>ER</u> 0	1 0 NCE BB 1	4 2 <u>50</u> 2	1 1 <u>HR</u> 0	3.60 7.94 ERA 0.00	40 24 <u>NP</u>
3/6 3/13 2021 - Date 1/22 1/30 2/8	RHODE ISLAND (W, 14-1) MIDDLE TENNESSEE-G1 (W, 10-7 <u>KONNER COPELA</u> FRESHMAN YEAR AT PENSACOL Opp (Res.) vs. Seminole State (L, 6-7) vs. Coastal Alabama - Br (W, 4-0 LURLEEN B. WALLACE (L, 2-3)	W ) - <u>ND'S</u> <u>A ST/</u> <u>DEC</u> - ) S	- - <u>CAF</u> ATE QS -	3.0 0.2 <b>EER</b> <u>IP</u> 3.0 1.0 2.0	2 3 <b>AP</b> <u>H</u> 2 0 0	1 3 PE R 0 0 0	1 3 <u>AR</u> <u>ER</u> 0 0 0	1 0 NCE BB 1 0 2	4 2 50 2 0 5	1 1 <u>HR</u> 0 0 0	3.60 7.94 ERA 0.00 0.00 0.00	40 24 <u>NP</u> 
3/6 3/13 2021 - Date 1/22 1/30 2/8 2/21	RHODE ISLAND (W, 14-1) MIDDLE TENNESSEE-G1 (W, 10-7 <u>KONNER COPELA</u> FRESHMAN YEAR AT PENSACOL. Opp (Res.) vs. Seminole State (L, 6-7) vs. Coastal Alabama - Br (W, 4-0 LURLEEN B. WALLACE (L, 2-3) at Delgado (L, 1-2)	W ) - <u>ND'S</u> <u>A ST/</u> <u>DEC</u> - ) S - -	- - - - - - - - -	3.0 0.2 <b>EER</b> <u>IP</u> 3.0 1.0 2.0 4.2	2 3 <b>AP</b> 1 2 0 0 1	1 3 PE 0 0 0 0	1 3 <u>ARA</u> 0 0 0 0	1 0 NCE BB 1 0 2 1	4 2 <u>50</u> 2 0 5 8	1 1 HR 0 0 0 0	3.60 7.94 ERA 0.00 0.00 0.00 0.00	40 24 <u>NP</u> 
3/6 3/13 <u>2021 -</u> <u>Date</u> 1/22 1/30 2/8 2/21 2/27	RHODE ISLAND (W, 14-1) MIDDLE TENNESSEE-G1 (W, 10-7 KONNER COPELA FRESHMAN YEAR AT PENSACOL Opp (Res.) vs. Seminole State (L, 6-7) vs. Coastal Alabama - Br (W, 4-0 LURLEEN B. WALLACE (L, 2-3) at Delgado (L, 1-2) *COASTAL ALABAMA - BM (W, 11-0)	W ) - <u>ND'S</u> <u>A ST</u> <u>DEC</u> - ) S - - W	- - ATE QS - - - - X	3.0 0.2 <b>EEER</b> 3.0 1.0 2.0 4.2 6.0	2 3 <u>AP</u> 2 0 0 1 2	1 3 PE 0 0 0 0 0	1 3 <u>AR</u> 0 0 0 0 0	1 0 NCE BB 1 0 2 1 2	4 2 <u>50</u> 2 0 5 8 7	1 1 HR 0 0 0 0 0	3.60 7.94 ERA 0.00 0.00 0.00 0.00 0.00 0.00	40 24 <u>NP</u>  
3/6 3/13 <u>2021 -</u> <u>Date</u> 1/22 1/30 2/8 2/21 2/27 3/6	RHODE ISLAND (W, 14-1) MIDDLE TENNESSEE-G1 (W, 10-7 <u>KONNER COPELA</u> FRESHMAN YEAR AT PENSACOL Opp (Res.) vs. Seminole State (L, 6-7) vs. Coastal Alabama - Br (W, 4-0 LURLEEN B. WALLACE (L, 2-3) at Delgado (L, 1-2) *COASTAL ALABAMA - BM (W, 11-0) *DELGADO (W, 2-1)	W ) - <u>ND'S</u> <u>A ST/</u> <u>DEC</u> - ) S - -	- - - - - - - - -	3.0 0.2 <b>EER</b> <u>IP</u> 3.0 1.0 2.0 4.2	2 3 <u>AP</u> 1 2 0 0 1 2 4	1 3 PE 0 0 0 0	1 3 <u>ER</u> 0 0 0 0 0 1	1 0 NCE BB 1 0 2 1	4 2 50 2 0 5 8 7 8	1 1 HR 0 0 0 0	3.60 7.94 0.00 0.00 0.00 0.00 0.00 0.00 0.00 0	40 24 <u>NP</u>   
3/6 3/13 <u>Date</u> 1/22 1/30 2/8 2/21 2/27 3/6 3/20	RHODE ISLAND (W, 14-1) MIDDLE TENNESSEE-G1 (W, 10-7 <u>KONNER COPELA</u> FRESHMAN YEAR AT PENSACOL. Opp (Res.) vs. Seminole State (L, 6-7) vs. Coastal Alabama - Br (W, 4-0 LURLEEN B. WALLACE (L, 2-3) at Delgado (L, 1-2) *COASTAL ALABAMA - BM (W, 11-0) *DELGADD (W, 2-1) *at Chipola (W, 15-5)	W MD'S A ST/ DEC - - - W W W W	- - - - - - - - - - - - - - X X -	3.0 0.2 IP 3.0 1.0 2.0 4.2 6.0 6.0 3.1	2 3 <u>AP</u> 2 0 1 2 4 11	1 3 PE 0 0 0 0 0 1 4	1 3 <u>ER</u> 0 0 0 0 0 1 3	1 0 MCCE BB 1 0 2 1 2 1 2 1 0	4 2 <u>50</u> 2 0 5 8 7 8 7 8 6	1 1 0 0 0 0 0 1 0	3.60 7.94 0.00 0.00 0.00 0.00 0.00 0.00 0.00 0	40 24 <u>NP</u>   
3/6 3/13 <u>Date</u> 1/22 1/30 2/8 2/21 2/27 3/6 3/20 4/3	RHODE ISLAND (W, 14-1) MIDDLE TENNESSEE-G1 (W, 10-7 <u>KONNER COPELA</u> FRESHMAN YEAR AT PENSACOL. Opp (Res.) vs. Seminole State (L, 6-7) vs. Coastal Alabama - Br (W, 4-0 LURLEEN B. WALLACE (L, 2-3) at Delgado (L, 1-2) *COASTAL ALABAMA - BM (W, 11-0) *DELGADD (W, 2-1) *At Chipola (W, 15-5) *TALLAHASSEE (W, 9-0)	W MD'S A ST/ DEC - - - W W W W W W	- - - - - - - - - - - - - - - - - X X - X	3.0 0.2 <b>EER</b> 3.0 1.0 2.0 4.2 6.0 6.0 3.1 7.0	2 3 <u>AP</u> 2 0 1 2 4 11 1	1 3 PE 0 0 0 0 1 4 0	1 3 <u>AR</u> 0 0 0 0 0 1 3 0	1 0 <b>INCE</b> 1 0 2 1 2 1 0 1	4 2 50 2 0 5 8 7 8 6 8	1 1 0 0 0 0 1 0 1 0	3.60 7.94 0.00 0.00 0.00 0.00 0.00 0.00 0.00 0	40 24     
3/6 3/13 <u>2021-</u> <u>Date</u> 1/22 1/30 2/8 2/21 2/27 3/6 3/20 4/3 4/11	RHODE ISLAND (W, 14-1) MIDDLE TENNESSEE-G1 (W, 10-7 <u>KONNER COPELA</u> FRESHMAN YEAR AT PENSACOL. Opp (Res.) vs. Seminole State (L, 6-7) vs. Coastal Alabama - Br (W, 4-0 LURLEEN B. WALLACE (L, 2-3) at Delgado (L, 1-2) *COASTAL ALABAMA - BM (W, 11-0) *DELGADO (W, 2-1) *at Chipola (W, 15-5) *TALLAHASSEE (W, 9-0) *GULF COAST STATE (W, 5-3)	W MD'S A ST/ DEC - - W W W W W W W W W	- ATE OS - - X X X - X X X	3.0 0.2 <b>REER</b> 3.0 1.0 2.0 4.2 6.0 6.0 3.1 7.0 6.0	2 3 <u>AP</u> 2 0 1 2 4 11 1 4	1 3 PPE 0 0 0 0 0 1 4 0 3	1 3 <u>ER</u> 0 0 0 0 0 1 3 0 2	1 0 NACE BB 1 0 2 1 2 1 2 1 0 1 2 2	4 2 <u>50</u> 2 0 5 8 7 8 6 8 9	1 1 0 0 0 0 0 0 1 0 0 0 0	3.60 7.94 0.00 0.00 0.00 0.00 0.00 0.00 0.40 1.38 1.09 1.38	40 24       
3/6 3/13 <u>2021-</u> <u>Date</u> 1/22 1/30 2/8 2/21 2/27 3/6 3/20 4/3 4/11 4/23	RHODE ISLAND (W, 14-1) MIDDLE TENNESSEE-G1 (W, 10-7 KONNER COPELA FRESHMAN YEAR AT PENSACOL Opp (Res.) vs. Seminole State (L, 6-7) vs. Coastal Alabama - Br (W, 4-0 LURLEEN B. WALLACE (L, 2-3) at Delgado (L, 1-2) *COASTAL ALABAMA - BM (W, 11-0) *DELGADO (W, 2-1) *at Chipola (W, 15-5) *TALLAHASSEE (W, 9-0) *GULF COAST STATE (W, 5-3) *at Gulf Coast State (W, 10-2)	W MD'S A ST/ DEC - - - - - - - - - - - - -	- - - - - - - - - - - - - - - X X - X X X X	3.0 0.2 <b>REER</b> 3.0 1.0 2.0 4.2 6.0 6.0 3.1 7.0 6.0 6.0	2 3 <b>AP</b> 1 2 0 0 1 2 4 11 1 4 9	1 3 PE 0 0 0 0 1 4 0 3 2	1 3 <u>AR</u> 0 0 0 0 1 3 0 2 1	1 0 NNCE BB 1 0 2 1 2 1 2 1 0 1 2 2 2	4 2 <u>50</u> 2 0 5 8 7 8 6 8 9 9 9	1 1 0 0 0 0 0 1 0 0 0 0 0 0 0 0	3.60 7.94 0.00 0.00 0.00 0.00 0.00 0.00 0.40 1.38 1.09 1.38 1.40	40 24         
3/6 3/13 <u>2021 -</u> <u>Date</u> 1/22 1/30 2/8 2/21 2/27 3/6 3/20 4/3 4/11 4/23 4/30	RHODE ISLAND (W, 14-1) MIDDLE TENNESSEE-G1 (W, 10-7 <u>KONNER COPELA</u> FRESHMAN YEAR AT PENSACOL Opp (Res.) vs. Seminole State (L, 6-7) vs. Coastal Alabama - Br (W, 4-0 LURLEEN B. WALLACE (L, 2-3) at Delgado (L, 1-2) *COASTAL ALABAMA - BM (W, 11-0) *DELGADO (W, 2-1) *at Chipola (W, 15-5) *TALLAHASSEE (W, 9-0) *GULF COAST STATE (W, 5-3) *at Gulf Coast State (W, 10-2) *at NW Florida State (W, 4-0)	W MD'S A ST/ DEC - - - - - - - - - - - - -	- - - - - - - - - - - - - - - - - - -	3.0 0.2 <b>REER</b> 3.0 1.0 2.0 4.2 6.0 6.0 3.1 7.0 6.0 6.0 7.0	2 3 H 2 0 1 2 4 11 1 4 9 3	1 3 PE 0 0 0 0 1 4 0 3 2 0	1 3 <u>AR</u> 0 0 0 0 0 1 3 0 2 1 0	1 0 NNCE BB 1 0 2 1 2 1 0 1 2 2 2 2	4 2 50 2 0 5 8 7 8 6 8 9 9 12	1 1 0 0 0 0 0 0 0 0 0 0 0 0 0 0 0 0 0	3.60 7.94 0.00 0.00 0.00 0.00 0.00 0.00 0.40 1.38 1.09 1.38 1.40 1.21	40 24         
3/6 3/13 <u>2021-</u> <u>Date</u> 1/22 1/30 2/8 2/21 2/27 3/6 3/20 4/3 4/11 4/23	RHODE ISLAND (W, 14-1) MIDDLE TENNESSEE-G1 (W, 10-7 KONNER COPELA FRESHMAN YEAR AT PENSACOL Opp (Res.) vs. Seminole State (L, 6-7) vs. Coastal Alabama - Br (W, 4-0 LURLEEN B. WALLACE (L, 2-3) at Delgado (L, 1-2) *COASTAL ALABAMA - BM (W, 11-0) *DELGADO (W, 2-1) *TALLAHASSEE (W, 9-0) *GULF COAST STATE (W, 5-3) *at Gulf Coast State (W, 10-2)	W MD'S A ST/ DEC - - - - - - - - - - - - -	- - - - - - - - - - - - - - - X X - X X X X	3.0 0.2 <b>REER</b> 3.0 1.0 2.0 4.2 6.0 6.0 3.1 7.0 6.0 6.0	2 3 H 2 0 1 2 4 11 1 4 9 3	1 3 PE 0 0 0 0 1 4 0 3 2 0	1 3 <u>AR</u> 0 0 0 0 1 3 0 2 1	1 0 NNCE BB 1 0 2 1 2 1 2 1 0 1 2 2 2	4 2 <u>50</u> 2 0 5 8 7 8 6 8 9 9 9	1 1 0 0 0 0 0 1 0 0 0 0 0 0 0 0	3.60 7.94 0.00 0.00 0.00 0.00 0.00 0.00 0.40 1.38 1.09 1.38 1.40	40 24         
3/6 3/13 <u>Date</u> 1/22 1/30 2/8 2/21 2/27 3/6 3/20 4/3 4/11 4/23 4/30 5/6	RHODE ISLAND (W, 14-1) MIDDLE TENNESSEE-G1 (W, 10-7 <u>KONNER COPELA</u> FRESHMAN YEAR AT PENSACOL. Opp (Res.) vs. Seminole State (L, 6-7) vs. Coastal Alabama - Br (W, 4-0 LURLEEN B. WALLACE (L, 2-3) at Delgado (L, 1-2) *COASTAL ALABAMA - BM (W, 11-0) *DELGADO (W, 2-1) *at Chipola (W, 15-5) *TALLAHASSEE (W, 9-0) *GULF COAST STATE (W, 5-3) *at Gulf Coast State (W, 10-2) *at NW Florida State (W, 4-0) *vs. Miami Dade (L, 5-9)	W MD'S A ST/ DEC - - - - - - - - - - - - -	- - - - - - - - - - - - - - - - - - -	3.0 0.2 <b>REER</b> 3.0 1.0 2.0 4.2 6.0 6.0 3.1 7.0 6.0 6.0 7.0	2 3 H 2 0 1 2 4 11 1 4 9 3	1 3 PE 0 0 0 0 1 4 0 3 2 0	1 3 <u>AR</u> 0 0 0 0 0 1 3 0 2 1 0	1 0 NNCE BB 1 0 2 1 2 1 0 1 2 2 2 2	4 2 50 2 0 5 8 7 8 6 8 9 9 12	1 1 0 0 0 0 0 0 0 0 0 0 0 0 0 0 0 0 0	3.60 7.94 0.00 0.00 0.00 0.00 0.00 0.00 0.40 1.38 1.09 1.38 1.40 1.21	40 24         
3/6 3/13 <u>Date</u> 1/22 1/30 2/8 2/21 2/27 3/6 3/20 4/3 4/11 4/23 4/30 5/6 2022	RHODE ISLAND (W, 14-1) MIDDLE TENNESSEE-G1 (W, 10-7 <u>KONNER COPELA</u> FRESHMAN YEAR AT PENSACOL. Opp (Res.) vs. Seminole State (L, 6-7) vs. Coastal Alabama - Br (W, 4-0 LURLEEN B. WALLACE (L, 2-3) at Delgado (L, 1-2) *COASTAL ALABAMA - BM (W, 11-0) *DELGADD (W, 2-1) *at Chipola (W, 15-5) *TALLAHASSEE (W, 9-0) *GULF COAST STATE (W, 5-3) *at Gulf Coast State (W, 10-2) *at KW Florida State (W, 4-0) *vs. Miami Dade (L, 5-9) <u>-SOPHOMORE YEAR</u>	W MD'S A ST. DEC - - W W W W W W W W W W W U L	- - - - - - - - - - - - - - - - - - -	3.0 0.2 <b>REER</b> 3.0 1.0 2.0 6.0 6.0 3.1 7.0 6.0 6.0 7.0 5.0	2 3 H 2 0 1 2 4 11 1 4 9 3 6	1 3 <b>PE</b> 0 0 0 0 0 1 4 0 3 2 0 4	1 3 <u>ER</u> 0 0 0 0 0 0 1 3 0 2 1 0 4	1 0 NCCE 1 0 2 1 2 1 0 1 2 2 2 2 2	4 2 50 2 0 5 8 7 8 6 8 9 9 12 7	1 1 0 0 0 0 0 0 0 0 0 0 0 0 0 0 0 0	3.60 7.94 0.00 0.00 0.00 0.00 0.00 0.00 0.40 1.38 1.09 1.38 1.40 1.21 1.74	40 24          
3/6 3/13 2021 - Date 1/22 1/30 2/8 2/21 2/27 3/6 3/20 4/3 4/11 4/23 4/11 4/23 4/30 5/6 2022 - Date	RHODE ISLAND (W, 14-1) MIDDLE TENNESSEE-G1 (W, 10-7 KONNER COPELA FRESHMAN YEAR AT PENSACOL Opp (Res.) vs. Seminole State (L, 6-7) vs. Coastal Alabama - Br (W, 4-0 LURLEEN B. WALLACE (L, 2-3) at Delgado (L, 1-2) *COASTAL ALABAMA - BM (W, 11-0) *DELGADD (W, 2-1) *at Chipola (W, 15-5) *TALLAHASSEE (W, 9-0) *GULF COAST STATE (W, 5-3) *at Gulf Coast State (W, 10-2) *at NW Florida State (W, 4-0) *vs. Miami Dade (L, 5-9) <u>SOPHOMORE YEAR</u> Opp (Res.)	W MD'S A ST/ DEC - - - - - - - - - - - - -	- - - - - - - - - - - - - - - - - - -	3.0 0.2 <b>REER</b> 3.0 1.0 2.0 4.2 6.0 6.0 3.1 7.0 6.0 6.0 7.0 5.0	2 3 H 2 0 1 2 4 11 1 4 9 3 6 H	1 3 <b>PE</b> 0 0 0 0 0 1 4 0 3 2 0 4 R	1 3 ER 0 0 0 0 0 1 3 0 2 1 0 4 ER	1 0 BB 1 0 2 1 2 1 2 1 0 1 2 2 2 2 2 2 8 BB	4 2 50 2 0 5 8 7 8 6 8 6 8 9 9 12 7 550	1 1 0 0 0 0 1 0 0 0 0 0 0 0 0 0 0 0 0 0	3.60 7.94 0.00 0.00 0.00 0.00 0.00 0.00 0.00 0	40 24            
3/6 3/13 <u>Date</u> 1/22 1/30 2/8 2/21 2/27 3/6 3/20 4/3 4/11 4/23 4/30 5/6 2022	RHODE ISLAND (W, 14-1) MIDDLE TENNESSEE-G1 (W, 10-7 <u>KONNER COPELA</u> FRESHMAN YEAR AT PENSACOL. Opp (Res.) vs. Seminole State (L, 6-7) vs. Coastal Alabama - Br (W, 4-0 LURLEEN B. WALLACE (L, 2-3) at Delgado (L, 1-2) *COASTAL ALABAMA - BM (W, 11-0) *DELGADD (W, 2-1) *at Chipola (W, 15-5) *TALLAHASSEE (W, 9-0) *GULF COAST STATE (W, 5-3) *at Gulf Coast State (W, 10-2) *at KW Florida State (W, 4-0) *vs. Miami Dade (L, 5-9) <u>-SOPHOMORE YEAR</u>	W MD'S A ST. DEC - - W W W W W W W W W W W U L	- - - - - - - - - - - - - - - - - - -	3.0 0.2 <b>REER</b> 3.0 1.0 2.0 6.0 6.0 3.1 7.0 6.0 6.0 7.0 5.0	2 3 H 2 0 1 2 4 11 1 4 9 3 6 H	1 3 <b>PE</b> 0 0 0 0 0 1 4 0 3 2 0 4	1 3 <u>ER</u> 0 0 0 0 0 0 1 3 0 2 1 0 4	1 0 NCCE 1 0 2 1 2 1 0 1 2 2 2 2 2	4 2 50 2 0 5 8 7 8 6 8 9 9 12 7	1 1 0 0 0 0 0 0 0 0 0 0 0 0 0 0 0 0	3.60 7.94 0.00 0.00 0.00 0.00 0.00 0.00 0.40 1.38 1.09 1.38 1.40 1.21 1.74	40 24          
3/6 3/13 2021 - Date 1/22 1/30 2/8 2/21 2/27 3/6 3/20 4/3 4/11 4/23 4/11 4/23 4/30 5/6 2022 - Date	RHODE ISLAND (W, 14-1) MIDDLE TENNESSEE-G1 (W, 10-7 <u>KONNER COPELA</u> FRESHMAN YEAR AT PENSACOL Opp (Res.) vs. Seminole State (L, 6-7) vs. Coastal Alabama - Br (W, 4-0 LURLEEN B. WALLACE (L, 2-3) at Delgado (L, 1-2) *COASTAL ALABAMA - BM (W, 11-0) *DELGADO (W, 2-1) *at Chipola (W, 15-5) *TALLAHASSEE (W, 9-0) *GULF COAST STATE (W, 5-3) *at Gulf Coast State (W, 4-0) *vs. Miami Dade (L, 5-9) <u>SOPHOMORE YEAR</u> Opp (Res.) *ALABAMA STATE (W, 13-7)	W MD'S A ST/ DEC - W W W W W W W W W W U DEC -	- - - - - - - - - - - - - - - - - - -	3.0 0.2 <b>REER</b> 3.0 1.0 2.0 4.2 6.0 6.0 3.1 7.0 6.0 6.0 7.0 5.0 <b>IP</b> 2.1	2 3 <b>AP</b> H 2 0 0 1 2 4 11 1 4 9 3 6 H 5	1 3 PE 0 0 0 0 0 1 4 0 3 2 0 4 R 1	1 3 ER 0 0 0 0 0 1 3 0 2 1 0 4 ER 0	1 0 <b>BB</b> 1 0 2 1 2 1 2 1 0 1 2 2 2 2 2 8 BB 2	4 2 50 2 0 5 8 7 8 6 8 6 8 9 9 12 7 550	1 1 0 0 0 0 1 0 0 0 0 0 0 0 0 0 0 0 0 0	3.60 7.94 0.00 0.00 0.00 0.00 0.00 0.00 0.00 0	40 24            
3/6 3/13 2021 - Date 1/22 1/30 2/8 2/21 2/27 3/6 3/20 4/11 4/23 4/11 4/23 4/10 5/6 2022 : Date 3/1	RHODE ISLAND (W, 14-1) MIDDLE TENNESSEE-G1 (W, 10-7 <u>KONNER COPELAL</u> <u>FRESHMAN YEAR AT PENSACOL</u> Opp (Res.) vs. Seminole State (L, 6-7) vs. Coastal Alabama - Br (W, 4-0 LURLEEN B. WALLACE (L, 2-3) at Delgado (L, 1-2) *COASTAL ALABAMA - BM (W, 11-0) *DELGADO (W, 2-1) *at Chipola (W, 15-5) *TALLAHASSEE (W, 9-0) *GULF COAST STATE (W, 5-3) *at Gulf Coast State (W, 4-0) *vs. Miami Dade (L, 5-9) <u>SOPHOMORE YEAR</u> Opp (Res.) *ALABAMA STATE (W, 13-7)	W MD'S A ST/ DEC - W W W W W W W W W W U DEC -	- - - - - - - - - - - - - - - - - - -	3.0 0.2 <b>REER</b> 3.0 1.0 2.0 4.2 6.0 6.0 3.1 7.0 6.0 6.0 7.0 5.0 <b>IP</b> 2.1	2 3 <b>AP</b> H 2 0 0 1 2 4 11 1 4 9 3 6 H 5	1 3 PE 0 0 0 0 0 1 4 0 3 2 0 4 R 1	1 3 ER 0 0 0 0 0 1 3 0 2 1 0 4 ER 0	1 0 <b>BB</b> 1 0 2 1 2 1 2 1 0 1 2 2 2 2 2 8 BB 2	4 2 50 2 0 5 8 7 8 6 8 6 8 9 9 12 7 550	1 1 0 0 0 0 1 0 0 0 0 0 0 0 0 0 0 0 0 0	3.60 7.94 0.00 0.00 0.00 0.00 0.00 0.00 0.00 0	40 24            
3/6 3/13 2021- Date 1/22 1/30 2/8 2/27 3/6 3/20 4/3 4/11 4/23 4/30 5/6 2022- Date 3/1 2022-	RHODE ISLAND (W, 14-1) MIDDLE TENNESSEE-G1 (W, 10-7 <u>KONNER COPELA</u> FRESHMAN YEAR AT PENSACOL. Opp (Res.) vs. Seminole State (L, 6-7) vs. Coastal Alabama - Br (W, 4-0 LURLEEN B. WALLACE (L, 2-3) at Delgado (L, 1-2) *COASTAL ALABAMA - BM (W, 11-0) *DELGADD (W, 2-1) *at Chipola (W, 15-5) *TALLAHASSEE (W, 9-0) *GULF COAST STATE (W, 5-3) *at Gulf Coast State (W, 4-0) *vs. Miami Dade (L, 5-9) <u>SOPHOMORE YEAR</u> Opp (Res.) *ALABAMA STATE (W, 13-7) <u>TYLER DRABICK</u>	W MD'S A ST. DEC - - W W W W W W W W W W W W W	- - - - - - - - - - - - - - - - - - -	3.0 0.2 <b>REER</b> 3.0 1.0 2.0 4.2 6.0 6.0 3.1 7.0 6.0 6.0 7.0 5.0 <b>IP</b> 2.1 <b>ER A</b>	2 3 <u>AP</u> <u>H</u> 2 0 0 1 2 4 11 1 4 9 3 6 <u>H</u> 5 <b>PPI</b>	1 3 PPE 0 0 0 0 0 0 0 0 0 0 0 0 0 0 0 0 0 0	1 3 <b>AR</b> <b>E</b> 0 0 0 0 0 0 1 3 0 0 1 3 0 2 1 0 4 <b>E</b> <b>E</b> 0 <b>E</b> <b>E</b> 0 0 0 0 0 0 0 0 0 0 0 0 0	1 0 NNCE 1 0 2 1 2 1 0 1 2 2 2 2 2 2 2 2 2 2 2 2	4 2 50 2 5 8 7 8 6 8 9 9 12 7 5 0 1 2 7 1	1 1 0 0 0 0 1 0 0 0 0 0 0 0 0 0 0 0 0 0	3.60 7.94 0.00 0.00 0.00 0.00 0.00 0.40 1.38 1.09 1.38 1.40 1.21 1.74 ERA 0.00	40 24        52
3/6 3/13 2021- Date 1/22 1/30 2/8 2/27 3/6 3/20 4/3 4/11 4/23 4/30 5/6 2022- Date 3/1 2022- Date	RHODE ISLAND (W, 14-1) MIDDLE TENNESSEE-G1 (W, 10-7 KONNER COPELA FRESHMAN YEAR AT PENSACOL Opp (Res.) vs. Seminole State (L, 6-7) vs. Coastal Alabama - Br (W, 4-0 LURLEEN B. WALLACE (L, 2-3) at Delgado (L, 1-2) *COASTAL ALABAMA - BM (W, 11-0) *DELGADD (W, 2-1) *at Chipola (W, 15-5) *TALLAHASSEE (W, 9-0) *GULF COAST STATE (W, 5-3) *at Gulf Coast State (W, 10-2) *at NW Florida State (W, 4-0) *vs. Miami Dade (L, 5-9) <u>SOPHOMORE YEAR</u> Opp (Res.) *ALABAMA STATE (W, 13-7) <u>TYLER DRABICE</u>	W ND'S A ST. DEC - - W W W W W W W W W W W W W	- - - - - - - - - - - - - - - - - - -	3.0 0.2 <b>REER</b> 3.0 1.0 2.00 6.0 6.0 3.1 7.0 6.0 6.0 7.0 5.0 <b>IP</b> 2.1 <b>ER A</b>	2 3 <b>AP</b> H 2 0 0 1 2 4 11 1 4 9 3 6 H 5 <b>PPI</b> H	1 3 PE 0 0 0 0 0 0 0 0 0 0 0 0 0 0 0 0 0 0	1 3 ER 0 0 0 0 0 0 0 0 0 0 0 0 0 0 0 0 0 0	1 0 NNCE 1 0 2 1 2 1 0 1 2 2 2 2 2 2 2 2 2 8 B 8 2 2 2 2 2 2 2 2	4 2 50 2 5 8 7 8 6 8 9 9 12 7 50 1 50	1 1 0 0 0 0 1 0 0 0 0 0 0 0 0 0 0 0 0 0	3.60 7.94 0.00 0.00 0.00 0.00 0.00 0.00 0.40 1.38 1.09 1.38 1.40 1.21 1.74 ERA 0.00	40 24         
3/6 3/13 2021- Date 1/22 1/30 2/27 3/6 3/20 4/31 4/11 4/13 4/30 5/6 2022: Date 3/1 2022: Date 3/1	RHODE ISLAND (W, 14-1) MIDDLE TENNESSEE-G1 (W, 10-7 KONNER COPELA FRESHMAN YEAR AT PENSACOL Opp (Res.) vs. Seminole State (L, 6-7) vs. Coastal Alabama - Br (W, 4-0 LURLEEN B. WALLACE (L, 2-3) at Delgado (L, 1-2) *COASTAL ALABAMA - BM (W, 11-0) *DELGADO (W, 2-1) *at Chipola (W, 15-5) *TALLAHASSEE (W, 9-0) *GULF COAST STATE (W, 5-3) *at Gulf Coast State (W, 10-2) *at NW Florida State (W, 4-0) *vs. Miami Dade (L, 5-9) <u>SOPHOMORE YEAR</u> Opp (Res.) *ALABAMA STATE (W, 13-7) <u>FVLER DRABICE</u> GRADUATE YEAR Opp (Res.) ALABAMA STATE (W, 13-7)	W MD'S A ST. DEC - - W W W W W W W W W W W W W	- - - - - - - - - - - - - - - - - - -	3.0 0.2 <b>REER</b> 1P 3.0 1.0 2.0 6.0 6.0 3.1 7.0 6.0 6.0 7.0 5.0 <b>IP</b> 2.1 <b>ER A</b>	2 3 <b>AP</b> H 2 0 0 1 2 4 11 1 4 9 3 6 H 5 <b>PPI</b> H 1 1 1 1 1 1 1 1 1 1 1 1 1	1 3 PE 0 0 0 0 1 4 0 3 2 0 4 R 1 <b>EAF</b> 1	1 3 ER 0 0 0 0 0 0 0 0 0 0 0 0 0 0 0 0 0 0	1 0 BB 1 0 2 1 2 1 2 1 0 1 2 2 2 2 2 2 2 2 2 2	4 2 50 2 0 5 8 7 8 6 8 9 9 12 7 7 50 1 5 50 5	1 1 0 0 0 0 0 0 0 0 0 0 0 0 0 0 0 0 0 0	3.60 7.94 0.00 0.00 0.00 0.00 0.40 1.38 1.09 1.38 1.40 1.21 1.74 ERA 0.00 ERA 3.86	40 24             -
3/6 3/13 2021- Date 1/22 1/30 2/8 2/21 2/27 3/6 3/20 4/3 4/30 5/6 2022- 2022- 3/1 3/1 3/5	RHODE ISLAND (W, 14-1) MIDDLE TENNESSEE-G1 (W, 10-7 <u>KONNER COPELAI</u> FRESHMAN YEAR AT PENSACOL Opp (Res.) vs. Seminole State (L, 6-7) vs. Coastal Alabama - Br (W, 4-0 LURLEEN B. WALLACE (L, 2-3) at Delgado (L, 1-2) *COASTAL ALABAMA - BM (W, 11-0) *DELGADO (W, 2-1) *at Chipola (W, 15-5) *TALLAHASSEE (W, 9-0) *GULF COAST STATE (W, 5-3) *at Gulf Coast State (W, 4-0) *s. Miami Dade (L, 5-9) <u>SOPHOMORE YEAR</u> Opp (Res.) *ALABAMA STATE (W, 13-7) <b>RHODE ISLAND-G1 (W, 16-0)</b>	W MD'S A ST/ DEC - - W W W W W W W W W W W W W	- - - - - - - - - - - - - - - - - - -	3.0 0.2 <b>REER</b> 3.0 1.0 2.0 4.2 6.0 6.0 3.1 7.0 6.0 6.0 5.0 <b>IP</b> 2.1 <b>ER A</b> <b>IP</b> 2.1 <b>IP</b> 2.1	2 3 <b>AP</b> H 2 0 0 1 2 4 11 1 4 9 3 6 H 5 <b>PPI</b> H 1 0 0 1 2 4 1 1 1 0 0 1 2 4 1 1 1 0 0 1 2 4 1 1 1 0 0 1 2 4 1 1 1 0 0 1 2 4 1 1 1 0 0 1 2 4 1 1 1 1 0 0 1 2 4 1 1 1 1 0 0 1 0 1 1 1 1 1 1 1 1 1 1 1 1 1	1 3 PE 0 0 0 0 0 1 4 0 3 2 0 4 R 1 8 R 1 0	1 3 ER 0 0 0 0 1 3 0 2 1 0 4 ER 0 ER 1 0	1 0 BB 1 0 2 1 2 1 2 1 0 1 2 2 2 2 2 2 2 2 2 2	4 2 50 2 0 5 8 7 8 6 8 9 9 12 7 5 1 5 5 1	1 1 0 0 0 0 0 0 0 0 0 0 0 0 0 0 0 0 0 0	3.60 7.94 0.00 0.00 0.00 0.00 0.40 1.38 1.09 1.38 1.40 1.21 1.74 ERA 0.00 ERA 3.86 3.38	40 24             -
3/6 3/13 2021 - Date 1/22 1/30 2/8 2/21 2/27 3/6 3/20 4/3 4/31 4/23 4/30 5/6 2022: Date 3/1 3/1 3/5 3/13	RHODE ISLAND (W, 14-1) MIDDLE TENNESSEE-G1 (W, 10-7 <u>KONNER COPELA</u> FRESHMAN YEAR AT PENSACOL Opp (Res.) vs. Seminole State (L, 6-7) vs. Coastal Alabama - Br (W, 4-0 LURLEEN B. WALLACE (L, 2-3) at Delgado (L, 1-2) *COASTAL ALABAMA - BM (W, 11-0) *DELGADO (W, 2-1) *at Chipola (W, 15-5) *TALLAHASSEE (W, 9-0) *GULF COAST STATE (W, 5-3) *at Gulf Coast State (W, 4-0) *vs. Miami Dade (L, 5-9) <u>SOPHOMORE YEAR</u> Opp (Res.) *ALABAMA STATE (W, 13-7) <u>RHODE ISLAND-G1 (W, 16-0)</u> MIDDLE TENNESSEE-G1 (W, 10-7	W MD'S A ST/ DEC - - W W W W W W W W W W W W W	- - - - - - - - - - - - - - - - - - -	3.0 0.2 <b>REER</b> 3.0 1.0 2.0 4.2 6.0 6.0 6.0 6.0 6.0 6.0 7.0 5.0 7.0 7.0 7.0 7.0 7.0 7.0 7.0 7.0 7.0 7	2 3 <b>AP</b> H 2 0 0 1 2 4 11 1 4 9 3 6 H 5 <b>PPI</b> H 1 0 0 1 2 4 11 1 4 9 3 6 H 5 <b>PPI</b> 1 0 0 1 2 4 1 1 1 0 0 1 2 4 1 1 1 0 0 1 2 4 1 1 1 0 0 1 2 4 1 1 1 0 0 1 2 4 1 1 1 0 0 1 0 1 0 1 0 1 0 0 1 0 1 0 1 0 0 1 0 1 0 1 0 1 0 0 1 0 0 1 0 1 0 0 1 0 0 1 0 0 1 0 0 0 1 0 0 0 1 0 0 0 1 0 0 0 1 0 0 0 0 0 0 1 0 0 0 0 0 0 0 0 0 0 0 0 0	1 3 PE 0 0 0 0 0 1 4 0 3 2 0 4 R 1 0 0 4 R 1 0 0	1 3 ER 0 0 0 0 1 3 0 2 1 0 4 ER 0 ER 1 0 0	1 0 BB 1 0 2 1 2 1 0 1 2 2 2 2 2 2 2 2 2 2 2 2	4 2 50 2 0 5 8 7 8 6 8 9 9 12 7 1 7 50 1 5 0 5 1 0	1 1 0 0 0 0 0 0 0 0 0 0 0 0 0 0 0 0 0 0	3.60 7.94 0.00 0.00 0.00 0.00 0.40 1.38 1.09 1.38 1.40 1.21 1.74 ERA 0.00 ERA 3.86 3.38 3.00	40 24             -
3/6 3/13 2021- Date 1/22 1/30 2/8 2/21 2/27 3/6 3/20 4/3 4/11 4/23 4/30 5/6 2022: Date 3/1 3/5 3/13 3/18	RHODE ISLAND (W, 14-1) MIDDLE TENNESSEE-G1 (W, 10-7 <u>KONNER COPELA</u> <u>FRESHMAN YEAR AT PENSACOL.</u> Opp (Res.) vs. Seminole State (L, 6-7) vs. Coastal Alabama - Br (W, 4-0 LURLEEN B. WALLACE (L, 2-3) at Delgado (L, 1-2) *COASTAL ALABAMA - BM (W, 11-0) *DELGADO (W, 2-1) *at Chipola (W, 15-5) *TALLAHASSEE (W, 9-0) *GULF COAST STATE (W, 5-3) *At Gulf Coast State (W, 4-0) *UN Florida State (W, 4-0) *UN Florida State (W, 4-0) *UN Florida State (W, 13-7) <u>FULER DRABICM</u> <u>GRADUATE YEAR</u> <u>Opp (Res.)</u> ALABAMA STATE (W, 13-7) RHODE ISLAND-G1 (W, 16-0) MIDDLE TENNESSEE-C1 (W, 10-7 #1 OLE MISS (W, 19-5)	W MD'S A ST/ DEC - W W W W W W W W W W W W W	- - - - - - - - - - - - - - - - - - -	3.0 0.2 <b>REER</b> 3.0 1.0 2.0 4.2 6.0 6.0 6.0 7.0 5.0 7.0 5.0 <b>IP</b> 2.1 <b>ER A</b> 0.1 0.1 0.1 0.1	2 3 <b>AP</b> H 2 0 0 1 2 4 11 1 4 9 3 6 H 5 <b>PPI</b> H 1 0 0 1 1 0 0 1	1 3 PE 0 0 0 0 0 0 0 0 0 0 0 0 0 0 0 0 0 0	1 3 ER 0 0 0 0 0 0 0 0 0 0 0 0 1 3 0 2 1 0 4 4 ER 0 4 ER 0 0 4 ER 0 0 0 0 0 0 0 0 0 0 0 0 0 0 0 0 0 0	1 0 BB 1 0 2 1 2 1 0 1 2 2 2 2 2 2 2 2 2 2 2 2	4 2 50 2 0 5 8 7 8 6 8 9 9 12 7 8 0 1 7 50 1 5 0 5 1 0 2 2 0 5 8 7 8 9 9 12 7 0 12 7 0 5 8 7 8 9 9 12 7 0 5 8 7 8 9 9 12 7 0 5 8 7 8 9 9 12 7 9 12 12 12 12 12 12 12 12 12 12 12 12 12	1 1 0 0 0 0 0 0 0 0 0 0 0 0 0 0 0 0 0 0	3.60 7.94 0.00 0.00 0.00 0.00 0.40 1.38 1.09 1.38 1.40 1.21 1.74 ERA 0.00 ERA 3.86 3.38 3.00 2.25	40 24         
3/6 3/13 2021 - Date 1/22 1/30 2/8 2/21 2/27 3/6 3/20 4/3 4/31 4/23 4/30 5/6 2022: Date 3/1 3/1 3/5 3/13	RHODE ISLAND (W, 14-1) MIDDLE TENNESSEE-G1 (W, 10-7 <u>KONNER COPELA</u> FRESHMAN YEAR AT PENSACOL Opp (Res.) vs. Seminole State (L, 6-7) vs. Coastal Alabama - Br (W, 4-0 LURLEEN B. WALLACE (L, 2-3) at Delgado (L, 1-2) *COASTAL ALABAMA - BM (W, 11-0) *DELGADO (W, 2-1) *at Chipola (W, 15-5) *TALLAHASSEE (W, 9-0) *GULF COAST STATE (W, 5-3) *at Gulf Coast State (W, 4-0) *vs. Miami Dade (L, 5-9) <u>SOPHOMORE YEAR</u> Opp (Res.) *ALABAMA STATE (W, 13-7) <u>RHODE ISLAND-G1 (W, 16-0)</u> MIDDLE TENNESSEE-G1 (W, 10-7	W MD'S A ST/ DEC - - W W W W W W W W W W W W W	- - - - - - - - - - - - - - - - - - -	3.0 0.2 <b>REER</b> 3.0 1.0 2.0 4.2 6.0 6.0 6.0 6.0 6.0 6.0 7.0 5.0 7.0 7.0 7.0 7.0 7.0 7.0 7.0 7.0 7.0 7	2 3 <b>AP</b> H 2 0 0 1 2 4 11 1 4 9 3 6 H 5 <b>PPI</b> H 1 0 0 1 1 0 0 1	1 3 PE 0 0 0 0 0 1 4 0 3 2 0 4 R 1 0 0 4 R 1 0 0	1 3 ER 0 0 0 0 1 3 0 2 1 0 4 ER 0 ER 1 0 0	1 0 BB 1 0 2 1 2 1 0 1 2 2 2 2 2 2 2 2 2 2 2 2	4 2 50 2 0 5 8 7 8 6 8 9 9 12 7 1 7 50 1 5 0 5 1 0	1 1 0 0 0 0 0 0 0 0 0 0 0 0 0 0 0 0 0 0	3.60 7.94 0.00 0.00 0.00 0.00 0.40 1.38 1.09 1.38 1.40 1.21 1.74 ERA 0.00 ERA 3.86 3.38 3.00	40 24             -
3/6 3/13 2021- Date 1/22 1/30 2/8 2/21 2/27 3/6 3/20 4/3 4/11 4/23 4/30 5/6 2022: Date 3/1 3/5 3/13 3/18	RHODE ISLAND (W, 14-1) MIDDLE TENNESSEE-G1 (W, 10-7 KONNER COPELAI FRESHMAN YEAR AT PENSACOL Opp (Res.) vs. Seminole State (L, 6-7) vs. Coastal Alabama - Br (W, 4-0 LURLEEN B. WALLACE (L, 2-3) at Delgado (L, 1-2) *COASTAL ALABAMA - BM (W, 11-0) *DELGADO (W, 2-1) *at Chipola (W, 15-5) *TALLAHASSEE (W, 9-0) *GULF COAST STATE (W, 5-3) *at Gulf Coast State (W, 10-2) *at NW Florida State (W, 4-0) *vs. Miami Dade (L, 5-9) <u>SOPHOMORE YEAR</u> Opp (Res.) *ALABAMA STATE (W, 13-7) <u>TYLER DRABICE</u> <u>GRADUATE YEAR</u> Opp (Res.) ALABAMA STATE (W, 13-7) RHODE ISLAND-G1 (W, 16-0) MIDDLE TENNESSEE-G1 (W, 10-7 #1 OLE MISS (W, 19-5) vs. South Alabama (W, 13-12)	W MD'S A ST/ DEC - W W W W W W W W W W W W W	- - - - - - - - - - - - - - - - - - -	3.0 0.2 <b>REER</b> 3.0 1.0 2.0 4.2 6.0 6.0 3.1 7.0 6.0 6.0 7.0 5.0 <b>IP</b> 2.1 <b>ER A</b> <b>IP</b> 2.1 0.1 0.1 0.2	2 3 <b>AP</b> H 2 0 0 1 2 4 11 1 4 9 3 6 H 5 <b>PP</b> H 1 0 0 1 1 1 0 0 1 1	1 3 <b>PE</b> 0 0 0 0 1 4 0 3 2 0 4 R 1 0 0 2 2 0 4 R 1 0 0 2	1 3 ER 0 0 0 0 0 0 0 0 0 0 0 0 0 0 0 0 0 0	1 0 BB 1 0 2 1 2 1 2 1 2 1 0 1 2 2 2 2 2 2 2 2	4 2 50 2 0 5 8 7 8 6 8 9 9 12 7 7 50 1 5 7 0 5 1 0 5 1 0 2 0 0 5 8 7 7 8 6 8 9 9 12 7 7 0 5 0 5 8 7 7 8 7 6 0 5 5 8 7 7 0 5 5 8 7 8 7 7 8 7 7 9 9 9 9 9 12 7 7 9 9 9 9 9 9 9 9 9 9 9 9 9 9 9 9 9	1 1 0 0 0 0 0 0 0 0 0 0 0 0 0 0 0 0 0 0	3.60 7.94 0.00 0.00 0.00 0.00 0.40 1.38 1.09 1.38 1.40 1.21 1.74 ERA 0.00 ERA 3.86 3.38 3.00 2.25	40 24         
3/6 3/13 2021- Date 1/22 1/30 2/8 2/21 2/27 3/6 3/20 4/31 4/30 5/6 2022- 3/1 3/1 3/1 3/18 3/22	RHODE ISLAND (W, 14-1) MIDDLE TENNESSEE-G1 (W, 10-7 KONNER COPELAI FRESHMAN YEAR AT PENSACOL Opp (Res.) vs. Seminole State (L, 6-7) vs. Coastal Alabama - Br (W, 4-0 LURLEEN B. WALLACE (L, 2-3) at Delgado (L, 1-2) *COASTAL ALABAMA - BM (W, 11-0) *DELGADO (W, 2-1) *at Chipola (W, 15-5) *TALLAHASSEE (W, 9-0) *GULF COAST STATE (W, 5-3) *at Gulf Coast State (W, 4-0) *vs. Miami Dade (L, 5-9) <b>SOPHOMORE YEAR</b> Opp (Res.) *ALABAMA STATE (W, 13-7) <b>TYLER DRABICH</b> GRADUATE YEAR Opp (Res.) ALABAMA STATE (W, 13-7) RHODE ISLAND-G1 (W, 16-0) MIDDLE TENNESSEE-G1 (W, 10-7 #1 OLE MISS (W, 19-5) vs. South Alabama (W, 13-12) <b>BROCKS FULLE</b>	W MD'S A ST/ DEC - ) S - - W W W W W W W W W W W W W	- - - - - - - - - - - - - - - - - - -	3.0 0.2 <b>REER</b> 3.0 1.0 2.0 4.2 6.0 6.0 3.1 7.0 6.0 6.0 7.0 5.0 <b>IP</b> 2.1 <b>ER A</b> <b>IP</b> 2.1 0.1 0.1 0.2	2 3 <b>AP</b> H 2 0 0 1 2 4 11 1 4 9 3 6 H 5 <b>PP</b> H 1 0 0 1 1 1 0 0 1 1	1 3 <b>PE</b> 0 0 0 0 1 4 0 3 2 0 4 R 1 0 0 2 2 0 4 R 1 0 0 2	1 3 ER 0 0 0 0 0 0 0 0 0 0 0 0 0 0 0 0 0 0	1 0 BB 1 0 2 1 2 1 2 1 2 1 0 1 2 2 2 2 2 2 2 2	4 2 50 2 0 5 8 7 8 6 8 9 9 12 7 7 50 1 5 7 0 5 1 0 5 1 0 2 0 0 5 8 7 7 8 6 8 9 9 12 7 7 0 5 0 5 8 7 7 8 7 6 0 5 5 8 7 7 0 5 5 8 7 8 7 7 8 7 7 9 9 9 9 9 12 7 7 9 9 9 9 9 9 9 9 9 9 9 9 9 9 9 9 9	1 1 0 0 0 0 0 0 0 0 0 0 0 0 0 0 0 0 0 0	3.60 7.94 0.00 0.00 0.00 0.00 0.40 1.38 1.09 1.38 1.40 1.21 1.74 ERA 0.00 ERA 3.86 3.38 3.00 2.25	40 24         
3/6 3/13 2021- Date 1/22 1/30 2/8 2/21 2/27 3/6 3/20 4/3 4/30 5/6 2022- 0 3/1 3/1 3/1 3/1 3/18 3/22 2019-	RHODE ISLAND (W, 14-1) MIDDLE TENNESSEE-G1 (W, 10-7 <u>KONNER COPELAI</u> FRESHMAN YEAR AT PENSACOL Opp (Res.) vs. Seminole State (L, 6-7) vs. Coastal Alabama - Br (W, 4-0 LURLEEN B. WALLACE (L, 2-3) at Delgado (L, 1-2) *COASTAL ALABAMA - BM (W, 11-0) *DELGADO (W, 2-1) *at Chipola (W, 15-5) *TALLAHASSEE (W, 9-0) *GULF COAST STATE (W, 5-3) *At Gulf Coast State (W, 4-0) *vs. Miami Dade (L, 5-9) <u>SOPHOMORE YEAR</u> Opp (Res.) *ALABAMA STATE (W, 13-7) <u>TVLER DRABICH</u> <u>GRADUATE YEAR</u> Opp (Res.) ALABAMA STATE (W, 13-7) RHODE ISLAND-G1 (W, 16-0) MIDDLE TENNESSEE-G1 (W, 10-7 #1 OLE MISS (W, 19-5) vs. South Alabama (W, 13-12) <u>BROOKS FULLEF</u> <u>FRESHMAN YEAR</u>	W W MD'S A ST. DEC W W W W W W W W W W W W W	- - - - - - - - - - - - - - - - - - -	3.0 0.2 <b>REER</b> 3.0 1.0 2.0 4.2 6.0 6.0 3.1 7.0 6.0 5.0 5.0 <b>ER A</b> 0.1 0.1 0.1 0.2 <b>ER A</b>	2 3 <b>AP</b> H 2 0 0 1 2 4 11 1 4 9 3 6 H 5 <b>PP</b> H 1 0 0 1 2 4 11 1 4 9 3 6 H 5 <b>PP</b> <b>H</b> 1 0 0 1 2 4 11 1 1 0 0 1 2 4 11 1 1 0 0 1 2 4 11 1 1 1 1 1 1 1 1 1 1 1 1	1 3 <b>PE</b> 0 0 0 0 1 4 0 3 2 0 4 R 1 0 0 2 <b>EA</b>	1 3 <b>AR</b>	1           0           BB           1           0           2           1           0           1           2           3	4 2 50 2 0 5 8 7 8 6 8 9 9 12 7 5 1 5 5 1 0 2 0 5 1 0 2 0	1 1 0 0 0 0 0 0 0 0 0 0 0 0 0 0 0 0 0 0	3.60 7.94 0.00 0.00 0.00 0.00 0.40 1.38 1.09 1.38 1.40 1.21 1.74 ERA 0.00 ERA 3.86 3.38 3.00 2.25 5.79	40 24             -
3/6 3/13 2021 - Date 1/22 1/30 2/8 2/21 2/27 3/6 3/20 4/3 4/11 4/23 4/30 5/6 2022: Date 3/1 3/1 2022: Date 3/1 3/13 3/18 3/22 2019 - Date	RHODE ISLAND (W, 14-1) MIDDLE TENNESSEE-G1 (W, 10-7 <u>KONNER COPELA</u> FRESHMAN YEAR AT PENSACOL. Opp (Res.) vs. Seminole State (L, 6-7) vs. Coastal Alabama - Br (W, 4-0 LURLEEN B. WALLACE (L, 2-3) at Delgado (L, 1-2) *COASTAL ALABAMA - BM (W, 11-0) *DELGADO (W, 2-1) *at Chipola (W, 15-5) *TALLAHASSEE (W, 9-0) *GULF COAST STATE (W, 5-3) *TALLAHASSEE (W, 9-0) *GULF COAST STATE (W, 5-3) *at Gulf Coast State (W, 4-0) *vs. Miami Dade (L, 5-9) <u>SOPHOMORE YEAR</u> Opp (Res.) *ALABAMA STATE (W, 13-7) <u>TYLER DRABICH</u> <u>GRADUATE YEAR</u> Opp (Res.) ALABAMA STATE (W, 13-7) RHODE ISLAND-C1 (W, 16-0) MIDDLE TENNESSEE-C1 (W, 10-7 #1 OLE MISS (W, 19-5) vs. South Alabama (W, 13-12) <u>BROOKS FULLEF</u> <u>FRESHMAN YEAR</u> Opp (Res.)	W W MD'S A ST. DEC W W W W W W W W W W W W W	- - - - - - - - - - - - - - - - - - -	3.0 0.2 <b>REER</b> 3.0 1.0 2.0 4.2 6.0 6.0 6.0 6.0 6.0 5.0 5.0 5.0 <b>IP</b> 2.1 <b>ER A</b> 0.1 0.1 0.1 0.2 <b>ER A</b>	2 3 <b>AP</b> H 2 0 0 1 2 4 11 1 4 9 3 6 H 5 <b>PP</b> H 1 0 0 1 1 <b>PP</b> H	1 3 <b>PE</b> 0 0 0 0 1 4 0 3 2 0 4 R 1 0 0 2 <b>EA</b> R 1 0 0 2 <b>E</b> <b>R</b> 0 0 0 0 0 0 0 0 0 0 0 0 0	1 3 ARA ER 0 0 0 0 0 0 1 3 0 2 1 0 2 1 0 0 2 1 0 4 ER 1 0 0 2 2 1 0 2 2 1 0 2 2 1 0 2 2 1 0 2 1 3 0 2 1 3 0 2 1 3 0 2 1 0 0 2 1 3 0 2 1 0 0 2 1 0 1 0 1 0 1 0 1 0 1 0 1 0 1 0	1           0           BB           1           0           2           1           2           3           0           1           0           1           0           0           1           0           0           0           0           0           0           0           0           0           0           0           0           0           0           0	4 2 50 2 0 5 8 7 8 6 8 9 9 12 7 5 0 1 5 0 5 0 2 0 5 5 0 5 0 5 5 0 5 0 5 5 0 5 0	1 1 0 0 0 0 0 0 0 0 0 0 0 0 0 0 0 0 0 0	3.60 7.94 0.00 0.00 0.00 0.00 0.40 1.38 1.09 1.38 1.40 1.21 1.74 ERA 0.00 ERA 3.86 3.38 3.00 2.25 5.79 ERA	40 24             -
3/6 3/13 2021- Date 1/22 1/30 2/8 2/21 2/27 3/6 3/20 4/3 4/31 4/23 4/30 5/6 2022: Date 3/1 3/1 3/1 3/13 3/13 3/13 3/12 2019- Date 2/16	RHODE ISLAND (W, 14-1) MIDDLE TENNESSEE-G1 (W, 10-7 KONNER COPELAI FRESHMAN YEAR AT PENSACOL. Opp (Res.) vs. Seminole State (L, 6-7) vs. Coastal Alabama - Br (W, 4-0 LURLEEN B. WALLACE (L, 2-3) at Delgado (L, 1-2) *COASTAL ALABAMA - BM (W, 11-0) *DELGADO (W, 2-1) *at Chipola (W, 15-5) *TALLAHASSEE (W, 9-0) *GULF COAST STATE (W, 5-3) *at Gulf Coast State (W, 10-2) *at Gulf Coast State (W, 10-2) *at Gulf Coast State (W, 4-0) *vs. Miami Dade (L, 5-9) <u>SOPHOMORE YEAR</u> Opp (Res.) *ALABAMA STATE (W, 13-7) <b>TYLER DRABICH</b> GRADUATE YEAR Opp (Res.) ALABAMA STATE (W, 13-7) RHODE ISLAND-G1 (W, 10-0) MIDDLE TENNESSEE-G1 (W, 10-7 #1 OLE MISS (W, 19-5) vs. South Alabama (W, 13-12) <b>BROOKS FULLEI</b> <u>FRESHMAN YEAR</u> Opp (Res.) GEORGIA SOUTHERN (L, 5-7)	W W MD'S A ST. DEC W W W W W W W W W W W W W	- - - - - - - - - - - - - - - - - - -	3.0 0.2 <b>EEER</b> <b>IP</b> 3.0 1.0 2.0 4.2 6.0 6.0 6.0 6.0 5.0 <b>IP</b> 2.1 <b>ER A</b> <b>IP</b> 0.1 0.1 0.1 0.0 <b>ER A</b> <b>IP</b> 1.0 0.2 <b>ER A</b>	2 3 AP H 2 0 0 1 2 4 11 1 4 9 3 6 H 5 PP H 1 0 0 1 1 PP H 1 0 0 1 1 PP H 1 0 0 1 1	1 3 PE R 0 0 0 0 1 4 0 0 0 1 4 0 0 0 1 4 0 0 0 1 4 0 0 0 1 4 0 0 0 1 4 0 0 0 0 1 4 0 0 0 0 1 4 0 0 0 0 0 0 1 4 0 0 0 0 0 1 4 0 0 0 0 1 4 0 0 0 0 0 0 1 4 0 0 0 0 0 1 4 0 0 0 0 0 1 4 0 0 0 0 1 1 1 0 0 0 0 0 0 1 1 1 0 0 0 0 0 0 1 1 1 0 0 0 0 0 0 0 0 0 0 0 0 0	1 3 ARA ER 0 0 0 0 0 0 1 3 0 2 1 0 2 1 0 0 2 1 0 4 ER 1 0 0 0 2 2 RAN ER 1 0 0 0 2 1 0 0 1 1 3 0 2 1 0 0 1 1 3 0 2 1 0 0 0 0 0 0 0 0 0 0 0 0 0 0 0	1 0 BB 1 0 2 1 1 2 1 0 1 2 2 2 2 2 2 2 2 2 2 2	4 2 50 2 5 8 7 8 6 8 9 9 12 7 7 50 1 5 50 5 0 50 0	1 1 0 0 0 0 0 0 0 0 0 0 0 0 0 0 0 0 0 0	3.60 7.94 0.00 0.00 0.00 0.00 0.40 1.38 1.09 1.38 1.40 1.21 1.74 ERA 3.86 3.38 3.00 2.25 5.79 ERA 9.00	40 24             -
3/6 3/13 2021- Date 1/22 1/30 2/21 2/27 3/6 3/20 4/31 4/11 4/23 4/30 5/6 2022: Date 3/1 3/18 3/18 3/22 2019- 2/16 2/20	RHODE ISLAND (W, 14-1) MIDDLE TENNESSEE-G1 (W, 10-7 KONNER COPELAI FRESHMAN YEAR AT PENSACOL Opp (Res.) vs. Seminole State (L, 6-7) vs. Coastal Alabama - Br (W, 4-0 LURLEEN B. WALLACE (L, 2-3) at Delgado (L, 1-2) *COASTAL ALABAMA - BM (W, 11-0) *DELGADO (W, 2-1) *at Chipola (W, 15-5) *TALLAHASSEE (W, 9-0) *GULF COAST STATE (W, 5-3) *at Gulf Coast State (W, 10-2) *at NW Florida State (W, 4-0) *vs. Miami Dade (L, 5-9) <u>SOPHOMORE YEAR</u> Opp (Res.) *ALABAMA STATE (W, 13-7) <u>TYLER DRABICE</u> <u>GRADUATE YEAR</u> Opp (Res.) ALABAMA STATE (W, 13-7) RHODE ISLAND-G1 (W, 16-0) MIDDLE TENNESSEE-G1 (W, 10-7 #1 OLE MISS (W, 19-5) vs. South Alabama (W, 13-12) <u>BROOKS FULLEE</u> <u>FRESHMAN YEAR</u> Opp (Res.) GEORGIA SOUTHERN (L, 5-7) *ALABAMA AGM (W, 10-2)	W MD'S A STI A STI DEC - - - W W W W W W W W W W W W W		3.0 0.2 0.2 0.2 0.2 0.0 1.0 2.0 0.2 0.0 6.0 6.0 6.0 6.0 6.0 7.0 5.0 0.2 0.0 7.0 5.0 0.2 0.0 7.0 5.0 0.2 0.0 7.0 5.0 0 2.1 0.1 0.1 0.1 0.2 0.0 6.0 6.0 7.0 7.0 7.0 6.0 6.0 6.0 7.0 7.0 7.0 7.0 7.0 6.0 6.0 6.0 7.0 7.0 7.0 7.0 7.0 7.0 7.0 7.0 7.0 7	2 3 AP H 2 0 0 1 2 4 11 1 4 9 3 6 H 5 PP H 1 0 0 1 1 PP H 1 2	1 3 PE R 0 0 0 0 1 4 0 0 0 1 4 0 0 0 1 4 0 0 0 1 4 0 0 0 1 4 0 0 0 1 4 0 0 0 0 1 4 0 0 0 0 1 4 0 0 0 0 0 1 4 0 0 0 0 1 4 0 0 0 0 1 4 0 0 0 0 0 1 4 0 0 0 0 1 4 0 0 0 0 1 4 0 0 0 0 1 4 0 0 0 0 1 4 0 0 0 0 1 1 1 0 0 0 0 1 1 1 0 0 0 1 1 1 0 0 0 0 1 1 1 0 0 0 1 1 0 0 0 0 0 0 1 1 0 0 0 0 0 0 0 0 0 0 0 0 0	1 3 ER 0 0 0 0 0 0 0 0 0 0 0 0 0	1 0 0 0 2 1 1 2 1 0 1 2 2 2 2 2 2 2 2 2	4 2 50 2 5 8 7 8 6 8 9 9 12 7 7 8 8 6 8 9 9 12 7 7 1 5 0 1 2 0 5 1 0 2 0 5 8 7 8 8 6 8 9 9 12 7 7 8 0 5 8 7 8 9 9 9 12 7 7 0 5 8 8 7 7 8 9 9 9 12 7 7 9 12 7 7 9 9 12 7 7 9 12 7 7 9 9 12 7 7 9 12 7 7 9 9 12 7 7 9 9 12 7 7 9 12 7 7 9 9 9 12 7 7 9 12 7 7 9 9 12 7 7 9 9 12 7 7 9 9 12 7 7 9 9 12 7 7 9 9 12 7 7 9 9 12 7 7 9 9 9 12 7 7 7 9 12 7 7 9 9 12 7 7 9 9 12 7 7 7 9 9 12 7 7 9 9 12 7 7 9 9 12 7 7 9 9 12 7 7 9 9 12 7 7 9 9 12 7 7 9 12 7 7 9 9 12 7 7 9 12 7 7 9 12 7 7 9 12 7 7 9 12 7 7 9 12 7 7 9 12 7 7 9 12 7 7 9 9 12 7 7 7 9 12 7 7 9 12 7 7 7 9 10 10 10 10 10 10 10 10 10 10 10 10 10	1 1 0 0 0 0 0 0 0 0 0 0 0 0 0 0 0 0 0 0	3.60 7.94 0.00 0.00 0.00 0.00 0.40 1.38 1.09 1.38 1.40 1.21 1.74 ERA 0.00 ERA 3.86 3.38 3.00 2.25 5.79 ERA 9.00 2.25	40 24             -
3/6 3/13 2021 - Date 1/22 1/30 2/8 3/20 4/31 4/30 5/6 2/27 3/6 3/20 4/3 4/30 5/6 2022- Date 3/1 3/13 3/18 3/13 3/18 2019 - Date 2/19 - Date 2/21 2/27 3/6 3/1 2/27 2/27 3/6 3/20 2/27 2/27 3/6 3/2 2/27 2/27 3/6 3/20 2/27 2/27 3/6 3/20 2/27 2/27 3/6 3/20 2/27 2/27 2/27 3/6 3/20 2/27 2/27 2/27 3/6 3/20 2/27 2/27 2/27 2/27 2/27 2/27 2/27 2	RHODE ISLAND (W, 14-1) MIDDLE TENNESSEE-G1 (W, 10-7 KONNER COPELAI FRESHMAN YEAR AT PENSACOL Opp (Res.) vs. Seminole State (L, 6-7) vs. Coastal Alabama - Br (W, 4-0 LURLEEN B. WALLACE (L, 2-3) at Delgado (L, 1-2) *COASTAL ALABAMA - BM (W, 11-0) *DELGADO (W, 2-1) *at Chipola (W, 15-5) *TALLAHASSEE (W, 9-0) *GULF COAST STATE (W, 5-3) *at Gulf Coast State (W, 4-0) *ULF COAST STATE (W, 5-3) *at Gulf Coast State (W, 4-0) *vs. Miami Dade (L, 5-9) <u>SOPHOMORE YEAR</u> Opp (Res.) ALABAMA STATE (W, 13-7) <b>TYLER DRABICH</b> GRADUATE YEAR Opp (Res.) ALABAMA STATE (W, 13-7) RHODE ISLAND-G1 (W, 16-0) MIDDLE TENNESSEE-G1 (W, 10-7 #1 OLE MISS (W, 19-5) vs. South Alabama (W, 13-12) <b>BROOKS FULLEI</b> FRESHMAN YEAR Opp (Res.) GEORGIA SOUTHERN (L, 5-7) *ALABAMA AGM (W, 10-2) CINCINNATI (W, 9-5)	W MD'S A ST. DEC - W W W W W W W W W W W W W		3.0 0.2 <b>EEER</b> 3.0 1.0 2.0 6.0 6.0 3.1 7.0 6.0 7.0 5.0 7.0 5.0 7.0 5.0 7.0 5.0 7.0 5.0 7.0 5.0 7.0 7.0 6.0 7.0 7.0 5.0 7.0 7.0 5.0 7.0 7.0 7.0 6.0 7.0 7.0 6.0 7.0 7.0 7.0 6.0 7.0 7.0 7.0 7.0 6.0 7.0 7.0 7.0 7.0 7.0 7.0 7.0 7.0 7.0 7	2 3 <b>AP</b> H 2 0 0 1 2 4 11 1 4 9 3 6 H 5 <b>PP</b> H 1 0 0 1 1 <b>PP</b> H 1 2 0	1 3 <b>PE</b> 0 0 0 0 0 0 0 0 0 0 0 0 0	1 3 ER 0 0 0 0 0 0 0 0 0 0 0 0 0	1 0 0 0 2 1 2 2 2 2 2 2 2 2 2 2 2 2 2 2	4 2 5 0 5 8 7 8 9 9 9 12 7 5 1 7 50 1 5 0 2 0 5 0 2 0 5 1 0 2 0 5 1 0 2 0 5 8 7 7 8 7 7 8 9 9 9 12 7 0 5 8 7 7 0 5 8 7 7 0 5 8 7 7 8 9 9 9 12 7 7 0 5 8 7 7 8 7 7 8 7 7 7 7 7 7 7 7 8 7 7 7 7 7 8 7 7 8 7 7 7 7 7 8 7	1 1 HR 0 0 0 0 0 0 0 0 0 0 0 0 0	3.60 7.94 0.00 0.00 0.00 0.00 0.40 1.38 1.09 1.38 1.40 1.21 1.74 ERA 0.00 ERA 3.86 3.38 3.00 2.25 5.79 ERA 9.00 2.25 1.59	40 24             -
3/6 3/13 2021- Date 1/22 1/30 2/8 2/21 2/27 3/6 3/20 4/3 4/30 5/6 2022- 0 3/1 3/1 3/1 3/1 3/1 3/1 3/1 3/1 3/1 3/22 2019- Date 2/16 2/20 2/20 2/21 2/27 3/2 3/2 3/2 3/2 2/27 2/27 2/27 2/2	RHODE ISLAND (W, 14-1) MIDDLE TENNESSEE-G1 (W, 10-7 KONNER COPELAI FRESHMAN YEAR AT PENSACOL Opp (Res.) vs. Seminole State (L, 6-7) vs. Coastal Alabama - Br (W, 4-0 LURLEEN B. WALLACE (L, 2-3) at Delgado (L, 1-2) *COASTAL ALABAMA - BM (W, 11-0) *DELGADO (W, 2-1) *at Chipola (W, 15-5) *TALLAHASSEE (W, 9-0) *GULF COAST STATE (W, 5-3) *At LAHASSEE (W, 9-0) *GULF COAST STATE (W, 5-3) *At Gulf Coast State (W, 4-0) *vs. Miami Dade (L, 5-9) <u>SOPHOMORE YEAR</u> Opp (Res.) *ALABAMA STATE (W, 13-7) RHODE ISLAND-G1 (W, 16-0) MIDDLE TENNESSEE-G1 (W, 10-7 #1 OLE MISS (W, 19-5) vs. South Alabama (W, 13-12) <u>BROOKS FULLEE</u> <u>FRESHMAN YEAR</u> Opp (Res.) GEORGIA SOUTHERN (L, 5-7) *ALABAMA A&M (W, 10-2) CINCINNATI (W, 9-5) UT MARTIN (W, 15-9)	W MD'S A STI A STI DEC - - - W W W W W W W W W W W W W		3.0 0.2 <b>EEER</b> 3.0 1.0 2.0 6.0 3.1 7.0 6.0 3.1 7.0 6.0 5.0 7.0 5.0 7.0 5.0 7.0 5.0 7.0 5.0 7.0 5.0 7.0 5.0 7.0 5.0 7.0 5.0 7.0 5.0 7.0 7.0 7.0 6.0 7.0 7.0 7.0 7.0 7.0 7.0 7.0 7.0 7.0 7	2 3 APP H 2 0 0 0 1 2 4 11 1 1 2 4 4 9 3 3 6 H 5 PP H 1 1 0 0 1 1 2 4 4 9 3 6 6 H 1 1 1 1 0 0 0 1 1 2 2 4 1 11 1 1 0 0 0 1 1 2 2 4 1 11 1 1 0 0 0 1 1 2 2 4 1 11 1 1 0 0 0 0 1 1 1 1 0 0 0 0	1 3 PPE. R 0 0 0 0 0 0 0 0 0 1 4 0 3 2 0 4 0 0 3 2 0 4 1 0 0 0 2 2 0 4 1 0 0 0 2 0 4 1 1 0 0 0 2 0 0 0 0 0 0 0 0 0 0 0 0	1 3 ER 0 0 0 0 0 0 0 0 0 0 0 0 0	1 0 0 1 2 1 2 2 2 2 2 2 2 2 2 2 2 2 2 2	4 2 5 0 5 8 7 8 9 9 9 12 7 5 0 1 5 0 2 0 5 8 7 8 8 9 9 9 12 7 0 1 0 2 0 5 8 7 8 0 5 8 7 7 8 0 5 8 7 7 8 0 5 8 7 7 8 0 5 8 7 7 8 0 5 8 7 7 8 0 5 8 7 7 8 0 5 8 7 7 8 0 5 8 7 7 8 0 5 8 7 7 8 0 5 8 7 7 8 9 9 9 12 7 7 0 5 8 7 8 7 8 9 9 9 12 7 7 0 5 8 7 8 0 5 8 7 8 9 9 9 9 12 7 7 0 5 8 7 8 0 5 8 7 8 9 9 9 9 12 7 7 0 10 10 10 10 10 10 10 10 10 10 10 10 1	1 1 HR 0 0 0 0 0 0 0 0 0 0 0 0 0	3.60 7.94 0.00 0.00 0.00 0.00 0.40 1.38 1.09 1.38 1.40 1.21 1.74 ERA 0.00 ERA 3.86 3.38 3.00 2.25 5.79 ERA 9.00 2.25 5.79	40 24             -
3/6 3/13 2021- Date 1/22 1/30 2/8 2/21 2/27 3/6 3/20 4/3 4/3 4/30 5/6 2022- Date 3/1 3/1 3/5 3/13 3/18 3/22 2019- 2019- 2/16 2/20 2/16 2/20 3/2 3/5 3/5 3/5 3/5 3/5	RHODE ISLAND (W, 14-1) MIDDLE TENNESSEE-G1 (W, 10-7 <u>KONNER COPELAI</u> <u>PRESHMAN YEAR AT PENSACOL</u> <u>Opp (Res.)</u> vs. Seminole State (L, 6-7) vs. Coastal Alabama - Br (W, 4-0 LURLEEN B. WALLACE (L, 2-3) at Delgado (L, 1-2) *COASTAL ALABAMA - BM (W, 11-0) *DELGADO (W, 2-1) *at Chipola (W, 15-5) *TALLAHASSEE (W, 9-0) *GULF COAST STATE (W, 5-3) *at Gulf Coast State (W, 4-0) *vs. Miami Dade (L, 5-9) <u>SOPHOMORE YEAR</u> <u>Opp (Res.)</u> *ALABAMA STATE (W, 13-7) <u>TYLER DRABICK</u> <u>GRADUATE YEAR</u> <u>Opp (Res.)</u> ALABAMA STATE (W, 13-7) <u>RHODE ISLAND-C1 (W, 16-0)</u> MIDDLE TENNESSEE-G1 (W, 10-7 #1 OLE MISS (W, 19-5) vs. South Alabama (W, 13-12) <u>BROOKS FULLEE</u> <u>FRESHMAN YEAR</u> <u>Opp (Res.)</u> GEORGIA SOUTHERN (L, 5-7) *ALABAMA AGM (W, 10-2) CINCINNATI (W, 9-5) UT MARTIN (W, 15-9) UTSA (W, 8-3)	W W W A ST. DEC  W W W W W W W W W W W W U L DEC  C C C C C C C C C C C C C C C C C		3.0 0.2 <b>REER</b> 3.0 1.0 2.0 4.2 6.0 6.0 3.1 7.0 6.0 6.0 5.0 5.0 5.0 <b>IP</b> 2.1 0.1 0.1 0.1 0.2 <b>ER A</b> <b>IP</b> 1.0 3.0 0.2 <b>ER A</b> 1.0 1.0 2.1 1.0 2.1 1.0 2.1 1.0 2.1 1.0 2.1 1.0 2.1 1.0 2.0 4.2 5.0 5.0 5.0 5.0 5.0 5.0 5.0 5.0 5.0 5.0	2 3 APP H 2 0 0 0 1 2 4 11 1 4 9 3 6 H 5 PPP H 1 0 0 1 1 1 2 0 0 1 1 2 4 11 1 1 4 9 3 6 H 5 PPP H 1 2 0 0 0 1 2 4 1 1 1 1 4 9 3 6 H 5 PPP H 1 2 0 0 0 0 1 1 2 4 1 1 1 1 4 1 2 0 0 0 0 0 1 2 4 1 1 1 1 4 1 2 0 0 0 0 0 1 2 4 1 1 1 1 1 4 1 2 0 0 0 0 1 1 2 4 1 1 1 1 1 4 1 2 0 0 0 0 1 1 2 4 1 1 1 1 1 4 1 2 0 0 0 0 1 1 2 4 1 1 1 1 1 4 1 2 0 0 0 0 1 1 2 4 1 1 1 1 1 4 1 2 0 0 0 0 1 1 2 4 1 1 1 1 1 4 1 2 0 0 0 0 1 1 2 4 1 1 1 1 1 4 1 2 0 0 0 0 1 1 2 4 1 1 1 1 1 4 1 2 0 0 0 0 1 1 2 4 1 1 1 1 1 4 1 2 0 0 0 0 1 1 2 4 1 1 1 1 1 1 4 1 2 0 0 2 0 0 1 1 2 4 1 1 1 1 1 1 1 1 1 1 1 1 1 1 1 1 1 1 1	1 3 PE. R 0 0 0 0 0 0 0 0 0 0 0 0 0 0 0 0 0 0 0	1 3 ER 0 0 0 0 0 0 0 0 0 0 0 0 0	1           0           BB           1           0           2           1           2           3           1	4 2 50 2 0 5 8 7 8 6 8 9 9 12 7 7 50 1 50 5 1 0 2 0 5 0 3 1 0 0 3 1 0 0 0 3 1 0 0 5 0 5 0 5 0 5 0 5 7 7 0 5 7 7 0 5 7 7 0 5 7 7 7 0 5 7 7 7 7	1 1 HR 0 0 0 0 0 0 0 0 0 0 0 0 0	3.60 7.94 0.00 0.00 0.00 0.00 0.40 1.38 1.09 1.38 1.40 1.21 1.74 ERA 3.86 3.38 3.00 2.25 5.79 ERA 9.00 2.25 5.79	40 24             -
3/6 3/13 2021- Date 1/22 1/30 2/8 2/21 2/27 3/6 3/20 4/3 4/30 5/6 2022- 0 3/1 3/1 3/1 3/1 3/1 3/1 3/1 3/1 3/1 3/22 2019- Date 2/16 2/20 2/20 2/21 2/27 3/2 3/2 3/2 3/2 2/27 2/27 2/27 2/2	RHODE ISLAND (W, 14-1) MIDDLE TENNESSEE-G1 (W, 10-7 KONNER COPELAI FRESHMAN YEAR AT PENSACOL Opp (Res.) vs. Seminole State (L, 6-7) vs. Coastal Alabama - Br (W, 4-0 LURLEEN B. WALLACE (L, 2-3) at Delgado (L, 1-2) *COASTAL ALABAMA - BM (W, 11-0) *DELGADO (W, 2-1) *at Chipola (W, 15-5) *TALLAHASSEE (W, 9-0) *GULF COAST STATE (W, 5-3) *At LAHASSEE (W, 9-0) *GULF COAST STATE (W, 5-3) *At Gulf Coast State (W, 4-0) *vs. Miami Dade (L, 5-9) <u>SOPHOMORE YEAR</u> Opp (Res.) *ALABAMA STATE (W, 13-7) RHODE ISLAND-G1 (W, 16-0) MIDDLE TENNESSEE-G1 (W, 10-7 #1 OLE MISS (W, 19-5) vs. South Alabama (W, 13-12) <u>BROOKS FULLEE</u> <u>FRESHMAN YEAR</u> Opp (Res.) GEORGIA SOUTHERN (L, 5-7) *ALABAMA A&M (W, 10-2) CINCINNATI (W, 9-5) UT MARTIN (W, 15-9)	W W W A ST. DEC - W W W W W W W W W W W W W U L DEC		3.0 0.2 <b>EEER</b> 3.0 1.0 2.0 6.0 3.1 7.0 6.0 3.1 7.0 6.0 5.0 7.0 5.0 7.0 5.0 7.0 5.0 7.0 5.0 7.0 5.0 7.0 5.0 7.0 5.0 7.0 5.0 7.0 5.0 7.0 7.0 7.0 6.0 7.0 7.0 7.0 7.0 7.0 7.0 7.0 7.0 7.0 7	2 3 APP H 2 0 0 0 1 2 4 11 1 1 2 4 4 9 3 3 6 H 5 PP H 1 1 0 0 1 1 2 4 4 9 3 6 6 H 1 1 1 1 0 0 0 1 1 2 2 4 1 11 1 1 0 0 0 1 1 2 2 4 1 11 1 1 0 0 0 1 1 2 2 4 1 11 1 1 0 0 0 0 1 1 1 1 0 0 0 0	1 3 PPE. R 0 0 0 0 0 0 0 0 0 1 4 0 3 2 0 4 0 0 3 2 0 4 1 0 0 0 2 2 0 4 1 0 0 0 2 0 4 1 1 0 0 0 2 0 0 0 0 0 0 0 0 0 0 0 0	1 3 ER 0 0 0 0 0 0 0 0 0 0 0 0 0	1 0 0 1 2 2 2 2 2 2 2 2 2 2 2 2 2 2 2 2	4 2 5 0 5 8 7 8 9 9 9 12 7 5 0 1 5 0 2 0 5 8 7 8 8 9 9 9 12 7 0 1 0 2 0 5 8 7 8 0 5 8 7 7 8 0 5 8 7 7 8 0 5 8 7 7 8 0 5 8 7 7 8 0 5 8 7 7 8 0 5 8 7 7 8 0 5 8 7 7 8 0 5 8 7 7 8 0 5 8 7 7 8 0 5 8 7 7 8 9 9 9 12 7 7 0 5 8 7 8 7 8 9 9 9 12 7 7 0 5 8 7 8 0 5 8 7 8 9 9 9 9 12 7 7 0 5 8 7 8 0 5 8 7 8 9 9 9 9 12 7 7 0 10 10 10 10 10 10 10 10 10 10 10 10 1	1 1 HR 0 0 0 0 0 0 0 0 0 0 0 0 0	3.60 7.94 0.00 0.00 0.00 0.00 0.40 1.38 1.09 1.38 1.40 1.21 1.74 ERA 0.00 ERA 3.86 3.38 3.00 2.25 5.79 ERA 9.00 2.25 5.79	40 24             -

3/23	at #4 Mississippi State (L, 2-15)	-	-	3.2	4	1	1	3	З	0	1.62	67
3/30	*at South Carolina (L, 0-4)	L	-	5.0	3	2	2	4	4	1	2.08	88
4/5	*#9 ARKANSAS (L, 6-9)	-	-	3.1	3	3	2	4	4	0	2.52	76
4/9	JACKSONVILLE STATE (L, 6-11)	-	-	0.0	0	1	1	2	0	0	2.88	15
4/13	*at #12 Texas A&M (W, 7-0)	W	Х	6.0	4	0	0	3	4	0	2.32	93
4/20	*#17 OLE MISS (W, 6-5)	-	-	4.2	5	3	З	2	6	2	2.78	79
	*at #4 Vanderbilt (L, 5-9)	L	-	1.2	4	4	2	2	1	1	3.13	37
4/26												
5/4	*ALABAMA (L, 6-7)	-	-	3.0	3	2	2	2	З	0	3.35	61
5/11	#7 GEORGIA (L, 8-10)	-	-	0.2	0	0	0	0	1	0	3.29	4
5/14	*NORTH ALABAMA (W, 8-7)	-	-	1.1	3	4	4	3	1	0	4.04	36
5/17	at #20 LSU (L, 1-5)			1.0	1	1	1	1	1	0	4.15	16
		-	-									
5/18	at #20 LSU (W, 5-4)	-	-	0.1	0	0	0	0	0	0	4.12	3
5/22	vs. #2 Vanderbilt (L, 1-11)	-	-	0.1	2	2	2	0	1	0	4.50	17
5/23	vs. #17 LSU (L, 3-4)	-	-	0.0	0	0	0	0	0	0	4.50	2
2020	- SOPHOMORE YEAR											
		DEC	~~						~ .		<b>FD</b> 4	ND
Date	Opp (Res.)	DEC	-	IP				BBS			ERA	NP
2/16	ILLINOIS-CHICAGO (W, 14-0)	-	-	2.0	2	0	0	0	3	0	0.00	34
2/25	*ALABAMA A&M (W, 10-0)	W	- 4	4.0	5	0	0	0	3	0	0.00	60
3/10	*GEORGIA TECH (L, 2-6)	L	-	2.0	4	3	2	1	1	0	2.25	42
5/10		L	-	2.0	4	J	2	'		U	2.25	42
2024												
	JUNIOR YEAR											
Date	Opp (Res.)	DEC	QS	IP	Н	R	ER	BB	<u>S0</u>	HR	ERA	NP
2/19	PRESBYTERIAN (W, 14-3)	-	-	1.0	2	0	0	0	1	0	0.00	15
2/21	PRESBYTERIAN (W, 2-1 [10])	-	-	2.1	2	1	1	1	3	0	2.70	38
				1.2	5	5	5	3	2		10.80	58
2/27	vs. Baylor (L, 6-12)	-	-							0		
3/5	#18 BOSTON COLLEGE (L, 2-8)	-	-	1.2	1	3	2	1	3	1	10.80	34
3/9	at UAB (W, 6-5)	-	-	0.0	1	3	3	2	0	0	14.85	17
3/14	LITTLE ROCK (L, 6-12)	-	-	0.2	2	0	0	0	0	0	13.50	9
3/20	at #4 Ole Miss (L, 5-6)	-	_	2.1	3	0	0	3	3	0	10.24	47
		-	-									
3/27	KENTUCKY (L, 4-6)	-	-	2.1	1	0	0	1	2	0	8.25	36
4/2	at #1 Arkansas (L, 5-6)	-	-	0.0	0	0	0	1	0	0	8.25	5
4/11	#4 MISSISSIPPI STATE (L, 10-19	3) -	-	1.0	2	3	3	0	1	1	9.69	18
4/21	JAX STATE (W, 8-7 [10])	-	-	1.0	1	1	1	1	1	0	9.64	22
	• • • • • •	-	-	0.1	0	0	0	0		0		4
5/7	LSU (L, 6-9)	-	-						0		9.42	
5/12	at Samford (L, 1-6)	-	-	1.0	1	0	0	0	2	0	8.80	16
5/15	TEXAS A&M (L, 9-11)	-	-	0.0	0	0	0	1	0	0	8.80	6
5/18	NORTH ALABAMA (W, 14-6)	-	-	2.0	1	0	0	1	1	0	7.79	22
5/20	at Missouri (W, 15-6)	_	_	0.2	2	2	2	2	1	0	8.50	30
5/20	at 141330411 (14, 15 0)			0.2	2	2	2	2		0	0.50	50
2022	- SENIOR YEAR											
Date	Opp (Res.)	DEC	QS	IP	Н	R	ER	BB	50	HR	ERA	NP
		DEC -	QS -									
2/23	TROY (W, 13-1)	-	-	1.0	1	0	0	1	2	0	0.00	26
2/23 3/1	TROY (W, 13-1) ALABAMA STATE (W, 13-7)	-	-	1.0 0.1	1 3	0 4	0 4	1 2	2 0	0 0	0.00 27.00	26 27
2/23	TROY (W, 13-1)	-	-	1.0	1	0	0	1	2	0 0	0.00	26
2/23 3/1	TROY (W, 13-1) ALABAMA STATE (W, 13-7) vs. South Alabama (W, 13-12)	- - -	-	1.0 0.1 0.0	1 3 2	0 4 2	0 4 2	1 2 1	2 0 0	0 0	0.00 27.00	26 27
2/23 3/1	TROY (W, 13-1) ALABAMA STATE (W, 13-7) vs. South Alabama (W, 13-12)	- - -	-	1.0 0.1 0.0	1 3 2	0 4 2	0 4 2	1 2 1	2 0 0	0 0	0.00 27.00	26 27
2/23 3/1 3/22	TROY (W, 13-1) ALABAMA STATE (W, 13-7) vs. South Alabama (W, 13-12) JOSEPH GONZAL	- - -	-	1.0 0.1 0.0	1 3 2	0 4 2	0 4 2	1 2 1	2 0 0	0 0	0.00 27.00	26 27
2/23 3/1 3/22 <u>2021 -</u>	TROY (W, 13-1) ALABAMA STATE (W, 13-7) vs. South Alabama (W, 13-12) JOSEPH GONZAL FRESHMAN YEAR	- - - .EZ'S (	- - - CAR	1.0 0.1 0.0 EER	1 3 2 <b>AP</b>	0 4 2 PE/	0 4 2 <b>ARA</b>	1 2 1 NCE	2 0 0	0 0 0	0.00 27.00 40.50	26 27 13
2/23 3/1 3/22 <u>2021 -</u> Date	TROY (W, 13-1) ALABAMA STATE (W, 13-7) vs. South Alabama (W, 13-12) JOSEPH GONZAL FRESHMAN YEAR Opp (Res.)	- - - .EZ'S (	- - CAR	1.0 0.1 0.0 <b>EER</b>	1 3 2 <b>AP</b>	0 4 2 PE/	0 4 2 <b>ARA</b> ER	1 2 1 <b>NCE</b> BB	2 0 0 <b>5</b>	0 0 0 HR	0.00 27.00 40.50 ERA	26 27 13 NP
2/23 3/1 3/22 <u>2021 -</u> <u>Date</u> 2/20	TROY (W, 13-1) ALABAMA STATE (W, 13-7) vs. South Alabama (W, 13-12) JOSEPH GONZAL FRESHMAN YEAR Opp (Res.) PRESBYTERIAN (W, 6-1)	- - - .EZ'S (	- - - CAR	1.0 0.1 0.0 EER IP 1.0	1 3 2 <b>AP</b> <u>H</u> 2	0 4 2 PE/	0 4 2 <b>ARA</b> <u>ER</u> 0	1 2 1 <b>NCE</b> <u>BB</u> 0	2 0 5 50	0 0 0 HR 0	0.00 27.00 40.50 ERA 0.00	26 27 13 <u>NP</u> 12
2/23 3/1 3/22 <u>2021 -</u> Date	TROY (W, 13-1) ALABAMA STATE (W, 13-7) vs. South Alabama (W, 13-12) JOSEPH GONZAL FRESHMAN YEAR Opp (Res.)	- - - .EZ'S (	- - CAR	1.0 0.1 0.0 <b>EER</b>	1 3 2 <b>AP</b>	0 4 2 PE/	0 4 2 <b>ARA</b> ER	1 2 1 <b>NCE</b> BB	2 0 0 <b>5</b>	0 0 0 HR	0.00 27.00 40.50 ERA	26 27 13 NP
2/23 3/1 3/22 <u>2021 -</u> <u>Date</u> 2/20	TROY (W, 13-1) ALABAMA STATE (W, 13-7) vs. South Alabama (W, 13-12) JOSEPH GONZAL FRESHMAN YEAR Opp (Res.) PRESBYTERIAN (W, 6-1)	- - - .EZ'S (	- - CAR	1.0 0.1 0.0 EER IP 1.0	1 3 2 <b>AP</b> <u>H</u> 2	0 4 2 PE/	0 4 2 <b>ARA</b> <u>ER</u> 0	1 2 1 <b>NCE</b> <u>BB</u> 0	2 0 5 50	0 0 0 HR 0	0.00 27.00 40.50 ERA 0.00	26 27 13 <u>NP</u> 12
2/23 3/1 3/22 2021 - Date 2/20 2/24 2/26	TROY (W, 13-1) ALABAMA STATE (W, 13-7) vs. South Alabama (W, 13-12) <u>JOSEPH GONZAL</u> <u>FRESHMAN YEAR</u> <u>Opp (Res.)</u> PRESBYTERIAN (W, 6-1) ALABAMA AGM (W, 33-0) vs. #25 Oklahoma (L, 3-4 [10])	- - -	- - CAR QS -	1.0 0.1 0.0 EER IP 1.0 1.0 1.1	1 2 <b>AP</b> H 2 0 4	0 4 2 <b>PE</b> 7 0 0	0 4 2 <b>ARA</b> ER 0 1	1 2 1 <b>NCE</b> 0 0 0	2 0 5 50 1 2 0	0 0 HR 0 0	0.00 27.00 40.50 ERA 0.00 0.00 2.70	26 27 13 <u>NP</u> 12 11 25
2/23 3/1 3/22 <u>2021-</u> <u>Date</u> 2/20 2/24 2/26 3/9	TROY (W, 13-1) ALABAMA STATE (W, 13-7) vs. South Alabama (W, 13-12) <u>JOSEPH GONZAL</u> <u>FRESHMAN YEAR</u> <u>Opp (Res.)</u> PRESBYTERIAN (W, 6-1) ALABAMA A&M (W, 33-0) vs. #25 Oklahoma (L, 3-4 [10]) *at UAB (W, 6-5)	- - -	- - CAR QS -	1.0 0.1 0.0 EER 1.0 1.0 1.1 5.0	1 3 2 <b>AP</b> <u>H</u> 2 0 4 1	0 4 2 <b>PE</b> 7 0 1	0 4 2 <b>ARA</b> 0 0 1 1	1 2 1 <b>NCE</b> 0 0 0 0	2 0 5 50 1 2 0 7	0 0 0 HR 0 0 0 0	0.00 27.00 40.50 ERA 0.00 0.00 2.70 2.16	26 27 13 <u>NP</u> 12 11 25 60
2/23 3/1 3/22 <u>2021-</u> <u>Date</u> 2/20 2/24 2/26 3/9 3/14	TROY (W, 13-1) ALABAMA STATE (W, 13-7) vs. South Alabama (W, 13-12) <u>IOSEPH GONZAL</u> FRESHMAN YEAR Opp (Res.) PRESBYTERIAN (W, 6-1) ALABAMA AGM (W, 33-0) vs. #25 Oklahoma (L, 3-4 [10]) *at UAB (W, 6-5) LITTLE ROCK (L, 6-12)	- - - - - - - - - - - - - - -	- - - - - - - - - - - - -	1.0 0.1 0.0 <b>EER</b> 1.0 1.0 1.1 5.0 0.2	1 3 2 <b>AP</b> 4 0 4 1 2	0 4 2 <b>PE</b> 0 0 1 1 1	0 4 2 <b>ARA</b> 0 0 1 1 1	1 2 1 <b>NCE</b> 0 0 0 0 0 0	2 0 5 5 1 2 0 7 0	0 0 0 HR 0 0 0 0 0	0.00 27.00 40.50 ERA 0.00 0.00 2.70 2.16 3.00	26 27 13 NP 12 11 25 60 12
2/23 3/1 3/22 <u>Date</u> 2/20 2/24 2/26 3/9 3/14 3/16	TROY (W, 13-1) ALABAMA STATE (W, 13-7) vs. South Alabama (W, 13-12) <b>JOSEPH GONZAL</b> FRESHMAN YEAR Opp (Res.) PRESBYTERIAN (W, 6-1) ALABAMA A6M (W, 33-0) vs. #25 Oklahoma (L, 3-4 [10]) *at UAB (W, 6-5) LITTLE ROCK (L, 6-12) at Lipscomb (W, 9-7)	- - - - - - - - - - - - - - - - - -	- - CAR QS -	1.0 0.1 0.0 <b>EER</b> 1.0 1.0 1.1 5.0 0.2 1.1	1 3 2 <b>AP</b> <u>H</u> 2 0 4 1	0 4 2 <b>PE</b> 7 0 1	0 4 2 <b>ARA</b> 0 0 1 1 1 1 0	1 2 1 <b>NCE</b> 0 0 0 0	2 0 5 50 1 2 0 7	0 0 0 HR 0 0 0 0 0 0	0.00 27.00 40.50 ERA 0.00 0.00 2.70 2.16 3.00 2.61	26 27 13 <u>NP</u> 12 11 25 60
2/23 3/1 3/22 <u>2021-</u> <u>Date</u> 2/20 2/24 2/26 3/9 3/14	TROY (W, 13-1) ALABAMA STATE (W, 13-7) vs. South Alabama (W, 13-12) <u>IOSEPH GONZAL</u> FRESHMAN YEAR Opp (Res.) PRESBYTERIAN (W, 6-1) ALABAMA AGM (W, 33-0) vs. #25 Oklahoma (L, 3-4 [10]) *at UAB (W, 6-5) LITTLE ROCK (L, 6-12)	- - - - - - - - - - - - - - -	- - - - - - - - - - - - -	1.0 0.1 0.0 <b>EER</b> 1.0 1.0 1.1 5.0 0.2	1 3 2 <b>AP</b> 4 0 4 1 2	0 4 2 <b>PE</b> 0 0 1 1 1	0 4 2 <b>ARA</b> 0 0 1 1 1	1 2 1 <b>NCE</b> 0 0 0 0 0 0	2 0 5 5 1 2 0 7 0	0 0 0 HR 0 0 0 0 0	0.00 27.00 40.50 ERA 0.00 0.00 2.70 2.16 3.00	26 27 13 NP 12 11 25 60 12
2/23 3/1 3/22 <u>Date</u> 2/20 2/24 2/26 3/9 3/14 3/16	TROY (W, 13-1) ALABAMA STATE (W, 13-7) vs. South Alabama (W, 13-12) <b>JOSEPH GONZAL</b> FRESHMAN YEAR Opp (Res.) PRESBYTERIAN (W, 6-1) ALABAMA A6M (W, 33-0) vs. #25 Oklahoma (L, 3-4 [10]) *at UAB (W, 6-5) LITTLE ROCK (L, 6-12) at Lipscomb (W, 9-7)	- - - - - - - - - - - - - - - - - -	- - - - - - - - - - - - -	1.0 0.1 0.0 <b>EER</b> 1.0 1.0 1.1 5.0 0.2 1.1	1 3 2 <b>AP</b> 0 4 1 2 1	0 4 2 <b>PE/</b> 0 1 1 1 0	0 4 2 <b>ARA</b> 0 0 1 1 1 1 0	1 2 1 <u>BB</u> 0 0 0 0 0 0 0 0	2 0 5 50 1 2 0 7 0 1	0 0 0 HR 0 0 0 0 0 0	0.00 27.00 40.50 ERA 0.00 0.00 2.70 2.16 3.00 2.61	26 27 13 NP 12 11 25 60 12 17
2/23 3/1 3/22 <u>Date</u> 2/20 2/24 2/26 3/9 3/14 3/16 3/19 3/27	TROY (W, 13-1) ALABAMA STATE (W, 13-7) vs. South Alabama (W, 13-12) <u>JOSEPH GONZAU</u> <u>FRESHMAN YEAR</u> <u>Opp (Res.)</u> PRESBYTERIAN (W, 6-1) ALABAMA A&M (W, 33-0) vs. #25 Oklahoma (L, 3-4 [10]) *at UAB (W, 6-5) LITTLE ROCK (L, 6-12) at Lipscomb (W, 9-7) at #4 Ole Miss (L, 0-1) *KENTUCKY (L, 4-6)	- - - - - - - - - - - - - - - - - - -	- - - - - - - - - - - - - - - - -	1.0 0.1 0.0 <b>EER</b> 1.0 1.0 1.1 5.0 0.2 1.1 1.0 4.0	1 3 2 <b>AP</b> 2 0 4 1 2 1 1 8	0 4 2 <b>PE</b> 0 1 1 1 0 1 5	0 4 2 <b>ARA</b> 0 0 1 1 1 1 0 1 5	1 2 1 <b>NCE</b> 0 0 0 0 0 0 0 0 0 2	2 0 5 5 1 2 0 7 0 1 0 4	0 0 0 0 0 0 0 0 0 0 0 0 0 0 0 0 0 0	0.00 27.00 40.50 ERA 0.00 0.00 2.70 2.16 3.00 2.61 3.18 5.28	26 27 13 12 11 25 60 12 17 16 71
2/23 3/1 3/22 <u>Date</u> 2/20 2/24 2/26 3/9 3/14 3/16 3/19 3/27 4/3	TROY (W, 13-1) ALABAMA STATE (W, 13-7) vs. South Alabama (W, 13-12) <u>JOSEPH GONZAL</u> <u>FRESHMAN YEAR</u> <u>Opp (Res.)</u> PRESBYTERIAN (W, 6-1) ALABAMA A&M (W, 33-0) vs. #25 Oklahoma (L, 3-4 [10]) *at UAB (W, 6-5) LITTLE ROCK (L, 6-12) at UAB (W, 6-5) LITTLE ROCK (L, 6-12) at #4 Ole Miss (L, 0-1) *KENTUCKY (L, 4-6) *at #1 Arkansas (L, 5-6 [10])	- - - - - - - - - - - - - - - - - - -	- - - - - - - - - - - - - - - - -	1.0 0.1 0.0 <b>EER</b> 1.0 1.0 1.1 5.0 0.2 1.1 1.0 4.0 5.0	1 3 2 <b>AP</b> 4 1 2 1 1 2 1 8 2	0 4 2 <b>PE</b> 0 1 1 1 0 1 5 2	0 4 2 <b>ARA</b> 0 0 1 1 1 1 0 1 5 2	1 2 1 <u>BB</u> 0 0 0 0 0 0 0 0 2 5	2 0 5 50 1 2 0 7 0 1 0 4 1	0 0 0 0 0 0 0 0 0 0 0 0 0 0 0 0 0 0 0	0.00 27.00 40.50 ERA 0.00 0.00 2.70 2.16 3.00 2.61 3.18 5.28 4.87	26 27 13 12 11 25 60 12 17 16 71 86
2/23 3/1 3/22 <u>2021 -</u> <u>Date</u> 2/20 2/24 2/26 3/9 3/14 3/16 3/19 3/27 4/3 4/11	TROY (W, 13-1) ALABAMA STATE (W, 13-7) vs. South Alabama (W, 13-12) <u>IOSEPH GONZAL</u> <u>FRESHMAN YEAR</u> <u>Opp (Res.)</u> PRESBYTERIAN (W, 6-1) ALABAMA AGM (W, 33-0) vs. #25 Oklahoma (L, 3-4 [10]) *at UAB (W, 6-5) LITTLE ROCK (L, 6-12) at Lipscomb (W, 9-7) at #4 Ole Miss (L, 0-1) *KENTUCKY (L, 4-6) *at #1 Arkansas (L, 5-6 [10]) *#4 MISSISSIPPI STATE (L, 10-1	- - - - - - - - - - - - - - - - - - -	- - - - - - - - - - - - - - - - - - -	1.0 0.1 0.0 <b>EER</b> 1.0 1.0 1.1 5.0 0.2 1.1 1.0 4.0 5.0 0.2	1 3 2 <b>AP</b> 4 1 2 4 1 2 1 1 8 2 7	0 4 2 <b>PE</b> 0 1 1 1 0 1 5 2 9	0 4 2 <b>ARA</b> 0 1 1 1 1 0 1 5 2 9	1 2 1 <u>BB</u> 0 0 0 0 0 0 0 0 0 2 5 1	2 0 5 5 1 2 0 7 0 1 0 4 1 9	0 0 0 0 0 0 0 0 0 0 0 0 0 0 0 0 0 0 0	0.00 27.00 40.50 0.00 0.00 2.70 2.16 3.00 2.61 3.18 5.28 4.87 8.57	26 27 13 12 11 25 60 12 17 16 71 86 44
2/23 3/1 3/22 <u>2021 -</u> <u>Date</u> 2/20 2/24 2/26 3/9 3/14 3/16 3/19 3/27 4/3 4/11 4/17	TROY (W, 13-1) ALABAMA STATE (W, 13-7) vs. South Alabama (W, 13-12) <b>JOSEPH GONZAL</b> FRESHMAN YEAR Opp (Res.) PRESBYTERIAN (W, 6-1) ALABAMA AGM (W, 33-0) vs. #25 Oklahoma (L, 3-4 [10]) *at UAB (W, 6-5) LITTLE ROCK (L, 6-12) at Lipscomb (W, 9-7) at #4 Ole Miss (L, 0-1) *KENTUCKY (L, 4-6) *at #1 Arkansas (L, 5-6 [10]) *#4 MISSISSIPPI STATE (L, 10-1 *at Alabama (L, 9-10)	- - - - - - - - - - - - - - - - - - -	- - - - - - - - - - - - - - - - -	1.0 0.1 0.0 <b>EER</b> 1.0 1.0 1.1 5.0 0.2 1.1 1.0 5.0 0.2 1.1	1 3 2 <b>AP</b> 4 1 2 1 1 8 2 7 4	0 4 2 <b>PE</b> 0 1 1 1 0 1 5 2 9 3	0 4 2 <b>ARA</b> 0 0 1 1 1 1 0 1 5 2 9 3	1 2 1 <b>NCE</b> 0 0 0 0 0 0 0 0 0 0 2 5 1 0	2 0 5 5 0 7 0 7 0 1 0 4 1 9 0	0 0 0 0 0 0 0 0 0 0 0 0 0 0 0 0 0 0 0	0.00 27.00 40.50 ERA 0.00 2.70 2.16 3.00 2.61 3.18 5.28 4.87 8.57 9.27	26 27 13 12 11 25 60 12 17 16 71 86 44 29
2/23 3/1 3/22 <u>2021 -</u> <u>Date</u> 2/20 2/24 2/26 3/9 3/14 3/16 3/19 3/27 4/3 4/11	TROY (W, 13-1) ALABAMA STATE (W, 13-7) vs. South Alabama (W, 13-12) <u>IOSEPH GONZAL</u> <u>FRESHMAN YEAR</u> <u>Opp (Res.)</u> PRESBYTERIAN (W, 6-1) ALABAMA AGM (W, 33-0) vs. #25 Oklahoma (L, 3-4 [10]) *at UAB (W, 6-5) LITTLE ROCK (L, 6-12) at Lipscomb (W, 9-7) at #4 Ole Miss (L, 0-1) *KENTUCKY (L, 4-6) *at #1 Arkansas (L, 5-6 [10]) *#4 MISSISSIPPI STATE (L, 10-1	- - - - - - - - - - - - - - - - - - -	- - - - - - - - - - - - - - - - - - -	1.0 0.1 0.0 <b>EER</b> 1.0 1.0 1.1 5.0 0.2 1.1 1.0 4.0 5.0 0.2	1 3 2 <b>AP</b> 4 1 2 4 1 2 1 1 8 2 7	0 4 2 <b>PE</b> 0 1 1 1 0 1 5 2 9	0 4 2 <b>ARA</b> 0 1 1 1 1 0 1 5 2 9	1 2 1 <u>BB</u> 0 0 0 0 0 0 0 0 0 2 5 1	2 0 5 5 1 2 0 7 0 1 0 4 1 9	0 0 0 0 0 0 0 0 0 0 0 0 0 0 0 0 0 0 0	0.00 27.00 40.50 0.00 0.00 2.70 2.16 3.00 2.61 3.18 5.28 4.87 8.57	26 27 13 12 11 25 60 12 17 16 71 86 44
2/23 3/1 3/22 2021 - Date 2/20 2/24 2/26 3/9 3/14 3/16 3/19 3/27 4/3 4/11 4/17	TROY (W, 13-1) ALABAMA STATE (W, 13-7) vs. South Alabama (W, 13-12) <b>JOSEPH GONZAL</b> FRESHMAN YEAR Opp (Res.) PRESBYTERIAN (W, 6-1) ALABAMA AGM (W, 33-0) vs. #25 Oklahoma (L, 3-4 [10]) *at UAB (W, 6-5) LITTLE ROCK (L, 6-12) at Lipscomb (W, 9-7) at #4 Ole Miss (L, 0-1) *KENTUCKY (L, 4-6) *at #1 Arkansas (L, 5-6 [10]) *#4 MISSISSIPPI STATE (L, 10-1 *at Alabama (L, 9-10)	- - - - - - - - - - - - - - - - - - -	- - - - - - - - - - - - - - - - - - -	1.0 0.1 0.0 <b>EER</b> 1.0 1.0 1.1 5.0 0.2 1.1 1.0 5.0 0.2 1.1	1 3 2 <b>AP</b> 4 1 2 1 1 8 2 7 4	0 4 2 <b>PE</b> 0 1 1 1 0 1 5 2 9 3	0 4 2 <b>ARA</b> 0 0 1 1 1 1 0 1 5 2 9 3	1 2 1 <b>NCE</b> 0 0 0 0 0 0 0 0 0 0 2 5 1 0	2 0 5 5 0 7 0 7 0 1 0 4 1 9 0	0 0 0 0 0 0 0 0 0 0 0 0 0 0 0 0 0 0 0	0.00 27.00 40.50 ERA 0.00 2.70 2.16 3.00 2.61 3.18 5.28 4.87 8.57 9.27	26 27 13 12 11 25 60 12 17 16 71 86 44 29
2/23 3/1 3/22 <u>Date</u> 2/20 2/24 2/26 3/9 3/14 3/16 3/19 3/27 4/3 4/11 4/17 4/21 4/25	TROY (W, 13-1) ALABAMA STATE (W, 13-7) vs. South Alabama (W, 13-12) <b>JOSEPH GONZAL</b> <u>FRESHMAN YEAR</u> Opp (Res.) PRESBYTERIAN (W, 6-1) ALABAMA A6M (W, 33-0) vs. #25 Oklahoma (L, 3-4 [10]) *at UAB (W, 6-5) LITTLE ROCK (L, 6-12) at Lipscomb (W, 9-7) at #4 Ole Miss (L, 0-1) *KENTUCKY (L, 4-6) *at #1 Arkansas (L, 5-6 [10]) *#4 MISSISSIPPI STATE (L, 10-1 *at Alabama (L, 9-10) JAX STATE (W, 8-7 [10]) #10 FLORIDA (W, 10-8 [7])	- - - - - - - - - - - - - - - - - - -	- - - - - - - - - - - - - - - - - - -	1.0 0.1 0.0 <b>EER</b> 1.0 1.0 1.1 5.0 0.2 1.1 1.0 4.0 5.0 0.2 1.1 3.1 2.2	1 3 2 <b>AP</b> 4 1 2 0 4 1 2 1 1 8 2 7 4 3 3	0 4 2 <b>PE</b> 7 0 1 1 1 1 0 1 5 2 9 3 0 2	0 4 2 <b>ER</b> 0 1 1 1 1 0 1 5 2 9 3 3 0 2	1 2 1 <b>BB</b> 0 0 0 0 0 0 0 0 0 0 0 2 5 1 0 0 1	2 0 5 50 1 2 0 7 0 1 0 4 1 9 0 3 0 0	0 0 0 0 0 0 0 0 0 0 0 0 0 0 0 0 0 0 0	0.00 27.00 40.50 ERA 0.00 2.70 2.70 2.70 3.00 2.61 3.18 5.28 4.87 8.57 8.27 8.06 7.94	26 27 13 12 11 25 60 12 17 16 71 86 44 29 55 43
2/23 3/1 3/22 2021- 2/20 2/24 2/26 3/9 3/14 3/16 3/19 3/27 4/3 4/11 4/17 4/21 4/25 4/30	TROY (W, 13-1) ALABAMA STATE (W, 13-7) vs. South Alabama (W, 13-12) <u>JOSEPH GONZAL</u> <u>FRESHMAN YEAR</u> <u>Opp (Res.)</u> PRESBYTERIAN (W, 6-1) ALABAMA A&M (W, 33-0) vs. #25 Oklahoma (L, 3-4 [10]) *at UAB (W, 6-5) LITTLE ROCK (L, 6-12) at UAB (W, 6-5) LITTLE ROCK (L, 6-12) at #4 Ole Miss (L, 0-1) *KENTUCKY (L, 4-6) *at #1 Arkansas (L, 5-6 [10]) *#4 MISSISSIPPI STATE (L, 10-1 *at Alabama (L, 9-10) JAX STATE (W, 8-7 [10]) #10 FLORIDA (W, 10-8 [7]) at #20 Georgia (W, 10-6 [14])	- - - - - - - - - - - - - - - - - - -	- - - - - - - - - - - - - - - - - - -	1.0 0.1 0.0 <b>EER</b> 1.0 1.0 1.0 1.1 5.0 0.2 1.1 1.0 4.0 0.2 1.1 3.1 2.2 1.0	1 3 2 <b>AP</b> 4 1 2 0 4 1 2 1 1 8 2 7 4 3 3 2 2	0 4 2 <b>PE</b> 7 0 1 1 1 0 1 5 2 9 3 0 2 0	0 4 2 <b>ER</b> 0 1 1 1 1 0 1 5 2 9 3 0 2 0	1 2 1 <b>BB</b> 0 0 0 0 0 0 0 0 0 0 0 0 0 0 0 0 0 0	2 0 5 5 0 7 7 0 7 0 1 0 7 0 1 0 4 1 9 0 3 0 0 0 0	0 0 0 0 0 0 0 0 0 0 0 0 0 0 0 0 0 0 0	0.00 27.00 40.50 0.00 2.70 2.70 2.70 3.00 2.61 3.18 5.28 4.87 8.57 9.27 8.57 9.276 7.94 7.67	26 27 13 12 11 25 60 12 17 16 71 86 44 29 55 43 16
2/23 3/1 3/22 <u>Date</u> 2/20 2/24 3/9 3/14 3/16 3/19 3/27 4/3 4/11 4/17 4/21 4/21 5/1	TROY (W, 13-1) ALABAMA STATE (W, 13-7) vs. South Alabama (W, 13-12) <u>IOSEPH GONZAL</u> <u>FRESHMAN YEAR</u> <u>Opp (Res.)</u> PRESBYTERIAN (W, 6-1) ALABAMA A6M (W, 33-0) vs. #25 Oklahoma (L, 3-4 [10]) *at UAB (W, 6-5) LITTLE ROCK (L, 6-12) at Lipscomb (W, 9-7) at #4 Ole Miss (L, 0-1) *KENTUCKY (L, 4-6) *at #1 Arkansas (L, 5-6 [10]) *#4 MISSISSIPPI STATE (L, 10-1 *at Alabama (L, 9-10) JAX STATE (W, 8-7 [10]) #10 FLORIDA (W, 10-6 [7]) at #20 Georgia (W, 9-7)	- - - - - - - - - - - - - - - - - - -	- - - - - - - - - - - - - - - - - - -	1.0 0.1 0.0 <b>EER</b> 1.0 1.0 1.1 5.0 0.2 1.1 1.0 4.0 5.0 0.2 1.1 3.1 2.2 1.0 2.2	1 3 2 <b>AP</b> 4 1 2 1 1 8 2 7 4 3 3 2 3 3	0 4 2 <b>PE</b> 6 0 1 1 1 0 1 5 2 9 3 0 2 0 2	0 4 2 <b>ARA</b> 0 0 1 1 1 1 0 1 5 2 9 3 0 2 0 2 0 2	1 2 1 <b>BB</b> 0 0 0 0 0 0 0 0 0 0 0 0 0 0 0 1 0 0 1 0 0 0 0	2 0 5 5 0 7 7 0 7 0 1 0 7 0 1 0 4 1 9 0 3 0 0 3 0 0 3	0 0 0 0 0 0 0 0 0 0 0 0 0 0 0 0 0 0 0	0.00 27.00 40.50 0.00 0.00 2.70 2.16 3.00 2.61 3.18 5.28 4.87 8.57 9.27 8.06 7.94 7.67 7.59	26 27 13 12 11 25 60 12 17 16 71 86 44 29 55 43 16 29
2/23 3/1 3/22 2/20 2/24 2/26 2/26 3/14 3/16 3/19 3/27 4/3 4/31 4/17 4/21 4/30 5/1 5/7	TROY (W, 13-1) ALABAMA STATE (W, 13-7) vs. South Alabama (W, 13-12) <b>JOSEPH GONZAL</b> FRESHMAN YEAR Opp (Res.) PRESBYTERIAN (W, 6-1) ALABAMA A6M (W, 33-0) vs. #25 Oklahoma (L, 3-4 [10]) *at UAB (W, 6-5) LITTLE ROCK (L, 6-12) at Lipscomb (W, 9-7) at #4 Ole Miss (L, 0-1) *KENTUCKY (L, 4-6) *at #1 Arkansas (L, 5-6 [10]) *#4 MISSISSIPPI STATE (L, 10-7 *at Alabama (L, 9-10) JAX STATE (W, 8-7 [10]) #10 FLORIDA (W, 10-8 [7]) at #20 Georgia (W, 10-6 [14]) at #20 Georgia (W, 9-7) LSU (L, 6-9)	- - - - - - - - - - - - - - - - - - -	- - - - - - - - - - - - - - - - - - -	1.0 0.1 0.0 <b>EER</b> 1.0 1.0 1.1 5.0 0.2 1.1 1.0 4.0 5.0 0.2 1.1 3.1 2.2 1.0 2.2 3.1	1 3 2 <b>AP</b> 4 1 2 1 1 8 2 7 4 3 2 3 3 3	0 4 2 <b>PE</b> 6 0 1 1 1 0 1 5 2 9 3 0 2 0 2 1	0 4 2 <b>ER</b> 0 1 1 1 1 1 5 2 9 3 0 2 0 2 2 1	1 2 1 8B 0 0 0 0 0 0 0 0 0 0 0 0 0 0 0 0 0 1 0	2 0 5 5 0 7 7 0 7 0 1 0 7 0 1 0 4 1 9 0 3 0 0 3 4	0 0 0 0 0 0 0 0 0 0 0 0 0 0 0 0 0 0 0	0.00 27.00 40.50 0.00 2.70 2.16 3.00 2.61 3.18 5.28 4.87 8.57 9.27 8.06 7.94 7.59 7.13	26 27 13 11 12 11 25 60 12 17 16 60 12 17 16 86 44 29 55 43 16 29 51
2/23 3/1 3/22 <u>Date</u> 2/20 2/24 3/9 3/14 3/16 3/19 3/27 4/3 4/11 4/17 4/21 4/21 5/1	TROY (W, 13-1) ALABAMA STATE (W, 13-7) vs. South Alabama (W, 13-12) <u>IOSEPH GONZAL</u> <u>FRESHMAN YEAR</u> <u>Opp (Res.)</u> PRESBYTERIAN (W, 6-1) ALABAMA A6M (W, 33-0) vs. #25 Oklahoma (L, 3-4 [10]) *at UAB (W, 6-5) LITTLE ROCK (L, 6-12) at Lipscomb (W, 9-7) at #4 Ole Miss (L, 0-1) *KENTUCKY (L, 4-6) *at #1 Arkansas (L, 5-6 [10]) *#4 MISSISSIPPI STATE (L, 10-1 *at Alabama (L, 9-10) JAX STATE (W, 8-7 [10]) #10 FLORIDA (W, 10-6 [7]) at #20 Georgia (W, 9-7)	- - - - - - - - - - - - - - - - - - -	- - - - - - - - - - - - - - - - - - -	1.0 0.1 0.0 <b>EER</b> 1.0 1.0 1.1 5.0 0.2 1.1 1.0 4.0 5.0 0.2 1.1 3.1 2.2 1.0 2.2	1 3 2 <b>AP</b> 4 1 2 1 1 8 2 7 4 3 3 2 3 3	0 4 2 <b>PE</b> 6 0 1 1 1 0 1 5 2 9 3 0 2 0 2	0 4 2 <b>ARA</b> 0 0 1 1 1 1 0 1 5 2 9 3 0 2 0 2 0 2	1 2 1 <b>BB</b> 0 0 0 0 0 0 0 0 0 0 0 0 0 0 0 1 0 0 1 0 0 0 0	2 0 5 5 0 7 7 0 7 0 1 0 7 0 1 0 4 1 9 0 3 0 0 3 0 0 3	0 0 0 0 0 0 0 0 0 0 0 0 0 0 0 0 0 0 0	0.00 27.00 40.50 0.00 0.00 2.70 2.16 3.00 2.61 3.18 5.28 4.87 8.57 9.27 8.06 7.94 7.67 7.59	26 27 13 12 11 25 60 12 17 16 71 86 44 29 55 43 16 29
2/23 3/1 3/22 2021 2/20 2/24 2/26 2/26 2/26 3/9 3/14 3/16 3/19 3/27 4/3 4/31 4/11 4/17 4/21 4/25 5/1 5/7 5/72	TROY (W, 13-1) ALABAMA STATE (W, 13-7) vs. South Alabama (W, 13-12) <b>JOSEPH GONZAL</b> FRESHMAN YEAR Opp (Res.) PRESBYTERIAN (W, 6-1) ALABAMA AGM (W, 33-0) vs. #25 Oklahoma (L, 3-4 [10]) *at UAB (W, 6-5) LITTLE ROCK (L, 6-12) at Lipscomb (W, 9-7) at #4 Ole Miss (L, 0-1) *KENTUCKY (L, 4-6) *at #1 Arkansas (L, 5-6 [10]) *#4 MISSISSIPPI STATE (L, 10-7 *at Alabama (L, 9-10) JAX STATE (W, 8-7 [10]) #10 FLORIDA (W, 10-8 [7]) at #20 Georgia (W, 9-7) LSU (L, 6-9) at Samford (L, 1-6)	- - - - - - - - - - - - - - - - - - -	- - - - - - - - - - - - - - - - - - -	1.0 0.1 0.0 <b>EER</b> 1.0 1.0 1.1 5.0 0.2 1.1 1.0 4.0 5.0 0.2 1.1 3.1 2.2 1.0 2.2 3.1 1.0	1 3 2 <b>AP</b> 4 1 2 1 1 8 2 7 4 3 2 3 3 3	0 4 2 <b>PE</b> 6 0 1 1 1 0 1 5 2 9 3 0 2 0 2 1	0 4 2 <b>ER</b> 0 1 1 1 1 1 5 2 9 3 0 2 0 2 2 1	1 2 1 8B 0 0 0 0 0 0 0 0 0 0 0 0 0 0 0 0 0 1 0	2 0 5 5 0 7 7 0 7 0 1 0 7 0 1 0 4 1 9 0 3 0 0 3 4	0 0 0 0 0 0 0 0 0 0 0 0 0 0 0 0 0 0 0	0.00 27.00 40.50 ERA 0.00 2.70 2.16 3.00 2.61 3.18 5.28 4.87 9.27 8.06 7.94 7.67 7.59 7.13 6.94	26 27 13 11 12 11 25 60 12 17 16 60 12 17 16 86 44 29 55 43 16 29 51
2/23 3/1 3/22 2021- 2/20 2/24 2/26 2/26 2/26 3/9 3/14 3/16 3/19 3/14 3/16 3/19 3/27 4/3 4/11 4/17 4/21 4/25 4/30 5/1 5/7 5/72 5/74	TROY (W, 13-1) ALABAMA STATE (W, 13-7) vs. South Alabama (W, 13-12) <b>JOSEPH GONZAL</b> FRESHMAN YEAR Opp (Res.) PRESBYTERIAN (W, 6-1) ALABAMA A6M (W, 33-0) vs. #25 Oklahoma (L, 3-4 [10]) *at UAB (W, 6-5) LITTLE ROCK (L, 6-12) at Lipscomb (W, 9-7) at #4 Ole Miss (L, 0-1) *tKENTUCKY (L, 4-6) *at #1 Arkansas (L, 5-6 [10]) *#4 MISSISSIPPI STATE (L, 10-1 *at Alabama (L, 9-10) JAX STATE (W, 8-7 [10]) #10 FLORIDA (W, 10-8 [7]) at #20 Georgia (W, 9-7) LSU (L, 6-9) at Samford (L, 1-6) TEXAS A6M (W, 5-4)	- - - - - - - - - - - - - - - - - - -	- - - - - - - - - - - - - - - - - - -	1.0 0.1 0.0 <b>EER</b> 1.0 1.0 1.1 5.0 0.2 1.1 1.0 4.0 5.0 0.2 1.1 3.1 2.2 1.0 2.2 3.1 1.0 1.0 1.0	1 3 2 <b>AP</b> 4 1 2 1 1 8 2 7 4 3 2 3 3 0 0 0	0 4 2 <b>PE</b> 7 0 1 1 1 0 1 5 2 9 3 0 2 0 2 1 0 0 2	0 4 2 <b>ER</b> 0 1 1 1 1 5 2 9 3 0 2 2 0 2 1 0 0 2 0 0 2 0 0 0 0 0	1 2 1 8 8 0 0 0 0 0 0 0 0 0 0 0 0 0 0 0 0 0	2 0 50 1 2 0 7 0 1 0 7 0 1 0 4 1 9 0 3 0 0 3 4 1 0 0 3	0 0 0 0 0 0 0 0 0 0 0 0 0 0 0 0 0 0 0	0.00 27.00 40.50 ERA 0.00 2.00 2.16 3.00 2.61 3.18 5.28 4.87 8.57 9.27 8.06 7.94 7.67 7.59 7.13 6.94 6.75	26 27 13 12 11 25 60 12 17 16 71 16 71 16 71 60 44 29 55 43 16 29 51 12 9
2/23 3/1 3/22 2/20 2/24 2/20 2/24 2/26 3/9 3/14 3/16 3/19 3/27 4/3 4/17 4/21 4/17 4/21 4/17 5/7 5/7 5/72 5/14 5/16	TROY (W, 13-1) ALABAMA STATE (W, 13-7) vs. South Alabama (W, 13-12) <b>JOSEPH GONZAL</b> <u>FRESHMAN YEAR</u> Opp (Res.) PRESBYTERIAN (W, 6-1) ALABAMA A6M (W, 33-0) vs. #25 Oklahoma (L, 3-4 [10]) *at UAB (W, 6-5) LITTLE ROCK (L, 6-12) at Lipscomb (W, 9-7) at #4 Ole Miss (L, 0-1) *KENTUCKY (L, 4-6) *at #1 Arkansas (L, 5-6 [10]) *#4 MISSISSIPPI STATE (L, 10-1 *at Alabama (L, 9-10) JAX STATE (W, 8-7 [10]) #10 FLORIDA (W, 10-8 [7]) at #20 Georgia (W, 10-6 [14]) at #20 Georgia (W, 9-7) LSU (L, 6-9) at Samford (L, 1-6) TEXAS A6M (W, 5-4) TEXAS A6M (W, 8-5)	- - - - - - - - - - - - - - - - - - -	- - - - - - - - - - - - - - - - - - -	1.0 0.1 0.0 1.0 1.0 1.0 1.1 5.0 0.2 1.1 1.0 5.0 0.2 1.1 3.1 2.2 3.1 1.0 2.2 3.1 1.0 3.2	1 3 2 <b>AP</b> 4 1 2 1 1 8 2 7 4 3 2 3 3 0 0 3	0 4 2 <b>PE</b> 7 0 0 1 1 1 0 1 5 2 9 3 0 2 0 2 1 0 0 2 1 0 2 0 2	0 4 2 <b>ER</b> 0 1 1 1 1 0 1 5 2 9 3 0 2 2 0 2 2 1 0 0 2 1 0 0 1	1 2 1 8 8 0 0 0 0 0 0 0 0 0 0 0 0 0 0 0 0 1 0 0 0 1 0	2 0 5 1 2 0 7 0 1 0 7 0 1 0 7 0 1 0 4 1 9 0 3 0 0 3 4 1 0 3 4 1 0 3	0 0 0 0 0 0 0 0 0 0 0 0 0 0 0 0 0 0 0	0.00 27.00 40.50 0.00 2.70 2.70 3.00 2.61 3.18 5.28 4.87 8.57 8.06 7.94 7.67 7.59 7.13 6.94 6.75 6.37	26 27 13 NP 12 11 25 60 12 17 16 71 86 44 29 55 43 16 29 51 12 9 40
2/23 3/1 3/22 2/20 2/24 3/9 3/14 3/16 3/19 3/14 3/17 4/21 4/21 4/25 5/1 5/12 5/14 5/16 5/12	TROY (W, 13-1) ALABAMA STATE (W, 13-7) vs. South Alabama (W, 13-12) <u>IOSEPH GONZAL</u> <u>FRESHMAN YEAR</u> <u>Opp (Res.)</u> PRESBYTERIAN (W, 6-1) ALABAMA A6M (W, 33-0) vs. #25 Oklahoma (L, 3-4 [10]) *at UAB (W, 6-5) LITTLE ROCK (L, 6-12) at #4 Ole Miss (L, 0-1) *t UAB (W, 6-5) LITTLE ROCK (L, 6-12) at #4 Ole Miss (L, 0-1) *KENTUCKY (L, 4-6) *at #1 Arkansas (L, 5-6 [10]) ##4 MISSISSIPPI STATE (L, 10-1 *at Alabama (L, 9-10) JAX STATE (W, 8-7 [10]) #10 FLORIDA (W, 10-8 [7]) at #20 Georgia (W, 10-6 [14]) at #20 Georgia (W, 9-7) LSU (L, 6-9) at Samford (L, 1-6) TEXAS A6M (W, 8-5) at Missouri (L, 6-7)	- - - - - - - - - - - - - - - - - - -	- - - - - - - - - - - - - - - - - - -	1.0 0.1 0.0 1.0 1.0 1.0 1.1 5.0 0.2 1.1 1.0 5.0 0.2 1.1 3.1 2.2 3.1 1.0 2.2 3.1 1.0 2.2 3.1 1.0 1.0 2.2 3.1 1.0 1.0 1.0 1.0 1.0 1.0 1.0 1.0 1.0 1	1 3 2 <b>AP</b> 4 1 2 1 1 8 2 7 4 3 3 2 3 3 0 0 3 2 3 2	0 4 2 <b>PE</b> 7 0 1 1 1 0 1 5 2 9 3 0 2 0 2 0 2 0 2 0 2 0 2 0 2 0 2 0 0 2 0	0 4 2 0 0 1 1 1 1 0 1 5 2 9 3 0 2 0 2 0 2 1 0 0 1 0 0 1 0 0 1 0 0 0 0	1 2 1 8B 0 0 0 0 0 0 0 0 0 0 0 0 0 0 0 1 0 0 0 1 0	2 0 0 5 0 1 2 0 7 0 1 0 7 0 1 0 7 0 1 0 4 1 9 0 3 4 1 0 3 4 1 0 3 0 0 3 4 1 0 0 0 0 0 0 0 0 0 0 0 0 0 0 0 0 0 0	HR 0 0 0 0 0 0 0 0 0 0 0 0 0 0 0 0 0 0 0	0.00 27.00 40.50 ERA 0.00 0.00 2.70 2.16 3.00 2.61 3.00 2.61 3.18 5.28 4.87 8.57 9.27 8.06 7.94 7.67 7.59 7.13 6.94 6.75 6.37 6.21	26 27 13 NP 12 25 60 12 17 16 60 12 17 71 86 44 29 55 43 16 29 51 12 29 9 40 14
2/23 3/1 3/22 2/20 2/24 2/20 2/24 2/26 3/9 3/14 3/16 3/19 3/27 4/3 4/17 4/21 4/17 4/21 4/17 5/7 5/7 5/72 5/14 5/16	TROY (W, 13-1) ALABAMA STATE (W, 13-7) vs. South Alabama (W, 13-12) <b>JOSEPH GONZAL</b> <u>FRESHMAN YEAR</u> Opp (Res.) PRESBYTERIAN (W, 6-1) ALABAMA A6M (W, 33-0) vs. #25 Oklahoma (L, 3-4 [10]) *at UAB (W, 6-5) LITTLE ROCK (L, 6-12) at Lipscomb (W, 9-7) at #4 Ole Miss (L, 0-1) *KENTUCKY (L, 4-6) *at #1 Arkansas (L, 5-6 [10]) *#4 MISSISSIPPI STATE (L, 10-1 *at Alabama (L, 9-10) JAX STATE (W, 8-7 [10]) #10 FLORIDA (W, 10-8 [7]) at #20 Georgia (W, 10-6 [14]) at #20 Georgia (W, 9-7) LSU (L, 6-9) at Samford (L, 1-6) TEXAS A6M (W, 5-4) TEXAS A6M (W, 8-5)	- - - - - - - - - - - - - - - - - - -	- - - - - - - - - - - - - - - - - - -	1.0 0.1 0.0 1.0 1.0 1.0 1.1 5.0 0.2 1.1 1.0 5.0 0.2 1.1 3.1 2.2 3.1 1.0 2.2 3.1 1.0 3.2	1 3 2 <b>AP</b> 4 1 2 1 1 8 2 7 4 3 2 3 3 0 0 3	0 4 2 <b>PE</b> 7 0 0 1 1 1 0 1 5 2 9 3 0 2 0 2 1 0 0 2 1 0 2 0 2	0 4 2 <b>ER</b> 0 1 1 1 1 0 1 5 2 9 3 0 2 2 0 2 2 1 0 0 2 1 0 0 1	1 2 1 8 8 0 0 0 0 0 0 0 0 0 0 0 0 0 0 0 0 1 0 0 0 1 0	2 0 5 1 2 0 7 0 1 0 7 0 1 0 7 0 1 0 4 1 9 0 3 0 0 3 4 1 0 3 4 1 0 3	0 0 0 0 0 0 0 0 0 0 0 0 0 0 0 0 0 0 0	0.00 27.00 40.50 0.00 2.70 2.70 3.00 2.61 3.18 5.28 4.87 8.57 8.06 7.94 7.67 7.59 7.13 6.94 6.75 6.37	26 27 13 NP 12 11 25 60 12 17 16 71 86 44 29 55 43 16 29 51 12 9 40
2/23 3/1 3/22 2/20 2/24 3/9 3/14 3/16 3/19 3/14 3/17 4/21 4/21 4/25 5/1 5/12 5/14 5/16 5/12	TROY (W, 13-1) ALABAMA STATE (W, 13-7) vs. South Alabama (W, 13-12) <u>IOSEPH GONZAL</u> <u>FRESHMAN YEAR</u> <u>Opp (Res.)</u> PRESBYTERIAN (W, 6-1) ALABAMA A6M (W, 33-0) vs. #25 Oklahoma (L, 3-4 [10]) *at UAB (W, 6-5) LITTLE ROCK (L, 6-12) at #4 Ole Miss (L, 0-1) *t UAB (W, 6-5) LITTLE ROCK (L, 6-12) at #4 Ole Miss (L, 0-1) *KENTUCKY (L, 4-6) *at #1 Arkansas (L, 5-6 [10]) ##4 MISSISSIPPI STATE (L, 10-1 *at Alabama (L, 9-10) JAX STATE (W, 8-7 [10]) #10 FLORIDA (W, 10-8 [7]) at #20 Georgia (W, 10-6 [14]) at #20 Georgia (W, 9-7) LSU (L, 6-9) at Samford (L, 1-6) TEXAS A6M (W, 8-5) at Missouri (L, 6-7)	- - - - - - - - - - - - - - - - - - -	- - - - - - - - - - - - - - - - - - -	1.0 0.1 0.0 1.0 1.0 1.0 1.1 5.0 0.2 1.1 1.0 5.0 0.2 1.1 3.1 2.2 3.1 1.0 2.2 3.1 1.0 2.2 3.1 1.0 1.0 2.2 3.1 1.0 1.0 1.0 1.0 1.0 1.0 1.0 1.0 1.0 1	1 3 2 <b>AP</b> 4 1 2 1 1 8 2 7 4 3 3 2 3 3 0 0 3 2 3 2	0 4 2 <b>PE</b> 7 0 1 1 1 0 1 5 2 9 3 0 2 0 2 0 2 0 2 0 2 0 2 0 2 0 2 0	0 4 2 0 0 1 1 1 1 0 1 5 2 9 3 0 2 0 2 0 2 1 0 0 1 0 0 1 0 0 1 0 0 0 0	1 2 1 8B 0 0 0 0 0 0 0 0 0 0 0 0 0 0 0 1 0 0 0 1 0	2 0 0 5 0 1 2 0 7 0 1 0 7 0 1 0 7 0 1 0 4 1 9 0 3 4 1 0 3 4 1 0 3 0 0 3 4 1 0 0 0 0 0 0 0 0 0 0 0 0 0 0 0 0 0 0	HR 0 0 0 0 0 0 0 0 0 0 0 0 0 0 0 0 0 0 0	0.00 27.00 40.50 ERA 0.00 0.00 2.70 2.16 3.00 2.61 3.00 2.61 3.18 5.28 4.87 8.57 9.27 8.06 7.94 7.67 7.59 7.13 6.94 6.75 6.37 6.21	26 27 13 NP 12 25 60 12 17 16 60 12 17 71 86 44 29 55 43 16 29 51 12 29 9 40 14
2/23 3/1 3/22 2021- 2/20 2/24 2/26 2/26 2/26 3/9 3/14 3/19 3/27 4/3 4/31 4/11 4/17 4/21 4/32 5/1 5/1 5/1 5/12 5/12 5/12 5/12 5/12 5	TROY (W, 13-1) ALABAMA STATE (W, 13-7) vs. South Alabama (W, 13-12) <b>JOSEPH GONZAL</b> FRESHMAN YEAR Opp (Res.) PRESBYTERIAN (W, 6-1) ALABAMA AGM (W, 33-0) vs. #25 Oklahoma (L, 3-4 [10]) *at UAB (W, 6-5) LITTLE ROCK (L, 6-12) at Lipscomb (W, 9-7) at #4 Ole Miss (L, 0-1) *KENTUCKY (L, 4-6) *at #1 Arkansas (L, 5-6 [10]) *#4 MISSISSIPPI STATE (L, 10-1 *at Alabama (L, 9-10) JAX STATE (W, 8-7 [10]) #10 FLORIDA (W, 10-8 [7]) at #20 Georgia (W, 10-6 [14]) at #20 Georgia (W, 9-7) LSU (L, 6-9) at Samford (L, 1-6) TEXAS AGM (W, 8-5) at Missouri (L, 6-7) vs. #11 Ole Miss (L, 4-7)	- - - - - - - - - - - - - - - - - - -	- - - - - - - - - - - - - - - - - - -	1.0 0.1 0.0 1.0 1.0 1.0 1.1 5.0 0.2 1.1 1.0 5.0 0.2 1.1 3.1 2.2 3.1 1.0 2.2 3.1 1.0 2.2 3.1 1.0 1.0 2.2 3.1 1.0 1.0 1.0 1.0 1.0 1.0 1.0 1.0 1.0 1	1 3 2 <b>AP</b> 4 1 2 1 1 8 2 7 4 3 3 2 3 3 0 0 3 2 3 2	0 4 2 <b>PE</b> 7 0 1 1 1 0 1 5 2 9 3 0 2 0 2 0 2 0 2 0 2 0 2 0 2 0 2 0	0 4 2 0 0 1 1 1 1 0 1 5 2 9 3 0 2 0 2 0 2 1 0 0 1 0 0 1 0 0 1 0 0 0 0	1 2 1 8B 0 0 0 0 0 0 0 0 0 0 0 0 0 0 0 1 0 0 0 1 0	2 0 0 5 0 1 2 0 7 0 1 0 7 0 1 0 7 0 1 0 4 1 9 0 3 4 1 0 3 4 1 0 3 0 0 3 4 1 0 0 0 0 0 0 0 0 0 0 0 0 0 0 0 0 0 0	HR 0 0 0 0 0 0 0 0 0 0 0 0 0 0 0 0 0 0 0	0.00 27.00 40.50 ERA 0.00 0.00 2.70 2.16 3.00 2.61 3.00 2.61 3.18 5.28 4.87 8.57 9.27 8.06 7.94 7.67 7.59 7.13 6.94 6.75 6.37 6.21	26 27 13 NP 12 25 60 12 17 16 60 12 17 71 86 44 29 55 43 16 29 51 12 29 9 40 14
2/23 3/1 3/22 2021- 2/20 2/24 2/26 2/26 2/26 3/9 3/14 3/19 3/27 4/3 4/11 4/17 4/21 4/31 4/11 4/17 4/25 5/1 5/1 5/1 5/12 5/12 5/12 5/12 5/12	TROY (W, 13-1) ALABAMA STATE (W, 13-7) vs. South Alabama (W, 13-12) <b>JOSEPH GONZAL</b> FRESHMAN YEAR Opp (Res.) PRESBYTERIAN (W, 6-1) ALABAMA A6M (W, 33-0) vs. #25 Oklahoma (L, 3-4 [10]) *at UAB (W, 6-5) LITTLE ROCK (L, 6-12) at Lipscomb (W, 9-7) at #4 Ole Miss (L, 0-1) *KENTUCKY (L, 4-6) *at #1 Arkansas (L, 5-6 [10]) *t#4 MISSISSIPPI STATE (L, 10-7 *at Alabama (L, 9-10) JAX STATE (W, 8-7 [10]) #10 FLORIDA (W, 10-8 [7]) at #20 Georgia (W, 10-6 [14]) at #20 Georgia (W, 9-7) LSU (L, 6-9) at Samford (L, 1-6) TEXAS A6M (W, 8-5) at Missouri (L, 6-7) vs. #11 Ole Miss (L, 4-7) - SOPHOMORE YEAR	- - - - - - - - - - - - - - - - - - -	- - - - - - - - - - - - - - - - - - -	1.0 0.1 0.0 <b>EER</b> 1.0 1.0 1.1 5.0 0.2 1.1 1.0 4.0 0.2 1.1 3.1 2.2 3.1 1.0 2.2 3.1 1.0 0.2 2.1 1.0 0.2 1.1 0.2 1.0 0.2 0.2 0.2 0.2 0.2 0.2 0.2 0.2 0.2 0	1 3 2 <b>AP</b> I 2 0 4 1 2 1 1 8 2 7 4 3 3 2 3 3 0 0 3 2 0 3 2 0	0 4 2 <b>PE</b> 7 0 1 1 1 0 1 5 2 9 3 0 2 0 2 1 0 0 2 0 0 0 0	0 4 2 0 1 1 1 1 1 5 2 9 3 0 2 0 2 0 2 0 2 1 0 0 1 0 0 1 0 0 1 0 0 0 0	1 2 1 8B 0 0 0 0 0 0 0 0 0 0 0 0 0 0 0 0 1 0 0 0 1 0	2 0 0 1 2 0 7 0 1 0 7 0 1 0 4 1 9 0 3 0 0 3 4 1 0 3 0 0 3 4 1 0 0 0 3 0 0 0 0 0 0 0 0 0 0 0 0 0 0 0	0 0 0 0 0 0 0 0 0 0 0 0 0 0 0 0 0 0 0	0.00 27.00 40.50 0.00 2.00 2.16 3.00 2.61 3.18 5.28 4.87 9.27 8.06 7.94 7.67 7.59 7.13 6.94 6.75 6.37 6.21 6.17	26 27 13 12 11 25 60 12 17 16 71 16 71 16 71 86 44 29 55 43 16 29 51 12 9 40 14 3
2/23 3/1 3/22 2/20 2/24 2/26 2/26 2/26 2/24 3/9 3/14 3/16 3/19 3/14 3/16 3/19 3/27 4/3 4/31 4/11 4/25 4/30 5/1 5/7 5/72 5/72 5/72 5/72 5/72 5/25 20222 Date	TROY (W, 13-1) ALABAMA STATE (W, 13-7) vs. South Alabama (W, 13-12) <b>JOSEPH GONZAL</b> FRESHMAN YEAR Opp (Res.) PRESBYTERIAN (W, 6-1) ALABAMA A&M (W, 33-0) vs. #25 Oklahoma (L, 3-4 [10]) *at UAB (W, 6-5) LITTLE ROCK (L, 6-12) at #4 Ole Miss (L, 0-1) *KENTUCKY (L, 4-6) *at #1 Arkansas (L, 5-6 [10]) *#4 MISSISSIPPI STATE (L, 10-1 *at Alabama (L, 9-10) JAX STATE (W, 8-7 [10]) #10 FLORIDA (W, 10-8 [7]) at #20 Georgia (W, 10-6 [14]) at #20 Georgia (W, 10-6 [14]) at #20 Georgia (W, 5-4) TEXAS A&M (W, 5-4) TEXAS A&M (W, 8-5) at Missouri (L, 6-7) vs. #11 Ole Miss (L, 4-7) - SOPHOMORE YEAR Opp (Res.)	- - - - - - - - - - - - - - - - - - -	- - - - - - - - - - - - - - - - - - -	1.0 0.1 0.0 <b>EER</b> 1.0 1.0 1.0 1.1 5.0 0.2 1.1 3.1 2.2 3.1 1.0 2.2 3.1 1.0 1.0 1.0 1.0 1.0 1.0 1.0 1.0 1.0 1	1 3 2 <b>AP</b> 1 2 0 4 1 2 1 1 8 2 7 4 3 3 2 3 3 0 0 3 2 0 H	0 4 2 <b>PE</b> 7 0 1 1 1 0 1 5 2 9 3 0 2 0 2 0 2 0 0 2 0 0 8 0 2 0 0 2 0 0 2 0 0 2 0 0 2 0 0 2 0 0 2 0 2 0 0 2 0 0 1 0 1	0 4 2 ER 0 1 1 1 0 1 5 2 9 3 0 2 2 0 2 1 0 0 1 0 0 1 0 0 1 0 0 1 0 0 2 0 2	1 2 3 0 0 0 0 0 0 0 0 0 0 0 0 0 0 1 0 0 0 1 0	2 0 0 1 2 0 7 0 1 0 7 0 1 0 4 1 0 3 0 0 3 4 1 0 3 0 0 3 4 1 0 0 3 0 0 5 0 0 7 0 0 7 0 0 7 0 0 7 0 0 7 0 0 7 0 0 7 0 0 7 0 0 7 0 0 7 0 0 7 0 0 7 0 0 7 0 0 7 0 0 7 0 0 7 0 0 7 0 0 7 0 0 0 7 0 0 0 7 0 0 0 7 0	0 0 0 0 0 0 0 0 0 0 0 0 0 0 0 0 0 0 0	0.00 27.00 40.50 0.00 2.00 2.16 3.00 2.61 3.18 5.28 4.87 8.57 8.57 8.06 7.94 7.67 7.59 7.13 6.94 6.75 6.37 6.21 6.17	26 27 13 12 11 25 60 12 17 16 71 60 12 17 16 71 64 44 29 55 43 16 29 51 12 9 40 14 3 NP
2/23 3/1 3/22 2/20 2/24 3/9 3/14 3/16 3/19 3/14 4/17 4/21 4/25 4/30 5/1 5/12 5/14 5/16 5/12 5/16 5/12 5/16 5/12 5/12 5/16 5/12 5/12 5/12 5/14	TROY (W, 13-1) ALABAMA STATE (W, 13-7) vs. South Alabama (W, 13-12) <b>IOSEPH GONZAL</b> FRESHMAN YEAR Opp (Res.) PRESBYTERIAN (W, 6-1) ALABAMA A6M (W, 33-0) vs. #25 Oklahoma (L, 3-4 [10]) *at UAB (W, 6-5) LITTLE ROCK (L, 6-12) at #4 Ole Miss (L, 0-1) *KENTUCKY (L, 4-6) *at #1 Arkansas (L, 5-6 [10]) ##4 MISSISSIPPI STATE (L, 10-1 *at Alabama (L, 9-10) JAX STATE (W, 8-7 [10]) #10 FLORIDA (W, 10-8 [7]) at #20 Georgia (W, 10-6 [14]) at #20 Georgia (W, 10-6 [14]) at #20 Georgia (W, 5-4) TEXAS A6M (W, 8-5) at Missouri (L, 6-7) vs. #11 Ole Miss (L, 4-7) <b>SOPHOMORE YEAR</b> Opp (Res.) *vs. #12 Texas Tech (W, 2-1)	- - - - - - - - - - - - - - - - - - -	- - - - - - - - - - - - - - - - - - -	1.0 0.1 0.0 <b>EER</b> 1.0 1.0 1.0 1.1 5.0 0.2 1.1 1.0 4.0 5.0 0.2 1.1 3.1 2.2 3.1 1.0 1.0 3.2 1.0 1.0 5.0 5.0 5.0 5.0 5.0 5.0 5.0 5.0 5.0 5	1 3 2 <b>AP</b> 1 2 0 4 1 2 1 1 8 2 7 4 3 3 2 3 5 0 0 3 2 0 H 3	0 4 2 <b>PE</b> 6 0 1 1 1 0 1 5 2 9 3 0 2 0 2 1 0 0 2 0 0 0 8 0 0 0 1 1 0 0 2 0 0 0 0 1 1 0 0 0 1 0 0 0 1 0 0 0 0	0 4 2 <b>ER</b> 0 1 1 1 1 0 1 1 5 2 9 3 0 2 2 0 2 1 0 0 1 0 0 1 0 0 1 0 0 0 0 0	1 2 3 0 0 0 0 0 0 0 0 0 0 0 0 0 0 0 0 1 0 0 0 0 1 0	2 0 0 1 2 0 7 0 1 0 7 0 1 0 7 0 1 0 7 0 1 0 4 1 9 0 3 0 0 3 4 1 0 0 3 4 1 0 5 0 5 5 5 5 5 5 5 5 5 5 5 5 5 5 5 5	0 0 0 0 0 0 0 0 0 0 0 0 0 0 0 0 0 0 0	0.00 27.00 40.50 0.00 2.70 2.16 3.00 2.61 3.00 2.61 3.18 5.28 4.87 8.57 9.27 8.06 7.94 7.59 7.13 6.94 7.67 7.59 7.13 6.94 6.75 6.37 6.21 6.17	26 27 13 11 12 25 60 12 17 16 12 17 16 44 29 55 1 29 51 12 29 51 12 29 51 12 9 40 14 3 8 18 8 18 8 18 19 8 10
2/23 3/1 3/22 2/20 2/24 2/26 2/26 2/26 2/24 3/9 3/14 3/16 3/19 3/14 3/16 3/19 3/27 4/3 4/31 4/11 4/25 4/30 5/1 5/7 5/72 5/72 5/72 5/72 5/72 5/25 20222 Date	TROY (W, 13-1) ALABAMA STATE (W, 13-7) vs. South Alabama (W, 13-12) <b>JOSEPH GONZAL</b> FRESHMAN YEAR Opp (Res.) PRESBYTERIAN (W, 6-1) ALABAMA A&M (W, 33-0) vs. #25 Oklahoma (L, 3-4 [10]) *at UAB (W, 6-5) LITTLE ROCK (L, 6-12) at #4 Ole Miss (L, 0-1) *KENTUCKY (L, 4-6) *at #1 Arkansas (L, 5-6 [10]) *#4 MISSISSIPPI STATE (L, 10-1 *at Alabama (L, 9-10) JAX STATE (W, 8-7 [10]) #10 FLORIDA (W, 10-8 [7]) at #20 Georgia (W, 10-6 [14]) at #20 Georgia (W, 10-6 [14]) at #20 Georgia (W, 5-4) TEXAS A&M (W, 5-4) TEXAS A&M (W, 8-5) at Missouri (L, 6-7) vs. #11 Ole Miss (L, 4-7) - SOPHOMORE YEAR Opp (Res.)	- - - - - - - - - - - - - - - - - - -	- - - - - - - - - - - - - - - - - - -	1.0 0.1 0.0 <b>EER</b> 1.0 1.0 1.0 1.1 5.0 0.2 1.1 3.1 2.2 3.1 1.0 2.2 3.1 1.0 1.0 1.0 1.0 1.0 1.0 1.0 1.0 1.0 1	1 3 2 <b>AP</b> 1 2 0 4 1 2 1 1 8 2 7 4 3 3 2 3 3 0 0 3 2 0 H	0 4 2 <b>PE</b> 7 0 1 1 1 0 1 5 2 9 3 0 2 0 2 0 2 0 0 2 0 0 8 0 2 0 0 2 0 0 2 0 0 2 0 0 2 0 0 2 0 0 2 0 2 0 0 2 0 0 1 0 1	0 4 2 ER 0 1 1 1 0 1 5 2 9 3 0 2 2 0 2 1 0 0 1 0 0 1 0 0 1 0 0 1 0 0 2 0 2	1 2 3 0 0 0 0 0 0 0 0 0 0 0 0 0 0 1 0 0 0 1 0	2 0 0 1 2 0 7 0 1 0 7 0 1 0 4 1 0 3 0 0 3 4 1 0 3 0 0 3 4 1 0 0 3 0 0 5 0 0 7 0 0 7 0 0 7 0 0 7 0 0 7 0 0 7 0 0 7 0 0 7 0 0 7 0 0 7 0 0 7 0 0 7 0 0 7 0 0 7 0 0 7 0 0 7 0 0 7 0 0 7 0 0 0 7 0 0 0 7 0 0 0 7 0	0 0 0 0 0 0 0 0 0 0 0 0 0 0 0 0 0 0 0	0.00 27.00 40.50 0.00 2.00 2.16 3.00 2.61 3.18 5.28 4.87 8.57 8.57 8.06 7.94 7.67 7.59 7.13 6.94 6.75 6.37 6.21 6.17	26 27 13 12 11 25 60 12 17 16 71 60 12 17 16 71 64 44 29 55 43 16 29 51 12 9 40 14 3 NP
2/23 3/1 3/22 2/24 2/20 2/24 2/26 3/14 3/19 3/14 3/19 3/17 4/21 4/27 4/3 4/11 4/17 4/21 4/21 4/25 5/14 5/12 5/12 5/12 5/12 5/12 5/12 5/12 5/12	TROY (W, 13-1) ALABAMA STATE (W, 13-7) vs. South Alabama (W, 13-12) <b>IOSEPH GONZAL</b> FRESHMAN YEAR Opp (Res.) PRESBYTERIAN (W, 6-1) ALABAMA AGM (W, 33-0) vs. #25 Oklahoma (L, 3-4 [10]) *at UAB (W, 6-5) LITTLE ROCK (L, 6-12) at #4 Ole Miss (L, 0-1) *KENTUCKY (L, 4-6) *at #4 Ole Miss (L, 0-1) *#4 MISSISSIPPI STATE (L, 10-1 *at Alabama (L, 9-10) JAX STATE (W, 8-7 [10]) #10 FLORIDA (W, 10-6 [14]) at #20 Georgia (W, 10-6 [14]) at #20 Georgia (W, 10-6 [14]) at #20 Georgia (W, 8-7) LSU (L, 6-9) at Samford (L, 1-6) TEXAS AGM (W, 8-5) at Missouri (L, 6-7) vs. #11 Ole Miss (L, 4-7) <b>SOPHOMORE YEAR</b> Opp (Res.) *vs. #12 Texas Tech (W, 2-1) *YALE (W, 4-3)	- - - - - - - - - - - - - - - - - - -	- - - - - - - - - - - - - - - - - - -	1.0 0.1 0.0 <b>EER</b> 1.0 1.0 1.0 1.0 0.2 1.1 1.0 4.0 0.2 1.1 3.1 2.2 3.1 1.0 2.2 3.1 1.0 2.2 3.1 1.0 0.2 2.3 1.0 5.0 3.2 0.1 0.1 0.1 0.2 0.2 1.1 0.2 0.2 0.2 0.2 0.2 0.2 0.2 0.2 0.2 0.2	1 3 2 <b>AP</b> 1 2 0 4 1 2 1 1 8 2 7 4 3 3 2 3 5 0 0 3 2 0 H 3	0 4 2 <b>PE</b> 6 0 1 1 1 0 1 5 2 9 3 0 2 0 2 1 0 0 2 0 0 0 8 0 0 0 1 1 0 0 2 0 0 0 0 1 1 0 0 0 1 0 0 0 1 0 0 0 0	0 4 2 <b>ER</b> 0 1 1 1 1 0 1 1 5 2 9 3 0 2 2 0 2 1 0 0 1 0 0 1 0 0 1 0 0 0 0 0	1 2 3 0 0 0 0 0 0 0 0 0 0 0 0 0 0 0 0 1 0 0 0 0 1 0	2 0 0 1 2 0 7 0 1 0 7 0 1 0 7 0 1 0 7 0 1 0 4 1 9 0 3 0 0 3 4 1 0 0 3 4 1 0 5 0 5 5 5 5 5 5 5 5 5 5 5 5 5 5 5 5	0 0 0 0 0 0 0 0 0 0 0 0 0 0 0 0 0 0 0	0.00 27.00 40.50 0.00 2.70 2.16 3.00 2.61 3.18 5.28 4.87 8.57 9.27 8.06 7.94 7.59 7.13 6.94 6.75 6.37 6.21 6.17 6.17 6.21 6.17	26 27 13 11 12 25 60 12 17 16 12 17 16 44 29 55 1 29 51 12 29 51 12 29 51 12 9 40 14 3 8 18 8 18 8 18 19 8 10
2/23 3/1 3/22 2/20 2/24 2/20 2/24 2/26 2/26 3/9 3/14 3/19 3/27 3/14 4/31 4/37 4/31 4/34 4/33 4/34 4/34 4/35 4/34 4/35 5/12 5/12 5/14 5/12 5/25 5/25 5/25 5/25 5/25 5/25 5/25	TROY (W, 13-1) ALABAMA STATE (W, 13-7) vs. South Alabama (W, 13-12) <b>JOSEPH GONZAL</b> FRESHMAN YEAR Opp (Res.) PRESBYTERIAN (W, 6-1) ALABAMA A6M (W, 33-0) vs. #25 Oklahoma (L, 3-4 [10]) *at UAB (W, 6-5) LITTLE ROCK (L, 6-12) at Lipscomb (W, 9-7) at #4 Ole Miss (L, 0-1) *KENTUCKY (L, 4-6) *at #1 Arkansas (L, 5-6 [10]) *#4 MISSISSIPPI STATE (L, 10-7 *at Alabama (L, 9-10) JAX STATE (W, 8-7 [10]) #10 FLORIDA (W, 10-8 [7]) at #20 Georgia (W, 9-7) LSU (L, 6-9) at Samford (L, 1-6) TEXAS A6M (W, 8-5) at Missouri (L, 6-7) vs. #11 Ole Miss (L, 4-7) <b>SOPHOMORE YEAR</b> Opp (Res.) *VS. #12 Texas Tech (W, 2-1) *YALE (W, 4-3) *RHODE ISLAND-G1 (W, 16-0)	- - - - - - - - - - - - - - - - - - -	- - - - - - - - - - - - - - - - - - -	1.0 0.1 0.0 <b>EER</b> 1.0 1.0 1.0 1.0 0.2 1.1 1.0 4.0 5.0 0.2 1.1 3.1 2.2 3.1 1.0 2.2 3.1 1.0 2.2 3.1 1.0 0.2 1.0 5.0 0.2 1.0 5.0 0.2 1.0 5.0 0.2 1.0 5.0 0.2 1.0 5.0 0.2 1.0 5.0 0.2 1.0 5.0 0.2 1.0 1.0 5.0 0.2 1.0 1.0 5.0 0.2 1.0 1.0 5.0 0.2 1.0 1.0 5.0 0.2 1.0 1.0 5.0 0.2 1.0 1.0 5.0 0.2 1.0 1.0 5.0 0.2 1.0 1.0 5.0 0.2 1.0 1.0 5.0 0.2 1.0 1.0 5.0 0.2 1.0 1.0 5.0 0.2 1.0 1.0 1.0 5.0 0.2 1.0 1.0 1.0 5.0 0.2 1.0 1.0 1.0 5.0 0.2 1.0 1.0 1.0 1.0 1.0 1.0 1.0 1.0 1.0 1.0	1 3 2 <b>AP</b> H 2 0 4 1 2 1 1 8 2 7 4 3 3 2 3 3 0 0 3 2 0 H 3 7 5	0 4 2 <b>PE</b> 8 0 1 1 1 0 1 5 2 9 3 0 2 0 2 0 2 0 2 0 0 2 0 0 0 0 0 0 0 0	0 4 2 ER 0 1 1 1 1 1 0 1 5 2 9 3 0 2 2 1 0 0 2 1 0 0 1 0 0 0 1 0 0 0 2 0 2	1 2 3 0 0 0 0 0 0 0 0 0 0 0 0 0 0 0 0 0 0	2 0 0 5 0 1 2 0 7 0 1 0 4 1 9 0 4 1 0 3 0 0 3 4 1 0 3 0 0 5 0 5 2 8	0 0 0 0 0 0 0 0 0 0 0 0 0 0 0 0 0 0 0	0.00 27.00 40.50 0.00 2.70 2.16 3.00 2.61 3.18 5.28 4.87 8.57 9.27 8.06 7.94 7.94 7.59 7.13 6.94 6.75 6.37 6.21 6.17 6.21 6.17 <b>ERA</b>	26 27 13 NP 12 11 25 60 12 17 16 86 44 29 55 43 16 29 55 43 16 29 51 12 9 40 41 43 3 NP 81 47 89
2/23 3/1 3/22 2/24 2/20 2/24 2/26 3/14 3/19 3/14 3/19 3/17 4/21 4/27 4/3 4/11 4/17 4/21 4/21 4/25 5/14 5/12 5/12 5/12 5/12 5/12 5/12 5/12 5/12	TROY (W, 13-1) ALABAMA STATE (W, 13-7) vs. South Alabama (W, 13-12) <b>IOSEPH GONZAL</b> FRESHMAN YEAR Opp (Res.) PRESBYTERIAN (W, 6-1) ALABAMA AGM (W, 33-0) vs. #25 Oklahoma (L, 3-4 [10]) *at UAB (W, 6-5) LITTLE ROCK (L, 6-12) at #4 Ole Miss (L, 0-1) *KENTUCKY (L, 4-6) *at #4 Ole Miss (L, 0-1) *#4 MISSISSIPPI STATE (L, 10-1 *at Alabama (L, 9-10) JAX STATE (W, 8-7 [10]) #10 FLORIDA (W, 10-6 [14]) at #20 Georgia (W, 10-6 [14]) at #20 Georgia (W, 10-6 [14]) at #20 Georgia (W, 8-7) LSU (L, 6-9) at Samford (L, 1-6) TEXAS AGM (W, 8-5) at Missouri (L, 6-7) vs. #11 Ole Miss (L, 4-7) <b>SOPHOMORE YEAR</b> Opp (Res.) *vs. #12 Texas Tech (W, 2-1) *YALE (W, 4-3)	- - - - - - - - - - - - - - - - - - -	- - - - - - - - - - - - - - - - - - -	1.0 0.1 0.0 <b>EER</b> 1.0 1.0 1.0 1.0 0.2 1.1 1.0 4.0 0.2 1.1 3.1 2.2 3.1 1.0 2.2 3.1 1.0 2.2 3.1 1.0 0.2 2.3 1.0 5.0 3.2 0.1 0.1 0.1 0.2 0.2 1.1 0.2 0.2 0.2 0.2 0.2 0.2 0.2 0.2 0.2 0.2	1 3 2 <b>AP</b> H 2 0 4 1 2 1 1 8 2 7 4 3 3 2 3 3 0 0 3 2 0 H 3 7 5	0 4 2 <b>PE</b> 7 0 1 1 0 1 5 2 9 3 0 2 0 2 1 0 0 2 0 0 8 0 2 0 2 0 0 1 1 0 0 2 0 2 0 0 0 1 1 0 0 0 1 1 0 0 0 0	0 4 2 <b>ER</b> 0 1 1 1 0 1 1 5 2 9 3 0 2 0 2 1 0 0 1 0 0 1 0 0 1 0 0 1 0 0 3 3	1 2 3 0 0 0 0 0 0 0 0 0 0 0 0 0 0 1 0 0 0 1 0	2 0 0 1 2 0 7 0 1 0 4 1 9 0 3 0 0 4 1 0 3 0 0 3 4 1 0 3 0 0 5 0 5 2	0 0 0 0 0 0 0 0 0 0 0 0 0 0 0 0 0 0 0	0.00 27.00 40.50 0.00 2.70 2.16 3.00 2.61 3.18 5.28 4.87 8.57 9.27 8.06 7.94 7.59 7.13 6.94 6.75 6.37 6.21 6.17 6.17 6.21 6.17	26 27 13 NP 12 11 25 60 12 17 16 60 12 17 16 44 29 55 11 29 51 12 9 40 114 3 NP 81 47
2/23 3/1 3/22 2/20 2/24 2/20 2/24 2/26 2/26 3/9 3/14 3/16 3/19 3/27 3/14 4/31 4/37 4/31 4/34 4/35 4/34 4/35 4/34 4/35 5/12 5/12 5/14 5/12 5/25 5/25 5/25 5/25 5/25 5/25 5/25	TROY (W, 13-1) ALABAMA STATE (W, 13-7) vs. South Alabama (W, 13-12) <b>JOSEPH GONZAL</b> FRESHMAN YEAR Opp (Res.) PRESBYTERIAN (W, 6-1) ALABAMA A6M (W, 33-0) vs. #25 Oklahoma (L, 3-4 [10]) *at UAB (W, 6-5) LITTLE ROCK (L, 6-12) at Lipscomb (W, 9-7) at #4 Ole Miss (L, 0-1) *KENTUCKY (L, 4-6) *at #1 Arkansas (L, 5-6 [10]) *t#4 MISSISSIPPI STATE (L, 10-1 *at Alabama (L, 9-10) JAX STATE (W, 8-7 [10]) #10 FLORIDA (W, 10-8 [7]) at #20 Georgia (W, 10-6 [14]) at #20 Georgia (W, 9-7) LSU (L, 6-9) at Samford (L, 1-6) TEXAS A&M (W, 8-5) at Missouri (L, 6-7) vs. #11 Ole Miss (L, 4-7) - SOPHOMORE YEAR Opp (Res.) *vs. #12 Texas Tech (W, 2-1) *YALE (W, 4-3) *RHODE ISLAND-C1 (W, 16-0)	- - - - - - - - - - - - - - - - - - -	- - - - - - - - - - - - - - - - - - -	1.0 0.1 0.0 <b>EER</b> 1.0 1.0 1.0 1.0 1.0 1.0 4.0 5.0 2.2 1.1 3.1 2.2 1.0 0.2 1.1 3.1 2.2 1.0 1.0 0.2 2.1 1.0 5.0 3.0 0.1 0.1 0.1 0.2 1.1 1.0 0.2 2.2 1.1 1.0 0.2 2.2 1.1 1.0 0.2 2.2 1.1 1.0 0.2 2.2 1.1 1.0 0.2 2.2 1.1 1.0 0.2 2.2 1.1 1.0 0.2 2.2 1.1 1.0 0.2 2.2 1.1 1.0 0.2 2.2 1.1 1.0 0.2 2.2 1.1 1.0 0.2 2.2 1.1 1.0 0.2 2.1 1.0 0.2 1.0 0.2 1.0 0.2 1.0 0.2 1.0 0.2 1.0 0.2 1.0 0.2 1.0 0.2 1.0 0.2 1.0 0.2 1.0 0.2 1.0 0.2 1.0 0.2 1.0 0.2 1.0 0.2 1.0 0.2 1.0 0.2 1.0 0 1.0 0.2 1.0 0.2 1.0 0.2 1.0 0.2 1.0 0.2 1.0 0.2 1.0 0.2 1.0 0.2 1.0 0.2 1.0 0.2 1.0 0.2 1.0 0 0 1.0 0 0 1.0 0 0 0	1 3 2 <b>API</b> H 2 0 4 1 2 1 1 8 2 7 4 3 3 2 3 3 0 0 3 2 0 H 3 7 5 0	0 4 2 <b>PE</b> R 0 1 1 1 0 1 5 2 9 3 0 2 0 2 1 0 0 2 0 0 2 0 0 0 0 8 0 0 0 1 1 0 0 1 1 0 0 1 1 0 0 0 1 1 0	0 4 2 ER 0 1 1 1 1 0 1 5 2 9 3 0 2 0 2 0 2 1 0 0 1 0 0 1 0 0 1 0 0 1 0 0 1 0 0 1 0 0 1 0 0 1 0 0 0 0 1 0	1 2 3 0 0 0 0 0 0 0 0 0 0 0 0 0 0 0 0 1 0	2 0 0 1 2 0 7 0 1 0 4 1 9 0 3 0 0 3 4 1 0 3 0 0 3 4 1 0 5 0 0 5 2 8 0 0 5 0 0 1 2 0 7 0 1 0 0 7 0 1 0 0 0 0 0 1 0 0 0 0 0	0 0 0 0 0 0 0 0 0 0 0 0 0 0 0 0 0 0 0	0.00 27.00 40.50 0.00 2.70 2.16 3.00 2.61 3.18 5.28 4.87 8.57 9.27 8.06 7.94 7.94 7.59 7.13 6.94 6.75 6.37 6.21 6.17 6.21 6.17 <b>ERA</b>	26 27 13 NP 12 11 25 60 12 17 16 86 44 29 55 43 16 29 55 43 16 29 51 12 9 40 41 43 3 NP 81 47 89
2/23 3/1 3/22 2/20 2/24 3/9 3/14 3/16 3/19 3/14 3/16 3/19 3/14 4/21 4/31 4/21 4/25 5/14 5/12 5/16 5/12 5/12 5/16 5/12 5/12 5/16 5/12 5/12 5/16 5/12 5/12 5/12 5/12 5/12 5/16 5/12 5/12 5/12 5/12 5/16 5/12 5/	TROY (W, 13-1) ALABAMA STATE (W, 13-7) vs. South Alabama (W, 13-12) <b>IOSEPH GONZALI</b> FRESHMAN YEAR Opp (Res.) PRESBYTERIAN (W, 6-1) ALABAMA A6M (W, 33-0) vs. #25 Oklahoma (L, 3-4 [10]) *at UAB (W, 6-5) LITTLE ROCK (L, 6-12) at Lipscomb (W, 9-7) at #4 Ole Miss (L, 0-1) *KENTUCKY (L, 4-6) *at #1 Arkansas (L, 5-6 [10]) *#4 MISSISSIPPI STATE (L, 10-1 *at Alabama (L, 9-10) JAX STATE (W, 8-7 [10]) #10 FLORIDA (W, 10-8 [7]) at #20 Georgia (W, 10-6 [14]) at #20 Georgia (W, 10-6 [14]) at #20 Georgia (W, 5-4) TEXAS A6M (W, 8-5) at Missouri (L, 6-7) vs. #11 Ole Miss (L, 4-7) <b>SOPHOMORE YEAR</b> Opp (Res.) *vs. #12 Texas Tech (W, 2-1) *VALE (W, 4-3) *RHODE ISLAND-C1 (W, 16-0) *MIDDLE TENNESSEE-C1 (W, 10	- - - - - - - - - - - - - - - - - - -	- - - - - - - - - - - - - - - - - - -	1.0 0.1 0.0 <b>EER</b> 1.0 1.0 1.0 1.0 1.0 1.0 4.0 5.0 2.2 1.1 3.1 2.2 1.0 0.2 1.1 3.1 2.2 1.0 1.0 0.2 2.1 1.0 5.0 3.0 0.1 0.1 0.1 0.2 1.1 1.0 0.2 2.2 1.1 1.0 0.2 2.2 1.1 1.0 0.2 2.2 1.1 1.0 0.2 2.2 1.1 1.0 0.2 2.2 1.1 1.0 0.2 2.2 1.1 1.0 0.2 2.2 1.1 1.0 0.2 2.2 1.1 1.0 0.2 2.2 1.1 1.0 0.2 2.2 1.1 1.0 0.2 2.2 1.1 1.0 0.2 2.1 1.0 0.2 1.0 0.2 1.0 0.2 1.0 0.2 1.0 0.2 1.0 0.2 1.0 0.2 1.0 0.2 1.0 0.2 1.0 0.2 1.0 0.2 1.0 0.2 1.0 0.2 1.0 0.2 1.0 0.2 1.0 0.2 1.0 0.2 1.0 0 1.0 0.2 1.0 0.2 1.0 0.2 1.0 0.2 1.0 0.2 1.0 0.2 1.0 0.2 1.0 0.2 1.0 0.2 1.0 0.2 1.0 0.2 1.0 0 0 1.0 0 0 1.0 0 0 0	1 3 2 <b>API</b> H 2 0 4 1 2 1 1 8 2 7 4 3 3 2 3 3 0 0 3 2 0 H 3 7 5 0	0 4 2 <b>PE</b> R 0 1 1 1 0 1 5 2 9 3 0 2 0 2 1 0 0 2 0 0 2 0 0 0 0 8 0 0 0 1 1 0 0 1 1 0 0 0 1 1 0 0 0 0	0 4 2 ER 0 1 1 1 1 0 1 5 2 9 3 0 2 0 2 0 2 1 0 0 1 0 0 1 0 0 1 0 0 1 0 0 1 0 0 1 0 0 1 0 0 1 0 0 0 0 1 0	1 2 3 0 0 0 0 0 0 0 0 0 0 0 0 0 0 0 0 1 0	2 0 0 1 2 0 7 0 1 0 4 1 9 0 3 0 0 3 4 1 0 3 0 0 3 4 1 0 5 0 0 5 2 8 0 0 5 0 0 1 2 0 7 0 1 0 0 7 0 1 0 0 0 0 0 1 0 0 0 0 0	0 0 0 0 0 0 0 0 0 0 0 0 0 0 0 0 0 0 0	0.00 27.00 40.50 0.00 2.70 2.16 3.00 2.61 3.18 5.28 4.87 8.57 9.27 8.06 7.94 7.94 7.59 7.13 6.94 6.75 6.37 6.21 6.17 6.21 6.17 <b>ERA</b>	26 27 13 NP 12 11 25 60 12 17 16 86 44 29 55 43 16 29 55 43 16 29 51 12 9 40 41 43 3 NP 81 47 89
2/23 3/1 3/22 2/20 2/24 3/9 3/14 3/16 3/19 3/14 3/16 3/19 3/14 4/21 4/31 4/21 4/25 5/14 5/12 5/16 5/12 5/12 5/16 5/12 5/12 5/16 5/12 5/12 5/16 5/12 5/12 5/12 5/12 5/12 5/16 5/12 5/12 5/12 5/12 5/16 5/12 5/	TROY (W, 13-1) ALABAMA STATE (W, 13-7) vs. South Alabama (W, 13-12) <b>JOSEPH GONZAL</b> FRESHMAN YEAR Opp (Res.) PRESBYTERIAN (W, 6-1) ALABAMA A6M (W, 33-0) vs. #25 Oklahoma (L, 3-4 [10]) *at UAB (W, 6-5) LITTLE ROCK (L, 6-12) at Lipscomb (W, 9-7) at #4 Ole Miss (L, 0-1) *KENTUCKY (L, 4-6) *at #1 Arkansas (L, 5-6 [10]) *t#4 MISSISSIPPI STATE (L, 10-1 *at Alabama (L, 9-10) JAX STATE (W, 8-7 [10]) #10 FLORIDA (W, 10-8 [7]) at #20 Georgia (W, 10-6 [14]) at #20 Georgia (W, 9-7) LSU (L, 6-9) at Samford (L, 1-6) TEXAS A6M (W, 8-5) at Missouri (L, 6-7) vs. #11 Ole Miss (L, 4-7) - SOPHOMORE YEAR Opp (Res.) *vs. #12 Texas Tech (W, 2-1) *YALE (W, 4-3) *RHODE ISLAND-C1 (W, 16-0)	- - - - - - - - - - - - - - - - - - -	- - - - - - - - - - - - - - - - - - -	1.0 0.1 0.0 <b>EER</b> 1.0 1.0 1.0 1.0 1.0 1.0 4.0 5.0 2.2 1.1 3.1 2.2 1.0 0.2 1.1 3.1 2.2 1.0 1.0 0.2 2.1 1.0 5.0 3.0 0.1 0.1 0.1 0.2 1.1 1.0 0.2 2.2 1.1 1.0 0.2 2.2 1.1 1.0 0.2 2.2 1.1 1.0 0.2 2.2 1.1 1.0 0.2 2.2 1.1 1.0 0.2 2.2 1.1 1.0 0.2 2.2 1.1 1.0 0.2 2.2 1.1 1.0 0.2 2.2 1.1 1.0 0.2 2.2 1.1 1.0 0.2 2.2 1.1 1.0 0.2 2.1 1.0 0.2 1.0 0.2 1.0 0.2 1.0 0.2 1.0 0.2 1.0 0.2 1.0 0.2 1.0 0.2 1.0 0.2 1.0 0.2 1.0 0.2 1.0 0.2 1.0 0.2 1.0 0.2 1.0 0.2 1.0 0.2 1.0 0.2 1.0 0 1.0 0.2 1.0 0.2 1.0 0.2 1.0 0.2 1.0 0.2 1.0 0.2 1.0 0.2 1.0 0.2 1.0 0.2 1.0 0.2 1.0 0.2 1.0 0 0 1.0 0 0 1.0 0 0 0	1 3 2 <b>API</b> H 2 0 4 1 2 1 1 8 2 7 4 3 3 2 3 3 0 0 3 2 0 H 3 7 5 0	0 4 2 <b>PE</b> R 0 1 1 1 0 1 5 2 9 3 0 2 0 2 1 0 0 2 0 0 2 0 0 0 0 8 0 0 0 1 1 0 0 1 1 0 0 0 1 1 0 0 0 0	0 4 2 ER 0 1 1 1 1 0 1 5 2 9 3 0 2 0 2 0 2 1 0 0 1 0 0 1 0 0 1 0 0 1 0 0 1 0 0 1 0 0 1 0 0 1 0 0 0 0 1 0	1 2 3 0 0 0 0 0 0 0 0 0 0 0 0 0 0 0 0 1 0	2 0 0 1 2 0 7 0 1 0 4 1 9 0 3 0 0 3 4 1 0 3 0 0 3 4 1 0 5 0 0 5 2 8 0 0 5 0 0 1 2 0 7 0 1 0 0 7 0 1 0 0 0 0 0 1 0 0 0 0 0	0 0 0 0 0 0 0 0 0 0 0 0 0 0 0 0 0 0 0	0.00 27.00 40.50 0.00 2.70 2.16 3.00 2.61 3.18 5.28 4.87 8.57 9.27 8.06 7.94 7.94 7.59 7.13 6.94 6.75 6.37 6.21 6.17 6.21 6.17 <b>ERA</b>	26 27 13 NP 12 11 25 60 12 17 16 86 44 29 55 43 16 29 55 43 16 29 51 12 9 40 41 43 3 NP 81 47 89
2/23 3/1 3/22 2/20 2/24 2/20 2/24 2/26 3/9 3/14 3/19 3/17 4/17 4/21 4/17 4/21 4/21 4/17 4/21 4/21 4/25 5/14 5/15 5/12 5/12 5/12 5/12 5/12 5/12 5/12	TROY (W, 13-1) ALABAMA STATE (W, 13-7) vs. South Alabama (W, 13-12) <b>IOSEPH GONZAL</b> FRESHMAN YEAR Opp (Res.) PRESBYTERIAN (W, 6-1) ALABAMA AGM (W, 33-0) vs. #25 Oklahoma (L, 3-4 [10]) *at UAB (W, 6-5) LITTLE ROCK (L, 6-12) at #4 Ole Miss (L, 0-1) *KENTUCKY (L, 4-6) *at #4 Ole Miss (L, 0-1) *#4 MISSISSIPPI STATE (L, 10-1 *at Alabama (L, 9-10) JAX STATE (W, 8-7 [10]) #10 FLORIDA (W, 10-6 [14]) at #20 Georgia (W, 9-7) LSU (L, 6-9) at Samford (L, 1-6) TEXAS AGM (W, 8-5) at Missouri (L, 6-7) vs. #11 Ole Miss (L, 4-7) <b>SOPHOMORE YEAR</b> Opp (Res.) *vs. #12 Texas Tech (W, 2-1) *YALE (W, 4-3) *RHODE ISLAND-C1 (W, 10-0) *MIDDLE TENNESSEE-C1 (W, 10	- - - - - - - - - - - - - - - - - - -	- - - - - - - - - - - - - - - - - - -	1.0 0.1 0.0 <b>EER</b> 1.0 1.0 1.1 5.0 0.2 1.1 1.0 0.2 1.1 3.1 2.2 3.1 1.0 0.2 2.2 3.1 1.0 0.2 1.1 5.0 0.2 1.1 5.0 0.2 1.1 5.0 0.2 1.1 1.0 5.0 0.2 1.1 1.0 5.0 0.2 1.1 1.0 5.0 0.2 1.1 1.1 5.0 0.2 1.1 1.0 5.0 0.2 1.1 1.1 5.0 0.2 1.1 1.1 5.0 0.2 1.1 1.1 5.0 0.2 1.1 1.1 5.0 0.2 1.1 1.1 5.0 0.2 1.1 1.1 5.0 0.2 1.1 1.1 5.0 0.2 1.1 1.1 5.0 0.2 1.1 1.1 5.0 0.2 1.1 1.1 5.0 0.2 1.1 1.0 0.2 1.1 1.0 0.2 1.1 1.0 0.2 1.1 1.0 0.2 1.1 1.0 0.2 1.1 1.0 0.2 1.1 1.0 0.2 1.1 1.0 0.2 1.1 1.0 0.2 1.1 1.0 0.2 1.1 1.0 0.2 1.1 1.0 0.2 2.2 3.1 1.0 0.2 1.1 1.0 0.2 1.1 1.0 0.2 1.1 1.0 0.2 1.1 1.0 0.2 1.1 1.0 0.2 1.1 1.0 0.2 1.1 1.0 0.2 2.2 3.1 1.0 0.2 1.0 0 0.2 1.0 0.2 1.0 0.2 1.0 0.2 1.0 0.2 1.0 0.2 1.0 0.2 1.0 0 0.2 1.0 0 0.2 1.0 0 0.2 1.0 0 0.2 1.0 0 0.2 1.0 0 0.2 1.0 0 0.2 1.0 0 0.2 1.0 0 0.2 1.0 0 0.2 1.0 0 0.2 1.0 0 0.2 1.0 0 0.2 1.0 0 0.2 1.0 0 0.2 1.0 0 0.2 1.0 0 0.2 1.0 0 0.0 1.0 0 0.2 1.0 0 0.2 1.0 0 0.0 0 0.2 1.0 0 0.0 0 0.2 1.0 0 0.2 1.0 0 0.2 1.0 0 0.2 1.0 0 0.2 1.0 0 0.2 1.0 0 0.0 1.0 0 0.2 1.0 0 0.0 1.0 0 0.2 1.0 0 0.0 0 0.2 1.0 0 0.0 0 0.0 0 0.0 0 0 0 0 0 0 0 0 0	1 3 2 AP H 2 0 4 1 2 1 1 8 2 7 4 3 3 2 3 3 0 0 3 2 0 H 3 7 5 0 PP	0 4 2 R 0 0 1 1 0 1 5 2 9 3 0 2 0 2 1 0 0 2 0 0 8 0 0 2 0 0 8 0 0 1 1 1 0 0 1 1 1 0 0 1 1 1 0 0 0 1 1 1 0 0 0 1 1 0 0 0 0 1 0	0 4 2 ER 0 1 1 1 0 1 5 2 9 3 0 2 0 2 0 2 0 0 2 1 0 0 0 1 0 0 0 0 0 0	1 2 3 0 0 0 0 0 0 0 0 0 0 0 0 0 0 0 0 0 0	2 0 0 5 0 1 2 0 7 0 1 0 4 1 9 0 3 0 0 3 4 1 0 3 0 0 3 4 1 0 0 5 2 8 0 0	0 0 0 0 0 0 0 0 0 0 0 0 0 0 0 0 0 0 0	0.00 27.00 40.50 0.00 2.70 2.16 3.00 2.61 3.18 5.28 4.87 8.57 9.27 8.06 7.94 6.75 7.59 7.13 6.94 6.75 6.37 6.21 6.17 6.17 6.17 6.21 6.17	26 27 13 11 12 11 25 60 12 17 16 12 17 16 44 29 55 11 29 51 12 29 51 12 29 51 12 3 86 40 14 3 81 47 89 12
2/23 3/1 3/22 2/20 2/24 2/20 2/24 2/26 3/9 3/14 3/19 3/17 4/17 4/21 4/17 4/21 4/21 4/17 4/21 4/21 4/25 5/14 5/15 5/12 5/12 5/12 5/12 5/12 5/12 5/12	TROY (W, 13-1) ALABAMA STATE (W, 13-7) vs. South Alabama (W, 13-12) <b>JOSEPH GONZAL</b> FRESHMAN YEAR Opp (Res.) PRESBYTERIAN (W, 6-1) ALABAMA A6M (W, 33-0) vs. #25 Oklahoma (L, 3-4 [10]) *at UAB (W, 6-5) LITTLE ROCK (L, 6-12) at Lipscomb (W, 9-7) at #4 Ole Miss (L, 0-1) *KENTUCKY (L, 4-6) *at #1 Arkansas (L, 5-6 [10]) *#4 MISSISSIPPI STATE (L, 10-1 *at Alabama (L, 9-10) JAX STATE (W, 8-7 [10]) #10 FLORIDA (W, 10-8 [7]) at #20 Georgia (W, 10-6 [14]) at #20 Georgia (W, 10-6 [14]) at #20 Georgia (W, 5-4) TEXAS A6M (W, 5-4) TEXAS A6M (W, 8-5) at Missouri (L, 6-7) vs. #11 Ole Miss (L, 4-7) <b>SOPHOMORE YEAR</b> Opp (Res.) *vs. #12 Texas Tech (W, 2-1) *VALE (W, 4-3) *RHODE ISLAND-C1 (W, 16-0) *MIDDLE TENNESSEE-C1 (W, 10	- - - - - - - - - - - - - - - - - - -	- - - - - - - - - - - - - - - - - - -	1.0 0.1 0.0 <b>EER</b> 1.0 1.0 1.1 5.0 0.2 1.1 1.0 0.2 1.1 3.1 2.2 3.1 1.0 0.2 2.2 3.1 1.0 0.2 1.1 5.0 0.2 1.1 5.0 0.2 1.1 5.0 0.2 1.1 1.0 5.0 0.2 1.1 1.0 5.0 0.2 1.1 1.0 5.0 0.2 1.1 1.1 5.0 0.2 1.1 1.0 5.0 0.2 1.1 1.1 5.0 0.2 1.1 1.1 5.0 0.2 1.1 1.1 5.0 0.2 1.1 1.1 5.0 0.2 1.1 1.1 5.0 0.2 1.1 1.1 5.0 0.2 1.1 1.1 5.0 0.2 1.1 1.1 5.0 0.2 1.1 1.1 5.0 0.2 1.1 1.1 5.0 0.2 1.1 1.0 0.2 1.1 1.0 0.2 1.1 1.0 0.2 1.1 1.0 0.2 1.1 1.0 0.2 1.1 1.0 0.2 1.1 1.0 0.2 1.1 1.0 0.2 1.1 1.0 0.2 1.1 1.0 0.2 1.1 1.0 0.2 1.1 1.0 0.2 2.2 3.1 1.0 0.2 1.1 1.0 0.2 1.1 1.0 0.2 1.1 1.0 0.2 1.1 1.0 0.2 1.1 1.0 0.2 1.1 1.0 0.2 1.1 1.0 0.2 2.2 3.1 1.0 0.2 1.0 0 0.2 1.0 0.2 1.0 0.2 1.0 0.2 1.0 0.2 1.0 0.2 1.0 0.2 1.0 0 0.2 1.0 0 0.2 1.0 0 0.2 1.0 0 0.2 1.0 0 0.2 1.0 0 0.2 1.0 0 0.2 1.0 0 0.2 1.0 0 0.2 1.0 0 0.2 1.0 0 0.2 1.0 0 0.2 1.0 0 0.2 1.0 0 0.2 1.0 0 0.2 1.0 0 0.2 1.0 0 0.2 1.0 0 0.0 1.0 0 0.2 1.0 0 0.2 1.0 0 0.0 0 0.2 1.0 0 0.0 0 0.2 1.0 0 0.2 1.0 0 0.2 1.0 0 0.2 1.0 0 0.2 1.0 0 0.2 1.0 0 0.0 1.0 0 0.2 1.0 0 0.0 1.0 0 0.2 1.0 0 0.0 0 0.2 1.0 0 0.0 0 0.0 0 0.0 0 0 0 0 0 0 0 0 0	1 3 2 H 2 0 4 1 2 1 1 8 2 7 4 3 3 2 3 3 0 0 3 2 0 H 3 7 5 0 H 3 7 5 0 H	0 4 2 R 0 0 1 1 0 1 5 2 9 3 0 2 0 2 1 0 0 2 0 0 8 0 0 2 0 0 8 0 0 1 1 1 0 0 1 1 1 0 0 1 1 1 0 0 0 1 1 1 0 0 0 1 1 0 0 0 0 1 0	0 4 2 ER 0 1 1 1 0 1 5 2 9 3 0 2 0 2 0 2 0 0 2 1 0 0 0 1 0 0 0 0 0 0	1 2 3 0 0 0 0 0 0 0 0 0 0 0 0 0 0 0 0 0 0	2 0 0 5 0 1 2 0 7 0 1 0 4 1 9 0 3 0 0 3 4 1 0 3 0 0 3 4 1 0 0 5 2 8 0 0	0 0 0 0 0 0 0 0 0 0 0 0 0 0 0 0 0 0 0	0.00 27.00 40.50 0.00 2.70 2.16 3.00 2.61 3.18 5.28 4.87 8.57 9.27 8.06 7.94 7.94 7.59 7.13 6.94 6.75 6.37 6.21 6.17 6.21 6.17 <b>ERA</b>	26 27 13 NP 12 11 25 60 12 17 16 86 44 29 55 43 16 29 55 43 16 29 51 12 9 40 41 43 3 NP 81 47 89

2/20	vs. Kansas State (W, 12-1)	-	-	1.0	1	0	0	0	1	0	0.00	16
2/26	YALE-G2 (L, 4-5 [10])	-	-	0.2	1	0	0	1	1	0	0.00	18
3/2	UAB (W, 16-1)	-	-	1.0	1	0	0	0	0	0	0.00	9
3/5	RHODE ISLAND-G2 (W, 12-0)	-	-	1.0	0	0	0	0	2	0	0.00	14
3/22	vs. South Alabama (W, 13-12)	-	-	1.2	2	1	1	0	0	0	1.69	24

AuburnBaseball AuburnTigers



2071 -	FRESHMAN YEAR	LARE	ER	APPI	:AH		ILES	<u>0</u>				
	Opp (Res.)	DEC	QS	IP	Н	R	ER	BB	SO	HR	ERA	NP
2/21	PRESBYTERIAN (W, 2-1 [10])	W	-	1.0	0	0	0	0	2	0	0.00	12
2/28		-	-	1.0	1	1	1	1	2	0	4.50	29
3/7 3/14	#18 BOSTON COLLEGE (L, 9-11 [10 LITTLE ROCK (L, 6-12)	- ([	-	0.2 0.1	4 3	5 4	5 4	0 1	0 0		20.25 30.00	30 20
3/21	at #4 Ole Miss (L, 11-19)	_	_	0.0	2	3	2	3	0		36.00	22
3/27	KENTUCKY (L, 4-6)	-	-	1.0	0	0	0	0	1	0		10
4/13	at #20 Georgia Tech (W, 7-3)	-	-	0.1	1	1	1	2	1	0	27.00	15
4/21	JAX STATE (W, 8-7 [10])	W	-	1.0	0	0	0	1	0	0	21.94	9
5/12	at Samford (L, 1-6)	-	-	1.0	2	1	1	0	1	0	19.89	23
5/18	NORTH ALABAMA (W, 14-6)	-	-	0.2	1	1	1	3	1	0	19.29	35
	<u>- SOPHOMORE YEAR</u> Opp (Res.)	DEC	ns	IP	н	D	FD	RR	۶N	HR	ERA	NF
3/5	RHODE ISLAND-G1 (W, 16-0)	-	-	1.0	0	0	0	0	1	0	0.00	11
	CHASE ISBELL	S' CA	REE	R AF	PE	AR	ANC	ES				
	- FRESHMAN YEAR AT SAMFORD	-	05	п		п	<b>FD</b>		50	ШΠ	EDA	
<u>Date</u> 2/14	<u>Opp (Res.)</u> UNC ASHEVILLE (W, 15-1)	DEC -	<u>US</u> -	<u>IP</u> 1.0	<u>н</u> 0	<u>к</u> 0	<u>er</u>	<u>BB</u>	2	<u>HR</u> 0	ERA 0.00	NF
2/20	at Belmont (L, 4-9)	_	_	1.0	1	2	0	2	1	0	0.00	
2/23	at Lipscomb (W, 7-3)	-	-	0.1	1	1	1	2	0	0	3.86	18
3/1	NORTHERN KENTUCKY (W, 10-5	5) W	-	2.0	1	1	1	2	1	0	4.15	
3/10	ALABAMA A&M (W, 5-1)	-	-	1.0	0	0	0	0	2	0	3.38	
2021 -	SOPHOMORE YEAR AT SAMFOR	D										
	Opp (Res.)			IP							ERA	
2/19	UT MARTIN (W, 5-3)	-	-	2.0	0	0	0	0	1	0	0.00	
2/21 2/28	UT MARTIN (W, 3-1) at Florida (L, 9-10)	S L	2	2.0 1.1	0 2	0 1	0 0	0 2	5 2	0 0	0.00 0.00	
2/28 3/3	JACKSONVILLE STATE (W, 10-9)		-	2.0	2	0	0	2	2	0	0.00	
3/7	TOLEDO (W, 16-8)	-	_	1.0	1	1	1	0	3	0	1.08	
3/9	at Troy (W, 6-5)	S	-	1.0	3	1	1	0	2	0	1.93	25
3/13	at Texas A&M (L, 2-5)	-	-	1.0	1	0	0	0	2	0	1.74	2
3/20	at UNC Greensboro (W, 6-1)	-	-	1.0	0	0	0	1	0	0	1.59	15
3/21	at UNC Greensboro (W, 8-3)	-	-	1.0	0	0	0	0	0	0	1.46	12
3/23 3/26	at UAB (W, 5-1) ETSU (W, 7-3)	S -	-	1.0 1.0	0 0	0 0	0 0	0 0	3 1	0 0	1.35 1.26	
3/26 4/2	VMI (W, 7-6)	Ŵ	-	1.0	0	0	0	1	1	0	1.26	
4/3	VMI (W, 7-6)	S	-	1.0	0	0	0	0	0	0	1.10	
4/6	TROY (W, 4-3)	W	-	1.0	1	1	1	0	0	1	1.56	-
4/11	THE CITADEL (W, 8-4)	-	-	1.0	1	0	0	0	1	0	1.47	
4/16	at Western Carolina (W, 8-5)	-	-	1.0	1	2	2	2	0	0	2.33	
4/20	at Auburn (L, 4-6)	-	-	1.0	0	0	0	0	1	0	2.21	10
4/23 4/24	MERCER (W, 10-9) MERCER (L, 4-5)	S -	-	1.0 1.0	1 0	0 0	0 0	0 0	1 1	0 0	2.11 2.01	
4/24	at Wofford (W, 9-8)	S	-	1.0	0	0	0	0	2	0	1.90	19
5/1	at Wofford (L, 4-5)	Ĺ	-	0.1	4	3	3	2	1	0	3.00	25
5/8	at VMI (W, 18-1)	-	-	1.0	1	0	0	0	3	0	2.88	18
5/12	AUBURN (W, 6-1)	-	-	1.0	1	0	0	1	2	0	2.77	
	UNC GREENSBORO (W, 8-4)	-	-	1.0			0		1			-
5/21 5/27	at ETSU (W, 7-6) vs. Mercer (W, 10-8)	W	-	3.0 1.0		0 0		1 2		0 0	2.40 2.32	57 22
	- JUNIOR YEAR Opp (Res.)	DEC	QS	IP	Н	R	ER	BB	50	HR	ERA	NF
3/22	vs. South Alabama (W, 13-12)	-	-	1.0	1	0	0	0	1	0	0.00	18
		S CAF	REEI	R AP	PE/	R/	ANC	ES				
	SOPHOMORE YEAR Opp (Res.)	DEC	QS	IP	Н	R	ER	BB	SO	HR	ERA	NF
	JAX STATE (W, 8-7 [10])											17
<u> 202</u> 2 -	- JUNIOR YEAR											
	Opp (Res.)	DEC	QS	IP	Н	R	ER	BB	SO	HR	ERA	NF
2/23	TROY (W, 13-1)			1.0		0						17
3/1	ALABAMA STATE (W, 13-7)	-								0		37
	vs. Tennessee Tech W, 4-3) MIDDLE TENNESSEE-G1 (W, 10-2	- 7) -		0.2					1 0			5
	#1 OLE MISS (W, 19-5)		-			1 0		U 1		U 0		5 25
	HAYDEN MULLI	NS' ר		ER A	PP	ΕA	RAN					
	- FRESHMAN YEAR										_	
	Opp (Res.)	DEC										
	ILLINOIS-CHICAGO (W, 14-0)	-	-									13
	UCF (L, 2-12)	w	-	1.2 1.1		3 0		1 0				38 14
	ALABAMA A&M (W, 12-6) WRIGHT STATE (W, 6-0)	-		0.2					2			14
	WOFFORD (L, 3-4)	-										52
2021 -	SOPHOMORE VEΔR											
Date		DEC	QS	IP	Н	R	ER	BB	50	HR	ERA	NF
Date 2/20		DEC W	-		2	R 0 0	0		2			NF 29 17

					er.	۱U	DU	RIVI	DA:	DER/	ALL	5
2/26	vs. #25 Oklahoma (L, 3-4 [10])	-	-	0.0	1	0	0	1	0	0	0.00	10
3/6	#18 BOSTON COLLEGE (W, 16-1)	-	-	2.0	0	0	0	1	4	0	0.00	31
3/9	at UAB (W. 6-5)	W	-	4.0	2	1	0	0	8	0	0.00	56
		-	-		2	1	1	0	3	0		34
3/14	LITTLE ROCK (L, 6-12)			3.0							0.82	
4/11	#4 MISSISSIPPI STATE (L, 10-19)	-	-	0.1	2	2	2	1	0	0	2.38	18
	- JUNIOR YEAR		~ ~			_						
Date		DEC						BB			ERA	NP
2/18	vs. Oklahoms (L, O-3)	L	-	2.0	2	3	3	2	0	1	13.50	36
2/23	TROY (W. 13-1)	W	-	2.0	1	0	0	0	2	0	5.75	29
2/26	YALE-G2 (L, 4-5)	-	-	0.1	1	1	1	1	1	0	8.31	20
3/6	*RHODE ISLAND (W, 14-1)	-	-	3.0	1	0	0	2	5	0	4.91	64
3/18	*#1 OLE MISS (W, 19-5)	W	-	5.0	2	1	1	4	З	0	3.65	88
	TOMMY SHEEHA	N'S C	AR	EER /	\PP	EA	RAI	NCES				
2018 -	FRESHMAN YEAR AT NOTRE DAM	ИE							-			
Date	Opp (Res.)	DEC	QS	IP	Н	R	ER	BB	SO	HR	ERA	NP
2/17	*at LSU (W, 10-5)	W	-	5.0	6	4	4	3	2	1	7.20	75
2/24	*vs.Purdue (W, 4-2)	-	-	5.0	4	2	2	6	2	0	5.40	83
3/3	*vs. Seton Hall (W, 9-8)	-	-	1.1	1	4	3	4	2	0	7.15	40
3/10	*at Miami (L, 0-9)	L		6.0	4	2	2	2	2	1	5.71	81
		L	-	4.1	2	2	1	5	1	0	4.98	85
3/17	*at Florida State (L, 4-6)	-										
3/24	*WAKE FOREST (W, 7-6)	-	-	4.0	5	4	4	4	2	1	5.61	73
3/31	*at Duke (L, 3-6)	L	-	6.0	5	4	3	3	0	0	5.40	93
4/8	*CLEMSON (L, 3-6)	L	-	6.0	6	6	6	3	3	3	5.97	105
4/14	*at NC State (L, 2-12)	L	-	4.2	8	6	6	2	1	0	6.59	95
4/25	*VALPARAISO (W, 6-5)	W	Х	6.0	4	1	1	3	4	1	5.96	95
5/1	*WESTERN MICHIGAN (W, 14-4)	-	-	4.0	4	1	1	1	2	0	5.68	63
5/6	*PITTSBURGH (L, 7-8)	-	-	4.0	6	4	4	2	З	0	5.91	77
5/15	*at Northwestern (W, 19-10)	-	-	4.0	3	0	0	0	3	0	5.52	48
5/19	*at Louisville (L, 7-10)	-	-	2.1	4	3	3	3	0	0	5.74	58
- ,						2	-	-	-	-		
2019 -	SOPHOMORE YEAR AT NOTRE DA	AME										
Date		DEC	05	IP	Н	R	ER	BB	SO	HR	ERA	NP
2/15	*at Arizona State (L, 1-10)	L	-	2.2	4	5	1	3	3	0	3.38	74
2/21	*vs. Eastern Michigan (W, 11-3)	Ŵ	Х	7.0	6	2	2	1	8	0	2.79	107
3/1	*vs. Charleston Southern (W, 7-4)	Ŵ	-	8.0	5	4	4	1	6	0	3.57	103
3/9	*at Wake Forest (W, 7-4)	-	-	5.2	8	4	3	2	4	3	3.86	101
		w		9.0	° 7	2	2	3	4	0		-
3/15	*at Clemson (W, 9-2)										3.34	
3/23	*FLORIDA STATE (L, 1-7)	L	-	6.0	7	5	5	2	4	1	3.99	105
3/29	*at Georgia Tech (W, 9-6)	W	-	5.0	9	6	5	0	6	2	4.57	99
4/5	*VIRGINIA (W, 5-2)	W		9.0	9	2	1	1	2	0	3.96	100
4/13	*NORTH CAROLINA (L, 6-13)	L	-	6.0	13	11	8	2	3	5	4.78	112
4/20	*at Piitsburgh (L, 2-4)	L	Х	7.0	5	3	2	0	З	0	4.55	90
4/26	*NC STATE (W, 5-4)	-	-	6.0	7	4	З	1	З	2	4.54	100
5/3	*LOUISVILLE (L, 0-2)	L	-	5.1	4	2	2	З	4	0	4.46	107
5/11	*CANISIUS (W, 5-4)	-	Х	7.2	4	2	0	1	2	0	4.06	100
5/17	*at Boston College (L, 8-9)	-	-	5.0	9	5	5	0	4	0	4.33	97
5/22	*vs. Georgia Tech (L, 6-12)	L	-	3.0	3	5	4	3	6	0	4.58	85
5/22		-		5.0	5	5	·	5	0	0		00
2020 -	- JUNIOR YEAR AT NOTRE DAME											
Date		DEC	ns	IP	н	R	FR	BB	۶N	HR	ERA	NP
2/14	*at UAB (W, 4-2)	W	X	7.0	1		0	1	9	0	0.00	89
	*vs. Incarnate Word (W, 12-1)	W		6.0	5	1	1	0	5	0		
2/21					2		- I	U	2		0.69	100
2/28	*at Presbyterian (W, 13-5)	W			-				~		2 22	
3/6	*-+ Nextly Country (NV, O, E)		-	6.1	7	4	4	1	6	0	2.33	84
5/0	*at North Carolina (W, 8-5)	-	-	6.1 4.0	7 5	4 2	4 2	1 3	6 2	0	2.33 2.70	84 75
		-										
<u>2021 -</u>	SENIOR YEAR AT NOTRE DAME		-	4.0	5	2	2	3	2	0	2.70	75
<u>2021 -</u> Date	SENIOR YEAR AT NOTRE DAME Opp (Res.)	- DEC	- QS	4.0 IP	5 H	2 R	2 ER	3 BB	2 50	0 HR	2.70 ERA	75 NP
<u>2021 -</u> Date 2/27	SENIOR YEAR AT NOTRE DAME Opp (Res.) *at Wake Forest (L, 8-10)	DEC	- QS -	4.0 IP 4.0	5 H 4	2 <u>R</u> 1	2 <u>ER</u> 1	3 <u>BB</u> 3	2 <u>50</u> 7	0 HR 0	2.70 ERA 2.25	75 <u>NP</u> 88
<u>2021 -</u> Date	SENIOR YEAR AT NOTRE DAME Opp (Res.)		- QS	4.0 IP	5 H 4	2 R	2 ER	3 BB	2 50	0 HR	2.70 ERA	75 NP
<u>2021 -</u> Date 2/27 3/5	SENIOR YEAR AT NOTRE DAME Opp (Res.) *at Wake Forest (L, 8-10) *at Clemson (L, 7-13)	DEC	- QS -	4.0 IP 4.0	5 H 4	2 <u>R</u> 1	2 <u>ER</u> 1	3 <u>BB</u> 3	2 <u>50</u> 7	0 HR 0	2.70 ERA 2.25	75 <u>NP</u> 88
<u>2021 -</u> Date 2/27 3/5 <u>2022 -</u>	SENIOR YEAR AT NOTRE DAME Opp (Res.) *at Wake Forest (L, 8-10) *at Clemson (L, 7-13) FIFTH YEAR	DEC - L	- QS - -	4.0 IP 4.0 4.0	5 H 4 6	2 R 1 5	2 <u>ER</u> 1 5	3 BB 3 2	2 <u>50</u> 7 3	0 HR 0 1	2.70 ERA 2.25 6.75	75 <u>NP</u> 88 -
<u>2021 -</u> Date 2/27 3/5 <u>2022 -</u> Date	SENIOR YEAR AT NOTRE DAME Opp (Res.) *at Wake Forest (L, 8-10) *at Clemson (L, 7-13) FIFTH YEAR Opp (Res.)	DEC	- QS - - QS	4.0 IP 4.0 4.0	5 H 6 H	2 R 1 5 R	2 ER 1 5 ER	3 <u>BB</u> 3 2 BB	2 50 7 3 50	0 HR 0 1 HR	2.70 ERA 2.25 6.75 ERA	75 <u>NP</u> 88 - NP
2021 - Date 2/27 3/5 2022 - Date 2/18	SENIOR YEAR AT NOTRE DAME Opp (Res.) *at Wake Forest (L, 8-10) *at Clemson (L, 7-13) FIFTH YEAR Opp (Res.) *vs. Oklahoma (L, 0-3)	DEC - L DEC	- QS - - QS -	4.0 IP 4.0 4.0 IP 1.0	5 H 6 H	2 R 1 5 R 0	2 ER 1 5 ER 0	3 BB 3 2 BB 1	2 50 7 3 50 1	0 HR 0 1 HR 0	2.70 ERA 2.25 6.75 ERA 0.00	75 <u>NP</u> 88 - <u>NP</u> 33
2021 - Date 2/27 3/5 2022 - Date 2/18 2/23	SENIOR YEAR AT NOTRE DAME Opp (Res.) *at Wake Forest (L, 8-10) *at Clemson (L, 7-13) FIFTH YEAR Opp (Res.) *vs. Oklahoma (L, 0-3) *TROY (W, 13-1)	DEC L DEC	- - - QS - -	4.0 IP 4.0 4.0 IP 1.0 3.0	5 H 4 6 H 1	2 <u>R</u> 1 5 <u>R</u> 0 1	2 ER 5 ER 0 1	3 BB 3 2 BB 1 3	2 50 7 3 50 1	0 HR 0 1 HR 0 0	2.70 ERA 2.25 6.75 ERA 0.00 2.25	75 <u>NP</u> 88 - <u>NP</u> 33 43
2021 - Date 2/27 3/5 2022 - Date 2/18 2/23 3/6	SENIOR YEAR AT NOTRE DAME Opp (Res.) *at Wake Forest (L, 8-10) *at Clemson (L, 7-13) FIFTH YEAR Opp (Res.) *vs. Oklahoma (L, 0-3) *TROY (W, 13-1) RHODE ISLAND (W, 14-1)	DEC L DEC - S	- - - QS - - -	4.0 <u>IP</u> 4.0 4.0 <u>IP</u> 1.0 3.0 3.0	5 H 6 H 1 0	2 R 1 5 R 0 1 0	2 ER 1 5 ER 0 1 0	3 BB 3 2 BB 1 3 1	2 50 7 3 50 1 5	0 HR 0 1 HR 0 0 0	2.70 ERA 2.25 6.75 ERA 0.00 2.25 1.29	75 NP 88 - NP 33 43 43 47
2021 - Date 2/27 3/5 2022 - Date 2/18 2/23 3/6 3/13	SENIOR YEAR AT NOTRE DAME Opp (Res.) *at Wake Forest (L, 8-10) *at Clemson (L, 7-13) FIFTH YEAR Opp (Res.) *vs. Oklahoma (L, 0-3) *TROY (W, 13-1) RHODE ISLAND (W, 14-1) MIDDLE TENNESSEE-G1 (W, 10-7	DEC L DEC - S	- - - 05 - - - - - - -	4.0 4.0 4.0 1.0 3.0 3.0 3.2	5 H 4 6 H 1 1 0 4	2 R 1 5 R 0 1 0 2	2 ER 1 5 ER 0 1 0 2	3 BB 3 2 BB 1 3 1 2	2 50 7 3 50 1 5 1	0 HR 0 1 HR 0 0 0 1	2.70 ERA 2.25 6.75 ERA 0.00 2.25 1.29 2.53	75 NP 88 - NP 33 43 47 52
2021 - Date 2/27 3/5 2022 - Date 2/18 2/23 3/6	SENIOR YEAR AT NOTRE DAME Opp (Res.) *at Wake Forest (L, 8-10) *at Clemson (L, 7-13) FIFTH YEAR Opp (Res.) *vs. Oklahoma (L, 0-3) *TROY (W, 13-1) RHODE ISLAND (W, 14-1)	DEC L DEC - S	- - - QS - - -	4.0 <u>IP</u> 4.0 4.0 <u>IP</u> 1.0 3.0 3.0	5 H 6 H 1 0	2 R 1 5 R 0 1 0	2 ER 1 5 ER 0 1 0	3 BB 3 2 BB 1 3 1	2 50 7 3 50 1 5	0 HR 0 1 HR 0 0 0	2.70 ERA 2.25 6.75 ERA 0.00 2.25 1.29	75 NP 88 - NP 33 43 43 47
2021 - Date 2/27 3/5 2022 - Date 2/18 2/23 3/6 3/13	SENIOR YEAR AT NOTRE DAME Opp (Res.) *at Wake Forest (L, 8-10) *at Clemson (L, 7-13) FIFTH YEAR Opp (Res.) *vs. Oklahoma (L, 0-3) *TROY (W, 13-1) RHODE ISLAND (W, 14-1) MIDDLE TENNESSEE-G1 (W, 10-7 #1 OLE MISS (L, 2-15)	DEC - L DEC - S ) W -	      	4.0 IP 4.0 4.0 1.0 3.0 3.0 3.2 2.2	5 H 4 6 H 1 1 0 4 5	2 R 1 5 R 0 1 0 2 3	2 ER 1 5 ER 0 1 0 2 3	3 BB 3 2 BB 1 3 1 2 0	2 50 7 3 50 1 1 5 1 3	0 HR 0 1 HR 0 0 0 1	2.70 ERA 2.25 6.75 ERA 0.00 2.25 1.29 2.53	75 NP 88 - NP 33 43 47 52
2021 - Date 2/27 3/5 2022 - Date 2/18 2/23 3/6 3/13 3/19	SENIOR YEAR AT NOTRE DAME Opp (Res.) *at Wake Forest (L, 8-10) *at Clemson (L, 7-13) FIFTH YEAR Opp (Res.) *vs. Oklahoma (L, 0-3) *TROY (W, 13-1) RHODE ISLAND (W, 14-1) MIDDLE TENNESSEE-G1 (W, 10-7 #1 OLE MISS (L, 2-15)	DEC - L DEC - S ) W -	      	4.0 IP 4.0 4.0 1.0 3.0 3.0 3.2 2.2	5 H 4 6 H 1 1 0 4 5	2 R 1 5 R 0 1 0 2 3	2 ER 1 5 ER 0 1 0 2 3	3 BB 3 2 BB 1 3 1 2 0	2 50 7 3 50 1 1 5 1 3	0 HR 0 1 HR 0 0 0 1	2.70 ERA 2.25 6.75 ERA 0.00 2.25 1.29 2.53	75 NP 88 - NP 33 43 47 52
2021 - Date 2/27 3/5 2022 - Date 2/18 2/23 3/6 3/13 3/19 2019 -	SENIOR YEAR AT NOTRE DAME Opp (Res.) *at Wake Forest (L, 8-10) *at Clemson (L, 7-13) FIFTH YEAR Opp (Res.) *vs. Oklahoma (L, 0-3) *TROY (W, 13-1) RHODE ISLAND (W, 14-1) MIDDLE TENNESSEE-G1 (W, 10-7 #1 OLE MISS (L, 2-15) CARSON SKIPPE FRESHMAN YEAR	DEC - L S ) W - <b>R'S C</b>	      	4.0 IP 4.0 4.0 1.0 3.0 3.0 3.2 2.2 EER /	5 H 6 H 1 1 0 4 5	2 R 1 5 R 0 1 0 2 3 EA	2 ER 1 5 ER 0 1 0 2 3 <b>RAI</b>	3 <u>BB</u> 3 2 <u>BB</u> 1 3 1 2 0 <b>VCES</b>	2 50 7 3 50 1 1 5 1 3	0 HR 0 1 HR 0 0 0 1 0	2.70 ERA 2.25 6.75 ERA 0.00 2.25 1.29 2.53 4.05	75 NP 88 - 33 43 47 52 40
2021 - Date 2/27 3/5 2022 - Date 2/18 2/23 3/6 3/13 3/19 2019 - Date	SENIOR YEAR AT NOTRE DAME Opp (Res.) *at Wake Forest (L, 8-10) *at Clemson (L, 7-13) FIFTH YEAR Opp (Res.) *VS. Oklahoma (L, 0-3) *TROY (W, 13-1) RHODE ISLAND (W, 14-1) MIDDLE TENNESSEE-G1 (W, 10-7 #1 OLE MISS (L, 2-15) CARSON SKIPPEI FRESHMAN YEAR Opp (Res.)	DEC - L - S ) W - <b>R'S C</b> DEC	      	4.0 IP 4.0 4.0 1.0 3.0 3.0 3.2 2.2 EER / IP	5 H 4 6 H 1 1 0 4 5 <b>APP</b> H	2 R 1 5 R 0 1 0 2 3 EA R	2 <u>ER</u> 1 5 <u>ER</u> 0 1 0 2 3 <u>RAI</u> <u>ER</u>	3 <u>BB</u> 3 2 <u>BB</u> 1 3 1 2 0 <b>VCES</b> <u>BB</u>	2 50 7 3 50 1 1 5 1 3 3 50	0 HR 0 1 HR 0 0 1 0 HR	2.70 ERA 2.25 6.75 ERA 0.00 2.25 1.29 2.53 4.05 ERA	75 NP 88 - 33 43 47 52 40 NP
2021 - Date 2/27 3/5 2022 - Date 2/18 2/23 3/6 3/13 3/19 2019 - Date 2/15	SENIOR YEAR AT NOTRE DAME Opp (Res.) *at Wake Forest (L, 8-10) *at Clemson (L, 7-13) FIFTH YEAR Opp (Res.) *vs. Oklahoma (L, 0-3) *TROY (W, 13-1) RHODE ISLAND (W, 14-1) MIDDLE TENNESSEE-G1 (W, 10-7 #1 OLE MISS (L, 2-15) CARSON SKIPPE FRESHMAN YEAR Opp (Res.) GEORGIA SOUTHERN (W, 11-2)	DEC - L - S )W - <b>R'S C</b> -	      	4.0 IP 4.0 4.0 1.0 3.0 3.0 3.2 2.2 EER / IP 3.0	5 H 4 6 H 1 1 0 4 5 <b><u>APP</u> H 3</b>	2 <u>R</u> 1 5 <u>R</u> 0 1 0 2 3 <u>EA</u> <u>R</u>	2 ER 1 5 ER 0 1 0 2 3 <b>RAI</b> ER 0	3 <u>BB</u> 3 2 <u>BB</u> 1 3 1 2 0 <b>NCES</b> <u>BB</u> 1	2 50 7 3 50 1 5 1 3 50 50 1	0 HR 0 1 HR 0 0 1 0 1 0 HR 0	2.70 ERA 2.25 6.75 ERA 0.00 2.25 1.29 2.53 4.05 ERA 0.00	75 NP 88 - 33 43 47 52 40 NP 48
2021 - Date 2/27 3/5 2022 - Date 2/18 2/23 3/6 3/13 3/19 2019 - Date 2/15 2/19	SENIOR YEAR AT NOTRE DAME Opp (Res.) *at Wake Forest (L, 8-10) *at Clemson (L, 7-13) FIFTH YEAR Opp (Res.) *vs. Oklahoma (L, 0-3) *TROY (W, 13-1) RHODE ISLAND (W, 14-1) MIDDLE TENNESSEE-C1 (W, 10-7 #1 OLE MISS (L, 2-15) CARSON SKIPPEI FRESHMAN YEAR Opp (Res.) GEORGIA SOUTHERN (W, 11-2) *ALABAMA AGM (W, 10-1)	DEC - L - S )W - R'S C DEC - W	       	4.0 IP 4.0 4.0 1.0 3.0 3.0 3.2 2.2 IP I.0 3.0 3.0 4.0	5 H 4 6 H 1 1 0 4 5 <b>VPP</b> H 3 2	2 R 1 5 R 0 1 0 2 3 <b>EA</b> 0 1 1 0 1 1 1 1 1 1 1 1 1 1 1 1 1	2 ER 1 5 ER 0 2 3 <b>RAI</b> 6 0 0	3 <u>BB</u> 3 2 <u>BB</u> 1 3 1 2 0 <b>VCES</b> BB 1 0	2 50 7 3 50 1 5 1 3 50 1 8	0 HR 0 1 HR 0 0 1 0 1 0 1 0 0 1 0 0	2.70 ERA 2.25 6.75 ERA 0.00 2.25 1.29 2.53 4.05 ERA 0.00 0.00 0.00	75 NP 88 - 33 43 47 52 40 NP 48 67
2021 - Date 2/27 3/5 2022 - Date 2/18 2/23 3/6 3/13 3/19 2019 - Date 2/15	SENIOR YEAR AT NOTRE DAME Opp (Res.) *at Wake Forest (L, 8-10) *at Clemson (L, 7-13) FIFTH YEAR Opp (Res.) *vs. Oklahoma (L, 0-3) *TROY (W, 13-1) RHODE ISLAND (W, 14-1) MIDDLE TENNESSEE-G1 (W, 10-7 #1 OLE MISS (L, 2-15) CARSON SKIPPE FRESHMAN YEAR Opp (Res.) GEORGIA SOUTHERN (W, 11-2)	DEC - L - S )W - <b>R'S C</b> -	      	4.0 IP 4.0 4.0 1.0 3.0 3.0 3.2 2.2 EER / IP 3.0	5 H 4 6 H 1 1 0 4 5 <b><u>APP</u> H 3</b>	2 <u>R</u> 1 5 <u>R</u> 0 1 0 2 3 <u>EA</u> <u>R</u>	2 ER 1 5 ER 0 1 0 2 3 <b>RAI</b> ER 0	3 <u>BB</u> 3 2 <u>BB</u> 1 3 1 2 0 <b>NCES</b> <u>BB</u> 1	2 50 7 3 50 1 5 1 3 50 50 1	0 HR 0 1 HR 0 0 1 0 1 0 HR 0	2.70 ERA 2.25 6.75 ERA 0.00 2.25 1.29 2.53 4.05 ERA 0.00	75 NP 88 - 33 43 47 52 40 NP 48
2021 - Date 2/27 3/5 2022 - Date 2/18 2/23 3/6 3/13 3/19 2019 - Date 2/15 2/19	SENIOR YEAR AT NOTRE DAME Opp (Res.) *at Wake Forest (L, 8-10) *at Clemson (L, 7-13) FIFTH YEAR Opp (Res.) *vs. Oklahoma (L, 0-3) *TROY (W, 13-1) RHODE ISLAND (W, 14-1) MIDDLE TENNESSEE-C1 (W, 10-7 #1 OLE MISS (L, 2-15) CARSON SKIPPEI FRESHMAN YEAR Opp (Res.) GEORGIA SOUTHERN (W, 11-2) *ALABAMA AGM (W, 10-1)	DEC - L - S )W - R'S C DEC - W	       	4.0 IP 4.0 4.0 1.0 3.0 3.0 3.2 2.2 IP I.0 3.0 3.0 4.0	5 H 4 6 H 1 1 0 4 5 <b>VPP</b> H 3 2	2 R 1 5 R 0 1 0 2 3 <b>EA</b> 0 1 1 0 1 1 1 1 1 1 1 1 1 1 1 1 1	2 ER 1 5 ER 0 2 3 <b>RAI</b> 6 0 0	3 <u>BB</u> 3 2 <u>BB</u> 1 3 1 2 0 <b>VCES</b> BB 1 0	2 50 7 3 50 1 5 1 3 50 1 8	0 HR 0 1 HR 0 0 1 0 1 0 1 0 0 1 0 0	2.70 ERA 2.25 6.75 ERA 0.00 2.25 1.29 2.53 4.05 ERA 0.00 0.00 0.00	75 NP 88 - 33 43 47 52 40 NP 48 67
2021 - Date 2/27 3/5 2022 - Date 2/18 2/23 3/6 3/13 3/19 2019 - Date 2/15 2/19 2/24	SENIOR YEAR AT NOTRE DAME Opp (Res.) *at Wake Forest (L, 8-10) *at Clemson (L, 7-13) FIFTH YEAR Opp (Res.) *vs. Oklahoma (L, 0-3) *TROY (W, 13-1) RHODE ISLAND (W, 14-1) MIDDLE TENNESSEE-G1 (W, 10-7 #1 OLE MISS (L, 2-15) CARSON SKIPPEI FRESHMAN YEAR Opp (Res.) GEORGIA SOUTHERN (W, 11-2) *ALABAMA AGM (W, 10-1) at UCF (W, 13-9) *CINCINNATI (W, 9-5)	DEC - L - - - - - - - - - - - - - - - - -	       	4.0 IP 4.0 4.0 1.0 3.0 3.0 3.2 2.2 EER 1 IP 3.0 4.0 2.2	5 <u>H</u> 4 6 <u>H</u> 1 1 0 4 5 <b>XPP</b> <u>H</u> 3 2 3	2 R 1 5 R 0 1 0 2 3 <b>EA</b> 0 1 3 <b>E</b>	2 ER 1 5 0 1 0 2 3 <b>RAI</b> 0 0 3	3 <u>BB</u> 3 2 <u>BB</u> 1 3 1 2 0 <b>VCES</b> <b>BB</b> 1 0 3 3	2 50 7 3 50 1 5 1 3 50 1 8 1 8 1	0 HR 0 1 HR 0 0 1 0 HR 0 1	2.70 ERA 2.25 6.75 ERA 0.00 2.25 1.29 2.53 4.05 ERA 0.00 0.00 3.00	75 <u>NP</u> 88 - <u>NP</u> 33 43 47 52 40 <u>NP</u> 48 67 58
2021 - Date 2/27 3/5 2022 - Date 2/18 2/23 3/6 3/13 3/19 2019 - Date 2/15 2/19 2/24 2/25 2/19 2/24 3/2 3/6	SENIOR YEAR AT NOTRE DAME Opp (Res.) *at Wake Forest (L, 8-10) *at Clemson (L, 7-13) FIFTH YEAR Opp (Res.) *Vs. Oklahoma (L, 0-3) *TROY (W, 13-1) RHODE ISLAND (W, 14-1) MIDDLE TENNESSEE-C1 (W, 10-7 #1 OLE MISS (L, 2-15) CARSON SKIPPEI FRESHMAN YEAR Opp (Res.) GEORGIA SOUTHERN (W, 11-2) *ALABAMA A&M (W, 10-1) at UCF (W, 13-9) *CINCINNATI (W, 9-5) UT MARTIN (W, 2-0)	DEC - L - - - - S ) W - - R'S C - - W W W -	       	4.0 IP 4.0 4.0 1.0 3.0 3.0 3.2 2.2 EER 1.0 3.0 3.0 3.2 2.2 ER 3.0 4.0 2.0 3.0 2.1	5 H 4 6 H 1 1 0 4 5 H 3 2 3 5 0	2 R 1 5 R 0 1 0 2 3 <b>EA</b> 0 1 3 4 0	2 ER 1 5 ER 0 1 0 2 3 <b>RAI</b> 0 0 3 3 3	3 <u>BB</u> 3 2 <u>BB</u> 1 3 1 2 0 <b>NCES</b> BB 1 0 3 0 0 0 0 0	2 50 7 3 1 5 1 3 5 1 3 5 1 3 1 3 1 4 5	0 HR 0 1 0 0 0 1 0 1 0 1 1 0 1 1 0	2.70 ERA 2.25 6.75 ERA 0.00 2.25 1.29 2.53 4.05 ERA 0.00 0.00 3.00 4.50 3.77	75 <u>NP</u> 88 - <u>NP</u> 33 43 43 43 47 52 40 <u>NP</u> 88 52 58 59 31
2021 - Date 2/27 3/5 2022 - Date 2/18 2/18 2/18 3/6 3/13 3/19 2019 - Date 2/15 2/19 2/15 2/19 2/24 3/6 3/9	SENIOR YEAR AT NOTRE DAME Opp (Res.) *at Wake Forest (L, 8-10) *at Clemson (L, 7-13) FIFTH YEAR Opp (Res.) *vs. Oklahoma (L, 0-3) *TROY (W, 13-1) RHODE ISLAND (W, 14-1) MIDDLE TENNESSEE-G1 (W, 10-7 #1 OLE MISS (L, 2-15) CARSON SKIPPE FRESHMAN YEAR Opp (Res.) GEORGIA SOUTHERN (W, 11-2) *ALABAMA A6M (W, 10-1) at UCF (W, 13-9) *CINCINNATI (W, 9-5) UT MARTIN (W, 2-0) *UTSA (W, 8-3)	DEC - - - - - - - - - - - - - - - - - - -	       	4.0 IP 4.0 4.0 1.0 3.0 3.0 3.2 2.2 EER 1 3.0 4.0 2.0 3.0 2.1 4.2	5 H 4 6 H 1 0 4 5 <b>PP</b> 3 5 0 5	2 <u>R</u> 1 5 <u>R</u> 0 1 0 2 3 <u>EA</u> 0 1 3 4 0 0	2 ER 1 5 0 1 0 2 3 <b>RAI</b> 0 0 3 3 0 0 0	3 <u>BB</u> 3 2 <u>BB</u> 1 3 1 2 0 <b>VCES</b> <b>BB</b> 1 0 3 0 0 0 0 0	2 50 7 3 50 1 5 1 3 50 1 8 1 4 5 5	0 HR 0 1 HR 0 0 1 0 1 0 1 1 0 0 1 1 0 0	2.70 ERA 2.25 6.75 ERA 0.00 2.25 1.29 2.53 4.05 ERA 0.00 0.00 3.00 4.50 3.77 2.84	75 <u>NP</u> 88 - 33 43 47 52 40 <u>NP</u> 48 67 58 67 59 31 70
2021 - Date 2/27 3/5 2022 - Date 2/18 2/23 3/6 3/13 3/19 2019 - Date 2/15 2/19 2/24 3/2 3/6 3/9 3/17	SENIOR YEAR AT NOTRE DAME Opp (Res.) *at Wake Forest (L, 8-10) *at Clemson (L, 7-13) FIFTH YEAR Opp (Res.) *vs. Oklahoma (L, 0-3) *TROY (W, 13-1) RHODE ISLAND (W, 14-1) MIDDLE TENNESSEE-C1 (W, 10-7 #1 OLE MISS (L, 2-15) CARSON SKIPPE FRESHMAN YEAR Opp (Res.) GEORGIA SOUTHERN (W, 11-2) *ALABAMA A&M (W, 10-1) at UCF (W, 13-9) *CINCINNATI (W, 9-5) UT MARTIN (W, 2-0) *UTSA (W, 8-3) *#21 TENNESSEE (W, 5-3)	DEC - L - - - - - - - - W - - W W - - W - - W	       	4.0 IP 4.0 4.0 1.0 3.0 3.0 3.2 2.2 EER IP 3.0 4.0 2.0 3.0 2.1 4.2 3.0	5 H 4 6 H 1 1 0 4 5 <b>PP</b> 4 5 2 3 5 0 5 3	2 R 1 5 R 0 1 0 2 3 <b>EA</b> 0 1 3 4 0 2 3 4 0 2 3 4 0 2 3 4 0 2 3 4 0 2 3 4 0 1 3 4 0 1 3 4 1 1 1 1 1 1 1 1 1 1 1 1 1	2 ER 0 1 0 2 3 <b>RAI</b> 0 0 3 3 0 0 1	3 <u>BB</u> 3 2 <u>BB</u> 1 3 1 2 0 <b>VCES</b> <b>BB</b> 1 0 3 0 0 0 1 1 1 1 2 0 1 1 1 1 2 0 1 1 1 1 1 1 1 1 1 1 1 1 1	2 50 7 3 1 1 5 1 3 50 1 8 1 4 5 1 4 5 1	0 HR 0 1 HR 0 0 1 0 1 0 1 1 0 0 1 1 0 0 0 0 1 0 0 0 0 0 0	2.70 ERA 2.25 6.75 ERA 0.00 2.25 1.29 2.53 4.05 ERA 0.00 0.00 3.00 4.50 3.77 2.84 2.86	75 <u>NP</u> 88 - 33 43 47 52 40 <u>NP</u> 48 67 58 59 31 70 46
2021 - Date 2/27 3/5 2022 - Date 2/18 2/23 3/6 3/13 3/19 2019 - Date 2/15 2/19 2/24 3/2 3/6 3/9 3/17 3/23	SENIOR YEAR AT NOTRE DAME Opp (Res.) *at Wake Forest (L, 8-10) *at Clemson (L, 7-13) *IFIFTH YEAR Opp (Res.) *vs. Oklahoma (L, 0-3) *TROY (W, 13-1) RHODE ISLAND (W, 14-1) MIDDLE TENNESSEE-C1 (W, 10-7 #1 OLE MISS (L, 2-15) CARSON SKIPPEI FRESHMAN YEAR Opp (Res.) GEORGIA SOUTHERN (W, 10-1) at UCF (W, 13-9) *CINCINNATI (W, 9-5) UT MARTIN (W, 2-0) *UTSA (W, 8-3) *#21 TENNESSEE (W, 5-3) *at #4 Mississippi State (L, 2-15)	DEC - - - - - - - - - - - W W - - W W - - L	       	4.0 IP 4.0 4.0 1.0 3.0 3.0 3.2 2.2 ER IP 3.0 3.0 2.2 ER 1.0 3.0 3.2 2.2 ER 1.0 3.0 3.0 3.2 2.2 ER 1.0 3.0 3.0 3.0 3.0 3.0 3.0 3.0 3	5 H 4 6 H 1 0 4 5 <b>PP</b> H 3 2 3 5 0 5 3 5	2 <u>R</u> 1 5 <u>R</u> 0 1 2 3 <u>E</u> <u>R</u> 0 1 3 4 0 2 5 5	2 ER 0 1 0 2 3 <b>RAI</b> 0 0 3 3 0 0 1 4	3 <u>BB</u> 3 2 <u>BB</u> 1 3 1 2 0 <b>VCES</b> <b>BB</b> 1 0 <b>VCES</b> 0 <b>VCES</b> 1 0 0 0 1 2 0 1 1 2 0 1 1 2 0 1 1 2 0 1 1 2 0 1 1 2 0 1 1 2 0 1 1 2 0 1 1 2 0 1 1 2 0 1 1 2 0 1 1 2 0 1 1 2 0 1 1 2 0 1 1 0 1 1 0 1 1 0 1 1 0 1 1 0 1 1 0 1 1 0 1 1 0 1 1 0 1 1 0 1 1 0 1 0 1 1 0 1 1 0 0 0 0 0 0 0 0 0 0 0 0 0	2 50 7 3 50 1 5 1 3 5 5 1 8 1 4 5 5 1 1	0 HR 0 1 HR 0 0 1 0 1 0 1 1 0 0 1 1 0 0 0 0	2.70 ERA 2.25 6.75 ERA 0.00 2.25 1.29 2.53 4.05 ERA 0.00 0.00 3.00 4.50 3.77 2.84 2.86 4.37	75 <u>NP</u> 88 - <u>NP</u> 33 43 47 52 40 <u>NP</u> 48 67 58 59 31 70 46 35
2021 - Date 2/27 3/5 2022 - Date 2/18 2/23 3/6 3/13 3/19 2019 - Date 2/15 2/19 2/24 3/2 3/6 3/9 3/17 3/23 3/24	SENIOR YEAR AT NOTRE DAME Opp (Res.) *at Wake Forest (L, 8-10) *at Clemson (L, 7-13) FIFTH YEAR Opp (Res.) *vs. Oklahoma (L, 0-3) *TROY (W, 13-1) RHODE ISLAND (W, 14-1) MIDDLE TENNESSEE-G1 (W, 10-7 #1 OLE MISS (L, 2-15) CARSON SKIPPEI FRESHMAN YEAR Opp (Res.) GEORGIA SOUTHERN (W, 11-2) *ALABAMA A&M (W, 10-1) at UCF (W, 13-9) *CINCINNATI (W, 9-5) UT MARTIN (W, 2-0) *UTSA (W, 8-3) *#21 TENNESSEE (W, 5-3) *at #4 Mississippi State (L, 2-15)	DEC L - S ) W - S ) W - U W W - W W - L L	       	4.0 IP 4.0 4.0 1.0 3.0 3.0 3.2 2.2 EER / IP 3.0 4.0 3.0 2.0 3.0 2.0 3.0 2.1 4.2 3.0 0.2 0.2 0.2 0.2	5 H 4 6 H 1 1 0 4 5 H 3 2 3 5 0 5 3 5 2	2 R 1 5 R 0 1 0 2 3 <b>EA</b> 0 1 3 4 0 2 5 3 4 0 2 5 3	2 ER 0 1 0 2 3 <b>RAI</b> 0 3 0 0 3 0 0 1 4 3	3 <u>BB</u> 3 2 <u>BB</u> 1 3 1 2 0 <b>VCES</b> <b>BB</b> 1 0 <b>VCES</b> 0 <b>VCES</b> 1 0 0 0 1 2 1 0 1 1 1 2 0 1 1 1 2 0 1 1 1 2 0 1 1 1 2 0 1 1 1 2 0 1 1 1 2 0 1 1 1 1 1 1 1 1 1 1 1 1 1	2 50 7 3 1 5 1 3 50 1 8 1 4 5 5 1 1 0	0 HR 0 1 HR 0 0 1 0 1 0 1 1 0 0 1 1 0 0 1 1 1 0 0 0 1	2.70 ERA 2.25 6.75 2.53 4.05 ERA 0.00 2.25 1.29 2.53 4.05 ERA 0.00 0.00 0.00 3.00 4.50 3.77 2.84 4.37 5.48	75 <u>NP</u> 88 - <u>NP</u> 33 43 47 52 40 <u>NP</u> 48 67 59 31 70 6 59 31 70 6 35 9
2021 - Date 2/27 3/5 2022 - Date 2/18 2/23 3/6 3/13 3/19 2019 - Date 2/15 2/19 2/24 3/2 3/6 3/9 3/17 3/23 3/24 3/30	SENIOR YEAR AT NOTRE DAME Opp (Res.) *at Wake Forest (L, 8-10) *at Clemson (L, 7-13) FIFTH YEAR Opp (Res.) *Vs. Oklahoma (L, 0-3) *TROY (W, 13-1) RHODE ISLAND (W, 14-1) MIDDLE TENNESSEE-C1 (W, 10-7 #1 OLE MISS (L, 2-15) CARSON SKIPPEI FRESHMAN YEAR Opp (Res.) GEORGIA SOUTHERN (W, 11-2) *ALABAMA A&M (W, 10-1) at UCF (W, 13-9) *CINCINNATI (W, 9-5) UT MARTIN (W, 2-0) *UTSA (W, 8-3) *#21 TENNESSEE (W, 5-3) *at #4 Mississippi State (L, 2-15) at #4 Mississippi State (L, 2-10) *at South Carolina (W, 7-5)	DEC - - - - - - - - - - - - - - - - - - -	       	4.0 IP 4.0 4.0 1.0 3.0 3.0 3.2 2.2 EER / IP 3.0 4.0 2.0 2.1 4.2 3.0 0.2 1.0 0.2 0.1 1.0	5 H 4 6 H 1 1 0 4 5 4 5 5 3 5 2 4	2 R 1 5 R 0 1 0 2 3 <b>EA</b> 0 1 3 4 0 2 5 3 3 3	2 ER 0 1 0 2 3 <b>RAI</b> 0 0 3 3 0 0 1 4 3 3 3	3 <u>BB</u> 3 2 <u>BB</u> 1 3 1 2 0 <b>VCES</b> <b>BB</b> 1 0 3 0 0 0 0 0 1 2 1 2 1 2 0 1 1 2 0 1 1 2 0 1 1 2 0 1 1 2 0 1 1 2 0 1 1 2 0 1 1 2 0 1 1 2 0 1 1 2 0 1 1 2 0 1 1 2 0 1 1 2 0 1 1 2 0 1 1 2 0 1 1 2 0 1 1 2 0 1 1 1 2 0 1 1 1 2 0 1 1 1 2 0 1 1 1 2 0 1 1 1 2 0 1 1 1 1 1 2 0 0 1 1 1 1 1 1 1 1 1 1 1 1 1	2 50 7 3 50 1 5 1 3 50 1 8 1 4 5 5 1 1 0 1	0 HR 0 1 HR 0 0 0 1 0 1 0 1 1 0 0 0 1 1 0 0 0 1 1 0 0 0 1 0 0 0 1 0 0 0 1 0 0 0 0 1 0	2.70 ERA 2.25 6.75 ERA 0.00 2.25 1.29 2.53 4.05 ERA 0.00 0.00 3.00 4.50 3.77 2.84 2.86 4.37 5.48 6.38	75 <u>NP</u> 88 - <u>NP</u> 43 47 52 40 <u>NP</u> 48 67 58 59 31 70 46 59 31 70 465 9 9 43
2021 - Date 2/27 3/5 2022 - Date 2/18 2/18 3/6 3/13 3/19 2019 - Date 2/15 2/19 2/24 3/6 3/9 3/17 3/23 3/24 3/30 4/5	SENIOR YEAR AT NOTRE DAME Opp (Res.) *at Wake Forest (L, 8-10) *at Clemson (L, 7-13) FIFTH YEAR Opp (Res.) *vs. Oklahoma (L, 0-3) *TROY (W, 13-1) RHODE ISLAND (W, 14-1) MIDDLE TENNESSEE-G1 (W, 10-7 #1 OLE MISS (L, 2-15) CARSON SKIPPEI FRESHMAN YEAR Opp (Res.) GEORGIA SOUTHERN (W, 11-2) *ALABAMA A6M (W, 10-1) at UCF (W, 13-9) *CINCINNATI (W, 9-5) UT MARTIN (W, 2-0) *UTSA (W, 8-3) *#21 TENNESSEE (W, 5-3) *at #4 Mississippi State (L, 2-15) at #4 Mississippi State (L, 15-20) *at South Carolina (W, 7-5) #9 ARKANSAS (W, 6-3)	DEC - L - - - - - - - - - - - - -	       	4.0 IP 4.0 4.0 1.0 3.0 3.0 3.0 3.2 2.2 IP 3.0 4.0 2.0 3.0 2.1 4.2 3.0 2.1 4.2 3.0 0.2 0.1 1.0 0.2	5 H 4 6 H 1 0 4 5 4 5 2 4 1	2 R 1 5 R 0 1 0 2 3 <b>EA</b> R 0 1 3 4 0 2 5 3 0 2 3 4 0 0 2 3 4 0 0 2 3 4 0 0 2 3 4 0 0 0 1 0 2 3 4 0 0 1 0 0 2 3 4 0 0 0 0 0 0 0 0 0 0 0 0 0	2 ER 0 1 0 2 3 <b>RAI</b> 0 3 0 0 1 4 3 0 0 1 4 3 0	3 BB 3 2 BB 1 3 1 2 0 VCES BB 1 0 3 0 0 0 1 2 1 2 0 1 1 2 0 1 1 2 0 1 1 2 0 1 1 2 0 1 1 2 0 1 1 2 0 1 1 2 0 1 1 2 0 1 1 2 0 1 1 2 0 1 1 2 0 1 1 2 0 1 1 2 0 1 1 2 0 1 1 2 0 1 1 2 0 1 1 2 0 1 1 2 0 1 1 1 2 0 1 1 2 0 1 1 1 2 0 1 1 1 2 0 1 1 1 2 0 1 1 1 2 0 0 1 1 1 2 0 0 1 1 1 1 2 0 0 0 1 1 1 1 2 0 0 0 0 0 0 1 1 2 1 1 1 1 2 0 0 0 0 1 2 1 2 1 1 1 2 0 0 0 0 1 2 1 2 0 0 0 0 0 1 2 1 2 1 2 1 2 1 2 1 2 1 2 1 2 1 2 1 2 1 2 0 1 2 1 2 0 1 2 1 2 0 1 2 1 1 2 1 1 2 1 1 2 1 1 2 1 1 2 1 2 1 1 2 1 1 1 1 1 1 1 1 1 1 1 1 1	2 50 7 3 50 1 5 1 3 5 1 8 1 4 5 5 1 1 0 1 1	0 HR 0 1 0 0 1 0 1 0 1 1 0 0 1 1 0 0 0 1 1 0 0 0 1 1 0 0 0 0 1 0 0 0 0 0 0 1 0 0 0 0 0 0 0 1 0	2.70 ERA 2.25 6.75 1.29 2.53 4.05 ERA 0.00 0.00 3.00 3.00 3.77 2.84 2.86 4.37 5.48 6.38 6.38 6.20	75 <u>NP</u> 88 - <u>NP</u> 43 47 52 40 <u>NP</u> 48 67 59 31 70 46 35 9 43 8
2021 - Date 2/27 3/5 2022 - Date 2/18 2/18 2/18 2/18 3/6 3/13 3/19 2019 - Date 2/15 2/19 2/24 3/2 3/6 3/9 3/17 3/23 3/24 3/30 4/5 4/5	SENIOR YEAR AT NOTRE DAME Opp (Res.) *at Wake Forest (L, 8-10) *at Clemson (L, 7-13) FIFTH YEAR Opp (Res.) *vs. Oklahoma (L, 0-3) *TROY (W, 13-1) RHODE ISLAND (W, 14-1) MIDDLE TENNESSEE-G1 (W, 10-7 #1 OLE MISS (L, 2-15) CARSON SKIPPE FRESHMAN YEAR Opp (Res.) GEORGIA SOUTHERN (W, 11-2) *ALABAMA A6M (W, 10-1) at UCF (W, 13-9) *CINCINNATI (W, 9-5) UT MARTIN (W, 2-0) *UTSA (W, 8-3) *#21 TENNESSEE (W, 5-3) *at #4 Mississippi State (L, 15-20) *at South Carolina (W, 7-5) #9 ARKANSAS (L, 6-9)	DEC - - - - - - - - - - - - -	       	4.0 IP 4.0 4.0 1.0 3.0 3.0 3.2 2.2 EER J 3.0 4.0 2.0 3.0 2.1 4.2 3.0 0.2 1.0 0.2 3.0 0.2 3.0 0.2 3.0 0.2 3.0 0.2 3.0 3.0 3.0 3.0 3.0 3.0 3.0 3.0	5 H 4 6 H 1 0 4 5 4 5 2 4 1 3	2 R 0 1 0 2 3 <b>EA</b> R 0 1 3 4 0 0 2 5 3 0 5 3 0 5 5 8 0 1 0 2 3 8 0 1 0 2 3 8 0 1 0 2 3 1 0 1 0 1 3 4 0 0 1 0 1 3 1 0 1 3 1 0 1 3 1 0 1 3 1 1 1 1 1 1 1 1 1 1 1 1 1	2 ER 0 1 0 2 3 <b>RAI</b> 0 3 3 0 0 1 4 3 3 0 5	3 BB 3 2 BB 1 3 1 2 0 VCES BB 1 0 3 0 0 0 0 1 2 1 2 0 3 0 0 0 1 2 0 0 0 0 0 0 0 0 0 0 0 0 0	2 50 7 3 50 1 5 1 3 5 1 8 1 4 5 1 1 0 1 3 3 1 3 5 1 5 1 3 5 1 1 5 1 1 3 5 1 1 3 5 5 1 1 3 5 1 1 3 5 1 1 3 5 5 1 1 3 5 5 1 1 3 5 1 1 3 5 5 1 1 3 5 1 1 3 5 5 1 1 1 3 5 5 1 1 1 3 5 5 1 1 1 5 5 1 1 1 5 5 1 1 1 5 5 1 1 5 1 5 5 5 1 5 5 5 5 5 5 5 5 5 5 5 5 5	0 HR 0 1 HR 0 0 0 1 0 1 0 1 1 0 0 0 1 1 0 0 0 1 1 0 0 0 1 1 0 0 0 1 2	2.70 ERA 2.25 6.75 ERA 0.00 2.25 1.29 2.53 4.05 ERA 0.00 0.00 3.00 3.00 4.50 3.77 2.84 2.86 4.37 5.88 6.20 7.16	75 <u>NP</u> 88 - <u>NP</u> 33 43 47 52 40 <u>NP</u> 48 67 58 9 31 70 46 35 9 31 70 46 35 9 31 8 7 8 7 8 8 8 8 8 8 8 8 8 8 8 8 8
2021 - Date 2/27 3/5 2022 - Date 2/18 2/18 2/18 3/6 3/13 3/19 2019 - Date 2/15 2/19 2/24 3/2 3/6 3/9 3/17 3/23 3/24 3/30 4/5	SENIOR YEAR AT NOTRE DAME Opp (Res.) *at Wake Forest (L, 8-10) *at Clemson (L, 7-13) FIFTH YEAR Opp (Res.) *vs. Oklahoma (L, 0-3) *TROY (W, 13-1) RHODE ISLAND (W, 14-1) MIDDLE TENNESSEE-G1 (W, 10-7 #1 OLE MISS (L, 2-15) CARSON SKIPPEI FRESHMAN YEAR Opp (Res.) GEORGIA SOUTHERN (W, 11-2) *ALABAMA A6M (W, 10-1) at UCF (W, 13-9) *CINCINNATI (W, 9-5) UT MARTIN (W, 2-0) *UTSA (W, 8-3) *#21 TENNESSEE (W, 5-3) *at #4 Mississippi State (L, 2-15) at #4 Mississippi State (L, 15-20) *at South Carolina (W, 7-5) #9 ARKANSAS (W, 6-3)	DEC - L - - - - - - - - - - - - -	       	4.0 IP 4.0 4.0 1.0 3.0 3.0 3.0 3.2 2.2 IP 3.0 4.0 2.0 3.0 2.1 4.2 3.0 2.1 4.2 3.0 0.2 0.1 1.0 0.2	5 H 4 6 H 1 0 4 5 4 5 2 4 1 3	2 R 1 5 R 0 1 0 2 3 <b>EA</b> R 0 1 3 4 0 2 5 3 0 2 3 4 0 0 2 3 4 0 0 2 3 4 0 0 2 3 4 0 0 0 1 0 2 3 4 0 0 1 0 0 2 3 4 0 0 0 0 0 0 0 0 0 0 0 0 0	2 ER 0 1 0 2 3 <b>RAI</b> 0 3 0 0 1 4 3 0 0 1 4 3 0	3 BB 3 2 BB 1 3 1 2 0 VCES BB 1 0 3 0 0 0 1 2 1 2 0 1 1 2 0 1 1 2 0 1 1 2 0 1 1 2 0 1 1 2 0 1 1 2 0 1 1 2 0 1 1 2 0 1 1 2 0 1 1 2 0 1 1 2 0 1 1 2 0 1 1 2 0 1 1 2 0 1 1 2 0 1 1 2 0 1 1 2 0 1 1 2 0 1 1 1 2 0 1 1 2 0 1 1 1 2 0 1 1 1 2 0 1 1 1 2 0 1 1 1 2 0 0 1 1 1 2 0 0 1 1 1 1 2 0 0 0 1 1 1 1 2 0 0 0 0 0 0 1 1 2 1 1 1 1 2 0 0 0 0 1 2 1 2 1 1 1 2 0 0 0 0 1 2 1 2 0 0 0 0 0 1 2 1 2 1 2 1 2 1 2 1 2 1 2 1 2 1 2 1 2 1 2 0 1 2 1 2 0 1 2 1 2 0 1 2 1 1 2 1 1 2 1 1 2 1 1 2 1 1 2 1 2 1 1 2 1 1 1 1 1 1 1 1 1 1 1 1 1	2 50 7 3 50 1 5 1 3 5 1 8 1 4 5 5 1 1 0 1 1	0 HR 0 1 0 0 1 0 1 0 1 1 0 0 1 1 0 0 0 1 1 0 0 0 1 1 0 0 0 0 1 0 0 0 0 0 0 1 0 0 0 0 0 0 0 1 0	2.70 ERA 2.25 6.75 1.29 2.53 4.05 ERA 0.00 0.00 3.00 3.00 3.77 2.84 2.86 4.37 5.48 6.38 6.38 6.20	75 <u>NP</u> 88 - <u>NP</u> 43 47 52 40 <u>NP</u> 48 67 59 31 70 46 35 9 43 8

Ø

@AUBURNBASEBALL



									_	-		
4/16	*at #16 Georgia Tech (L, 6-11)	-	-	2.1	1	1	1	4	3	0	6.82	53
1/23	at Jacksonville State (W, 14-2)	-	-	1.0 1.1	0	0 2	0 2	1 3	0 1	0 0	6.61	17 43
/25	at #4 Vanderbilt (L, 6-12) *UAB (L, 4-6)	L	-	2.1	3 5	4	4	3 0	1 3	0	6.89 7.46	43
		-		2.1	2			0	5	0	7.10	10
	<u>- SOPHOMORE YEAR</u> Opp (Res.)	DEC	QS	IP	н	R	ER	BBS	0 F	IR	ERA	NP
/15	ILLINOIS-CHICAGO (W, 7-3)	-	-	1.0	0	0	0	0	2	0	0.00	16
/19	OAKLAND (W, 17-1)	-	-	2.0	2	0	0	0	2	0	0.00	28
/22	UCF (L, 3-7)	-	-	1.1	1	0	0	0	2	0	0.00	20
/25	ALABAMA A&M (W, 10-0) WRIGHT STATE (W, 7-2)	-		1.0	0 0	0 0	0	0 1	2 1	0	0.00	1 14
/28 /8	CHICAGO STATE (W, 9-0)	-	-	1.0 1.0	0	0	0 0	1	2	0 0	0.00 0.00	14
/ 8 /10	GEORGIA TECH (L, 2-6)	-	-	1.0	2	1	1	1	1	0	1.00	37
021 -	JUNIOR YEAR											
	Opp (Res.)			IP				BB			ERA	NF
/20	PRESBYTERIAN (W, 6-1)	-	-	1.0	1	0	0	0	1	0	0.00	9
/24	ALABAMA A&M (W, 33-0)	-	-	1.0 2.0	1 1	0 0	0 0	0 1	0 3	0 0	0.00	8
/26 /28	vs. #25 Oklahoma (L, 3-4 [10]) vs. Texas A&M (W, 6-1)	-	-	2.0	0	U 0	0	0	3 1	0	0.00 0.00	39 15
/20	#18 BOSTON COLLEGE (L, 9-11 [10	1) -	_	0.2	0	0	0	0	1	0	0.00	13
/1	at #1 Arkansas (W, 2-1)		-	1.0	1	0	0	0	0	0	0.00	15
/3	at #1 Arkansas (L, 5-6 [10])	-	-	2.0	2	2	2	1	2	0	2.08	43
/9	#4 MISSISSIPPI STATE (L, 5-6)	L	-	2.0	1	1	1	1	2	0	2.53	38
/15	at Alabama (L, 7-8 [10])	L	-	1.0	3	1	1	0	2	0	3.09	26
/17	at Alabama (L, 9-10)	-	-	0.2	4	3	3	0	1	2	5.11	18
/20	SAMFORD (W, 6-4)	-	-	1.0	1	0	0	0	2	0	4.72	18
·/25 ·/30	#10 FLORIDA (W, 10-8 [7])	-	-	1.2	2	2	0 1	0 0	2 0	0 1	4.20	41
/30	at #20 Georgia (W, 10-6 [14]) LSU (L, 3-8)	-	-	3.0 0.1	4 0	3	3	U 3	U 1	0	4.00 5.40	32 25
/8	LSU (W, 2-1)	w	-	2.1	0	0	0	1	4	0	4.79	38
/14	TEXAS A&M (W, 5-4)	W	-	3.0	2	1	1	0	4	1	4.56	50
/16	TEXAS A&M (W, 8-5)	S	-	1.1	1	0	0	0	З	0	4.32	17
/21	at Missouri (W, 3-0)	S	-	1.0	2	0	0	1	1	0	4.15	26
/25	vs. #11 Ole Miss (L, 4-7)	-	-	3.2	3	2	2	1	6	1	4.25	68
	SENIOR YEAR											
)ate		DEC		IP			ER			HR	ERA	NF
2/19	vs. #12 Texas Tech (W, 2-1)	-	-	1.0	0	0	0	1	1	0	0.00	17
2/26 3/4	YALE-G1 (W, 4-3) RHODE ISLAND (W, 7-2)	-	-	3.0 4.0	1 3	0 0	0 0	2 0	4	0 0	0.00 0.00	57 60
8/11	MIDDLE TENNESSEE (L, 8-10)	-	-	4.0 5.2	6	3	2	0	4	1	1.32	71
8/17	#1 OLE MISS (L, 6-13)	-	-	2.2	4	5	1	0	3	1	1.65	51
	CARSON SWILLI	NG'S	CAR	EER	AP	PE/	ARA	NCE	S			
	FRESHMAN YEAR Opp (Res.)		00	IP	ц	п	ED	BB	c۵	цп	ERA	NP
2/19	PRESBYTERIAN (W, 14-3)	-	<u>- v</u>	1.0	0	0	0	0	1	0	0.00	11
/23	ALABAMA A&M (W, 18-2 [7])	-	-	1.0	0	0	0	0	2	0	0.00	15
/6	#18 BOSTON COLLEGE (W, 16-1)		-	1.2	1		0	1	1	0	0.00	40
1/12	LITTLE ROCK (W, 7-0)	-	-	1.0	0	0	0	0	1	0	0.00	10
/16	at Lipscomb (W, 9-7)	W	-	3.2	3	1	1	0	2	1	1.08	42
/20	at #4 Ole Miss (L, 5-6)	-	-	1.2	2	0	0	1	З	0	0.90	45
3/27	KENTUCKY (L, 4-6)	-	-	1.0	2	1	1	1	0	0	1.64	16
1/2 1/11	at #1 Arkansas (L, 5-6)	, L	-	0.2	0	1	1	2	0	0	2.31	14
/11 //13	#4 MISSISSIPPI STATE (L, 10-19 at #20 Georgia Tech (W, 7-3)	) -	-	2.0 1.0	2 0	3 0	3 0	3 0	1 3	0 0	3.95 3.68	40 16
13 1/16	at Alabama (W, 5-4)	S	-	2.0	1	1	0	0	3	0	3.68	38
/20	SAMFORD (W, 6-4)	-	-	2.0	0	0	0	0	2	0	2.89	27
/23	#10 FLORIDA (L, 2-4)	-	-	0.2	2	0	0	0	0	0	2.79	10
1/25	#10 FLORIDA (L, 4-6)	-	-	0.2	0	0	0	0	1	0	2.70	14
1/30	at #20 Georgia (W, 10-6 [14])	-	-	1.0	1	0	0	0	0	0	2.57	10
/1	at #20 Georgia (W, 9-7)	S	-	3.1	5	3	3	1	5	0	3.33	67
5/6	LSU (L, 3-8)	-	-	0.2	1	0	0	0	1	0	3.24	15
/8	LSU (W, 2-1)	-	-	0.2	1	0	0	2	1	0	3.16	22
/15 /20	TEXAS A&M (L, 9-11) at Missouri (W, 15-6)	L -	-	1.2 1.1	2 4	3 2	0 2	3 0	4	0 1	2.96 3.45	51 23
/20	at Missouri (L, 6-7)	-	-	1.1 1.0	4	2	2	0	1	0	3.45 3.34	23 16
077 -	SOPHOMORE YEAR											
late	Opp (Res.)	DEC	05	IP	Н	R	ER	BB	50	HR	ERA	NF
2/20	vs. Kansas State (W, 12-1)	-	-	1.0	0		0	0	1	0	0.00	15
2/25	YALE (W, 9-0)	-	-	1.0	0	0	0	1	1	0	0.00	13
2/26	YALE-G2 (L, 4-5 [10])	L	-	1.0	0	1	1	2	1	0	3.00	24
/11	MIDDLE TENNESSEE (L, 8-10)	-	-	2.1	0	0	0	0	З	0	1.69	22
1/13	MIDDLE TENNESSEE-G2 (L, 3-4)		-	0.1	2	1	1	2	0	0	3.18	21
1/17	#1 OLE MISS (L, 6-13)	-	-	3.1	2	0	0	1	4	0	2.00	58
/22	vs. South Alabama (W, 13-12)	-	-	1.1	2	2	2	2	3	0	3.48	32
	CARDETT MAR				-	-						
	GARRETT WAD	ESU		EK F	(PP	EA	RAN	ILES				

2019 -	FRESHMAN YEAR											
Date	Opp (Res.)	DEC	QS	IP	Н	R	ER	BB	SO	HR	ERA	NP
2/16	GEORGIA SOUTHERN (L, 5-7)	-	-	0.0	0	0	0	0	1	0	0.00	4
2/20	ALABAMA A&M (W, 10-2)	W	-	4.0	З	0	0	1	4	0	0.00	61
3/6	*UT MARTIN (W, 2-0)	W	-	5.0	1	0	0	2	8	0	0.00	72

@AuburnBaseball

3/12	*at South Alabama (W, 6-3)	W	-	5.0	2	1	1	4	8	1	0.95	91
3/19	*at UAB (W, 13-5)	-	-	1.2	З	4	3	4	2	0	2.30	40
3/24	at #4 Mississippi State (L, 15-20)	) -	-	0.0	1	2	2	1	0	0	3.45	8
3/26	*vs. Alabama (L, 3-6)	-	-	3.2	4	З	2	5	4	0	3.72	69
4/2	*GEORGIA TECH (L, 3-9)	-	-	3.0	5	З	3	3	3	0	4.43	60
4/5	#9 ARKANSAS (L, 6-9)	-	-	1.0	1	0	0	1	2	0	4.24	17
4/9	*JACKSONVILLE STATE (L, 6-11)	-	-	3.0	6	5	5	3	2	0	5.47	66
4/18	*#17 OLE MISS (W, 7-4)	-	-	2.2	5	4	1	1	2	0	5.28	63
4/26	at #4 Vanderbilt (L, 2-5)	-	-	0.1	0	0	0	0	0	0	5.22	1
4/27	at #4 Vanderbilt (L, 5-9)	-	-	1.1	2	1	1	0	1	0	5.28	19
5/4	ALABAMA (L, 6-7)	-	-	1.2	0	0	0	2	3	0	5.01	31
5/7	UAB (L, 4-6)	-	-	1.0	0	0	00	0	1	0	4.86	15
2020 -	SOPHOMORE YEAR											
<u>2020 -</u> Date	SOPHOMORE YEAR Opp (Res.)	DEC	QS	IP	н	R	ER	BB	50	HR	ERA	NP
		DEC -	<u>QS</u> -	<u>IP</u> 1.0	H	R	ER 0	<u>BB</u> 2	<u>50</u> 1	HR 0	ERA 0.00	<u>NP</u> 19
Date	Opp (Res.)		_									
<u>Date</u> 2/19	<u>Орр (Res.)</u> ОАКLAND (W, 17-1)	-	-	1.0	0	0	0	2	1	0	0.00	19
<u>Date</u> 2/19 2/23	Opp (Res.) OAKLAND (W, 17-1) UCF (L, 2-12)	-	-	1.0 1.0	0 1	0 0	0 0	2 1	1 2	0 0	0.00 0.00	19 14
Date 2/19 2/23 2/25	Opp (Res.) OAKLAND (W, 17-1) UCF (L, 2-12) ALABAMA A&M (W, 10-0)	-	-	1.0 1.0 1.0	0 1 0	0 0 0	0 0 0	2 1 0	1 2 1	0 0 0	0.00 0.00 0.00	19 14 15
Date 2/19 2/23 2/25 2/29	Opp (Res.) OAKLAND (W, 17-1) UCF (L, 2-12) ALABAMA A&M (W, 10-0)	-	-	1.0 1.0 1.0	0 1 0	0 0 0	0 0 0	2 1 0	1 2 1	0 0 0	0.00 0.00 0.00	19 14 15
Date 2/19 2/23 2/25 2/29	Opp (Res.) OAKLAND (W, 17-1) UCF (L, 2-12) ALABAMA A&M (W, 10-0) WRIGHT STATE (W, 20-6)	-	-	1.0 1.0 1.0	0 1 0	0 0 0	0 0 0	2 1 0 1	1 2 1	0 0 0	0.00 0.00 0.00	19 14 15
Date 2/19 2/23 2/25 2/29 2022 -	Opp (Res.) OAKLAND (W, 17-1) UCF (L, 2-12) ALABAMA A&M (W, 10-0) WRIGHT STATE (W, 20-6) REDSHIRT JUNIOR YEAR		-	1.0 1.0 1.0 1.0	0 1 0 0	0 0 0	0 0 0	2 1 0 1	1 2 1 1	0 0 0	0.00 0.00 0.00 0.00	19 14 15 20
Date 2/19 2/23 2/25 2/29 2022 - Date	Opp (Res.)           OAKLAND (W, 17-1)           UCF (L, 2-12)           ALABAMA A&M (W, 10-0)           WRIGHT STATE (W, 20-6)           REDSHIRT JUNIOR YEAR           Opp (Res.)	- - - DEC	- - - QS	1.0 1.0 1.0 1.0	0 1 0 0	0 0 0 0 R	0 0 0 ER	2 1 0 1 BB	1 2 1 1 50	0 0 0 HR	0.00 0.00 0.00 0.00 ERA	19 14 15 20 NP
Date 2/19 2/23 2/25 2/29 2022 - Date 2/19	Opp (Res.)           OAKLAND (W, 17-1)           UCF (L, 2-12)           ALABAMA A&M (W, 10-0)           WRIGHT STATE (W, 20-6)           REDSHIRT JUNIOR YEAR           Opp (Res.)           vs. #12 Texas Tech (W, 2-1)           YALE-G2 (L, 4-5 [10])           UAB (W, 16-1)	- - - DEC - -	- - - QS	1.0 1.0 1.0 1.0 I.0	0 1 0 0 H	0 0 0 R 1	0 0 0 ER 1	2 1 0 1 <u>BB</u> 2	1 2 1 1 <u>50</u>	0 0 0 HR 0	0.00 0.00 0.00 0.00 ERA 27.00	19 14 15 20 <u>NP</u> 15
Date 2/19 2/23 2/25 2/29 2022 - Date 2/19 2/26	Opp (Res.)           OAKLAND (W, 17-1)           UCF (L, 2-12)           ALABAMA A&M (W, 10-0)           WRIGHT STATE (W, 20-6)           REDSHIRT JUNIOR YEAR           Opp (Res.)           vs. #12 Texas Tech (W, 2-1)           YALE-G2 (L, 4-5 [10])	- - - DEC - -	- - - QS -	1.0 1.0 1.0 1.0 1.0 IP 0.1 0.1	0 1 0 H 0 0	0 0 0 R 1 1	0 0 0 ER 1 1	2 1 0 1 BB 2 1	1 2 1 1 <u>50</u> 1	0 0 0 HR 0	0.00 0.00 0.00 0.00 ERA 27.00 27.00	19 14 15 20 <u>NP</u> 15 9

### SUPERLATIVES AND MISCELLANEOUS NOTES

	POSITIC	DN		2022 AUBURN & OPPONENT H	lighs	STARTS BY	ORDE	R
STARTING PITCHE	R		TEAM BATTING	AUBURN	OPPONENT	LEADOFF		
Trace Bright	5	2-3		19, vs. Ole Miss (3/18)	15, Ole Miss (3/19)	Blake Rambusch	21	15-6
Mason Barnett	4	3-1		9, vs. Rhode Island [1st] (G2 - 3/5)				
oseph Gonzalez	4	4-0	-			2ND SPOT		
ordan Armstrong	3	2-1		17, UAB (3/2)	19, Ole Miss (3/19)	Kason Howell	15	10-5
Fommy Sheehan	2	1-1		3, two times	1, Rhode Island (G2 - 3/5)	Brody Moore	6	5-1
Konner Copeland	1	1-0		7, vs. Rhode Island [1st] (G2 - 3/5)	5, three times		U	J-1
			2B in a game	5, vs. Yale (2/25)	6, Ole Miss (3/19)			
Hayden Mullins	1	1-0	3B in a game	1. four times	1, Yale (G1 - 2/26)	3RD SPOT		
				4, vs. Rhode Island (3/6)	3, three times	Sonny DiChiara	15	12-3
CATCHER			-	2, four times		Ryan Dyal	4	2-2
ake Wyandt	12	10-2			6, Yale (G1 - 2/26)	Cam Hill	2	2-0
Ryan Dyal	9	5-4		17, vs. K-State (2/20)	13, Alabama State (3/1)			
				17, vs. K-State (2/20)	19, Yale (2/25)	CLEANUP		
FIRST BASE			BB in a game	12, two times	9, Yale (G2 - 2/26)	Ryan Dyal	9	7-2
Sonny DiChiara	16	12-4	_			Brooks Carlson	7	5-2
am Hill	5	3-2	TEAM PITCHING	AUBURN	OPPONENT	Cam Hill	, 3	3-0
	J	J-2		19, vs. Yale (2/25)	17, K-State (2/20)		2	0-2
						Sonny DiChiara	Z	U-2
SECOND BASE				9, vs. Yale (G2 - 2/26)	12, two times			
lole Foster	16	13-3	Pitchers used	9, vs. S. Alabama (3/22)	10, UAB (3/2)	5TH SPOT		
Garrett Farquhar	4	2-2	Total Quality Starts	4	1	Bryson Ware	8	5-3
Brooks Carlson	1	0-1				Brody Moore	5	4-1
			TEAM FIELDING	AUBURN	OPPONENT	Nate LaRue	3	2-1
HIRD BASE						Kason Howell	2	2-0
Blake Rambusch	10	17 5		5, vs. Ole Miss (3/17)	5, Alabama State (3/1)			
	18	13-5	DP turned in a game	3, vs. MTSU (G2 - 3/13)	2, three times	Ryan Dyal	1	1-0
Garrett Farquhar	3	2-1		-		Cole Foster	1	1-0
			IND. BATTING	AUBURN	OPPONENT	Cam Hill	1	0-1
HORTSTOP				4, Rambusch vs. OM (3/18)	3. 11 times			
Brody Moore	20	14-6				6TH SPOT		
Garrett Farguhar	1	1-0	5	4, two times	4, Gonzalez [OM] (3/19)	Bryson Ware	7	5-2
Junett i urquitur		10	2B in a game	2, five times	2, six times	Brody Moore	5	3-2
			3B in a game	1, four times	1, Swank [Yale] (G1 - 2/26)			3-0
EFT FIELD				1, 22 times	2, Gonzalez [OM] (3/17)	Ryan Dyal	3	
Ryan Dyal	9	7-2				Cam Hill	2	1-1
∕like Bello	3	2-1		6, Ware, two times	4, Elko [OM] (3/19)	Kason Howell	2	1-1
Brayton Brown	3	2-1	XBH in a game	3, Ware vs. UAB (3/2)	2, 11 times	Garrett Farquhar	1	1-0
osh Hall	3	2-1	SB in a game	2, Rambusch, two times	3, Swank [Yale] (G1 - 2/26)	Cole Foster	1	1-0
Bryson Ware	3	2-1	BB in a game	3, four times	4, Sanders [MTSU] (G2 - 3/13)			
Siyson wate	5	2 1	-	2, three times	2, two times	7TH SPOT		
							4	4.0
CENTER FIELD				3, 11 times	4, three times	Cole Foster	4	4-0
Kason Howell	21	15-6	Hitting Streak	11, Rambusch (current)	3, seven times	Brody Moore	4	2-2
			Consec. G w/HR	3, DiChiara vs. Troy/Yale (2/23-25)	2, two times	Bryson Ware	4	4-0
RIGHT FIELD						Cam Hill	3	2-1
Bryson Ware	16	12-4	IND. PITCHING	AUBURN		Ryan Dyal	2	2-0
, Blake Rambusch	3	2-1			7. David taria [OM] (2 (10)	Brayton Brown	1	0-1
osh Hall	2	1-1		11, Armstrong vs. Yale (2/25)	7, Doughtery [OM] (3/19)	Brooks Carlson	1	0-1
osiriran	2			5, three times	6, two times	Garrett Farguhar	1	0-1
			BB by a starter	4, Mullins vs. OM (3/18)	5, Picone [URI] (G1 - 3/5)	1 '		
DESIGNATED HITT				2. 15 times	6, Capell [Yale] (G2 - 2/26)	Kason Howell	1	1-0
Brooks Carlson	7	5-2		6,2, Gonzalez vs. URI (G1 - 3/5)				
Cam Hill	7	5-2				8TH SPOT		
Ryan Dyal	3	3-0	IP by a reliever	5.2, Skipper vs. MTSU (3/11)	4.1, Wigginton [MTSU] (G2 - 3/13)	Cole Foster	10	7-3
late LaRue	3	2-1	1			Garrett Farguhar	4	3-1
Sonny DiChiara	1	0-1	MISCELLANEOUS	AUBURN		Brayton Brown	2	2-0
,	•		Biggest comeback win	6, vs. S. Alabama (3/22)		Ryan Dyal	2	1-1
			Biggest blown lead loss	3, vs. Middle Tennessee (G2	- 3/13)	Mike Bello	1	1-0
			Largest margin of victory					
				, , , , , , , , , , , , , , , , , , , ,	<i>ا</i> د	Cam Hill	1	0-1
			Largest martin of defeat			Kason Howell	1	1-0
			Longest game, Time	4:09, vs. S. Alabama (3/22)				
			Longest game, Time (9 ir	n) 4:09, vs. S. Alabama (3/22)		9TH SPOT		
			Shortest game, Time (9 i	nn) 2:43, vs. Texas Tech (2/19)		Jake Wyandt	12	10-2
			Longest game, Innings	10, vs. Yale (G2 - 2/26)		Josh Hall	5	3-2
				, , , , ,		Mike Bello	2	1-1
			Largest crowd, Home	4,096, vs. Ole Miss (3/19)		Garrett Farquhar	2	
						Garrett Farquilar	Z	1-1
			Largest crowd, Road					
				 10.515, vs. Texas Tech (2/19)	)			
			Largest crowd, Road		)			
			Largest crowd, Road		)			
			Largest crowd, Road		)			
			Largest crowd, Road		)			
			Largest crowd, Road		)			
			Largest crowd, Road		)			
			Largest crowd, Road		)			
			Largest crowd, Road		)			
			Largest crowd, Road		)			
			Largest crowd, Road		)			
			Largest crowd, Road		)			
			Largest crowd, Road		)			
			Largest crowd, Road		)			

### **PITCHING NOTES**

2022 BULLPEN BY NU	<b>JMBERS</b>
Total App	81
Saves/Opp	4/6
IR/IRS	50/22
BA Against	.229
ERA	3.82

SAVE	S/OPP
Blake Burkhalter	3/3
Parker Carlson	0/1
Hayden Mullins	0/1
Tommy Sheehan	1/1

INHERITED RUNNERS/SC	ORED
Chase Allsup	1/1
John Armstrong	15/9
Jordan Armstrong	1/1
Ben Bosse	4/0
Blake Burkhalter	8/1
Tyler Drabick	4/0
Brooks Fuller	3/1
Cade Granzow	4/3
Nate LaRue	2/1
Tommy Sheehan	2/2
Carson Skipper	3/3
Carson Swilling	3/0

#### **1ST BATTER FACED/RETIRED** Chase Allsup ..... 6/2 John Armstrong ..... 9/7 Jordan Armstrong ..... 2/1 Mason Barnett..... 3/2 Ren Bosse 6/3

Ben Bosse	6/3
Blake Burkhalter	9/7
Parker Carlson	4/4
Tyler Drabick	5/2
Brooks Fuller	3/1
Cade Granzow	5/4
Chase Isbell	1/1
Nate LaRue	5/1
Hayden Mullins	3/1
Tommy Sheehan	3/1
Carson Skipper	5/5
Carson Swilling	7/5
Garrett Wade	4/2

REL	IEF ERA
Mason Barnett	0.00
Cam Hill	0.00
Chase Isbell	0.00
Carson Skipper	1.65
Jordan Armstrong	1.69
Cade Granzow	1.69
Nate LaRue	1.69
Chase Allsup	2.35
Carson Swilling	3.48
Blake Burkhalter	3.60
John Armstrong	3.86
Ben Bosse	4.50
Tommy Sheehan	4.82
Tyler Drabick	5.79
Parker Carlson	7.94
Hayden Mullins	8.31
Garrett Wade	10.80
Brooks Fuller	40.50

#### 2022 Auburn Baseball Team Game-by-Game for Auburn (as of Mar 23, 2022) Pitching (All games)

Date	Opponent	ip	h	r	er	bb	SO	2b	3b	hr	wp	bk	hbp	dp	ibb	score	w - I	SV	era
Feb 18	vs Oklahoma	8.0	4	3	3	5	7	1	0	1	1	0	3	2	0	0-3	0-1	0	3.38
Feb 19	vs Texas Tech	9.0	3	1	1	7	8	0	0	0	1	0	1	1	0	2-1	1-1	1	2.12
Feb 20	vs Kansas State	9.0	3	1	0	3	10	0	0	0	0	0	0	1	0	12-1	2-1	1	1.38
Feb 23	TROY	9.0	5	1	1	4	7	0	0	0	1	0	0	0	0	13-1	3-1	1	1.29
Feb 25	YALE	9.0	4	0	0	3	19	0	0	0	2	0	1	1	0	9-0	4-1	1	1.02
Feb 26	YALE	9.0	9	3	3	3	8	2	1	0	1	0	0	0	0	4-3	5-1	1	1.36
Feb 26	YALE	10.0	8	5	5	9	12	2	0	1	4	0	0	0	0	4-5	5-2	1	1.86
Mar 01	ALABAMA STATE	9.0	13	7	6	8	12	3	0	0	3	0	1	1	0	13-7	6-2	1	2.38
Mar 02	UAB	9.0	3	1	1	2	11	1	0	0	0	0	1	1	0	16-1	7-2	1	2.22
Mar 04	RHODE ISLAND	9.0	8	2	2	2	11	2	0	1	0	0	0	0	0	7-2	8-2	2	2.20
Mar 05	RHODE ISLAND	9.0	5	0	0	2	11	0	0	0	0	0	2	1	0	16-0	9-2	2	2.00
Mar 05	RHODE ISLAND	7.0	1	0	0	0	10	0	0	0	1	0	0	1	0	12-0	10-2	2	1.87
Mar 06	RHODE ISLAND	9.0	3	1	1	4	14	0	0	1	0	0	1	0	0	14-1	11-2	3	1.80
Mar 09	vs Tennessee Tech	9.0	10	3	2	3	14	3	0	0	1	0	1	0	0	4-3	12-2	3	1.81
Mar 11	MIDDLE TENNESS	9.0	10	10	6	3	8	3	0	1	1	0	1	0	0	8-10	12-3	3	2.10
Mar 13	MIDDLE TENNESS	9.0	12	7	6	4	8	2	0	3	1	0	1	2	0	10-7	13-3	4	2.35
Mar 13	MIDDLE TENNESS	8.0	8	4	4	5	4	3	0	0	2	0	0	3	0	3-4	13-4	4	2.46
*Mar 17	OLE MISS	9.0	14	13	.6	5	13	3	0	3	4	0	1	1	0	6-13	13-5	4	2.66
*Mar 18	OLE MISS	9.0	6	5	3	8	7	1	0	1	2	0	1	0	0	19-5	14-5	4	2.68
*Mar 19	OLE MISS	9.0	19	15	12	2	12	6	0	3	0	1	1	1	0	2-15	14-6	4	3.15
Mar 22	SOUTH ALABAMA	9.0	15	12	11	6	9	5	0	0	3	0	3	1	0	13-12	15-6	4	3.53
Totals		186.0	163	94	73	88	215	37	1	15	28	1	19	17	0	187-94	15-6	4	3.53

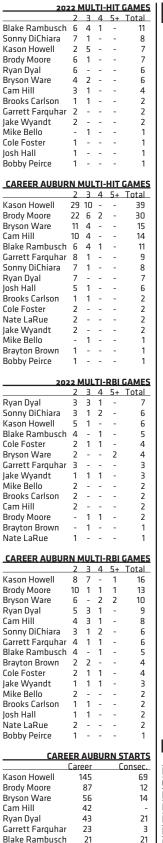
### **AUBURN STARTING PITCHER BREAKDOWN**

Starter	GS	Qualit Starts	'	Run Ipport		RS/ Start	Re	burn	_  _												
Bright	5	3		27		5.4		2-3		Auburi	1 Overa	l Rank	ings		Aub	ourn S	SEC-C	Inly R	ankin	igs	
Gonzalez	4	1		20		5.0	4	4-0		Category	Ra	ink	No.		Categ	orv	R	ank		No.	
Armstrong	3	0		8		2.7		2-1		ERA		53	6th		ERA	, ,	7	.00		8th	
Barnett	4	0		15		3.8		3-1		Орр ВА	.2	36	7th		Орр В.	A		328		11th	
Mullins	2	0		10		5.0	1	2-0		Hits Allow	ed 1	53	9th		Hits A	llowed	t	39	T-1	l2th	
Sheehan	2	0		4		2.0		1-1		Walks	8	8	13th		Walks			15	T-	8th	
Copeland	1	0		7		7.0		1-0		Strikeouts	2	15	6th		Strike	outs		32	T-	2nd	
							AUE	URN	PITC	HING BE	EAKD	OWN									
	W-L	ERA	IP	Н	R	ER	BB	К	HR	AVG		W-L	ERA	IP	Н	R	ER	BB	К	HR	A
STARTERS	7-3	3.15	80.0	72	34	28	35	88	3	.244	HOME	11-5	3.55	142.0	128	74	56	64	167	14	
RELIEVERS	8-3	3.82	106.0	91	60	45	53	127	12	.229	ROAD										
TOTALS	15-6	3.53	186.0	163	94	73	88	215	15	.236	NEUT.	4-1	3.48	44.0	35	200	17	24	48	1	





		HITTI	NG NOT	ES							
TEAM NOTES	s										
								Mike Bello	urrent 3	<u>'22</u> 3	Career 3
	Auburn Ov	erall SEC Rankings	Aubi	urn SEC-On	ly Ranking	s		Luke Burk	-	1	1
	Category	Rank No.	Catego	,				Brooks Carlson	4	4	4
	Avg.	.316 3rd	Avg.	.34				Sonny DiChiara	6	8	8
	Hits	225 4th	Hits	38				Ryan Dyal	-	4	4
	2B	48 3rd	2B	10				Garrett Farquhar		5	5
	HR	22 T-10th	HR	4				Cole Foster	1	6	6
	BB	116 3rd	BB	20	) 2n	Id		Josh Hall	-	3	4
								Cam Hill	1	2	4
			JRN HOME	RUNS				Kason Howell	-	9 3	9 3
No.	Player (#)	Opponent (	Date)	On Outs		Pitche		Mason Land Nate LaRue	-	2	2
1	Ware (1)	Troy (2/23)		32	1 Fle	tcher (F	र)	Brody Moore	7	7	8
2	DiChiara (1)	Troy (2/23)		21	2 P	ettys (L	_)	Bobby Peirce	1	1	1
3	DiChiara (2)	Yale (2/25)		1 1	1	Kipp (F	२)	Blake Rambusch		11	11
4	DiChiara (3)	Yale (G1 - 2,	/26)	02	5 V	Valsh (F	२)	Bryson Ware	-	4	6
5	Howell (1)	Yale (G1 - 2	/26)	0 0	9 Ea:	sterly (L	_)	Jake Wyandt	-	7	7
6	Rambusch (1)			0 0		apelĺ (F		· ·			
7	Foster (1)	Alabama St		2 1	2 A. Mel		-	AUBURN REAC	HED B/		TREAKS
8	DiChiara (4)	Alabama St		0 0	7 O. Mel		-		urrent	'22	Career
9	DiChiara (4) DiChiara (5)	Rhode Islar		1 1		tchell (F		Mike Bello	3	3	3
9 10	Rambusch (2)					•		Luke Burk	-	1	1
						icone (F	-	Brooks Carlson	4	6 15	6 15
11	Dyal (1)	Rhode Islar			4	Diaz (F		Ryan Dyal Sonny DiChiara	- 17	15 17	15 17
12	Wyandt (1)	Rhode Islar		22		esque (L	-	Sonny DiChiara Garrett Farquhar	1/	7	7
13	Carlson (1)	Rhode Islar	ıd (3/6)	1 0		Brutti (F	R)	Cole Foster	1	8	8
14	Dyal (2)	Rhode Islar	ıd (3/6)	31	6 Mor	rison (F	R)	Josh Hall	-	3	5
15	Farquhar (1)	Rhode Islar	ıd (3/6)	12	7 Mor	rison (F	R)	Cam Hill	1	7	8
16	Dyal (3)	Middle Ten	nessee (3/11	1)1 1	1 Ke	enan (F	R)	Kason Howell	19	19	19
17	Moore (1)	Middle Ten		,		inton (L	,	Mason Land	-	4	4
18	DiChiara (6)	Ole Miss (3)		1 1		addis (L		Nate LaRue	-	4	7
	• •		,	0 1				Brody Moore	11	11	11
19	Dyal (4)	Ole Miss (3)	-			Lucia (F	-	Bobby Peirce	1	1	1
20	DiChiara (7)	Ole Miss (3)	,	12		chols (F		Blake Rambusch	19	19	19
21	Howell (2)	Ole Miss (3,	,	21		aniel (F		Bryson Ware	-	8	8
22	Farquhar (2)	South Alab	ama (3/22)	01	5 Ri	ınyan (L	_)	Jake Wyandt	-	7	7
								Plaver		BU	<u>NT HITS</u> No
								Josh Hall			
								Cole Foster			
								Blake Rambusch.			
								TOTAL			
										-	
										SAC	BUNTS
								<u>Player</u>			No
								Brayton Brown			
								Kason Howell			
								Brody Moore			
								Blake Rambusch.			
								Jake Wyandt			
								TOTAL			5
								Plaver		SA	C FLIES
								Nate LaRue			
								Blake Rambusch.			
								Kason Howell			
								Sonny DiChiara			
								Ryan Dyal			
								Cam Hill			1
								Brody Moss			
								Bryson Ware			1
								Jake Wyandt			
								TOTAL			17
									0		
	A	UBURN CAREER H	IOME RUN	BREAKDO	WN			Blaves	UUIF	IELU A	ASSISTS
	1R	2R 3R	GS	Career	Home	Road	Last	Player Ryan Dyal			<u>No</u>
rown	2	1		3	2	1	3/21/21	Bryson Ware			
arlson		1		1	1		3/6/22	Kason Howell			
	2	4 1		7	7		3/18/22	TOTAL			
Chiara	3	3	1	7	6	1	3/17/22				
	1	1		2	1	1	3/22/22			PIN	
yal	1	1		1	1		3/1/22	Player			No
yal arquhar	r-	- I		5	5			Garrett Farquhar.			
yal arquhar oster	 7	2		<b>۔</b>	2		4/25/21	Mason Land			
yal arquhar oster ill	2	2	-	-	-	<i>c</i>		L'ind Son Editoria			
yal arquhar oster ill owell	2 4	3 2		9	3	6	3/18/22	Mike Bello			1
iChiara yal arquhar oster iII owell aRue	2 4 2	3 2 		9 2	3		5/18/21	Mike Bello Luke Burk			1
yal arquhar oster iII owell aRue 1oore	2 4 2 1	3     2           1     1		9 2 3	3 2 2		5/18/21 3/11/22	Mike Bello Luke Burk Brooks Carlson			1 1
yal arquhar oster ill owell aRue loore ambusch	2 4 2 1 2	3         2               1         1	   	9 2 3 2	3 2 2 2 2	 1 	5/18/21 3/11/22 3/5/22	Mike Bello Luke Burk Brooks Carlson Cam Hill			1 1 1
yal arquhar oster ill owell aRue	2 4 2 1	3     2           1     1		9 2 3	3 2 2		5/18/21 3/11/22	Mike Bello Luke Burk Brooks Carlson			1 1 1



	Aubu
T	Aubu

Cole Foster

Nate LaRue

Josh Hall

Sonny DiChiara

Brayton Brown

Brooks Carlson

Jake Wyandt

Mike Bello

20

17

16

15

14

12

8

3



			AUBUR	N 2022 GA	ME-BY-GA	ME START	ING LINEU	IPS			
DATE	OPP	1	2	3	4	5	6	7	8	9	SP
2/18	vs. Oklahoma	Rambusch	Howell	Dyal	DiChiara	Moore	Ware	Hill	Foster	Farquhar	Sheehan
2/19	vs. Texas Tech	Rambusch	Moore	DiChiara	Dyal	Howell	Ware	Foster	Farquhar	Wyandt	Gonzalez
2/20	vs. Kansas State	Rambusch	Moore	DiChiara	Dyal	LaRue	Howell	Foster	Brown	Hall	Bright
2/23	Troy	Rambusch	Howell	DiChiara	Dyal	Moore	Ware	Foster	Brown	Wyandt	Sheehan
2/25	Yale	Rambusch	Moore	DiChiara	Dyal	LaRue	Ware	Foster	Howell	Hall	Armstrong
2/26	Yale - G1	Rambusch	Moore	DiChiara	Dyal	Ware	Foster	Howell	Farquhar	Wyandt	Gonzalez
2/26	Yale - G2	Rambusch	Moore	DiChiara	Dyal	LaRue	Howell	Brown	Foster	Hall	Bright
3/1	Alabama State	Rambusch	Moore	DiChiara	Dyal	Howell	Ware	Hill	Foster	Wyandt	Copeland
3/2	UAB	Rambusch	Howell	DiChiara	Hill	Foster	Farquhar	Ware	Dyal	Wyandt	Barnett
3/4	Rhode Island	Rambusch	Howell	DiChiara	Hill	Moore	Ware	Dyal	Foster	Hall	Armstrong
3/5	Rhode Island - G1	Rambusch	Howell	DiChiara	Carlson	Ware	Dyal	Moore	Foster	Wyandt	Gonzalez
3/5	Rhode Island - G2	Rambusch	Howell	DiChiara	Hill	Ware	Moore	Dyal	Foster	Wyandt	Bright
3/6	Rhode Island	Rambusch	Howell	Hill	Carlson	Moore	Dyal	Ware	Foster	Wyandt	Mullins
3/8	vs. Tennessee Tech	Rambusch	Howell	Hill	Carlson	Moore	Dyal	Ware	Foster	Wyandt	Barnett
3/11	Middle Tennessee	Rambusch	Howell	Dyal	Carlson	Ware	Hill	Moore	Foster	Hall	Armstrong
3/13	Middle Tennessee - G1	Rambusch	Howell	Dyal	Carlson	Ware	Hill	Moore	Foster	Wyandt	Gonzalez
3/13	Middle Tennessee - G2	Rambusch	Howell	Dyal	DiChiara	Ware	Moore	Farquhar	Hill	Wyandt	Bright
3/17	Ole Miss*	Rambusch	Howell	DiChiara	Carlson	Hill	Ware	Moore	Dyal	Wyandt	Barnett
3/18	Ole Miss*	Rambusch	Howell	DiChiara	Dyal	Ware	Moore	Hill	Farquhar	Bello	Mullins
3/19	Ole Miss*	Rambusch	Howell	DiChiara	Dyal	Ware	Moore	Carlson	Farquhar	Bello	Bright
3/22 3/25	vs. South Alabama at Texas A&M*	Rambusch	Howell	DiChiara	Carlson	Dyal	Moore	Ware	Bello	Farquhar	Barnett

3/26 at Texas A&M\* 3/27 at Texas A&M\* 3/29 Jacksonville State 3/31 at LSU\*

- 4/1 at LSU\* at LSU\* 4/2
- 4/5 at UAB
- Vanderbilt\* 4/8 4/9 Vanderbilt\*
- 4/10 Vanderbilt\*
- 4/12 Samford
- 4/14 at Mississippi State\*
- 4/15 at Mississippi State\*
- 4/16 at Mississippi State\*
- 4/19 Alabama State
- 4/22 South Carolina\* 4/23 South Carolina\*
- 4/24 South Carolina\*
- 4/26 at Jacksonville State
- 4/29 at Tennessee\*
- 4/30 at Tennessee\*
- 5/1 at Tennessee\*
- 5/6 Arkansas\*
- 5/7 Arkansas\*
- 5/8 Arkansas\*
- 5/10 at Troy 5/13 Alabama\*
- 5/14 Alabama\*
- 5/15 Alabama\*
- 5/17 at Samford
- 5/19 at Kentucky\*
- 5/20 at Kentucky\*
- 5/21 at Kentucky\*

\* - SEC Game



			AU	BURN 202	1 GAME-B	Y-GAME S	TARTERS				
DATE	OPP	SP	C	1B	2B	3B	SS	LF	CF	RF	DH
2/18	vs. Oklahoma	Sheehan	Dyal	DiChiara	Foster	Farquhar	Moore	Ware	Howell	Rambusch	Hill
2/19	vs. Texas Tech	Gonzalez	Wyandt	DiChiara	Foster	Farquhar	Moore	Ware	Howell	Rambusch	Dyal
2/20	vs. Kansas State	Bright	Dyal	DiChiara	Foster	Rambusch	Moore	Brown	Howell	Hall	LaRue
2/23	Troy	Sheehan	Wyandt	DiChiara	Foster	Rambusch	Moore	Brown	Howell	Ware	Dyal
2/25	Yale	Armstrong	Dyal	DiChiara	Foster	Rambusch	Moore	Hall	Howell	Ware	LaRue
2/26	Yale - G1	Gonzalez	Wyandt	DiChiara	Foster	Farquhar	Moore	Ware	Howell	Rambusch	Dyal
2/26	Yale - G2	Bright	Dyal	DiChiara	Foster	Rambusch	Moore	Brown	Howell	Hall	LaRue
3/1	Alabama State	Copeland	Wyandt	DiChiara	Foster	Rambusch	Moore	Dyal	Howell	Ware	Hill
3/2	UAB	Barnett	Wyandt	DiChiara	Foster	Rambusch	Farquhar	Dyal	Howell	Ware	Hill
3/4	Rhode Island	Armstrong	Dyal	DiChiara	Foster	Rambusch	Moore	Hall	Howell	Ware	Hill
3/5	Rhode Island - G1	Gonzalez	Wyandt	DiChiara	Foster	Rambusch	Moore	Dyal	Howell	Ware	Carlson
3/5	Rhode Island - G2	Bright	Wyandt	DiChiara	Foster	Rambusch	Moore	Dyal	Howell	Ware	HIII
3/6	Rhode Island	Mullins	Wyandt	Hill	Foster	Rambusch	Moore	Dyal	Howell	Ware	Carlson
3/8	vs. Tennessee Tech	Barnett	Wyandt	Hill	Foster	Rambusch	Moore	Dyal	Howell	Ware	Carlson
3/11	Middle Tennessee	Armstrong	Dyal	Hill	Foster	Rambusch	Moore	Hall	Howell	Ware	Carlson
3/13	Middle Tennessee - G1	Gonzalez	Wyandt	Hill	Foster	Rambusch	Moore	Dyal	Howell	Ware	Carlson
3/13	Middle Tennessee - G2	Bright	Wyandt	Hill	Farquhar	Rambusch	Moore	Dyal	Howell	Ware	DiChiara
3/17	Ole Miss*	Barnett	Wyandt	DiChiara	Carlson	Rambusch	Moore	Dyal	Howell	Ware	Hill
3/18	Ole Miss*	Mullins	Dyal	DiChiara	Farquhar	Rambusch	Moore	Bello	Howell	Ware	Hill
3/19	Ole Miss*	Bright	Dyal	DiChiara	Farquhar	Rambusch	Moore	Bello	Howell	Ware	Carlson
3/22	vs. South Alabama	Barnett	Dyal	DiChiara	Farquhar	Rambusch	Moore	Bello	Howell	Ware	Carlson
3/25	at Texas A&M*										
3/26	at Texas A&M*										
3/27	at Texas A&M*										
3/29	Jacksonville State										
3/31	at LSU*										
4/1	at LSU*										
4/2	at LSU*										
4/5	at UAB										
4/8	Vanderbilt*										
4/9	Vanderbilt*										
4/10	Vanderbilt*										
4/12	Samford										
4/14	at Mississippi State*										
4/15	at Mississippi State*										
4/16	at Mississippi State*										
4/19	Alabama State										
4/22	South Carolina*										
4/23	South Carolina*										
4/12 4/14 4/15 4/16 4/19 4/22	Samford at Mississippi State* at Mississippi State* at Mississippi State* Alabama State South Carolina*										

- 4/24 South Carolina\* 4/26 at Jacksonville State
- 4/29 at Tennessee\*
- 4/30 at Tennessee\*
- 5/1 at Tennessee\* 5/6 Arkansas\* 5/7 Arkansas\*
- 5/8 Arkansas\* 5/10 at Troy 5/13 Alabama\*
- 5/14 Alabama\*
- 5/15 Alabama\*
- 5/17 at Samford 5/19 at Kentucky\* 5/20 at Kentucky\* 5/21 at Kentucky\*
- \* SEC Game

### **OVERALL STATS**



### 2022 Auburn Baseball Overall Statistics for Auburn (as of Mar 23, 2022) (All games Sorted by Batting avg)



Record: 15-6 Home: 11-5 Away: 0-0 Neutral: 4-1 SEC: 1-2

Player	avg	qp-qs	ab	r	h	2b :	3b	hr	rbi	tb	slg%	bb	hp	so	qdp	ob%	sf	sh	sb-att	ро	а	е	fld%
17 DiChiara, Sonny	.471	17-17	51	20	24	8	0	7	20	53	1.039	18	5	5	0	.618	2	0	0-0	96	6		.990
1 Rambusch, Blake	.412	21-21	85	22	35	5	1	2	19	48	.565	8	6	10	0	.480	3	1	5-9	17	33	2	.962
5 Howell, Kason	.342	21-21	79	19	27	7	1	2	20	42	.532	10	5	13	1	.433	3	1	4-4	52	1	1	.981
4 Moore, Brody	.315	20-20	73	22	23	4	0	1	9	30	.411	13	1	12	1	.425	0	1	1-1	18	38	0	1.000
16 Hill, Cam	.310	16-12	42	8	13	4	0	0	8	17	.405	8	0	12	0	.412	1	0	0-1	31	1	0	1.000
8 Ware, Bryson	.275	21-19	69	18	19	8	1	1	18	32	.464	8	2	22	1	.363	1	0	3-3	34	2	0	1.000
6 Dyal, Ryan	.261	21-21	69	21	18	4	0	4	24	34	.493	13	7	22	2	.418	2	0	0-0	97	4	2	.981
50 Wyandt, Jake	.250	14-12	36	7	9	1	0	1	12	13	.361	4	1	14	0	.333	1	1	1-1	106	10	3	.975
7 Foster, Cole	.240	16-16	50	8	12	2	0	1	18	17	.340	11	3	15	1	.406	0	0	0-1	24	36	2	.968
37 Land, Mason	.500	8-0	6	2	3	0	0	0	0	3	.500	3	0	2	0	.667	0	0	0-0	0	3	0	1.000
31 Bello, Mike	.467	11-3	15	5	7	2	0	0	5	9	.600	3	1	2	0	.579	0	0	0-0	9	0	1	.900
19 Carlson, Brooks	.324	11-8	34	13	11	0	0	1	5	14	.412	6	1	10	0	.439	0	0	0-0	1	0	1	.500
27 Peirce, Bobby	.300	8-0	10	1	3	0	1	0	2	5	.500	0	0	4	0	.300	0	0	0-0	2	0	0	1.000
11 Farquhar, Garrett	.265	18-8	34	12	9	1	0	2	8	16	.471	4	1	1	1	.359	0	0	0-0	15	21	0	1.000
28 LaRue, Nate	.250	10-3	16	3	4	1	0	0	4	5	.313	2	0	9	0	.286	3	0	0-0	22	1	0	1.000
2 Hall, Josh	.238	13-5	21	3	5	1	0	0	0	6	.286	3	0	9	0	.333	0	0	1-1	3	0	0	1.000
Brown, B.	.167	6-3	12	2	2	0	0	0	3	2	.167	2	2	7	0	.375	0	1	0-0	5	0	0	1.000
51 Burk, Luke	.143	9-0	7	1	1	0	0	0	0	1	.143	0	0	6	0	.143	0	0	0-0	18	0	0	1.000
72 Moss, Brody	.000	3-0	2	0	0	0	0	0	1	0	.000	0	0	1	0	.000	1	0	0-0	0	1	0	1.000
13 Schorr, Ben	.000	1-0	0	0	0	0	0	0	0	0	.000	0	0	0	0	.000	0	0	0-0	1	0	0	1.000
Totals	.316	21	711	187	225	48	4	22	176	347	.488	116	35	176	7	.428	17	5	15-21	558	178	16	.979
Opponents	.236	21	692	94	163	37	1	15	81	247	.357	88	19	215	10	.336	5	3	16-20	519	164	18	.974

LOB - Team (179), Opp (156). DPs turned - Team (17), Opp (11). CI - Team (1), Dyal, R. 1, Opp (1). IBB - Team (7), DiChiara, S. 4, Dyal, R. 2, Hill, C. 1.

### (All games Sorted by Earned run avg)

Player	era	w-l	app gs	cg	sho	sv	ip	h	r	er	bb	so	2b	3b	hr	b/avg	wp	hp	bk s	fas	ha
29 Skipper, Carson	1.65	1-0	50	0	0/0	0	16.1	14	8	3	3	16	6	0	2	.222	1	1	0	1	0
45 Gonzalez, Joseph	1.72	2-0	4 4	0	0/1	0	15.2	15	3	3	5	15	1	1	0	.273	1	2	0	1	1
21 Bright, Trace	1.98	2-1	55	0	0/1	0	27.1	17	10	6	10	28	4	0	0	.179	3	0	0	0	0
40 Burkhalter, Blake	3.60	3-0	90	0	0/0	3	15.0	9	7	6	1	19	2	0	3	.164	0	2	0	0	0
52 Armstrong, Jordan	4.40	1-1	53	0	0/1	0	14.1	17	7	7	5	22	4	0	1	.288	2	4	1	0	0
18 Barnett, Mason	5.94	1-1	74	0	0/0	0	16.2	19	12	11	7	20	5	0	2	.292	2	1	0	1	0
54 Copeland, Konner	0.00	0-0	1 1	0	0/0	0	2.1	5	1	0	2	1	0	0	0	.455	0	0	0	0	0
16 Hill, Cam	0.00	0-0	1 0	0	0/1	0	1.0	0	0	0	0	1	0	0	0	.000	0	1	0	0	0
43 Isbell, Chase	0.00	0-0	1 0	0	0/0	0	1.0	1	0	0	0	1	1	0	0	.250	0	0	0	0	0
28 LaRue, Nate	1.69	0-0	50	0	0/0	0	5.1	7	1	1	3	4	0	0	1	.318	1	0	0	0	0
9 Granzow, Cade	1.69	0-0	50	0	0/1	0	5.1	5	1	1	1	4	0	0	0	.278	2	1	0	1	0
46 Allsup, Chase	2.35	0-0	60	0	0/1	0	7.2	7	5	2	7	15	2	0	1	.219	2	2	0	0	0
32 Swilling, Carson	3.48	0-2	70	0	0/1	0	10.1	6	4	4	8	13	2	0	0	.171	2	0	0	0	0
20 Mullins, Hayden	3.65	2-1	52	0	0/0	0	12.1	7	5	5	9	11	2	0	1	.171	1	2	0	0	1
41 Armstrong, John	3.86	0-0	90	0	0/1	0	4.2	5	6	2	5	8	1	0	0	.278	3	0	0	1	0
47 Sheehan, Tommy	4.05	1-0	52	0	0/0	1	13.1	11	6	6	7	11	3	0	1	.229	2	1	0	0	0
34 Bosse, Ben	4.50	0-0	60	0	0/2	0	4.0	2	2	2	2	5	0	0	0	.154	3	1	0	0	0
57 Drabick, Tyler	5.79	1-0	50	0	0/1	0	4.2	3	3	3	5	8	1	0	0	.188	2	1	0	0	1
23 Carlson, Parker	7.94	1-0	4 0	0	0/0	0	5.2	7	5	5	1	8	0	0	3	.292	0	0	0	0	0
22 Wade, Garrett	10.80	0-0	4 0	0	0/0	0	1.2	0	2	2	3	3	0	0	0	.000	1	0	0	0	0
14 Fuller, Brooks	40.50	0-0	30	0	0/0	0	1.1	6	6	6	4	2	3	0	0	.600	0	0	0	0	0
Totals	3.53	15-6	21 21	0	3/3	4	186.0	163	94	73	88	215	37	1	15	.236	28	19	1	5	3
Opponents	8.38	6-15	21 21	0	1/1	1	173.0	225	187	161	116	176	48	4	22	.316	29	35	5	17	5

PB - Team (5), Wyandt, J. 2, Dyal, R. 2, LaRue, N. 1, Opp (7). Pickoffs - Team (4), Wyandt, J. 2, Mullins, H. 1, Allsup, C. 1.SBA/ATT - Dyal, R. (9-10), Wyandt, J. (7-10), Bright, T. (3-4), Skipper, C. (3-4), Barnett, M. (3-4), Gonzalez, J. (2-2), Armstrong (2-2), Granzow, C. (1-1), Mullins, H. (0-1), Armstrong, J (1-1), Sheehan, T. (1-1).





### SEC STATS



### 2022 Auburn Baseball Overall Statistics for Auburn (as of Mar 19, 2022) ( Sorted by Batting avg)



Record: 1-2 Home: 1-2 Away: 0-0 SEC: 1-2

	1		1													1						
Player	avg	gp-gs	ab	r	h	2b	3b	hr	rbi	tb	slg%	bb	hp	50 <u>(</u>	jdp	ob%	sf	sh	sb-att	ро	а	e fld%
31 Bello, Mike	.667	2-2	6	4	4	1	0	0	2	5	.833	2	1	0	0	.778	0	0	0-0	2	0	1 .667
1 Rambusch, Blake	.571	3-3	14	4	8	4	0	0	6	12	.857	1	1	2	0	.625	0	0	0-0	4	6	1 .909
17 DiChiara, Sonny	.444	3-3	9	2	4	0	0	2	7	10	1.111	5	0	1	0	.600	1	0	0-0	16	2	1 .947
19 Carlson, Brooks	.444	3-2	9	3	4	0	0	0	0	4	.444	2	0	1	0	.545	0	0	0-0	1	0	1 .500
5 Howell, Kason	.333	3-3	15	3	5	1	0	1	4	9	.600	1	0	2	1	.375	0	0	1-1	6	1	0 1.000
4 Moore, Brody	.308	3-3	13	3	4	0	0	0	1	4	.308	1	0	4	0	.357	0	0	0-0	3	7	0 1.000
6 Dyal, Ryan	.250	3-3	12	3	3	0	0	1	2	6	.500	4	0	5	1	.438	0	0	0-0	21	1	0 1.000
8 Ware, Bryson	.167	3-3	12	2	2	2	0	0	2	4	.333	2	0	7	1	.286	0	0	0-0	8	1	0 1.000
11 Farquhar, Garrett	.167	2-2	6	2	1	0	0	0	2	1	.167	1	0	0	0	.286	0	0	0-0	6	5	0 1.000
16 Hill, Cam	.125	3-2	8	0	1	1	0	0	0	2	.250	1	0	3	0	.222	0	0	0-0	0	0	0 .000
28 LaRue, Nate	1.000	1-0	1	0	1	1	0	0	0	2	2.000	0	0	0	0	1.000	0	0	0-0	4	0	0 1.000
37 Land, Mason	.333	2-0	3	1	1	0	0	0	0	1	.333	0	0	2	0	.333	0	0	0-0	0	0	0 .000
50 Wyandt, Jake	.000	1-1	1	0	0	0	0	0	0	0	.000	0	0	1	0	.000	0	1	0-0	7	3	2 .833
27 Peirce, Bobby	.000	1-0	1	0	0	0	0	0	0	0	.000	0	0	1	0	.000	0	0	0-0	0	0	0 .000
2 Hall, Josh	.000	1-0	1	0	0	0	0	0	0	0	.000	0	0	1	0	.000	0	0	0-0	0	0	0 .000
51 Burk, Luke	.000	1-0	0	0	0	0	0	0	0	0	.000	0	0	0	0	.000	0	0	0-0	1	0	0 1.000
Totals	.342	3	111	27	38	10	0	4	26	60	.541	20	2	30	3	.448	1	1	1-1	81	27	8 .931
Opponents	.328	3	119	33	39	10	0	7	26	70	.588	15	3	32	2	.416	0	0	3-6	78	20	2 .980

LOB - Team (30), Opp (23). DPs turned - Team (2), Opp (3). IBB - Team (2), DiChiara, S. 1, Dyal, R. 1.

### (Sorted by Earned run avg)

Player	era	w-l	app gs	cg	sho	sv	ip	h	r	er	bb	so	2b	3b	hr l	b/avg	wp	hp	bk s	fa s	ha
32 Swilling, Carson	0.00	0-0	1 0	0	0/0	0	3.1	2	0	0	1	4	0	0	0	.182	0	0	0	0	0
20 Mullins, Hayden	1.80	1-0	1 1	0	0/0	0	5.0	2	1	1	4	3	1	0	0	.125	1	0	0	0	0
29 Skipper, Carson	3.38	0-0	1 0	0	0/0	0	2.2	4	5	1	0	3	2	0	1	.308	1	1	0	0	0
21 Bright, Trace	6.23	0-1	1 1	0	0/0	0	4.1	5	6	3	2	5	2	0	0	.263	0	0	0	0	0
47 Sheehan, Tommy	10.12	0-0	1 0	0	0/0	0	2.2	5	3	3	0	3	2	0	0	.455	0	1	0	0	0
18 Barnett, Mason	15.00	0-1	1 1	0	0/0	0	3.0	6	5	5	2	6	1	0	2	.429	2	0	0	0	0
28 LaRue, Nate	0.00	0-0	1 0	0	0/0	0	1.2	1	0	0	1	0	0	0	0	.167	1	0	0	0	0
57 Drabick, Tyler	0.00	0-0	1 0	0	0/0	0	1.0	1	0	0	1	2	0	0	0	.250	0	0	0	0	0
52 Armstrong, Jordan	6.75	0-0	1 0	0	0/0	0	1.1	4	1	1	0	3	1	0	0	.500	0	0	1	0	0
46 Allsup, Chase	13.50	0-0	1 0	0	0/0	0	1.1	2	4	2	2	2	0	0	1	.250	0	1	0	0	0
40 Burkhalter, Blake	67.50	0-0	1 0	0	0/0	0	0.2	5	5	5	0	1	1	0	3	.714	0	0	0	0	0
41 Armstrong, John	99.00	0-0	1 0	0	0/0	0	0.0	2	3	2	2	0	0	0	0	1.000	1	0	0	0	0
Totals	7.00	1-2	3 3	0	0/0	0	27.0	39	33	21	15	32	10	0	7	.328	6	3	1	0	0
Opponents	9.35	2-1	3 3	0	0/0	0	26.0	38	27	27	20	30	10	0	4	.342	2	2	1	1	1

PB - Team (4), Wyandt, J. 2, LaRue, N. 1, Dyal, R. 1. SBA/ATT - Dyal, R. (2-3), Wyandt, J. (1-3), Bright, T. (2-2), Skipper, C. (1-2), Mullins, H. (0-1), Barnett, M. (0-1).



### **GAME SUMMARY**



2022 Auburn Baseball Games Summary for Auburn (as of Mar 23, 2022) (All games)



<b>Score by innings</b> Auburn Opponents	<b>1</b> 29 14	<b>2</b> 24 9	<b>3</b> 26 8	<b>4</b> 25 8	<b>5</b> 22 13	<b>6</b> 24 18	<b>7</b> 15 11	8 17 9	<b>9</b> 4 2	<b>EX</b> 1 2	Т	<b>otal</b> 187 94
Conf Non-Conf Home Away Neuti Day Night vs Left	Overa erenc game game ral sit game starte		15- 1- 14- 12- 0- 3- 7- 8- 4-	2 4 5 0 1 5 1 2				After 	t 7 le t t 8 le t	railin tie eadin railin tie		13-0 1-3 1-3 12-1 1-4 1-0 13-1 0-4 1-0
vs Right 1-Run 2-Run 5+Run Extra_i	game game game nning	es es es	11- 4- 0- 10- 0-	2 1 2 2				Hit 0 ł 1 2+ ł	hon Iom	ne ru e rur	เท าร	6-3 3-1 6-2
Scoring 0-		IS	3-	2		Ор		ent 0 ł 1	hon		in	11-1 3-3 1-2
3- 6- 10	9 run + run	IS IS	2- 2- 10-	2					1	erro erro erro	or	8-2 6-3 1-1
Opponent 0- 3- 6- 10	·5 run ·9 run	IS IS	9- 3- 2- 1-	3 0				p. mad	1	erro	or	7-3 4-3 4-0
Scored in 1st Opp. scored Score Opp. score	l in 19 es firs	st st	6- 7- 7- 8-	2 1				Dut-hit -hit by Hit	opp		nt	9-2 3-3 3-1
	ores: 2 1	3 0-1	2 2-		5 0-0	6 0-	5 -1	7 1-0		8 -1	9 1-0	10+ 10-0
	<b>nt sco</b> 2 0	9 <b>res:</b> 3 2-1	2 0-		5 1-1	6 0-	5 -0	7 2-0		3 -0	9 0-0	10+ 1-3
	<b>after</b> : 3 1-1	4 13-0	13		6 13-0	7 12	7 -1	8 13-1				
	after: 3 2-3	4 1-3		5 ·3	6 1-3		7 -4	8 0-4				
	a <b>r:</b> 3 2-2	4 1-3		5 ·3	6 1-3	-	7 -0	8 1-0				
Current winning streak: Longest winning streak: Longest losing streak: 2												
Home attendance : 568 Away attendance : 671 Total attendance: 6354	36( .0( 6(2	17 da 4 dat 1 dat	ates a es av es av	avg = /g = /g =	= 33 167 302	843) 7) 6)						





### **CAREER STATS vs TEXAS A&M**



Individual Career History vs Texas A&M



								Barr	nett,	Ma	ason												
Year	avg	gp-gs	ab	r	h	2b	3b	hr	rbi	tb	slg%	bb	hbp	SO	gdp	ob%	sf sl	n sb-a	tt	ро	а	е	fld%
Year	ега	w -l	app	qs	са	sho	SV	ip	o h	1	r ei	r bb	SO	2b	) 3b	hr	bf	bavq	wp	hbp	bk	sfa	sha
2021 TOTAL	13.50 13.50	0-0 0-0	1	0 0	0 0	0/0 0/0	0 0	2.0 2.0			3 3 3 3						11 11	.167 .167	1	3	0 0	1 1	0 0
								Bri	ght,	Tr	ace												
Year	avg	gp-gs	ab	r	h		3b	hr	rbi		slg%		hbp		gdp	ob%	sf sl		tt	ро	а	е	fld%
2021 TOTAL	.000 .000	0-0 0-0	0 0	0 0	0 0		0 0	0 0	0 0	0 0	.000. .000.	0 0	0 0	0 0	0 0	.000 .000	0 (			2 2	0 0		.000 .000
Year	era	W -	app	gs	сg	sho	SV	ip	o h	1	r ei	r bb	S O	2b	) 3b	hr	bf	bavg	wp	hbp	bk	sfa	sha
2021 TOTAL	0.90 0.90	1-0 1-0	2 2	2 2	0 0	0/0 0/0	0 0	10.0 10.0			3 1 3 1			1 1			41 41	.237 .237	0 0	1 1	0 0	0 0	0 0
							E	Burkl	halte	er,	Blake	9											
Year	avg	gp-gs	ab	ſ	h	2b	3b	hr	rbi	tb	slg%	bb	hbp	SO	gdp	ob%	sf sl	n sb-a	tt	ро	а	e	fld%
Year	era	w -l	app	gs	сg	sho	SV	ip	o h	1	r ei	r bb	S O	2b	) 3b	hr	bf	bavg	wp	hbp	bk	sfa	sha
2021 TOTAL	0.00 0.00	0-0 0-0	2 2	0 0	0 0	0/0 0/0	0 0	1.2 1.2			0 C 0 C		1 1	C			6 6	.000 .000	0 0	0 0	0 0	0 0	0 0
								D	yal,	Rya	an												
Year	avg	gp-gs	ab	r	h	2b	3b	hr	rbi	tb	slg%	bb	hbp	SO	gdp	ob%	sf sl	n sb-a	tt	ро	а	е	fld%
2021 TOTAL	.250 .250	4-4 4-4	12 12	3 3	3 3		0 0	0 0	1 1	3 3	.250 .250	4 4	1 1	4 4	1 1	.471 .471	0 0			34 34	1 1		.000. .000
							F	arqu	uhar	, G	arret	t											
Year	avg	gp-gs	ab	r	h	2b	3b	hr	rbi	tb	slg%	bb	hbp	SO	gdp	ob%	sf sl	n sb-a	tt	ро	а	е	fld%
2021 TOTAL	.333 .333	3-0 3-0	6 6	2 2	2 2		0 0	0 0	1 1	2 2	.333 .333	0 0	0 0	1 1	0 0	.333 .333	0 (			0 0	1 1		.000 .000
								Fo	ster	, C	ole												
Year	avg	gp-gs	ab	ſ	h		3b	hr	rbi		slg%		hbp		gdp	ob%		n sb-a		ро	а		fld%
2021 TOTAL	.000 .000	1-0 1-0	1 1	0 0	0 0		0 0	0 0	0 0	0 0	.000. .000.	0 0	0 0	1 1	0 0	.000 .000	0 (	0-0 0-0		0 0	0 0		.000 .000



### CAREER STATS vs TEXAS A&M



### Individual Career History vs Texas A&M

Fuller, Brooks

Year	avg	gp-gs	ab	r	h	2b	3b	hr	rbi	tb	slg	%	bb ł	nbp	SO	gdp	ob%	sf s	h sb-a	tt	ро	а	е	fld%
Year	era	W -	app	gs	сg	sho	SV	ip	)	h	r	er	bb	S O	2b	3b	hr	bf	bavg	wp	hbp	bk	sfa	sha
2019	0.00	1-0	1	1	0	0/1	0	6.0	)	4	0	0	3	4	0	0	0	23	.200	2	0	0	0	0
2021	0.00	0-0	1	0	0	0/0	0	0.0	)	0	0	0	1	0	0	0	0	1	.000	0	0	0	0	0
TOTAL	0.00	1-0	2	1	0	0/1	0	6.0	)	4	0	0	4	4	0	0	0	24	.200	2	0	0	0	0
							C	) onz	alez	z, J	ose	ph												
Year	avg	gp-gs	ab	r	h	2b	3b	hr	rbi	tb	slg	%	bb h	nbp	SO	gdp	ob%	sf s	h sb-a	tt	ро	а	е	fld%
2021	.000	0-0	0	0	0	0	0	0	0	0	.00	0	0	0	0	0	.000	0	0 0-0	1	0	1	01	.000.
TOTAL	.000	0-0	0	0	0	0	0	0	0	0	.00	0	0	0	0	0	.000	0	0 0-0	1	0	1	01	.000.
Year	era	W -	app	gs	сg	sho	SV	ip		h	r	er	bb	S O	2b			bf		wp	hbp	bk	sfa	sha
2021	1.93	1-0	2	0	0	0/0	0	4.2	2	3	2	1	0	3	1	0	0	19	.176	0	1	0	1	0
TOTAL	1.93	1-0	2	0	0	0/0	0	4.2	2	3	2	1	0	3	1	0	0	19	.176	0	1	0	1	0
									1:11	<u> </u>														
								F	łill,	Ca	m													
Year	avq	qp-qs	ab	r	h	2b	3b	hr	rbi	tb	slg	%	bb ł	nbp	SO	qdp	ob%	sf s	h sb-a	tt	po	а	е	fld%
2021	.286	2-2	7	1	2	2	0	0	0	4	.57	1	1	0	1	1	.375	0	0 0-0	)	0	0	0	.000
TOTAL	.286	2-2	7	1	2		0	0	0	4			1	0	1	1	.375		0 0-0		0	0		.000
Year	era	w -l	app	gs	сg	sho	SV	ip	)	h	r	er	bb	SO	2b	3b	hr	bf	bavg	wp	hbp	bk	sfa	sha
2021	9.00	0-0	1	0	0	0/0	0	1.0	)	1	1	1	1	2	1	0	0	5	.333	1	0	0	1	0
TOTAL	9.00	0-0	1	0	0	0/0	0	1.0	)	1	1	1	1	2	1	0	0	5	.333	1	0	0	1	0
								How	vell,	, Ka	asor	1												
Year	avq	ap-as	ab	r	h	2b	3b	hr	rbi	tb	sla	02	bb ł	hn	SO	qdp	ob%	sf s	h sb-a	++	po	а	0	fld%
2019	.273	<u>99-95</u> 3-3	11	2	3	0	0	0	1	3			1	1	3	<u>gup</u> 0	.385		0 0-0		5	0		.000
2013	.273	4-4	11	1	3	0	0	0	4	3			3	2	3	0	.500		2 2-3		10	0		.000
TOTAL	.273	7-7	22	3	6	0	0	0	5	6			4	2	6	0	.448		2 2-3		15	0		.000
TOTAL	.215	1-1	22	5	0	0	0	0	5	0	.21	5	4	5	0	0	.440	0	2 2-0		15	0	0 1	.000
								Mo	ore,	, Br	rody	/												
Year	avq	qp-qs	ab	r	h	2b	3b	hr	rbi	tb	slg	%	bb h	nbp	SO	qdp	ob%	sf s	h sb-a	tt	po	а	е	fld%
2021	.417	4-4	12	2	5	1	0	0	1	6			2	1	2	0	.533		0 1-2		5	7		.000
TOTAL	.417	4-4	12	2	5	1	0	Ő	1	6			2	1	2	0	.533		0 1-2		5	7		.000
		• •	. 2	~	0	'	v	v		5	.00	-	-		-	v	.000	v	~ . 2		v	'	<b>v</b> 1	



### **CAREER STATS vs TEXAS A&M**



Individual Career History	
vs Texas A&M	



								Skipp	er, C	ars	on												
Year	avg	gp-gs	ab	ſ	ł	n 2b	3b	hr rt	oi tt	o sig	<b>1</b> %	bb h	bp	S0 (	gdp	ob%	sf sl	ı sb-a	tt	ро	а	e	fld%
Year	era	w-l	app	gs	сg	sho	SV	ip	h	ŕ	er	bb	SO	2b	3b	hr	bf	bavg	wp	hbp	bk	sfa	sha
2021 TOTAL	1.69 1.69	1-0 1-0	3 3	0 0	0 0	0/0 0/0	1 1	5.1 5.1	3 3	1 1	1 1	0 0	8 8	1 1	0 0	1 1	20 20	.158 .158	0 0		0 0	0 0	0 0
								Swillir	ig, C	ars	on												
Year	avg	gp-gs	ab	r	ł	n 2b	3b	hr rt	oi tt	o sig	1%	bb h	bp	S0 (	gdp	ob%	sf sl	n sb-a	tt	ро	а	е	fld%
Year	era	w -	app	gs	сg	sho	SV	ip	h	r	er	bb	SO	2b	3b	hr	bf	bavg	wp	hbp	bk	sfa	sha
2021 TOTAL	0.00 0.00	0-1 0-1	1 1	0 0	0 0	0/0 0/0	0 0	1.2 1.2	2 2	3 3	0 0	3 3	4 4	0 0	0 0	0 0	10 10	.286 .286	1 1	0 0	0 0	0 0	0 0
								Ware	e, Bri	y s o i	n												
Year	avg	gp-gs	ab	ſ	ł	n 2b	3b	hr rt	oi tk	o sig	g %	bb h	bp	S0 (	gdp	ob%	sf sl	n sb-a	tt	ро	а	e	fld%
2021 TOTAL	.143 .143	2-2 2-2	7 7	1 1		0	0 0	-	0 1 0 1	1.14 1.14	43 43	2 2	0 0	1 1	0 0	.333 .333	0 0			6 6	0 0		.000. .000



### **TV/RADIO ROSTER**





