

Date	Opponent		Result
8/30	at Miami		L 34-6
9/05	at East Carolina	L	31-13
09/14	at USF	W	28-10
09/21	vs. Middle Tennessee	L 42	2-35 ot
09/28	at Rice	L	18-14
10/05	at UAB	W	37-23
10/12	vs. Marshall	L	24-23
10/26	at Auburn	7:3	0 p.m.
11/02	vs. Tulane		5 p.m.
11/16	at Southern Miss	12:3	0 p.m.
11/23	vs. New Mexico Sta	ite	3 p.m.
11/29	vs. FIU		3 p.m.
12/07	C-USA Championsl	nip	ŤВА

This Week for the Owls -Auburn October 26, 2013

	,
All-Time Series:	0-1
All-Time Results: First	st Meeting
Last Meeting: . 30-14 Aubur	n, 9/24/11
Radio talent: Ken LaV	icka (pxp)
Kris Bartel	s (analyst)
Internet: faus	sports.com
Television	FSN
Bob Rath	ibun (pxp)
Tim Coucl	h (analyst)
Elizabeth Moreau	(sideline)

Next Up Tulane - Homecoming November 2, 2013

TEAM	C-US	Α	OVI	ERALI	
EAST DIVISION	\mathbf{W}	\mathbf{L}	\mathbf{W}	L	
Marshall	2	0	3	2	
East Carolina	3	1	5	2	
UAB	1	1	2	4	
FIU	1	1	1	5	
Middle Tennessee	1	2	3	4	
Florida Atlantic	1	4	2	5	
Southern Miss	0	2	0	6	
WEST DIVISION	\mathbf{W}	\mathbf{L}	\mathbf{W}	L	
Tulane	3	0	5	2	
Rice	3	0	5	2	
North Texas	2	1	4	3	
Tulsa	1	1	2	4	
Louisiana Tech	1	2	2	5	
UTSA	1	2	2	5	
UTEP	0	3	1	5	





Game #8 Florida Atlantic Owls (2-5, 1-4)

Head Coach: Carl Pelini (Youngstown State 1989) (5-14)

Auburn (6-1, 3-1) Head Coach: Gus Malzahn (Henderson State, 1985) (18-6

On Auburn

They are getting better every week. Good offensive team, balanced run-pass—hurt you both ways. Defensively, fast and very athletic and keep getting better. (It's a) big challenge. (They) are the best team we have faced this year.

Easier to play a team coming off a big win?

I don't know. I would have to know the team better and the staff better. I don't know either. So, it is hard to say. It looks to me like they are making steady improvement, every week all year on both sides of the ball. So, when you usually see that on tape, that means one win or one loss usually isn't going to affect their progress very much.

Bye Week Effect on FAU

The extra week helps against Auburn. They give you a lot offensively—a lot of formations and a lot of sets. They use their personnel in many unique ways. To have the extra week probably helped us, in terms of our defensive staff getting ready.

Have you seen a similar offense to Auburn and what you will face?

Ours. I would say out of all the teams that we have faced, what (Wright, FAU's offensive coordinator) does offensively, I'm mean it is not exactly the same, but a lot of what we do mirrors a lot of what they do, especially in terms of the running game. What we had in the spring and in camp probably gives us something to draw on in terms of what we are going to see.

Bye Week. Did the player watch the game?

They (players) have been watching tape on them for a week, now. The focus for the staff is all on Auburn. For the players we have introduced them to some concepts. Last night's (Sunday) practice was all Auburn. Last week's practice was more fundamentals, playing fast, scrimmage type stuff. But, all the meetings and all film work has been on Auburn.

Health of the team with the bye week

I think we are healthier. I think we are fresher. I think we looked were pretty fast last night. They had a few days off. It helps, at this point of the year, to have a bye week. How easy or hard is it to keep your team on an even keel, facing Auburn with the program's recent success? I will say this. Certainly, I was not surprised by the result of that game (Auburn last Saturday). Not one bit surprised. Having spent a week watching the previous games and looking at their improvement, I wasn't surprised. They are still the team I thought they were going into Saturday.

Last year versus Alabama and Georgia and this year?

No, we are at a different place right now. We are better. *I think we were still trying to teach our players the basic* fundamentals of our offense and defense a year ago at that time. That's why that was scary, playing the teams at that level. We are just more comfortable with who we are, I think. We will go in there and execute just fine... *There wasn't fear. I say scary more for coaches. What* am I going to call? What can I call against these teams? They give you a lot of different offense. A lot of formations and we really weren't sure the players were ready to handle that yet on that scale, especially on a stage like that. This year, minus the injuries, I feel pretty good about where we are and what we can match up with, get taught. I feel like we can actually, it is a difficult offense to face. It gives you a lot. It is almost like a Wing *T/Wishbone style offense, in terms of giving you all the* different sways and swipes, different fits and using the fullback and tight end creatively. But, I also feel like we can talk conceptually with our guys and draw on experience. We are going to do this like we did against this opponent and this like this like we did against this opponent and our guys will pick up on it. So, we are much better equipped to probably handle type of game, on both sides

of the ball than we were at that time.

Strength of Auburn and where the team is at?

I will say this, I think it is important that we go up there and play our best game. I think if we do that everything will be fine. I really do. I just think we need to go up there and play our best. Not worry about where Auburn is ranked or what the crowd is going to be like or any of that. We just need to go up there and play our game. Let it all hang out and we will be just fine.

Much more comfortable position than a year ago?

It is. I don't think I could have said that a year ago. To challenge, in a game like this, a year ago we would have had to play way over and above where we were, actually were. But, I have said that from the beginning, that is not who I want to be as a football program. I don't want to be that football team that has that one big upset and then goes in the tank for three weeks. I want to play our best game every week and let the chips fall where they may.

Graduate School: FAU kicker Mitch Anderson has is currently working on his master's degree in Finance.

Team Captains: The Owls voted Mustafa Johnson, Jonathan Wallace, Andrew Stryffeler and Andrae Kirk as the 2013 captains. They or a combination of will be joined by seniors each week so that every senior is part of a game's coin toss.

Helmet Stickers

New in 2013 are helmet stickers. Each unit has different critera to earn a sticker. Red is for academic and gray/ white is for on the field performance



Carl Pelini was named head coach of Florida Atlantic University's football team on December 5, 2011. As the second head coach in the FAU program's 11-year existence, Pelini brought to its helm an intellectual thinker whose coaching experience ranges from serving as a top assistant at one of the most storied collegiate programs in the country, to rebuilding programs and teaching the game of football at the high school level.

In his first season, Pelini focused on shifting the culture of football on Florida Atlantic's campus. He began with individual accountability and all while making the change in both the offensive and defensive schemes. The results were evident at season's end with a national rank improvement of more than 20 spots in scoring defense, punt returns, turnover margin (+35) and sacks allowed. A direct reflection of the efforts made towards individual accountability was in the area of penalties. The Owls improved from a 2011 national rank of 117 (68.17) in fewest penalty yards per game to No. 64 (51.15). Pelini successfully mixed the returning players with newcomers that were instrumental in the shift. He and his staff's efforts to take advantage of the on-campus stadium also came to fruition each home Saturday with an average of 300+ unofficial visitors and the strongest recruiting class, both academically and athletically in the program's history.

Head Coach Carl Pelini / 5-14 Overall

Pelini came to Boca Raton after serving four seasons as the University of Nebraska's defensive coordinator, a defense that was ranked as the best in the nation for a time during his tenure. In combined totals from 2009-11, Nebraska ranked second nationally in pass efficiency defense, fifth in passing yards allowed per game, seventh in scoring defense and No. 10 in total defense. Pelini's role in the Huskers' defensive dominance was recognized, as he was a nominee for the Frank Broyles Assistant Coach Award in both 2009 and 2010, and finished among the top-five each year.

During his last two years as defensive coordinator at Nebraska, Pelini's defense produced six All-Americans, two first-round NFL Draft picks and two conference defensive players of the year. In four seasons as Nebraska's defensive coordinator, four defensive players earned two-time first team allconference honors - defensive tackles Ndamukong Suh (2008-09) and Jared Crick (2009-10); cornerback Prince Amukamara (2009-10); and linebacker Lavonte David (2010-11). Nebraska also had five first-team all-conference defensive backs in the past three seasons.

In 2011, the "Blackshirts" had to overcome the loss of three all-conference players, three 2011 NFL Draft picks and two coaches. Injuries bit the Huskers in 2011 when they lost the services of 2011 Big Ten Defensive Back of the Year Alfonzo Dennard prior to the season opener and 2010 All-American Jared Crick for the season in October. Despite the challenges, Nebraska ranked among the nation's top-25 in pass defense and pass efficiency defense. Nebraska held six opponents to 14 points or less, including holding three opponents to their season-low point total and a fourth to their second-lowest output of the year.

Individually, linebacker Lavonte David was among four Blackshirts to contend for a major national award in 2011. David accumulated 122 tackles in 2011, and in two seasons under Pelini's direction, he set the school record for most tackles by a two-year player, while becoming the fifth player in Husker history to boast back-toback 100-tackle seasons. The Big Ten Linebacker of the Year, David ranked fifth in Nebraska history with 274 career tackles, was a finalist for the Butkus Award, and a semifinalist for both the Chuck Bednarik Award and Lott Trophy.

The selection of both David and Dennard as Big Ten players of the year in their positions came on the heels of a Husker winning Big 12 Defensive Player of the Year in both 2009 (Ndamukong Suh) and 2010 (Prince Amukamara). In 2011, a total of seven Husker defenders earned first, second, or honorable-mention All-Big Ten honors.

The 2010 Blackshirts finished



No. 11 nationally in total defense and ranked in the top 10 in pass efficiency defense (third), passing yards allowed (fifth) and scoring (ninth). After leading the nation in scoring defense and pass efficiency defense in 2009, the 2010 unit achieved its lofty rankings despite the loss of three starters selected in the first four rounds of the 2010 NFL Draft.

Pelini produced a first-round draft pick for the second straight-year when Amukamara was the 19th overall player selected in the 2011 NFL Draft. Amukamara was also the 2010 Big 12 Defensive Player of the Year, marking the second straight season a Husker took home the honor. David was named Big 12 Newcomer of the Year, while a league-high five Huskers were first-team All-Big 12 selections. Two more earned second-team accolades and two others were honorable-mention picks. Nationally, four Blackshirts were named first-or second-team All-Americans by at least one organization.

In 2009, the Huskers led the nation in scoring defense, pass efficiency defense and red zone defense, and was ranked in the top 10 nationally in sacks, rushing defense and total defense. Nebraska surrendered just 10.4 points per game, posted two shutouts and allowed only two opponents to reach 20 points. Nebraska held eight opponents to 10 or fewer points, including seven in single digits. Six of Nebraska's 14 opponents failed to score an offensive touchdown against the Blackshirts, while each of the team's opponents failed to reach their season average in points and only one reached its average in total offense.

Ndamukong Suh was the second overall pick in the 2010 NFL Draft after being named a Heisman Trophy finalist and the winner of the Associated Press National Player of the Year; Bronko Nagurski Trophy; Rotary Lombardi Award; Outland Trophy and the Chuck Bednarik Award. Suh was second on the Nebraska career chart in tackles for loss, including a schoolrecord tying seven TFL in the Big 12 Championship Game.

Defensive tackle Jared Crick set the school record with 5.0 sacks at Baylor University, while Matt O'Hanlon intercepted a school-record tying three passes against the University of Oklahoma.

In Pelini's first season in 2008, the Nebraska defense finished second in the Big 12 in total defense and ranked among the top 25 nationally in rushing defense. In the process, Nebraska allowed 127 fewer yards per game than in 2007.

Pelini joined the Nebraska staff after three seasons on Frank Solich's coaching staff at Ohio University. He played a vital role in helping the Bobcats turn around their football program, including a nine-win season and bowl game in 2006. Those marks were firsts for the university since the 1968 campaign. The Bobcat defense continued the turnaround the following season, ranking in the top 30 nationally in scoring and total defense in 2007.

Pelini spent 2004 as the defensive coordinator and secondary coach at Minnesota State Mankato, under head coach Jeff Jamrog, a former Husker player and assistant coach. Pelini helped the Mavericks to a 6-5 record after a win less season the previous year. Prior to this, Pelini spent the 2003 season as Nebraska's defensive graduate assistant, where he worked with the defensive line and helped Nebraska to rank No. 2 nationally in scoring defense and takeaways and 11th in total defense.

As the head coach at Austintown Fitch High School in Austintown, Ohio from 2000 to 2002, Pelini rebuilt a program that had not had a winning season for eight years before his arrival. His coaching efforts culminated with a 6-4 record in 2002.

Pelini previously was the head coach and athletic director at Winnetonka High School in Kansas City, Missouri, from 1996 to 2000, and also served as the defensive coordinator at Blue Valley High School in Overland Park, Kan.

Pelini played two seasons at Columbia University in New York, before transferring to Youngstown State University in Youngstown, Ohio, where he earned his bachelor's degree in English literature in 1989. He was a defensive graduate assistant on Bill Snyder's staff at Kansas State University throughout the 1989 and 1990 seasons, and then served as a restricted earnings coach in 1991. He also received a master's degree in journalism from KSU in 1991 and a master's degree in education from Ohio State University in 1993.

Playing Experience

1983-84 - Columbia University

The Pelini File

- 2012 Head Coach, Florida Atlantic
- 2011 Defensive Coordinator, Nebraska
- 2008-10 Assistant Coach/Defensive Coordinator and Line Coach, Nebraska
- 2005-07 Assistant Coach/Defensive Line, Ohio
- 2004 Assistant Coach Defensive Coordinator/Line, Minnesota State
- 2003 Graduate Assistant (defense), Nebraska
- 2000-02 Head Coach, Austintown Fitch High School (Ohio)
- 1995-99 Head Coach and Athletics Director, Winnetonka High School (Kansas)
- 1993-94 Assistant Coach/Defensive Coordinator, Blue Valley High School (Kansas)
- 1991 Restricted Earnings Coach (defense), Kansas State
- 1989-89 Graduate Assistant (defense), Kansas State
- 1987-88 Assistant Coach, Cardinal Mooney High School (Ohio)

The Call Comes From?



Carl Pelini Head Coach



Jeff Sims Associate Head Coach Recruiting/WR



Pete Rekstis Defensive Coordinator/ Secondary



Brian Wright Offensive Coordinator/ QBs

Field

Field

Field

Field

In the Classroom

Defensive lineman Andrew Stryffeler, a captain, graduated in the spring as well as kicker Mitch Anderson. Anderson is working towards a graduate degree while Stryffeler will seek a second degree.

Projected '13 December Graduates

Chris Chappell Jimmie Colley Nexon Dorvileus Damian Fortner Carlton Falconer Cory Henry Chris Jackson Mustafa Johnson Randell Johnson Keith Reaser Deandre Richardson Winfred Strickland Stern Vile DeAndre Williams Martin Wright





Football Placed 37 Members on the Spring Honors List: Mitchell Anderson, David Baptiste, Andrew Bolognese, Brandin Bryant, Derek Butcher, Christopher Chappell, Michael Copeland, Marcus Cunningham, Stephen Curtis, Dillon DeBoer, Alexander Deleon, Nexon Dorvilus, Carlton Falconer, Jeremy Glinton, Grant Helm, Joe Henry, Nicardo Henry, Ricaldo Henry, Christopher Jackson, Mustafa Johnson, Randell Johnson, Andrae Kirk, Rodney Lamar, Cre'von LeBlanc, Braden Lyons, Daniel Mckinney, Eric Minemyer, Derek Moise, Anthony Moore, Sharrod Neasmon, Shalom Ogbonda, DeAndre Richardson, Kayvon Sherrill, Winfred Strickland, Andrew Stryffeler *+, Shaheem Sutherland, Lucky Whitehead



All-Time Series

All-Time Series
Alabama0-1
Albany1-0
Arkansas State
Auburn0-1
Bethune Cookman2-1
Central Michigan1-0
Clemson0-1
Colgate0-1
Connecticut0-1
Drake0-1
East Carolina0-1
Eastern Illinois
Eastern Kentucky0-1
Edward Waters
FIU
Florida
Florida A&M
Gardner-Webb1-1 Georgia0-1
Hawaii
Jacksonville
James Madison
Illinois State
Kansas0-1
Kansas State0-1
Kentucky0-1
Louisiana at Lafayette
Louisville0-1
Marist
Marshall0-1
Memphis1-0
Miami0-1
Michigan State0-3
Middle Tennessee
Minnesota1-2
Morris Brown1-0
Navy0-1
Nebraska
New Mexico State0-1
Nicholls State
Northern Arizona
North Texas
Oklahoma State0-3
Rice0-1
Siena
Slippery Rock0-1
South Alabama0-1
South Carolina0-2
Southern Utah1-0
St. Mary's0-1
St. Peter's0-1
Texas0-2
Texas State2-0
Troy
Valdosta State0-1
UAB
UCF0-1 ULM2-7
USF
Wagner
Youngstown State
Western Kentucky
Wyoming0-1
, <u> </u>

| Pronunciation Guide

Josh Ballesteros	BaL Esteros
Andrew Bolognese	Bowl knees
Chris Chappell	Like a Church
Trevon Coley	Trey Vawn Coal E
Nexon Dorvilus	Nixon Door-Vah-Lus
Adarius Glanton	A-Dare-E-us
Hakeem Ishmar	Ha-Keem Ish-Mar
Jaquez Johnson	Ja Qwez
Randell Johnson	Ran - Dell
DJ Juste	Just E
Cre'von Leblanc	Crey-Vawn La-Blonk
Robert Lohnes	Low-ness
David Lozandier	Low-Zan-Deer
Mikingson Marsaille	Mike - N- Son Mah-Sal
Derek Moise	Mo-Ise
Sharrod Neasman	Knees Man
Shalom Ogbonda	Agh-Bond-Ah
Robert Relf	Rel F
Pete Rekstis	Reck-Stus
Dalton Schomp	ShOMP
Kayvon Sherril	Kay-Vawn Sure-ell
D'Joun Smith	De-Jawn
Jenson Stoshak	Stow-Shak
Andrew Stryffeler	Striff-ler

Rushing yards

Ru	shing ya	rds		
1.	3529	Alfred Morris (733-3529)	2007-11	
2.	3069	Charles Pierre (683-3069)	2004-08	
3.	1981	Doug Parker (519-1981)		2001,03-04
4.	1349	Anthony Jackson (303-13	49)	2001-04
5.	1181	Jonathan Wallace (277-	1181)	2012-13
Ru	shing at	temnts		
1.	733	Alfred Morris (733-3529)	1	2007-11
2.	683	Charles Pierre (683-3069)		2004-08
	519	Doug Parker (519-1981)	/	2001,03-04
	303	Anthony Jackson (303-13	49)	2001-04
	295	Daveon Barron (295-1082		2002-04
6.	277	Jonathan Wallace (277-1181)		2012-13
D	-1.* T I	D-		
	shing TI			
1.	27	Alfred Morris	2007-11	
2.	23	Charles Pierre	2004-08	
	21	Doug Parker	2001,03-04	
4.	9	Jonathan Wallace	2012-13	
	9	D. Edgecomb	2005,07-08	
_	9	Aaron Sanchez	2002-06	
7.	8	Anthony Jackson	2001-04	
8.	7	Daveon Barron	2002-04	
9.	5	Jared Allen	2001-04	
	5	Rusty Smith	2005-09	
	5	Jaquez Johnson	2013	
Ave	erage ya	rds/rush (minimum 20 at	ttempts)	
1.	5.27	Jay Warren	(30-158)	2013
2.	5.20	Dekolan James	(66-343)	2001,03-04
	4.93	Willie Rose	(199-981)	2005-09
4.	4.81	Alfred Morris	(733-3529)	2007-11

5.	4.56	Willie Floyd	(108-492)	2006-11	3.	22
6.	4.49	Charles Pierre	(683-3069)	2004-08	4.	16
7.	4.46	Martese Jackson	(57-254)	2012-13	5.	15
3.	4.45	Anthony Jackson	(303-1349)	2001-04	6.	11
9.	4.26	Jonathan Wallace	(277-1181)	2012-13	7.	6
			, ,		8.	5
Rus	shing ya	rds/game (minimum 5 ga	ames)		9.	4
1.	73.5	Alfred Morris	(48 games)	2007-11	10.	3
2.	65.6	Jonathan Wallace	(18 games)	2012-13		
3.	62.6	Charles Pierre	(49 games)	2004-08	Pas	ss c
4.	55.0	Doug Parker	(36 games)	2001,03-04	1.	60
5.	49.4	Jaquez Johnson	(7 games)	2013	2.	59
6.	35.5	Anthony Jackson	(38 games)	2001-04	3.	57
o. 7.	30.9	Daveon Barron	(35 games)	2002-04	5.	51
8.	26.5	D. Edgecomb	(36 games)	2005,07-08	Pas	55 P
9.	26.3	Jay Warren	(6 games)	2003 ,07 00 2013	1.	13
	25.4	Martese Jackson	(10 games)	2013-13	2.	13
10.	23.4	Martese Jackson	(10 games)	2012-13	2. 3.	12
Dag	s attem	nts			<i>4</i> .	12
1 as 1.	1361	Rusty Smith (768-1361-3	6)	2005-09	5.	12
1. 2.						
	1003	Jared Allen (570-1003-30		2001-04	6.	11
3.	704	Graham Wilbert (416-704		2009-12	7.	10
1 .	544	Jeff Van Camp (311-544-		2006-10	8.	10
5.	338	Danny Embick (190-338-		2003-05	9. 10	98
6.	227	Sean Clayton (117-227-1		2005-07	10.	96
7.	165	Jaquez Johnson (100-16	5-5)	2013		
8.	144	Garrett Jahn (63-144-6)	2)	2001-02		era
9.	83	Greg Hankerson (41-83-	-3)	2013	1.	8.
n					2.	7.0
	s compl		(2005 00	3. 4.	7.4
1. 2.	768 570	Rusty Smith (768-1361-3		2005-09	4. 5.	7.
2. 3.	416	Jared Allen (570-1003-30 Graham Wilbert (416-704		2001-04 2009-12	6 .	6. 4
3. 4.	311				0. 7.	5.9
		Jeff Van Camp (311-544-		2006-10	7. 8.	
5.	190	Danny Embick (190-338-		2003-05		5.9
5.	117 100	Sean Clayton (117-227-1		2005-07	9. 10.	5.
7 . 8.		Jaquez Johnson (100-16	5-5)	2013	10.	5.
s. 9.	63 41	Garrett Jahn (63-144-6)	2)	2001-02	A	
	41	Greg Hankerson (41-83-	-3)	2013		
Dag		ad a			1.	14
	sing ya		(2005 00	2. 3.	13
1.	10112	Rusty Smith (768-1361-3		2005-09		13
2.	8100	Jared Allen (570-1003-30		2001-04	4.	13
3.	4319	Graham Wilbert (416-704	/	2009-12	5.	12
1.	3905	Jeff Van Camp (311-544-		2006-10	6.	11
5.	2569	Danny Embick (190-338-	,	2003-05	7.	10
6.	1332	Sean Clayton (117-227-1		2005-07	8.	10
7.	1060	Jaquez Johnson (100-16	5-5)	2013	9.	10
8.	852	Garrett Jahn (63-144-6)		2001-02	10.	10
9.	422	Greg Hankerson (41-83-	-3)	2013	_	
	• 700				Pas	
	sing TD		2005.00		1.	22
1.	76 50	Rusty Smith	2005-09		2.	17
	50	Jared Allen	2001-04		3.	17
		Jeff Van Camp	2006-10		4 .	15
3.	29		- 71 M W 17		5.	13
2. 3. 4.	25	Graham Wilbert	2009-12		-	
3. 4. 5.	25 19	Graham Wilbert Danny Embick	2003-05		6.	84
3. 4. 5. 5.	25 19 7	Graham Wilbert Danny Embick Sean Clayton	2003-05 2005-07			
3. 4. 5. 5.	25 19 7 6	Graham Wilbert Danny Embick Sean Clayton Garrett Jahn	2003-05 2005-07 2001-02		Pas	ss r
3. 4. 5. 5. 7.	25 19 7 6 6	Graham Wilbert Danny Embick Sean Clayton Garrett Jahn Jaquez Johnson	2003-05 2005-07 2001-02 2013		Pas 1.	ss r 24
3. 4. 5. 5. 7.	25 19 7 6	Graham Wilbert Danny Embick Sean Clayton Garrett Jahn	2003-05 2005-07 2001-02		Pas 1. 2.	ss r 24 20
3. 4. 5. 6. 7. 9.	25 19 7 6 6 3	Graham Wilbert Danny Embick Sean Clayton Garrett Jahn Jaquez Johnson Greg Hankerson	2003-05 2005-07 2001-02 2013		Pas 1. 2. 3.	ss r 24 20 19
3. 4. 5. 5. 7. 9. Pas	25 19 7 6 6 3 sses had	Graham Wilbert Danny Embick Sean Clayton Garrett Jahn Jaquez Johnson Greg Hankerson intercepted	2003-05 2005-07 2001-02 2013 2013	2005.00	Pas 1. 2. 3. 4.	55 r 24 20 19 17
3. 4. 5. 5. 7.	25 19 7 6 6 3	Graham Wilbert Danny Embick Sean Clayton Garrett Jahn Jaquez Johnson Greg Hankerson	2003-05 2005-07 2001-02 2013 2013 6)	2005-09 2001-04	Pas 1. 2. 3.	ss r 24 20 19

3.	22	Graham Wilbert (416-704-	-22)	2009-12
4.	16	Jeff Van Camp (311-544-1		2006-10
5.	15	Danny Embick (190-338-1	5)	2003-05
6.	11	Sean Clayton (117-227-11)	2005-07
)	
7.	6	Garrett Jahn (63-144-6)		2001-02
8.	5	Jaquez Johnson (100-165	5-5)	2013
9.	4	M. Souverain (5-15-4)	<i>,</i>	2005
	-		•	
10.	3	Greg Hankerson (41-83-	5)	2013
Pas	s compl	etion pct (minimum 20 at	tempts)	
1.	60.6	Jaquez Johnson	(100-165-5)	2013
		-		
2.	59.1	Graham Wilbert	(416-704-22)	2009-12
3.	57.2	Jeff Van Camp	(311-544-16)	2006-10
		1	`	
Dec	a officio	nov (minimum 20 ottomat	.a)	
		ncy (minimum 20 attempt		
1.	135.1	Jared Allen	(570-1003-30))2001-04
2.	132.0	Rusty Smith	(768-1361-36)	2005-09
3.	129.7	Danny Embick	(190-338-15)	
4.	129.2	Jeff Van Camp	(311-544-16)	
5.	120.5	Jaquez Johnson	(100-165-5)	2013
6.	116.1	Graham Wilbert	(416-704-22)	2009-12
7.	105.1	David Kooi	(22-43-0)	2008-11
8.	101.3	Sean Clayton	(117-227-11)	2005-07
9.	98.9	Garrett Jahn	(63-144-6)	2001-02
	96.8	Greg Hankerson	(41-83-3)	2013
10.	90.0	Greg Hankerson	(41-03-3)	2013
Ave	erage ya	rds/pass (minimum 20 att	empts)	
1.	8.1	Jared Allen	(570-1003-30)	2001-04
2.	7.6	Danny Embick	(190-338-15)	
3.	7.4	Rusty Smith	(768-1361-36))2005-09
4.	7.2	Jeff Van Camp	(311-544-16)	2006-10
5.	6.4	Jaquez Johnson	(100-165-5)	2013
6.	6.1	Graham Wilbert	(416-704-22)	
7.	5.9	Garrett Jahn	(63-144-6)	2001-02
8.	5.9	Sean Clayton	(117-227-11)	
9.	5.5	David Kooi	(22-43-0)	2008-11
10.	5.1	Greg Hankerson	(41-83-3)	2013
Ave	rage va	rds/completion (minimun	20 attemnts)	
	14.2	Jared Allen		2001 04
1.			(570-1003-30)	
2.	13.5	Garrett Jahn	(63-144-6)	2001-02
3.	13.5	Danny Embick	(190-338-15)	2003-05
4.	13.2	Rusty Smith	(768-1361-36)	
5.	12.6	Jeff Van Camp	(311-544-16)	
6.	11.4	Sean Clayton	(117-227-11)	2005-07
7.	10.8	David Kooi	(22-43-0)	2008-11
8.	10.6	Jaquez Johnson	(100-165-5)	2013
9.	10.4	Graham Wilbert	(416-704-22)	2009-12
10.	10.3	Greg Hankerson	(41-83-3)	2013
		8	· · ·	
Dec	cina vor	dalaama (minimum E aan		
		ds/game (minimum 5 gan		2005.00
1.	sing yar 224.7	ds/game (minimum 5 gan Rusty Smith	nes) (45 games)	2005-09
1.	224.7	Rusty Smith	(45 games)	
1. 2.	224.7 172.8	Rusty Smith Graham Wilbert	(45 games) (25 games)	2009-12
1. 2. 3.	224.7 172.8 172.3	Rusty Smith Graham Wilbert Jared Allen	(45 games) (25 games) (47 games)	2009-12 2001-04
1. 2. 3. 4.	224.7 172.8 172.3 151.4	Rusty Smith Graham Wilbert Jared Allen Jaquez Johnson	(45 games) (25 games) (47 games) (7 games)	2009-12 2001-04 2013
1. 2. 3.	224.7 172.8 172.3	Rusty Smith Graham Wilbert Jared Allen	(45 games) (25 games) (47 games)	2009-12 2001-04
1. 2. 3. 4. 5.	224.7 172.8 172.3 151.4 134.7	Rusty Smith Graham Wilbert Jared Allen Jaquez Johnson Jeff Van Camp	(45 games) (25 games) (47 games) (7 games) (29 games)	2009-12 2001-04 2013 2006-10
1. 2. 3. 4.	224.7 172.8 172.3 151.4	Rusty Smith Graham Wilbert Jared Allen Jaquez Johnson	(45 games) (25 games) (47 games) (7 games)	2009-12 2001-04 2013
1. 2. 3. 4. 5. 6.	224.7 172.8 172.3 151.4 134.7 84.4	Rusty Smith Graham Wilbert Jared Allen Jaquez Johnson Jeff Van Camp Greg Hankerson	(45 games) (25 games) (47 games) (7 games) (29 games)	2009-12 2001-04 2013 2006-10
1. 2. 3. 4. 5. 6. Pas	224.7 172.8 172.3 151.4 134.7 84.4 s recept	Rusty Smith Graham Wilbert Jared Allen Jaquez Johnson Jeff Van Camp Greg Hankerson ion yards	(45 games) (25 games) (47 games) (7 games) (29 games)	2009-12 2001-04 2013 2006-10 2013
1. 2. 3. 4. 5. 6. Pas 1.	224.7 172.8 172.3 151.4 134.7 84.4	Rusty Smith Graham Wilbert Jared Allen Jaquez Johnson Jeff Van Camp Greg Hankerson ion yards Cortez Gent (162-2491)	(45 games) (25 games) (47 games) (7 games) (29 games) (5 games)	2009-12 2001-04 2013 2006-10 2013 2005-09
1. 2. 3. 4. 5. 6. Pas 1.	224.7 172.8 172.3 151.4 134.7 84.4 s recept 2491	Rusty Smith Graham Wilbert Jared Allen Jaquez Johnson Jeff Van Camp Greg Hankerson ion yards Cortez Gent (162-2491)	(45 games) (25 games) (47 games) (7 games) (29 games) (5 games)	2009-12 2001-04 2013 2006-10 2013 2005-09
1. 2. 3. 4. 5. 6. Pas 1. 2.	224.7 172.8 172.3 151.4 134.7 84.4 s recept 2491 2071	Rusty Smith Graham Wilbert Jared Allen Jaquez Johnson Jeff Van Camp Greg Hankerson ion yards Cortez Gent (162-2491) Crissinger-Hill (136-2071)	(45 games) (25 games) (47 games) (7 games) (29 games) (5 games)	2009-12 2001-04 2013 2006-10 2013 2005-09 2001,03-04
1. 2. 3. 4. 5. 6. Pas 1. 2. 3.	224.7 172.8 172.3 151.4 134.7 84.4 s recept 2491 2071 1992	Rusty Smith Graham Wilbert Jared Allen Jaquez Johnson Jeff Van Camp Greg Hankerson ion yards Cortez Gent (162-2491) Crissinger-Hill (136-2071) Lester Jean (146-1992)	(45 games) (25 games) (47 games) (7 games) (29 games) (5 games)	2009-12 2001-04 2013 2006-10 2013 2005-09 2001,03-04 2007-10
1. 2. 3. 4. 5. 6. Pas 1. 2. 3. 4.	224.7 172.8 172.3 151.4 134.7 84.4 s recept 2491 2071 1992 1745	Rusty Smith Graham Wilbert Jared Allen Jaquez Johnson Jeff Van Camp Greg Hankerson ion yards Cortez Gent (162-2491) Crissinger-Hill (136-2071) Lester Jean (146-1992) Jason Harmon (138-1745)	(45 games) (25 games) (47 games) (7 games) (29 games) (5 games)	2009-12 2001-04 2013 2006-10 2013 2005-09 2001,03-04 2007-10 2005-07,09
1. 2. 3. 4. 5. 6. Pas 1. 2. 3.	224.7 172.8 172.3 151.4 134.7 84.4 s recept 2491 2071 1992	Rusty Smith Graham Wilbert Jared Allen Jaquez Johnson Jeff Van Camp Greg Hankerson ion yards Cortez Gent (162-2491) Crissinger-Hill (136-2071) Lester Jean (146-1992)	(45 games) (25 games) (47 games) (7 games) (29 games) (5 games)	2009-12 2001-04 2013 2006-10 2013 2005-09 2001,03-04 2007-10
1. 2. 3. 4. 5. 6. Pas 1. 2. 3. 4.	224.7 172.8 172.3 151.4 134.7 84.4 s recept 2491 2071 1992 1745	Rusty Smith Graham Wilbert Jared Allen Jaquez Johnson Jeff Van Camp Greg Hankerson ion yards Cortez Gent (162-2491) Crissinger-Hill (136-2071) Lester Jean (146-1992) Jason Harmon (138-1745)	(45 games) (25 games) (47 games) (7 games) (29 games) (5 games)	2009-12 2001-04 2013 2006-10 2013 2005-09 2001,03-04 2007-10 2005-07,09

7. 8.							
	1540	Brittney Tellis (92-1540))	2001-04	3.	6.07	Dann
	1399	Roosevelt Bynes (74-13		2003-04	4.	5.81	Jeff V
o. 9.	1392	Larry Taylor (89-1392)		2003-04	5 .		
					5.	5.39	Jaqu
10.	1391	William Dukes (100-13	391)	2011-13			
						purpos	•
	s recep			••••	1.	3838	Alfre
1.	162	Cortez Gent (162-2491))	2005-09	2.	3498	D. Ec
2.	146	Lester Jean (146-1992)		2007-10			
3.	138	Jason Harmon (138-174		2005-07,09	All	purpos	
4.	136	Crissinger-Hill (136-20		2001,03-04	1.	97.2	D. Ec
5.	100	William Dukes (100-13	391)	2011-13	2.	85.1	Anth
	100	Jamari Grant (100-1208	3)	2005-09	3.	80.0	Alfre
					4.	74.0	Jona
Pas	s recep	tion TDs					
1.	20 -	Cortez Gent	2005-09		To	tal poin	ts scor
2.	15	Lester Jean	2007-10		1.	231	Mark
3.	14	Crissinger-Hill	2001,03-04		2.	216	Warl
4.	13	Roosevelt Bynes	2003-04				
	13	Jason Harmon	2005-07,09		Τοι	uchdow	ns sco
5.	12	Chris Bonner	2005-09		1.	31	Alfre
<i>5</i> . 7.	10	Willie Rose	2005-09		2.	25	Doug
/.	10	Thomas Parker	2003-09	5	2.	23	Doug
n		Nexon Dorvilus		5	БА	Thisles	mada
9.	9		2009-13			T kicks	
	9	Larry Taylor	2001-04		1.	102	Mark
					2.	99	Warl
	· ·	ards/catch (minimum 5			3.	62	Ross
1.	18.91	Roosevelt Bynes	(74-1399)	2003-04	4.	39	Mitc
2.	18.66	Thomas Parker	(83-1549)	2001-05			
3.	17.11	Chris Bonner	(93-1591)	2005-09	PA	T kicks	attem
4.	16.74	Brittney Tellis	(92-1540)	2001-04	1.	112	Mark
5.	16.30	Frantz Simeon	(53-864)	2005-06	2.	106	Warl
6.	15.74	Rob Housler	(78-1228)	2006-10	3.	70	Ross
7.	15.67	Lucky Whitehead	(6-94)	2013	4.	42	Mitc
8.	15.64	Larry Taylor	(89-1392)	2001-04			
9.	15.52	Jenson Stoshak	(33-512)	2012-13	PA	T kick	pct (m
		0	()		1.	100.0	Andy
Rec	entions	s/game (minimum 5 gam	nes)		2.	95.8	Vinn
1.	4.86	Crissinger-Hill	(28 games)	2001,03-04	3.	93.4	Warl
2.	4.44	Daniel McKinney	(18 games)	2012-13	4 .	92.9	Mitc
2. 3.	3.68	Cortez Gent	(44 games)	2005-09		92.9	Dani
	3.33	William Dukes	(30 games)	2003-09 2011-13		92.9	Dam
+.	3.33	william Dukes	(30 games)	2011-13	Eio	ld goals	mada
n 4		aa waxda			гіе	iu goais	
		ise yards				12	Mont
	0777	Director Con 141 (1 477 077	7)	2005 00	1.	43	Mark
1.	9777	Rusty Smith (1476-977		2005-09	1. 2.	39	Warl
1. 2.	7684	Jared Allen (1264-7684)	2001-04	1. 2. 3.	39 17	Warle Ross
1. 2. 3.	7684 4238	Jared Allen (1264-7684 Graham Wilbert (799-4) 238)	2001-04 2009-12	1. 2.	39	Warl
1. 2. 3. 4.	7684 4238 3728	Jared Allen (1264-7684 Graham Wilbert (799-4 Jeff Van Camp (642-37) 238) 28)	2001-04 2009-12 2006-10	1. 2. 3. 4.	39 17 13	Warl Ross Mitc
1. 2. 3. 4. 5.	7684 4238 3728 3529	Jared Allen (1264-7684 Graham Wilbert (799-4 Jeff Van Camp (642-37 Alfred Morris (733-352) 238) 28) 9)	2001-04 2009-12 2006-10 2007-11	1. 2. 3. 4. Fie	39 17 13 Id goals	Warl Ross Mitc
1. 2. 3. 4. 5. 6.	7684 4238 3728 3529 3069	Jared Allen (1264-7684 Graham Wilbert (799-4 Jeff Van Camp (642-37 Alfred Morris (733-352 Charles Pierre (683-306) 238) 28) 9) 9)	2001-04 2009-12 2006-10 2007-11 2004-08	1. 2. 3. 4. Fie 1.	39 17 13 Id goals 59	Warl Ross Mitc s attem Mark
1. 2. 3. 4. 5. 6. 7.	7684 4238 3728 3529 3069 2805	Jared Allen (1264-7684 Graham Wilbert (799-4 Jeff Van Camp (642-37 Alfred Morris (733-352 Charles Pierre (683-306 Danny Embick (462-28) 238) 28) 9) 99) 05)	2001-04 2009-12 2006-10 2007-11 2004-08 2003-05	1. 2. 3. 4. Fie 1. 2.	39 17 13 Id goals 59 57	Warle Ross Mitc s attem Mark Warle
1. 2. 3. 4. 5. 6. 7.	7684 4238 3728 3529 3069	Jared Allen (1264-7684 Graham Wilbert (799-4 Jeff Van Camp (642-37 Alfred Morris (733-352 Charles Pierre (683-306) 238) 28) 9) 99) 05)	2001-04 2009-12 2006-10 2007-11 2004-08	1. 2. 3. 4. Fie 1.	39 17 13 Id goals 59	Warl Ross Mitc s attem Mark Warl Ross
1. 2. 3. 4. 5. 5. 7. 8.	7684 4238 3728 3529 3069 2805	Jared Allen (1264-7684 Graham Wilbert (799-4 Jeff Van Camp (642-37 Alfred Morris (733-352 Charles Pierre (683-306 Danny Embick (462-28) 238) 28) 9) 99) 05))	2001-04 2009-12 2006-10 2007-11 2004-08 2003-05	1. 2. 3. 4. Fie 1. 2.	39 17 13 Id goals 59 57	Warle Ross Mitc s attem Mark Warle
1. 2. 3. 4. 5. 5. 7. 3. 9.	7684 4238 3728 3529 3069 2805 1981	Jared Allen (1264-7684 Graham Wilbert (799-4 Jeff Van Camp (642-37 Alfred Morris (733-352 Charles Pierre (683-306 Danny Embick (462-28 Doug Parker (519-1981 Sean Clayton (322-159) 238) 28) 9) 59) 05)) 7)	2001-04 2009-12 2006-10 2007-11 2004-08 2003-05 2001,03-04	1. 2. 3. 4. Fie 1. 2.	39 17 13 Id goals 59 57 26	Warl Ross Mitc s attem Mark Warl Ross
1. 2. 3. 4. 5. 6. 7. 8. 9.	7684 4238 3728 3529 3069 2805 1981 1597	Jared Allen (1264-7684 Graham Wilbert (799-4 Jeff Van Camp (642-37 Alfred Morris (733-352 Charles Pierre (683-306 Danny Embick (462-28 Doug Parker (519-1981) 238) 28) 9) 59) 05)) 7)	2001-04 2009-12 2006-10 2007-11 2004-08 2003-05 2001,03-04 2005-07	1. 2. 3. 4. Fie 1. 2. 3.	39 17 13 Id goals 59 57 26 26 26	Warl Ross Mitc s attem Mark Warl Ross Mitc
1. 2. 3. 4. 5. 6. 7. 8. 9. 10.	7684 4238 3728 3529 3069 2805 1981 1597 1406	Jared Allen (1264-7684 Graham Wilbert (799-4 Jeff Van Camp (642-37 Alfred Morris (733-352 Charles Pierre (683-306 Danny Embick (462-28 Doug Parker (519-1981 Sean Clayton (322-159) Jaquez Johnson (261- 1)) 238) 28) 9) 59) 05)) 7)	2001-04 2009-12 2006-10 2007-11 2004-08 2003-05 2001,03-04 2005-07	1. 2. 3. 4. Fie 1. 2. 3. Fie	39 17 13 14 goals 59 57 26 26 26 26	Warl Ross Mitc s attem Mark Warl Ross Mitc pct (m
1. 2. 3. 4. 5. 5. 6. 7. 8. 9. TD :	7684 4238 3728 3529 3069 2805 1981 1597 1406 s respon	Jared Allen (1264-7684 Graham Wilbert (799-4 Jeff Van Camp (642-37 Alfred Morris (733-352 Charles Pierre (683-306 Danny Embick (462-28 Doug Parker (519-1981 Sean Clayton (322-159' Jaquez Johnson (261- 1) nsible for) 238) 28) 9) 99) 05)) 7) 1406)	2001-04 2009-12 2006-10 2007-11 2004-08 2003-05 2001,03-04 2005-07	1. 2. 3. 4. Fie 1. 2. 3. Fie 1.	39 17 13 14 goals 59 57 26 26 26 26 26 26 26 26 	Warl Ross Mitc s attem Mark Warl Ross Mitc pct (m Mark
1. 2. 3. 4. 5. 6. 7. 8. 9. 10. TD : 1.	7684 4238 3728 3529 3069 2805 1981 1597 1406 s respon 81	Jared Allen (1264-7684 Graham Wilbert (799-4 Jeff Van Camp (642-37 Alfred Morris (733-352 Charles Pierre (683-306 Danny Embick (462-28 Doug Parker (519-1981 Sean Clayton (322-159' Jaquez Johnson (261- 1) nsible for Rusty Smith) 238) 28) 9) 99) 05)) 7) 1406) 2005-09	2001-04 2009-12 2006-10 2007-11 2004-08 2003-05 2001,03-04 2005-07	1. 2. 3. 4. Fie 1. 2. 3. Fie 1. 2.	39 17 13 14 goals 59 57 26 26 26 26 26 26 26 26 	Warld Ross Mitcl s attem Mark Warld Ross Mitcl pct (m Mark Warld
1. 2. 3. 4. 5. 6. 7. 8. 9. 10. TD : 1.	7684 4238 3728 3529 3069 2805 1981 1597 1406 s respon	Jared Allen (1264-7684 Graham Wilbert (799-4 Jeff Van Camp (642-37 Alfred Morris (733-352 Charles Pierre (683-306 Danny Embick (462-28 Doug Parker (519-1981 Sean Clayton (322-159' Jaquez Johnson (261- 1) nsible for) 238) 28) 9) 99) 05)) 7) 1406)	2001-04 2009-12 2006-10 2007-11 2004-08 2003-05 2001,03-04 2005-07	1. 2. 3. 4. Fie 1. 2. 3. Fie 1. 2. 3.	39 17 13 eld goals 59 57 26 26 26 eld goal 72.9 68.4 65.4	Warld Ross Mitcl s attem Mark Warld Ross Mitcl pct (m Mark Warld Ross
1. 2. 3. 4. 5. 6. 7. 8. 9. 10. TD 1. 2.	7684 4238 3728 3529 3069 2805 1981 1597 1406 s respon 81 55	Jared Allen (1264-7684 Graham Wilbert (799-4 Jeff Van Camp (642-37 Alfred Morris (733-352 Charles Pierre (683-306 Danny Embick (462-28 Doug Parker (519-1981 Sean Clayton (322-159' Jaquez Johnson (261-1 nsible for Rusty Smith Jared Allen) 238) 28) 9) 99) 05)) 7) 1406) 2005-09 2001-04	2001-04 2009-12 2006-10 2007-11 2004-08 2003-05 2001,03-04 2005-07	1. 2. 3. 4. Fie 1. 2. 3. Fie 1. 2. 3. 4.	39 17 13 eld goals 59 57 26 26 26 eld goal 72.9 68.4 65.4 61.5	Warld Ross Mitcl s attem Mark Warld Ross Mitcl pct (m Mark Warld Ross Vinn
1. 2. 3. 4. 5. 5. 7. 3. 7. 3. 7. 8. 7. 8. 7. 8. 7. 8. 7. 8. 7. 8. 7. 8. 7. 8. 7. 8. 7. 7. 8. 7. 8. 7. 7. 8. 7. 7. 8. 7. 7. 8. 7. 7. 8. 7. 7. 7. 8. 7. 7. 7. 7. 7. 7. 7. 7. 7. 7. 7. 7. 7.	7684 4238 3728 3529 3069 2805 1981 1597 1406 s respon 81 55 cal offen	Jared Allen (1264-7684 Graham Wilbert (799-4 Jeff Van Camp (642-37 Alfred Morris (733-352 Charles Pierre (683-306 Danny Embick (462-28 Doug Parker (519-1981 Sean Clayton (322-159' Jaquez Johnson (261-1 nsible for Rusty Smith Jared Allen nse/game (minimum 5 ga) 238) 28) 9) 99) 05)) 7) 1406) 2005-09 2001-04 ames)	2001-04 2009-12 2006-10 2007-11 2004-08 2003-05 2001,03-04 2005-07 2013	1. 2. 3. 4. Fie 1. 2. 3. Fie 1. 2. 3.	39 17 13 eld goals 59 57 26 26 26 eld goal 72.9 68.4 65.4	Warld Ross Mitcl s attem Mark Warld Ross Mitcl pct (m Mark Warld Ross
2. 3. 4. 5. 5. 7. 3. 7. 3. 7. 1. 7. 1. 7. 1. 7. 1. 7. 1. 7. 7. 1. 7. 7. 7. 7. 7. 7. 7. 7. 7. 7. 7. 7. 7.	7684 4238 3728 3529 3069 2805 1981 1597 1406 s respon 81 55 cal offen 217.3	Jared Allen (1264-7684 Graham Wilbert (799-4 Jeff Van Camp (642-37 Alfred Morris (733-352 Charles Pierre (683-306 Danny Embick (462-28 Doug Parker (519-1981 Sean Clayton (322-159' Jaquez Johnson (261-1 nsible for Rusty Smith Jared Allen nse/game (minimum 5 ga Rusty Smith) 238) 28) 9) 99) 05)) 7) 1406) 2005-09 2001-04 ames) (45 games)	2001-04 2009-12 2006-10 2007-11 2004-08 2003-05 2001,03-04 2005-07 2013	1. 2. 3. 4. Fie 1. 2. 3. Fie 1. 2. 3. Fie 1. 2. 3. Fie 5.	39 17 13 14 goals 59 57 26 26 26 26 26 26 26 26 	Warl Ross Mitc s attem Mark Warl Ross Mitc Pct (m Mark Warl Ross Vinn Mitc
1. 2. 3. 4. 5. 5. 5. 7. 3. 3. 9. 10. FD 1. 2. Fot 1.	7684 4238 3728 3529 3069 2805 1981 1597 1406 s respon 81 55 cal offen	Jared Allen (1264-7684 Graham Wilbert (799-4 Jeff Van Camp (642-37 Alfred Morris (733-352 Charles Pierre (683-306 Danny Embick (462-28 Doug Parker (519-1981 Sean Clayton (322-159' Jaquez Johnson (261-1 nsible for Rusty Smith Jared Allen nse/game (minimum 5 ga) 238) 28) 9) 99) 05)) 7) 1406) 2005-09 2001-04 ames)	2001-04 2009-12 2006-10 2007-11 2004-08 2003-05 2001,03-04 2005-07 2013	1. 2. 3. 4. Fie 1. 2. 3. Fie 1. 2. 3. Fie 1. 2. 3. 4. 5. Pun	39 17 13 26 26 26 26 26 26 26 26 26 26 26 26 26	Warld Ross Mitcl s attem Mark Warld Ross Mitcl Pct (m Mark Warld Ross Vinn Mitcl s
1. 2. 3. 4. 5. 5. 7. 8. 7. 8. 9. 10. FD 1. 2. Fot 1. 2.	7684 4238 3728 3529 3069 2805 1981 1597 1406 s respon 81 55 cal offen 217.3 200.9	Jared Allen (1264-7684 Graham Wilbert (799-4 Jeff Van Camp (642-37 Alfred Morris (733-352 Charles Pierre (683-306 Danny Embick (462-28 Doug Parker (519-1981 Sean Clayton (322-159' Jaquez Johnson (261-1 nsible for Rusty Smith Jared Allen nse/game (minimum 5 ga Rusty Smith Jaquez Johnson) 238) 28) 9) 99) 05)) 7) 1406) 2005-09 2001-04 ames) (45 games) (7 games)	2001-04 2009-12 2006-10 2007-11 2004-08 2003-05 2001,03-04 2005-07 2013	1. 2. 3. 4. Fie 1. 2. 3. Fie 1. 2. 3. Fie 1. 2. 3. 4. 5. Pun 1. 1.	39 17 13 14 goals 59 57 26 26 26 26 26 26 26 26 26 26 26 26 26	Warl Ross Mitcl s attem Mark Warl Ross Mitcl Pct (m Mark Warl Ross Vinn Mitcl s Mick
1. 2. 3. 4. 5. 6. 7. 8. 9. 10. TD 1. 2. Tot 1. 2. Tot	7684 4238 3728 3529 3069 2805 1981 1597 1406 s respon 81 55 cal offen 217.3 200.9 cal offen	Jared Allen (1264-7684 Graham Wilbert (799-4 Jeff Van Camp (642-37 Alfred Morris (733-352 Charles Pierre (683-306 Danny Embick (462-28 Doug Parker (519-1981 Sean Clayton (322-159' Jaquez Johnson (261-1 nsible for Rusty Smith Jared Allen nse/game (minimum 5 ga Rusty Smith Jaquez Johnson nse/play (minimum 50 pl) 238) 28) 9) 99) 05)) 7) 1406) 2005-09 2001-04 ames) (45 games) (7 games) lays)	2001-04 2009-12 2006-10 2007-11 2004-08 2003-05 2001,03-04 2005-07 2013 2005-09 2013	1. 2. 3. 4. Fie 1. 2. 3. 4. 5. Pun 1. 2. 3. 4. 5. Pun 1. 2. 3. 4. 5. Pun 1. 2. 4. 5. Pun 1. 2. 4. 5. 9. Pun 1. 2. 9. 9. 9. 9. 9. 9. 9. 9. 9. 9. 9. 9. 9.	39 17 13 14 goals 59 57 26 26 26 26 26 26 26 26 26 26 26 20 30 4 57, 26 26 26 26 30 4 57, 26 26 26 20 30 57 26 26 26 26 30 57 26 26 26 30 57 26 26 26 30 57 26 26 26 26 30 57 26 26 26 30 57 26 26 26 30 57 26 26 26 30 57 26 26 26 30 57 26 26 26 26 30 57 26 26 26 26 26 30 57 26 26 26 26 30 57 26 26 26 26 26 26 26 26 26 26 26 26 26	Warl Ross Mitcl s attem Mark Warl Ross Mitcl Pct (m Mark Warl Ross Vinn Mitcl s Mick Andy
1. 2. 3. 4. 5. 6. 7. 8. 9. 10. TD 1. 2. Tot 1. 2.	7684 4238 3728 3529 3069 2805 1981 1597 1406 s respon 81 55 cal offen 217.3 200.9	Jared Allen (1264-7684 Graham Wilbert (799-4 Jeff Van Camp (642-37 Alfred Morris (733-352 Charles Pierre (683-306 Danny Embick (462-28 Doug Parker (519-1981 Sean Clayton (322-159' Jaquez Johnson (261-1 nsible for Rusty Smith Jared Allen nse/game (minimum 5 ga Rusty Smith Jaquez Johnson) 238) 28) 9) 99) 05)) 7) 1406) 2005-09 2001-04 ames) (45 games) (7 games)	2001-04 2009-12 2006-10 2007-11 2004-08 2003-05 2001,03-04 2005-07 2013	1. 2. 3. 4. Fie 1. 2. 3. Fie 1. 2. 3. Fie 1. 2. 3. 4. 5. Pun 1. 1.	39 17 13 14 goals 59 57 26 26 26 26 26 26 26 26 26 26 26 26 26	Warl Ross Mitcl s attem Mark Warl Ross Mitcl Pct (m Mark Warl Ross Vinn Mitcl s Mick

3.	6.07	Danny Embick	(462-2805)	2003-05
4.	5.81	Jeff Van Camp	(642-3728)	2006-10
5.	5.39	Jaquez Johnson	(261-1406)	2013
			· · · · ·	
All	purpose	e yards		
1.	3838	Alfred Morris	2007-11	
2.	3498	D. Edgecomb	2005,07-08	
			_ 、	
		yards/game (minimum 5		2 005 0 5 00
1.	97.2	D. Edgecomb	(36 games)	2005,07-08
2.	85.1	Anthony Jackson	(38 games)	2001-04
3. 4.	80.0 74.0	Alfred Morris	(48 games)	2007-11
4.	/4.0	Jonathan Wallace	(18 games)	2012-13
Tot	al nointe	s scored		
1.	231	Mark Myers (102 PAT, 43	3 FG)	2001-04
2.	216	Warley Leroy (99 PAT, 3		2005-08
			,)	
Tou	ichdown	is scored		
1.	31	Alfred Morris (27 rush, 4	rcv)	2007-11
2.	25	Doug Parker (21 rush, 4 re	ev)	2001,03-04
	F kicks 1		• • • • • •	
1.	102	Mark Myers (102-112)	2001-04	
2.	99	Warley Leroy (99-106)	2005-08	
3.	62 30	Ross Gornall (62-70)	2008-10	
4.	39	Mitch Anderson (39-42)	2012-15	
РА	F kicks	attempted		
1.	112	Mark Myers (102-112)	2001-04	
2.	106	Warley Leroy (99-106)	2005-08	
<i>2</i> . 3.	70	Ross Gornall (62-70)	2008-10	
4.	42	Mitch Anderson (39-42)		
PA'	Г kick p	ct (minimum 5 attempts)		
1.	100.0	Andy Rosas	(13-13)	2001-03
2.	95.8	Vinny Zaccario	(23-24)	2010-12
3.	93.4	Warley Leroy	(99-106)	2005-08
4.	92.9	Mitch Anderson	(39-42)	2012-13
	92.9	Daniel Kennard	(13-14)	2005
T * 1		,		
	d goals		2001 04	
1. 2.	43 39	Mark Myers (43-59) Warley Leroy (39-57)	2001-04 2005-08	
2. 3.	39 17	Ross Gornall (17-26)	2003-08	
4 .	13	Mitch Anderson (13-26)		
Fiel	d goals	attempted		
1.	59	Mark Myers (43-59)	2001-04	
2.	57	Warley Leroy (39-57)	2005-08	
3.	26	Ross Gornall (17-26)	2008-10	
	26	Mitch Anderson (13-26)	2012-13	
T * 1		· · · · · · · · · · · · · · · · · · ·		
		oct (minimum 5 attempts)		2001 04
1. 2.	72.9 68.4	Mark Myers Warley Leroy	(43-59) (39-57)	2001-04 2005-08
2. 3.	65.4	Ross Gornall	(39-37) (17-26)	2003-08
<i>3</i> . 4.	61.5	Vinny Zaccario	(8-13)	2010-12
ч. 5.	50.0	Mitch Anderson	(13-26)	2010-12 2012-13
	2000		()	
Pun	t yards			
1.	9127	Mickey Groody (217-912	7)	2007-11
2.	7713	Andy Rosas (199-7713)		2001-03
3.	5143	Mike Brown (128-5143)		2004-05
4.	4420	Sean Kelly (110-4420)		2012-13

1.		inte		
	nt atten 217	Mickey Groody (217-912	7)	2007-11
)	
2.	199	Andy Rosas (199-7713)		2001-03
3.	128	Mike Brown (128-5143)		2004-05
4.	110	Sean Kelly (110-4420)		2012-13
Pu	nts had	blocked		
1.	9	Mickey Groody (217-912	27)	2007-11
2.	6	Andy Rosas (199-7713)		2001-03
		•		
Av	erage ya	ards/punt (minimum 5 att	tempts)	
1.	42.06	Mickey Groody	(217-9127)	2007-11
2.	40.18	Sean Kelly	(110-4420)	2012-13
Pu		n yards		
1.	739	Brittney Tellis (78-739)	2001-04	
2.	343	Tavious Polo (60-343)	2006-10	
3	319	Travis Jones (40-319)		
	201	Frantz Simeon (15-201)		
	173	Matt Prudenti (30-173)		
6.	144	Robert Lohnes (20-144)	2012-13	
D				
	nt retur		2001.04	
1.	78	Brittney Tellis (78-739)		
2.	60	Tavious Polo (60-343)		
3.	40	Travis Jones (40-319)	2009-12	
4.	30	Matt Prudenti (30-173)	2001-03	
5.	20	Robert Lohnes (20-144)	2012-13	
		· · · · · · · · · · · · · · · · · · ·		
Pu	nt retur	n TDs		
1.	1	Todd Poitier	2001-02	
	1	Ertywn Henry	2003	
	1	Tyrone Higgins	2001-04	
	1	Casey McGahee	2001-04	
	1	Brittney Tellis	2002-00	
	1	Brittiney Tenns	2001-04	
Δv	erage v	ards/punt return (minimu	um 5 attemnts)	
1.			(15-201)	2005-06
2.			(78-739)	
	9.47	Brittney Tellis		2001-04
14		Troute Longe	(40-319)	2000-122
3.	7.97	Travis Jones		2009-12
3. 4.	7.97 7.20	Robert Lohnes	(20-144)	2009-12 2012-13
4.	7.20	Robert Lohnes		
4. Kio	7.20 ck retur	Robert Lohnes n yards		2012-13
4. Kio 1.	7.20 ck retur 1916	Robert Lohnes n yards D. Edgecomb (87-1916)		2012-13 2005,07-08
4. Kio 1. 2.	7.20 ck retur 1916 1907	Robert Lohnes n yards D. Edgecomb (87-1916) Willie Floyd (92-1907)	(20-144)	2012-13
4. Kio 1. 2.	7.20 ck retur 1916	Robert Lohnes n yards D. Edgecomb (87-1916)	(20-144)	2012-13 2005,07-08
4. Kio 1.	7.20 ck retur 1916 1907	Robert Lohnes n yards D. Edgecomb (87-1916) Willie Floyd (92-1907) Anthony Jackson (72-176	(20-144)	2012-13 2005,07-08 2006-11 2001-0 4
 Kio 1. 2. 3. 	7.20 ck retur 1916 1907 1762	Robert Lohnes n yards D. Edgecomb (87-1916) Willie Floyd (92-1907)	(20-144)	2012-13 2005,07-08 2006-11
 Kio 1. 2. 3. 4. 	7.20 ck retur 1916 1907 1762	Robert Lohnes n yards D. Edgecomb (87-1916) Willie Floyd (92-1907) Anthony Jackson (72-176 D'Joun Smith (34-718)	(20-144)	2012-13 2005,07-08 2006-11 2001-0 4
 Kio 1. 2. 3. 4. 	7.20 ck retur 1916 1907 1762 718	Robert Lohnes n yards D. Edgecomb (87-1916) Willie Floyd (92-1907) Anthony Jackson (72-176 D'Joun Smith (34-718)	(20-144)	2012-13 2005,07-08 2006-11 2001-0 4
 Kio 1. 2. 3. 4. Kio 1. 	7.20 ck retur 1916 1907 1762 718 ck retur 92	Robert Lohnes n yards D. Edgecomb (87-1916) Willie Floyd (92-1907) Anthony Jackson (72-176 D'Joun Smith (34-718) ns Willie Floyd (92-1907)	(20-144)	2012-13 2005,07-08 2006-11 2001-04 2011-13 2006-11
 Kio 1. 2. 3. 4. Kio 1. 2. 	7.20 ck retur 1916 1907 1762 718 ck retur 92 87	Robert Lohnes n yards D. Edgecomb (87-1916) Willie Floyd (92-1907) Anthony Jackson (72-176 D'Joun Smith (34-718) ns Willie Floyd (92-1907) D. Edgecomb (87-1916)	(20-144)	2012-13 2005,07-08 2006-11 2001-04 2011-13 2006-11 2005,07-08
 Kio 1. 2. 3. 4. Kio 1. 2. 3. 	7.20 ck retur 1916 1907 1762 718 ck retur 92 87 72	Robert Lohnes n yards D. Edgecomb (87-1916) Willie Floyd (92-1907) Anthony Jackson (72-176 D'Joun Smith (34-718) ns Willie Floyd (92-1907) D. Edgecomb (87-1916) Anthony Jackson (72-176)	(20-144)	2012-13 2005,07-08 2006-11 2001-04 2011-13 2006-11 2005,07-08 2001-04
 Kio 1. 2. 3. 4. Kio 1. 2. 	7.20 ck retur 1916 1907 1762 718 ck retur 92 87	Robert Lohnes n yards D. Edgecomb (87-1916) Willie Floyd (92-1907) Anthony Jackson (72-176 D'Joun Smith (34-718) ns Willie Floyd (92-1907) D. Edgecomb (87-1916)	(20-144)	2012-13 2005,07-08 2006-11 2001-04 2011-13 2006-11 2005,07-08
 Kio 1. 2. 3. 4. Kio 1. 2. 3. 4. 	7.20 ck retur 1916 1907 1762 718 ck retur 92 87 72 34	Robert Lohnes n yards D. Edgecomb (87-1916) Willie Floyd (92-1907) Anthony Jackson (72-176 D'Joun Smith (34-718) ns Willie Floyd (92-1907) D. Edgecomb (87-1916) Anthony Jackson (72-176 D'Joun Smith (34-718)	(20-144) 52) 52)	2012-13 2005,07-08 2006-11 2001-04 2011-13 2006-11 2005,07-08 2001-04
 Kia 2. 3. 4. Kia 1. 2. 3. 4. Avo 	7.20 ck retur 1916 1907 1762 718 ck retur 92 87 72 34 erage ya	Robert Lohnes n yards D. Edgecomb (87-1916) Willie Floyd (92-1907) Anthony Jackson (72-176 D'Joun Smith (34-718) ms Willie Floyd (92-1907) D. Edgecomb (87-1916) Anthony Jackson (72-176 D'Joun Smith (34-718) anthony Jackson (72-176 D'Joun Smith (34-718)	(20-144) 52) 52) m 5 attempts)	2012-13 2005,07-08 2006-11 2001-04 2011-13 2006-11 2005,07-08 2001-04 2011-13
 Kia 2. 3. 4. Kia 1. 2. 3. 4. Avv 1. 	7.20 ck retur 1916 1907 1762 718 ck retur 92 87 72 34 erage y: 24.47	Robert Lohnes n yards D. Edgecomb (87-1916) Willie Floyd (92-1907) Anthony Jackson (72-176 D'Joun Smith (34-718) ms Willie Floyd (92-1907) D. Edgecomb (87-1916) Anthony Jackson (72-176 D'Joun Smith (34-718) ards/kick return (minimu Anthony Jackson	(20-144) (52) (52) (72-1762)	2012-13 2005,07-08 2006-11 2001-04 2011-13 2006-11 2005,07-08 2001-04 2011-13 2001-04
 Kia 2. 3. 4. Kia 1. 2. 3. 4. Avolution 	7.20 ck retur 1916 1907 1762 718 ck retur 92 87 72 34 erage ya 24.47 22.64	Robert Lohnes n yards D. Edgecomb (87-1916) Willie Floyd (92-1907) Anthony Jackson (72-176 D'Joun Smith (34-718) ms Willie Floyd (92-1907) D. Edgecomb (87-1916) Anthony Jackson (72-176 D'Joun Smith (34-718) ards/kick return (minimu Anthony Jackson Avionne Rolle	(20-144) (52) (72-1762) (11-249)	2012-13 2005,07-08 2006-11 2001-04 2011-13 2006-11 2005,07-08 2001-04 2011-13 2001-04 2001-04 2007-09,11
 Kia 2. 3. 4. Kia 1. 2. 3. 4. 	7.20 ck retur 1916 1907 1762 718 ck retur 92 87 72 34 erage y: 24.47 22.64 22.02	Robert Lohnes n yards D. Edgecomb (87-1916) Willie Floyd (92-1907) Anthony Jackson (72-176 D'Joun Smith (34-718) ns Willie Floyd (92-1907) D. Edgecomb (87-1916) Anthony Jackson (72-176 D'Joun Smith (34-718) ards/kick return (minimu Anthony Jackson Avionne Rolle D. Edgecomb	(20-144) (52) (72-1762) (11-249) (87-1916)	2012-13 2005,07-08 2006-11 2001-04 2011-13 2006-11 2005,07-08 2001-04 2011-13 2001-04 2001-04 2007-09,11 2005,07-08
4. Kia 1. 2. 3. 4. Kia 1. 2. 3. 4. Avv 1. 2. 3. 4. Avv 1. 2. 3. 4.	7.20 ck retur 1916 1907 1762 718 ck retur 92 87 72 34 erage ya 24.47 22.64	Robert Lohnes n yards D. Edgecomb (87-1916) Willie Floyd (92-1907) Anthony Jackson (72-176 D'Joun Smith (34-718) ns Willie Floyd (92-1907) D. Edgecomb (87-1916) Anthony Jackson (72-176 D'Joun Smith (34-718) ards/kick return (minimu Anthony Jackson Avionne Rolle D. Edgecomb Larry Taylor	(20-144) (52) (52) (72-1762) (11-249) (87-1916) (14-304)	2012-13 2005,07-08 2006-11 2001-04 2011-13 2006-11 2005,07-08 2001-04 2011-13 2001-04 2007-09,11 2005,07-08 2001-04
 Kia 2. 3. 4. Kia 1. 2. 3. 4. 	7.20 ck retur 1916 1907 1762 718 ck retur 92 87 72 34 erage y: 24.47 22.64 22.02	Robert Lohnes n yards D. Edgecomb (87-1916) Willie Floyd (92-1907) Anthony Jackson (72-176 D'Joun Smith (34-718) ns Willie Floyd (92-1907) D. Edgecomb (87-1916) Anthony Jackson (72-176 D'Joun Smith (34-718) ards/kick return (minimu Anthony Jackson Avionne Rolle D. Edgecomb	(20-144) (52) (72-1762) (11-249) (87-1916)	2012-13 2005,07-08 2006-11 2001-04 2011-13 2006-11 2005,07-08 2001-04 2011-13 2001-04 2001-04 2007-09,11 2005,07-08
4. Kia 1. 2. 3. 4. Kia 1. 2. 3. 4. Avv 1. 2. 3. 4. Avv 1. 2. 3. 4.	7.20 ck retur 1916 1907 1762 718 ck retur 92 87 72 34 erage ya 24.47 22.64 22.02 21.71 21.70	Robert Lohnes n yards D. Edgecomb (87-1916) Willie Floyd (92-1907) Anthony Jackson (72-176 D'Joun Smith (34-718) ns Willie Floyd (92-1907) D. Edgecomb (87-1916) Anthony Jackson (72-176 D'Joun Smith (34-718) ards/kick return (minimu Anthony Jackson Avionne Rolle D. Edgecomb Larry Taylor	(20-144) (20-144) (52) (52) (52) (72-1762) (11-249) (87-1916) (14-304) (20-434)	2012-13 2005,07-08 2006-11 2001-04 2011-13 2006-11 2005,07-08 2001-04 2011-13 2001-04 2007-09,11 2005,07-08 2001-04 2001-04 2001-04 2001-04
4. Kia 1. 2. 3. 4. Kia 1. 2. 3. 4. Ave 1. 2. 3. 4. Ave 5. 6.	7.20 ck retur 1916 1907 1762 718 ck retur 92 87 72 34 erage ya 24.47 22.64 22.02 21.71 21.70 21.60	Robert Lohnes n yards D. Edgecomb (87-1916) Willie Floyd (92-1907) Anthony Jackson (72-176 D'Joun Smith (34-718) ns Willie Floyd (92-1907) D. Edgecomb (87-1916) Anthony Jackson (72-176 D'Joun Smith (34-718) ards/kick return (minimu Anthony Jackson Avionne Rolle D. Edgecomb Larry Taylor Kris Bartels Crevon LeBlanc	(20-144) (20-144) (52) (52) (72-1762) (11-249) (87-1916) (14-304) (20-434) (10-216)	2012-13 2005,07-08 2006-11 2001-04 2011-13 2006-11 2005,07-08 2001-04 2011-13 2001-04 2007-09,11 2005,07-08 2001-04 2001-04 2001-04 2001-04 2004-07 2012-13
4. Kia 1. 2. 3. 4. Kia 1. 2. 3. 4. Ave 1. 4. Ave 1. A	7.20 ck retur 1916 1907 1762 718 ck retur 92 87 72 34 erage y: 24.47 22.64 22.02 21.71 21.70 21.60 21.17	Robert Lohnes n yards D. Edgecomb (87-1916) Willie Floyd (92-1907) Anthony Jackson (72-176 D'Joun Smith (34-718) ns Willie Floyd (92-1907) D. Edgecomb (87-1916) Anthony Jackson (72-176 D'Joun Smith (34-718) ards/kick return (minimu Anthony Jackson Avionne Rolle D. Edgecomb Larry Taylor Kris Bartels Crevon LeBlanc Reggie Brown	(20-144) (20-144) (52) (52) (72-1762) (11-249) (87-1916) (14-304) (20-434) (10-216) (6-127)	2012-13 2005,07-08 2006-11 2001-04 2011-13 2006-11 2005,07-08 2001-04 2011-13 2001-04 2007-09,11 2005,07-08 2001-04 2007-09,11 2005,07-08 2001-04 200000000000000000000000000000000000
 Kio 1. 2. 3. 4. Kio 1. 2. 3. 4. 5. 6. 	7.20 ck retur 1916 1907 1762 718 ck retur 92 87 72 34 erage ya 24.47 22.64 22.02 21.71 21.70 21.60	Robert Lohnes n yards D. Edgecomb (87-1916) Willie Floyd (92-1907) Anthony Jackson (72-176 D'Joun Smith (34-718) ns Willie Floyd (92-1907) D. Edgecomb (87-1916) Anthony Jackson (72-176 D'Joun Smith (34-718) ards/kick return (minimu Anthony Jackson Avionne Rolle D. Edgecomb Larry Taylor Kris Bartels Crevon LeBlanc	(20-144) (20-144) (52) (52) (72-1762) (11-249) (87-1916) (14-304) (20-434) (10-216)	2012-13 2005,07-08 2006-11 2001-04 2011-13 2006-11 2005,07-08 2001-04 2011-13 2001-04 2007-09,11 2005,07-08 2001-04 2001-04 2001-04 2001-04 2004-07 2012-13
 Kia 1. 2. 3. 4. Kia 1. 2. 3. 4. Ava 1. 2. 3. 4. 5. 6. 7. 	7.20 ck retur 1916 1907 1762 718 ck retur 92 87 72 34 erage y: 24.47 22.64 22.02 21.71 21.70 21.60 21.17	Robert Lohnes n yards D. Edgecomb (87-1916) Willie Floyd (92-1907) Anthony Jackson (72-176 D'Joun Smith (34-718) ns Willie Floyd (92-1907) D. Edgecomb (87-1916) Anthony Jackson (72-176 D'Joun Smith (34-718) ards/kick return (minimu Anthony Jackson Avionne Rolle D. Edgecomb Larry Taylor Kris Bartels Crevon LeBlanc Reggie Brown	(20-144) (20-144) (52) (52) (72-1762) (11-249) (87-1916) (14-304) (20-434) (10-216) (6-127)	2012-13 2005,07-08 2006-11 2001-04 2011-13 2006-11 2005,07-08 2001-04 2011-13 2001-04 2007-09,11 2005,07-08 2001-04 2007-09,11 2005,07-08 2001-04 2001-04 2004-07 2012-13 2013

Interception return yards 386 Willie Hughley (15-386) 2002-05 1. 2. 235 Corey Small (13-235) 2004-08 142 3. Troy Pindell (7-142) 2002-06 131 4. Marcus Bartels (5-131) 2008-11 128 5. Kris Bartels (3-128) 2004-07 95 6. D'Joun Smith (5-95) 2011-13 Interceptions 1. 15 Willie Hughley (15-386) 2002-05 2. 13 Corey Small (13-235) 2004-08 3. 11 Tavious Polo (11-47) 2006-10 9 4. Taheem Acevedo (9-52) 2003-07 9 Quincy Skinner (9-41) 2002-05 7 6. Troy Pindell (7-142) 2002-06 7. 5 Marcus Bartels (5-131) 2008-11 5 D'Joun Smith (5-95) 2011-13 5 Keith Reaser (5-66) 2010-13 **Interception return TDs** 3 Willie Hughley 2002-05 1. 2. 2 Corey Small 2004-08 2 Kris Bartels 2004-07 **D'Joun Smith** 4. 1 2011-13 1 Treon Howard 2010-11 1 **Adarius Glanton** 2012-13 1 Troy Pindell 2002-06 B. Harstad 2009-12 1 **Tavious** Polo 2006-10 1 **Fumble return yards** 107 Taurian Osborne (2-107) 2001-02 1. 49 2. Johnnie Sloan (2-49) 2001-04 3. 34 M. Hancock (1-34) 2005-08 28 4. Josh Savidge (1-28) 2005-09 5. 25 Willie Hughley (1-25) 2002-05 22 6. Lee Pasick (2-22) 2001-03 7. 12 Frantz Joseph (1-12) 2006-08 8. 10 Cory Henry (1-10) 2010-13 10 Casey McGahee (1-10) 2002-06 10.9 Keith Reaser (1-9) 2010-13 **Fumble returns** 2 Johnnie Sloan (2-49) 2001-04 1. 2 Lee Pasick (2-22) 2001-03 Taurian Osborne (1-107) 2001-02 3. 1 2005-08 1 M. Hancock (1-34) 2005-09 1 Josh Savidge (1-28)

The Most Mature Players

	in FBS		
Player	University	Pos	DOB
Nate Boyer	Texas	DS	32 years old
Brandon McCoy	UNT	DE	8/12/1985
Fred Lavulo	Nevada	OL	9/26/1985
Kelly Davison	UCF	OL	10/4/1985
Michael Kelley	UTEP	OL	11/25/1985
Paul Jones	Arkansas State	Punter	12/27/1985
Mustafa Johnson	FAU	С	6/15/1986
Scott Harding	Hawaii	WR	10/19/1986

Average age of FAU football players: 20.5

1	Willie Hughley (1-25)	2002-05				om sacks	
1	Frantz Joseph (1-12)	2006-08		1.	95	Ramon Rickards (12-7	
1	Casey McGahee (1-10)	2002-06		2.	87	William Gray (9-3/87)	
1	Cory Henry (1-10) Keith Reaser (1-9)	2010-13		3. 4.	83 59	Cory Henry (12-1/83 Randell Johnson (9-0	
1 1	Todd Poitier (1-7)	2010-13 2001-02		4.	39	Kanden Johnson (9-0	1139)
1	Mau. Johnson (1-7)	2001-02		Fu	mbles	forced	
1	M. Lockley $(1-4)$	2006-10		1.	8	C. Sincere	2004-07
1	Quentin Swain (1-3)	2002-03		2.	7	Quentin Swain	2002-03
1	Corey Small (1-0)	2004-08		3.	5	Chris Laskowski	2001-04
1	T. Mitchell (1-0)	2012		4.	4	Tyrone Higgins	2001-04
					4	Shomari Earls	2002-05
Fumble re	eturn TDs				4	Johnnie Sloan	2001-04
1. 1	Lee Pasick	2001-03			4	Randell Johnson	2010-13
1	Taurian Osborne	2001-02			4	Josh Pinnick	2003-07
1	Keith Reaser	2010-13		Б			
1	Quentin Swain	2002-03				recovered	2006 10
1 1	Cory Henry Johnnie Sloan	2010-13 2001-04		1.	6 6	Malik Eugene Frantz Joseph	2006-10 2006-08
1	Johnine Stoan	2001-04		3.	5	Kris Bartels	2000-08
Total tack	les			<i>4</i> .	4	Todd Poitier	2001-02
1. 346	Frantz Joseph (183-163)		2006-08		4	M. Lockley	2006-10
2. 297	Marcus Bartels (156-141		2008-11		4	Andrae Kirk	2011-13
3. 295	Chris Laskowski (170-12		2001-04				
				Pa	ss brea		
Unassistee				1.	38	Willie Hughley	2002-05
1. 183	Frantz Joseph (183-163)		2006-08	2.	20	Quincy Skinner	2002-05
2. 176	Corey Small (176-62)		2004-08	3.	19	Corey Small	2004-08
3. 170	Chris Laskowski (170-12	25)	2001-04	4.	17	D'Joun Smith	2011-13
Assisted ta	altlag			5. 6.	15 14	Cameron Rodgers Keith Reaser	2001-04
1. 163	Frantz Joseph (183-163)		2006-08	0.	14	Keitii Keaser	2010-13
1. 103 2. 141	Marcus Bartels (156-14)		2008-08	OI	3 hurri	es	
3. 130	C. Sincere (142-130)	.)	2003-11	1.	14	Kevin Cyrille	2008-11
4. 129	M. Lockley (105-129)		2006-10	2.	12	Cory Henry	2010-13
5. 125	Chris Laskowski (170-12	25)	2001-04	3.	8	Andrae Kirk	2011-13
6. 118	David Hinds (120-118)	,	2009-12	4.	7	Martin Wright	2010-13
7. 117	Andre Clark (134-117)		2004-08	5.	6	David Hinds	2009-12
8. 114	Andrae Kirk (89-114)		2011-13	6.	4	Brandin Bryant	2012-13
					4	E. Bradwell	2005-09
Tackles fo			2001.04		4	Jamere Johnson	2007-11
1. 30.5 2. 30.0	Johnnie Sloan (21-19/10 Chris Laskowski (26-8/1		2001-04 2001-04		4	Randell Johnson	2010-13
2. 30.0 3. 28.0	Randell Johnson (24-8/		2001-04 2010-13		4 4	Daniel Joseph Shomari Earls	2007-10 2002-05
4. 26.5	Kevin Cyrille (22-9/99)	103)	2010-13		4	Jarvis Givens	2002-05
4. 20.5 26.5	Ramon Rickards (21-11/	(120)	2001-04		4	Chris Laskowski	2007-11
6. 24.0	Frantz Joseph (17-14/56		2001 01		•		2001 01
7. 22.5	Tyrone Higgins (16-13/7		2001-04	Ble	ocked l	kicks	
22.5	Cory Henry (21-3/133)		2010-13	1.	5	M. Lockley	2006-10
				2.	2	Troy Pindell	2002-06
	m tackles for loss				2	Wilfred Rivera	2005-08
1. 133	Cory Henry (21-3/133)		2010-13		2	Quincy Skinner	2002-05
2. 120	Ramon Rickards (21-11/		2001-04		2	Ramon Rickards	2001-04
3. 117	Chris Laskowski (26-8/1		2001-04		2	Willie Hughley	2002-05
4. 110 5. 106	William Gray (17-4/110		2001-04		2	Austin Jensen	2007-10
5. 106 6. 103	Johnnie Sloan (21-19/10 Randell Johnson (24-8/		2001-04 2010-13				
0, 103	Manuch Johnson (24-8/	103)	2010-13				
Quarterba	ack sacks						
1. 15.5	Ramon Rickards (12-7/9	(5)	2001-04				
2. 12.5	Cory Henry (12-1/83)	/	2010-13				
3. 11.0	Johnnie Sloan (7-8/54)		2001-04				
4. 10.5	William Gray (9-3/87)		2001-04				
5. 9.5	Kevin Cyrille (8-3/54)		2008-11				
6. 9.0	Randell Johnson (9-0/5	9)	2010-13				

2001-04 2001-04 **2010-13 2010-13**

Талта	Name Dagarda			
	Game Records		2.4 4	at Minnesota ULM
Most ca		0 + 04 2002	Highog	t nagaing offician
1. 56	Texas State Univ.	Oct 04, 2003	1. 283.	t passing efficien 7 Siena Colleg
2. 55	C	Nov 15, 2003	1. 285. 2. 211.	U
	t yards rushing			4 1 00 1
		Nov 15, 2003 55 carries		otal offense plays
2. 276	at Flordia A&M	Oct 30,2004 42 carries	1. 92	MT Oct 31, 200
			2.88	ULM
-	average gain per rusl		Magte	tal offense word
1. 7.8		Sep 06, 200825-196		otal offense yard
2. 7.6	at FIU	Nov 24, 200730-228	1. 624	at Louisiana
Most ru	shing TDs scored		2. 591	at Flordia A&M
	Edward Waters	Nov 27, 2004		
2. 4		Nov 26, 2011	3. 580	Minnesota
4	Jacksonville	Oct 13, 2001		
	<i></i>		Highog	4 awara aa aa
-	sses attempted	0 / 27 2007	1. 9.2	t average gain po
	Louisiana-Monroe	Oct 27, 2007	1. 9.2 9.2	
	MT	Oct 31, 2009	9.2 3. 8.8	
	FIU	Nov 29, 2008	3. 0.0	at Louisiana
50	ULM	Sep 26, 2009	Most a	ll-purpose yards
Most ng	sses completed			at Louisiana
1. 35	_	Oct 27, 2007		at Flordia A&M
2. 30	ULM	Sep 26, 2009		
21 00	02	20p 20, 2003	Most a	ll-purpose attem
Highest	percentage passes con	npleted (10 passes)	1.77	at Louisiana-La
		Nov 15, 2003 12-13	77	Minnesota
	e e	Oct 18, 2003 19-24	3.76	Morris Brown C
			76	Texas State Uni
	ssing yards Minnesota	See 15, 2007	Most n	oints scored
	FIU	Sep 15, 2007 Nov 29, 2008	1. 57	FIU
2. 389	ГIU	100 29, 2008	2. 55	at FIU
Most no	saing yords goined no	r attempt (10 attempts)	2. <i>55</i> 3. 51	
-	at Louisiana	Oct 24, 2009 30-372	5. 51	at Louisiana
	Edward Waters	Nov 27, 2004 25-293	51	at Louisiana
2. 11./	Luwalu Waters	100 27, 2004 25-255	Most to	ouchdowns score
Most pa	ssing yards gained pe	r completion	1.8	at FIU
(5 comp		- compression	8	FIU
	Albany (NY)	Nov 17, 20015-126	3. 7	Siena College
	at Bethune-Cookman		7	Edward Waters
2. 22.7	ut Dethane Cookinan	100, 20, 2000, 201	7	at Louisiana
Most to	uchdown passes		7	UAB
1. 5	vs Memphis	Dec 21, 2007		
5	at FIU	Nov 24, 2007	Most p	unt returns
5	FIU	Nov 29, 2008	1.7	Morris Brown C
5	Minnesota	Sep 15, 2007	2.6	at WKU
		* ·	6	NT
Most pa	sses had intercepted		6	Edward Waters
1. 5	at FIU	Nov 26, 2005		

. 4 4	at Minnesota ULM	Sep 20, 2008 Sep 22, 2005
iahoa	t passing officiancy rati	*
	t passing efficiency ration	
	7 Siena College	Nov 15, 2003
211.8	3 vs Memphis	Dec 21, 2007
lost to	otal offense plays	
92	MT Oct 31, 2009	38 rush,54 pass
88	ULM Oct 27,	2007 33 rush,55 pass
Iost to	otal offense yards gaine	d
	at Louisiana	Oct 24, 2009
021	ut Douisiunu	252 rush,372 pass
501	at Flordia A&M	Oct 30,2003
571		4276 rush, 315 pass
580	Minnesota	Sep 15, 2007
500	IVIIIIIESOta	117 rush, 463 pass
		117 Iusii, 405 pass
-	t average gain per play	
9.2		Sep 06, 200860-554
9.2		Nov 24, 200762-571
8.8	at Louisiana	Oct 24, 200971-624
lost al	ll-purpose yards gained	
	at Louisiana	Oct 24, 2009
	at Flordia A&M	Oct 30,2004
152		000 30,200 1
lost al	ll-purpose attempts	
77	at Louisiana-Lafayette	Oct 20, 2007
77	Minnesota	Sep 15, 2007
76	Morris Brown College	Nov 09, 2002
76	Texas State Univ.	Oct 04, 2003
F	1	
_	oints scored	No. 200
57	FIU	Nov 29, 2008
55	at FIU	Nov 24, 2007
51	U	Nov 15, 2003
51	at Louisiana	Oct 24, 2009
lost to	ouchdowns scored	
8	at FIU	Nov 24, 2007
8	FIU	Nov 29, 2008
7	Siena College	Nov 15, 2003
7	Edward Waters	Nov 27, 2004
7	at Louisiana	Oct 24, 2009
7	UAB	Sep 06, 2008
loct -	unt notures	
	unt returns	Nov 00, 2002
.7	Morris Brown College	Nov 09, 2002
6	at WKU	Nov 06, 2010
6	NT Edward Watara	Nov 08, 2008
6	Lidword Wotorg	N_{OM} (1) (1) (1)

Nov 27, 2004

-	nt return yards	New 17, 20014 neturns
	Albany (NY)	Nov 17, 20014 returns
95	Edward Waters	Nov 27, 20046 returns
ghest	average gain per pun	t return (2 returns)
30.5	Northern Colorado	Oct 18, 20032-61
26.0	Albany (NY)	Nov 17, 20014-104
ost kia	ek returns	
10	at Louisville	Oct 01, 2005
9	at UAB	Nov 07, 2009
9	at Florida	Nov 17, 2007
ost kia	ck return yards	
	vs Memphis	Dec 21, 20076 returns
	at South Carolina	Sep 19, 20097 returns
	Marist	Sep 22, 20014 returns
ghest	average gain per kick	return (2 returns)
	Marist	Sep 22, 20014-182
	Arkansas State	Oct 28, 20062-89
ost fui 1	nble returns 15	
ost fu	mble return yards	
107	at Bethune-Cookman	Sep 08, 20011 returns
46	Nicholls State	Oct 11, 20031 returns
ost inf	erceptions	
5	Illinois State	Nov 20, 2004
	Arkansas State	Oct 28, 2006
5		Sep 15, 2007
	Minnesota	Sep 13, 2007
4	Minnesota erception return yard	*
4 ost int		ls
4 ost int	erception return yard Illinois State	Is Nov 20, 20045 returns
4 ost int 165 87	Exerception return yard Illinois State at James Madison	Is Nov 20, 20045 returns Sep 14, 20021 returns
4 ost int 165 87 ghest	erception return yard Illinois State at James Madison average gain per int r	Is Nov 20, 20045 returns Sep 14, 20021 returns return (2 returns)
4 ost int 165 87 ghest 33.0	erception return yard Illinois State at James Madison average gain per int r Illinois State	ls Nov 20, 20045 returns Sep 14, 20021 returns return (2 returns) Nov 20, 20045-165
4 ost int 165 87 ghest 33.0	erception return yard Illinois State at James Madison average gain per int r	Is Nov 20, 20045 returns Sep 14, 20021 returns return (2 returns)

Most tackles

Most ta	ckles	
1. 111	Colgate University	Dec 13, 200349-62
2. 105	at Eastern Kentucky	Sep 21, 200245-60
3. 104	MT	Oct 15, 200544-60
104	MT	Oct 22, 201150-54
-		,
Most a	uarterback sacks	
-	Bethune-Cookman	Sep 07, 20023-8
2. 8.0		Oct 09, 20044-4
8.0	Jacksonville	Oct 13, 20016-2
0.0	Jacksonvine	00115,20010-2
Most ta	ckles for loss	
1. 15.0	Bethune-Cookman	Sep 07, 200211-6
2. 12.0	Colgate University	Dec 13, 20038-0
	MT	Oct 15, 20054-2
	at Middle Tennessee	Sep 18, 200412-0
		1 /
Most fu	mbles forced	
1.6	at Troy State	Oct 26, 2002
2. 5	at Bethune-Cookman	Nov 29, 2003
3.4	Nicholls State Univ	Oct 11, 2003
4	at Eastern Kentucky	Sep 21, 2002
	at Eastern Rentaery	50p 21, 2002
Most fu	mbles recovered	
1.5	Nicholls State Univ	Oct 11, 2003
2.4	Albany (NY)	Nov 17, 2001
4	at Bethune-Cookman	Nov 29, 2003
4	at Bethune-Cookman	Sep 08, 2001
Most pa	ass breakups	
1. 10	at Hawai`i	Sep 4, 2004
10	UAB	Sep 06, 2008
3.8	FIU	Dec 04, 2004
8	vs Memphis	Dec 21, 2007
8	at WKU	Nov 06, 2010
8	Marist	Sep 22, 2001
0		50p 22, 2001
Most bl	ocked kicks	
1. 2	at Northern Colorado	Oct 16, 2004
2	at North Texas	Sep 22, 2007
3 1	26	· ·

3. 1 26

Player of the Week					
Opponent	Off.	Def.	ST	Off. Scout	Def. Scout
@Miami	Wallace	Smith	Anderson	Cooper	Scott
@ECU	Lyons	Bryant	Kelly	Ballesteros	Matyk
@USF	M. Johnson	Smith	Brown	Glinton	Ozolimer
MT	McKinney	Parms	LeBlanc	K. Woods	Nagel
@Rice	Dorvilus	Smith	Kelly	Ishmar	Hamilton
@UAB	Johnson	Reaser	Fischer	Woods	Sutherland
Marshall	Johnson	Kirk	Lohnes	Griggs	Goins

Individual Game Records

Most carries 1. 38 Morris, Alfred UAB Nov 26, 2011 2. 30 Morris, Alfred at ULM Oct 09, 2010 Most net yards rushing 1. 198 Morris, Alfred UAB Nov 26, 201138 carries 2. 194 Pierre, Charles at WKU Oct 18, 200823 carries Highest average gain per rush (10 carries) 1. 11.7 Pierre, Charles Nov 08, 200812-140 NT 2. 10.9 Pierre, Charles UL Nov 15, 200810-109 10.6 Pierre, Charles UAB 3. Sep 06, 200813-138 Most rushing TDs scored 4 Morris, Alfred UAB Nov 26, 2011 1. 4 Parker, Doug Jacksonville Oct 13, 2001 3. 2 Barron, Daveon Morris Brown Nov 09, 2002 2 Jackson, Anthony Gardner-Webb Nov 1, 2003 2 Jackson, Anthony Siena College Nov 15, 2003 2 Johnson, Jaquez MT Sep 21, 2013 2 Morris, Alfred at FIU Dec 05, 2009 2 Morris, Alfred Arkansas State Nov 05, 2011 2 Morris, Alfred Arkansas State Nov 14, 2009 2 Morris, Alfred at ULM Oct 09, 2010 2 Morris, Alfred at North Texas Oct 17, 2009 2 Morris, Alfred at Louisiana Oct 24, 2009 Nov 17, 2001 2 Parker, Doug Albany (NY) 2 Parker, Doug Edward Waters Nov 27, 2004 2 Parker, Doug at North Texas Sep 11, 2004 2 Pierre, Charles North Texas Nov 12, 2005 2 Pierre, Charles at WKU Oct 18, 2008 2 Pierre, Charles UAB Sep 06, 2008 2 Sanchez, Aaron Edward Waters Nov 27, 2004 Longest rush from scrimmage 1. 74 Pierre, Charles at WKU Oct 18, 2008 2. 73 Pierre, Charles Sep 06, 2008 UAB Most passes attempted 54 Smith, Rusty Louisiana-Monroe Oct 27, 2007 1 2. 50 Johnson, Jaquez MT Sep 21, 2013 50 Smith, Rusty FIU Nov 29, 2008 50 Smith, Rusty ULM Sep 26, 2009 Most passes completed 1. 35 Smith, Rusty ULM Oct 27, 2007 2. 31 Johnson, Jaquez MT Sep 21, 2013 Highest percentage passes completed (10 attempts) vs Memphis 1. 78.1 Smith, Rusty Dec 21, 200725-32 2. 77.8 Allen, Jared Nicholls State Oct 11, 200314-18 Most passing yards 1. 463 Smith, Rusty Minnesota Sep 15, 2007 389 Nov 29, 2008 Smith, Rusty FIU 2. 10. 321 Sep 21, 2013 Johnson, Jaquez MT Most passing vards gained per attempt (10 attempts) 1. 14.1 Allen, Jared Edward Waters Nov 27, 200413-183 12.8 Smith, Rusty at Louisiana Oct 24, 200928-359 2.

Most passing yards gained per completion (5 completions)

1.	25.2	Allen,Jared	Albany (NY)	Nov 17, 20015-126
2.	24.9	Allen,Jared	at Flordia A&M	Oct 30,20049-224

Most touchdown passes		No. 21, 2007
1. 5 Smith, Rusty		Dec 21, 2007
5 Smith, Rusty		Nov 29, 2008
5 Smith, Rusty		ep 15, 2007
4. 4 Smith, Rusty		lov 08, 2008
4 Smith, Rusty		lov 15, 2008
4 Smith, Rusty		lov 24, 2007
4 Smith, Rusty		Oct 20, 2007
4 Smith, Rusty	at Louisiana C	Oct 24, 2009
9. 3 (17) Johnson, Jaquez	MT S	Sep 21, 2013
Most passes had intercepte	d	
1. 4 Smith, Rusty		ep 20, 2008
$\begin{array}{cccccccccccccccccccccccccccccccccccc$	at Winniesota 5	icp 20, 2008
2. 5 9		
Highest passing efficiency	cating (10 attempts)	
1. 219.1 Smith, Rusty	at Louisiana C	Oct 24, 2009
2. 211.6 Smith, Rusty	vs Memphis E	Dec 21, 2007
	*	
Longest pass completion		
1. 88 Allen,Jared	Albany (NY) N	lov 17, 2001
2. 80 Allen, Jared	at Northern CO C	Dct 16, 2004
80 Van Camp, Jeff	at Arkansas State C	Oct 23, 2010
A 1		
Most passes caught		
1. 15 Crissinger-Hill	at Hawai`i S	Sep 4, 2004
2. 11 Gent, Cortez		Oct 27, 2007
11 Harmon, Jason		ep 26, 2009
4. 9 Crissinger-Hill		Nov 22, 2003
9 Jean, Lester		Sep 02, 2010
9 McKinney,D.		Sep 21, 2013
		op =1, =010
Most yards receiving		
1. 183 Crissinger-Hill	at Hawai`i Sep 4, 2	00415 receptions
2. 164 Jean, Lester		20109 receptions
	······································	I I I I I I I I I
Highest average gain per r	eception (3 receptions	5)
1. 39.5 Tellis,Brittney	at Eastern Kentucky S	
2. 36.2 Gent, Cortez		Nov 24, 20074-145
Most TD receptions		
1. 3 Gent, Cortez	FIU N	Jov 29, 2008
Longest pass reception		
1. 88 Parker, Thomas	Albany (NY) N	lov 17, 2001
2. 80 Bynes,Roosevelt	at Northern CO	Dct 16, 2004
80 Jean, Lester	at Arkansas State C	Oct 23, 2010
Most total offense plays		
1. 65 Johnson, Jaquez	MTSU Sep 21, 2	201315 rush,50 pass
2. 54 Smith, Rusty		20070 rush,54 pass
54 Smith, Rusty		20094 rush,50 pass
		_
Most total offense yards ga	ined	
1. 449 Smith, Rusty		2007-14 rush,463 pass
2. 382 Smith, Rusty		2008-7 rush,389 pass
3. 359 Smith, Rusty	at Louisiana Oct 24, 2	
4. 355 Johnson, Jaquez		201334 rush,321 pass
		_
Highest average gain per p	lay (20 plays)	
1. 12.8 Smith, Rusty	at Louisiana C	Oct 24, 200928-359
2. 11.2 Allen,Jared	at Flordia A&M C	Oct 30,200420-224

Mo	ost all-	purpose yards gaine	ed	
1.	231	Jackson, Anthony	Marist	Sep 22, 2001
2.	219	Edgecomb, D.	USF	Oct 06, 2007
2.	219	Morris, Alfred	at Louisiana	Oct 24, 2009
	219	Monns, Anneu	at Louisiana	001 24, 2009
Mo		purpose attempts		
1.	38	Morris, Alfred	UAB	Nov 26, 2011
2.	31	Morris, Alfred	at ULM	Oct 09, 2010
3.	30	Parker,Doug	at North Texas	Sep 11, 2004
Mo	ost poi	nts scored		
1.	24	Morris, Alfred	UAB	Nov 26, 2011
	24	Parker, Doug	Jacksonville	Oct 13, 2001
M	ost tou	chdowns scored		
1.	4	Morris, Alfred	UAB	Nov 26, 2011
1.	4	Parker,Doug	Jacksonville	Oct 13, 2001
3.	3	Gent, Cortez	FIU	Nov 29, 2008
5.	3	Morris, Alfred	at FIU	Dec 05, 2009
	3	,	Arkansas State	
		Morris, Alfred		Nov 14, 2009
	3	Sanchez, Aaron	Edward Waters	Nov 27, 2004
Mo	ost exti	a points made by k	icking	
1.	7	Leroy, Warley	at FIU	Nov 24, 2007
	7	Leroy, Warley	FIU	Nov 29, 2008
	7	Leroy, Warley	UAB	Sep 06, 2008
	7	Myers,Mark	Siena College	Nov 15, 2003
М	ost exti	a points attempted	hy kicking	
1.	8	Leroy, Warley	at FIU	Nov 24, 2007
2.	7	Gornall, Ross	at Louisiana	Oct 24, 2009
2.	7	Leroy, Warley	FIU	Nov 29, 2008
	7			
	7	Leroy, Warley	UAB	Sep 06, 2008
	1	Myers,Mark	Siena College	Nov 15, 2003
Mo	ost poi	nts scored by kickin	g	
1.	13	Myers,Mark	at Northern CO	Oct 16, 2004
2.	12	Leroy, Warley	ULM	Oct 27, 2007
	12	Leroy, Warley	at North Texas	Sep 22, 2007
	12	Myers,Mark	at Northern AZ	Dec 06, 2003
	12	Myers,Mark	at Bethune-Cook	.Nov 29, 2003
Ma	ost field	d goals attempted		
1.	4	Anderson, Mitch	at East Carolina	Sep 05, 2013
	4	Leroy, Warley	USF	Oct 06, 2007
	4	Leroy, Warley	ULM	Oct 27, 2007
ħ .″		d goolg meeds		
		d goals made	of III M	Oat 25, 2000
1.	3	Leroy, Warley	at ULM	Oct 25, 2008
	3	Leroy, Warley	ULM	Oct 27, 2007
	3	Leroy, Warley	at North Texas	Sep 22, 2007
	3	Myers,Mark	at Bethune-Cook	
	3	Myers,Mark	at Northern CO	Oct 16, 2004
	3	Myers,Mark	at Hawai`i	Sep 4, 2004
Lo	ngest f	ïeld goal made		
1.	53	Myers,Mark	at Northern AZ	Dec 06, 2003
2.	50	Kennard, Daniel	at Louisville	Oct 01, 2005
	48	Myers,Mark	Youngstown St.	
Mo	ost pur			
1.	11	Groody, Mickey	at TROY	Nov 19, 2011
	11	Rosas, Andy	at Eastern Illinoi	sNov 16, 2002
3.	10	Kelly, Sean	at Miami	Aug 30, 2013
	10	Peterson, K	at Michigan State	eSep 13, 2008

Most yards punting 1. 439 Groody, Mickey at TROY Nov 19, 201111 punts 2. 415 Kelly, Sean at Miami Aug 30, 201310 punts Highest average yards per punt (3 punts) Groody, Mickey TROY Dec 04, 20107-372 1. 53.1 52.7 Groody, Mickey North Texas Sep 25, 20103-158 Most punts downed inside 20 4 Kelly, Sean at Miami Aug 30, 2013 4 O'Neill, Mike at North Texas Nov 18, 2006 4 Peterson, K at Michigan StateSep 13, 2008 4 Rosas, Andy at UCF Sep 13, 2003 4 Rosas, Andy at Illinois State Sep 27, 2003 Longest punt Oct 30, 2010 1. 73 Groody, Mickey FIU 2. 72 Groody, Mickey TROY Dec 04, 2010 Longest punt return Tellis, Brittney Albany (NY) 1. 75 Nov 17, 2001 2. 50 Prudenti,Matt Northern Colorado Oct 18, 2003 Longest kick return 85 Jackson, Anthony Marist Sep 22, 2001 1. 2. 65 Floyd, Willie at North Texas Oct 08, 2011 Longest interception return 87 Hughley,Willie at James Madison Sep 14, 2002 1. Smith, D'Joun 2. 75 at USF Sep 14, 2013 Longest fumble return 99 Osborne, Taurian at Bethune-Cookman Sep 08, 2001 1. 46 Sloan,Johnnie 2. Nicholls State Univ Oct 11, 2003 Most punt returns Tellis,Brittney Morris Brown Nov 09, 2002 1. 6 6 Tellis, Brittney Edward Waters Nov 27, 2004 Most punt return yards 1. 104 Tellis,Brittney Nov 17, 20014 returns Albany (NY) 2. 95 Edward Waters Nov 27, 20046 returns Tellis, Brittney Highest average gain per punt return (2 returns) 30.5 Prudenti,Matt 1. Northern CO Oct 18, 20032-61 26.0 Tellis,Brittney Albany (NY) Nov 17, 20014-104 Most kick returns Edgecomb, D. at TROY Dec. 1, 2007 1. 7 Sep 02, 2010 6 Blanchard, Jeff at UAB Edgecomb, D. Arkansas State Nov 10, 2007 6 Edgecomb, D. Nov 17, 2007 at Florida 6 Edgecomb, D. FIU Nov 29, 2008 6 Edgecomb, D. at Louisiana Oct 20, 2007 6 Hall, Terence Oct 01, 2005 6 at Louisville Most kick return vards

1.	168	Jackson, Anthony	Marist	Sep 22, 20013 returns
2.	151	Edgecomb, D.	vs Memphis	Dec 21, 20074 returns

Highest average gain per kick return (2 returns)

1.	56.0	Jackson, Anthony	Marist	Sep 22, 20013-168
2.	44.5	Bartels, Kris	Arkansas State	Oct 28, 20062-89

Most fumble returns

1. 1 16

2.

2.

2.

1.

ble return yards Osborne Taurian	at BethuneSen 08	. 2001 2 returns
Sioan,Johnine	Nicholis State Oc	t 11, 20051 letuilis
-		
		Sep 15, 2007
Small, Corey	Arkansas State	Oct 28, 2006
ception return ya	rds	
Hughley,Willie	Illinois State	Nov 20, 20042 returns
Hughley,Willie	at James Madison	Sep 14, 20021 returns
Smith, D'Joun	at USF	Sep 14, 20131 returns
verage gain per int	erception return ((2 returns)
		Nov 20, 20042-104
Bartels, Marcus	FIU	Oct 30, 20102-37
les		
Small, Corey	at Kentucky	Sep 29, 200714-4
, ,		sNov 16, 20027-11
Clark, Andre		eSep 13, 20086-10
	Arkansas State	* ·
Joseph, Frantz	UAB	Sep 06, 20086-10
terhack sacks		
	Bethune	Sep 07, 20021-2
•		Sep 18, 20043-0
		Oct 09, 20042-1
,		Oct 13, 20012-1
WAINEL,JUC	Jacksonvint	00113,20012-1
		-
	Colgate	Dec 13, 20033-0
,		Sep 18, 20044-0
Sloan, Johnnie	Bethune	Sep 07, 20024-0
St. Clair, R.	MT	Oct 15, 20051-1
bles forced		
Earls,Shomari	Nicholls State	Oct 11, 2003
Parms, Damian	at East Carolina	Sep 05, 2013
Sincere, C.	Minnesota	Sep 15, 2007
Sloan,Johnnie	at Bethune	Nov 29, 2003
Smith, D'Joun	at USF	Sep 14, 2013
Swain,Quentin	at Troy State	Oct 26, 2002
bles recovered		
	at TROY	Dec. 1, 2007
	NT	Nov 08, 2008
· ·		Oct 11, 2003
		Sep 08, 2001
Swain,Quentin	at Bethune	Nov 29, 2003
breakups		
breakups	ΠΔB	Sep 06 2008
breakups Joseph, Greg Small, Corey	UAB at South Carolina	Sep 06, 2008
	Hughley,Willie Hughley,Willie Smith, D'Joun Verage gain per int Hughley,Willie Bartels, Marcus les Small, Corey Terry,Jerrell Clark, Andre Hinds, David Joseph, Frantz rterback sacks Gray,William Laskowski,Chris Sloan,Johnnie Walker,Joe les for loss Higgins,Tyrone Laskowski,Chris Sloan,Johnnie St. Clair, R. bles forced Earls,Shomari Parms, Damian Sincere, C. Sloan,Johnnie Smith, D'Joun	Sloan, JohnnieNicholls State OcreceptionsPolo, T.MinnesotaSmall, CoreyArkansas StateHughley, WillieIllinois StateHughley, WillieIllinois StateHughley, Willieat James MadisonSmith, D'Jounat USFverage gain per interception return (Hughley, WillieIllinois StateBartels, MarcusFIUlesSmall, CoreySmall, Coreyat KentuckyTerry, Jerrellat Eastern IllinoiClark, Andreat Michigan StateHinds, DavidArkansas StateJoseph, FrantzUABrterback sacksGray, WilliamGray, WilliamBethuneLaskowski, Chrisat MTSUSloan, Johnnieat Texas StateWalker, JoeJacksonvilleles for lossHiggins, TyroneHiggins, TyroneColgateLaskowski, Chrisat MTSloan, JohnnieBethuneSt. Clair, R.MTbles forcedEarls, ShomariEarls, ShomariNicholls StateParms, Damianat East CarolinaSincere, C.MinnesotaSloan, Johnnieat BethuneSmith, D'Jounat USFSwain, Quentinat TROYJoseph, FrantzNTMcKinley, ChrisNicholls State

1. 1 30

The 6 Major Rule Changes for the 2013 Season Targeting Fouls: Automatic Ejection, Part I:

Players will automatically be disqualified from the game for targeting fouls, including (Rule 9-1-3) targeting and initiating contact with the crown of the helmet, and (Rule 9-1-4) targeting and initiating contact to the head or neck area of a defenseless opponent with the helmet, forearm, elbow or shoulder. The foul itself has not changed. These plays have been illegal for a number of years, but the penalty has been stiffened to include automatic ejection plus the 15-yard penalty.

2. Targeting Fouls: Automatic Ejection, Part II:

A player is at great risk of being ejected from the game for a launch (leaving his feet to attack an opponent by an upward and forward thrust of the body to make contact in the head or neck area); a crouch (followed by an upward and forward thrust to attack with contact at the head or neck area); leading (with helmet, forearm, fist, hand or elbow to attack with contact at the head or neck area); or lowering (the head before attacking by initiating contact with the crown of the helmet).

3. Offensive Blocking Below the Waist Rule:

The rule establishes a zone for the offense that extends seven yards from the snapper toward each sideline and goes five yards into the defensive secondary and in the other direction all the way back to the offensive team's end line. Within this zone, an offensive back who is stationary inside the tackle box and an offensive lineman inside the seven-yard zone may legally block below the waist until the ball has left the zone. Everyone else on the offensive team may legally block below the waist only if the block is clearly to the front of the opponent. This only-fromthe-front rule also holds true for everyone on the offensive team once the ball has left the zone. In addition, no one on the offense is allowed to block below the waist if the block is directed toward his own end line.

4. Expansion of the 10-Second Runoff Rule:

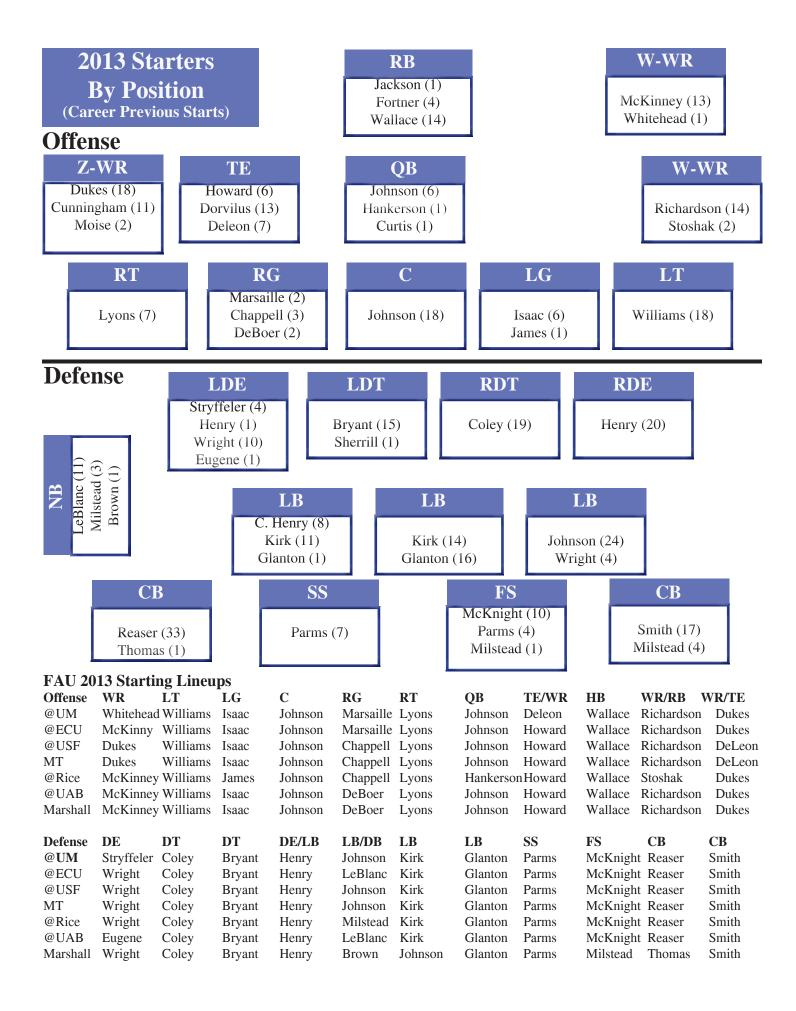
In 2013, if a player is injured within the last minute of a half, and this is the only reason for stopping the clock, the opponent may choose to have 10 seconds subtracted from the game clock. The injured player's team can preserve the 10 seconds by using a timeout.

5. Player May Remain in the Game Via a Timeout After Helmet Comes Off:

The rule requiring a player to leave the game for one down if his helmet comes off has been modified to allow a player to remain in the game if his team is granted a charged timeout to adjust the player's helmet.

6. Minimum Time to Spike the Ball for Another Play Set at 3 Seconds:

Teams will need a minimum of three seconds from the referee's signal to "spike" the ball to allow for another play at the end of a half. Teams must still execute the spike, but they will have a reasonable opportunity for another play. If the clock shows one or two seconds, they will only have enough time to run a play without first spiking the ball.



2013 (National Rank)					
Auburn	NCAA Stats	FAU			
(19) 494.3	Total Offense	(84) 375.468.8			
(8) 300.1	Rushing Offense	(69) 164.4			
(T-97) 194.1	Passing Offense	(82) 211.0			
(46) 139.5	Team Passing Efficiency	(102) 111.51 (T. 00) 22.2			
(30) 35.9 (88) 428.1	Scoring Offense Total Defense	(T-99) 22.3 (31) 359.0			
(47) 144.4	Rushing Defense	(86) 183.6			
(112) 283.7	Passing Yards Allowed	(8) 175.4			
(53) 124.52	Team Passing Efficiency Def	(19) 110.27			
(32) 22.0	Scoring Defense	(55) 26.0			
(78) -0.1	Turnover Margin	(T-103) -0.7			
(43) 0.447 (89) 0.375	3rd Down Conversion Pct. 4th Down Conversion Pct.	(48) 0.436 (T-66) 0.455			
(30) 0.339	3rd Down Conversion Pct Def	(55) 0.381			
(54) 0.471	4th Down Conversion Pct. Def.	(30) 0.364			
(T-19) 0.897	Red Zone Offense	(111) 0.720			
(13) 0.708	Red Zone Defense	(T-58) 0.826			
(15) 39.90	Net Punting	(85) 35.79			
(86) 6.07	Punt Returns	(77) 6.95			
(30) 23.94 (T. 27) 158	Kickoff Returns First Downs Offense	(79) 20.63			
(T-37) 158 (T-83) 146	First Downs Offense	(T-65) 141 (T-35) 124			
(17) 4.29	Fewest Penalties Per Game	(10) 3.86			
(16) 36.57	Fewest Penalty Yards Per Game	(6) 31.43			
(75) 29:04	Time of Possession	(28) 32:10			
	FAU Individually	× /			
Player	Stat	Rank			
Jonathan Wallace	All-Purpose	177			
Jaquez Johsnson	Completion Perct	58			
Jaquez Johnson	Completitions Per Game	82			
Mitch Anderson Damian Parms	FG Per Game Forced Fumbles	73 52			
Martin Wright	Fumbles Recovered	121			
D'Joun Smith	Interceptions	6			
Brandin Bryant	Pass Sacks	62			
Cory Henry	Pass Sacks	62			
D'Joun Smtih	Passes Defended Per Game	3			
Jaquez Johsnon	Passing Efficiency	85			
Jaquez Johnson Jaquez Johnson	Passing TDs Passing Yards	93 95			
Jaquez Johnson	Passing Yards Per Game	95			
Jaquez Johnson	Passing Yards Per Completion	91			
Jaquez Johnson	Points Responsible For	69			
Jaquez Johnson	Points Responsible For Per Game	86			
Robert Lohnes	Punt Returns	43			
Sean Kelly	Punting	64			
William Dukes Nexon Dorvilus	Receiving TDs Receiving TDs	60 102			
Daniel McKinney	Receiving Yards	152			
William Dukes	Receiving Yards	148			
Jenson Stoshak	Receiving Yards	245			
Daniel McKinney	Receiving Yards Per Game	127			
William Dukes	Receiving Yards Per Game	161			
Jenson Stoshak	Receiving Yards Per Game	256			
Daniel McKinney William Dukes	Receptions Per Game Receptions Per Game	54 174			
Jenson Stoshak	Receptions Per Game	297			
Jaquez Johnoon	Rushing TDs	75			
Jonathan Wallace	Rushing Yards	61			
Jaquez Johnson	Rushing Yards	140			
Mitch Anderson	Scoring	232			
Adarius Glanton	Solo Tackles	54			
Jaquez Johnson Jonathan Wallace	Total Offense Total Offense	78 193			
Adarius Glanton	Total Tackles	195			
Andrae Kirk	Total Tackles	212			
Damian Parms	Total Tackles	326			

The 2013 C-USA Rankings

Category	Rank	Avg
Scoring Offense		
Scoring Defense	5	26.0
Total Offense	9	375.4
Total Defense		
Rushing Offense	4	164.4
Rushing Defense	8	183.6
Pass Offense	8	211.0
Pass Defense		175 /
Pass Efficiency	10	1115
Pass Defense Eff.		
Kickoff Returns	2	20.6
Punt Return Avg	0	
Interceptions	9	
Punting		25.8
Kickoff Coverage	J 11	
Field Goals	11т. т. 10	0.500
DAT Kieling		0.300
PAT Kicking Sacks By		
Sacks Against		
First Downs	1-0	
Opponent 1st Downs		
3rd-Down Conversions		
Opp 3rd Down Conversions		
4th-Down Conversions	1-/	
Opp 4th -Down Conversions		
Penalties	2	
Opponent Penalties		
Time of Possession	5	
Turnover Margin	T-10	0.71
Red Zone Offense		
Red Zone Defense	T-6	
On-Side Kicks By		
On-Side Kicks Against	0	0.0
Indiv	ridually	
Ruching	e	
Rushing Jonathan Wallace	e	
Rushing Jonathan Wallace Pass Efficiency	8	
Rushing Jonathan Wallace Pass Efficiency Jaquez Johnson	8	
Rushing Jonathan Wallace Pass Efficiency Jaquez Johnson Total Offense	8	
Rushing Jonathan Wallace Pass Efficiency Jaquez Johnson Total Offense Jaquez Johnson Scoring (Kick)		
Rushing Jonathan Wallace Pass Efficiency Jaquez Johnson Total Offense Jaquez Johnson Scoring (Kick)		
Rushing Jonathan Wallace Pass Efficiency Jaquez Johnson		
Rushing Jonathan Wallace Pass Efficiency Jaquez Johnson	8 8 7 9	
Rushing Jonathan Wallace Pass Efficiency Jaquez Johnson		
Rushing Jonathan Wallace Pass Efficiency Jaquez Johnson		
Rushing Jonathan Wallace Pass Efficiency Jaquez Johnson		
Rushing Jonathan Wallace Pass Efficiency Jaquez Johnson. Total Offense Jaquez Johnson		
Rushing Jonathan Wallace Pass Efficiency Jaquez Johnson	8	
Rushing Jonathan Wallace Pass Efficiency Jaquez Johnson	8	
Rushing Jonathan Wallace Pass Efficiency Jaquez Johnson	8	
Rushing Jonathan Wallace Pass Efficiency Jaquez Johnson	8	
Rushing Jonathan Wallace Pass Efficiency Jaquez Johnson	8	120.3
Rushing Jonathan Wallace Pass Efficiency Jaquez Johnson	8	
Rushing Jonathan Wallace Pass Efficiency Jaquez Johnson	8	
Rushing Jonathan Wallace Pass Efficiency Jaquez Johnson	8	120.3 200.1
Rushing Jonathan Wallace Pass Efficiency Jaquez Johnson	8	120.3
Rushing Jonathan Wallace Pass Efficiency Jaquez Johnson	8	120.3
Rushing Jonathan Wallace Pass Efficiency Jaquez Johnson	8	120.3
Rushing Jonathan Wallace Pass Efficiency Jaquez Johnson Total Offense Jaquez Johnson Scoring (Kick) Mitch Anderson Punt Return Avg Robert Lohnes Punting Sean Kelly Field Goals Mitch Anderson PAT Kicking Pct. Mitch Anderson Tackles Adarius Glanton Andrae Kirk Damian Parms Sacks Cory Henry Brandin Bryant Adarius Glanton Tackles for a Loss	8	120.3
Rushing Jonathan Wallace Pass Efficiency Jaquez Johnson	8	120.3
Rushing Jonathan Wallace Pass Efficiency Jaquez Johnson	8	120.3
Rushing Jonathan Wallace Pass Efficiency Jaquez Johnson	8	120.3 200.1
Rushing Jonathan Wallace Pass Efficiency Jaquez Johnson	8	$\begin{array}{c} 120.3 \\ 200.1 \\ 4.9 \\ 7.2 \\ 40.8 \\ 6-12 \\ 0.50 \\ 93.3 \\ 7.0 \\ 6.6 \\ 5.7 \\ 0.57 \\ 0.57 \\ 0.43 \\ 0.36 \\ 0.93 \\ 0.86 \\ 1.86 \end{array}$
Rushing Jonathan Wallace Pass Efficiency Jaquez Johnson	8	$\begin{array}{c} 120.3 \\ 200.1 \\ 4.9 \\ 7.2 \\ 40.8 \\ 6-12 \\ 0.50 \\ 93.3 \\ 7.0 \\ 6.6 \\ 5.7 \\ 0.57 \\ 0.57 \\ 0.43 \\ 0.36 \\ 0.93 \\ 0.86 \\ 1.86 \end{array}$
Rushing Jonathan Wallace Pass Efficiency Jaquez Johnson	8	$\begin{array}{c} 120.3 \\ 200.1 \\ 4.9 \\ 7.2 \\ 40.8 \\ 6-12 \\ 0.50 \\ 93.3 \\ 7.0 \\ 6.6 \\ 5.7 \\ 0.43 \\ 0.36 \\ 0.36 \\ 0.93 \\ 0.86 \\ 1.86 \\ 0.57 \\ \end{array}$
Rushing Jonathan Wallace Pass Efficiency Jaquez Johnson	8	$\begin{array}{c} 120.3 \\ 200.1 \\ 4.9 \\ 7.2 \\ 40.8 \\ 6-12 \\ 0.50 \\ 93.3 \\ 7.0 \\ 6.6 \\ 5.7 \\ 0.43 \\ 0.36 \\ 0.36 \\ 0.93 \\ 0.86 \\ 1.86 \\ 0.57 \\ \end{array}$

	The 2013 Roster						
No	Player	Cl	Ht.	Wt.	Pos	Hometown	
1	Lucky Whitehead	Jr	5-10	163	WR	Manassas, VA (Dean College)	
2	DeAndre Richardson	R-Sr	6-2	180	WR	Panama City, FL (Bay)	
2	Brandin Bryant	R-So	6-2	260	DL	Omaha, NE (Fort Scott Community College)	
3	DJ Juste	Fr	6-2	185	QB	Port St. Lucie, FL (Port St. Lucie)	
4	Adarius Glanton	Sr	6-1	215	LB	Lakeland, FL (Eastern Arizona Community College)	
4	Derek Moise	R-So	6-2	185	WR	Miami, FL (Booker T. Washington)	
5	Martin Wright	R-Sr	6-4	250	DE	Miami, FL (Booker T. Washington)	
5	Martese Jackson	Sr Fr	5-6 6-0	178 172	RB	Asheville, NC (Fort Scott Community College)	
6	Greg Hankerson Reggie Brown	Fr	6-0 5-11	172	QB CB	Lauderdale Lakes, FL (Boyd Anderson)	
6 7	Melvin German III	Sr	6-2	210	QB/WR	Tampa, FL (Tampa Jesuit) Fort Myers, FL (Pearl River Community College)	
7	Cre'von LeBlanc	So	0-2 5-11	175	DB	Belle Glade, FL (Glades Central)	
8	Marc Mauro	Jr	6-1	195	S	Bayville, New York (Nassau CC)	
8	Daniel McKinney	Sr	6-0	205	WR	Detroit, MI (City College San Francisco)	
9	Nexon Dorvilus	R-Sr	6-4	205	TE	Miami, FL (North Miami Senior)	
10	Stephen Curtis	R-Jr	6-3	225	LS/P	South Sumter, SC (Sumter)	
11	Trevon Coley	So	6-2	225	DL	Miramar, FL (Miramar)	
12	Jaquez Johnson	So	6-1	225	QB	Starkville, MS (East Mississippi CC)	
12	Tyler Henderson	Fr	6-4	195	S S	Crestview, FL (Crestview)	
13	Josh Orsino	R-Fr	6-1	190	S	Fort Lauderdale, FL (Westminster Academy)	
14	Trey Hendrickson	Fr	6-4	222	DE	Apopka, FL (Apopka)	
14	Evan Lassiter	Fr	6-5	230	QB	Coral Spring, FL (HS)	
15	Randell Johnson	R-Sr	6-4	230	LB	Miami, FL (North Miami Senior)	
16	Sean Kelly	So	5-10	186	K/P	Oakland, FL (West Orange)	
17	Damian Parms	Jr	6-2	195	S	Miami, FL (Monsignor Pace)	
17	Michael Copeland	R-Jr	6-1	225	TE	Valdosta, GA (Lowndes)	
18	Christian Milstead	R-Sr	5-10	170	DB	Woodbine, GA (Camden County)	
19	William Dukes	Jr	6-4	190	WR	Fort Lauderdale, FL (Dillard)	
20	Marcus Clark	Fr	5-8	185	DB	Tallahassee, FL (North Florida Christian)	
20	Robert Lohnes	So	5-6	140	WR	Tampa, FL (Freedom)	
21	Tony Moore	R-Jr	5-11	220	RB	Tallahassee, FL (Lincoln)	
21	D'Joun Smith	Jr	5-11	175	DB	Miami, FL (American)	
22	Robert Miller	Fr	6-2	190	DB	Fort Lauderdale, FL (Taravella)	
22	Damian Fortner	R-Sr	5-10	200	RB	Miami, FL (Everglades)	
23	Antonio Washington	Jr	6-2	225	RB	Arcadia, FL (DeSoto)	
24	Lester Thomas	Fr	5-10	165	DB	Tallahassee, FL (Godby)	
25	Jay Warren	Fr	6-0	195	RB	Navarre, FL (Navarre)	
26	Jeremy McKnight	Sr	5-10	180	S	Round Rock, TX (Navarro Junior College)	
27	Jonathan Wallace	Sr	6-1	210	RB	Lauderhill, FL (Ellsworth Community College)	
28	Ronnie Scott	Fr	5-10	165	CB	Panama City, FL (Chamberlain)	
28	Jeremy Glinton	R-Fr	6-1	195	WR	Lauderhill, FL (Northeast)	
29	Sharrod Neasman	So	6-0 5-10	190	DB	Palmetto, FL (Braden River)	
30	Jeremy Gaskins	So Sr	5-10	190	RB	Deerfield Beach, FL (American Heritage)	
31 32	Cory Henry	Sr L	6-3	238	DL	Opa Locka, FL (Miami Coral City)	
	Javaris Giles	Jr D. Ir	6-1 5-10	218	LB	Port St. Lucie, FL (St. Lucie West Centennial)	
33 34	Shaheem Sutherland Freedom Whitfield	R-Jr So	5-10 6-2	190 200	S LB	Miami, FL (Homestead)	
34 35	Alex Belmonte		0-2 5-8	200 165	LB K/P	Fort Pierce, FL (Fort Pierce Central)	
35 35	Grant Helm	Fr Jr	5-8 6-0	165 208	K/P DB	Crown Point, FL (Cypress Bay)	
35 36		jr R-Fr	6-0 5-9	208 172	DB DB	Jacksonville, FL (Wwolfson) Miramar, FL (Miramar)	
30 37	Anthony Hamilton David Lozandier	K-Fr Jr	5-9 6-0	225	LB	Miamar, FL (Miramar) Miami, FL (North Miami Senior)	
51	David Lozalidler	JI	0-0	223	LD	whann, FL (worth whann Senior)	

			r	The 2	2013	Roster
38	Timothy Haynes	Jr	5-11	190	CB	Lake Worth, FL (Park Vista)
39	Alexander Lee	Fr	5-11	180	RB	Miramar, FL (HS)
40	Chris Jackson	R-Sr	6-1	230	TE	Panama City, FL (Arnold)
40	Sammie Cooper	Fr	6-0	165	DB	Palm Coast, FL (Flagler)
41	Josh Ballesteros	R-Fr	6-2	210	LB	Miami, FL (Miami Central)
41	Michael Harrop	So	6-3	205	TE	Port St. Lucie, FL (Bethel Community College)
42	Mitch Anderson	GS	5-11	186	K	Orange City, FL (Austin College)
43	Robert Relf	Fr	6-3	220	LB	Phoenix, AZ (Brophy College Prep)
44	Jeremy Faulk	Fr	6-0	267	DT	Palatka, FL (Palatka)
45	Andrae Kirk	Jr En	6-2	225	LB	Miami, FL (Miami Central)
48	Andrew Curtis	Fr	6-2	220	LB S	Paradise Valley, AZ (Brophy College Prep)
49 49	Andrew Bolognese	Sr So	6-2 6-0	195 210	S LS	Cocoa, FL (Space Coast)
49 51	Joe Fischer	So En	6-3	175	LS DE	Boca Raton, FL (Pope John Paul) Paramus, NJ (Paramus Catholic)
51 52	Khilyni Kennedy Arthur Crouse	Fr R-Fr	0-5 6-6	250	DE OL	West Palm Beach, FL (American Heritage)
52 53	Jakobi Smith	K-FI Fr	6-4	250 250	OL	Miami, FL (Coral Reef)
55 54	Nicolas Reid	Jr	6-3	230 345	LS	Royal Palm Beach (HS?Louisburg College)
54 55	Karl James	R-Jr	6-1	285	DL OL	Miami, FL (Miami Sunset)
55 56	Isaac Edwards	R-Fr	6-4	285	OL	Tampa, FL (Jesuit)
50 57	Jace Banfell	Fr	6-3	289	OL	Pensacola, FL (Pensacola Catholic)
58	Mustafa Johnson	Sr	6-3	205	OL	Corona, CA (Riverside Community College)
50 59	Robinson Eugene	R-So	6-5	263	DE	Miami, FL (North Miami Senior)
60	Shane Blair	So	6-2	300	OL	Myakka City, FL (Lakewood Ranch)
61	Eric Minemyer	R-Jr	6-4	250	OL	Hastings, PA (Bishop Carroll)
63	DeAndre Williams	R-Sr	6-5	290	OL	Orlando, FL (Oak Ridge)
64	Antonyo Woods	Fr	6-1	290	OL	Loxahatchee, FL (Seminole Ridge)
65	Vinny Davino	R-So	6-5	260	OL	Sarasota, FL (Booker)
66	Dillon DeBoer	R-Fr	6-5	245	OL	Tarpon Springs, FL (East Lake)
67	Dalton Schomp	So	6-0	190	P/K	Seminole, FL (Seminole)
70	Austin Bland	Fr	6-3	265	OL	Fort Lauderdale, FL (St. Thomas Aquinas)
71	Christopher Chappell	R-Sr	6-9	320	OT	Callahan, FL (West Nassau)
73	Mikingson Marsaille	R-So	6-6	320	OL	Fort Pierce, FL (Fort Pierce Central)
74	Stern Vile	Sr	6-5	335	OL	Amsterdam, Netherlands (Eastern AZ CC)
75	Braden Lyons	Jr	6-5	295	OL	Sonoma, CA (City College of San Francisco)
76	Mohammad Farah	R-So	6-2	290	OL	Estero, FL (Estero)
78	Derek Butcher	So	6-4	295	OL	Delano, MN (North Dakota State)
80	Darion Howard	R-Sr	6-3	260	TE	Waverly, IA (University of Northern Iowa)
81	Kalib Woods	Fr	6-3	182	WR	Jacksonville, FL (Duncan Fletcher)
83	Tony Thomas	So	5-10	176	WR	Miami Gardens, FL (Norland)
84	Alex Deleon	R-Jr	6-4	210	TE	Belleview, FL (Belleview)
85	Marcus Cunningham	R-Jr	6-0	175	WR	Lakeland, FL (Kathleen)
86	Hakeeme Ishmar	Jr	6-2	210	WR	Dade City, FL (Pasco)
87	Dustin Bowens	Fr	6-5	235	TE	Palm Coast, FL (Flagler)
88	Jenson Stoshak	So	6-1	176	WR	Jacksonville, FL (University Christian)
90	Shalom Ogbonda	R-Fr	6-4	245	DE	Sugar Land, TX (Kempner)
91	Denzel Whitfield	Fr	6-5	260	DL	Monticello, FL (Jefferson)
92	Joe Henry	Jr	6-3	230	DE	Miramar, FL (Everglades)
94	Andrew Stryffeler	R-Sr	6-5	260	DE	Sanford, NC (Lee County)
95	Kayvon Sherrill	Sr	6-3	279	DL	Atlanta, GA (Hutchinson Community College)
96	Lance Burlingame	Fr	6-4	280	DT	Franklin, MA (Dean JC)
98	Haiden Nagel	Fr	6-5	217	DL	Tampa, FL (Walter Sickles)

Florida Atlantic Two Deep

(Oct. 6, 2013)

Offense

LT #63 - DeAndre Williams, R-Sr, 6-5, 290 #65 - Vinny Davino, R-So, 6-5, 260 or

LG #56 – Isaac Edwards, R-Fr, 6-4, 280 #66 - Dillon DeBoer, R-Fr, 6-5, 245

С

#58 - Mustafa Johnson, Sr, 6-3, 295 #55 – Karl James, R-Jr, 6-1, 285 or

RG

#66 - Dillon DeBoer, R-Fr, 6-5, 245 #71 - Christopher Chappell, R-Sr, 6-9, 320

RT

#75 - Branden Lyons, Jr, 6-5, 295 #71 - Chris Chappell, R-Sr, 6-9, 320

TE

#80 - Darion Howard, R-Sr, 6-3, 260 #9 - Nexon Dorvilus, R-Sr, 6-4, 230 or #84 - Alex Deleon, R-Jr, 6-4, 210

X

#2 – DeAndre Richardson, R-Sr, 6-2, 180 #88 - Jenson Stoshak, So, 6-1, 176

W

#8 - Daniel McKinney, Sr, 6-0, 205 #1 - Lucky Whitehead, Jr, 5-10, 163 or

Z

#19 - William Dukes, Jr, 6-4, 190 #7 - Melvin German, Sr, 6-2, 210

RB

#27 - Jonathan Wallace, Sr, 6-1, 210 #25 - Jay Warren, Fr, 6-0, 195

QB

#12 - Jaquez Johnson, So, 6-1, 225 or #6 - Greg Hankerson, Fr, 6-0, 172

P

#16 - Sean Kelly, Fr, 5-10, 186

K #42 - Mitch Anderson, R-Jr, 5-11, 186

Η

#16 - Sean Kelly, Fr, 5-10, 186

LS

#49 - Joe Fischer, , So, 6-0, 210

Defense LE

#5 - Martin Wright, R-Sr, 6-4, 250 #59 – Robinson Eugene, R-So, 6-5, 263

LT

#11 - Trevon Coley, So, 6-2, 225 #96 - Lance Burlingame, Fr, 6-4, 280

RT

#2 - Brandin Bryant, R-So, 6-2, 260 #92 Joe Henry, Jr, 6-3, 230

RE

#31 - Cory Henry, Sr, 6-3, 238 #94 – Andrew Stryffeler, R-Sr, 6-5, 260

LB

#15 - Randell Johnson, R-Sr, 6-4, 230 #37 - David Lozandier, Jr, 6-0, 225

LB

#45 - Andrae Kirk, Jr, 6-2, 225 #43 - Robert Relf, Fr, 6-3, 220

LB

#4 - Adarius Glanton, Sr, 6-1, 215 #34 – Freedom Whitfield, So, 6-2, 200

CB

#6 - Reggie Brown, Fr, 5-11, 170 #29 – Sharrod Neasman, So, 6-0, 190

SS

#17 - Damian Parms, Jr, 6-2, 195 #8 - Marc Mauro, Jr, 6-1, 195

FS

#18 - Christian Milstead, R-Sr, 5-10, 170 #24 - Lester Thomas, Fr, 5-10, 165

CB

#21 - D'Joun Smith, Jr, 5-11, 175 #18 - Christian Milstead, R-Sr, 5-10, 170

NICKEL

#7 - Cre'von LeBlanc, So, 5-11, 175 #24 - Lester Thomas, Fr, 5-10, 165

Punt Returners

#20 - Robert Lohnes, So, 5-6, 140

Kick Returners

#6 - Reggie Brown, Fr, 5-11, 170

#7 - Cre'von LeBlanc, So, 5-11, 175

#1 - Lucky Whhitehead, Jr, 5-10, 163

Offensive Two-Deep Notables

 Quarterback • • • • • • • #12

#6

Jaquez Johnson, So, 6-1, 210 Multidimensional player who is hard to bring down. Record breaking game vs. Middle Tennessee. Greg Hankerson, Fr, 6-0, 172 True freshman Also, multidimensional. Started versus Rice.



 Running Back • • • • • Jonathan Wallace, Sr, 6-1, 201 Led the Owls in rushing in 2012. Earned a scholarship. Team captain. Jay Warren, Fr, 6-0, 195 Continues to get more and more playing time.



• Tight End • • • • • • Darion Howard, R-Sr, 6-3, 260 #80 Saw first action at ECU. Had his first FAU catch, 6 yards, versus USF. Following game 5 for 40 yards. Alex Deleon, R-Jr, 6-4, 210 **#84** Physical player who has gained nearly 50 pounds since coming to FAU as a freshman.

> Z-WR • • • • • • William Dukes, Jr, 6-4, 190 Earned preseason honors. Scored team's first TD of 2013. Melvin German, Sr, 6-2, 210 Will see time at wide receiver after moving to the position during preseason camp. Has three catches.



. X-WR **DeAndre Richardson**, R-Sr, 6-2, 180

#2 Making his return to the field after a severe ankle break in the spring of 2012. Led the Owls in receiving yards in 2011.

#88

#8

#1

#19

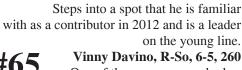
#7

Jenson Stoshak, So, 6-1, 176 Walk-on who earned a starting spot in 2012 and a scholarship at the season's end. Could see time at all three receiver spots.

> W-Slot • • • • . . Daniel McKinney, Sr, 6-0, 205 Played a big part in the team's success in '12. Anchors WRs. Team leading 20 catches.

Lucky Whitehead, Jr, 5-10, 163 Flashy and has big play making ability. Diving TD catch vs Middle





. . . .

DeAndre Williams.

R-Sr. 6-5. 290

LT

•

#55

#71

#78

RG

One of the newcomers who has been with the team but will look to contribute more in 2013.

LG • • • • • • Isaac Edwards, R-Fr, 6-4, 280 #56 Player who the coaches were pleased with in 2012 and will become an everyday contributor in 2013. Started every game. Dillon DeBoer, R-Fr, 6-5, 245 **#66**

Will look to step into a big spot in 2012.

C • • • • • • • **#58** Mustafa Johnson, Sr, 6-3 295 Team captain and vocal leader. Played in every game a year ago. Most experienced lineman and did a lot of teaching in the off season.

> Karl James, R-Jr, 6-1, 285 Making a move to the OL and has had a solid off season.

. . **Christopher Chappell** R-Sr, 6-9, 320

Ready to compete and contribute. Has knocked on the door for years but nagging injuries have prevented the breakout year. Started last two.

Derek Butcher, So, 6-4, 295 Joined the team in January and has worked into the two-deep.

RT

Braden Lyons, Jr, 6-5, 295 Joined the team in January. Out going personality that has allowed him to mesh and lead right away.

Christopher Chappell R-Sr, 6-9, 320

Ready to compete and contribute. Has knocked on the door for years but nagging injuries have prevented the breakout year. Ready for 2013.



Defensive Two-Deep Notables



LE

Martin Wright, R-Sr, 6-4, 250 Vocal leader with speed on the end. Experienced player who plays with excitement. Trey Henderickson, Fr, 6-4, 222 Aggressive true freshman. Record-

ed first sack at ECU.

LT



Trevon Coley, So, 6-2, 225 #11 Started as a true freshman. Played in every game. Calm quiet guy off the field but will hold his ground between the

lines. Lance Burlingame, Fr. 6-4, 280 #96 Will look for his first collegiate action.





#17 #8



LB

Adarius Glanton, Sr, 6-1, 215 Joined the team in August 2012. Started right away. Beast in the weight room. Leading returning tackler. Freedom Whitfield, So, 6-2, 200 Contributed in 2012 and called upon more in 2013.

CB

Keith Reaser, R-Sr, 60,k 190 Fastest member of the team. Runs in the 4.3s. Experienced and skilled.

Sharrod Neasman, So, 6-0, 190 Returns with experience both with the DBs and on special teams.

SS

Damian Parms, Jr, 6-2, 195 Experienced player who has been a

big contributor in 2013. Marc Mauro, Jr, 6-1, 195 Newcomer who joined the team during camp. Has had a strong preseason.

FS

Jeremy McKnight, Sr, 5-10, 180

Returns with experience and will add to a deep group of DBs. Started every #24 game.

Lester Thomas, Fr, 5-10, 165 Newcomer who will contribute right away. Looking for his first playing time.

> CB D'Joun Smith, Jr, 5-11, 175

Has been a starter since coming to campus. 3 BrUps at ECU. 9 in 2013. Top-10 in nation Pass defense. **#18** Christian Milstead, R-Sr, 5-10, 170 Stoodward i Steady contributor who has been a spot starter.

N

Cre'von LeBlanc, So, 5-11, 175 #7 Moved directly into a starting spot as a true freshman. Needs to be on the field and will see time in the return game. Lester Thomas, Fr, 5-10, 165 #24 Newcomer who will contribute right away. Looking for his first playing time.



RT #2 Brandin Bryant, R-So, 6-2, 260

Enjoyed a great first season at FAU. Will continue to build upon that. Mature individual on and off the field..

> Joe Henry, Jr, 6-3, 230 Has been a contributor since on and off since coming to college.

RE



Cory Henry, Sr, 6-3, 238 Physical player who is a beast in the weight room. 2nd all-time in sacks. TD versus USF. Andrew Stryffeler, R-Sr, 6-3, 238 Team captain. Graduate in the Spring. Eagle Scout who is an excellent student and is involved with community service.



LB Randell Johnson, R-Sr, 6-4, 230 #15 Experienced player who uses size and speed to his advantage.

David Lozandier, Jr, 6-0, 210 #37 Moved from safety back to his high school position of LB during the spring.



LB Andrae Kirk, Jr, 6-2, 225 #45 Team captain, preseason honoree. Has lost weight to improve speed. Has been a starter since day one of his career. **Robert Relf, Fr, 6-3, 220** #43 Player that coaches and teammates single as a strong newcomer. Played second half at USF.



FAU Season and Career Highs - Offense



Greg Hankerson 2013 Season Highs Fr • 6-0 •

Jaquez Johnson 2013 Season Highs

R-So • 6-1 • 225

Starkville, MS

Quarterback

#12

Fr • 6-0 • 172	Attempts
Lauderdale Lakes	Completions
Quarterback	Passing Yards
#6	Passing TD's
	Longest Pass
	Rushing Yards
	Longest Rush
	Rushing TD's

Attempts

Completions

Passing Yards

Passing TD's

Longest Pass

Rushing Yards

Longest Rush

Rushing TD's

46 (at Rice 9/28/13) 22 (at Rice 9/28/13) 272 (at Rice 9/28/13) 2 (at Rice 9/28/13) 58 (at Rice 9/28/13) 22 (at UM 8/30/13) 19 (at UM 8/30/13)

50 (MT 9/21/13)

31 (MT 9/21/13)

3 (MT 9/21/13)

45 (MT 9/21/13)

2 (MT 9/21/13)

55 (at USF 9/14/13)

54 (at UAB 10/5/13)

321 (MT 9/21/13)

Career Highs

Carter mans	
Attempts	46 (at Rice 9/28/13)
Completions	22 (at Rice 9/28/13)
Passing Yards	272 (at Rice 9/28/13)
Passing TD's	2 (at Rice 9/28/13)
Longest Pass	58 (at Rice 9/28/13)
Rushing Yards	22 (at UM 8/30/13)
Longest Rush	19 (at UM 8/30/13)
Rushing TD's	
-	

Career Highs

Attempts 50 (MT 9/21/13) Completions 31 (MT 9/21/13) Passing Yards 321 (MT 9/21/13) Passing TD's 3 (MT 9/21/13) Longest Pass 45 (MT 9/21/13) **Rushing Yards** 55 (at USF 9/14/13) Longest Rush 54 (at UAB 10/5/13) Rushing TD's 2 (MT 9/21/13)

Career Highs

Attempts	
Completions	
Passing Yards	
Passing TD's	
Longest Pass	
Rushing Yards	28 (at UM 8/30/13)
Longest Rush	16 (at UM 8/30/13)
Rushing TD's	
Reception	1 (at ECU 9/5/13)
Longest Reception	n-1 (at ECU 9/5/13)

Rushes	28 (vs Navy 11/3/2012)
Rushing Yards	117 (at UAB 10/5/13)
Longest Rush	54 (at Rice 9/28/13)
Rushing TD's	2 (at Navy 11/3/2012)
Receptions	7 (at Navy 11/3/2012)
Longest Reception	134 (at Navy 11/3/2112)
TD Receptions	-

Career Highs

Rushes	21 (vs Wagner 8/31/2012)
Rushing Yards	99 (vs Wagner 8/31/2012)
Longest Rush	30 (vs Troy 10/21/2012)
Rushing TD's	
Kick Return	2 twice
Kick Return Yard	s42 (at USA 10/20/2012)
Longest KR	(26 at Troy 10/27/2012)

Career Highs

Receptions	1 4x
Receiving Yards	28 (at UAB 10/5/13)
Touchdowns	1 (MT 9/21/13)
Longest Reception	n 28 (at UAB 10/5/13)
Longest Rush	4 (at Rice 9/28/13)
K Return	2 (at UM 8/30/13)
KR Yards	34 (at UM 8/30/13)
Long KR	20 (at UM 8/30/13)





2013 Season Highs

Attempts	
Completions	
Passing Yards	
Passing TD's	
Longest Pass	
Rushing Yards	28 (at UM 8/30/13)
Longest Rush	16 (at UM 8/30/13)
Rushing TD's	
Reception	1 (at ECU 9/5/13)
Longest Reception	-1 (at ECU 9/5/13)

Jonathan Wallace2013 Season Highs

Sr • 6-1 • 210 Lauderhill, FL Running Back #27

Rushes **Rushing Yards** Longest Rush Rushing TD's Receptions **TD** Receptions

20 2X 117 (at UAB 10/5/13) 54 (at Rice 9/28/13) 1 2X 4 (at ECU 9/5/13) Longest Reception 12 (at UM 8/30/13)



Martese Jackson 2013 Season Highs

Sr • 5-6 • 165	Rushes	5 (at UM 8/30/13)
Asheville, NC	Rushing Yards	19 (at UM 8/30/13)
Running Back	Longest Rush	11 (at UM 8/30/13)
#5	Rushing TD's	
	Kick Return	1 (at UM 8/30/13)
	Kick Return Yards	15 (at UM 8/30/13)
	Longest KR	15 (at UM 8/30/13)

K Returns

KR Yards

Long KR

15 (at UM 8/30/13) A01A C Highs



Lucky Whitehe	ead 2013 Season l	
Ir • 5-10 • 163	Receptions	

01 0 10 100	receptions
Manassas, VA	Receiving Yar
Wide Receiver	Touchdowns
#1	Longest Recep
	Longest Rush

1 4x 28 (at UAB 10/5/13) ng Yards 1 (MT 9/21/13) Reception 28 (at UAB 10/5/13) 4 (at Rice 9/28/13) 2 (at UM 8/30/13) 34 (at UM 8/30/13) 20 (at UM 8/30/13)

R L

Career Highs

FAU 2013 Game and Career Game Highs - Offense



#19

#8

William Dukes 2013 Season Highs Receptions Jr • 6-4 • 190

Fort Lauderdale, FL Receiving Yards Touchdowns Wide Receiver Longest Rush

6 (at ECU 9/5/13) 72 (at Rice 9/28/13) 1 3x Longest Reception 58 (at Rice 9/28/13)

Touchdowns Longest Rush

Career Highs 9 (at WKU 11/10/12) Receptions Receiving Yards 119 (at USA 10/20/2012) 1, 4x Longest Reception 58 (at Rice 9/28/13)



Daniel McKinney 2013 Season Highs

Sr • 6-0 • 205 Receptions Detroit, MI Receiving Yards Wide Receiver Touchdowns Longest Rush

9 (MT 9/21/13) 104 (at Rice 9/28/13) 1 (MT 9/21/13) Longest Reception 24 (at UAB 10/5/13)

Longest Rush

Career Highs

Receptions 9 (MT 9/21/13) Receiving Yards 90 (vs FIU 11/16/2012) Touchdowns 2 (at WKU 11/10/2012) Longest Reception 42 (vs Troy 10/27/2012) 7 (vs NT 9/29/2012)



Jenson Stoshak So • 6-1 • 176 Jacksonville, FL Wide Receiver #88

2013 Season Highs

Receptions 4 2X **Receiving Yards** 63 (at ECU 9/5/13) Touchdowns Longest Reception 40 (at ECU 9/5/13) Longest Rush

Career Highs

Career Highs

Receiving Yards

Receptions

Touchdowns

Longest Rush

Career Highs

Receiving Yards

Receptions

Touchdowns

Longest Rush

Receptions 5 (vs FIU 11/16/2012) **Receiving Yards** 108 (vs FIU 11/16/2012) Touchdowns 1, twice Longest Reception 60 (vs FIU 11/16/2012) Longest Rush

1, twice

Longest Reception 60 (vs FIU 11/16/2012)

Longest Reception 38 9vs Troy 10/27/2012)

5 (vs FIU 11/16/2012)

108 (vs FIU 11/16/2012)

6 (vs Troy 10/27/2012)

78 (vs Troy 10/27/2012)

2 (vs Troy 10/27/2012)

DeAndre Richardson R-Sr • 6-2 • 180 Jacksonville, FL Wide Receiver #2

2013 Season Highs

Receptions 4 (MT 9/21/13) **Receiving Yards** 43 (MT 9/21/13) Touchdowns Longest Reception 14 (MT 9/21/13) Longest Rush



Nexon Dorvilus R-Sr • 6-4 • 230 Miami, FL Tight End #9

Bellview, FL

9/22/2012) Tight End

#84

2013 Season Highs

4 (at UAB 10/5/13) Receptions **Receiving Yards** 16 (at Rice 9/28/13) Touchdowns 1 2X Longest Reception 15 (at Rice 9/28/13) Longest Rush



Alex Deleon 2013 Season Highs R-Jr • 6-4 • 210 Receptions

1 three times **Receiving Yards** 24 (at USF 9/14/13)

Touchdowns Longest Reception 24 (at USF 9/14/13) Longest Rush

Career Highs

Receptions Receiving Yards

4, twice 24 9at Alabama

Touchdowns 1 (at Alabama 9/22/2012) Longest Reception 24 (at USF 9/14/13) Longest Rush



R-Sr • 6-4 • 210 Waverly, IA Tight End #80

Darion Howard 2013 Season Highs

Receptions Receiving Yards Touchdowns Longest Reception Longest Rush

5 (MT 9/21/13) 40 (MT 9/21/13)

14 (at UAB 10/5/13)

Career Highs

Receptions 5 (MT 9/21/13) **Receiving Yards** 40 (MT 9/21/13) Touchdowns Longest Reception 14 (at UAB 10/5/13) Longest Rush

FAU 2013 Game and Career Game Highs - Special Teams



Sean Kelly So • 5-10 • 186 Oakland, FL Punter #16

2013 Season Highs

Longest Punt Number of Punts Punt Yards Punt Average Inside 20

63 (at Rice 9/28/13) 10 (at UM 8/30/13) 415 (at UM 8/30/13) 46.0 (at USF 9/14/13) 4 2X

Career Highs

Longest Punt Number of Punts Punt Yards Punt Average Inside 20

64 (vs FIU 11/16/212) 10 (at UM 8/30/13) 415 (at UM 8/30/13) 46.0 (at USF 9/14/13) 4 2X



R-Sr • 5-11 • 186 Longest Kick Orange City, FL FG in a game Kicker #42

Mitch Anderson 2013 Season Highs

PAT Attempts PAT Made

46 (at ECU 9/5/13) 2 times 5 (MT 9/21/13) 5 (MT 9/21/13)

Career Highs

Longest Kick FG in a game PAT Attemps PAT Made

53 (vs Navy 11/3/2012) 2, three times 5 2 X 5 (MT 9/21/13)



Robert Lohnes So • 5-6 • 140 Tampa, FL Wide Receiver Punt Returner #3

2013 Season Highs Punt Returns

Longest PR

Kick Returns

Kick Return Yards

4 (at Rice 9/28/13) Punt Return Yards 70 (at Rice 9/28/13) 47 (at Rice 9/28/13)

Career Highs

Punt Returns 4 (at Rice 9/28/13) Punt Return Yards 70 (at Rice 9/28/13) Longest PR 47 (at Rice 9/28/13) Kick Returns Kick Return Yards

The Opening Kick

Opponent	Toss/Elects	Attacks
@ŪM	Lost/Rec.	West
@ECU	Lost/Defends	North
@USF	Won/Defers	North
MT	Won/Defers	South
@Rice	Won/Defers	North
@UAB	Lost/Rec	South
Marshall	Won/Defers	North

FAU 2013 Season and Career Game Highs - Defense



2013 Season Highs

Sr • 6-3 • 238	Tackles	4 2X
Opalocka, FL	Tackles For Loss	1.0 2X
Defensive Line	Sacks	1.0 4X
#31	Int.	
	Int. Return Yards	
	Sacks Yardage	10 (at EC
	FR	10 yards

CU 9/5/13) 10 yards and TD

1 (at UM 8/30/13)

Tackles Tackles For Loss Sacks Int. Sacks Yardage FR

Int. Return Yards

Tackles

Sacks

Int

1,7X 1 (at Auburn 9/24/2011) Int. Return Yards 14 (at Auburn 9/24/2011) 10 (at ECU 9/5/13) 10 yards and TD

2, 3X

Career Highs

Career Highs

2 three times Tackles For Loss 1 (at Alabama 9/22/2012)

7 (at Louisiana 10/1/2011)



Sr • 6-5 • 260 Tackles Atlanta, GA Tackles For Loss **Defensive Line** Sacks

Kayvon Sherrill 2013 Season Highs

Int Int. Return Yards



Trevon Coley So • 6-2 • 235 Miramar, FL **Defensive Line**

Cory Henry Sr • 6-3 • 238

#95

2013 Season Highs Tackles 5 2 X Tackles For Loss 1 2X Sacks 1 (at USF 9/14/13)

Career Highs Tackles 5 2 X Tackles For Loss 1 2X 1 (at USF 9/14/13) Sacks

Martin Wright Sr • 6-4 • 250 Miami, FL Defensive Line #5

Apopka, FL

#19

#98

#34

2013 Season Highs

Tackles 4 (at ECU 9/5/13) Tackles For Loss 1.0-5 (MT 9/21/13) Sacks Int. Int. Return Yards

Tackles Sacks Int. Int. Return Yards

Career Highs 7 (vs ULM 12/3/2011) Tackles For Loss 2 (vs ULM 12/3/2011) 1, twice



Trey Hendrickson 2013 Season Highs Fr • 6-4 • 222

Tackles 2 (at ECU 9/5/13) Tackles For Loss 1-6 (at ECU 9/5/13) Defensive Line Sacks 1-6 (at ECU 9/5/13) Int. Int. Return Yards



Brandin Bryant 2013 Season Highs $R-Fr \cdot 6-2 \cdot 260$ Tackles Omaha, NE

8 (at ECU 9/5/13) Tackles For Loss 1 4X Defensive Line Sacks 1 2X Int. Int. Return Yards

Freedom Whitfield2013 Season Highs So • 6-2 • 2 Tackles 3 (at UM 8/30/13) Fort Pierce, FL Tackles For Loss Linebacker Sacks Int. Int. Return Yards

Career Highs

Tackles 2 (at ECU 9/5/13) Tackles For Loss 1-6 (at ECU 9/5/13) Sacks 1-6 (at ECU 9/5/13) Int. Int. Return Yards

Career Highs

Tackles Sacks Int Int. Return Yards

8 (at ECU 9/5/13) Tackles For Loss 1.5 (vs Wagner (8/31/2012) 1 3X

Career Highs

Tackles Tackles For Loss Sacks Int. Int. Return Yards 3 (at UM 8/30/13)

FAU Season and Career Highs - Defense

0.5 (at Rice 9/28/13)

0.5 (at Rice 9/28/13)

1 (at UM 8/30/13)



Adarius Glanton 2013 Season Highs

Sr • 6-1 • 215	Tackles
Lakeland, FL	Tackles F
Linebacker	Sacks
#4	Int.
	Int. Retur

10 2X For Loss 1 4X 1 2X n Yards

Tackles Tackles For Loss Sacks Int.

Career Highs

Tackles For Loss

Tackles

Sacks

Int.

Career Highs 12, twice 1,7X 1, 3X 1. twice Int. Return Yards 42 (at Georgia 9/15/2012)

11 (MT 9/21/13)

1 (vs WKU 10/15/2011)

0.5 (at Rice 9/28/13)

1-0 (at ECU 9/5/13)

1 (at UM 8/30/13)



Andrae Kirk Jr • 6-2 • 225 Miami, FL Linebacker

#45

Safety #26

Jr • 6-1 • 195

Bayville, NY

Fr • 5-11 • 175

Safety

Nickel

#7

#8

2013 Season Highs Tackles 11 (MT 9/21/13)

Tackles For Loss Sacks Int. Int. Return Yards 4 (at UM 8/30/13) Fumble Recovery 1-0 (at ECU 9/5/13)Fumble Recovery

Randell Johnson 2013 Season Highs

8	
Tackles	8 (at USF 9/14/13)
Tackles For Loss	3 (at USF 9/14/13)
Sacks	
Int.	
Int. Return Yards	
FF	1 (at USF 9/14/13)
	Tackles For Loss Sacks Int. Int. Return Yards

Career Highs

Tackles Tackles For Loss Sacks Int. Int. Return Yards

15 (vs ULM 12/3/2011) 3.5 (vs ULM 12/3/2011)

Jeremy McKnight 2013 Season Highs

Sr • 5-10 • 180 Tackles 6 2 X Round Rock, TX Tackles For Loss Sacks Int. Int. Return Yards

Tackles Sacks Int. Int. Return Yards

12 (at Georgia 9/15/2012) Tackles For Loss 1.5 (vs NT 9/29/2012)

6 (at UM 8/30/13)

Career Highs



Marc Mauro 2013 Season Highs

Tackles Tackles For Loss Sacks Int. Int. Return Yards Kick Return 1 for 9 (at UAB 10/5/13)

Career Highs

Tackles Tackles For Loss Sacks Int. Int. Return Yards Kick Return 1 for 9 (at UAB 10/5/13)



Cre'von LeBlanc2013 Season Highs

Tackles 5 (at UAB 10/5/13) Belle Glade, FL Sacks Interceptions Interception Return Yards **Kick Returns** Kick Return Yards Longest KR

Career Highs

Tackles 8 (vs Troy 10/27/2012)) Tackles For Loss 0.5 for 2 (at UAB 10/5/13) Tackles For Loss 0.5 for 2 (at UAB 10/5/13) Sacks Interceptions Interception Return Yards Kick Returns 4 (at Georgia 9/15/2012) Kick Return Yards 19 (vs USA 10/20/2012) Longest KR 32 (vs NT 9/29/2012)

1, twice

Int. Return Yards 4 (at UM 8/30/13)

FAU 2013 Game and Career Game Highs - Defense



Keith Reaser R-Sr • 6-0 • 190 Miami, FL Cornerback Punt Returner #3

2013 Season Highs 8 (at UM 8/30/13) Tackles Tackles For Loss 1.0 2X Sacks Int. BRUP 13X

Career Highs

Tackles 9 (vs ULM 12/3/2011) Tackles For Loss 1 3X Sacks Int. 1, twice BRUP 13X



D'Joun Smith Jr • 5-11 • 175 Miami, FL Cornerback Kick Returner #21

2013 Season High	IS
Tackles	4 2X
Tackles For Loss	1 (at USF 9/14/13)
BrUp	3 2X
Int.	1 3X
Int. Return Yards	1-75 TD (at USF 9/14/13)
	1 (MT 9/21/13)
	1 at Rice 9/28/13)

Career Highs Tackles

BrUps

Int.

4 (vs Wagner 8/31/2012) Tackles For Loss 1 (at USF 9/14/13) 3 (at ECU 9/5//13) 14X Int. Return Yards 1-75 TD (at USF 9/14/13) 1 (MT 9/21/13) 1 at Rice (9/28/13)



Damian Parms R-Jr • 6-2 • 195 Miami, FL DB #17

2013 Season High	IS
Tackles	8 (at UAB 10/5/13)
Tackles For Loss	1.5 (at UAB 10/5/13)
BrUp	1 4X
Int.	
Int. Return Yards	1-28 (MT 9/21/13)
Forced Fumble	2 (at ECU 9/5/13)

Career Highs Tackles 8 (at UAB 10/5/13) Tackles For Loss 1.5 (at UAB 10/5/13) BrUp 1 4x Int. Int. Return Yards 1-28 (MT 9/21/13) Forced Fumble 2 (at ECU 9/5/13)

The Name Game

Hey Freshman What's with the Name?

Three true freshmen, who played in the season opener present a tongue twister. #6 - Greg Hankerson, #12 - Tyler Henderson and #19 - Trey Henrickson.

The Johnsons

#15 Randell Johnson is from Miami while #58 Mustafa Johnson is from Corona, CA. The name on the front and back of the jerseys are the same, but they are of no relation. Quarterback #12 Jaquez Johnson is added to the mix and he hails from Starkville, MS.

The Henrys

Defensive lineman #31 Cory Henry is the elder of the group. While fellow lineman # 92 Joe Henry, no relation, is a junior.

The Jackson Two

Seniors Martese Jackson, #5, and Chris Jackson, #40, are on the same side of the ball but are of no relation.

Curtis X2

Newcomer Andrew Curtis has seen time on special teams while junior Stephen Curtis made the switch from QB to special teams in preseason camp and will look for his first duty.

Mr Smiths

D'Joun Smith has been an every day starter since his true freshman season. Jakobi is a true freshman and looking for his first time.

Tony and Lestar Thomas

Tony joined the Owls in 2012 while Lester is new to the squad. Lester began his collegiate career with playing time at USF and followed it up versus Middle Tennessee.

FAU - the last time

A kickoff was returned for a TD FAU: none Opponent: Richard Leonard, 100 yards (FIU), 11/16/12

A punt was returned for a TD FAU: Brittney Tellis 95 yards (Albany), 12/17/01 Opponent: T.Y. Hilton, 97 yards (FIU), 11/12/11

Blocked FG for a score FAU: Ertwyn Henry (Colgate), 12/13/03 Opponent: Jarrett Jones, 53 yards (ULL), 10/20/07

Blocked punt for a Score FAU: Todd Poitier (vs. Slippery Rock), 9/1/01 Opponent: Chris Rainey (Florida), 9/13/11

Blocked extra point returned for a score FAU: Darian Thomas (vs. North Texas), 11/8/08 Opponent: Dwight Brentley (ULL), 10/24/09

An interception was returned for a TD FAU: D'Joun Smith, 75 yards (at USF) 9/14/13) Opponent: Amarlo Herrera, 35 yards (Georgia), 9/15/12

A fumble was recovered for a TD FAU: Cory Henry, 10 yards (at USF) 9/14/13 Opponent: Q Smith, 75 yards (WKU), 11/10/2012

A safety was scored FAU: vs. ULM, 9/26/09 **Opponent:** WKU, 11/6/10

Player passed for five TDs FAU: Rusty Smith (vs. Memphis), 12/21/07 Rusty Smith (vs. FIU), 11/29/08 Opponent: Andre' Woodson (Kentucky), 9/29/07

50 pass attempts FAU: Jaquez Johnson, 50 (vs MT 9/21/13) Opponent: Daniel Meager, 61 (North Texas), 9/22/07

40 pass attempts FAU: Graham Wilbert, 40 (vs. Troy), 10/27/12 Opponent: Dan LeFevour, 40 (Central Michigan), 12/26/08

40 pass completions FAU: none Opponent: none

30 pass completions FAU: Jaquez Johnson, 31 (MT 9/21/13) **Opponent:** Levi Brown, 36 (Troy), 11/21/09

500 yards passing FAU: none Opponent: none

400 yards passing FAU: Graham Wilbert, 403 yards (vs. FIU), 11/16/12 Opponent: Levi Brown, 477 yards (Troy), 11/21/09

300 yards passing

FAU: Jaquez Johnson, 321 (MT 9/21/13) Opponent: Aaron Murray, 342 yards (Georgia), 9/15/12

75-yard touchdown reception
FAU: Lester Jean, 80 yards (vs. Arkansas State), 10/23/10
Opponent: Kenny Bell, 85 yards (Alabama), 9/22/12

70-yard non-scoring reception FAU: Chris Bonner, 70 yards (vs. ULL), 10/24/09 Opponent: Jerrel Jernigan, 70 yards (Troy), 11/24/09

Team gained 500 yards passing FAU: none Opponent: none

Player rushed for five touchdowns FAU: none Opponent: none

Player rushed for four touchdowns FAU: Alfred Morris, 4 TD (vs. UAB), 11/26/11 Opponent: Ryan Aplin, 4 TD (Arkansas State), 11/5/11

Player rushed for three touchdowns FAU: Alfred Morris, 4 TD (vs. UAB), 11/26/11 Opponent: Reggie Whatley, 3 (MT 9/21/13)

30 rushing attempts FAU: Alfred Morris, 38 (vs. UAB), 11/26/11 **Opponent:** Bobby Rainey, 34 (WKU), 10/15/11

150 yards rushing FAU: Alfred Morris, 198 yards (vs. UAB), 11/26/11 Opponent: Reggie Whatley, 154 (MT 9/21/13)

Two players rushed for over 100 yards FAU: Jonathan Wallace (17-117) and Jaquez Johnson (19/105) (at UAB 10/5/13) Opponent: Reggie Watley (10-154) and Jordan Parker (28-115) MT 9/21/13)

75-yard touchdown run FAU: none Opponent: Edwin Baker, 80 yards (Michigan State), 9/11/10

50-yard touchdown run FAU: Charles Pierre, 74 yards, (vs. WKU), 10/18/08 Opponent: Edwin Baker, 80 yards (Michigan State), 9/11/10

Team gained 300 yards rushing FAU: none Opponent: Georgia, 328 yards, 9/15/12

Five touchdown receptions FAU: none Opponent: Sidney Rice, 5 TD (South Carolina), 9/23/06 Four touchdown receptions FAU: none Opponent: Sidney Rice, 5 TD (South Carolina), 9/23/06

Three touchdown receptions FAU: Cortez Gent, 3 TD (vs. FIU), 11/29/08 Opponent: Sidney Rice, 5 TD (South Carolina), 9/23/06

15 receptions FAU: Anthony Crissinger-Hill, 15 (vs. Hawaii), 9/4/04 **Opponent:** none

10 receptions FAU: Jason Harmon, 11 (vs. ULM), 9/26/09 Opponent: Frantrell Forest, 11 (UAB), 9/6/08

200 yards receiving FAU: none Opponent: none

100 yards receiving FAU: William Dukes, 104 (at WKU), 11/10/2012 Opponent: Brelan Chancellor, 135 yards (North Texas), 9/29/12

Two players with 100 yards receiving FAU: Cortez Gent (7-108) and Chris Bonner (6-139), vs. FIU, 11/29/08 Opponent: Brandon Marshall (5-104) and Mike Walker (4-104), UCF, 9/13/03

50-yard field goal FAU: Mark Myers, 53 yards (vs. Northern Arizona), 12/6/03 Mitch Anderson, 53 yards (vs Navy), 11/3/2012 Opponent: Cade Foster, 52 yards (Alabama), 9/22/12

45-yard field goal FAU: Mitch Anderson, 46 yards (at.ECU), 9/5/13 Mitch Anderson, 47 yards (at WKU, 11/10/2012 Opponent: Zach Olen, 48 yards (North Texas), 9/29/12

Four field goals FAU: none Opponent: Cole Foster & Jeremy Shelley (2 each/ Alabama) 9/22/12

Played on both sides of the ball FAU: Daniel McKinney (at WKU), 11/10/2012 Trevon Coley (vs Troy), 10/27/12 Stetson Wilson (vs. Edward Waters), 11/27/04

Team scored 50 points FAU: vs. ULL, 51 points, 10/24/09 Opponent: Georgia, 56 points, 9/15/12 Team scored 30 points or more in a quarter FAU: FAU, 30 points (2nd Q vs. North Texas), 10/17/09 Opponent: FIU, 28 points (4th Q), 11/29/08

Team scored 50 points in a half FAU: none Opponent: none

Team gained 500 yards total offense FAU: at UAB, 579 yards 10/5/13 Opponent: Georgia, 713 yards, 9/15/12

FAU played an overtime game FAU vs MT (9/21/13) MT 42-35

0-0 after regulation time FAU vs. Arkansas State, 10/22/05 (ASU won 3-0) *Only time in NCAA history a game was tied at 0-0 at game's end

Wins on a last minute field goal FAU: North Texas, 11/12/05 (26-23) Opponent: Marshall, 10/12/13 (24-23)

A shutout was recorded FAU: Arkansas State, 10/28/06 (29-0) Opponent: Michigan State, 9/10/11 (44-0)

Quickest to be scored upon Oklahoma State, 00:13 (Andre Sexton 14-yard interception return for a score), 9/8/07

FAU won its home season opener FAU 7, Wagner 3 (8/31/12)

FAU arrived day of game FAU: vs. ULL, 10/6/05



Individual Game Captains

Opponent @Miami @ECU @USF MT @Rice @UAB Marshall

Stryffeler, Kirk, M. Johnson, Wallace, Wright Stryffeler, Kirk, M. Johnson, Wallace, McKnight Stryffeler, Kirk, M. Johnson, Wallace Stryffeler, Kirk, M. Johnson, Wallace Stryffeler, Kirk, M. Johnson, Wallace Stryffeler, Kirk, M. Johnson, Wallace

FOOTBALL NAMES 2013 CAPTAINS

Florida Atlantic University's Head Football Coach Carl Pelini announced the 2013 captains, voted upon by the team, as senior center Mustafa Johnson, senior running back Jonathan Wallace, senior defensive lineman Andrew Stryffeler and junior linebacker Andre Kirk.

Johnson became a vocal leader in 2012 as a junior college transfer. He earned a starting spot for the 2012 season opener. Following the conclusion of the season he began working with underclassman and newcomers to fill the gaps left by four senior starting offensive linemen. That leadership has continued throughout the spring, summer and pre-season camp.

Wallace led the Owls in rushing a year ago with 673 yards, an average of 3.8 yards per carry, in 11 games played and found the end zone six times. He split time with two backs and may be in a similar situation in 2013.

Stryffeler saw action in six 2012 games and recorded eight tackles and one quarterback hurry. The Sanford, NC native has seen action in 18 games during his career and has been among the team's two-deep since coming to Boca Raton. His hard work lead by example will be a key to the FAU defense.

Kirk, the youngest of the four captains, was fourth in total tackles a year ago and returns as the team's second leading tackler. He is a true junior that will be a part of an experienced defense and one that enters the season deep at the linebacker

position.

Pelini stated that the captains will be a part of each coin toss and will be joined by seniors so that every senior will have the opportunity to represent the Owls for the official coin toss at least once during the season.



FAU vs Miami (Aug 30, 2013 at Miami Gardens, Fla.)

Scor FAU Mian	e by Qu a ni	arters	1 0 3	2 3 17	3 3 14	4 0 0	Score 6 34	Record: (0-1) Record: (1-0)
Seen	na Sum	mon						
Scoring Summary: 1st 06:46 UM Matt Goudis 35 yd field goal, 6-63 2:49, FAU								
UM 3								
2nd 13:03 UM Duke Johnson 53 yd run (Matt Goudis kick), 4 0:58, FAU 0 - UM 10								t Goudis kick), 4-93
	08:30	EAH						goal, 12-67 4:33,
	08:50	ГAU			I, MIIC. UM 10		ya nela g	goal, 12-07 4:55,
	06:02	UM					eld goal,	8-47 2:28, FAU 3 -
			UN	M 13		•	0	
	02:00	UM						n Stephen Morris
2	10.20	EAL						2, FAU 3 - UM 20
3rd	d 10:30 FAU Anderson, Mitch 20 yd field goal, 7-17 3:25, FAU 6 - UM 20							
	04:43	UM					ın (Matt	Goudis kick), 4-78
			1:2	27, FA	U 6 - L	JM 27	7	
	01:06	UM						Boudis kick), 1-4
			0:0)4, FA	U 6 - L	JM 34	ł	
						F	AU	UM
FIRS	T DOW	NS				18		20
	HES-YA			Γ)			3-133	38-303
	SING YI						17	200
	es Att-Co						2-16-0	31-18-1
	AL OFF			YS-Y	ARDS		5-250	69-503
	ole Retur		ds				-0	0-0
	Returns-						-6	7-51
	off Retur						-67	1-11
	ception F			rds			-4	0-0
	(Numbe)				0-41.5	4-44.8
	ples-Lost					-	-1	0-0
	ties-Yar						-25	8-67
Possession Time						3.	3:18	26:42

RUSHING: FAU-Wallace, Jonathan 10-34; Johnson, Jaquez 15-30; Juste, DJ 7-28; Hankerson, Greg 6-22; Jackson, Martese 5-19. Miami-Duke Johnson 19-186; Herb Waters 1-63; E. Clements 6-23; Gus Edwards 6-19; Stephen Morris 1-16; D. Crawford 2-6; Maurice Hagens 1-2; TEAM 1-minus 2; Ryan Williams 1-minus 10.

6 of 19

0 of 1

2-2

1 - 10

4 of 14

1 of 3

3-4

5-24

Third-Down Conversions

Fourth-Down Conversions

Red-Zone Scores-Chances

Sacks By: Number-Yards

PASSING: FAU-Johnson, Jaquez 11-20-0-83; Hankerson, Greg 5-11-0-34; TEAM 0-1-0-0. Miami-Stephen Morris 15-27-1-160; Ryan Williams 3-4-0-40.

RECEIVING: FAU-German, Melvin 3-34; Wallace, Jonathan 2-23; Stoshak, Jenson 2-18; Dukes, William 2-12; Richardson, DeAndre 2-9; Dorvilus, Nexon 2-5; Whitehead, Lucky 1-18; Deleon, Alex 1-1; Jackson, Martese 1-minus 3. Miami-Allen Hurns 5-34; Clive Walford 3-34; Herb Waters 2-49; Rashawn Scott 2-28; Stacy Coley 2-19; Phillip Dorsett 2-14; Duke Johnson 1-38; Stephen Morris 1-minus 16.

INTERCEPTIONS: FAU-Kirk, Andrae 1-4. Miami-None.

FUMBLES: FAU-Johnson, Jaquez 1-1. Miami-None.

Stadium: Sun Life Stadium Attendance: 50151 Kickoff time: 8:03 pm End of Game: 11:23 pm/Total elapsed time: 3:23 Temperature: 84 deg Wind: SSE 7mph Weather: Partly Cloudy 72%rh

SACKS (UA-A): FAU-Henry, Cory 1-0. Miami-A. Chickillo 1-0; T. Armbrister 1-0; Olsen Pierre 1-0; Ufomba Kamalu 0-1; David Gilbert 0-1; Kacy Rodgers II 1-0.

TACKLES (UA-A): FAU-Glanton, Adarius 7-1; Reaser, Keith 7-1; Johnson, Randell 3-4; Parms, Damian 5-1; Kirk, Andrae 2-4; Henry, Cory 4-0; McKnight, Jeremy 3-1; Whitfield, Freedom 3-0; Milstead, Christian 2-1; Smith, D'Joun 2-1; Bryant, Brandin 1-2; Juste, DJ 1-1; Ogbonda, Shalom 1-1; Brown, Reggie 1-0; Sherrill, K. 1-0; Neasman, Sharrod 1-0; Wright, Martin 1-0; Henry, Joe 1-0; Eugene, Robinson 0-1; Coley, Trevon 0-1. Miami-D. Perryman 5-1; Alex Figueroa 5-0; Jimmy Gaines 3-2; T. Cornileus 3-2; A. Chickillo 2-3; A. Crawford 4-0; Kacy Rodgers II 4-0; Shayon Green 2-2; Olsen Pierre 2-1; L. Robinson 0-3; T. Armbrister 2-0; Artie Burns 2-0; Corn Elder 2-0; Jelani Hamilton 2-0; D. Crawford 2-0; R. Jenkins 1-1; Tyriq McCord 1-1; Jermaine Grace 1-1; Raphael Kirby 1-0; Justin Renfrow 1-0; Phillip Dorsett 1-0; Preston Dewey 1-0; Ladarius Gunter 1-0; Nate Dortch 1-0; Ufomba Kamalu 0-1; AJ Highsmith 0-1; David Gilbert 0-1.



FAU vs East Carolina (Sep 05, 2013 at Greenville, N.C.)

Sco FAI	re by Qu	uarters	1 3	2 3	3 0	4 7	Score 13	Record: (0-2,0-1)
	Carolin	a	7	14	0	0	31	Record: (2-0,1-0)
Sco	ring Sur	nmary:						
1st	10:30	ECŮ	GRA	YSC	DN, Da	von 18	yd pass	from
			CAF	DEN	J, Shar	ne (HA	ŘVÊY, V	Warren kick),
		11-81	4:30, 1	FAU	0 - EC	U 7		
	03:07	FAU	And	erson	, Mitcl	h 44 yc	l field go	al, 4-0 0:50,
		FAU 3					C C	
2nd	11:55	FAU	And	erson	, Mitcl	h 46 yc	l field go	al, 9-32 4:43,
FAU 6 - ECU 7								
	10:35	ECU	HAF	RDY,	Justin	1 yd p	ass from	CARDEN,
			Shar	e (H	ARVE	Y, Wa	rren kick	c), 4-12 1:20,
		FAU 6	- EC	U 14				
	09:13	ECU	COC	PER	, Vntv	us 7 yc	l run (HA	ARVEY,
Warren kick), 3-12 1:13, FAU 6 - ECU 21								
3rd	10:12	ECU	HAF	RVEY	, War	ren 22	yd field	goal, 4-0 1:24,
		FAU 6	- EC	U 24			-	-
	00:46	ECU	HAI	RST	ON, Cł	nris 4 y	d run (H	ARVEY,
			War	ren k	ick), 9-	-67 3:1	7, FAU	6 - ECU 31
4th	01:03	FAU	Duk	es, W	'illiam	2 yd p	ass from	Hankerson,
			Greg	g (An	derson	, Mitch	n kick), 1	1-64 3:44, FAU
			13 -	ECU	31			
							FAU	ECU

	FAU	LUU
FIRST DOWNS	16	16
RUSHES-YARDS (NET)	34-109	34-115
PASSING YDS (NET)	183	202
Passes Att-Comp-Int	40-23-2	30-20-0
TOTAL OFFENSE PLAYS-YARDS	74-292	64-317
Fumble Returns-Yards	0-0	0-0
Punt Returns-Yards	4-34	0-0
Kickoff Returns-Yards	3-65	2-104
Interception Returns-Yards	0-0	2-44
Punts (Number-Avg)	5-42.0	6-42.0
Fumbles-Lost	2-1	3-2
Penalties-Yards	2-9	7-44
Possession Time	34:03	25:57
Third-Down Conversions	7 of 18	5 of 13
Fourth-Down Conversions	1 of 2	1 of 1
Red-Zone Scores-Chances	1-3	5-6
Sacks By: Number-Yards	3-26	6-21

RUSHING: FAU-Wallace, Jonathan 10-44; Johnson, Jaquez 12-39; Hankerson, Greg 5-12; Jackson, Martese 4-8; Warren, Jay 2-7; Juste, DJ 1-minus 1. East Carolina-COOPER, Vntvus 20-100; HUNTER, Cory 3-11; HAIRSTON, Chris 5-8; CARDEN, Shane 6-minus 4.

PASSING: FAU-Hankerson, Greg 14-26-1-116; Johnson, Jaquez 9-14-1-67. East Carolina-CARDEN, Shane 17-25-0-191; KEITH, Cody 3-5-0-11.

RECEIVING: FAU-Dukes, William 6-36; McKinney, Daniel 5-43; Wallace, Jonathan 4-12; Stoshak, Jenson 2-63; Warren, Jay 2-14; Juste, DJ 2-2; Dorvilus, Nexon 1-9; Deleon, Alex 1-4. East Carolina-COO-PER, Vntvus 5-49; HARDY, Justin 4-36; GRAYSON, Davon 2-29; JONES, Isaiah 2-16; HUNTER, Cory 2-9; HAIRSTON, Chris 1-18; WIGGINS, Reese 1-16; WORTHY, Cam 1-15; RAY, Lance 1-10; WEBSTER, Danny 1-4.


INTERCEPTIONS: FAU-None. East Carolina-HAWKINS, Josh 1-26; FALLS, Maurice 1-18.

FUMBLES: FAU-Hankerson, Greg 2-1. East Carolina-HARDY, Justin 1-1; COOPER, Vntvus 1-0; HAIRSTON, Chris 1-1.

Stadium: Dowdy-Ficklen Attendance: 37533 Kickoff time: 7:30 p.m. End of Game: 10:47 Total elapsed time: 3:17 Temperature: 81 F Wind: W @ 5 Weather: clear

SACKS (UA-A): FAU-Glanton, Adarius 1-0; Henry, Cory 1-0; Hendrickson, Trey 1-0. East Carolina-PEGUES, Lee 3-0; STANLEY, Terrel 1-0; BIGGER, Zeek 1-0; ROSE, Chrishon 1-0.

TACKLES (UA-A): FAU-Bryant, Brandin 7-1; Glanton, Adarius 5-3; McKnight, Jeremy 5-1; Parms, Damian 3-2; Wright, Martin 3-1; Kirk, Andrae 2-2; Henry, Cory 3-0; Thomas, Lester 3-0; Smith, D'Joun 1-1; Reaser, Keith 1-1; Milstead, Christian 1-1; Johnson, Randell 1-1; Stryffeler, A. 1-1; Coley, Trevon 1-1; Orsino, Josh 1-0; LeBlanc, Crevon 1-0; Neasman, Sharrod 1-0; Eugene, Robinson 1-0; Johnson, Jaquez 1-0; Dukes, William 1-0; Hendrickson, Trey 1-0; Hankerson, Greg 1-0. East Carolina-WILLIAMS, Brndn 8-1; BIGGER, Zeek 7-2; HAWKINS, Josh 5-1; TUDOR, Kyle 3-1; OVERTON, Mntese 3-0; PEGUES, Lee 3-0; THOMPSON, Chip 3-0; WOULLARD, Gabe 3-0; GROVE, Jeremy 2-1; DOBSON, Michael 1-2; STANLEY, Terrel 2-0; WILLIAMS, Terry 2-0; COGGINS, Chrlie 2-0; ALLEN, Detric 2-0; ROSE, Chrishon 2-0; MAGAZU, Damon 2-0; ARMSTRONG, Adns 2-0; IVEY, Lamar 1-1; JOHNSON, Derrel 1-1; FALLS, Maurice 0-2; MAYO-TAPP, Doug 1-0; WHITE, Johnthon 1-0; PRES-LEY, Fred 1-0.



FAU vs USF (Sep 14, 2013 at Tampa, Fla.)

Score by Quarters 1		2	3	4	Score
FAU 7		7	7	7	28
USF 10	0	0	0	0	10

Scori	ng Sum	mary:	
1st	10:29	FAU	Henry, Cory 10 yd fumble recovery (Kelly,
			Sean kick), , FAU 7 - USF 0
	05:07	USF	KLOSS, Marvin 50 yd field goal, 5-48 2:05,
			FAU 7 - USF 3
	03:36	USF	EPPES, Ryan 25 yd pass from BENCH, Steven
			(KLOSS, Marvin kick), 3-27 0:50, FAU 7 -
			USF 10
2nd	00:35	FAU	Johnson, Jaquez 4 yd run (Anderson, Mitch
			kick), 9-80 2:40, FAU 14 - USF 10
3rd	01:42	FAU	Wallace, Jonathan 1 yd run (Anderson, Mitch
			kick), 6-39 3:36, FAU 21 - USF 10
4th	03:12	FAU	Smith, D'Joun 75 yd interception return (An
			derson, Mitch kick), , FAU 28 - USF 10

	FAU	USF
FIRST DOWNS	13	15
RUSHES-YARDS (NET)	36-130	40-167
PASSING YDS (NET)	98	130
Passes Att-Comp-Int	17-10-1	25-9-1
TOTAL OFFENSE PLAYS-YARDS	53-228	65-297
Fumble Returns-Yards	1-10	0-0
Punt Returns-Yards	4-4	2-0
Kickoff Returns-Yards	3-83	4-81
Interception Returns-Yards	1-75	1-6
Punts (Number-Avg)	8-46.0	7-44.1
Fumbles-Lost	2-0	2-2
Penalties-Yards	7-56	9-80
Possession Time	29:31	30:29
Third-Down Conversions	4 of 13	4 of 14
Fourth-Down Conversions	0 of 0	0 of 2
Red-Zone Scores-Chances	2-2	0-1
Sacks By: Number-Yards	3-12	1-0

RUSHING: FAU-Wallace, Jonathan 13-65; Johnson, Jaquez 18-55; Juste, DJ 3-7; Warren, Jay 2-3. USF-SHAW, Marcus 22-159; PIERRE, Michael 5-12; BENCH, Steven 10-10; EVELD, Bobby 3-minus 14.

PASSING: FAU-Johnson, Jaquez 10-17-1-98. USF-BENCH, Steven 8-23-1-128; EVELD, Bobby 1-2-0-2.

RECEIVING: FAU-McKinney, Daniel 6-42; Deleon, Alex 1-24; Dukes, William 1-18; Warren, Jay 1-8; Howard, Darion 1-6. USF-DA-VIS, Andre 3-45; EPPES, Ryan 1-25; WELCH, Deonte 1-18; MCFAR-LAND, Mike 1-16; BRAVO-BROWN, St 1-12; DUNKLEY, Chris 1-12; PRICE, Sean 1-2.

INTERCEPTIONS: FAU-Smith, D'Joun 1-75. USF-LATTIMORE, DeDe 1-6.

FUMBLES: FAU-Deleon, Alex 1-0; Johnson, Jaquez 1-0. USF-EVELD, Bobby 1-1; BENCH, Steven 1-1.

SACKS (UA-A): FAU-Wright, Martin 0-1; Glanton, Adarius 0-1; Coley, Trevon 1-0; Bryant, Brandin 1-0. USF-GIDDINS, Ryne 1-0.

TACKLES (UA-A): FAU-Glanton, Adarius 6-4; Johnson, Randell 6-2; Smith, D'Joun 4-0; Parms, Damian 3-1; Coley, Trevon 3-0; Reaser, Keith 3-0; Bryant, Brandin 3-0; Eugene, Robinson 3-0; Kirk, Andrae 2-1; Wright, Martin 1-2; Milstead, Christian 2-0; Relf, Robert

1-1; McKnight, Jeremy 1-1; Henry, Cory 0-2; Brown, Reggie 1-0; Ishmar, Hakeeme 1-0; Hendrickson, Trey 1-0; Stryffeler, A. 1-0; Thomas, Lester 1-0; Curtis, Andrew 0-1; Neasman, Sharrod 0-1. USF-HARRIS, Nigel 6-6; JOYCE, Mark 7-0; LATTIMORE, DeDe 3-4; CHANDLER, Todd 3-0; EPPES, Ryan 2-1; MIMS, Tevin 2-1; WARD, Johnny 2-1; WATSON, Elkino 1-2; DURDEN, Kenneth 2-0; SALINAS, Brando 2-0; SAFFOLD, Torrel 2-0; JENKINS, JaQuez 1-1; GRIFFIN, Trevon 1-1; SAGER, Luke 0-2; KLOSS, Marvin 1-0; GID-DINS, Ryne 1-0; MONTGOMERY, Fid 1-0; LYNCH, Aaron 0-1.

Stadium: Raymond Jame Attendance: 33792 Kickoff time: 7:00 PM End of Game: 10:09 PM Total elapsed time: 3:09 Temperature: 90 Wind: Weather: Cloudy, Rainy



Middle Tennessee vs FAU (Sep 21, 2013 at Boca Raton, FL)

	e by Qua le Tennes		1 7 0	2 7 7	3 7 14	4 14 14	OT 7 0	Score 42 35
Scori	ing Sumr	nary:						
1st 05:28 MT				PARKER, Jordan 10 yd run (CLARK, Cody kick), 10-72 4:59, MT 7 - FAU 0				
2nd	11:55	FAU	Jac	ikes, W quez (A FAU	Anderson	yd pass , Mitch	s from kick),	Johnson, 2-10 0:45, MT
	02:53	MT			EY, Reg 0 2:43, 1			CLARK, Cody
3rd	09:42	FAU	Jol	hnson,		' yd run	(Ande	erson, Mitch
	05:58	MT	CA KI	ARMIC LGOR	HAEL,	C. 2 yd n (CLA	pass f	
	01:38	FAU	Jol	hnson,		yd run		erson, Mitch 21
4th	12:07	MT	W	HATL	EY, Reg	gie 19 y	d run (CLARK, Cody
	03:50	FAU	kick), 11-75 4:31, MT 28 - FAU 21 McKinney, Daniel 7 yd pass from Johnson, Jaquez (Anderson, Mitch kick), 13-80 3:46, MT 28 - FAU 28					om Johnson,
	01:32	MT	W	HATL				CLARK, Cody
	00:03	FAU	W] Jac	hitehea quez (A	d, Lucky	y 21 yd	pass fi	20 com Johnson, 9-54 1:29, MT
OT	15:00	MT	35 - FAU 35 GRISWOULD, Kyle 19 yd pass from KILGORE, Logan (CLARK, Cody kick), 3-25 0:00, MT 42 - FAU 35					

	MT	FAU
FIRST DOWNS	21	28
RUSHES-YARDS (NET)	45-296	45-182
PASSING YDS (NET)	150	321
Passes Att-Comp-Int	24-13-2	50-31-2
TOTAL OFFENSE PLAYS-YARDS	69-446	95-503
Fumble Returns-Yards	0-0	0-0
Punt Returns-Yards	0-0	2-8
Kickoff Returns-Yards	2-80	5-96
Interception Returns-Yards	2-0	2-28
Punts (Number-Avg)	5-47.2	4-37.2
Fumbles-Lost	0-0	5-3
Penalties-Yards	1-7	4-25
Possession Time	27:52	32:08
Third-Down Conversions	8 of 15	13 of 20
Fourth-Down Conversions	1 of 1	2 of 3
Red-Zone Scores-Chances	5-6	4-6
Sacks By: Number-Yards	4-26	0-0

RUSHING: Middle Tennessee-WHATLEY, Reggie 10-154; PARK-ER, Jordan 28-115; KILGORE, Logan 3-19; GRAMMER, Austin 3-10; TEAM 1-minus 2. FAU-Wallace, Jonathan 20-85; Moore, Tony 4-36; Johnson, Jaquez 15-34; Warren, Jay 6-27.

PASSING: Middle Tennessee-KILGORE, Logan 13-23-1-150; GRAMMER, Austin 0-1-1-0. FAU-Johnson, Jaquez 31-50-2-321.

RECEIVING: Middle Tennessee-JEFFERSON, T. 5-66; GRIS-WOULD, Kyle 2-31; CLARKE, Devin 2-26; PARKER, Jordan 2-8; HENRY, Marcus 1-17; CARMICHAEL, C. 1-2. FAU-McKinney, Daniel 9-82; Howard, Darion 5-40; Dukes, William 4-73; Richardson, DeAndre 4-43; Stoshak, Jenson 4-38; Wallace, Jonathan 3-10; Whitehead, Lucky 1-21; Dorvilus, Nexon 1-14.

INTERCEPTIONS: Middle Tennessee-BYARD, Kevin 1-0; SIN-GLETARY, J. 1-0. FAU-Parms, Damian 1-28; Smith, D'Joun 1-0.

FUMBLES: Middle Tennessee-None. FAU-Johnson, Jaquez 2-1; Brown, Reggie 1-1; McKinney, Daniel 1-0; Warren, Jay 1-1.

SACKS (UA-A): Middle Tennessee-NOLAN, Dearco 3-0; GASQUE, L. 1-0. FAU-None.

TACKLES (UA-A): Middle Tennessee-BARBER, T.T. 9-5; HENRY, C. 5-5; WALKER, Xavier 8-1; GILSTRAP, K. 7-2; ROBERTS, S. 4-4; BLUNT, Roderic 2-4; BYARD, Kevin 1-4; NOLAN, Dearco 3-1; MCNEIL, Patrick 2-1; SINGLETARY, J. 2-1; BENNETT, D. 2-0; GASQUE, L. 2-0; SEAMSTER, Sammy 2-0; ROBERSON, James 1-1; BASTIEN, S. 1-1; STATEN, Jimmy 1-1; ANTOINE, A. 0-2; BROWN, Chris 1-0; PARKER, Jordan 1-0; FENNELL, J. 1-0; RHODES, Steven 1-0; WILSON, William 1-0; KELLY, John 1-0; HUFF, Shaquille 0-1. FAU-Kirk, Andrae 5-6; Glanton, Adarius 4-5; Parms, Damian 1-6; Milstead, Christian 5-1; McKnight, Jeremy 2-4; Coley, Trevon 2-3; LeBlanc, Crevon 3-0; Henry, Cory 2-1; Wright, Martin 2-1; Juste, DJ 0-3; Thomas, Lester 2-0; Richardson, DeAndre 0-2; Smith, D'Joun 0-2; Reaser, Keith 1-0; Johnson, Randell 1-0; Relf, Robert 1-0; Henry, Joe 1-0; Jackson, Chris 1-0; Eugene, Robinson 0-1; Bryant, Brandin 0-1.

Stadium: FAU Stadium Attendance: 13,911 Kickoff time: 12:07 End of Game: 3:35 Total elapsed time: 3:28 Temperature: 87 Wind: E 1 MPH Weather: Ptly Cloudy,66% Hum



FAU vs Rice (Sep 28, 2013 at Houston, Texas)

Score by Quarters	1	2	3	4	Score	
FAU	7	0	0	7	14	
Rice	3	3	0	12	18	
Scoring Summary:				~ .		

1st	06:40	RICE	BOSWELL, Chris 45 yd field goal, 11-50
			5:17, FAU 0 - RICE 3
	05:01	FAU	Dukes, William 58 yd pass from
			Hankerson, Greg (Anderson, Mitch kick),
			1-58 0:09, FAU 7 - RICE 3
2nd	05:05	RICE	BOSWELL, Chris 47 yd field goal, 11-56
			4:40, FAU 7 - RICE 6
4th	06:07	FAU	Dorvilus, Nexon 15 yd pass from
			Hankerson, Greg (Anderson, Mitch kick),
			5-80 1:54, FAU 14 - RICE 6
	04:17	RICE	BAUER, Cody 7 yd fumble recovery
			(McHARGUE, Taylo pass failed), , FAU
			14 - RICE 12
	03:35	RICE	DILLARD, Darik 20 yd run
			(McHARGUE, Taylo pass failed), 2-41
			0:31, FAU 14 - RICE 18

	FAU	RICE
FIRST DOWNS	15	18
RUSHES-YARDS (NET)	28-109	51-214
PASSING YDS (NET)	277	74
Passes Att-Comp-Int	46-22-2	25-7-1
TOTAL OFFENSE PLAYS-YARDS	74-386	76-288
Fumble Returns-Yards	0-0	1-7
Punt Returns-Yards	6-72	3-23
Kickoff Returns-Yards	0-0	0-0
Interception Returns-Yards	1-20	2-22
Punts (Number-Avg)	7-43.7	10-46.9
Fumbles-Lost	2-2	0-0
Penalties-Yards	8-80	5-63
Possession Time	28:55	31:05
Third-Down Conversions	5 of 18	4 of 16
Fourth-Down Conversions	0 of 3	0 of 1
Red-Zone Scores-Chances	1-2	1-1
Sacks By: Number-Yards	4-15	2-23

RUSHING: FAU-Wallace, Jonathan 12-78; Whitehead, Lucky 1-9; Juste, DJ 2-9; Warren, Jay 3-7; Hankerson, Greg 10-6. Rice-McHAR-GUE, Taylo 15-76; DILLARD, Darik 11-62; DAVIS, Jawon 9-39; PETERSEN, Turne 9-31; TURNER, Luke 3-9; JACKSON, Driphu 2-minus 1; TEAM 2-minus 2.

PASSING: FAU-Hankerson, Greg 22-46-2-277. Rice-McHARGUE, Taylo 7-25-1-74; TURNER, Luke 0-0-0-0; JACKSON, Driphu 0-0-0-0.

RECEIVING: FAU-Dukes, William 3-72; McKinney, Daniel 6-104; Stoshak, Jenson 3-28; Whitehead, Lucky 3-27; Wallace, Jonathan 3-14; Dorvilus, Nexon 2-16; Warren, Jay 1-10; Richardson, DeAndre 1-6. Rice-TAYLOR, Jordan 3-39; PETERSEN, Turne 2-21; HULL, Mario 2-14.

INTERCEPTIONS: FAU-Smith, D'Joun 1-20. Rice-CALLAHAN, Bryce 1-22; HILL, Malcolm1-0.

FUMBLES: FAU-Lohnes, Robert 1-1; Hankerson, Greg 1-1. Rice-None.

SACKS (UA-A): FAU-Wright, Martin 0-1; Kirk, Andrae 0-1; Henry, Cory 1-0; Glanton, Adarius 1-0; Johnson, Randell 1-0. Rice-RAD-CLIFFE, Jame 1-0; BAUER, Cody 1-0. TACKLES (UA-A): FAU-Kirk, Andrae 5-4; Parms, Damian 6-1; Reaser, Keith 6-0; Coley, Trevon 3-2; McKnight, Jeremy 3-1; Bryant, Brandin 3-1; Johnson, Randell 3-1; Smith, D'Joun 3-0; Milstead, Christian 2-1; Glanton, Adarius 2-1; Eugene, Robinson 2-0; Stryffeler, A. 2-0; Ogbonda, Shalom 2-0; Thomas, Lester 1-0; Dorvilus, Nexon 1-0; Henry, Cory 1-0; Fischer, Joe 1-0; Hendrickson, Trey 0-1; Whitfield, Freedom 0-1; Henry, Joe 0-1; Wright, Martin 0-1. Rice-CALLAHAN, Bryce 6-1; KUTZLER, Michae 6-1; LELAND, Tanner 4-2; MOUCH-ANTAF, Stu 3-2; WHITE, Julius 4-0; BAUER, Cody 3-0; COVING-TON, Chri 3-0; TURNER, Luke 3-0; HILL, Malcolm 2-1; LYONS, Alex 1-2; GAINES, Phillip 2-0; RADCLIFFE, Jame 2-0; SKINNER, Josh 1-1; PORRAS, Paul 1-1; FARRIMOND, Jame 1-0; FUHRMAN, G. 1-0; BAKER, Gabe 1-0; CANADY, Anthony 1-0; REUE, Andrew 1-0; FRANCIS, Alex 1-0; WARREN, Justin 1-0; POLLARD, Ryan 0-1.

Stadium: Rice Stadium Attendance: 14380 Kickoff time: 6:05 p.m. End of Game: 9:46 p.m. Total elapsed time: 3:41 Temperature: 83 Wind: S 5 Weather: Partly Cloudy



Score	by Quart	ers 1	2	3	4	Score
FAU		3	20	6	8	37
UAB		10	3	10	0	23
Scorin	g Summa	ary:				
1st	09:54	FAU		on, Mitch AU 3 - U		ld goal, 11-50
	06:40	UAB	BROW		· · · · · ·	bass from Ty kick), 7-53
	01:57	UAB		, Ty 34 yo - UAB 10		1, 7-39 3:12,
2nd 14:26 FAU Johnson, J						Anderson, 2:31, FAU 9 -
	10:48	UAB		, Ty 37 yc - UAB 13	U	1, 9-47 3:30,
	06:35	FAU				n (Anderson, AU 16 - UAB 13
	00:06	FAU	Dorvilı Jaquez	is, Nexon	3 yd pass n, Mitch k	from Johnson, tick), 15-80 4:24,
3rd	11:50	UAB	BROW			ass from Ty kick), 8-75
	05:06	UAB		, Ty 30 yo 3 - UAB 2	0	1, 5-49 1:48,
	02:56	FAU	Warren	n, Jay 3 yc	l run (Scho	omp, Dalton kick 9 - UAB 23
4th	01:22	FAU	Dukes, Jaquez	William (Dukes, V	5 yd pass Villiam pa	from Johnson, ss from Johnson, 7 - UAB 23

	FAU	UAB
FIRST DOWNS	25	16
RUSHES-YARDS (NET)	46-280	25-51
PASSING YDS (NET)	299	256
Passes Att-Comp-Int	36-23-0	33-18-0
TOTAL OFFENSE PLAYS-YARDS	82-579	58-307
Fumble Returns-Yards	0-0	0-0
Punt Returns-Yards	0-0	0-0
Kickoff Returns-Yards	1-19	4-152
Interception Returns-Yards	0-0	0-0
Punts (Number-Avg)	2-30.0	4-50.2
Fumbles-Lost	0-0	3-0
Penalties-Yards	1-5	2-12
Possession Time	35:40	24:20
Third-Down Conversions	11 of 17	6 of 15
Fourth-Down Conversions	1 of 1	0 of 1
Red-Zone Scores-Chances	5-7	4-4
Sacks By: Number-Yards	1-9	1-5

RUSHING: FAU-Wallace, Jonathan 17-117; Johnson, Jaquez 19-105; Warren, Jay 7-59; Whitehead, Lucky 1-3; TEAM 2-minus 4. UAB-REAVES, Darrin 16-48; HOWARD, Jordan 5-29; JEAN, Jimmy 1-minus 8; BROWN, Austin 3-minus 18.

PASSING: FAU-Johnson, Jaquez 23-36-0-299. UAB-BROWN, Austin 18-33-0-256.


RECEIVING: FAU-Dukes, William 4-56; McKinney, Daniel 4-51; Dorvilus, Nexon 4-41; Stoshak, Jenson 3-59; Howard, Darion 3-35; Richardson, DeAndre 2-15; Wallace, Jonathan 2-14; Whitehead, Lucky 1-28. UAB-REAVES, Darrin 5-82; BACKMAN, Kennar 5-57; HOW-ARD, Jordan 3-43; STAPLES, Jamari 2-36; POWELL, Darius 2-9; ADAMS, Dequindr 1-29. INTERCEPTIONS: FAU-None. UAB-None.

FUMBLES: FAU-None. UAB-BROWN, Austin 2-0; JEAN, Jimmy 1-0.

SACKS (UA-A): FAU-Bryant, Brandin 1-0. UAB-WATKINS, Diahee 1-0.

TACKLES (UA-A): FAU-Glanton, Adarius 5-5; Parms, Damian 3-5; LeBlanc, Crevon 3-2; Smith, D'Joun 3-1; Kirk, Andrae 2-2; Coley, Trevon 2-2; Bryant, Brandin 2-1; Johnson, Randell 2-1; Brown, Reggie 2-0; Reaser, Keith 1-1; Henry, Joe 1-1; Milstead, Christian 1-1; Stryffeler, A. 1-0; Ishmar, Hakeeme 1-0; Kelly, Sean 1-0; Gaskins, Jeremy 0-1; Thomas, Lester 0-1; Anderson, Mitch 0-1; Orsino, Josh 0-1. UAB-PETTY, Jordan 5-3; GANUS, Jake 5-3; BRACKETT, Kelto 5-1; BASTIEN, Patric 5-1; GRISSETT, Trey 4-2; MACLIN, Greg 5-0; WHITE, D.J. 5-0; WALTON, Chris 2-2; CHALLENGER, Des 2-1; WATKINS, Diahee 2-1; MORRIS, Jontavi 1-2; SLAUGHTER, Dere 2-0; LANDERS, Vashon 2-0; JEAN, Jimmy 2-0; JONES, Shaq 0-2; JACKSON, Nick 1-0; GRAY, Neal 1-0; BOYETT, Connor 1-0; RABB, Chris 0-1; CASANOVA, Jose 0-1.

Stadium: Legion Field Attendance: 11319 Kickoff time: 2 p.m. End of Game: 5:05 p.m. Total elapsed time: 3:05 Temperature: 87 Wind: SE@6mph Weather: Sunny and warm



Game #7

Score	by Quart	ers 1	2	3	4	Score			
MARS	HALL	0	7	7	10	24			
FAU		0	3	13	7	23			
~ .	~								
	g Summa					1			
2nd	13:51	MARSHA	ALL	,,		d punt return			
					stin kick),	, MARSHALL			
	00:11	FAU		7 - FAU 0 Anderson	Mitch 26	yd field goal,			
	00.11	IAU				ALL 7 - FAU 3			
3rd	12:56	FAU		Wallace, Jo					
514	12.50			,		ck), 4-80 2:04,			
				MARSHA		· · · · ·			
	09:04	MARSHA	LL	GROOMS	, Kevin 1 y	yd run (HAIG,			
				Justin kick	, ,	,			
				SHALL 14					
	00:22	FAU				l pass from			
			Johnson, Jaquez (Anderson, Mitch						
				kick failed		· ·			
4th	10:01	FAU		SHALL 14					
+u1	10.01	TAU				run (Anderson, 9, MARSHALL			
				14 - FAU 2		, MARSHALL			
	06:47	MARSHA	LL	-		vd pass from			
					·	IG, Justin kick),			
						ALL 21 - FAU			
				23					
	00:00	MARSHA	LL			ield goal, 9-67			
				2:06, MAR	SHALL 2	4 - FAU 23			
				M	ARSHALI	L FAU			
FIRST	DOWNS			18	MOHALI	25			
	ES-YARI				130	47-228			

FIRST DOWNS	18	25
RUSHES-YARDS (NET)	34-139	47-228
PASSING YDS (NET)	216	187
Passes Att-Comp-Int	35-18-1	29-16-1
TOTAL OFFENSE PLAYS-YARDS	69-355	76-415
Fumble Returns-Yards	0-0	0-0
Punt Returns-Yards	1-77	4-22
Kickoff Returns-Yards	4-59	0-0
Interception Returns-Yards	1-10	1-0
Punts (Number-Avg)	6-42.7	6-34.3
Fumbles-Lost	0-0	0-0
Penalties-Yards	7-56	2-20
Possession Time	24:49	35:11
Third-Down Conversions	9 of 18	5 of 13
Fourth-Down Conversions	1 of 2	1 of 1
Red-Zone Scores-Chances	1-1	4-4
Sacks By: Number-Yards	1-5	1-8

RUSHING: MARSHALL-CATO, Rakeem 7-45; TALIAFERRO, E. 10-45; GROOMS, Kevin 14-42; WATSON, Remi 3-7. FAU-Wallace, Jonathan 20-90; Johnson, Jaquez 17-83; Warren, Jay 10-55.

PASSING: MARSHALL-CATO, Rakeem 18-34-1-216; TEAM 0-1-0-0. FAU-Johnson, Jaquez 16-28-1-187; McKinney, Daniel 0-1-0-0.

RECEIVING: MARSHALL-SHULER, Tommy 5-37; SMITH, Devon 3-50; HOSKINS, Gator 2-50; WILKINS, Craig 2-36; KING, Jazz 2-20; GROOMS, Kevin 2-4; ALLEN, Davonte 1-10; EVANS, D. 1-9. FAU-Dukes, William 5-70; Stoshak, Jenson 4-47; Dorvilus, Nexon 2-18; McKinney, Daniel 2-11; Howard, Darion 1-26; Deleon, Alex 1-9; German, Melvin 1-6.


INTERCEPTIONS: MARSHALL-HOLMES, J. 1-10. FAU-Smith, D'Joun 1-0.

FUMBLES: MARSHALL-None. FAU-None.

SACKS (UA-A): MARSHALL-HEWITT, Neville 1-0. FAU-Henry, Cory 1-0.

TACKLES (UA-A): MARSHALL-HOLMES, J. 7-1; HEWITT, Neville 5-3; HOUSTON, Stefan 5-1; ROUSE, James 2-3; MYERS, R. 2-3; THOMAS, Derrick 4-0; ROBERTS, Darryl 4-0; TINDAL, Corey 4-0; LEGGETT, A.J. 3-1; BAZZIE, Alex 2-2; HUNTER, D.J. 2-2; SPARROW, B. 2-2; BLACKMON, A. 2-1; MCKELVEY, Evan 0-3; LOVETT, M. 2-0; THOMPSON, Gary 0-2; LETMAN, Taj 1-0; CIN-COTTA, Matt 1-0; DILLON, Steve 1-0; MITCHELL, Derek 1-0. FAU-Kirk, Andrae 5-4; Bryant, Brandin 4-3; Thomas, Lester 2-3; Henry, Cory 4-0; LeBlanc, Crevon 3-0; Milstead, Christian 3-0; Orsino, Josh 3-0; Ogbonda, Shalom 3-0; Coley, Trevon 2-1; Parms, Damian 0-3; Wright, Martin 0-3; Lohnes, Robert 2-0; Smith, D'Joun 1-1; Brown, Reggie 1-0; Curtis, Stephen 1-0; Johnson, Jaquez 0-1; Henry, Joe 0-1; Warren, Jay 0-1; Eugene, Robinson 0-1; Stryffeler, A. 0-1.

Stadium: FAU Stadium Attendance: 19760 Kickoff time: 5 p.m. End of Game: 8:19 Total elapsed time: 3:19 Temperature: 82 Wind: NE at 6 Weather: Ptly Cloudy



Florida Atlantic University - Making Waves


Founded in 1961, Florida Atlantic University is a comprehensive public university that is currently serving more than 30,000 undergraduate and graduate students at sites strategically located along the state's southeastern coastline. Long known as an outstanding teaching institution, FAU is undergoing rapid development as a center of cutting-edge research, particularly in the biomedical arena. This process has been accelerated by the University's partnerships with four internationally known biomedical research organizations, the Scripps Research Institute, the

Vaccine and Gene Therapy Institute, the Torrey Pines Institute for Molecular Studies and the Max Planck Society.

Through a well-developed network of partner campuses, FAU serves students at locations and sites throughout its six-county service region in southeast Florida as well as through distance learning. FAU's student body, which ranks as the most ethnically and culturally diverse in Florida's State University System, includes men and women of both traditional and non-traditional age. Modern student housing is available on the Boca Raton and Jupiter campuses, and all campuses offer attractive and varied dining facilities. The University community is served by an excellent library system that has more than 3.6 million items, including books, periodicals, government documents, microforms, maps, media and other materials as well as a wealth of electronic resources, including more than 374,000 full-text electronic books and 18,000 full-text electronic journals, plus access to several hundred proprietary databases..

FAU's 10 academically distinguished colleges are the Dorothy F. Schmidt College of Arts and Letters, the College of Business, the College for Design and Social Inquiry, the College of Education, the College of Engineering and Computer Science, the Graduate College, the Harriet L. Wilkes Honors College, the Charles E. Schmidt College of Medicine, the Charles E. Schmidt College of Medicine, the Charles E. Schmidt College of Science. The University currently offers more than 180 undergraduate and graduate degree programs and is accredited by the Southern Association of Colleges and Schools. Additionally, the University holds membership in the National Association of State Universities and Land-Grant Colleges and the Council of Graduate Schools.

FAU is committed to serving the educational needs of persons of retirement age through non-credit courses offered by the Lifelong Learning Society, which is believed to be the largest and most successful organization of its kind in the United States. For more information on Florida Atlantic University, visit www.fau.edu.



The Automated ScoreBook FAU Overall Team Statistics (as of Oct 18, 2013) All games

Team Statistics	FAU	OPP
SCORING	156	182
Points Per Game	22.3	26.0
FIRST DOWNS	141	126
Rushing	58	56
Passing	72	63
Penalty	11	7
RUSHING YARDAGE	1156	1295
Yards gained rushing	1299	1460
Yards lost rushing	143	165
Rushing Attempts	279	267
Average Per Rush	4.1	4.9
Average Per Game	165.1	185.0
TDs Rushing	9	11
PASSING YARDAGE	1482	1228
Comp-Att-Int	141-250-8	103-203-6
Average Per Pass	5.9	6.0
Average Per Catch	10.5	11.9
Average Per Game	211.7	175.4
TDs Passing	9	9
TOTAL OFFENSE	2638	2523
Total Plays	529	470
Average Per Play	5.0	5.4
Average Per Game	376.9	360.4
KICK RETURNS: #-Yards	16-330	17-487
PUNT RETURNS: #-Yards	21-146	13-151
INT RETURNS: #-Yards	6-127	8-82
KICK RETURN AVERAGE	20.6	28.6
PUNT RETURN AVERAGE	7.0	11.6
INT RETURN AVERAGE	21.2	10.2
FUMBLES-LOST	12-7	8-4
PENALTIES-Yards	26-215	39-329
Average Per Game	30.7	47.0
PUNTS-Yards	42-1709	42-1902
Average Per Punt	40.7	45.3
Net punt average	35.7	36.1
TIME OF POSSESSION/Game	32:10	27:50
3RD-DOWN Conversions	51/117	40/105
3rd-Down Pct	44%	38%
4TH-DOWN Conversions	5/11	4/11
4th-Down Pct	45%	36%
SACKS BY-Yards	15-87	20-104
MISC YARDS	0	52
TOUCHDOWNS SCORED	20	22
FIELD GOALS-ATTEMPTS	6-12	10-10
ON-SIDE KICKS	0-0	0-0
RED-ZONE SCORES	(18-25) 72%	(19-23) 83%
RED-ZONE TOUCHDOWNS	(15-25) 60%	(14-23) 61%
PAT-ATTEMPTS	(16-19) 84%	(20-20) 100%
ATTENDANCE	33671	147175
Games/Avg Per Game	2/16836	5/29435
Neutral Site Games		0/0
Score by Quarters 1st 2nd 3rd		

Score by Quarters	1st	2nd	3rd	4th	01	TULAI
FAU	20	43	43	50	0	156
Opponents	40	51	48	36	7	182

The Automated ScoreBook FAU Overall Individual Statistics (as of Oct 18, 2013) All games

Rushing	gp-gs	att	gain	loss	net	avg	td	lg	avg/g
Wallace, Jonathan	7-7	102	518	10	508	5.0	3	54	72.6
Johnson, Jaquez	7-6	96	424	78	346	3.6	5	54	49.4
Warren, Jay	6-0	30	162	4	158	5.3	1	47	26.3
Juste, DJ	5-1	13	48	5	43	3.3	0	16	8.6
Moore, Tony	2-0	4	36	0	36	9.0	0	21	18.0
Hankerson, Greg	5-1	21	77	42	35	1.7	0	19	7.0
Jackson, Martese	2-0	9	27	0	27	3.0	0	11	13.5
Whitehead, Lucky	5-1	2	7	0	7	3.5	0	4	1.4
TEAM	4-0	2	0	4	-4	-2.0	0	0	-1.0
Total	7	279	1299	143	1156	4.1	9	54	165.1
Opponents	7	267	1460	165	1295	4.9	11	64	185.0

Passing	gp-gs	effic	comp-att-int	pct	yds	td	lg	avg/g
Johnson, Jaquez	7-6	120.51	100-165-5	60.6	1060	6	45	151.4
Hankerson, Greg	5-1	96.80	41-83-3	49.4	422	3	58	84.4
McKinney, Daniel	6-6	0.00	0-1-0	0.0	0	0	0	0.0
TEAM	4-0	0.00	0-1-0	0.0	0	0	0	0.0
Total	7	111.68	141-250-8	56.4	1482	9	58	211.7
Opponents	7	110.27	103-203-6	50.7	1228	9	41	175.4

Receiving	gp-gs	no.	yds	avg	td	lg	avg/g
McKinney, Daniel	6-6	32	338	10.6	1	36	56.3
Dukes, William	7-7	25	337	13.5	4	58	48.1
Stoshak, Jenson	7-1	18	253	14.1	0	40	36.1
Wallace, Jonathan	7-7	14	68	4.9	0	12	9.7
Dorvilus, Nexon	7-0	12	103	8.6	3	17	14.7
Howard, Darion	6-6	10	107	10.7	0	26	17.8
Richardson, DeAndre	7-5	9	73	8.1	0	14	10.4
Whitehead, Lucky	5-1	6	94	15.7	1	28	18.8
German, Melvin	4-0	4	40	10.0	0	15	10.0
Deleon, Alex	7-2	4	38	9.5	0	24	5.4
Warren, Jay	6-0	4	32	8.0	0	10	5.3
Juste, DJ	5-1	2	2	1.0	0	2	0.4
Jackson, Martese	2-0	1	-3	-3.0	0	0	-1.5
Total	7	141	1482	10.5	9	58	211.7
Opponents	7	103	1228	11.9	9	41	175.4

Punt Returns	no.	yds	avg	td	lg
Lohnes, Robert	20	144	7.2	0	47
Whitfield, Freedom	1	2	2.0	0	2 47
Total	21	146	7.0	0	47
Opponents	13	151	11.6	1	77
Interceptions	no.	yds	avg	td	lg
Smith, D'Joun	4	95	23.8	1	75
Parms, Damian	1	28	28.0	0	28
Kirk, Andrae	1	4	4.0	0	4
Total	6	127	21.2	1	4 75
Opponents	8	82	10.2	0	26
Kick Returns	no.	yds	avg	td	lg
Brown, Reggie	6	127	21.2	0	33
LeBlanc, Crevon	3	81	27.0	0	46
Whitehead, Lucky	2	34	17.0	0	20
Reaser, Keith	1	18	18.0	0	18
Jackson, Martese	1	15	15.0	0	15
Smith, D'Joun	1	24	24.0	0	24
Wright, Martin	1	12	12.0	0	12
Mauro, Marc	1	19	19.0	0	19
Total	16	330		0	46
Opponents	17	487	28.6	0	85
- F.F					
Fumble Returns	no.	yds	avg	td	lg
Henry, Cory	1	10	10.0	1	10
Total	1	10	10.0	1	10
Opponents	1	7	7.0	1	7
••					

The Automated ScoreBook FAU Overall Individual Statistics (as of Oct 18, 2013) All games

				PAT					
Scoring	td	fg	kick	rush	rcv	pass	dxp	saf	pts
Anderson, Mitch	-	6-12	16-18	-	-	-	-	-	34
Johnson, Jaquez	5	-	-	-	-	1-1	-	-	30
Dukes, William	4	-	-	-	1	-	-	-	26
Dorvilus, Nexon	3	-	-	-	-	-	-	-	18
Wallace, Jonathan	3	-	-	-	-	-	-	-	18
Henry, Cory	1	-	-	-	-	-	-	-	6
Whitehead, Lucky	1	-	-	-	-	-	-	-	6
McKinney, Daniel	1	-	-	-	-	-	-	-	6
Warren, Jay	1	-	-	-	-	-	-	-	6
Smith, D'Joun	1	-	-	-	-	-	-	-	6
Schomp, Dalton	-	-	0-1	-	-	-	-	-	0
Total	20	6-12	16-19	-	1	1-1	-	-	156
Opponents	22	10-10	20-20	-	-	0-2	-	-	182

Total Offense	g	plays	rush	pass	total	avg/g
Johnson, Jaquez	7	261	346	1060	1406	200.9
Wallace, Jonathan	7	102	508	0	508	72.6
Hankerson, Greg	5	104	35	422	457	91.4
Warren, Jay	6	30	158	0	158	26.3
Juste, DJ	5	13	43	0	43	8.6
Moore, Tony	2	4	36	0	36	18.0
Jackson, Martese	2	9	27	0	27	13.5
Whitehead, Lucky	5	2	7	0	7	1.4
TEAM	4	3	-4	0	-4	-1.0
Total	7	529	1156	1482	2638	376.9
Opponents	7	470	1295	1228	2523	360.4

Field Goals	fg	pct. 01-19	20-29	30-39	40-49	50-99	lg	blk
Anderson, Mitch	6-12	50.0 0-0	3-3	0-3	3-6	0-0	46	1
FG Sequence	FAU			Орро	nents			
Miami	(25),(20	D)		(35),(45)			
East Carolina	(44),(46	6),37,40		(22)				
USF	-			(50)				
Middle Tennessee	-			-				
Rice	42			(45),(47)			
UAB	(42),32	,35		(34),(37),(30)		
MARSHALL	40,(26)			(41)				

Punting	no.	yds	avg	lg	tb	fc	i20	50+	blk
Kelly, Sean	42	1709	40.7	63	3	15	17	9	0
Total	42	1709	40.7	63	3	15	17	9	0
Opponents	42	1902	45.3	61	12	2	6	15	0
Kickoffs	no.	yds	avg	tb	ob	retr	n r	net	ydIn
Kickoffs Anderson, Mitch			avg 62.3		ob 3	retr	<u>ı 1</u>	net	ydln
	33	2057	<u> </u>	13	3				ydIn 25
Anderson, Mitch	33 33	2057 2057	62.3	13 13	3 3		5 39	9.7	

Numbers in (parentheses) indicate field goal was made.

The Automated ScoreBook FAU Overall Individual Statistics (as of Oct 18, 2013) All games

All Purpose	g	rush	rcv	pr	kr	ir	total	avg/g
Wallace, Jonath	7	508	68	0	0	0	576	82.3
Johnson, Jaque	7	346	0	0	0	0	346	49.4
McKinney, Dani	6	0	338	0	0	0	338	56.3
Dukes, William	7	0	337	0	0	0	337	48.1
Stoshak, Jenson	7	0	253	0	0	0	253	36.1
Warren, Jay	6	158	32	0	0	0	190	31.7
Lohnes, Robert	7	0	0	144	0	0	144	20.6
Whitehead, Luck	5	7	94	0	34	0	135	27.0
Brown, Reggie	7	0	0	0	127	0	127	18.1
Smith, D'Joun	7	0	0	0	24	95	119	17.0
Howard, Darion	6	0	107	0	0	0	107	17.8
Dorvilus, Nexon	7	0	103	0	0	0	103	14.7
LeBlanc, Crevon	6	0	0	0	81	0	81	13.5
Richardson, De	7	0	73	0	0	0	73	10.4
Juste, DJ	5	43	2	0	0	0	45	9.0
German, Melvin	4	0	40	0	0	0	40	10.0
Jackson, Martes	2	27	-3	0	15	0	39	19.5
Deleon, Alex	7	0	38	0	0	0	38	5.4
Moore, Tony	2	36	0	0	0	0	36	18.0
Hankerson, Gre	5	35	0	0	0	0	35	7.0
Parms, Damian	7	0	0	0	0	28	28	4.0
Mauro, Marc	3	0	0	0	19	0	19	6.3
Reaser, Keith	6	0	0	0	18	0	18	3.0
Wright, Martin	6	0	0	0	12	0	12	2.0
Kirk, Andrae	7	0	0	0	0	4	4	0.6
Whitfield, Freed	7	0	0	2	0	0	2	0.3
TEAM	4	-4	0	0	0	0	-4	-1.0
Total	7	1156	1482	146	330	127	3241	463.0
Opponents	7	1295	1228	151	487	82	3243	463.3

The Automated ScoreBook FAU Overall Defensive Statistics (as of Oct 18, 2013) All games

			Tackles			Sacks	Sacks Pass defense			Fumbles		blkd		
##	Defensive Leaders	gp-gs	ua	а	tot	tfl/yds	no-yds	int-yds	brup	qbh	rcv-yds	ff	kick	saf
4D	Glanton, Adarius	7-6	30	19	49	6.5-28	2.5-20		1					
45	Kirk, Andrae	7-6	23	23	46	0.5-1	0.5-1	1-4	2		1-0			
17	Parms, Damian	7-7	21	20	41	3.5-13		1-28	4	1		2		
2D	Bryant, Brandin	7-6	21	11	32	6.0-35	4.0-15			2				
3D	Reaser, Keith	6-5	20	6	26	2.0-4			4					
15	Johnson, Randell	7-4	16	9	25	5.0-16	1.0-2			1				
11	Coley, Trevon	7-7	13	10	23	2.0-9	1.0-7			1				
26	McKnight, Jeremy	5-5	14	8	22									
21	Smith, D'Joun	7-7	15	6	21	2.0-8	1.0-4	4-95	9			2		
18	Milstead, Christian	7-4	16	5	21	2.0-3			1					
31	Henry, Cory	7-7	14	3	17	5.0-32	4.0-30		2	1	1-10			
5	Wright, Martin	6-5	7	8	15	1.0-2	1.0-2			1	1-0			
24	Thomas, Lester	6-1	9	4	13									
7	LeBlanc, Crevon	6-1	10	2	12	0.5-2			2					
59	Eugene, Robinson	6-0	6	3	9									
90	Ogbonda, Shalom	6-0	6	1	7									
94	Stryffeler, A.	7-1	5	2	7	1.0-1					1-0	1		
92	Henry, Joe	7-0	3	3	6									
6D	Brown, Reggie	7-1	5		5									
13	Orsino, Josh	5-0	4	1	5				2					
34	Whitfield, Freedom	7-0	3	1	4				1					
29	Neasman, Sharrod	6-0	2	1	3									
43	Relf, Robert	6-0	2	1	3									
14	Hendrickson, Trey	7-0	2	1	3	1.0-6	1.0-6							
20	Lohnes, Robert	7-0	2		2									
12	Johnson, Jaquez	7-6	1	1	2									
86	Ishmar, Hakeeme	6-0	2		2									
16	Kelly, Sean	7-0	1		1									
9	Dorvilus, Nexon	7-0	1		1									
48	Curtis, Andrew	3-0		1	1									
19	Dukes, William	7-7	1		1									
30	Gaskins, Jeremy	6-0		1	1									
6	Hankerson, Greg	5-1	1		1									
95	Sherrill, K.	2-0	1		1									
10	Curtis, Stephen	2-0	1		1									
49	Fischer, Joe	7-0	1		1									
42	Anderson, Mitch	7-0		1	1									
25	Warren, Jay	6-0		1	1									
	Total	7	279	153	432	38-160	15-87	6-127	28	7	4-10	5		
	Opponents	7	349	142	491	41-143	20-104	8-82	27	6	7-7	11	4	

The Automated ScoreBook FAU Combined Team Statistics (as of Oct 18, 2013) All games

Aug 30, 2013 at Mi * Sep 05, 2013 at Ea Sep 14, 2013 at US *8 Sep 21, 2013 MIDD * Sep 28, 2013 at Rid * Oct 05, 2013 at UA	st Carolina SF DLE TENNE ce	SSEE	L W L W L	Score 6-34 13-31 28-10 35-42 14-18 37-23 23-24	Att 5015 3753: 3379: 1391 1438(1131) 1976(1 3 2 1 0 9
Rushing Wallace, Jonathan Johnson, Jaquez Warren, Jay Juste, DJ Moore, Tony Hankerson, Greg Jackson, Martese Whitehead, Lucky TEAM Total Opponents	5-7 1 7-6 6-0 5-1 2-0 5-1 2-0 5-1 4-0 7 2	att gain 02 518 96 424 30 162 13 48 4 36 21 77 9 27 2 7 2 0 779 1299 67 1460	10 5 78 3 4 1 5 0 42 0 42 0 42 0 4	avg 08 5.0 46 3.6 58 5.3 43 3.3 36 9.0 35 1.7 27 3.0 7 3.5 -4 -2.0 56 4.1 95 4.9		avg/g 72.6 49.4 26.3 8.6 18.0 7.0 13.5 1.4 -1.0 165.1 185.0
Passing Johnson, Jaquez Hankerson, Greg McKinney, Daniel TEAM Total Opponents	5-1 6-6 4-0 7 1	96.80 41 0.00 0 0.00 0 11.68 141	p-att-int)-165-5 -83-3)-1-0)-1-0 -250-8 3-203-6	60.6 10 49.4 4 0.0 0.0 56.4 14	vds td 060 6 22 3 0 0 0 0 82 9 228 9	Igavg/g45151.45884.400.000.058211.741175.4
Receiving McKinney, Daniel Dukes, William Stoshak, Jenson Wallace, Jonathan Dorvilus, Nexon Howard, Darion Richardson, DeAndre Whitehead, Lucky German, Melvin Deleon, Alex Warren, Jay Juste, DJ Jackson, Martese Total Opponents	6-6 7-7 7-1 7-0 6-6 7-5 5-1 4-0 7-2 6-0 5-1 2-0 7 1	yds 32 338 25 337 18 253 14 68 12 103 10 107 9 73 6 94 4 40 4 38 4 32 2 2 1 -3 41 1482 03 1228	avg 10.6 13.5 14.1 4.9 8.6 10.7 8.1 15.7 10.0 9.5 8.0 1.0 -3.0 10.5 11.9		avg/g 56.3 48.1 36.1 9.7 14.7 17.8 10.4 18.8 10.0 5.4 5.3 0.4 -1.5 211.7 175.4	
Field Goals Anderson, Mitch		oct. 01-19).0 0-0		-39 40-49 -3 3-6	50-99 0-0	lg blk 46 1
Scoring Anderson, Mitch Johnson, Jaquez Dukes, William Wallace, Jonathan Dorvilus, Nexon Warren, Jay Henry, Cory Whitehead, Lucky Smith, D'Joun McKinney, Daniel Schomp, Dalton Total Opponents	td fg - 6-12 5 - 4 - 3 - 3 - 1 - 1 - 1 - 1 - 1 - 20 6-12 22 10-10	- - - - - - - - - - - - 2 - 16-19	PAT rush r - - - - - - - - - - - - - - - - - - -	cv pass - 1-1 1 - 1 1-1 - 0-2	dxp saf 	pts 34 30 26 18 18 6 6 6 6 6 6 6 6 6 156 182
Score by Quarters FAU Opponents	1st 20 40	2nd 3rd 43 43 51 48	3 50	0 1	<u>otal</u> 156 182	

Record: All games Conference Non-Conference	Overall 2-5 1-4 1-1	Home 0-2 0-2 0-0	Away 2-3 1-2 1-1	Neutral 0-0 0-0 0-0
Team Statistics FIRST DOWNS Rushing Passing Penalty RUSHING YARDAC Rushing Attempts Average Per Rush Average Per Gam TDs Rushing PASSING YARDAC Comp-Att-Int Average Per Pass Average Per Catcl Average Per Catcl Average Per Cass TDS Passing TOTAL OFFENSE Average Per Play Average Per Gam KICK RETURNS: # PUNT RETURNS: # FUMBLES-LOST PENALTIES-Yards PUNTS-AVG TIME OF POSSES: 3RD-DOWN Conve	e SE Yards Yards ards SION/Game	5	FAU 141 58 72 11 1156 279 4.1 165.1 9 1482 1-250-8 5.9 10.5 211.7 9 2638 5.0 376.9 16-330 21-146 6-127 12-7 26-215 42-40.7 32:10 51/117 5/11	OPP 126 56 63 7 1295 267 4.9 185.0 111 1228 103-203-6 6.0 11.9 175.4 9 2523 5.4 360.4 17-487 13-151 8-82 8-4 39-329 42-45.3 27:50 40/105 4/11
Interceptions Smith, D'Joun Kirk, Andrae Parms, Damian	no. 4 1 1	· · · · · · · · · · · · · · · · · · ·	1 75	
Punting Kelly, Sean	no . 42 1	yds avg 1 1709 40.7 6		i20 50+ blk 17 9 0
Punt Returns Lohnes, Robert Whitfield, Freedom Total Opponents	no. 20 1 21 13	144 7.2 2 2.0 146 7.0	0 47 0 2 0 47	
Kick Returns Brown, Reggie LeBlanc, Crevon Whitehead, Lucky Wright, Martin Jackson, Martese Smith, D'Joun Mauro, Marc Reaser, Keith Total Opponents	no. 6 3 1 1 1 1 1 1 1 6 17	127 21.2 81 27.0 34 17.0 12 12.0 15 15.0 24 24.0 19 19.0 18 18.0 330 20.6	td lg 0 33 0 46 0 20 0 12 0 15 0 24 0 19 0 18 0 46 0 85	
All Purpose Wallace, Jonatha Johnson, Jaquez McKinney, Daniel Dukes, William Stoshak, Jenson Total Opponents	grush750873466070707115671295		kr ir 0 0 0 0 0 0 0 0 0 0 330 127 487 82	totalavg/g57682.334649.433856.333748.125336.13241463.03243463.3
Total Offense Johnson, Jaquez Wallace, Jonathan Hankerson, Greg Warren, Jay Juste, DJ Total Opponents	g 7 5 6 5 7 7	playsrush2613461025081043530158134352911564701295	1060 14 0 5 422 4 0 1 0 1482 26	avg/g 106 200.9 508 72.6 157 91.4 158 26.3 43 8.6 538 376.9 523 360.4

Caska Dasa dafanas

Funching

أمالما

The Automated ScoreBook FAU Team Game-by-Game (as of Oct 18, 2013) All games

TEAM STATISTICS

DateOpponentAug 30at MiamiSep 05at East CarolinaSep 14at USFSep 21MIDDLE TENNESSEESep 28at RiceOct 05at UABOct 12MARSHALL		no. 43 34 36 45 28 46	ushing yds td 133 0 109 0 130 2 182 2 94 0 280 3 228 2	lgno.191615232810213154225423	117 183 98 326 272	td lg 0 18 1 40 0 24 3 45 2 58 2 35 1 40	1 2 1 3 2 2	Pas -att-int 6-32-0 3-40-2 0-17-1 1-50-2 2-46-2 3-36-0 6-29-1	ssing yds 117 183 98 326 272 299 187	td lg 0 18 1 40 0 24 3 45 2 58 2 35 1 40		< Returyds 67 65 83 96 0 19 0	td 0 0 0 0 0	lg n 20 29 33 46 0	1 (4 34 4 4 2 8 6 72 0 (s td 6 0 4 0 4 0 3 0 2 0 0 0	lg 6 20 6 8 47 0	tot off 250 292 228 508 366 579 415
		279 1	156 9	54 141	1482	9 58	141	-250-8	1482	9 58	16	330	0	46 2	21 146	60	47	2638
Opponents	I	267 1	295 11	64 103	1228	9 41	103	-203-6	1228	9 41	17	487	0	85 1	3 15	1 1	77	2523
Games played: 7 Avg per rush: 4.1 Avg per catch: 10.5 Pass efficiency: 111.68 Kick ret avg: 20.6 Punt ret avg: 7.0 All purpose avg/game: 463.0 Total offense avg/gm: 376.9																		
00			ckles		Sack		Fumble			Defense		Blk		PAT A				
Date Opponent Aug 30 at Miami	<u>ua</u> 46	<u>a</u> 20	total 66	tfl-yds 4.0-30	<u>no-yo</u> 1.0-1		<u>ff</u> f	<u>r-yds</u> 0-0	int-yds 1-4	qbh 0	brup 3	kic	K)	<u>kick</u> 0-0	rush 0	rcv 0	<u>saf</u> 0	<u>pts</u> 6
Sep 05 at East Carolina	40	16	61	4.0-30	3.0-2		3	2-0	0-0	0	4)	1-1	0	0	0	13
Sep 14 at USF	45	16	61	9.0-34	4.0-1			2-10	1-75	0	4		5 D	4-4	0	0	0	28
Sep 21 MIDDLE TENNESSEE	33	36	69	4.0-8	0.0		0	0-0	2-28	3	2)	5-5	0	0	0	35
Sep 28 at Rice	46	16	62	8.0-24	5.0-1		0	0-0	1-20	0	7)	2-2	0	0	0	14
Oct 05 at UAB	30	26	56	7.0-26	1.0	-9	0	0-0	0-0	2	6	()	2-4	0	1	0	37
Oct 12 MARSHALL	34	23	57	2.0-9	1.0-	-8	0	0-0	1-0	2	2)	2-3	0	0	0	23
	279	153	432	38.0-160	16.0-8			4-10	6-127	7	28	(16-19	0	1	0	156
Opponents	349	142	491	41.0-143	20.0-10)4	11	7-7	8-82	6	27		4	20-20	0	0	0	182
	1			Pun	iting				1	Fiel	d Goal	S	1		Kicl	offs		
Date Opponent	no.	yds	avg	long	blkd	tb	fc	50+	i20	md-att	t long	g blk	ı b	no. y	yds	avg	tb	ob
Aug 30 at Miami	10	415	41.5	61	0	0	1	3	4	2-2)		195	65.0	2	0
Sep 05 at East Carolina	5	210	42.0	49	0	0	4	0	3	2-4		6 ()		234	58.5	1	1
Sep 14 at USF	8	363	45.4	62	0	3	2	3	1	0-0)		315	63.0		0
Sep 21 MIDDLE TENNESSEE	4	149	37.2		0	0	1	0	1	0-0			C		378	63.0		0
Sep 28 at Rice	7	306	43.7	63	0	0	4	3	4	0-1			C		195	65.0		0
Oct 05 at UAB	2	60	30.0	35	0	0	0	0	1	1-3			1		435	62.1	2	1
Oct 12 MARSHALL	6	206	34.3	43	0	0	3	0	3	1-2)		305	61.0	0	1
Opponents	42 42	1709 1902	40.7 45.3	63 61	0 0	3 12	15 2	9 15	17 6	6-12 10-10)57 326	62.3 62.9	13 21	3 0

The Automated ScoreBook FAU Opponent Game-by-Game (as of Oct 18, 2013) All games

OPPONENT STATISTICS

				Rushin	a	Receiving			Passing				1	Kick Returns			.	Punt Returns				tot		
Date	Opponent		no.	yds	td	lg	no.	yds	td	lg	cmp-	att-int	yds	td	lg	no.	yds	td		no.	yds	td	lg	off
Aug 30	at Miami		38	303	3	63	18	200		38	18	3-31-1	200	1	38	1	11	0	11	7	51	0	21	503
Sep 05	at East Carolina		34	115	2	24	20	202	2	18	20)-30-0	202	2	18	2	104	0	85	0	0	0	0	317
Sep 14	at USF		40	172	0	44	9	130		25	ç	9-25-1	130	1		4	81	0		2	0	0	0	302
Sep 21	MIDDLE TENNESSEE		45	311	4		13	155	2	21	13	3-24-2	155	2	21	2	80	0	60	0	0	0	0	466
Sep 28	at Rice		51	204	1	32	7	69	0	17	7	7-25-1	69	0	17	0	0	0	0	3	23	0	10	273
Oct 05	at UAB		25	51		13	18	256	2	36	18	3-33-0	256	2	36	4	152	0	45	0	0	0	0	307
Oct 12	MARSHALL		34	139	1	22	18	216	1	41	18	3-35-1	216	1	41	4	59	0		1	77	1	77	355
			267	1295	11	64	103	1228	9	41		203-6	1228	9	41	17	487	0		13	151	1	77	2523
FAU			279	1156	9	54	141	1482	9	58	141-	250-8	1482	9	58	16	330	0	46	21	146	0	47	2638
Games p																								
Avg per r																								
	catch: 11.9																							
	ciency: 110.27																							
Kick ret a																								
Punt ret a																								
	se avg/game: 463.3																							
Total offe	ense avg/gm: 360.4																							
				Tackles				Sa	cks	I	Fumble				fense		BI		PAT	Atte	npts			
	Opponent	ua	2				l-yds	no-				-yds	int-yds		qbh	brup				k ru		_	saf	pts
Aug 30 a		49	20		59		.0-29	5.0			1	1-0	0-0		0	5	Ó	0	4-	•	0	0	0	34
	at East Carolina	57	12		59		.0-26	6.0			2	1-0	2-44		0	1	1	0	4-		0	0	0	31
Sep 14 a		37	20		57		.0-16		0-0		1	0-0	1-6		0	1		0	1.		0	0	0	10
	MIDDLE TENNESSEE	58	34		92		.0-26	4.0			5	3-0	2-0		1	5	5	1	6-		0	0	0	42
Sep 28 a		48	12		50		.0-31	2.0			2	2-7	2-22		3	6	b l	0	0-		0	0	0	18
Oct 05 a		50			70		5.0-9		0-5		0	0-0	0-0		0	1		3	2-		0	0	0	23
Oct 12 M	MARSHALL	50	24		74		2.0-6		0-5		0	0-0	1-10		2	2	2	0	3-		0	0	0	24
		349	142)-143	20.0-1			11	7-7	8-82		6	27		4	20-2		0	0	0	182
FAU		279	153	43	32	38.0)-160	16.0	-87		5	4-10	6-127		7	28	3	0	16-1	9	0	1	0	156
							Pun	tina					1		Field	d Goa	als	Ι			Kicko	offs		
Date C	Opponent	no.	yo	ls	avg	le	ong	blkd	tl	b	fc	50+	i20	m	nd-att		ng bl	kd	no.	yds		avg	tb	ob
	at Miami	4		79 4	4.8		54	0		2	1	2	1		2-2		15	0	7	451		64.4	3	0
	at East Carolina	6			2.0		51	0		0	0	2	0		1-1		22	0	6	355		59.2	3	0
Sep 14 a		7	30		4.1		53	0		2	1	2	2		1-1		50	0	3	184		51.3	0	0
	WIDDLE TENNESSEE	5			7.2		55	0		2	0	3	1		0-0		0	0	6	363		60.5	1	0
Sep 28 a		10			6.9		57	0		2	0	3	1		2-2		17	0	5	325		55.0	5	0
Oct 05 a		4	20		6.2		61	0		3	0	2	0		3-3		37	0	6	388		54.7	5	0
	MARSHALL	6			2.7		58	0		J 1	0	1	1		1-1		41	0	4	260		55.0	4	0
		42	190		5.3		61	0	12		2	15	6	1	0-10		50	0	37	2326		52.9	21	0
FAU		42	170		0.7		63	0		2 3	15	9	17		6-12		16	1	33	2057		52.3	13	3
		I 42	170	,, 4	rU. <i>1</i>		05	U	•	J	15	7	1/1		0-1Z	2	10	!י	55	2001		JZ.J	15	J

INDIVIDUAL GAME HIGHS

Rushes	20	Wallace, Jonathan vs Middle Tennessee (Sep 21, 2013)
	20	Wallace, Jonathan vs MARSHALL (Oct 12, 2013)
Yards Rushing	117	Wallace, Jonathan at UAB (Oct 05, 2013)
TD Rushes	2	Johnson, Jaquez vs Middle Tennessee (Sep 21, 2013)
Long Rush	54	Wallace, Jonathan at Rice (Sep 28, 2013)
.,	54	Johnson, Jaquez at UAB (Oct 05, 2013)
Pass attempts	50	Johnson, Jaquez vs Middle Tennessee (Sep 21, 2013)
Pass completions	31	Johnson, Jaquez vs Middle Tennessee (Sep 21, 2013)
Yards Passing	326	Johnson, Jaquez vs Middle Tennessee (Sep 21, 2013)
TD Passes	3	Johnson, Jaquez vs Middle Tennessee (Sep 21, 2013)
Long Pass	58	Hankerson, Greg at Rice (Sep 28, 2013)
Receptions	9	McKinney, Daniel vs Middle Tennessee (Sep 21, 2013)
Yards Receiving	104	McKinney, Daniel at Rice (Sep 28, 2013)
TD Receptions	1	Dukes, William at East Carolina (Sep 05, 2013)
	1	McKinney, Daniel vs Middle Tennessee (Sep 21, 2013)
	1	Dukes, William vs Middle Tennessee (Sep 21, 2013)
	1	Whitehead, Lucky vs Middle Tennessee (Sep 21, 2013)
	1	Dorvilus, Nexon at Rice (Sep 28, 2013)
	1	Dukes, William at Rice (Sep 28, 2013)
	1	Dorvilus, Nexon at UAB (Oct 05, 2013)
	1	Dukes, William at UAB (Oct 05, 2013)
	1	Dorvilus, Nexon vs MARSHALL (Oct 12, 2013)
Long Reception	58	Dukes, William at Rice (Sep 28, 2013)
Field Goals	2	Anderson, Mitch at Miami (Aug 30, 2013)
	2	Anderson, Mitch at East Carolina (Sep 05, 2013)
Long Field Goal	46	Anderson, Mitch at East Carolina (Sep 05, 2013)
Punts	10	Kelly, Sean at Miami (Aug 30, 2013)
Punting Avg	45.4	Kelly, Sean at USF (Sep 14, 2013)
Long Punt	63	Kelly, Sean at Rice (Sep 28, 2013)
Long Punt Return	47	Lohnes, Robert at Rice (Sep 28, 2013)
Long Kickoff Return	46	LeBlanc, Crevon vs Middle Tennessee (Sep 21, 2013)
Tackles	11	Kirk, Andrae vs Middle Tennessee (Sep 21, 2013)
Sacks	2.0	Bryant, Brandin at USF (Sep 14, 2013)
Tackles For Loss	3.0	Johnson, Randell at USF (Sep 14, 2013)
Interceptions	1	Kirk, Andrae at Miami (Aug 30, 2013)
	1	Smith, D'Joun at USF (Sep 14, 2013)
	1	Parms, Damian vs Middle Tennessee (Sep 21, 2013)
	1	Smith, D'Joun vs Middle Tennessee (Sep 21, 2013)
	1	Smith, D'Joun at Rice (Sep 28, 2013)
	1	Smith, D'Joun vs MARSHALL (Oct 12, 2013)

TEAM GAME HIGHS

Rushes	47	vs MARSHALL (Oct 12, 2013)
Yards Rushing	280	at UAB (Oct 05, 2013)
Yards Per Rush	6.1	at UAB (Oct 05, 2013)
TD Rushes	3	at UAB (Oct 05, 2013)
Pass attempts	50	vs Middle Tennessee (Sep 21, 2013)
Pass completions	31	vs Middle Tennessee (Sep 21, 2013)
Yards Passing	326	vs Middle Tennessee (Sep 21, 2013)
Yards Per Pass	8.3	at UAB (Oct 05, 2013)
TD Passes	3	vs Middle Tennessee (Sep 21, 2013)
Total Plays	95	vs Middle Tennessee (Sep 21, 2013)
Total Offense	579	at UAB (Oct 05, 2013)
Yards Per Play	7.1	at UAB (Oct 05, 2013)
Points	37	at UAB (Oct 05, 2013)
Sacks By	5	at Rice (Sep 28, 2013)
First Downs	29	vs Middle Tennessee (Sep 21, 2013)
Penalties	8	at Rice (Sep 28, 2013)
Penalty Yards	80	at Rice (Sep 28, 2013)
Turnovers	5	vs Middle Tennessee (Sep 21, 2013)
Interceptions By	2	vs Middle Tennessee (Sep 21, 2013)

OPPONENT INDIVIDUAL GAME HIGHS

Yards Resching 166 Duke Johnson, at Mami (Aug 30, 2013) TD Rushes 3 WHATLEY, Reggie, vs Middle Tennessee (Sep 21, 2013) Long Rush 64 WHATLEY, Reggie, vs Middle Tennessee (Sep 21, 2013) Pass attemptis 34 CATO, Rakeem, vs MARSHALL (Oct 12, 2013) Pass completions 18 BROWN, Austin, at UAB (Oct 05, 2013) TD Passes 2 CARDEN, Shne, at East Carolina (Sep 05, 2013) TD Passes 2 CARDEN, Shne, at East Carolina (Sep 05, 2013) Long Pass 41 CATO, Rakeem, vs MARSHALL (Oct 12, 2013) Receptions 5 ROWN, Austin, at UAB (Oct 05, 2013) Long Pass 41 CATO, Rakeem, vs MARSHALL (Oct 12, 2013) Receptions 5 Allen Hums, at Miam (Aug 30, 2013) Secoptions 5 Allen Hums, at Main (Aug 30, 2013) Secoptions 5 Secore (Sep 21, 2013) Secoptions 5 Secore (Sep 21, 2013) TD Receptions 1 Citive Walford, at Miking (Mag 30, 2013) TD Receptions 1 Citive Walford, at Miking (Mag 30, 2013) TD Receptions 1 <td< th=""><th></th><th>1</th><th></th></td<>		1	
TD Rushs 3 WHATLEY, Reggie, vs Middle Tennessee (Sep 21, 2013) Long Rush 64 WHATLEY, Reggie, vs Middle Tennessee (Sep 21, 2013) Pass attempts 34 CATO, Rakeem, vs MARSHALL (Oct 12, 2013) Pass outpeltions 18 BROWN, Auslin, at UAB (Oct 05, 2013) Yards Passing 256 BROWN, Auslin, at UAB (Oct 05, 2013) TD Passos 2 CARDEN, Shane, at East Carolina (Sep 05, 2013) Long Pass 41 CATO, Rakeem, vs MARSHALL (Oct 12, 2013) Long Pass 41 CATO, Rakeem, vs MARSHALL (Oct 12, 2013) Long Pass 41 CATO, Rakeem, vs MARSHALL (Oct 12, 2013) Receptions 5 Malen Hurns, at Mani (Aug 30, 2013) S COOPER, Vinvus, at East Carolina (Sep 05, 2013) 5 JEFFERSON, T, vs Middle Tennessee (Sep 21, 2013) 5 S HULER, Tommy, vs MARSHALL (Oct 12, 2013) 5 Yards Receiving 2 REAVES, Darin, at UAB (Oct 05, 2013) S HULER, Tommy, vs MARSHALL (Oct 12, 2013) 5 Yards Receiving 2 REAVES, Darin, at UAB (Oct 05, 2013) S HULER, Tommy, vs MARSHALL (Oct 12, 2013) 6 Yards Receiving 2 REAVES, Darin, at UAB (Oct 05, 2013) </td <td>Rushes</td> <td>28</td> <td>PARKER, Jordan, vs Middle Tennessee (Sep 21, 2013)</td>	Rushes	28	PARKER, Jordan, vs Middle Tennessee (Sep 21, 2013)
Long Rush 64 WHATLEY, Reggie, vs Middle Tennessee (Sep 21, 2013) Pass attemptis 34 CATO, Rakeem, vs MARSHALL (Oct 12, 2013) Pass completions 18 BROWN, Austin, at UAB (Oct 05, 2013) Yards Passing 256 BROWN, Austin, at UAB (Oct 05, 2013) D Passes 2 CATO, Rakeem, vs MARSHALL (Oct 12, 2013) D Passes 2 CARDEN, Shane, at East Carolina (Sep 05, 2013) Long Pass 41 CATO, Rakeem, vs MARSHALL (Oct 12, 2013) Receptions 5 CAOPER, Nthus, at Lask Carolina (Sep 05, 2013) Long Pass 41 CATO, Rakeem, vs MARSHALL (Oct 12, 2013) Receptions 5 COOPER, Nthus, at Lask Carolina (Sep 05, 2013) S COOPER, Nthus, at Lask Carolina (Sep 05, 2013) Set Set CARMA, Kenan, at UAB (Oct 05, 2013) S SHUER, Tommy, vs MARSHALL (Oct 12, 2013) Set	Yards Rushing	186	Duke Johnson, at Miami (Aug 30, 2013)
Pass attempts 34 CATO, Rakeem, vs MARSHALL (Oct 12, 2013) Pass completions 18 CATO, Rakeem, vs MARSHALL (Oct 12, 2013) Yards Passing 256 BROWN, Austin, at UAB (Oct 05, 2013) TD Passes 2 CARDEN, Shane, at East Carolina (Sep 05, 2013) Z KILGORE, Logan, vs Middle Tennessee (Sep 21, 2013) Long Pass 41 CATO, Rakeem, vs MARSHALL (Oct 12, 2013) Receptions 5 Alten Hurns, at Mani (Aug 30, 2013) CoOPER, Vntvus, at East Carolina (Sep 05, 2013) 5 S COOPER, Vntvus, at East Carolina (Sep 05, 2013) S S COOPER, Vntvus, at East Carolina (Sep 05, 2013) S S COOPER, Vntvus, at East Carolina (Sep 05, 2013) S S SHULER, Tommy, vs MARSHALL (Oct 12, 2013) Yards Receiving 82 REAVES, Darin, at UAB (Oct 05, 2013) TD Receptions 1 Clive Walford, at Miami (Mug 30, 2013) 1 HARDY, Justin, at East Carolina (Sep 05, 2013) EGRWSOULD, Kyle, vs Middle Tennessee (Sep 21, 2013) 1 GRAYSON, Davon, at East Carolina (Sep 05, 2013) GRAYSON, Davon, at East Carolina (Sep 05, 2013) 1 GRAYSON, Davon, at Last Carolina (Sep 05, 2013) GRAYSON	TD Rushes	3	WHATLEY, Reggie, vs Middle Tennessee (Sep 21, 2013)
Pass completions 18 BROWN, Austin, at UAB (Oct 05, 2013) Yards Passing 256 BROWN, Austin, at UAB (Oct 05, 2013) TD Passes 2 CARDEN, Shane, at East Carolina (Sep 05, 2013) TD Passes 2 CARDEN, Shane, at East Carolina (Sep 05, 2013) Long Pass 41 CATO, Rakeem, vs MARSHALL (Oct 12, 2013) Long Pass 41 CATO, Rakeem, vs MARSHALL (Oct 12, 2013) Receptions 5 Allen Hums, at Miami (Aug 30, 2013) S COPER, Vinbus, at East Carolina (Sep 05, 2013) S JEFFERSON, T., vs Middle Tennessee (Sep 21, 2013) S SCOPER, Vinbus, at East Carolina (Sep 05, 2013) S SHULER, Tommy, vs MARSHALL (Oct 12, 2013) Yards Receiving 82 ReAVES, Damin, at UAB (Oct 05, 2013) S SHULER, Tommy, vs MARSHALL (Oct 12, 2013) Yards Receiving 82 REAVES, Damin, at UAB (Oct 05, 2013) GRAYSON, Davon, at East Carolina (Sep 05, 2013) HOWARD, Jordan, at UAB (Oct 05, 2013)<	Long Rush	64	WHATLEY, Reggie, vs Middle Tennessee (Sep 21, 2013)
18CATO, Rakeem, vs MARSHALL (Oct 12, 2013)Yards Passing256BROWN, Austin, at UAB (Oct 05, 2013)TD Passes2CARDEN, Shane, at East Carolina (Sep 05, 2013)2BROWN, Austin, at UAB (Oct 05, 2013)3COOPER, Vntus, at East Carolina (Sep 05, 2013)4CATO, Rakeem, vs MARSHALL (Oct 12, 2013)7SEPERSON, T., vs Middle Tennessee (Sep 21, 2013)8SEPERSON, T., vs Middle Tennessee (Sep 21, 2013)9SHULER, Tommy, vs MARSHALL (Oct 12, 2013)9SHULER, Tommy, vs MARSHALL (Oct 12, 2013)9Yards Receiving10Clive Walford, at Mani (Aug 30, 2013)11CRAYSON, Davon, at East Carolina (Sep 05, 2013)12CRAYSON, Davon, at East Carolina (Sep 05, 2013)13CREVES, Darrin, at UAB (Oct 05, 2013)14CREVSOULD, Kyke, vs Middle Tennessee (Sep 21, 2013)15SHEPFES, Ryan, at USF (Sep 14, 2013)16CREVSOULD, Kyke, vs MaRSHALL (Oct 12, 2013)17CARMICHAEL, C., vs Middle Tennessee (Sep 21, 2013)18CARWICHAEL, C., vs Middle Tennessee (Sep 21, 2013)19CARMICHAEL, C., vs Middle Tennessee (Sep 21, 2013)10CARMICHAEL, C., vs Middle Tennessee (Sep 21, 2013)11HOSKINS, Galor, vs MARSHALL (Oct 12, 2013)12HOWARD, Jordan, at UAB (Oct 05, 2013)14HOSKINS, Galor, vs MARSHALL (Oct 12, 2013)14HOSKINS, Galor	Pass attempts	34	CATO, Rakeem, vs MARSHALL (Oct 12, 2013)
Yards Passing 256 BROWN, Austin, at UAB (Oct 05, 2013) TD Passes 2 CARDEN, Shane, at East Carolina (Sep 05, 2013) Long Pass 41 CATO, Rakeem, vs MARSHALL (Oct 12, 2013) Receptions 5 Atlen Hums, at Mani (Aug 30, 2013) S COOPER, Vntvus, at East Carolina (Sep 05, 2013) S COOPER, Vntvus, at East Carolina (Sep 05, 2013) S JEFFERSON, T., vs Middle Tennessee (Sep 21, 2013) S BACKMAN, Kennar, at UAB (Oct 05, 2013) S SHUEER, Tommy, vs MARSHALL (Oct 12, 2013) Yards Receiving 82 REAVES, Darrin, at UAB (Oct 05, 2013) TD Receptions 1 HARDY, Justin, at East Carolina (Sep 05, 2013) TD Receptions 1 GRISYON, Davon, at East Carolina (Sep 05, 2013) TD Reception 1 GRISYON, Davon, at East Carolina (Sep 05, 2013) EPPES, Ryan, at USF (Sep 14, 2013) GRISWOULD, Kyle, vs Middle Tennessee (Sep 21, 2013) CAMICHAEL, C., vs Middle Tennessee (Sep 21, 2013) Cong Reception 1 HOVARD, Jordan, at UAB (Oct 05, 2013) Long Reception 1	Pass completions	18	BROWN, Austin, at UAB (Oct 05, 2013)
TD Passes 2 CARDEN, Shane, at East Carolina (Sep 05, 2013) 2 BROWN, Austin, at UAB (Oct 05, 2013) Long Pass 41 CATO, Rakeem, vs MARSHALL (Oct 12, 2013) Receptions 5 Allen Hurns, at Maint (Aug 30, 2013) S COOPER, Vintus, at East Carolina (Sep 05, 2013) JEFFERSON, T., vs Middle Tennessee (Sep 21, 2013) S BACKMAN, Kennar, at UAB (Oct 05, 2013) S BACKMAN, Kennar, at UAB (Oct 05, 2013) S SHULER, Tommy, vs MARSHALL (Oct 12, 2013) Yards Receiving 82 REAVES, Darrin, at UAB (Oct 05, 2013) TD Receptions 1 Clive Walford, at Miami (Aug 30, 2013) Yards Receiving 82 REAVES, Darrin, at UAB (Oct 05, 2013) TD Receptions 1 Clive Walford, at Miami (Aug 30, 2013) TD Receptions 1 GRAYSON, Davon, at East Carolina (Sep 05, 2013) CARMCHAEL, C., vs Middle Tennessee (Sep 21, 2013)		18	CATO, Rakeem, vs MARSHALL (Oct 12, 2013)
2 KILGORE, Logan, vs Middle Tennessee (Sep 21, 2013) 2 BROWN, Austin, at UAB (Oct 05, 2013) 10ng Pass 41 CATO, Rakeom, vs MARSHALL (Oct 12, 2013) Receptions 5 Allen Hurns, at Miami (Aug 30, 2013) 5 COOPER, Vintus, at East Carolina (Sep 05, 2013) 5 JEFFERSON, T., vs Middle Tennessee (Sep 21, 2013) 6 Satt Carolina (Sep 05, 2013) 7 Satt Carolina (Cot 05, 2013) 7 Satt Carolina (Jaco Cot 5, 2013) 8 CAVES, Darrin, at UAB (Oct 05, 2013) 7 Statt Carolina (Sep 05, 2013) 9 REAVES, Darrin, at UAB (Oct 05, 2013) 10 Clive Walford, at Miami (Aug 30, 2013) 11 HARDY, Justin, at East Carolina (Sep 05, 2013) 12 GRAYSON, Davon, at East Carolina (Sep 05, 2013) 13 EPPES, Ryan, at USF (Sep 14, 2013) 14 HOSKINS, Gator, vs MARSHALL (Oct 12, 2013) 15 STAPLES, Jamari, at UAB (Oct 05, 2013) 14 HOSKINS, Gator, vs MARSHALL (Oct 12, 2013) 14 HOSKINS, Gator, vs MARSHALL (Oct 12, 2013) 15 FARLIND, Jame, at Rice (Sep 28, 2013)	Yards Passing	256	BROWN, Austin, at UAB (Oct 05, 2013)
2BROWN, Auslin, at UAB (Oct 05, 2013)Long Pass41CATO, Rakeem, vs MARSHALL (Oct 12, 2013)Receptions5Allen Hurrs, at Mami (Aug 30, 2013)SCOOPER, Vntvus, at East Carolina (Sep 05, 2013)5JEFFERSON, T., vs Middle Tennessee (Sep 21, 2013)6BACKMAN, Kennar, at UAB (Oct 05, 2013)7SBACKMAN, Kennar, at UAB (Oct 05, 2013)8SHULER, Tommy, vs MARSHALL (Oct 12, 2013)9Yards Receiving828REAVES, Darrin, at UAB (Oct 05, 2013)10Cilve Walford, at Miami (Aug 30, 2013)11Cilve Walford, at Miami (Aug 30, 2013)12Cilve Walford, at Miami (Aug 30, 2013)13CGRAVSON, Davon, at East Carolina (Sep 05, 2013)14CGRAVSON, Davon, at East Carolina (Sep 05, 2013)15STAPLES, Izamari, at UAB (Oct 05, 2013)16CGRSWOULD, Kyle, vs Middle Tennessee (Sep 21, 2013)17CARMICHAEL, C., vs Middle Tennessee (Sep 21, 2013)18STAPLES, Jamari, at UAB (Oct 05, 2013)19HOSKINS, Gator, vs MARSHALL (Oct 12, 2013)10HOSKINS, Gator, vs MARSHALL (Oct 12, 2013)11HOSKINS, Gator, vs MARSHALL (Oct 12, 2013)12Long Field Goal19FARRIMOND, Jame, at Rice (Sep 28, 2013)12Long Field Goal10KLOSS, Marvin, at USF (Sep 14, 2013)12Punting Avg13McHARGUE, Taylo, at Rice (Sep 28, 2013)13Long Field Goal14BABER, T.T., vs Middle Tennessee (Sep 21, 2013)15 </td <td>TD Passes</td> <td>2</td> <td>CARDEN, Shane, at East Carolina (Sep 05, 2013)</td>	TD Passes	2	CARDEN, Shane, at East Carolina (Sep 05, 2013)
2BROWN, Auslin, at UAB (Oct 05, 2013)Long Pass41CATO, Rakeem, vs MARSHALL (Oct 12, 2013)Receptions5Allen Hurrs, at Mami (Aug 30, 2013)SCOOPER, Vntvus, at East Carolina (Sep 05, 2013)5JEFFERSON, T., vs Middle Tennessee (Sep 21, 2013)6BACKMAN, Kennar, at UAB (Oct 05, 2013)7SBACKMAN, Kennar, at UAB (Oct 05, 2013)8SHULER, Tommy, vs MARSHALL (Oct 12, 2013)9Yards Receiving828REAVES, Darrin, at UAB (Oct 05, 2013)10Cilve Walford, at Miami (Aug 30, 2013)11Cilve Walford, at Miami (Aug 30, 2013)12Cilve Walford, at Miami (Aug 30, 2013)13CGRAVSON, Davon, at East Carolina (Sep 05, 2013)14CGRAVSON, Davon, at East Carolina (Sep 05, 2013)15STAPLES, Izamari, at UAB (Oct 05, 2013)16CGRSWOULD, Kyle, vs Middle Tennessee (Sep 21, 2013)17CARMICHAEL, C., vs Middle Tennessee (Sep 21, 2013)18STAPLES, Jamari, at UAB (Oct 05, 2013)19HOSKINS, Gator, vs MARSHALL (Oct 12, 2013)10HOSKINS, Gator, vs MARSHALL (Oct 12, 2013)11HOSKINS, Gator, vs MARSHALL (Oct 12, 2013)12Long Field Goal19FARRIMOND, Jame, at Rice (Sep 28, 2013)12Long Field Goal10KLOSS, Marvin, at USF (Sep 14, 2013)12Punting Avg13McHARGUE, Taylo, at Rice (Sep 28, 2013)13Long Field Goal14BABER, T.T., vs Middle Tennessee (Sep 21, 2013)15 </td <td></td> <td>2</td> <td>KILGORE, Logan, vs Middle Tennessee (Sep 21, 2013)</td>		2	KILGORE, Logan, vs Middle Tennessee (Sep 21, 2013)
Long Pass 41 CATO, Rakeem, vs MARSHALL (Oct 12, 2013) Receptions 5 Allen Hurns, at Miami (Aug 30, 2013) 5 COOPER, Vntvus, at East Carolina (Sep 05, 2013) 5 BACKMAN, Kennar, at UAB (Oct 05, 2013) 5 BACKMAN, Kennar, at UAB (Oct 05, 2013) 6 SHULER, Tommy, vs MARSHALL (Oct 12, 2013) 7 SHULER, Tommy, vs MARSHALL (Oct 12, 2013) 7 Receiving 82 7 SHULER, Tommy, vs MARSHALL (Oct 12, 2013) 7 Receiving 82 7 REAVES, Darrin, at UAB (Oct 05, 2013) 7 GRAYSON, Davon, at East Carolina (Sep 05, 2013) 1 GRAYSON, Davon, at East Carolina (Sep 05, 2013) 1 GRAYSON, Davon, at East Carolina (Sep 05, 2013) 1 GRAYSON, Jowan, at UAB (Oct 05, 2013) 1 GRAYSON, Seator, vs Middle Tennessee (Sep 21, 2013) 1 GRAYSON, Jordan, at UAB (Oct 05, 2013) 1 HOSKINS, Gator, vs MARSHALL (Oct 12, 2013) 1 HOSKINS, Gator, vs MARSHALL (Oct 12, 2013) 1 HOSKINS, Gator, vs MARSHALL (Oct 12, 2013) 1 HOSKINS, Gator, vs		2	•
Receptions5Allen Hurns, at Miami (Aug 30, 2013)5CCODPER, Vintus, at East Carolina (Sep 05, 2013)5JEFFERSON, T., vs Middle Tennessee (Sep 21, 2013)6BACKMAN, Kennar, at UAB (Oct 05, 2013)7SHULER, Tormy, vs MARSHALL (Oct 12, 2013)7SHULER, Tormy, vs MARSHALL (Oct 05, 2013)7Clive Walford, at Miami (Aug 30, 2013)7Clive Walford, at Miami (Aug 30, 2013)7HARDY, Justin, at East Carolina (Sep 05, 2013)7Clive Walford, at Miami (Aug 30, 2013)8Clive Walford, at Miami (Aug 30, 2013)919GRAYSON, Davon, at East Carolina (Sep 05, 2013)1EPPES, Ryan, at USF (Sep 14, 2013)1GRISWOULD, Kyle, vs Middle Tennessee (Sep 21, 2013)1GRISWINS, Gator, vs MARSHALL (Oct 12, 2013)1HOSKINS, Gator, vs MARSHALL (Oct 12, 2013)1HOSKINS, Gator, vs MARSHALL (Oct 12, 2013)1HOSKINS, Gator, vs MARSHALL (Oct 12, 2013)1Long Field Goal505KLOSS, Marvin, at USF (Sep 14, 2013)1Punting Avg5SA2MCHARGUE, Taylo, at Rice (Sep 28, 2013)1Long Field Goal5MCHARGUE, Taylo, at Rice (Sep 28, 2013)1MCHARGUE, Taylo, at Rice (Sep 21, 2013)1And MuLLINS, Hunter, at UAB (Oct 05, 2013)<	Long Pass	41	
S COOPER, Vntvus, at East Carolina (Sep 05, 2013) JEFFERSON, T., vs Middle Tennessee (Sep 21, 2013) S REAVES, Darrin, at UAB (Oct 05, 2013) S BACKMAN, Kennar, at UAB (Oct 05, 2013) Yards Receiving 82 REAVES, Darrin, at UAB (Oct 05, 2013) TD Receptions 1 Clive Walford, at Miami (Aug 30, 2013) 1 GRAYSON, Davon, at East Carolina (Sep 05, 2013) 1 GRAYSON, Davon, at East Carolina (Sep 05, 2013) 1 GRAYSON, Davon, at East Carolina (Sep 05, 2013) 1 GRAYSON, Davon, at East Carolina (Sep 05, 2013) 1 GRAYSON, Davon, at East Carolina (Sep 05, 2013) 1 GRAYSON, Davon, at East Carolina (Sep 05, 2013) 1 GRAYSON, Jamein, at UAB (Oct 05, 2013) 1 GRAYSON, Jamein, at UAB (Oct 05, 2013) 1 GRAYSON, Sator, vs MARSHALL (Oct 12, 2013) 1 HOSKINS, Gator, vs M	-		
5JEFFERSON, T., vs Middle Tennessee (Sep 21, 2013)658ACKMAN, Kennar, at UAB (Oct 05, 2013)7ards Receiving627ards Receiving827D Receptions11HARDY, Justin, at UAB (Oct 05, 2013)118ACKMAN, Kennar, at UAB (Oct 05, 2013)11 <tr< td=""><td></td><td></td><td></td></tr<>			
S REAVES, Darrin, at UAB (Oct 05, 2013) BACKMAN, Kennar, at UAB (Oct 05, 2013) Yards Receiving 82 REAVES, Darrin, at UAB (Oct 05, 2013) TD Receptions 1 Clive Walford, at Miami (Aug 30, 2013) TD Receptions 1 Clive Walford, at Miami (Aug 30, 2013) TD Receptions 1 Clive Walford, at Miami (Aug 30, 2013) TD Receptions 1 Clive Walford, at Miami (Aug 30, 2013) TD Receptions 1 GRAYSON, Davon, at East Carolina (Sep 05, 2013) GRISWOULD, Kyle, vs Middle Tennessee (Sep 21, 2013) CARMICHAEL, C., vs Middle Tennessee (Sep 21, 2013) TD Reception 1 HOWARD, Jordan, at UAB (Oct 05, 2013) THOPKARD, Sator, vs MARSHALL (Oct 12, 2013) Long Reception 41 HOSKINS, Gator, vs MARSHALL (Oct 12, 2013) Long Field Goal 50 KLOSS, Marvin, at USF (Sep 14, 2013) Punts 9 FARRIMOND, Jame, at Rice (Sep 28, 2013) Punting Avg 53.0 McHARGUE, Taylo, at Rice (Sep 28, 2013) Long Fickoff Return 77 SMI			
SBACKMAN, Kennar, at UAB (Oct 05, 2013)Yards Receiving5Yards Receiving82REAVES, Darrin, at UAB (Oct 05, 2013)TD Receptions1Clive Walford, at Miami (Aug 30, 2013)TD Receptions1HARDY, Justin, at East Carolina (Sep 05, 2013)EXPES, Ryan, at USF (Sep 14, 2013)CRAYSON, Davon, at East Carolina (Sep 05, 2013)CRAWICHAEL, C., vs Middle Tennessee (Sep 21, 2013)CARMICHAEL, C., vs Middle Tennessee (Sep 21, 2013)HOSKINS, Gator, vs MARSHALL (Oct 12, 2013)Long Reception41HOSKINS, Gator, vs MARSHALL (Oct 12, 2013)Long Field Goal50KLOSS, Marvin, at USF (Sep 14, 2013)Punts9FARRIMOND, Jame, at Rice (Sep 28, 2013)Long Punt61MULLINS, Hunter, at UAB (Oct 05, 2013)Long Punt Return77SMITH, Devon, vs MARSHALL (Oct 12, 2013)Long Kickoff Return85RAY, Lance, at East Carolina (Sep 05, 2013)Tackles14BARBER, T.T., vs Middle Tennessee (Sep 21, 2013)Tackles For Loss30NOLAN, Dearco, vs Middle Tennessee (Sep 21, 2013)Tackles For Loss30NOLAN, Dearco, vs Middle Tennessee (Sep 21, 2013)Interceptions1HAU			
5SHULER, Tommy, vs MARSHALL (Oct 12, 2013)Yards Receiving82REAVES, Darrin, at UAB (Oct 05, 2013)TD Receptions1Clive Walford, at Miami (Aug 30, 2013)TD Receptions1HARDY, Justin, at East Carolina (Sep 05, 2013)GRAYSON, Davon, at East Carolina (Sep 05, 2013)Clive Walford, at USF (Sep 14, 2013)Clive Walford, at USF (Sep 14, 2013)CARMICHAEL, C., vs Middle Tennessee (Sep 21, 2013)CardmichAEL, C., vs Middle Tennessee (Sep 21, 2013)Long Reception41HOSKINS, Gator, vs MARSHALL (Oct 12, 2013)Long Reception41HOSKINS, Gator, vs MARSHALL (Oct 12, 2013)Long Field Goal50KLOSS, Marvin, at USF (Sep 14, 2013)Punts9FARRIMOND, Jame, at Rice (Sep 28, 2013)Long Punt61MULLINS, Hunter, at UAB (Oct 05, 2013)Long Punt61MULLINS, Hunter, at UAB (Oct 05, 2013)Long Wickoff Return75SMITH, Devon, vs MARSHALL (Oct 12, 2013)Long Kickoff Return7677SMITH, Devon, vs Middle Tennessee (Sep 21, 2013)Cardels307879797070707071717273			
Yards Receiving82REAVES, Darrin, at UAB (Oct 05, 2013)TD Receptions1Clive Walford, at Miami (Aug 30, 2013)TD Receptions1GRAYSON, Davon, at East Carolina (Sep 05, 2013)TB Receiving1GRAYSON, Davon, at East Carolina (Sep 05, 2013)TB Receiving1GRAYSON, Davon, at East Carolina (Sep 05, 2013)TB Receiving1GRISWOULD, Kyle, vs Middle Tennessee (Sep 21, 2013)TB CARMICHAEL, C., vs Middle Tennessee (Sep 21, 2013)CARMICHAEL, C., vs Middle Tennessee (Sep 21, 2013)TB CARMICHAEL, C., vs Middle Tennessee (Sep 21, 2013)TAPLES, Jamari, at UAB (Oct 05, 2013)TD CARMICHAEL, C., vs Middle Tennessee (Sep 21, 2013)HOSKINS, Gator, vs MARSHALL (Oct 12, 2013)Long Reception41HOSKINS, Gator, vs MARSHALL (Oct 12, 2013)Long Field Goal50KLOSS, Marvin, at USF (Sep 14, 2013)Puntis9FARRIMOND, Jame, at Rice (Sep 28, 2013)Long Pint61MULLINS, Hunter, at UAB (Oct 05, 2013)Long Punt61MULLINS, Hunter, at Carolina (Sep 05, 2013)Long Nitkkoff Return85RAY, Lance, at East Carolina (Sep 05, 2013)Tackles14BARBER, T.T., vs Middle Tennessee (Sep 21, 2013)Sacks30PEGUES, Lee, at East Carolina (Sep 05, 2013)Tackles For Loss30NOLAN, Dearco, vs Middle Tennessee (Sep 21, 2013)Tackles For Los			
TD ReceptionsClive Walford, at Miami (Aug 30, 2013)1HARDY, Justin, at East Carolina (Sep 05, 2013)1GRAYSON, Davon, at East Carolina (Sep 05, 2013)1GRAYSON, Davon, at East Carolina (Sep 05, 2013)1GRISWOULD, Kyle, vs Middle Tennessee (Sep 21, 2013)1GRISWOULD, Kyle, vs Middle Tennessee (Sep 21, 2013)1CARMICHAEL, C., vs Middle Tennessee (Sep 21, 2013)1STAPLES, Jamari, at UAB (Oct 05, 2013)1HOWARD, Jordan, at UAB (Oct 05, 2013)1HOSKINS, Gator, vs MARSHALL (Oct 12, 2013)1LONG, Ty, at UAB (Oct 05, 2013)1LONG, Ty, at UAB (Oct 05, 2013)1KLOSS, Marvin, at USF (Sep 14, 2013)Punts99FARRIMOND, Jame, at Rice (Sep 28, 2013)1MULLINS, Hunter, at UAB (Oct 05, 2013)1Long Punt61MULLINS, Hunter, at UAB (Oct 05, 2013)1Long Kickoff Return85RAY, Lance, at East Carolina (Sep 05, 2013)1Tackles30NOLAN, Dearco, vs Middle Tennessee (Sep 21, 2013)1Ackers30NOLAN, Dearco, vs Middle Tennessee (Sep 21, 2013)1Tackles For Loss30PEGUES, Lee, at East Carolina (Sep 05, 2013)1Tackles For Loss30NOLAN, Dearco, vs Middle Tennessee (Sep 21, 2013)1HAWKINS, Josh, at East Carolina (Sep	Yards Receiving		
Image: Section of the section of th	_		· · ·
1GRAYSON, Davon, at East Carolina (Sep 05, 2013)1EPPES, Ryan, at USF (Sep 14, 2013)1GRISWOULD, Kyle, vs Middle Tennessee (Sep 21, 2013)1CARMICHAEL, C., vs Middle Tennessee (Sep 21, 2013)1STAPLES, Jamari, at UAB (Oct 05, 2013)1HOWARD, Jordan, at UAB (Oct 05, 2013)1HOSKINS, Gator, vs MARSHALL (Oct 12, 2013)Long Reception414HOSKINS, Gator, vs MARSHALL (Oct 12, 2013)Long Field Goal505KLOSS, Marvin, at USF (Sep 14, 2013)Punts99FARRIMOND, Jame, at Rice (Sep 28, 2013)Long Punt611MULLINS, Hunter, at WaB (Oct 05, 2013)Long Kickoff Return775SMITH, Devon, vs MARSHALL (Oct 12, 2013)Long Kickoff Return857SMITH, Devon, vs MARSHALL (Oct 12, 2013)Long Kickoff Return857SMITH, Devon, vs Middle Tennessee (Sep 21, 2013)7SMITH, Devon, vs MARSHALL (Oct 12, 2013)1Cacks3.0PEGUES, Lee, at East Carolina (Sep 05, 2013)3NOLAN, Dearco, vs Middle Tennessee (Sep 21, 2013)33.01HAWKINS, Josh, at East Carolina (Sep 05, 2013)1HAWKINS, Josh, at			
1EPPES, Ryan, at USF (Sep 14, 2013)1GRISWOULD, Kyle, vs Middle Tennessee (Sep 21, 2013)1CARMICHAEL, C., vs Middle Tennessee (Sep 21, 2013)1CARMICHAEL, C., vs Middle Tennessee (Sep 21, 2013)1STAPLES, Jamari, at UAB (Oct 05, 2013)1HOWARD, Jordan, at UAB (Oct 05, 2013)1HOSKINS, Gator, vs MARSHALL (Oct 12, 2013)Long Reception414HOSKINS, Gator, vs MARSHALL (Oct 12, 2013)Long Field Goals35LONG, Ty, at UAB (Oct 05, 2013)Long Field Goal507KLOSS, Marvin, at USF (Sep 14, 2013)Punts99FARRIMOND, Jame, at Rice (Sep 28, 2013)Long Punt61MULLINS, Hunter, at UAB (Oct 05, 2013)Long Punt Return777SMITH, Devon, vs MARSHALL (Oct 12, 2013)Long Kickoff Return858RAY, Lance, at East Carolina (Sep 05, 2013)1Tackles3.0NOLAN, Dearco, vs Middle Tennessee (Sep 21, 2013)1Tackles For Loss3.0PEGUES, Lee, at East Carolina (Sep 05, 2013)1Auwrice, at East Carolina (Sep 05, 2013)1HAWKINS, Josh, at East Carolina (Sep 05, 2013)1HAWKINS, Lee, Dee, at USF (S			
1GRISWOULD, Kyle, vs Middle Tennessee (Sep 21, 2013)1CARMICHAEL, C., vs Middle Tennessee (Sep 21, 2013)1STAPLES, Jamari, at UAB (Oct 05, 2013)1HOWARD, Jordan, at UAB (Oct 05, 2013)1HOSKINS, Gator, vs MARSHALL (Oct 12, 2013)Long Reception414HOSKINS, Gator, vs MARSHALL (Oct 12, 2013)Long Field Goals32LONG, Ty, at UAB (Oct 05, 2013)Long Field Goal505KLOSS, Marvin, at USF (Sep 14, 2013)Punts9FARRIMOND, Jame, at Rice (Sep 28, 2013)Long Punt61MULLINS, Hunter, at UAB (Oct 05, 2013)Long Punt Return77SMITH, Devon, vs MARSHALL (Oct 12, 2013)Long Kickoff Return85RAY, Lance, at East Carolina (Sep 05, 2013)Tackles14BARBER, T.T., vs Middle Tennessee (Sep 21, 2013)Sacks3.03.0NOLAN, Dearco, vs Middle Tennessee (Sep 21, 2013)Tackles For Loss3.03.0NOLAN, Dearco, vs Middle Tennessee (Sep 21, 2013)Interceptions11HAWKINS, Josh, at East Carolina (Sep 05, 2013)1FALLS, Maurice, at East Carolina (Sep 05, 2013)1ILATTIMORE, DeDe, at USF (Sep 14, 2013)1HAWKINS, Josh, at East Carolina (Sep 05, 2013)1FALLS, Maurice, at East Carolina (Sep 05, 2013)1HAWKINS, Josh, at East Carolina (Sep 05, 2013)1HAWKINS, Josh, at East Carolina (Sep 05, 2013)1HAWKINS, Josh, At East Carolina (Sep 05, 2013)<			
1CARMICHAEL, C., vs Middle Tennessee (Sep 21, 2013)1STAPLES, Jamari, at UAB (Oct 05, 2013)1HOWARD, Jordan, at UAB (Oct 05, 2013)1HOSKINS, Gator, vs MARSHALL (Oct 12, 2013)Long Reception414HOSKINS, Gator, vs MARSHALL (Oct 12, 2013)Field Goals32LONG, Ty, at UAB (Oct 05, 2013)Long Field Goal5050KLOSS, Marvin, at USF (Sep 14, 2013)Punts99FARRIMOND, Jame, at Rice (Sep 28, 2013)Long Punt61MULLINS, Hunter, at UAB (Oct 05, 2013)Long Punt Return7777SMITH, Devon, vs MARSHALL (Oct 12, 2013)Long Kickoff Return858RAY, Lance, at East Carolina (Sep 05, 2013)Tackles148BARBER, T.T., vs Middle Tennessee (Sep 21, 2013)Sacks3.03.0NOLAN, Dearco, vs Middle Tennessee (Sep 21, 2013)1HAWKINS, Josh, at East Carolina (Sep 05, 2013)1HAWKINS, Josh, at East Carol			
1STAPLES, Jamari, at UAB (Oct 05, 2013)1HOWARD, Jordan, at UAB (Oct 05, 2013)1HOSKINS, Gator, vs MARSHALL (Oct 12, 2013)Long Reception41HOSKINS, Gator, vs MARSHALL (Oct 12, 2013)Field Goals3Long Field Goal50KLOSS, Marvin, at USF (Sep 14, 2013)Punts9FARRIMOND, Jame, at Rice (Sep 28, 2013)Long Punt61MULLINS, Hunter, at UAB (Oct 05, 2013)Long Punt Return77SMITH, Devon, vs MARSHALL (Oct 12, 2013)Long Kickoff Return85RAY, Lance, at East Carolina (Sep 05, 2013)Tackles14BARBER, T.T., vs Middle Tennessee (Sep 21, 2013)Sacks3.0NOLAN, Dearco, vs Middle Tennessee (Sep 21, 2013)Interceptions1HAWKINS, Josh, at East Carolina (Sep 05, 2013)Interceptions1HAW			
Indext of the tempHOWARD, Jordan, at UAB (Oct 05, 2013)Long Reception41HOSKINS, Gator, vs MARSHALL (Oct 12, 2013)Long Reception41HOSKINS, Gator, vs MARSHALL (Oct 12, 2013)Long Field Goals3Long Field Goal50KLOSS, Marvin, at USF (Sep 14, 2013)Punts9FARRIMOND, Jame, at Rice (Sep 28, 2013)Puntig Avg53.0Long Punt61MULLINS, Hunter, at UAB (Oct 05, 2013)Long Punt Return77SMITH, Devon, vs MARSHALL (Oct 12, 2013)Long Kickoff Return85RAY, Lance, at East Carolina (Sep 05, 2013)Tackles14BARBER, T.T., vs Middle Tennessee (Sep 21, 2013)Sacks3.0NOLAN, Dearco, vs Middle Tennessee (Sep 21, 2013)Tackles For Loss3.0NOLAN, Dearco, vs Middle Tennessee (Sep 21, 2013)Interceptions1HAWKINS, Josh, at East Carolina (Sep 05, 2013)HAWKIN			
1HOSKINS, Gator, vs MARSHALL (Oct 12, 2013)Long Reception41HOSKINS, Gator, vs MARSHALL (Oct 12, 2013)Field Goals3LONG, Ty, at UAB (Oct 05, 2013)Long Field Goal50KLOSS, Marvin, at USF (Sep 14, 2013)Punts9FARRIMOND, Jame, at Rice (Sep 28, 2013)Punting Avg53.0McHARGUE, Taylo, at Rice (Sep 28, 2013)Long Punt61MULLINS, Hunter, at UAB (Oct 05, 2013)Long Punt Return77SMITH, Devon, vs MARSHALL (Oct 12, 2013)Long Kickoff Return85RAY, Lance, at East Carolina (Sep 05, 2013)Tackles14BARBER, T.T., vs Middle Tennessee (Sep 21, 2013)Sacks3.0PEGUES, Lee, at East Carolina (Sep 05, 2013)Tackles For Loss3.0NOLAN, Dearco, vs Middle Tennessee (Sep 21, 2013)Interceptions1HAWKINS, Josh, at East Carolina (Sep 05, 2013)Interceptions1HAWKINS, Josh, at East Carolina (Sep 05, 2013)Interceptions1HAWKINS, Josh, at East Carolina (Sep 05, 2013)Interceptions1FALLS, Maurice, at East Carolina (Sep 05, 2013)Interceptions1HAWKINS, Josh, at East Carolina (Sep 05, 2013)In			
Long Reception41HOSKINS, Gator, vs MARSHALL (Oct 12, 2013)Field Goals3LONG, Ty, at UAB (Oct 05, 2013)Long Field Goal50KLOSS, Marvin, at USF (Sep 14, 2013)Punts9FARRIMOND, Jame, at Rice (Sep 28, 2013)Punting Avg53.0McHARGUE, Taylo, at Rice (Sep 28, 2013)Long Punt61MULLINS, Hunter, at UAB (Oct 05, 2013)Long Punt Return77SMITH, Devon, vs MARSHALL (Oct 12, 2013)Long Kickoff Return85RAY, Lance, at East Carolina (Sep 05, 2013)Tackles14BARBER, T.T., vs Middle Tennessee (Sep 21, 2013)Sacks3.0PEGUES, Lee, at East Carolina (Sep 05, 2013)Tackles For Loss3.0PEGUES, Lee, at East Carolina (Sep 05, 2013)Interceptions1HAWKINS, Josh, at East Carolina (Sep 05, 2013)Interceptions1HAWKINS, Josh, at East Carolina (Sep 05, 2013)Interceptions1HAWKINS, Josh, et East Carolina (Sep 05, 2013)Interceptions1HAWKINS, Deac, ot SS (Sep 14, 2013)Interceptions1HAWKINS, Deac, et East Carolina (Sep 05, 2013)<			
Field Goals3LONG, Ty, at UAB (Oct 05, 2013)Long Field Goal50KLOSS, Marvin, at USF (Sep 14, 2013)Punts9FARRIMOND, Jame, at Rice (Sep 28, 2013)Punting Avg53.0McHARGUE, Taylo, at Rice (Sep 28, 2013)Long Punt61MULLINS, Hunter, at UAB (Oct 05, 2013)Long Punt Return77SMITH, Devon, vs MARSHALL (Oct 12, 2013)Long Kickoff Return85RAY, Lance, at East Carolina (Sep 05, 2013)Tackles14BARBER, T.T., vs Middle Tennessee (Sep 21, 2013)Sacks3.0PEGUES, Lee, at East Carolina (Sep 05, 2013)Tackles For Loss3.0PEGUES, Lee, at East Carolina (Sep 05, 2013)Tackles For Loss3.0PEGUES, Lee, at East Carolina (Sep 05, 2013)Interceptions1HAWKINS, Josh, at East Carolina (Sep 05, 2013)Interceptions1FALLS, Maurice, at East Carolina (Sep 05, 2013)1SARD, Kevin, vs Middle Tennessee (Sep 21, 2013)1BYARD, Kevin, vs Middle Tennessee (Sep 21, 2013)	Long Pocontion		
Long Field Goal50KLOSS, Marvin, at USF (Sep 14, 2013)Punts9FARRIMOND, Jame, at Rice (Sep 28, 2013)Punting Avg53.0McHARGUE, Taylo, at Rice (Sep 28, 2013)Long Punt61MULLINS, Hunter, at UAB (Oct 05, 2013)Long Punt Return77SMITH, Devon, vs MARSHALL (Oct 12, 2013)Long Kickoff Return85RAY, Lance, at East Carolina (Sep 05, 2013)Tackles14BARBER, T.T., vs Middle Tennessee (Sep 21, 2013)Sacks3.0PEGUES, Lee, at East Carolina (Sep 05, 2013)Tackles For Loss3.0NOLAN, Dearco, vs Middle Tennessee (Sep 21, 2013)Tackles For Loss3.0PEGUES, Lee, at East Carolina (Sep 05, 2013)1HAWKINS, Josh, At East Carolina (Sep 05, 2013)<			
Punts9FARRIMOND, Jame, at Rice (Sep 28, 2013)Punting Avg53.0McHARGUE, Taylo, at Rice (Sep 28, 2013)Long Punt61MULLINS, Hunter, at UAB (Oct 05, 2013)Long Punt Return77SMITH, Devon, vs MARSHALL (Oct 12, 2013)Long Kickoff Return85RAY, Lance, at East Carolina (Sep 05, 2013)Tackles14BARBER, T.T., vs Middle Tennessee (Sep 21, 2013)Sacks3.0PEGUES, Lee, at East Carolina (Sep 05, 2013)Tackles For Loss3.0PEGUES, Lee, at East Carolina (Sep 05, 2013)And Carolina3.0NOLAN, Dearco, vs Middle Tennessee (Sep 21, 2013)Tackles For Loss3.0PEGUES, Lee, at East Carolina (Sep 05, 2013)And Carolina3.0NOLAN, Dearco, vs Middle Tennessee (Sep 21, 2013)Interceptions1HAWKINS, Josh, at East Carolina (Sep 05, 2013)1FALLS, Maurice, at East Carolina (Sep 05, 2013)1BARBER, T.T.INORE, DeDe, at USF (Sep 14, 2013)1BYARD, Kevin, vs Middle Tennessee (Sep 21, 2013)			
Punting Avg53.0McHARGUE, Taylo, at Rice (Sep 28, 2013)Long Punt61MULLINS, Hunter, at UAB (Oct 05, 2013)Long Punt Return77SMITH, Devon, vs MARSHALL (Oct 12, 2013)Long Kickoff Return85RAY, Lance, at East Carolina (Sep 05, 2013)Tackles14BARBER, T.T., vs Middle Tennessee (Sep 21, 2013)Sacks3.0PEGUES, Lee, at East Carolina (Sep 05, 2013)Tackles For Loss3.0NOLAN, Dearco, vs Middle Tennessee (Sep 21, 2013)Tackles For Loss3.0PEGUES, Lee, at East Carolina (Sep 05, 2013)Interceptions1HAWKINS, Josh, at East Carolina (Sep 05, 2013)Interceptions1HAWKINS, Josh, at East Carolina (Sep 05, 2013)1BARD, Kevin, vs Middle Tennessee (Sep 21, 2013)1BAWRD, Kevin, vs Middle Tennessee (Sep 21, 2013)	-		
Long Punt61MULLINS, Hunter, at UAB (Oct 05, 2013)Long Punt Return77SMITH, Devon, vs MARSHALL (Oct 12, 2013)Long Kickoff Return85RAY, Lance, at East Carolina (Sep 05, 2013)Tackles14BARBER, T.T., vs Middle Tennessee (Sep 21, 2013)Sacks3.0PEGUES, Lee, at East Carolina (Sep 05, 2013)Sacks3.0NOLAN, Dearco, vs Middle Tennessee (Sep 21, 2013)Tackles For Loss3.0PEGUES, Lee, at East Carolina (Sep 05, 2013)Sacks3.0PEGUES, Lee, at East Carolina (Sep 05, 2013)Tackles For Loss3.0NOLAN, Dearco, vs Middle Tennessee (Sep 21, 2013)Interceptions1HAWKINS, Josh, at East Carolina (Sep 05, 2013)Interceptions1HAWKINS, Josh, at East Carolina (Sep 05, 2013)1FALLS, Maurice, at East Carolina (Sep 05, 2013)1BYARD, Kevin, vs Middle Tennessee (Sep 21, 2013)			
Long Punt Return77SMITH, Devon, vs MARSHALL (Oct 12, 2013)Long Kickoff Return85RAY, Lance, at East Carolina (Sep 05, 2013)Tackles14BARBER, T.T., vs Middle Tennessee (Sep 21, 2013)Sacks3.0PEGUES, Lee, at East Carolina (Sep 05, 2013)3.0NOLAN, Dearco, vs Middle Tennessee (Sep 21, 2013)Tackles For Loss3.0PEGUES, Lee, at East Carolina (Sep 05, 2013)3.0NOLAN, Dearco, vs Middle Tennessee (Sep 21, 2013)Tackles For Loss3.0PEGUES, Lee, at East Carolina (Sep 05, 2013)3.0NOLAN, Dearco, vs Middle Tennessee (Sep 21, 2013)Interceptions1HAWKINS, Josh, at East Carolina (Sep 05, 2013)1FALLS, Maurice, at East Carolina (Sep 05, 2013)1LATTIMORE, DeDe, at USF (Sep 14, 2013)1BYARD, Kevin, vs Middle Tennessee (Sep 21, 2013)			
Long Kickoff Return85RAY, Lance, at East Carolina (Sep 05, 2013)Tackles14BARBER, T.T., vs Middle Tennessee (Sep 21, 2013)Sacks3.0PEGUES, Lee, at East Carolina (Sep 05, 2013)3.0NOLAN, Dearco, vs Middle Tennessee (Sep 21, 2013)Tackles For Loss3.0PEGUES, Lee, at East Carolina (Sep 05, 2013)3.0NOLAN, Dearco, vs Middle Tennessee (Sep 21, 2013)Interceptions1HAWKINS, Josh, at East Carolina (Sep 05, 2013)1FALLS, Maurice, at East Carolina (Sep 05, 2013)1LATTIMORE, DeDe, at USF (Sep 14, 2013)1BYARD, Kevin, vs Middle Tennessee (Sep 21, 2013)	-		
Tackles14BARBER, T.T., vs Middle Tennessee (Sep 21, 2013)Sacks3.0PEGUES, Lee, at East Carolina (Sep 05, 2013)3.0NOLAN, Dearco, vs Middle Tennessee (Sep 21, 2013)Tackles For Loss3.0PEGUES, Lee, at East Carolina (Sep 05, 2013)3.0NOLAN, Dearco, vs Middle Tennessee (Sep 21, 2013)Interceptions1HAWKINS, Josh, at East Carolina (Sep 05, 2013)1FALLS, Maurice, at East Carolina (Sep 05, 2013)1LATTIMORE, DeDe, at USF (Sep 14, 2013)1BYARD, Kevin, vs Middle Tennessee (Sep 21, 2013)	_		
Sacks3.0PEGUES, Lee, at East Carolina (Sep 05, 2013)3.0NOLAN, Dearco, vs Middle Tennessee (Sep 21, 2013)Tackles For Loss3.03.0PEGUES, Lee, at East Carolina (Sep 05, 2013)3.0NOLAN, Dearco, vs Middle Tennessee (Sep 21, 2013)Interceptions11HAWKINS, Josh, at East Carolina (Sep 05, 2013)1FALLS, Maurice, at East Carolina (Sep 05, 2013)1LATTIMORE, DeDe, at USF (Sep 14, 2013)1BYARD, Kevin, vs Middle Tennessee (Sep 21, 2013)			
3.0NOLAN, Dearco, vs Middle Tennessee (Sep 21, 2013)Tackles For Loss3.03.0PEGUES, Lee, at East Carolina (Sep 05, 2013)3.0NOLAN, Dearco, vs Middle Tennessee (Sep 21, 2013)Interceptions11HAWKINS, Josh, at East Carolina (Sep 05, 2013)1FALLS, Maurice, at East Carolina (Sep 05, 2013)1LATTIMORE, DeDe, at USF (Sep 14, 2013)1BYARD, Kevin, vs Middle Tennessee (Sep 21, 2013)			
Tackles For Loss3.0PEGUES, Lee, at East Carolina (Sep 05, 2013)3.0NOLAN, Dearco, vs Middle Tennessee (Sep 21, 2013)Interceptions11HAWKINS, Josh, at East Carolina (Sep 05, 2013)1FALLS, Maurice, at East Carolina (Sep 05, 2013)1LATTIMORE, DeDe, at USF (Sep 14, 2013)1BYARD, Kevin, vs Middle Tennessee (Sep 21, 2013)	Sacks		
3.0NOLAN, Dearco, vs Middle Tennessee (Sep 21, 2013)Interceptions1HAWKINS, Josh, at East Carolina (Sep 05, 2013)1FALLS, Maurice, at East Carolina (Sep 05, 2013)1LATTIMORE, DeDe, at USF (Sep 14, 2013)1BYARD, Kevin, vs Middle Tennessee (Sep 21, 2013)			
Interceptions1HAWKINS, Josh, at East Carolina (Sep 05, 2013)1FALLS, Maurice, at East Carolina (Sep 05, 2013)1LATTIMORE, DeDe, at USF (Sep 14, 2013)1BYARD, Kevin, vs Middle Tennessee (Sep 21, 2013)	Tackles For Loss		
1FALLS, Maurice, at East Carolina (Sep 05, 2013)1LATTIMORE, DeDe, at USF (Sep 14, 2013)1BYARD, Kevin, vs Middle Tennessee (Sep 21, 2013)			
1LATTIMORE, DeDe, at USF (Sep 14, 2013)1BYARD, Kevin, vs Middle Tennessee (Sep 21, 2013)	Interceptions		
1 BYARD, Kevin, vs Middle Tennessee (Sep 21, 2013)			
1 SINGLETARY, J., vs Middle Tennessee (Sep 21, 2013)			
1 HILL, Malcolm, at Rice (Sep 28, 2013)			
1 CALLAHAN, Bryce, at Rice (Sep 28, 2013)			
1 HOLMES, J., vs MARSHALL (Oct 12, 2013)		1	HOLMES, J., vs MARSHALL (Oct 12, 2013)

OPPONENT TEAM GAME HIGHS

Rushes	51	at Rice (Sep 28, 2013)
Yards Rushing	311	vs Middle Tennessee (Sep 21, 2013)
Yards Per Rush	8.0	at Miami (Aug 30, 2013)
TD Rushes	4	vs Middle Tennessee (Sep 21, 2013)
Pass attempts	35	vs MARSHALL (Oct 12, 2013)
Pass completions	20	at East Carolina (Sep 05, 2013)
Yards Passing	256	at UAB (Oct 05, 2013)
Yards Per Pass	7.8	at UAB (Oct 05, 2013)
TD Passes	2	at East Carolina (Sep 05, 2013)
	2	vs Middle Tennessee (Sep 21, 2013)
	2	at UAB (Oct 05, 2013)
Total Plays	76	at Rice (Sep 28, 2013)
Total Offense	503	at Miami (Aug 30, 2013)
Yards Per Play	7.3	at Miami (Aug 30, 2013)
Points	42	vs Middle Tennessee (Sep 21, 2013)
Sacks By	6	at East Carolina (Sep 05, 2013)
First Downs	23	vs Middle Tennessee (Sep 21, 2013)
Penalties	9	at USF (Sep 14, 2013)
Penalty Yards	80	at USF (Sep 14, 2013)
Turnovers	3	at USF (Sep 14, 2013)
Interceptions By	2	at East Carolina (Sep 05, 2013)
	2	vs Middle Tennessee (Sep 21, 2013)
	2	at Rice (Sep 28, 2013)
	•	

The Automated ScoreBook FAU Red-Zone Results (as of Oct 18, 2013) All games

FAU Inside Opponent Red-Zone

				Times	Times	Total		Rush	Pass	FGs		Failed	to sco	re inside	RZ	
Date	Opponent		Score	In RZ	Scored	Pts	TDs	TDs	TDs	Made	FGA	Down	Int	Fumb	Half	Game
Aug 30, 2013	at Miami	L	6-34	2	2	6	0	0	0	2	0	0	0	0	0	0
Sep 05, 2013	at East Carolina	L	13-31	3	1	7	1	0	1	0	2	0	0	0	0	0
Sep 14, 2013	at USF	W	28-10	1	1	7	1	1	0	0	0	0	0	0	0	0
Sep 21, 2013	MIDDLE TENNESSEE	L	35-42	6	4	28	4	2	2	0	0	0	1	1	0	0
Sep 28, 2013	at Rice	L	14-18	2	1	7	1	0	1	0	0	1	0	0	0	0
Oct 05, 2013	at UAB	W	37-23	7	5	34	5	3	2	0	2	0	0	0	0	0
Oct 12, 2013	MARSHALL	L	23-24	4	4	23	3	2	1	1	0	0	0	0	0	0
	Totals			25	18	112	15	8	7	3	4	1	1	1	0	0

18 of 25 (72.0%)

Opponents Inside FAU Red-Zone

				Times	Times	Total		Rush	Pass	FGs		Failed	to sco	re inside	RZ	
Date	Opponent		Score	In RZ	Scored	Pts	TDs	TDs	TDs	Made	FGA	Down	Int	Fumb	Half	Game
Aug 30, 2013	at Miami	L	6-34	4	3	17	2	1	1	1	0	1	0	0	0	0
Sep 05, 2013	at East Carolina	L	13-31	6	5	31	4	2	2	1	0	0	0	1	0	0
Sep 14, 2013	at USF	W	28-10	1	0	0	0	0	0	0	0	1	0	0	0	0
Sep 21, 2013	MIDDLE TENNESSEE	L	35-42	6	5	35	5	3	2	0	0	0	1	0	0	0
Sep 28, 2013	at Rice	L	14-18	1	1	6	1	1	0	0	0	0	0	0	0	0
Oct 05, 2013	at UAB	W	37-23	4	4	16	1	0	1	3	0	0	0	0	0	0
Oct 12, 2013	MARSHALL	L	23-24	1	1	7	1	1	0	0	0	0	0	0	0	0
	Totals			23	19	112	14	8	6	5	0	2	1	1	0	0

19 of 23 (82.6%)