2022 23 AUBURN MEN'S BASKETBALL GAME NOTES

SCHEDULE | RESULTS

Overall: 17-6 | Home: 11-1 | Away: 4-4 | Neutral: 2-1 SEC: 7-3 | Home: 4-1 | Away: 3-2

DATE	OPPONENT (TV)	TIME (CT)/RESULT
Nov. 2	UAH (exh.)	W, 87-69
Nov.7	GEORGE MASON (SEC Networ	[.] k+) W, 70-52
Nov. 11	USF (SEC Network+)	W, 67-59
Nov. 15	WINTHROP\$ (SEC Network)	W, 89-65
Nov. 18	TEXAS SOUTHERN (SEC Netwo	ork+) W, 72-56
Nov. 22	vs. Bradley \$ (CBS Sports Netwo	rk) W, 85-64
Nov. 23	vs. Northwestern	W, 43-42
Nov. 27	SAINT LOUIS (SEC Network)	W, 65-60
Dec. 2	COLGATE (SEC Network+)	W, 93-66
Dec. 10	vs. Memphis ! (ESPN2)	L, 73-82
Dec. 14	GEORGIA STATE (SEC Network	+) W, 72-64
Dec. 18	at USC (ESPN)	L, 71-74
Dec. 21	at Washington (Pac-12 Networks	s) W, 84-61
Dec. 28	FLORIDA* (ESPN2)	W, 61-58
Jan. 4	at Georgia* (SEC Network)	L, 64-76
Jan.7	#13/13 ARKANSAS* (SEC Netwo	ork) W, 72-59
Jan. 10	at Ole Miss* (ESPNU)	W, 82-73
Jan. 14	MISSISSIPPI STATE* (SEC Netwo	ork) W, 69-63
Jan. 18	at LSU* (ESPN2)	W, 67-49
Jan. 21	at South Carolina* (SEC Network	<) W, 81-66
Jan. 25	TEXAS A&M (ESPN2)	L, 63-79
Jan. 28	at West Virginia% (ESPN)	L, 77-80
Feb.1	GEORGIA* (SEC Network)	W, 94-73
Feb. 4	at #2/2 Tennessee* (ESPN)	L, 43-46
Feb.7	at Texas A&M* (ESPN2)	6:00 p.m.
Feb. 11	ALABAMA* (ESPN)	1:00 p.m.
Feb. 14	MISSOURI* (ESPN/ESPN2/ESP	NU) 6:00 p.m.
Feb. 18	at Vanderbilt* (SEC Network)	7:30 p.m.
Feb. 22	OLE MISS* (SEC Network)	8:00 p.m.
Feb. 25	at Kentucky* (CBS)	3:00 p.m.
Mar. 1	at Alabama* (ESPN2)	6:00 p.m.
Mar. 4	TENNESSEE* (ESPN/ESPN2)	3:00 p.m.
Mar. 8-12	at SEC Tournament (Nashville, Te	enn.) TBA

\$ - Cancun Challenge (Cancun, Mexico)

! - Holiday Hoopsgiving (Atlanta, Ga.)

% - Big 12/SEC Challenge * - Southeastern Conference Game

GAME 24

VS

#RV/RV AUBURN TIGERS (17-6, 7-3 SEC) Head Coach: Bruce Pearl, 28th Season (631-249), 9th Season at Auburn (169-104)

TEXAS A&M AGGIES (16-7, 8-2 SEC) Head Coach: Buzz Williams, 16th Season (322-199), 4th Season at Texas A&M (67-44)

42			
0	Date Time	Feb. 7, 2023 6:00 p.m. (CT)	SERIES HISTORY
56	Venue Site	Reed Arena (12,989) College Station, Texas	Overall Texas A&M Leads
32	TV	ESPN2	
54 74	Play-By-Play_	Tom Hart	at College Station, Texas
61	Color Analyst	Dane Bradshaw	Neutral Site
58	Radio		Last Meeting TAMU 79, Al
76	Play-By-Play_	Andy Burcham	on Jan. 25, 2023 in Auburn,
59	Color Analyst	Brad Law	Streak Texas A&
73			

» Auburn (17-5, 7-3 SEC) gets set for a rematch with Texas A&M (16-7, 8-2 SEC) in a Tuesday night road tilt at Reed Arena. Both teams last met less than two weeks ago, and since then, the Tigers have gone 1-2 versus the likes of West Virginia, Georgia and Tennessee.

» The Tigers look to avenge a 79-63 loss to the Aggies on Jan. 25, that halted Auburn's then nation-leading home-court win streak to 28 games at Neville Arena.

» Tuesday's matchup will pit the SEC's fourth-best scoring offense (Texas A&M - 74.7 ppg) against the third-best scoring defense (Auburn - 63.8 ppg).

» In back-to-back games, Auburn turned in its best offensive performance in the last 20 years against Georgia (1st, 144.6 OE) and one of its worst at No. 2-ranked Tennessee (4th, 64.6 OE) according to KenPom. Three of Auburn's Top 10 most efficient games on offense have occurred this season including wins over Colgate (7th, 136.1) and Winthrop (9th, 134.4). All but two of those Top 10 offensive performances have been under Coach Pearl.

» The league race continues to heat up as the Tigers are now tied for fourth in the latest league standings with Kentucky. Five of the team's last eight games are against league foes currently in first (Alabama), second (Tennessee and Texas A&M) and fourth place (UK).

» Auburn has compiled a 52-30 winning record (.634) in conference play over the last five years and have finished fourth or higher three of the last four seasons winning the regular-season championship title outright in 2022.

PROBABLE AUBURN STARTERS

Pos.	No.	Name	Ht.	Wt.	CI.	Hometown (Last School)	PPG	RPG	APG	Stl	Blk	FG%	FT%
G	1	Wendell Green Jr.	5-11	175	Jr.	Detroit, Mich. (Eastern Kentucky)	13.6	3.4	4.3	1.7	0.0	.373	.826
G	12	Zep Jasper	6-1	185	Gr.	Augusta, Ga. (College of Charleston)	3.2	0.9	0.5	0.5	0.0	.342	.636
G	22	Allen Flanigan	6-6	220	Sr.	Little Rock, Ark. (Parkview Magnet HS)	9.4	5.0	1.4	0.8	0.3	.446	.759
F	2	Jaylin Williams	6-8	230	Sr.	Nahunta, Ga. (Brantley County HS)	10.5	5.3	2.3	1.0	0.9	.459	.740
F	4	Johni Broome	6-10	235	So.	Plant City, Fla. (Morehead State)	13.5	8.9	1.2	1.0	2.5	.520	.563
G	0	K.D. Johnson	6-0	185	Jr.	Atlanta, Ga. (Georgia)	8.2	1.7	1.2	1.1	0.0	.352	.746
F	5	Chris Moore	6-6	230	Jr.	West Memphis, Ark. (West Memphis HS)	5.3	2.4	0.5	0.6	0.3	.522	.759
С	44	Dylan Cardwell	6-11	256	Jr.	Augusta, Ga. (McEachern HS)	4.1	4.0	1.3	0.4	1.6	.792	.316
F	21	Yohan Traore	6-10	225	Fr.	Tours, France (Dream City Christian School)	2.7	1.5	0.2	0.0	0.1	.435	.348
G	10	Chance Westry	6-6	190	Fr.	Harrisburg, Pa. (AZ Compass Prep School (Ariz.))	2.5	0.7	1.0	0.7	0.2	.316	.429
G	3	Tre Donaldson	6-2	190	Fr.	Tallahassee, Fla. (Florida State Univ. School)	2.2	1.6	1.3	0.7	0.0	.348	.563
G	24	Lior Berman	6-4	215	Sr.	Birmingham, Ala. (Mountain Brook HS)	2.0	1.1	0.1	0.3	0.0	.476	.600

<u>PROBABLE TEXAS A&M STARTERS</u>

Pos.	No.	Name	Ht.	Wt.	CI.	Hometown (Last School)	PPG	RPG	APG	Stl	Blk	FG%	FT%
G	4	Wade Taylor IV	6-0	185	So.	Dallas, Texas (Lancaster HS)	14.6	2.9	4.0	1.7	0.1	.406	.840
G	23	Tyrece Radford	6-2	195	Sr.	Baton Rouge, La. (Virginia Tech)	13.8	5.5	2.3	0.7	0.3	.421	.791
G	0	Dexter Dennis	6-5	210	Gr.	Baker, La. (Wichita State)	8.3	5.3	1.3	1.0	0.5	.386	.765
F	15	Henry Coleman III	6-8	245	Jr.	Richmond, Va. (Duke)	10.6	6.2	1.1	1.0	0.2	.541	.707
F	34	Julius Marble	6-9	245	Jr.	Dallas, Texas (Michigan State)	9.6	4.2	0.4	0.5	0.4	.560	.560

14-6

7-2

4-3

3-1

U 63

Ala

M. 2

2022 23 TV / RADIO ROSTER



K.D. JOHNSON G•6-0•185•Jr. Atlanta, Ga.



WENDELL GREEN JR. G•5-10•175•Jr. Detroit, Mich.



9 **JAYLIN WILLIAMS** F • 6-8 • 230 • Sr. Nahunta, Ga.

TD

D

ZEP JASPER

G•6-1•190•Gr.

Augusta, Ga.



3 **TRE DONALDSON** G•6-2•190•Jr. Tallahassee, Fla.



JOHNI BROOME Δ F • 6-10 • 235 • So. Plant City, Fla.



h **CHRIS MOORE** F • 6-6 • 230 • Jr. West Memphis, Ark.



YOHAN TRAORE F • 6-10 • 225 • Fr. Tours, France



HASTON ALEXANDER C • 6-10 • 230 • Fr. Tuscumbia, Ala.



CHANCE WESTRY G•6-6•190•Fr. Harrisburg, Pa.

12

4.8

23



ALLEN FLANIGAN G•6-6•220•Sr. Little Rock, Ark.



44 **DYLAN CARDWELL** C • 6-11 • 256 • Jr. Augusta, Ga.



BABATUNDE AKINGBOLA

C • 6-10 • 245 • Sr.

Ogun, Nigeria

55 **JALEN HARPER** G•6-0•175•Sr. Mableton, Ga.



14 **PRESLEY PATTERSON** G•5-11•175•Fr. Knoxville, Tenn.



24 LIOR BERMAN G•6-4•215•Sr. Birmingham, Ala.



HC **BRUCE PEARL** Head Coach Ninth Season



20 **CARTER SOBERA** G•6-5•200•Jr. Birmingham, Ala.



25 CHANDLER LEOPARD G•6-3•195•Sr. Athens, Ala.





10

22



2022 23 TV / RADIO PLAYER NOTES

0	GP-GS PPG RPG APG FG% FT% 2022-23 22-0 8.2 1.7 1.2 .352 .746 Career 72-31 11.3 2.5 1.4 .386 .695	JR. G 6-0 185 Atlanta, Ga. Georgia • Preseason All-SEC Second Team. • 3-straight games in double digits incl. 10 pts on 6-8 FT shooting at UT. • Has recorded 46 career double- figure games including 9 this year. • Lost 15+ pounds in the offseason.	Career Highs Pts 27 Reb 8 Ast 7 Stl 5 (2x) Min 37
1	GP-GS PPG RPG APG FG% FT% 2022-23 23-23 13.6 3.4 4.3 .373 .826 Career 86-53 13.7 3.5 4.9 .379 .810	 JR. G 5-11 175 Detroit, Mich. Eastern Kentucky Preseason All-SEC Second Team and Bob Cousy Award Watch List. Is one assist away from turning in his third-straight 100+ assist season. Has dished out 31 assists over last 5 games. • Nicknamed "Logo Wen." 	Career Highs Pts 30 Reb 10 (2x) Ast 15 StI 6 Min 39
2	JAYLIN WILLIAMS GP-GS PPG RPG APG FG% FT% 2022-23 22-22 10.5 5.3 2.3 .459 .740 Career 96-49 7.8 3.7 1.4 .490 .726	SR. F 6-8 230 Nahunta, Ga. Brantley County • Averaging 10.2 ppg and 5.0 rpg in conference play also going 17-of-20 from charity stripe. • Veteran on the squad having played in 96 career games, who is an inside-outside threat. • Tallied team-high 18 pts at WVU.	Career Highs Pts 24 Reb 11 Ast 8 StI 4 Min 37
3	TRE DONALDSON GP-GS PPG RPG APG FG% FT% 2022-23 21-0 2.2 1.6 1.3 .348 .563 Career 21-0 2.2 1.6 1.3 .348 .563	 FR. G 6-2 190 Tallahassee, Fla. Florida St. Univ. School Averaging 10.6 minutes per game as a true frosh/back-up point guard. Dished out five assists with zero turnovers versus Georgia on Feb. 1. Top football prospect in high school coached by Charlie Ward. 	Career Highs Pts 12 Reb 5 Ast 7 Stl 4 Min 18 (2x)
4	GP-GS PPG RPG APG FG% FT% 2022-23 22-22 13.5 8.9 1.2 .520 .563 Career 86-83 14.9 9.6 1.0 .551 .613	SO. F 6-10 235 Plant City, Fla. Morehead State • Ranks second in the SEC behind Kentucky's Oscar Tshiebwe with seven double-doubles this season. • Led Tigers with 11 points, 9 rebs and 3 blocks at No. 2-ranked Tennessee. • Top available transfer this summer.	Career Highs Pts 32 Reb 18 (2x) Ast 5 (3x) Stl 4 Min 37
5	GP-GS PPG RPG APG FG% FT% 2022-23 20-16 5.1 2.4 0.5 .515 .759 Career 70-16 3.1 1.9 0.4 .510 .683	JR. F 6-6 230 West Memphis, Ark. West Memphis • Has played 44 minutes combined in last 4 games in his return. • Had started the first 16 games of the season averaging the most points of his career (6.0). • Back on the court this summer after having shin surgery.	Career Highs Pts 16 Reb 7 Ast 3 St1 3 (2x) Min 25
10	CHANCE WESTRY GP-GS PPG RPG APG FG% FT% 2022-23 11-0 2.5 0.7 1.0 .316 .429 Career 11-0 2.5 0.7 1.0 .316 .429	FR. G 6-6 190 Harrisburg, Pa. AZ Compass Prep (Ariz.) • Scored a career-high 8 points with 2 rebounds, 2 assists and 2 steals in 17 minutes of action vs. Colgate. • Can play all guard spots. • Missed preseason and first two games, due to arthroscopic knee surgery.	Career Highs Pts 8 Reb 2 (2x) Ast 3 (2x) StI 3 Min 17 (2x)
12	GP-GS PPG RPG APG FG% FT% 2022-23 23-23 3.2 0.9 0.5 .342 .636 Career 138-118 6.9 1.9 1.6 .397 .828	GR. G 6-1 190 Augusta, Ga. College of Charleston • Scored conference season-best 6 pts including two 3s vs. TAMU. • One of the best defenders in the country and in the SEC. • One of the oldest players (25 years old) in college basketball. • Nicknamed "Honey Badger."	Career Highs Pts 38 Reb 7 (2x) Ast 6 (3x) St1 5 Min 42
21	YOHAN TRAORE GP-GS PPG RPG APG FG% FT% 2022-23 20-0 2.7 1.5 0.2 .435 .348 Career 20-0 2.7 1.5 0.2 .435 .348	 FR. F 6-10 225 Tours, France Dream City School (Ariz.) Averaged 16.0 ppg and 4.7 rpg on the team's foreign tour to Israel. 2nd-highest ranked 5-star recruit (No. 8) to sign w/ Auburn in program history behind Jabari Smith (No. 6). 	Career Highs Pts 11 Reb 5 Ast 2 StI Min 21
22	ALLEN FLANIGAN GP-GS PPG RPG APG FG% FT% 2022-23 23-8 9.4 5.0 1.4 .446 .759 Career 103-58 8.2 4.1 1.5 .432 .704	 SR. G 6-6 220 Little Rock, Ark. Parkview Magnet Invited to the NBA G-League Elite Camp this summer in Chicago. Son of Auburn legend and current assistant coach Wes Flanigan. Registered season-high 22 pts on 8-of-10 FG shooting vs. Georgia. 	Career Highs Pts 24 Reb 10 (3x) Ast 6 (2x) Stl 4 Min 37
23	BABATUNDE AKING BOLA GP-GS PPG RPG APG FT% 2022-23 4-0 0.3 0.5 0.0 .000 .500 Career 50-0 1.1 1.6 0.2 .390 .360	 SR. C 6-10 245 Ogun, Nigeria McEachern (Ga.) Went home to Nigeria this summer for the first time since coming to the U.S. to play basketball and attend high school in Georgia. Great shot blocker. Got engaged over the holiday break. 	Career Highs Pts 7 Reb 8 Ast 2 Stl 2(2x) Min 26
24	GP-GS PPG RPG APG FG% FT% 2022-23 14-0 2.0 1.1 0.1 .476 .600 Career 47-0 1.7 0.7 0.2 .405 .571	 SR. G 6-4 215 Birmingham, Ala. Mountain Brook Won Gold with Team USA at the 2022 World Maccabi Games in Israel, the fourth-straight Gold medal for the U.S. at the Games. Notched career-high tying 8 pts (3-4 FG) in season-high 16 min. at LSU. 	Career Highs Pts 8 (2x) Reb 4 (2x) Ast 1 (8x) StI 1 (9x) Min 19
44	OPYLAN CARDWELL GP-GS PPG RPG APG FG% FT% 2022-23 22-1 4.1 4.0 1.3 .792 .316 Career 83-1 3.6 3.5 0.7 .724 .456	 JR. C 6-11 256 Augusta, Ga. McEachern Missed the Tennessee game due to illness. Shooting team-best 79.2% (42-of-53) from the floor this season. Made his first career start vs. Texas Southern on Nov. 18. Super diverse defender who can defend with his size at all five spots. 	Career Highs Pts 10 (2x) Reb 9 Ast 3 (2x) Stl 4 Min 29

(probable starters in orange)

2022 23 QUICK FACTS | GAME NOTES

University Information

Location	Auburn, Ala.
Founded	1856
Enrollment	31,764
Nickname	Tigers
Colors	_ Burnt Orange and Navy Blue
Conference	Southeastern (SEC)

Administration

President	Dr. Christopher B. Roberts
Director of Athletics	s John Cohen
Athletics Phone	855-282-2010

Coaching Staff

Head Coach	Bruce Pearl
Alma Mater	Boston College ′82
Career Record	631-249
Seasons	28
Record at Auburr	n169-104
Seasons	9
Assistant Coach	Wes Flanigan
	Auburn '97
Assistant Coach	Ira Bowman
Alma Mater	Penn '96
Assistant Coach	Steven Pearl
Alma Mater	Tennessee '10
Director of Operations	
	, Chad Prewett
Alma Mater	Troy State '94
Recruiting Coordinato	r Mike Burgomaster
	Miami '16
Athletic Trainer	Clark Pearson
Alma Mater	Clark Pearson Kentucky '96
Strength & Conditioning	g Coach _ Damon Davis
	Western Illinois '03
	 opment_Marquis Daniels
	Auburn '03
Video Coordinator	lan Borders
Alma Mater	Louisville '07

Program History

First Year of Basketball	1905-06
All-Time Record	1438-1238-1 (.537)
All-Time SEC Record	645-765 (.457)
SEC Championships	4
(1	960, 1999, 2018, 2022)
SEC Tournament Titles	2 (1985, 2019)
NCAA Tournament App	bearances11
NCAA Tournament Rec	cord18-11
All-Americans	15
All-SEC Selections	95

Team Information

2021-22 Record	28-6
SEC Record (Finish)	15-3 (1st)
Associated Press Final Ranking	
USA TODAY/Coaches Final Ranking	12
Letterwinners Returning/Lost	11/5
Starters Returning/Lost	3/2
Newcomers	∠

Athletics Communications

Director (MBB Con	tact) Marlene Navor
Alma Mater_	Washington State '00
Cell	334-750-2381
E-Mail	mnavor@auburn.edu

TALE OF THE TAPE

	6	A
Scoring Offense	72.0	74.7
Scoring Defense	63.8	66.2
Scoring Margin	+8.3	+8.5
Field Goal Pct		.448
Field Goal Pct. Def	.388	.398
3-pt. FG Per Game	6.0	6.2
3-pt. FG Pct	.288	.318
3-pt. FG Pct. Def	.269	.329
Free Throw Pct	.691	.739
Free Throws Made		.718
Rebounds	37.7	37.5
Rebound Margin	+3.2	+6.0
Assists	14.3	13.6
Assist/Turnover Ratio	1.1	1.1
Turnover Margin	+0.5	+2.2
Steals	8.2	7.3
Blocks	5.7	2.4

SERIES HISTORY (LAST 10 GAMES)

Date	H/A/N	Result
Mar. 12, 2015	N	W, 66-59
Mar. 1, 2016	Н	L, 63-81
Feb. 18, 2017	А	L, 62-81
Feb. 7, 2018	Н	L, 80-81
Jan. 16, 2019	А	W, 85-66
Mar. 4, 2020	Н	L, 75-78
Jan. 2, 2021	А	L, 66-68
Feb. 12, 2022	Н	W, 75-58
Mar. 11, 2022	N	L, 62-67
Feb. 25, 2023	Н	L, 63-79

SERIES HISTORY

» Texas A&M leads 14-6 in the all-time series with Auburn. The Aggies have won two-straight in the series including a 79-63 victory at Neville Arena on Jan. 25.

» This is only the eighth time Auburn has traveled to College Station, where it is 3-4 all-time on the road. The Tigers have only beaten the Aggies once (W, 85-66 on Jan. 16, 2019) in four tries since the 2014-15 season.

AGAINST THE TOP 25

» Auburn is 76-220 all-time against teams ranked in the Associated Press Top 25 Poll. The Tigers last beat a team ranked inside of the Top 5 during their 2019 NCAA Final Four Run – No. 7 Kentucky (77-71) in overtime in the Elite Eight on March 31, 2019.

» The program's highest win over a ranked opponent was an upset of No.1 Kentucky (W, 53-52) on Jan. 9, 1988.

AUBURN IN THE NATIONAL POLLS

» The Tigers are receiving votes in this week's Associated Press Top 25 Poll and USA TODAY Coaches Poll. They were previously ranked a program-best 32-consecutive weeks in the AP Poll. The previous school record was 30 weeks from Dec. 19, 1998 to Feb. 29, 2000 under then head coach Cliff Ellis. The all-time school record (AP Poll or Coaches Poll) is 33-consecutive weeks from Dec. 8, 1998 to March 14, 2000 in the Coaches Poll. AU is the 41st program to have two-or-more streaks of at least 30-consecutive AP Poll appearances.

» AU was one of 10 schools to be ranked in the AP Top 25 throughout the 2022 calendar year - one of the goals Auburn Head Coach Bruce Pearl hoped the program and team would achieve as it continues to "Make History."

2021-22 Season

Preseason	No. 22
Week 2	No. 21
Week 3	No. 19
Week 4	No. 21
Week 5	No. 18
Week 6	No. 13
Week 7	No. 12
Week 8	No. 11
Week 9	No. 9
Week 10	No. 4
Week 11	No. 2
Week 12	No.1
Week 13	No.1
Week 14	No.1
Week 15	No. 2
Week 16	No. 3
Week 17	No. 5
Week 18	No. 4
Final	No. 8

2022-23 Season

LULL-LJ Jeason	
Preseason	No. 15
Week 2	No. 13
Week 3	No. 13
Week 4	No. 15
Week 5	No. 11
Week 6	No. 19
Week 7	No. 23
Week 8	No. 20
Week 9	No. 22
Week 10	No. 21
Week 11	No. 16
Week 12	No. 15
Week 13	No. 25

WHAT 2 WATCH 4

» Junior guard Wendell Green Jr. is one assist shy of recording his third-straight 100+ assist season. He currently boasts a 2.06 assist-to-turnover ratio (35-to-17) over the last six contests including 4-to-0 at LSU and 6-to-2 versus Georgia. Green Jr. currently ranks third in the SEC averaging 4.3 assists per game as Auburn's top floor general.



QUICK LOOK AT TEXAS A&M

» Texas A&M has won three of its last four games and are currently tied for second in the latest league standings with Tennessee with 8-2 marks.

» The Aggies are 11-1 overall at home this season at Reed Arena including a perfect 5-0 in conference play. A&M and Alabama are the only schools unbeaten at home against SEC foes.

» Senior guard Tyrece Radford had a career game in the Aggies' last outing versus Auburn. He poured in a game-high 30 points going 11-for-12 from the charity stripe. It was his second 30-point game this season.

» Sophomore guard Wade Taylor IV currently leads the league shooting 96.3 percent from the free throw line.

PEARL AMONG THE DEANS OF COLLEGE BASKETBALL

» Auburn Head Coach Bruce Pearl (15th, 631) ranks among the Top 15 NCAA Division I active coaches with most career wins - one of three coaches in the SEC to top the list next to Kentucky Head Coach John Calipari (4th, 783) and Tennessee Head Coach Rick Barnes (6th, 772).

» Pearl is a three-time SEC Coach of the Year honoree and is the fourth-winningest coach in program history with 169 victories behind Joel Eaves (213), Cliff Ellis (186) and Sonny Smith (173).

» Pearl also ranks eighth amongst the winningest coaches all-time in the SEC having coached at Tennesse (145) and Auburn (169) for 314 victories combined.

Top 15 NCAA Division I Active Coaches With Most Career Wins

1. Jim Boeheim, Syracuse	1,012
2. Bob Huggins, West Virginia	930
3. Cliff Ellis, Coastal Carolina	827
4. John Calipari, Kentucky	784
5. Bill Self, Kansas	777
6. Rick Barnes, Tennessee	773
7. Dana Altman, Oregon	724
8. Kelvin Sampson, Houston	721
9. Jim Larranaga, Miami (Fla.)	714
10. Rick Pitino, Iona	700
11. Tom Izzo, Michigan State	680
12. Mark Few, Gonzaga	676
13. Greg Kampe, Oakland	672
14. Steve Alford, Nevada	653
15. Bruce Pearl, Auburn	631

Auburn Men's Basketball Career Coaching Wins

1. Joel Eaves (1949-1963)	213
2. Cliff Ellis (1994-2004)	186
3. Sonny Smith (1978-1989)	173
4. Bruce Pearl (2014-Present)	169
5. Bill Lynn (1963-1973)	130

Winningest SEC Coaches (All Games - SEC Schools Only)

8. Bruce Pearl, Tennessee/Auburn	314	
7. Kevin Stallings, Vanderbilt	332	
5T. Harry Rabenhorst, LSU	340	
5T. C.M. Newton, Alabama/Vanderbilt	340	
4. John Calipari, Kentucky	379	
3. Dale Brown, LSU	448	
2. Billy Donovan, Florida	467	
1. Adolph Rupp, Kentucky	875	

NO REST FOR THE WEARY

» In its last eight-game stretch, Auburn will play half of its games on the road where it is 34-156 lifetime at Texas A&M (3-4), Vanderbilt (19-51), Kentucky (2-50) and Alabama (10-51) combined.



GAME NOTES

TIGERS IN THE NBA

» Auburn has six former players currently playing in the NBA or NBA G League including No. 3 overall draft pick Jabari Smith, who recorded his first career double-double with 13 points and 11 rebounds with the Houston Rockets versus the Milwaukee Bucks on Oct. 22. Meanwhile, Utah Jazz big man Walker Kessler tallied 20 points, 21 rebounds and two blocks against the Minnesota Timberwolves on Jan. 16 to become the first rookie in franchise history to record a 20-20 double-double. Kessler is also the first rookie in the NBA to achieve that feat since 2014.

» Jabari Smith and Walker Kessler were recently selected to play in the Jordan Rising Stars Game during NBA All-Star Weekend on Feb. 17-19 in Salt Lake City, Utah.


LAST TIME OUT

» K.D. Johnson extended his double-digit scoring streak to three games in league play with 10 points including 6-for-8 from the charity stripe at Tennessee. It was his ninth double-figure game of the season.

» Auburn's 43 points against the Vols tied as the lowest scoring output of the season next to 43 points versus Northwestern on Nov. 23 at the Cancun Challenge. It marked the Tigers first time to score under 50 points in a SEC game since scoring only 45 points at Tennessee on Feb. 9, 2016.

PLAYER TO WATCH: JOHNI BROOME

» Johni Broome has positioned himself as one of the top big men in the SEC. He is currently on a five-game double-digit scoring streak including two big-time double-double performances at South Carolina (27 points and 11 rebounds) and versus Georgia (19 points and 18 rebounds). Broome kept the streak intact tallying 11 points and nine rebounds at No. 2-ranked Tennessee over the weekend. He ranks second in the league only to defending National Player of the Year Oscar Tshiebwe of Kentucky in rebounding averaging 9.9 a game. The former Ohio Valley Conference Defensive Player of the Year also ranks second behind Tshiebwe in double-doubles (7) and third in blocked shots (2.6).







BLOCK PARTY

» Auburn ranks No. 6 nationally and second in the SEC in blocks per game (5.7) behind its two-headed monster: Johni Broome (8th, 2.6 bpg) and Dylan Cardwell (53rd, 1.6 bpg).

» The Tigers finished the 2020-21 (163) and 2021-22 seasons (272) as the NCAA Division I statistical leaders in the category. They are looking to defend that title in 2022-23.

» AU has made a blocked shot in 76-consecutive games.

TOP WINS IN THE BRUCE PEARL ERA

» The Tigers' upset of No. 13-ranked Arkansas on Jan. 7 was among the top home wins against a Top 25 opponent in the Bruce Pearl Era. It was also the largest margin of victory (+13) of those victories against Top 15 opposition.

W, 80-71 (+9) vs. No. 12 Kentucky on 1/22/22 W, 88-82 (+6) vs. No. 12 Missouri on 1/26/21 W, 72-59 (+13) vs. No. 13 Arkansas on 1/7/23 W, 75-66 (+9) vs. No. 13 Kentucky on 2/1/20 W, 75-70 (+5) vs. No. 13 Kentucky on 1/16/16

MAKING CHARITY COUNT

» Junior guard Wendell Green Jr. (82.6%) is one of five players shooting 70 percent or better when going to the line this season along with Allen Flanigan (75.9%), Chris Moore (75.9%), K.D. Johnson (74.6%) and Jaylin Williams (74.0%).

» The Tigers shot a season-best 81.8 percent from the charity stripe at Ole Miss on Jan. 10 - their best percentage of the season next to the Memphis (79.2%), USC and Arkansas (77.3%) games.

HOME SWEET HOME

» Auburn has had 12-straight capacity crowds of 9,121 this season. The Tigers also boast 35-consecutive regular-season capacity crowds (minus the COVID season in 2020-21).

» The Tigers have sold out season tickets every season under Coach Pearl making a seat in Neville Arena the toughest and hottest ticket in town.

» For the first time in Neville Arena history, Auburn sold out 16-of-16 regular-season home games during the 2021-22 season. The Tigers were one of only nine schools to sell out all of its home games next to Arkansas, Dayton, Duke, Gonzaga, Grand Canyon, Michigan State, Purdue and Villanova.

FREQUENT FLYERS

» The Tigers have racked up lots of frequent flyer miles this year including Cancun (880 miles), Los Angeles (1,946 miles) and Seattle (2,182 miles). The Cancun Challenge was the team's second international trip after taking a preseason foreign tour to Israel in August (6,437 miles).

» Auburn is one of only six Power 5 schools to play three true road games on campus of a non-conference opponent this season (USC, Washington and West Virginia). AU the only school of those six to play against another Power 5 foe in each of those three contests.

DENY THE THREE

» Auburn held Mississippi State to 0-for-18 shooting from beyond the arc on Jan. 14. It was the first time this season to hold an opponent to zero threes made.

» The Tigers currently rank No. 3 nationally in 3-point field-goal percentage defense holding opponents to 26.9% from beyond the arc behind Tennessee (21.9%) and Alabama (26.1%).

» They also denied No. 13-ranked Arkansas to just 2-of-16 from three (12.5%) on Jan. 7 as well as USF (2-of-14, 14.3%) and Texas Southern (1-of-11, 9.1%) in non-conference play.

GAME NOTES

COLLEGE GAMEDAY COMES TO THE PLAINS AGAIN

» For the third time in program history, ESPN's College GameDay is coming to The Plains on Saturday, Feb. 11.

» The one-hour show, hosted by Rece Davis, along with analysts Jay Bilas, LaPhonso Ellis and Seth Greenberg, will be aired live ahead of Auburn's SEC rivalry showdown with Alabama at Neville Arena. Tipoff between the Tigers and Crimson Tide is set for 1 p.m. (CT) / 2 p.m. (ET) on ESPN.

» Auburn and Duke are the only two basketball schools to host College GameDay the last three years in 2020, 2022 and 2023. The show did not air during the 2020-21 COVID season.

» The Tigers are 2-0 in their previous College GameDay campus visits which include victories over then No. 13-ranked Kentucky (W, 75-66) on Feb. 1, 2020, and Texas A&M (W, 75-58) on Feb. 12, 2022, as the No. 1 team in the land.

» Auburn is tied for ninth all-time with UConn, Arizona, Memphis, Notre Dame and Baylor, as a College GameDay host school (3) in basketball

TIGERS INK HOLLOWAY

Charlotte, North Carolina, native Aden Holloway became the first recruit in the Class of 2023 to sign his NLI continuing the five-star recruiting pipeline that Head Coach Bruce Pearl and his staff have successfully installed on the Plains. The Tigers have consistently nabbed top-rated talent on the recruiting trail including NBA Lottery picks in the 2019 and 2021 classes, three ESPN 100 prospects in the 2020 class and two ESPN 100 prospects in the 2022 class. The 6-foot-1, 165-pound point guard currently attends Prolific Prep in Napa, Calif. He is ranked No. 21 overall in the Class of 2023 by ESPN and No. 33 overall by Rivals.

BEST OF THE BEST

» Auburn is the winningest program, by wins and percentage, over the last six years in the SEC with an impressive 74-15 overall record (.831) versus nonconference opponents. AU (tied for 10th) is among an elite list of schools that have won the most games (83) over the last four seasons.

Top of the SEC (by wins and winning percentage since 2017-18)

Auburn	74-15 (.831)
Arkansas	74-20 (.787)
Mississippi State	70-22 (.761)
Tennessee	69-21 (.767)

Most Wins Last Four Seasons

Kansas	101
Baylor	97
Arizona	91
USC	90
Arkansas	88
UCLA	86
Duke	86
Purdue	85
Illinois	84
Auburn	83
Creighton	83
Villanova	82
lowa	82

ATLANTA A HOTBED FOR AUBURN TALENT

» If you build it, they will come ... from Atlanta. Since 2019 and Auburn's Final Four run, Atlanta has been a recruiting hotbed for the Tigers with five being developed into next-level players. It all started with Chuma Okeke, currently a power forward with the Orlando Magic, who was drafted 16th overall in the 2019 NBA Draft. He signed with Auburn out of Westlake High School in Atlanta.

Atlanta Tigers Over The Last Five Years

Chuma Okeke
Jared Harper
Isaac Okoro
JT Thor
Sharife Cooper
Jabari Smith
Jabari Smith Walker Kessler
o ab an onnen

Westlake High School Pebblebrook High School McEachern High School Norcross High School McEachern High School Sandy Creek High School Woodward Academy SW DeKalb High School 16th Overall Pick (2019) Undrafted (2019) 5th Overall Pick (2020) 37th Overall Pick (2021) 48th Overall Pick (2022) 3rd Overall Pick (2022) 22nd Overall Pick (2022)



STRENGTH IN NUMBERS

» With an 11-to-12 player rotation, the Tigers are one of the top teams in the nation in bench points per game (66th, 24.0 ppg) showing their depth.

» Nine players are averaging double-digit minutes, including one true freshman in Tre Donaldson (10.6 min.).

Ben	ch Points	Opponent
34	(51%)	USF
39	(44%)	Winthrop
41	(48%)	Bradley
23	(53%)	Northwestern
44	(47%)	Colgate
34	(48%)	USC

1,000 POINT CLUB WATCH

» Johni Broome collected his 1,000th career point versus Winthrop on Nov. 15. He also recorded his 36th career double-double with 18 points and 13 rebounds. He reached that milestone in 67 career games played for Morehead State and Auburn combined. Wendell Green Jr. joined Broome by reaching the 1,000-point benchmark against Georgia State on Dec. 14.

Name	Career Points
Johni Broome	1,281
Wendell Green Jr.	1,177
Zep Jasper	946

PRESEASON NOTABLES

» Preseason All-SEC Second Team selections K.D. Johnson and Wendell Green Jr. are the team's top two returning scorers averaging 12.3 points and 12.0 points per game respectively in 2021-22. For the second year in a row, Green Jr. is on the watch list for the Bob Cousy Point Guard of the Year Award.

» Auburn, picked to finish fourth behind Kentucky, Arkansas and Tennessee in the preseason SEC Poll, was also ranked in the Preseason Top 25 by CBS Sports (No. 14), Blue Ribbon College Yearbook (No. 15), Rothstein 45 (No. 17), The Almanac (No. 18), Andy Katz Preseason Power 36 (No. 24).

» Rookies Yohan Traore and Chance Westry were among an elite short list of Top 30 Impact Freshmen and Top 20 Under-the-Radar Freshmen selected by college basketball analyst Jon Rothstein in the preseason. Traore averaged 16.0 ppg and 4.7 rpg on the team's foreign tour to Israel, while Westry had a breakout game with 18 points and seven steals against the Israeli All-Star Select Team on that same trip.

» The Tigers went 2-1 on their preseason foreign tour to Israel become the first Power 5 school to travel on a foreign tour to Israel. Auburn was also one of only two schools next to Kentucky to have its preseason foreign tour games televised nationally on the ESPN Networks.

2021-22 SEASON HIGHLIGHTS

- » 2022 SEC Regular-Season Champions.
- » First-ever No. 1 ranking in the national polls.
- » Third-most wins in school history.
- » First undefeated season at home at Neville Arena (16-0).
- » 11th overall NCAA Tournament berth (No. 2 seed).
- » Finished No. 8 in the final Associated Press Poll and No. 14 in the final USA TODAY/Coaches Poll.
- » Finished No. 13 overall in the final NCAA Men's Basketball NET Rankings.
- » Two NBA First-Round Draft Picks with All-American Jabari Smith being selected No. 3 overall by the Houston Rockets and All-American Walker Kessler selected No. 22 overall by the Memphis Grizzlies (traded to Minnesota Timberwolves and Utah Jazz).
- » The Tigers have led the nation and SEC in blocked shots two years in a row: 163 in 2020-21 and 272 in 2021-22.

» Auburn one of six NCAA Division I men's basketball programs to finish in the Top 25 of the Final Associated Press Top 25 Poll and achieve a 3.0 or higher team GPA during the 2021-22 season.

» 31 Graduates (including Preston Cook and Chase Maasdorp) since 2014 - the most in the SEC.

MISCELLANEOUS STATISTICS

AUBURN'S RECORD IN BRUCE PEARL ERA

Home 11-1 109-30 Away 4-4 42-57 Neutral 2-1 33-17 Conference (On-Court) 7-3 81-73 Home 4-1 50-27 Away 3-2 31-46 Non-Conference (On-Court) 10-3 97-31 Home 7-0 55-33 Away 1-2 911 Neutral 2-1 92-17 Overtime 0-0 12-5 Ranked opponents 11-1 17-23 Unranked opponents 12-1 107-38 Wearing avay uniforms 1-2 107-38 Wearing avay uniforms 1-2 12-1 Leading with 5:00 remaining in second half 1-0 5-3 Traid with 5:00 remaining in second half 0-0 13-4 Has more rebounds than opponent 1-3 109-25 Has fewer Founds than opponent 5-4 14-4 Same FT attempts than opponent 5-4 2-4 Commits more turnovers than opponent 1-1	Overall (On-Court)		
Neutral 2-1 33-17 Conference (On-Court) 7-3 81-73 Home 4-1 50-27 Away 3-2 31-46 Non-Conference (On-Court) 0-3 97-31 Home 7-0 55-33 Away 1-2 9-11 Neutral 2-4 32-17 Overtime 0-0 12-5 Ranked opponents 11-1 17-23 Unranked opponents 16-5 154-81 Wearing range uniforms 4-3 26-20 Leading with 5:00 remaining in second half 1-0 5-3 Traiding at half 12-1 129-22 Traiding with 5:00 remaining in second half 0-0 3-4 Has more rebounds than opponent 1-3 109-25 Has fewer Footoms than opponent 0-0 3-4 Same rebounds as opponent 1-0 2-8 Commits more turnovers than opponent 0-4 3-3 Assem cre turnovers than opponent 0-4 3-4 Same F1 attemp			
Conference (On-Court) 7-3 81-73 Home 4-1 50-27 Away 3-2 31-46 Non-Conference (On-Court) 10-3 97-31 Home 7-0 55-3 Away 1-2 9-11 Neutral 2-1 32-17 Neutral 2-1 32-17 Wearing any uniforms 1-2 19-14 Wearing orange uniforms 1-2 38-46 Wearing any uniforms 1-2 38-46 Wearing any uniforms 1-2 120-738 Wearing any uniforms 1-2 38-46 Wearing any uniforms 1-2 38-46 Uranked opponents 1-1 129-25 Tailing with 5:00 remaining in second half 1-0 15-3 Trailing with 5:00 remaining in second half 0-0 14-4 Has more rebounds an opponent 5-3 60-41 Same troncer as opponent 9-1 114-40 Same troncer as opponent 9-1 14-4 Has more FT attempts than			
Home 4-1 50-27 Away 3-2 31-46 Non-Conference (On-Court) 10-3 97-31 Home 7-0 55-33 Away 1-2 9-11 Neutral 2-1 32-17 Neutral 2-1 32-17 Overtime 0-0 12-5 Ranked opponents 11-1 17-23 Unranked opponents 16-5 154-81 Wearing nay uniforms 1-2 38-46 Wearing range uniforms 4-3 26-20 Leading with 5:00 remaining in second half 1-0 5-3 Trailing with 5:00 remaining in second half 1-0 5-3 Has more rebounds than opponent 1-1 109-25 Tailing with 5:00 remaining in second half 0-0 2-8 Has more rebounds than opponent 1-0 2-8 Commits more turnovers than opponent 1-0 2-8 Causes more turnovers than opponent 1-1 117-39 Has fower FT attempts tan opponent 0-1 3-3			
Away 3-2 31-46 Non-Conference (On-Court) 10-3 97-31 Home 7-0 55-3 Away 1-2 9-11 Neutral 2-1 32-17 Overtime 0-0 12-5 Ranked opponents 1-1 172-33 Unranked opponents 1-2 107-38 Wearing navy uniforms 1-2 107-38 Wearing navy uniforms 1-2 107-38 Wearing navy uniforms 4-3 266-20 Leading at half 12-1 129-22 Trailing with 5:00 remaining in second half 4-0 151-5 Idea thaif 1-0 5-3 60-41 Has more rebounds than opponent 1-3 109-25 Idea with 5:00 remaining in second half 0-0 3-4 As more rebounds than opponent 1-3 109-25 Idea thaif 0-0 2-3 Same turnovers as opponent 1-1 12-3 Same tronvers as opponent 1-1 11-4-8 H	Home	4-1	50-27
Non-Conference (On-Court) 10-3 97-31 Home 7-0 55-3 Away 1-2 9-11 Neutral 2-1 32-17 Overtime 0-0 12-5 Ranked opponents 1-1 17-23 Unranked opponents 1-2 38-46 Wearing orange uniforms 4-3 26-20 Leading at half 1-2 38-46 Wearing orange uniforms 4-3 26-20 Leading with 5:00 remaining in second half 1-0 15-3 Trailing at half 1-0 15-15 Trailing with 5:00 remaining in second half 1-0 2-3 Same rebounds than opponent 1-10 2-8 Commits more turnovers than opponent 1-10 2-8 Commits more turnovers than opponent 1-10 2-8 Commits more turnovers than opponent 9-1 114-40 Same rebounds as opponent 0-1 3-3 Has fewer F1 attempts than opponent 0-1 3-3 Shoots 0x obtet from field 1-3	Away	3-2	31-46
Away 1-2 9-11 Neutral 2-1 32-17 Overtime 0-0 12-5 Ranked opponents 16-5 154-81 Wearing avy uniforms 12-1 107-38 Wearing orange uniforms 4-3 26-20 Leading at half 12-1 129-22 Trailing at half 4-5 37-79 Tied at half 4-5 37-79 Tied at half 1-0 15-3 Leading with 5:00 remaining in second half 1-0 16-3 Has more rebounds than opponent 1-13 109-25 Has more rebounds than opponent 5-3 60-41 Same rebounds as opponent 1-0 2-8 Commits more turnovers than opponent 5-4 43-66 Causes more turnovers than opponent 5-4 43-66 Same tromovers as opponent 3-1 14-8 Has fower F1 attempts than opponent 6-4 51-52 Shoots best than 40% from field 3-3 28-59 Opponent shoots bots better 5-5	Non-Conference (On-Court)	10-3	97-31
Neutral 2-1 32-77 Overtime 0-0 12-57 Ranked opponents 1-1 17-23 Unranked opponents 16-5 15-4-81 Wearing withe uniforms 12-1 107-38 Wearing orange uniforms 4-3 266-20 Leading at half 12-1 129-22 Trailing with 5-00 remaining in second half 14-0 5-3 Leading with 5-00 remaining in second half 0-0 3-4 Has more rebounds than opponent 1-3 60-01 Has fewer rebounds than opponent 5-3 60-01 Same turnovers as opponent 1-1 117-39 Has more rebounds than opponent 1-1 117-39 Has more rebounds than opponent 1-1 117-39 Same transvers as opponent 1-1 117-39 Has more rebounds than opponent 1-1 3-3 Shots has than 00% form field 1-3 3 Shots has than 00% form field 1-3 3 Shots kas than 40% form field 3-3 28-59			
Overtime 0-0 12-5 Ranked opponents 1-1 17-23 Unranked opponents 16-5 154-81 Wearing avy uniforms 1-2 38-46 Uraling at half 12-1 129-22 Trailing at half 4-5 37-79 Tied at h5:00 remaining in second half 1-0 151-5 Trailing with 5:00 remaining in second half 0-0 3-4 Has more rebounds than opponent 11-3 109-25 Has fewer rebounds than opponent 5-3 60-41 Same rebounds as opponent 1-0 2-88 Commits more turnovers than opponent 9-1 114-40 Same rebounds as opponent 0-1 3-3 Has fewer rebounds than opponent 6-4 51-62 Causes more turnovers than opponent 0-1 3-3 Has fewer rebounds than opponent 0-1 3-3 Shoot	Away		
Ranked opponents 1-1 17-23 Unranked opponents 16-5 154-81 Wearing navy uniforms 1-2 107-38 Wearing orange uniforms 4-3 26-20 Leading at half 12-1 129-22 Trailing at half 1-0 5-3 Leading with 5:00 remaining in second half 14-0 151-5 Tiedi at half 0-0 3-4 Has more rebounds than opponent 1-3 60-41 Same Frauerounds as opponent 5-3 60-41 Same rebounds as opponent 9-1 114-40 Same rebounds as opponent 9-1 114-40 Same rebounds as opponent 1-1 117-39 Has more rebounds than opponent 1-1 117-39 Has more rebounds as opponent 1-1 117-39 Has more rebounds as opponent 1-1 117-39 Has more rebounds as opponent 1-1 3-3 Shots 40% or better from field 5-5 102-90 Opponent shoots better 2-5 47.87 Shots 40% or better from field 5-5 102-90 Opponent			
Unranked opponents 16-5 154-81 Wearing orange uniforms 1-2 38-46 Wearing orange uniforms 1-2 38-46 Wearing orange uniforms 1-2 328-46 Leading at half 1-12 122-22 Trailing at half 1-0 5-3 Leading with 5:00 remaining in second half 1-0 5-3 Trailing with 5:00 remaining in second half 0-0 3-4 Has more rebounds than opponent 1-3 109-25 Has fewer rebounds than opponent 5-3 60-41 Same rebounds as opponent 1-0 2-8 Commits more turnovers than opponent 9-1 114-40 Same rebounds as opponent 0-1 3-3 Has more FT attempts than opponent 6-4 51-62 Same rebounds of or better from field 14-3 143-45 Shoots 40% or better from field 3-3 28-59 Opponent shoots 40% or better from field 5-5 102-90 Opponent shoots better 2-5 47-87 Same FG percentage 0-0 2-1 Auburn scores between 90-99 2-0			
Wearing white uniforms 12-1 107-38 Wearing navy uniforms 1-2 38-46 Wearing range uniforms 1-2 129-22 Leading at half 12-1 129-22 Trailing at half 1-0 5-3 Leading with 5:00 remaining in second half 1-0 15-5 Trailing with 5:00 remaining in second half 0-0 3-4 Has more rebounds than opponent 11-3 109-25 Has fewer rebounds than opponent 5-3 60-41 Same turnovers than opponent 5-4 43-66 Causes more turnovers than opponent 9-1 114-40 Same transvers as opponent 0-1 3-3 Has fewer FT attempts than opponent 0-1 3-3 Shots Loss tand % from field 14-3 143-45 Shots Loss tand 40% from field 14-3 143-45 Shots Loss tand 40% from field 12-1 69-14 Shots Loss tand 40% from field 12-1 12-16 Opponent shots 40% or better from field 12-1 12-16 Opponent shots 40% or better from field 12-1 12-16 Opponent shouts bet	Unranked opponents	16-5	154-81
Wearing orange uniforms 1-2 38-46 Wearing orange uniforms 1-2 129-22 Trailing at half 1-0 5-3 Liead at paif 1-0 5-3 Leading with 5:00 remaining in second half 1-0 5-3 Trailing with 5:00 remaining in second half 0-0 3-4 Has more rebounds than opponent 11-3 109-25 Has fewer rebounds than opponent 5-3 6-0-41 Same rebounds as opponent 1-0 2-8 Commits more turnovers than opponent 9-1 114-40 Same rebounds as opponent 1-1 117-39 Has fewer F attempts than opponent 9-1 114-40 Same rebounds as opponent 0-1 3-3 Shost 40% or better from field 14-3 143-45 Shost 60% or better from field 14-3 143-45 Shost 60% or better from field 12-1 649-14 Shost 80% or better from field 12-1 649-14 Shost 80% or better from field 12-1 649-14 Shost 80% or better from field 12-1 649-14 Shost 90% or better from field			
Leading at half 12-1 129-22 Trailing at half 4-5 37-79 Tied at half 1-0 5-3 Leading with 5:00 remaining in second half 4-6 19-95 Tied with 5:00 remaining in second half 0-0 3-4 Has more rebounds than opponent 11-3 109-25 Has fewer rebounds stan opponent 5-3 6-0-1 Same rebounds stan opponent 5-4 43-66 Causes more turnovers than opponent 9-1 114-40 Same turnovers than opponent 9-1 114-40 Has more FT attempts than opponent 11-1 17-9 Has fewer FT attempts than opponent 0-1 3-3 Shoots 40% or better from field 14-3 143-45 Shoots 40% or better from field 12-1 6-9-14 Opponent shoots 40% or better from field 12-1 6-9-14 Shoo	Wearing navy uniforms	1-2	38-46
Trailing at half 4-5 37-79 Tied at half 1-0 5-3 Leading with 5:00 remaining in second half 3-6 19-95 Trailing with 5:00 remaining in second half 0-0 3-4 Has more rebounds than opponent 11-3 109-25 Has fewer rebounds than opponent 1-0 2-8 Commits more turnovers than opponent 5-4 43-66 Causes more turnovers than opponent 3-1 14-8 Has more FT attempts than opponent 3-1 14-8 Has fewer FT attempts than opponent 0-1 3-3 Shoots 40% or better from field 14-3 143-45 Shoots less than 40% from field 3-3 28-59 Opponent shoots 40% or better from field 12-1 69-14 Opponent shoots bets were for mield 12-1 12-16 Opponent shoots bets were sopponent 13-3 108-32 Opponent shoots bets were sopponent 13-3 108-32 Opponent shoots bets were sopponent 13-1 12-16 Opponent shoots bets were sopponent 13-3 108-32 Opponent shoots better 0-2 2-6	Wearing orange uniforms	4-3	26-20
Tied at half 1-0 5-3 Leading with 5:00 remaining in second half 14-0 151-5 Trailing with 5:00 remaining in second half 0-0 3-4 Has more rebounds than opponent 11-3 109-25 Had sever rebounds than opponent 5-3 60-41 Same rebounds as opponent 1-0 2-8 Commits more turnovers than opponent 5-4 43-66 Causes more turnovers than opponent 9-1 114-40 Same turnovers as opponent 0-1 3-3 Shoots 40% or better from field 14-3 13-3 Shoots 40% or better from field 14-3 143-45 Shoots 40% or better from field 5-5 102-90 Opponent shoots better 2-5 47-87 Same FT attempts than opponent 15-1 122-16 Opponent shoots better 0-0 2-1 Auburn boots less than 40% from field 15-3 108-32 Opponent shoots better 0-0 2-1 414 Shoots 40% or better from field 12-1 60-67 Same Folg Percentage 0-0 2-2 64			
Iraling with 5:00 remaining in second half 0-0 3-4 Has more rebounds than opponent 11-3 109-25 Has fewer rebounds than opponent 5-3 60-41 Same rebounds as opponent 1-0 2-8 Commits more turnovers than opponent 9-1 114-40 Same trebounds as opponent 9-1 114-40 Same turnovers as opponent 0-1 3-3 Has fewer FT attempts than opponent 0-1 3-3 Shots 40% or better from field 14-3 143-45 Shots 40% or better from field 14-3 143-45 Shots 40% or better from field 3-3 28-59 Opponent shoots 1ess than 40% from field 12-1 69-14 Shots better than opponent 15-1 122-16 Opponent shoots better 2-5 47-87 Same FG percentage 0-0 2-1 Auburn bench outscores opponent's bench 13-3 108-32 Opponent shoots better 2-5 47-87 Same FG percentage 0-0 2-2 Auburn scores between 80-89 5-0 63-16 Auburn scores between 80-89	Trailing at half	4-5	3/-/9
Iraling with 5:00 remaining in second half 0-0 3-4 Has more rebounds than opponent 11-3 109-25 Has fewer rebounds than opponent 5-3 60-41 Same rebounds as opponent 1-0 2-8 Commits more turnovers than opponent 9-1 114-40 Same trebounds as opponent 9-1 114-40 Same turnovers as opponent 0-1 3-3 Has fewer FT attempts than opponent 0-1 3-3 Shots 40% or better from field 14-3 143-45 Shots 40% or better from field 14-3 143-45 Shots 40% or better from field 3-3 28-59 Opponent shoots 1ess than 40% from field 12-1 69-14 Shots better than opponent 15-1 122-16 Opponent shoots better 2-5 47-87 Same FG percentage 0-0 2-1 Auburn bench outscores opponent's bench 13-3 108-32 Opponent shoots better 2-5 47-87 Same FG percentage 0-0 2-2 Auburn scores between 80-89 5-0 63-16 Auburn scores between 80-89	Leading with 5:00 remaining in second half	1-0 14-0	5-5
Tied with 5:00 remaining in second half 0-0 3-4 Has more rebounds than opponent 11-3 109-25 Has fewer rebounds as opponent 1-0 2-8 Commits more turnovers than opponent 5-4 43-66 Causes more turnovers than opponent 9-1 114-40 Same turnovers as opponent 1-1 117-39 Has fewer FT attempts than opponent 0-1 3-3 Shots 40% or better from field 14-3 143-45 Shots 180% or better from field 5-5 102-90 Opponent shoots 180% or better from field 15-1 122-16 Opponent shoots less than 40% from field 15-5 102-90 Opponent shoots better 2-5 47-87 Same FG percentage 0-0 2-1 Auburn bench outscores opponent's bench 4-1 60-67 Same points off the bench 0-2 2-6 Auburn scores between 80-89 5-0 63-16 Auburn scores between 80-89 5-0 63-16 Auburn scores between 80-89 0-0 2-1 Auburn scores between 80-89 0-0 0-3-16 Oppo	Trailing with 5:00 remaining in second half	3-6	19-95
Has fewer rebounds tan opponent 5-3 60-41 Same rebounds as opponent 1-0 2-8 Commits more turnovers than opponent 9-1 114-40 Same turnovers as opponent 3-1 14-8 Has more FT attempts than opponent 6-4 51-62 Same FT attempts as opponent 0-1 3-3 Shoots 40% or better from field 3-3 28-59 Opponent shoots less than 40% from field 12-1 69-14 Shoots 40% or better from field 12-1 69-14 Shoots 40% or better from field 12-1 69-14 Shoots bots best tan 40% from field 12-3 108-32 Opponent shoots best tan 40% from field 12-3 108-32 Opponent shoots best tan 40% from field 12-1 69-14 Shoots 40% or better from field 12-3 108-32 Opponent shoots best tan 40% from field 12-3 108-32 Opponent shoots best tan 40% from field 12-3 108-32 Auburn bench outscores apponent's bench 13-3 108-32 Opponent scores 100 or more 0-0 2-2 Auburn scores between 80-89 5-0	Tied with 5:00 remaining in second half	0-0	3-4
Same rebounds as opponent 1-0 2-8 Commits more turnovers than opponent 9-1 114-40 Same turnovers as opponent 3-1 114-8 Has more FT attempts than opponent 0-1 3-3 Has fewer FT attempts than opponent 0-1 3-3 Shoots 40% or better from field 14-3 144-3 Shoots 40% or better from field 5-5 102-90 Opponent shoots 40% or better from field 15-1 122-1 Shoots better than opponent 15-1 122-16 Opponent shoots better 2-5 47-87 Same FG percentage 0-0 2-17 Auburn bench outscores opponent's bench 13-3 108-32 Opponent's bench outscores Auburn bench 4-1 60-67 Same points off the bench 0-2 2-6 Auburn scores between 90-99 2-0 26-2 Auburn scores between 90-99 2-0 26-2 Auburn scores between 90-99 0-0 2-16 Auburn scores between 90-99 0-0 2-36 Opponent scores between 80-89	Has more rebounds than opponent	11-3	109-25
Commits more turnovers than opponent 5-4 43-66 Causes more turnovers as opponent 3-1 14-40 Has more FT attempts than opponent 11-1 117-39 Has fewer FT attempts than opponent 0-1 3-3 Shots 40% or better from field 14-3 143-45 Shots 40% or better from field 14-3 143-45 Shots 40% or better from field 5-5 102-90 Opponent shots 40% or better from field 15-1 122-1 Opponent shots bots work or better from field 15-1 122-16 Opponent shots better 2-5 477-81 Same FG percentage 0-0 2-1 Auburn bench outscores opponent's bench 13-3 108-32 Opponent shots better 0-2 2-6 Auburn scores between 90-99 2-0 26-27 Auburn scores between 80-89 5-0 63-16 Auburn scores between 80-69 0-0 3-16 Opponent scores between 80-69 0-0 3-16 Opponent scores between 80-69 0-0 0-51 Opponent sc	Has fewer rebounds than opponent	5-3	60-41
Causes more turnovers than opponent 9-1 114-40 Same turnovers as opponent 3-1 14-8 Has more FT attempts than opponent 6-4 51-62 Same FT attempts as opponent 0-1 3-3 Shoots 40% or better from field 14-3 143-45 Shoots less than 40% from field 5-5 102-90 Opponent shoots less than 40% from field 15-1 122-1 Opponent shoots better 2-5 47-87 Same FG percentage 0-0 2-1 Auburn bench outscores opponent's bench 13-3 108-32 Opponent's bench outscores Auburn bench 4-1 60-67 Same points off the bench 0-2 2-6 Auburn scores between 90-99 2-0 26-2 Auburn scores between 70-79 2-3 50-23 Auburn scores between 80-89 0-2 20-33 Opponent scores between 70-79 2-3 55-29 Opponent scores between 80-69 10-1 3-26 Opponent scores between 80-69 0-0 0-5 Opponent scores between 80-89 <td></td> <td>1-0</td> <td>2-8</td>		1-0	2-8
Same turnovers as opponent 3-1 14-8 Has more FT attempts than opponent 6-4 51-62 Same FT attempts as opponent 0-1 3-3 Shoots 40% or better from field 14-3 143-45 Shoots less than 40% from field 5-5 102-90 Opponent shoots 40% or better from field 15-1 122-1 Opponent shoots better 2-5 47-87 Same FT attempts as opponent 15-1 122-1 Opponent shoots better 2-5 47-87 Same FG percentage 0-0 2-1 Auburn bench outscores opponent's bench 13-3 108-32 Opponent's bench outscores Auburn bench 4-1 60-67 Auburn scores between 90-99 2-0 2-2 Auburn scores between 80-89 5-0 63-16 Auburn scores between 70-79 4-3 50-23 Auburn scores between 80-89 0-2 20-33 Opponent scores between 80-89 0-2 20-33 Opponent scores between 80-89 0-2 20-33 Opponent scores between 80-69			
Has more FT attempts than opponent 11-1 117-39 Has fewer FT attempts as opponent 0-1 3-3 Shoots 40% or better from field 14-3 143-45 Shoots less than 40% from field 5-5 102-90 Opponent shoots less than 40% from field 12-1 69-14 Shoots better than opponent 15-1 122-16 Opponent shoots better 2-5 47-87 Same FG percentage 0-0 2-1 Auburn bench outscores opponent's bench 13-3 108-32 Opponent shoots better 0-2 2-6 Auburn scores 100 or more 0-0 9-1 Auburn scores between 80-89 5-0 63-16 Auburn scores between 70-79 4-3 50-23 Auburn scores between 80-89 0-0 0-5 Opponent scores between 80-89 0-2 20-33 Opponent scores between 70-79 2-3 55-23 Auburn scores between 80-89 0-2 20-33 Opponent scores between 80-69 0-0 0-5 Opponent scores between 80-69 0-0 0-5 Opponent scores between 80-69 0-0			
Has fewer FT attempts than opponent 6-4 51-62 Same FT attempts as opponent 0-1 3-3 Shoots 40% or better from field 14-3 143-45 Shoots 10% or better from field 5-5 102-90 Opponent shoots 10% or better from field 5-5 102-90 Opponent shoots less than 40% from field 12-1 69-14 Shoots 40% or better 2-5 47-87 Same FG percentage 0-0 2-1 Auburn bench outscores opponent's bench 13-3 108-32 Opponent's bench outscores Auburn bench 4-1 60-67 Same points off the bench 0-2 2-6 Auburn scores between 90-99 2-0 26-2 Auburn scores between 80-89 5-0 63-16 Auburn scores between 80-69 4-3 50-23 Auburn scores between 90-99 0-0 0-5 Opponent scores between 80-69 0-0 0-5 Opponent scores between 80-69 0-0 0-5 Opponent scores between 90-99 0-0 3-16 Opponent scores between 90-99 0-0 0-5 Opponent scores between 90-99			
Shoots 40% or better from field 14-3 143-45 Shoots less than 40% from field 3-3 28-59 Opponent shoots 40% or better from field 12-1 69-14 Shoots better than opponent 15-1 122-1 Abouts better 2-5 47-87 Same FG percentage 0-0 2-1 Auburn bench outscores opponent's bench 13-3 108-32 Opponent shoots off the bench 0-2 2-6 Auburn scores 100 or more 0-0 9-1 Auburn scores between 90-99 2-0 26-2 Auburn scores between 70-79 4-3 50-23 Auburn scores between 70-79 4-3 50-23 Auburn scores between 80-69 4-2 19-36 Auburn scores between 80-69 0-2 20-33 Opponent scores between 80-69 0-2 20-33 Opponent scores between 80-69 10-0 60-1 Opponent scores between 60-69 10-0	Has fewer FT attempts than opponent	6-4	51-62
Shoots less than 40% from field 3-3 28-59 Opponent shoots 40% or better from field 5-5 102-90 Opponent shoots less than 40% from field 12-1 69-14 Shoots better than opponent 15-1 1122-16 Opponent shoots better 2-5 47-87 Same FG percentage 0-0 2-1 Auburn bench outscores Auburn bench 4-1 60-67 Same points off the bench 0-2 2-6 Auburn scores 100 or more 0-0 9-1 Auburn scores between 90-99 2-0 26-22 Auburn scores between 80-89 5-0 63-16 Auburn scores between 70-79 4-3 50-23 Auburn scores between 80-69 4-2 19-36 Auburn scores between 80-69 0-2 20-33 Opponent scores between 80-89 0-2 20-33 Opponent scores between 80-89 0-2 20-33 Opponent scores between 70-79 2-3 55-29 On Son May 10-0 60-16 Opponent scores between 70-79 2-3 55-29 On Son Sunday 3-0 33-22 <td>Same FT attempts as opponent</td> <td>O-1</td> <td>3-3</td>	Same FT attempts as opponent	O-1	3-3
Opponent shoots 40% or better from field 5-5 102-90 Opponent shoots less than 40% from field 12-1 69-14 Shoots better than opponent 15-1 122-16 Opponent shoots better 2-5	Shoots 40% or better from field	14-3	143-45
Opponent shoots less than 40% from field 12-1 69-14 Shoots better than opponent 15-1 122-16 Opponent shoots better 2-5 47-87 Same FG percentage 0-0 2-1 Auburn bench outscores opponent's bench 13-3 108-32 Opponent's bench outscores Auburn bench 4-1 60-67 Same points off the bench 0-2 2-6 Auburn scores between 90-99 0-0 9-1 Auburn scores between 80-89 5-0 63-16 Auburn scores between 70-79 4-3 50-23 Auburn scores between 60-69 4-2 19-36 Auburn scores between 70-79 2-3 55-29 Opponent scores between 90-99 0-0 3-16 Opponent scores between 70-79 2-3 55-29 Opn Fiday 1-0	Shoots less than 40% from field	3-3	28-59
Shoots better than opponent 15-1 122-16 Opponent shoots better 2-5 47-87 Same FG percentage 0-0 2-1 Auburn bench outscores opponent's bench 13-3 108-32 Opponent's bench outscores Auburn bench 4-1 60-67 Same points off the bench 0-2 2-6 Auburn scores 100 or more 0-0 9-1 Auburn scores between 90-99 2-0 26-2 Auburn scores between 70-79 4-3 50-23 Auburn scores between 70-79 4-3 50-23 Auburn scores bets than 60 1-1 3-26 Opponent scores 100 or more 0-0 0-5 Opponent scores between 80-89 0-2 20-33 Opponent scores between 80-89 0-2 20-33 Opponent scores between 70-79 2-3 55-29 Opponent scores between 60-69 10-0 60-16 Opponent scores between 60-69 10-0 60-16 Opponent scores between 80-89 0-2 23-5 On Monday 1-1 6-3 On Tuesday 3-0 33-22	Opponent shoots 40% or better from field	5-5 12_1	102-90
Opponent shoots better 2-5 47-87 Same FG percentage 0-0 2-1 Auburn bench outscores opponent's bench 13-3 108-32 Opponent's bench outscores Auburn bench 4-1 60-67 Same points off the bench 0-0 2-2 Auburn scores between 90-99 2-0 26-2 Auburn scores between 90-99 2-0 26-2 Auburn scores between 70-79 4-3 50-23 Auburn scores between 70-79 4-3 50-23 Auburn scores between 70-79 4-3 50-23 Auburn scores less than 60 1-1 3-26 Opponent scores loo or more 0-0 0-5 Opponent scores loo or more 0-0 0-5 Opponent scores between 90-99 0-0 3-16 Opponent scores between 70-79 2-3 55-29 Opponent scores between 80-69 10-0 60-16 Opponent scores less than 60 5-1 32-5 On Sunday 1-1 6-3 On Monday 1-0 6-5 On Tuesday 3-0 23-6 On Saturday	Shoots better than opponent	12-1	122-16
Same FG percentage 0-0 2-1 Auburn bench outscores opponent's bench 13-3 108-32 Opponent's bench outscores Auburn bench 0-2 2-6 Same points off the bench 0-2 2-6 Auburn scores 100 or more 0-0 9-1 Auburn scores between 90-99 2-0 26-2 Auburn scores between 70-79 4-3 50-23 Auburn scores between 60-69 4-2 19-36 Auburn scores between 60-69 4-2 19-36 Auburn scores between 70-79 4-3 50-23 Opponent scores between 60-69 0-0 0-5 Opponent scores between 80-89 0-2 20-33 Opponent scores between 80-89 0-2 20-33 Opponent scores between 60-69 10-0 60-16 Opponent scores between 60-69 10-0 60-16 Opponent scores less than 60 5-1 32-5 On Monday 1-1 6-3 On Tuesday 3-0 23-6 On Sturday 3-0 23-6 On Saturday </td <td>Opponent shoots better</td> <td>15 1 2-5</td> <td>47-87</td>	Opponent shoots better	15 1 2-5	47-87
Auburn bench outscores opponent's bench 13-3 108-32 Opponent's bench outscores Auburn bench 4-1 60-67 Same points off the bench 0-2 2-6 Auburn scores 100 or more 0-0 9-1 Auburn scores between 90-99 2-0 26-2 Auburn scores between 80-89 5-0 63-16 Auburn scores between 70-79 4-3 50-23 Auburn scores between 60-69 4-2 19-36 Auburn scores between 70-79 2-3 55-20 Opponent scores 100 or more 0-0 0-5 Opponent scores between 90-99 0-0 3-16 Opponent scores between 70-79 2-3 55-29 Opponent scores between 70-79 2-3 55-29 Opponent scores between 70-79 2-3 55-29 Opponent scores between 60-69 10-0 60-16 Opponent scores between 60-69 10-0 60-16 Opponent scores less than 60 5-1 32-5 On Monday 1-0 6-5 On Monday 0-0 10-2 On Friday 3-0 23-6 On Sa	Same FG percentage	0-0	2-1
Same points off the bench 0-2 2-6 Auburn scores 100 or more 0-0 9-1 Auburn scores between 90-99 2-0 26-2 Auburn scores between 80-89 5-0 63-16 Auburn scores between 70-79 4-3 50-23 Auburn scores between 60-69 4-2 19-36 Auburn scores less than 60 1-1 3-26 Opponent scores between 90-99 0-0 0-5 Opponent scores between 70-79 2-3 55-29 Opponent scores between 60-69 10-0 60-16 Opponent scores less than 60 5-1 32-5 On Tuesday 1-1 6-3 On Tuesday 3-0 23-6 On Tuesday 3-0 23-6 On Friday 3-0 23-6 On Saturday 3-3	Auburn bench outscores opponent's bench	13-3	108-32
Auburn scores 100 or more 0-0 9-1 Auburn scores between 90-99 2-0 26-2 Auburn scores between 80-89 5-0 63-16 Auburn scores between 80-69 4-2 19-36 Auburn scores between 60-69 4-2 19-36 Auburn scores between 60-69 4-2 19-36 Auburn scores between 60-69 0-0 0-5 Opponent scores between 90-99 0-0 3-16 Opponent scores between 80-89 0-2 20-33 Opponent scores between 70-79 2-3 55-29 Opponent scores between 60-69 10-0 60-16 Opponent scores between 60-69 10-0 60-16 Opponent scores between 60-69 10-0 6-5 On Sunday 1-1 6-3 On Monday 1-0 6-5 On Tuesday 3-0 23-6 On Wednesday 3-0 23-6 On Saturday 3-0 23-6 In January 5-3 41-31 In February 1-1 26-36 In March 0-0 0-0 In April			
Auburn scores between 90-99 2-0 26-2 Auburn scores between 80-89 5-0 63-16 Auburn scores between 70-79 4-3 50-23 Auburn scores between 60-69 4-2 19-36 Auburn scores between 60-69 4-2 19-36 Auburn scores between 60-69 0-0 0-5 Opponent scores between 90-99 0-0 3-16 Opponent scores between 80-89 0-2 20-33 Opponent scores between 70-79 2-3 55-29 Opponent scores between 60-69 10-0 60-16 Opponent scores less than 60 5-1 32-5 On Sunday 1-1 6-3 On Monday 1-0 6-5 On Wednesday 3-0 33-22-5 On Wednesday 3-0 33-22-5 On Monday 1-0 6-5 On Tuesday 3-0 33-22-5 On Wednesday 3-0 23-6 On Saturday 3-3 58-43 In November 7-0 41-9 In December 4-2 42-142-14 In January 5-3<			
Auburn scores between 80-89 5-0 63-16 Auburn scores between 70-79 4-3 50-23 Auburn scores between 60-69 4-2 19-36 Auburn scores less than 60 1-1 3-26 Opponent scores 100 or more 0-0 0-5 Opponent scores between 90-99 0-0 3-16 Opponent scores between 70-79 2-3 55-29 Opponent scores between 70-79 2-3 55-29 Opponent scores between 70-79 2-3 55-29 Opponent scores between 60-69 10-0 60-16 Opponent scores less than 60 5-1 32-5 On Sunday 1-1 6-3 On Monday 1-0 6-5 On Tuesday 3-0 33-22 On Wednesday 3-0 23-22 On Wednesday 3-0 23-6 On Saturday 3-0 23-6 On Saturday 3-3 58-43 In November 7-0 41-9 In December 4-2 42-142 In January 5-3 41-31 In April 0-0			
Auburn scores between 60-69 4-2 19-36 Auburn scores less than 60 1-1 3-26 Opponent scores 100 or more 0-0 0-5 Opponent scores between 90-99 0-0 3-16 Opponent scores between 80-89 0-2 20-33 Opponent scores between 80-89 0-2 20-33 Opponent scores between 60-69 10-0 60-16 Opponent scores less than 60 5-1 32-5 On Sunday 1-1 6-3 On Monday 1-0 6-5 On Wednesday 3-0 33-22 On Wednesday 0-0 10-2 On Friday 3-0 23-6 On Saturday 3-0 23-6 In November 7-0 41-9 In December 4-2 42-13 In January 5-3 41-31 In February 1-1 26-36 In March 0-0 0-0 Five-plus players score in double-figures 1-0 40-9 Five-plus players score in double-figures 4-2 61-18 Three players score in double figure			
Auburn scores between 60-69 4-2 19-36 Auburn scores less than 60 1-1 3-26 Opponent scores 100 or more 0-0 0-5 Opponent scores between 90-99 0-0 3-16 Opponent scores between 80-89 0-2 20-33 Opponent scores between 80-89 0-2 20-33 Opponent scores between 60-69 10-0 60-16 Opponent scores less than 60 5-1 32-5 On Sunday 1-1 6-3 On Monday 1-0 6-5 On Wednesday 3-0 33-22 On Wednesday 0-0 10-2 On Friday 3-0 23-6 On Saturday 3-0 23-6 In November 7-0 41-9 In December 4-2 42-13 In January 5-3 41-31 In February 1-1 26-36 In March 0-0 0-0 Five-plus players score in double-figures 1-0 40-9 Five-plus players score in double-figures 4-2 61-18 Three players score in double figure	Auburn scores between 70-79	4-3	50-23
Opponent scores 100 or more 0-0 0-5 Opponent scores between 90-99 0-0 3-16 Opponent scores between 80-89 0-2 20-33 Opponent scores between 70-79 2-3 55-29 Opponent scores between 60-69 10-0 60-16 Opponent scores between 60-69 10-0 60-16 Opponent scores between 60-69 10-0 66-16 On Sunday 1-1 6-3 On Monday 1-0 6-5 On Tuesday 3-0 33-22 On Menday 0-0 10-0 On Tuesday 3-0 23-56 On Tuesday 3-0 23-66 On Saturday 3-3 58-43 In November 7-0 41-9 In December 4-2 42-13 In January 5-3 41-31 In February 1-1 26-36 In March 0-0 0-14-9 In April 0-0 0-141-41 In April 0-0 0-141-41 <t< td=""><td>Auburn scores between 60-69</td><td>4-2</td><td>19-36</td></t<>	Auburn scores between 60-69	4-2	19-36
Opponent scores between 90-99 0-0 3-16 Opponent scores between 80-89 0-2 20-33 Opponent scores between 70-79 2-3 55-29 Opponent scores between 60-69 10-0 60-16 Opponent scores less than 60 5-1 32-5 On Sunday 1-1 6-3 On Monday 1-0 6-5 On Wednesday 3-0 33-22 On Wednesday 3-0 33-22 On Wednesday 0-0 10-0 On Tuesday 3-0 33-22 On Wednesday 0-0 10-2 On Friday 3-0 23-6 On Saturday 3-3 58-43 In November 7-0 41-9 In December 4-2 42-13 In February 1-1 26-36 In March 0-0 0-1 In April 0-0 0-1 Five-plus players score in double-figures 1-0 40-9 Four players score in double figures 4-2 61-18			
Opponent scores between 80-89 0-2 20-33 Opponent scores between 70-79 2-3 55-29 Opponent scores between 60-69 10-0 60-16 Opponent scores less than 60 5-1 32-5 On Monday 1-1 6-3 On Monday 1-0 6-5 On Tuesday 3-0 33-22 On Wednesday 0-0 10-2 On Friday 0-0 10-2 On Friday 3-0 23-6 On Saturday 3-3 58-43 In November 7-0 41-9 In December 4-2 42-13 In January 5-3 41-31 In February 1-1 26-36 In March 0-0 0-1 Pice-plus players score in double-figures 1-0 40-9 Four players score in double figures 4-2 61-18 Three players score in double figures 8-0 48-42 Two players score in double figures 4-4 22-27	Opponent scores 100 or more	0-0	0-5
Opponent scores between 70-79 2-3 55-29 Opponent scores between 60-69 10-0 60-16 Opponent scores less than 60 5-1 32-5 On Sunday 1-1 6-3 On Monday 1-0 6-5 On Yednesday 3-0 33-22 On Wednesday 6-2 35-23 On Thursday 0-0 10-2 On Friday 3-0 23-6 On Saturday 3-3 58-43 In November 7-0 41-9 In December 4-2 42-13 In January 5-3 41-31 In February 1-1 26-36 In March 0-0 0-14-9 In April 0-0 21-14 In April 0-0 0-14-14 In April 0-0 0-140-9	Opponent scores between 90-99	0-0	3-16
Opponent scores between 60-69 10-0 60-16 Opponent scores less than 60 5-1 32-5 On Sunday 1-1 6-3 On Monday 1-0 6-5 On Tuesday 3-0 33-22 On Wednesday 6-2 35-23 On Thursday 0-0 10-2 On Friday 3-0 23-6 On Saturday 3-3 58-43 In November 7-0 41-9 In December 4-2 42-13 In January 5-3 41-31 In February 1-1 26-36 In March 0-0 21-14 In April 0-0 0-14-9 Five-plus players score in double-figures 1-1 26-36 In March 0-0 21-14 1April In April 0-0 0-14-9 9 Five-plus players score in double-figures 1-0 40-9 Four players score in double figures 4-2 61-18 Three players score in double figures	Opponent scores between 80-89	0-2 2-3	20-33
Opponent scores less than 60 5-1 32-5 On Sunday 1-1 6-3 On Monday 1-0 6-5 On Tuesday 3-0 33-22 On Wednesday 6-2 35-23 On Thursday 0-0 10-2 On Friday 3-0 23-6 On Saturday 3-3 58-43 In November 7-0 41-9 In December 4-2 42-13 In January 5-3 41-31 In February 1-1 26-36 In March 0-0 0-1 Five-plus players score in double-figures 1-0 40-9 Four players score in double figures 4-2 61-18 Three players score in double figures 8-0 48-42 Two players score in double figures 4-4 22-27	Opponent scores between 60-69	10-0	60-16
On Sunday 1-1 6-3 On Monday 1-0 6-5 On Tuesday 3-0 33-22 On Wednesday 6-2 35-23 On Thursday 0-0 10-2 On Friday 3-0 23-6 On Saturday 3-3 58-43 In November 7-0 41-9 In December 4-2 42-142-13 In January 5-3 41-31 In February 1-1 26-36 In March 0-0 0-1 Five-plus players score in double-figures 1-0 40-9 Four players score in double figures 4-2 61-18 Three players score in double figures 8-0 48-42 Two players score in double figures 4-4 22-27			
On Tuesday 3-0 33-22 On Wednesday 6-2 35-23 On Thursday 0-0 10-2 On Friday 3-0 23-6 On Saturday 3-3 58-43 In November 7-0 41-9 In December 4-2 42-1 In January 5-3 41-31 In February 1-1 26-36 In March 0-0 0-1 Five-plus players score in double-figures 1-0 40-9 Four players score in double figures 4-2 61-18 Three players score in double figures 8-0 48-42 Two players score in double figures 4-4 22-27	On Sunday	1-1	6-3
On Wednesday 6-2 35-23 On Thursday 0-0 10-2 On Friday 3-0 23-6 On Saturday 3-3 58-43 In November 7-0 41-9 In December 4-2 42-13 In January 5-3 41-31 In February 1-1 26-36 In March 0-0 21-14 In April 0-0 0-1 Five-plus players score in double-figures 1-0 40-9 Four players score in double figures 4-2 61-18 Three players score in double figures 8-0 48-42 Two players score in double figures 4-4 22-27	On Monday	1-0	6-5
On Thursday 0-0 10-2 On Friday 3-0 23-6 On Saturday 3-3 58-43 In November 7-0 41-9 In December 4-2 42-13 In January 5-3 41-31 In February 1-1 26-36 In March 0-0 21-14 In April 0-0 0-1 Five-plus players score in double-figures 1-0 40-9 Four players score in double figures 4-2 61-18 Three players score in double figures 8-0 48-42 Two players score in double figures 4-4 22-27			
On Friday 3-0 23-6 On Saturday 3-3 58-43 In November 7-0 41-9 In December 4-2 42-13 In January 5-3 41-31 In February 1-1 26-36 In March 0-0 21-14 In April 0-0 0-1 Five-plus players score in double-figures 1-0 40-9 Four players score in double figures 4-2 61-18 Three players score in double figures 8-0 48-42 Two players score in double figures 4-4 22-27			
On Saturday	On Friday	3-0	
In November 7-0 41-9 In December 4-2 42-13 In January 5-3 41-31 In February 1-1 26-36 In March 0-0 21-14 In April 0-0 0-1 Five-plus players score in double-figures 1-0 40-9 Four players score in double figures 4-2 61-18 Three players score in double figures 8-0 48-42 Two players score in double figures 4-4 22-27			
In January 5-3 41-31 In February 1-1 26-36 In March 0-0 21-14 In April 0-0 0-1 Five-plus players score in double-figures 1-0 40-9 Four players score in double figures 4-2 61-18 Three players score in double figures 8-0 48-42 Two players score in double figures 4-4 22-27	In November		
In January 5-3 41-31 In February 1-1 26-36 In March 0-0 21-14 In April 0-0 0-1 Five-plus players score in double-figures 1-0 40-9 Four players score in double figures 4-2 61-18 Three players score in double figures 8-0 48-42 Two players score in double figures 4-4 22-27			42-13
In March 0-0 21-14 In April 0-0 0-1 Five-plus players score in double-figures 1-0 40-9 Four players score in double figures 4-2 61-18 Three players score in double figures 8-0 48-42 Two players score in double figures 4-4 22-27		5-3	41-31
In April 0-0 0-1 Five-plus players score in double-figures 1-0 40-9 Four players score in double figures 4-2 61-18 Three players score in double figures 8-0 48-42 Two players score in double figures 4-4 22-27	In February		
Five-plus players score in double-figures 1-0 40-9 Four players score in double figures 4-2 61-18 Three players score in double figures 8-0 48-42 Two players score in double figures 4-4 22-27	In March	0-0	
Four players score in double figures 4-2 61-18 Three players score in double figures 8-0 48-42 Two players score in double figures 4-4 22-27			
Three players score in double figures 8-0 48-42 Two players score in double figures 4-4 22-27			
Two players score in double figures 4-4 22-27	Three players score in double figures	8-0	
One player scores in double figures 0-01-8	Two players score in double figures	4-4	22-27
	One player scores in double figures	0-0	1-8

MISCELLANEOUS

Largest margin of victory	27 vs. Colgate (12/2/22)
Smallest margin of victory	1 vs. Northwestern (11/23/22)
Largest margin of defeat	16 vs. Texas A&M (1/25/23)
Smallest margin of defeat	_3 at Tennessee (2/4/23), at USC (12/18/22)
Biggest rebound margin	+20 vs. Winthrop (11/15/22)
Biggest rebound deficit	13 vs. Arkansas (1/7/23)
Average margin of victory/defeat	+13.8/-7.7
Largest halftime lead	+18 (42-24) vs. Georgia (2/1/23)
Largest halftime lead blown	+4 (39-35) at USC (12/18/22)
Largest halftime deficit	16 (45-29) at West Virginia (1/28/23)
Largest halftime deficit overcome to win_	-8 vs. USF (11/11/22)
Largest overall lead	34 vs. Winthrop, 2nd Half (11/15/22)
Largest overall lead blown	8 at Tennessee, 1st Half (2/4/23)
Largest overall deficit	-17 at West Virginia, 2nd Half (1/28/23)
Largest deficit overcome to win	-9 at USF, 1st Half (11/11/22)

TEAM EXTREMES

Most points scored	94 vs. Georgia (2/1/23)
	43 at Tennessee (2/4/23), vs. Northwestern (11/23/22)
	53 vs. Winthrop (11/15/22)
	26 vs. Georgia State (12/14/22)
	22 vs. Georgia (2/1/23), at Washington (12/21/22)
	5 at Tennessee (2/4/23)
	23 at USC (12/18/22)
	5 vs. Georgia (2/1/23)
	_14 vs. Texas Southern (11/18/22), vs. George Mason (11/7/22)
Fewest steals	6 (three times)
Most blocks	11 (three times)
	1 at Ole Miss (1/10/23), vs. Mississippi State (1/14/23)
	e563 (36-64) vs. Georgia (2/1/23)
	.236 (13-55) at Tennessee (2/4/23)
Best 3-pt. percentage	.471 (8-17) at Washington (12/21/22)
Worst 3-pt. percentage_	111 (3-27) at Tennessee (2/4/23)
Best FT percentage	818 (18-22) at Ole Miss (1/10/23)
	.563 (9-16) vs. Colgate (12/2/22)
Most points (1st half)	47 vs. Colgate (12/2/22)
	19 at Tennessee (2/4/23), vs. Northwestern (11/23/22)
Most points (2nd half)	53 at Washington (12/21/22)
	19 at Tennessee (2/4/23), 24 vs. Northwestern (11/23/22)
Most points (OT)	
Fewest points (OT)	

STARTING LINEUPS

Record when starting lineup is:

Green Jr., Jasper, Moore, Williams and Broome	11-3
Green Jr., Jasper, Flanigan, Williams and Broome	4-3
Green Jr., Jasper, Moore, Flanigan and Broome	1-0
Green Jr., Jasper, Moore, Williams and Cardwell	1-0

Record when starts (Career):

Zep Jasper	17-6 (82-36)
Johni Broome	16-6 (60-25)
Wendell Green Jr	17-6 (39-14)
Allen Flanigan	5-3 (34-24)
Jaylin Williams	16-6 (29-20)
Chris Moore	13-3 (13-3)
Dylan Cardwell	1-0 (1-0)

HEAD COACH BRUCE PEARL

CAREER HONORS

- Three-Time SEC Coach of the Year (2006, 2008 and 2022)
- Three-Time Horizon League Coach of the Year
- (2002, 2003 and 2005)
- Two-Time GLVC Coach of the Year (1993 and 1994)
- 2019 NCAA Final Four appearance
- 2009 Maccabi Games Gold Medalist (Team USA)
- 2008 Adolph Rupp Cup Award recipient
- $\cdot\,2006$ Sporting News Coach of the Year
- 1995 NABC Division II Coach of the Year
- 1995 NCAA Division II National Championship

Auburn Head Coach Bruce Pearl is in his ninth season on The Plains.

He has guided the Tigers to over 150+ wins in eight seasons, the program's first-ever No. 1 ranking in both national polls and a memorable run to the NCAA Final Four in 2019.

Pearl's accomplishments also include three Southeastern Conference Regular Season Championships, one SEC Tournament Championship and four NCAA Tournament berths with the Tigers.

Last season, Auburn posted a 28-6 overall record - the third-most wins in school history, turned in the program's first-ever undefeated season at home at Neville Arena (16-0) and earned a No. 2 seed in the NCAA Tournament.

The Tigers finished the historic campaign ranked No. 8 in the final Associated Press Poll and No. 14 in the final USA TODAY/Coaches Poll. They also finished No. 13 overall in the final NCAA Men's Basketball NET Rankings.

The postseason saw two of its very own drafted in the NBA First Round with All-American Jabari Smith being selected No. 3 overall by the Houston Rockets and All-American Walker Kessler selected No. 22 overall by the Memphis Grizzlies (traded to Minnesota Timberwolves and Utah Jazz).

Smith took home National Freshman of the Year honors, while Kessler was tabbed National Defensive Player of the Year. Both joined Chuma Okeke (No. 16 overall in 2019), Isaac Okoro (No. 5 overall in 2020), JT Thor (No. 37 overall in 2021) and Sharife Cooper (No. 48 overall in 2021) as Tigers drafted into the NBA and developed by Pearl and his coaching staff.

Off-the-court, Auburn was one of six NCAA Division I men's basketball programs to finish in the Top 25 of the Final Associated Press Top 25 Poll and achieve a 3.0 or higher team grade-point average. during the 2021-22 season.

The Tigers were among nine schools to sell out all of its home games during the 2021-22 season.

Since he arrived at Auburn for the 2014-15 season, Pearl has produced one of the biggest turnarounds in the college basketball landscape. Prior to his arrival, Auburn has an average RPI of 191.8.

In the past four seasons, the Tigers finished their campaign 16th, 13th, 27th and 11th respectively in the final RPI.

His teams have been just as successful off the court as Auburn has had 31 graduates since 2014 - the most in the SEC.

The 2018-19 season was arguably the greatest season in Auburn basketball history. The Tigers won 30 games for the first time ever en route to becoming the first team from the state of Alabama to reach the Final Four.



HEAD COACHING RECORD

Year	School	Record	Postseason
1992-93	Southern Indiana	22-7	NCAA Region 3rd Place
1993-94	Southern Indiana	28-4	NCAA Runner-Up
1994-95	Southern Indiana	29-4	NCAA Champions
1995-96	Southern Indiana	25-4	NCAA Sweet 16
1996-97	Southern Indiana	23-5	NCAA First Round
1997-98	Southern Indiana	27-6	NCAA Sweet 16
1998-99	Southern Indiana	26-6	NCAA Sweet 16
1999-00	Southern Indiana	25-6	NCAA Sweet 16
2000-01	Southern Indiana	26-4	NCAA First Round
	Total	231-46	
2001-02	Milwaukee	16-13	-
2002-03	Milwaukee	24-8	NCAA First Round
2003-04	Milwaukee	20-11	NIT First Round
2004-05	Milwaukee	26-6	NCAA Sweet 16
	Total	86-38	
2005-06	Tennessee	22-8	NCAA Second Round
2006-07	Tennessee	24-11	NCAA Sweet 16
2007-08	Tennessee	31-5	NCAA Sweet 16
2008-09	Tennessee	21-13	NCAA First Round
2009-10	Tennessee	28-9	NCAA Elite Eight
2010-11	Tennessee	19-15	-
	Total	145-61	
2014-15	Auburn	15-20	-
2015-16	Auburn	11-20	-
2016-17	Auburn	6-14 #	-
2017-18	Auburn	26-8	NCAA Second Round
2018-19	Auburn	30-10	NCAA Final Four
2019-20	Auburn	25-6	(Canceled)
2020-21	Auburn	13-14	
2021-22	Auburn	26-6%	NCAA Second Round
2022-23	Auburn	17-5	
	Total	169-104	
	Career	631-249 (.	717)

denotes vacated games by the NCAA during the 2016-17 season % two wins credited to assistant coaches/then-acting head coaches Wes Flanigan and Steven Pearl during the 2021-22 season

In 27 seasons as a head coach, he has guided his teams to the NCAA Tournament 20 times (would have been 21 if not for the cancelation of 2020 season) and a 616-243 (.717) winning record.

Pearl is the only head coach (football or men's basketball) in SEC history to lead two programs to a No. 1 national ranking (Auburn in 2022 and Tennessee in 2008).

A native of Boston, Mass., Pearl received his bachelor's degree in business administration from Boston College in 1982, graduating cum laude. He has two daughters: Jacqui and Leah, two sons: Steven and Michael, one granddaughter: Chaya and one grandson: Jaden.

Pearl is married to the former Brandy Miller of Sevierville, Tenn.

TOP PERFORMANCES UNDER BRUCE PEARL AT AUBURN

MOST POINTS TEAM

- 119, vs. Northwestern State (Nov. 27, 2015) 1. 119, vs. Winthrop (Nov. 24, 2017)
- 3. 117, vs. Coastal Carolina (Dec. 15, 2016)
- 116, vs. CSUN (Nov. 15, 2019) 4. 5.
- 109, vs. UConn (Nov. 24, 2021) 109, at South Carolina (Jan. 23, 2021)

MOST POINTS INDIVIDUAL

- 34, Bryce Brown vs. Dayton (Dec. 8, 2018)
- 2.
- 33, Samir Doughty vs. CSUN (Nov. 15, 2019) 32, Samir Doughty at Tennessee (Mar. 7, 2020) 3.
- 4. 31, Jabari Smith vs. Vanderbilt (Feb. 16, 2022
 - 31, Bryce Brown vs. Norfolk State (Nov. 10, 2017) 31, Mustapha Heron vs. Winthrop (Nov. 24, 2017) 31, Jared Harper at UAB (Dec. 15, 2018)

MOST REBOUNDS TEAM

- 66, vs. Mississippi College (Nov. 14, 2018)
- 60, at Arkansas [OT] (Feb. 8, 2022) 2.
- 60, vs. Alabama (Feb. 12, 2020)
- 56, vs. Saint Joseph's (Nov. 26, 2020) 4
- 53, vs. Winthrop (Nov. 15, 2022) 5.

MOST REBOUNDS INDIVIDUAL

- 19, Walker Kessler at Arkansas {OT} (Feb. 8, 2022)
- 19, Cinmeon Bowers at Middle Tennessee (Dec. 12, 2015) 18, Johni Broome vs. Georgia (Feb. 1, 2023) 3.
- 18, Cinmeon Bowers vs. Alabama (Jan. 19, 2016) 18, Cinmeon Bowers vs. Ole Miss (Feb. 20, 2016) 17, Cinmeon Bowers vs. Milwaukee (Nov. 14, 2014) 5.
- 17, Cinmeon Bowers vs. Winthrop (Dec. 17, 2014) 17, Cinmeon Bowers vs. Mississippi State (Jan. 21, 2015) 17, Horace Spencer vs. Mississippi College (Nov. 14, 2018) 17, Austin Wiley vs. Alabama (Feb. 12, 2020)

MOST 3-POINTERS TEAM

- 22, vs. South Alabama (Dec. 4, 2020) 1
- 21, vs. Coastal Carolina (Dec. 15, 2016) 2.
- 3. 18, vs. South Alabama (Nov. 6, 2018)
- 18, vs. LSU (Feb. 8, 2020) 5. 17, vs. Northwestern State (Nov. 27, 2015)
 - 17, vs. Vanderbilt (Feb. 3, 2018)
 - 17, vs. Arkansas (Feb. 20, 2019)
 - 17, vs. North Carolina (Mar. 29, 2019) 17, vs. CSUN (Nov. 15, 2019)

MOST 3-POINTERS INDIVIDUAL

- 9, Bryce Brown at Arkansas (Feb. 17, 2016)
- 8, Kareem Canty at Middle Tennessee (Dec. 12, 2015) 2. 8, Bryce Brown vs. South Carolina (Mar. 3, 2018)
 - 8, Samir Doughty at Tennessee (Mar. 7, 2020) 7, Jabari Smith vs. Vanderbilt (Feb. 16, 2022)
 - 7, KT Harrell vs. Coastal Carolina (Dec. 5, 2014) 7, Bryce Brown at Ole Miss (Jan. 9, 2019)
 - 7, Bryce Brown vs. Kansas (Mar. 23, 2019)
 - 7, Justin Powell vs. South Alabama (Dec. 4, 2020)

MOST FT MADE TEAM

5.

12

- 36, vs. Missouri (Jan. 26, 2021)
- 2. 33, vs. UConn (Nov. 24, 2021)
- 33, vs. Kentucky (Feb. 1, 2020)
- 31, vs. Arkansas (Feb. 10, 2015) 4 31, at Arkansas - Feb. 27, 2018)

MOST FT MADE INDIVIDUAL

- 18, Sharife Cooper vs. Missouri (Jan. 26, 2021)
- 15, KT Harrell vs. Georgia (Mar. 3, 2015) 2.
- 15, Jared Harper at UAB (Dec. 15, 2018) 14, Jared Harper vs. Ole Miss (Jan. 7, 2017) 4.
- 14, Samir Doughty vs. Kentucky (Feb. 1, 2020)
- 12, Jabari Smith vs. UConn (Nov. 24, 2001) 6.
 - 12, Desean Murray vs. Ole Miss (Jan. 9, 2018) 12, Jared Harper vs. South Carolina (Mar. 15, 2019)

MOST FT ATTEMPTED TEAM

- 46, at Missouri (Feb. 15, 2020)
- 2. 44, vs. Kentucky (Feb. 1, 2020)
- 44, vs. Missouri (Jan. 26, 2021)
- 43, vs. Saint Joseph's (Nov. 26, 2020) 4.
- 42, vs. Eastern Kentucky (Nov. 17, 2016) 5. 42, vs. Alabama (Jan. 21, 2017)

MOST FT ATTEMPTED INDIVIDUAL

- 21, Sharife Cooper vs. Missouri (Jan. 26, 2021) 1. 2. 18, Cinmeon Bowers vs. Missouri (Jan. 10, 2015)
- 18, KT Harrell vs. LSU (Mar. 13, 2015) 18, Austin Wiley vs. Alabama (Jan. 21, 2017)
- 17, Jared Harper vs. Ole Miss (Jan. 7, 2017) 5.
- 16, K.D. Johnson vs. UConn (Nov. 24, 2021) 16, Cinmeon Bowers vs. LSU (Feb. 2, 2016) 16, Jared Harper at UAB (Dec. 15, 2018)

MOST ASSISTS TEAM

- 27, vs. CSUN (Nov. 15, 2019) 1.
- 26, vs. Nebraska (Dec. 11, 2021) 2.
- 25, vs. Saint Peter's (Nov. 28, 2018) 3.
- 24, vs. South Alabama (Nov. 6, 2018) 4.
 - 24, vs. South Alabama (Dec. 4, 2020)

MOST ASSISTS INDIVIDUAL

- 16, J'Von McCormick vs. CSUN (Nov. 15, 2019) 1.
- 14, Jared Harper vs. Vanderbilt (Feb. 3, 2018) 2.
- 3. 13, Jared Harper vs. South Alabama (Nov. 6, 2018)
- 4. 13, Jared Harper vs. North Carolina (Mar. 29, 2019)
- 5. 12, Wendell Green Jr. at South Carolina (Jan. 21, 2023)

MOST STEALS TEAM

- 20, vs. North Florida (Dec. 29, 2018) 1.
- 18, vs. Tennessee (Feb. 22, 2020) 16, vs. Nebraska (Dec. 11, 2021) 2.
- 3.
- 16, vs. Saint Peter's (Nov. 28, 2018)
- 14 vs. Texas Southern (Nov. 18, 2022) 14 vs. George Mason (Nov. 7, 2022) 5.
 - 14, vs. Georgia (Jan. 20, 2018)
 - 14, vs. Alabama (Feb. 21, 2018)
 - 14, vs. Mississippi College (Nov. 14, 2018)
 - 14, vs. Florida (Mar. 16, 2019)
 - 14, vs. Tennessee (Mar. 17, 2019) 14, vs. New Mexico (Nov. 25, 2019)

MOST STEALS INDIVIDUAL

- 5, Wendell Green Jr. at Mississippi State (March 2, 2022)
- 5, Walker Kessler vs. Nebraska (Dec. 11, 2021)
- 5, Zep Jasper vs. Nebraska (Dec. 11, 2021)
- 5, K.D. Johnson vs. Syracuse (Nov. 26, 2021)
- 5, K.D. Johnson vs. UConn (Nov. 24, 2021)
- 5, K.C. Ross-Miller vs. Oregon State (Nov. 26, 2014)
- 5, K.C. Ross-Miller vs. Middle Tennessee (Dec. 29, 2014)
- 5, Antoine Mason at LSU (Feb. 5, 2015) 5, Malik Dunbar vs. UNC Asheville (Dec. 4, 2018)
- 5, Chuma Okeke vs. Murray State (Dec. 22, 2018)
- 5, Chuma Okeke vs. North Florida (Dec. 29, 2018)
- 5, J'Von McCormick vs. Tennessee (Feb. 22, 2020)

12, Walker Kessler vs. Texas A&M (Feb. 12, 2022)

8, Johni Broome vs. Saint Louis (Nov. 27, 2022)

8, Walker Kessler vs. Ole Miss (Feb. 23, 2022)

8, Walker Kessler vs. Alabama (Feb. 1, 2022)

9, Walker Kessler vs. Jacksonville State (Mar. 18, 2022)

11, Walker Kessler vs. LSU (Dec. 29, 2021)

MOST BLOCKS TEAM

2.

3.

4.

14, vs. Texas A&M (Feb. 12, 2022) 14, vs. Yale (Dec. 4, 2021) 14, vs. LSU (Dec. 29, 2021)

14, at Georgia (Jan. 13, 2021)

MOST BLOCKS INDIVIDUAL

14, vs. Missouri (Jan. 26, 2021)

IN THE NATIONAL POLLS | LAST TIME TEAM

ASSOCIATED PRESS TOP 25 POLL

Rank	School	Record	Points
1	Purdue (38)	22-2	1508
2	Houston (22)	22-2	1483
3	Alabama (1)	20-3	1436
4	Arizona (1)	21-3	1375
5	Texas	19-4	1267
6	Tennessee	19-4	1254
7	UCLA	19-4	1159
8	Virginia	17-4	1034
9	Kansas	18-5	1013
10	Marquette	19-5	909
11	Iowa State	16-6	869
12	Kansas State	18-5	855
13	Xavier	19-5	843
14	Baylor	17-6	832
15	Saint Mary's	21-4	742
16	Gonzaga	19-5	602
17	TCU	17-6	517
18	Indiana	16-7	431
19	Miami (Fla.)	18-5	425
20	Providence	17-6	369
21	UConn	18-6	275
22	NC State	19-5	156
23	Creighton	15-8	154
24	Rutgers	16-7	125
25	San Diego State	18-5	96

Others receiving votes: Florida Atlantic 93, Duke 87, **Auburn 65**, Clemson 31, Pittsburgh 26, Illinois 25, Nevada 16, New Mexico 16, Maryland 12, Arkansas 11, Iowa 8, Missouri 6, West Virginia 5, Oral Roberts 5, USC 4, Charleston 3, Northwestern 3, VCU 2, Utah State 2, Kentucky 1

COACHES TOP 25 POLL (LAST WEEK)

Rank	School	Record	Points
1	Purdue (15)	22-2	780
2	Houston (13)	22-2	765
3	Alabama (1)	20-3	728
4	Arizona	21-3	670
5	Tennessee (2)	19-4	647
6	Texas (1)	19-4	645
7	UCLA	19-4	594
8	Kansas	18-5	518
9	Virginia	17-4	505
10	Marquette	19-5	477
11	Kansas State	18-5	459
12	Baylor	17-6	453
13	Iowa State	16-6	451
14	Saint Mary's	21-4	419
15	Xavier	19-5	396
16	Gonzaga	19-5	286
17	Providence	17-6	248
18	Indiana	16-7	207
19	TCU	17-6	206
20	Miami (Fla.)	18-5	192
21	UConn	18-6	125
22	NC State	19-5	83
23	San Diego State	18-5	68
24T	Clemson	18-6	67
24T	Duke	17-6	67

Others receiving votes: Creighton 66, Florida Atlantic 61, Rutgers 56, **Auburn 43**, Illinois 21, USC 19, Pittsburgh 16, Maryland 16, Texas A&M 11, Kentucky 11, Iowa 10, Missouri 4, Nevada 3, Charleston 2, Northwestern 2, Utah State 1, Oklahoma State 1, New Mexico 1

Defeated a ranked team at home	vs. #13 Arkansas (1/7/23)
Defeated a ranked team on the road	
Defeated a ranked team at a neutral site	
Defeated a top-10 team at home	
Defeated a top-10 team on the road	at #8 Arkansas (1/23/93)
Defeated a top-10 team at a neutral site	
Won in overtime at Mississipp	
Lost in overtime at Arl	
Won in double overtimeat Ole	Miss. 83-82 (20T) (1/28/20)
Lost in double overtimevs.#22 UCo	nn. 115–109 (2OT) (11/24/21)
Played back-to-back overtime gamesat Arkar	
	_SU, W 91-90 (OT) (2/8/20)
	ma, W 95-91 (OT) (2/12/20)
Played in three-straight overtime games _at Arkar	
vs. l	_SU. W 91-90 (OT) (2/8/20)
vs. Alaba	ma, W 95-91 (OT) (2/12/20)
Played at least three overtimes vs. Ge	orgia (SECT) (4OT) (3/1/79)
Shot 70% for a half72.4% (21-29) at Wa	
Shot 70% for a half (SEC)70.8% (17-24) vs	s. Vanderbilt (2nd) (2/16/22)
Shot 60% for a game61.8% (42	-68) vs. Winthrop (11/24/17)
Shot 60% for a game (SEC) 61.1% (3	33-54) at Arkansas (2/17/16)
Shot less than 30% for game 23.6% (1	3-55) at Tennessee (2/4/23)
Shot 100% from the FT line 100% (6-6) vs.	Long Beach State (12/23/11)
Shot 60% from 3-point line 65.4% (1 Shot less than 30% in half 23.1% (6-26) a	7-26) vs. Vanderbilt (2/3/18)
Shot less than 20% in half 18.5% (5-27) vs. N	
Shot less than 10% in a half 8.39	
Attempted 50 free throws	52 vs. Vanderbilt (2/6/54)
Attempted 40 free throws	41 vs. #22 UConn (11/24/21)
Attempted 30 free throws in half 30 vs.	
Made 30 free throws	
Made 30 free throws (SEC) Made at least 10 3-point field goals 11 vs.	31 vs. Alabama (2/1/22)
Made at least 10 3-point field goals II vs. Made at least 15 3-point field goals	
Failed to make 3-point field goal	
Had at least 60 rebounds6	
Had at least 50 rebounds0	
Had less than 20 rebounds	
Had at least 25 assists	
Had at least 20 assists	
Had at least 15 steals	16 vs. Nebraska (12/11/21)
Had at least 10 blocks 1	0 vs. Texas A&M (1/25/23)
	7 vs. Nicholls State (11/25/11)
	27 at Arkansas (1/16/13)
	vs. Georgia (2nd) (2/1/23)
Scored 50 points in a half (SEC) 52	
Scored 60 points in a half	66 vs. CSUN (1st) (11/15/19)
Scored 60 points in a half (SEC) 64 at	t Tennessee (2nd) (2/15/06)
Scored 70 points in a half 72 vs. Northw	estern State (2nd) (11/27/15)
Scored 100 points	
Scored 100 points (SEC)	100 vs. Alabama (2/1/22)
Scored under 20 points in 1st half	
	_19 at Tennessee (2/4/23),
vs. Northwestern (11/23/	
Scored under 20 points in 2nd half	
Scored under 10 points in a half Scored 35 or under points in a game	
Scored under 50 points in a game	
	43 at Tennessee (2/4/23), s. Northwestern (11/23/22)
V	42 · T

Scored under 50 points in game (SEC) _____ 43 at Tennessee (2/4/23)

LAST TIME INDIVIDUAL

Secred at least 20 paints	labari Smith (21) va Vandarbilt (2/14/22)
Scored at least 30 points	Jabari Smith (31) vs. Vanderbilt (2/16/22) Toney Douglas (38) vs. Nicholls State (11/24/04)
Scored at least 35 points	Ioney Douglas (36) vs. Nicholis State (17/24/04)
Had two playors with at least 20 points	Wesley Person (44) vs. UAB (12/16/93) Jabari Smith (31), Walker Kessler (22) vs. Vanderbilt (2/16/22) Samir Doughty (26), J'Von McCormick (23), Devan Cambridge (21) vs. LSU (2/8/20)
Had three players with at least 20 points	Samir Doughty (26) L'Von McCormick (23) Devan Cambridge (21) vs. I SLI (2/8/20)
Had two players with 25 points	Samir Doughty (20), 5 Von recommer (25), Devan cambridge (21) vs. Eso (2/0/20) Bryce Brown (26), Jared Harper (25) vs. Xavier (OT) (11/19/18)
Had two players with 25 points (SEC)	Dryce Drown (20), safed Halper (25) vs. Xavier (01) (11/17/10) Chris Denson (30), KT Harrell (26) vs. Mississippi State (2/14/14)
	Jabari Smith (20, 2nd) at Florida (2/19/22)
Scored 20 points in 1st half	
Scored 20 points in 2nd half	
Scored 25 points in a half	Bryce Brown (25, 2nd) vs. Kentucky (1/19/19)
A player had back-to-back 20-point games	Bryce Brown (25, 2nd) vs. Kentucky (1/19/19) Jabari Smith (27) at Mississippi State [OT] (3/2/22); vs. South Carolina (3/5/22)
A player three consecutive 20-point games	Jabari Smith (27) at Tennessee $(2/26/22)$; (27) at Mississippi State [OT] $(3/2/22)$;
	vs. South Carolina (3/5/22) (27) at Mississippi State [OT] (3/2/22); vs. South Carolina (3/5/22) Jabari Smith (27) at Tennessee (2/26/22); (27) at Mississippi State [OT] (3/2/22)
A player had back-to-back 20-point SEC games	(27) at Mississippi State [OT] (3/2/22); vs. South Carolina (3/5/22)
A player had back-to-back 25-point SEC games	Jabari Smith (27) at Tennessee (2/26/22); (27) at Mississippi State [OT] (3/2/22)
A player had three straight 25-point SEC games	Chris Denson (29) at LSU (2/8/14); (26) vs. Kentucky (2/12/14); (30) vs. Mississippi State (2/15/14) (26) chris Denson (25) at South Carolina (2/5/14); (20) at LSU (2/8/14);
	(26) vs. Kentucky (2/12/14); (30) vs. Mississippi State (2/15/14)
A player had four straight 25-point SEC games	
	(26) vs. Kentucky (2/12/14); (30) vs. Mississippi State (2/15/14)
	Keenan Carpenter (44) vs. LSU (1/8/89); (28) vs. Mississippi State (2/11/89);
	(33) at Florida (2/15/89); (32) at Ole Miss (2/18/89); (29) vs. Kentucky (2/20/89)
A player had back-to-back 20-point games off the bench	n Jamal Johnson (21) at Arkansas (12/30/20); (20) at Texas A&M (1/2/21)
Zero players scored in double figures	at Vanderbilt (1/7/12) Jamal Johnson (18) at UCF (11/30/20)
	Jamai Johnson (18) at UCF (11/30/20)
Five players scored in double figures	(14), Wendell Green Jr. (14), K.D. Johnson (13), Allen Flanigan (12) vs. Bradley (11/22/22)
Five players scored in double figures (SEC)	14), Wenden Green JI. (14), K.D. Johnson (13), Anen Planigan (12) vs. Bradley (11/22/22)
Wendell Green Ir (23) Jah	ari Smith (17), Walker Kessler (14), K.D. Johnson (13), Allen Flanigan (10) vs. Alabama (2/1/22)
All five starters scored in double figures	Allen Flanigan (23) Devan Cambridge (15)
	Allen Flanigan (23), Devan Cambridge (15), Jamal Johnson (14), Jaylin Williams (13), JT Thor (10) vs. Tennessee (2/27/21)
Six players scored in double figures	
Six players scored in double figures J. Smith (12), W. Kessler (15), K.D. Johnson (12), A. Flanigan (10), W. Green Jr. (12), J. Williams (13) vs. Georgia (1/19/22)
	15), K.D. Johnson (12), A. Flanigan (10), W. Green Jr. (12), J. Williams (13) vs. Georgia (1/19/22)
J. Smith (12), W. Kessler (Six players scored in double figures (SEC)	
J. Smith (12), W. Kessler (Six players scored in double figures (SEC) J. Smith (12), W. Kessler (15), K.D. Johnson (12), A. Flanigan (10), W. Green Jr. (12), J. Williams (13) vs. Georgia (1/19/22)
J. Smith (12), W. Kessler (Six players scored in double figures (SEC) J. Smith (12), W. Kessler (Had at least 15 rebounds	15), K.D. Johnson (12), A. Flanigan (10), W. Green Jr. (12), J. Williams (13) vs. Georgia (1/19/22) Johni Broome (18) vs. Georgia (2/1/23)
J. Smith (12), W. Kessler (Six players scored in double figures (SEC) J. Smith (12), W. Kessler (Had at least 15 rebounds Had at least 15 rebounds (SEC)	15), K.D. Johnson (12), A. Flanigan (10), W. Green Jr. (12), J. Williams (13) vs. Georgia (1/19/22) Johni Broome (18) vs. Georgia (2/1/23) Johni Broome (18) vs. Georgia (2/1/23)
J. Smith (12), W. Kessler (Six players scored in double figures (SEC) J. Smith (12), W. Kessler (Had at least 15 rebounds Had at least 15 rebounds (SEC)	15), K.D. Johnson (12), A. Flanigan (10), W. Green Jr. (12), J. Williams (13) vs. Georgia (1/19/22) Johni Broome (18) vs. Georgia (2/1/23) Johni Broome (18) vs. Georgia (2/1/23) Kelvin Ardister (20) vs. Tennessee (1/4/89)
J. Smith (12), W. Kessler (Six players scored in double figures (SEC) J. Smith (12), W. Kessler (Had at least 15 rebounds Had at least 15 rebounds (SEC) Had at least 20 rebounds Had at least 25 rebounds	15), K.D. Johnson (12), A. Flanigan (10), W. Green Jr. (12), J. Williams (13) vs. Georgia (1/19/22)Johni Broome (18) vs. Georgia (2/1/23)Johni Broome (18) vs. Georgia (2/1/23)Kelvin Ardister (20) vs. Tennessee (1/4/89)Rex Frederick (25) at Ole Miss (1/6/58)
J. Smith (12), W. Kessler (Six players scored in double figures (SEC) J. Smith (12), W. Kessler (Had at least 15 rebounds Had at least 15 rebounds (SEC) Had at least 20 rebounds Had at least 25 rebounds Had at least 25 rebounds Had at least 20 pts & 20 reb Had two players with at least 10 rebounds	15), K.D. Johnson (12), A. Flanigan (10), W. Green Jr. (12), J. Williams (13) vs. Georgia (1/19/22) Johni Broome (18) vs. Georgia (2/1/23) Johni Broome (18) vs. Georgia (2/1/23) Kelvin Ardister (20) vs. Tennessee (1/4/89) Rex Frederick (25) at Ole Miss (1/6/58) Kelvin Ardister (22 pts, 20 reb) vs. Tennessee (1/4/89) Johni Broome (11), Allen Flanigan (10) at South Carolina (1/21/23)
J. Smith (12), W. Kessler (Six players scored in double figures (SEC) J. Smith (12), W. Kessler (Had at least 15 rebounds Had at least 15 rebounds (SEC) Had at least 20 rebounds Had at least 25 rebounds Had at least 25 rebounds Had at least 20 pts & 20 reb Had two players with at least 10 rebounds	15), K.D. Johnson (12), A. Flanigan (10), W. Green Jr. (12), J. Williams (13) vs. Georgia (1/19/22) Johni Broome (18) vs. Georgia (2/1/23) Johni Broome (18) vs. Georgia (2/1/23) Kelvin Ardister (20) vs. Tennessee (1/4/89) Rex Frederick (25) at Ole Miss (1/6/58) Kelvin Ardister (22 pts, 20 reb) vs. Tennessee (1/4/89) Johni Broome (11), Allen Flanigan (10) at South Carolina (1/21/23) Korvotney Barber (13), Quantez Robertson (10), Lucas Hargrove (10) at Virginia (12/20/08)
J. Smith (12), W. Kessler (Six players scored in double figures (SEC) J. Smith (12), W. Kessler (Had at least 15 rebounds Had at least 15 rebounds (SEC) Had at least 20 rebounds Had at least 25 rebounds Had at least 25 rebounds Had at least 20 pts & 20 reb Had two players with at least 10 rebounds Had at least three players with 10 rebounds Had at least three players with 10 rebounds Had a double-double	15), K.D. Johnson (12), A. Flanigan (10), W. Green Jr. (12), J. Williams (13) vs. Georgia (1/19/22) Johni Broome (18) vs. Georgia (2/1/23) Johni Broome (18) vs. Georgia (2/1/23) Kelvin Ardister (20) vs. Tennessee (1/4/89) Rex Frederick (25) at Ole Miss (1/6/58) Kelvin Ardister (22 pts, 20 reb) vs. Tennessee (1/4/89) Johni Broome (11), Allen Flanigan (10) at South Carolina (1/21/23) Korvotney Barber (13), Quantez Robertson (10), Lucas Hargrove (10) at Virginia (12/20/08) Johni Broome (19 pts, 18 reb) vs. Georgia (2/1/23)
J. Smith (12), W. Kessler (Six players scored in double figures (SEC) J. Smith (12), W. Kessler (Had at least 15 rebounds Had at least 15 rebounds (SEC) Had at least 20 rebounds Had at least 20 rebounds Had at least 20 pts & 20 reb Had two players with at least 10 rebounds Had at least three players with 10 rebounds Had at least three players with 10 rebounds Had a double-double Had a double-double	15), K.D. Johnson (12), A. Flanigan (10), W. Green Jr. (12), J. Williams (13) vs. Georgia (1/19/22) Johni Broome (18) vs. Georgia (2/1/23) Johni Broome (18) vs. Georgia (2/1/23) Kelvin Ardister (20) vs. Tennessee (1/4/89) Rex Frederick (25) at Ole Miss (1/6/58) Kelvin Ardister (22 pts, 20 reb) vs. Tennessee (1/4/89) Johni Broome (11), Allen Flanigan (10) at South Carolina (1/21/23) Korvotney Barber (13), Quantez Robertson (10), Lucas Hargrove (10) at Virginia (12/20/08) Johni Broome (19 pts, 18 reb) vs. Georgia (2/1/23) Johni Broome (13 pts, 12 reb) vs. Georgia (2/1/23)
J. Smith (12), W. Kessler (Six players scored in double figures (SEC) J. Smith (12), W. Kessler (Had at least 15 rebounds Had at least 15 rebounds (SEC) Had at least 20 rebounds Had at least 25 rebounds Had at least 20 pts & 20 reb Had two players with at least 10 rebounds Had at least three players with 10 rebounds Had a double-double Had a double-double before halftime Had two straight double-doubles	15), K.D. Johnson (12), A. Flanigan (10), W. Green Jr. (12), J. Williams (13) vs. Georgia (1/19/22) Johni Broome (18) vs. Georgia (2/1/23) Johni Broome (18) vs. Georgia (2/1/23) Kelvin Ardister (20) vs. Tennessee (1/4/89) Rex Frederick (25) at Ole Miss (1/6/58) Johni Broome (11), Allen Flanigan (10) at South Carolina (1/21/23) Korvotney Barber (13), Quantez Robertson (10), Lucas Hargrove (10) at Virginia (12/20/08) Johni Broome (19 pts, 18 reb) vs. Georgia (2/1/23) Johni Broome (12 pts, 12 reb) at Georgia (1/4/23); (10 pts, 10 reb) vs. Arkansas (1/7/23)
J. Smith (12), W. Kessler (Six players scored in double figures (SEC) J. Smith (12), W. Kessler (Had at least 15 rebounds Had at least 15 rebounds (SEC) Had at least 20 rebounds Had at least 25 rebounds Had at least 20 pts & 20 reb Had two players with at least 10 rebounds Had at least three players with 10 rebounds Had a double-double Had a double-double before halftime Had two straight double-doubles	15), K.D. Johnson (12), A. Flanigan (10), W. Green Jr. (12), J. Williams (13) vs. Georgia (1/19/22) Johni Broome (18) vs. Georgia (2/1/23) Johni Broome (18) vs. Georgia (2/1/23) Kelvin Ardister (20) vs. Tennessee (1/4/89) Rex Frederick (25) at Ole Miss (1/6/58) Johni Broome (11), Allen Flanigan (10) at South Carolina (1/21/23) Korvotney Barber (13), Quantez Robertson (10), Lucas Hargrove (10) at Virginia (12/20/08) Johni Broome (19 pts, 18 reb) vs. Georgia (2/1/23) Johni Broome (12 pts, 12 reb) at Georgia (1/4/23); (10 pts, 10 reb) vs. Arkansas (1/7/23) Johni Broome (14 pts, 11 reb) vs. Florida (12/28/22); (22 pts, 12 reb) at Georgia (1/4/23);
J. Smith (12), W. Kessler (Six players scored in double figures (SEC) J. Smith (12), W. Kessler (Had at least 15 rebounds Had at least 15 rebounds (SEC) Had at least 20 rebounds Had at least 20 rebounds Had at least 20 pts & 20 reb Had two players with at least 10 rebounds Had at least three players with 10 rebounds Had a double-double Had a double-double before halftime Had two straight double-doubles Had three straight double-doubles	15), K.D. Johnson (12), A. Flanigan (10), W. Green Jr. (12), J. Williams (13) vs. Georgia (1/19/22) Johni Broome (18) vs. Georgia (2/1/23) Johni Broome (18) vs. Georgia (2/1/23) Kelvin Ardister (20) vs. Tennessee (1/4/89) Rex Frederick (25) at Ole Miss (1/6/58) Johni Broome (11), Allen Flanigan (10) at South Carolina (1/21/23) Korvotney Barber (13), Quantez Robertson (10), Lucas Hargrove (10) at Virginia (12/20/08) Johni Broome (19 pts, 18 reb) vs. Georgia (2/1/23) Johni Broome (12 pts, 12 reb) at Georgia (1/4/23); (10 pts, 10 reb) vs. Arkansas (1/7/23) Johni Broome (14 pts, 11 reb) vs. Florida (12/28/22); (22 pts, 12 reb) at Georgia (1/4/23); (10 pts, 10 reb) vs. Arkansas (1/7/23)
J. Smith (12), W. Kessler (Six players scored in double figures (SEC) J. Smith (12), W. Kessler (Had at least 15 rebounds Had at least 15 rebounds (SEC) Had at least 20 rebounds Had at least 20 rebounds Had at least 20 pts & 20 reb Had two players with at least 10 rebounds Had at least three players with 10 rebounds Had a double-double Had a double-double before halftime Had two straight double-doubles Had three straight double-doubles	15), K.D. Johnson (12), A. Flanigan (10), W. Green Jr. (12), J. Williams (13) vs. Georgia (1/19/22) Johni Broome (18) vs. Georgia (2/1/23) Johni Broome (18) vs. Georgia (2/1/23) Kelvin Ardister (20) vs. Tennessee (1/4/89) Rex Frederick (25) at Ole Miss (1/6/58) Johni Broome (11), Allen Flanigan (10) at South Carolina (1/21/23) Korvotney Barber (13), Quantez Robertson (10), Lucas Hargrove (10) at Virginia (12/20/08) Johni Broome (19 pts, 18 reb) vs. Georgia (2/1/23) Johni Broome (12/28/22); (10 pts, 10 reb) vs. Arkansas (1/7/23) Johni Broome (14 pts, 11 reb) vs. Florida (12/28/22); (22 pts, 12 reb) at Georgia (1/4/23); Johni Broome (14 pts, 11 reb) vs. Florida (12/28/22); (22 pts, 12 reb) at Georgia (1/4/23);
J. Smith (12), W. Kessler (Six players scored in double figures (SEC) J. Smith (12), W. Kessler (Had at least 15 rebounds Had at least 15 rebounds (SEC) Had at least 20 rebounds Had at least 25 rebounds Had at least 20 pts & 20 reb Had two players with at least 10 rebounds Had at least three players with 10 rebounds Had a double-double Had a double-double before halftime Had two straight double-doubles Had three straight double-doubles	15), K.D. Johnson (12), A. Flanigan (10), W. Green Jr. (12), J. Williams (13) vs. Georgia (1/19/22) Johni Broome (18) vs. Georgia (2/1/23) Johni Broome (18) vs. Georgia (2/1/23) Kelvin Ardister (20) vs. Tennessee (1/4/89) Rex Frederick (25) at Ole Miss (1/6/58) Johni Broome (11), Allen Flanigan (10) at South Carolina (1/21/23) Korvotney Barber (13), Quantez Robertson (10), Lucas Hargrove (10) at Virginia (12/20/08) Johni Broome (19 pts, 18 reb) vs. Georgia (2/1/23) Johni Broome (12/28/22); (22 pts, 12 reb) at Georgia (1/4/23); Johni Broome (14 pts, 11 reb) vs. Florida (12/28/22); (22 pts, 12 reb) at Georgia (1/4/23); Johni Broome (14 pts, 11 reb) vs. Florida (12/28/22); (22 pts, 12 reb) at Georgia (1/4/23); Johni Broome (14 pts, 11 reb) vs. Florida (12/28/22); (22 pts, 12 reb) at Georgia (1/4/23); Johni Broome (14 pts, 11 reb) vs. Florida (12/28/22); (22 pts, 12 reb) at Georgia (1/4/23); Johni Broome (14 pts, 11 reb) vs. Florida (12/28/22); (22 pts, 12 reb) at Georgia (1/4/23); Johni Broome (14 pts, 11 reb) vs. Florida (12/28/22); (22 pts, 12 reb) at Georgia (1/4/23); Johni Broome (14 pts, 11 reb) vs. Florida (12/28/22); (22 pts, 12 reb) at Georgia (1/4/23); Johni Broome (14 pts, 10 reb) vs. Arkansas (1/7/23); Johni Broome (14 pts, 10 reb) vs. Arkansas (1/7/23); (19 pts, 11 reb) at Ole Miss (1/10/23)
J. Smith (12), W. Kessler (Six players scored in double figures (SEC) J. Smith (12), W. Kessler (Had at least 15 rebounds Had at least 15 rebounds (SEC) Had at least 20 rebounds Had at least 20 rebounds Had at least 20 pts & 20 reb Had two players with at least 10 rebounds Had at least three players with 10 rebounds Had a double-double Had a double-double before halftime Had two straight double-doubles Had five straight double-doubles Had five straight double-doubles	15), K.D. Johnson (12), A. Flanigan (10), W. Green Jr. (12), J. Williams (13) vs. Georgia (1/19/22) Johni Broome (18) vs. Georgia (2/1/23) Johni Broome (18) vs. Georgia (2/1/23) Kelvin Ardister (20) vs. Tennessee (1/4/89) Rex Frederick (25) at Ole Miss (1/6/58) Johni Broome (11), Allen Flanigan (10) at South Carolina (1/21/23) Korvotney Barber (13), Quantez Robertson (10), Lucas Hargrove (10) at Virginia (12/20/08) Johni Broome (19 pts, 18 reb) vs. Georgia (2/1/23) Johni Broome (12/28/22); (10 pts, 10 reb) vs. Arkansas (1/7/23) Johni Broome (14 pts, 11 reb) vs. Florida (12/28/22); (22 pts, 12 reb) at Georgia (1/4/23); Johni Broome (14 pts, 11 reb) vs. Florida (12/28/22); (22 pts, 12 reb) at Georgia (1/4/23); Johni Broome (14 pts, 11 reb) vs. Florida (12/28/22); (22 pts, 12 reb) at Georgia (1/4/23); Johni Broome (14 pts, 11 reb) vs. Florida (12/28/22); (22 pts, 12 reb) at Georgia (1/4/23); Johni Broome (14 pts, 11 reb) vs. Florida (12/28/22); (22 pts, 12 reb) at Georgia (1/4/23); Johni Broome (14 pts, 11 reb) vs. Florida (12/28/22); (22 pts, 12 reb) at Georgia (1/4/23); Johni Broome (14 pts, 11 reb) vs. Florida (12/28/22); (22 pts, 12 reb) at Georgia (1/4/23); Jeff Moore (26 pts, 11 reb) vs. Ole Miss (3/2/88); (20 pts, 11 reb) at LSU (3/5/88);
J. Smith (12), W. Kessler (Six players scored in double figures (SEC) J. Smith (12), W. Kessler (Had at least 15 rebounds Had at least 15 rebounds (SEC) Had at least 20 rebounds Had at least 25 rebounds Had at least 20 pts & 20 reb Had ta least 20 pts & 20 reb Had two players with at least 10 rebounds Had at least three players with 10 rebounds Had a double-double Had a double-double before halftime Had two straight double-doubles Had four straight double-doubles Had five straight double-doubles Had five straight double-doubles	15), K.D. Johnson (12), A. Flanigan (10), W. Green Jr. (12), J. Williams (13) vs. Georgia (1/19/22) Johni Broome (18) vs. Georgia (2/1/23) Johni Broome (18) vs. Georgia (2/1/23) Kelvin Ardister (20) vs. Tennessee (1/4/89) Rex Frederick (25) at Ole Miss (1/6/58) Johni Broome (11), Allen Flanigan (10) at South Carolina (1/21/23) Korvotney Barber (13), Quantez Robertson (10), Lucas Hargrove (10) at Virginia (12/20/08) Johni Broome (19 pts, 18 reb) vs. Georgia (2/1/23) Johni Broome (19 pts, 18 reb) vs. Georgia (2/1/23) Johni Broome (12/28/22); (22 pts, 12 reb) at Georgia (1/4/23); Johni Broome (14 pts, 11 reb) vs. Florida (12/28/22); (22 pts, 12 reb) at Georgia (1/4/23); Johni Broome (14 pts, 11 reb) vs. Florida (12/28/22); (22 pts, 12 reb) at Georgia (1/4/23); Johni Broome (14 pts, 11 reb) vs. Florida (12/28/22); (22 pts, 12 reb) at Georgia (1/4/23); Johni Broome (14 pts, 11 reb) vs. Florida (12/28/22); (22 pts, 12 reb) at Georgia (1/4/23); Johni Broome (14 pts, 11 reb) vs. Florida (12/28/22); (22 pts, 11 reb) at Ole Miss (1/10/23) Jeff Moore (26 pts, 11 reb) vs. Ole Miss (3/2/88); (20 pts, 11 reb) at LSU (3/5/88); Georgia (3/11/88); (13 pts, 13 reb) vs. Bradley (3/17/88); (22 pts, 11 reb) vs. Oklahoma (3/19/88)
J. Smith (12), W. Kessler (Six players scored in double figures (SEC) J. Smith (12), W. Kessler (Had at least 15 rebounds Had at least 15 rebounds (SEC) Had at least 20 rebounds Had at least 20 rebounds Had at least 20 pts & 20 reb Had two players with at least 10 rebounds Had at least 20 pts & 20 reb Had two players with at least 10 rebounds Had at least three players with 10 rebounds Had a double-double Had a double-double before halftime Had two straight double-doubles Had three straight double-doubles Had four straight double-doubles Had five straight double-doubles (22 pts, 11 reb) vs. C Had two players with a double-doubleJo	15), K.D. Johnson (12), A. Flanigan (10), W. Green Jr. (12), J. Williams (13) vs. Georgia (1/19/22) Johni Broome (18) vs. Georgia (2/1/23) Johni Broome (18) vs. Georgia (2/1/23) Kelvin Ardister (20) vs. Tennessee (1/4/89) Rex Frederick (25) at Ole Miss (1/6/58) Kelvin Ardister (22 pts, 20 reb) vs. Tennessee (1/4/89) Johni Broome (11), Allen Flanigan (10) at South Carolina (1/21/23) Korvotney Barber (13), Quantez Robertson (10), Lucas Hargrove (10) at Virginia (12/20/08) Johni Broome (19 pts, 18 reb) vs. Georgia (2/1/23) Johni Broome (19 pts, 18 reb) vs. Georgia (2/1/23) Johni Broome (12/28/22); (22 pts, 12 reb) at Georgia (1/4/23); Johni Broome (14 pts, 11 reb) vs. Florida (12/28/22); (22 pts, 12 reb) at Georgia (1/4/23); Johni Broome (14 pts, 11 reb) vs. Florida (12/28/22); (22 pts, 12 reb) at Georgia (1/4/23); Johni Broome (14 pts, 11 reb) vs. Florida (12/28/22); (22 pts, 12 reb) at Georgia (1/4/23); Johni Broome (14 pts, 11 reb) vs. Florida (12/28/22); (22 pts, 12 reb) at Georgia (1/4/23); Johni Broome (14 pts, 11 reb) vs. Florida (12/28/22); (22 pts, 11 reb) at Ole Miss (1/10/23) Jeff Moore (26 pts, 11 reb) vs. Ole Miss (3/2/88); (20 pts, 11 reb) at LSU (3/5/88); Georgia (3/11/88); (13 pts, 13 reb) vs. Bradley (3/17/88); (22 pts, 11 reb) vs. Oklahoma (3/19/88) hni Broome (27 pts, 11 reb); Wendell Green Jr. (16 pts, 12 ast) at South Carolina (1/21/23)
J. Smith (12), W. Kessler (Six players scored in double figures (SEC) J. Smith (12), W. Kessler (Had at least 15 rebounds Had at least 15 rebounds (SEC) Had at least 20 rebounds Had at least 20 rebounds Had at least 20 pts & 20 reb Had two players with at least 10 rebounds Had at least 20 pts & 20 reb Had two players with at least 10 rebounds Had a double-double Had a double-double Had a double-double before halftime Had three straight double-doubles Had four straight double-doubles Had five straight double-doubles Had four straight double-doubles Had five straight double-doubles Had five straight double-doubles Jol Had a double-double with points and assists	15), K.D. Johnson (12), A. Flanigan (10), W. Green Jr. (12), J. Williams (13) vs. Georgia (1/19/22) Johni Broome (18) vs. Georgia (2/1/23) Johni Broome (18) vs. Georgia (2/1/23) Kelvin Ardister (20) vs. Tennessee (1/4/89) Kelvin Ardister (20) vs. Tennessee (1/4/89) Kelvin Ardister (22 pts, 20 reb) vs. Tennessee (1/4/89) Johni Broome (11), Allen Flanigan (10) at South Carolina (1/21/23) Korvotney Barber (13), Quantez Robertson (10), Lucas Hargrove (10) at Virginia (12/20/08) Johni Broome (19 pts, 18 reb) vs. Georgia (2/1/23) Johni Broome (19 pts, 12 reb) vs. Georgia (2/1/23) Johni Broome (12/28/22); (22 pts, 12 reb) at Georgia (1/4/23); Johni Broome (14 pts, 11 reb) vs. Florida (12/28/22); (22 pts, 12 reb) at Georgia (1/4/23); Johni Broome (14 pts, 11 reb) vs. Florida (12/28/22); (22 pts, 12 reb) at Georgia (1/4/23); (10 pts, 10 reb) vs. Arkansas (1/7/23); Johni Broome (14 pts, 11 reb) vs. Florida (12/28/22); (22 pts, 12 reb) at Georgia (1/4/23); (10 pts, 10 reb) vs. Arkansas (1/7/23); Jeff Moore (26 pts, 11 reb) vs. Ole Miss (3/2/88); (20 pts, 11 reb) at LSU (3/5/88); Georgia (3/11/88); (13 pts, 13 reb) vs. Bradley (3/17/88); (22 pts, 11 reb) vs. Oklahoma (3/19/88) hni Broome (27 pts, 11 reb); Wendell Green Jr. (16 pts, 12 ast) at South Carolina (1/21/23)
J. Smith (12), W. Kessler (Six players scored in double figures (SEC) J. Smith (12), W. Kessler (Had at least 15 rebounds Had at least 15 rebounds (SEC) Had at least 20 rebounds Had at least 20 rebounds Had at least 20 pts & 20 reb Had two players with at least 10 rebounds Had at least three players with 10 rebounds Had a double-double Had a double-double before halftime Had two straight double-doubles Had four straight double-doubles Had four straight double-doubles Had five straight double-doubles Had five straight double-doubles Had a double-double Had a double-double Had a two players with a double-double Had a double-double Had a triple-double with points and assists Had a triple-double	15), K.D. Johnson (12), A. Flanigan (10), W. Green Jr. (12), J. Williams (13) vs. Georgia (1/19/22) Johni Broome (18) vs. Georgia (2/1/23) Johni Broome (18) vs. Georgia (2/1/23) Kelvin Ardister (20) vs. Tennessee (1/4/89) Kelvin Ardister (20) vs. Tennessee (1/4/89) Kelvin Ardister (22 pts, 20 reb) vs. Tennessee (1/4/89) Johni Broome (11), Allen Flanigan (10) at South Carolina (1/21/23) Korvotney Barber (13), Quantez Robertson (10), Lucas Hargrove (10) at Virginia (12/20/08) Johni Broome (19 pts, 18 reb) vs. Georgia (2/1/23) Johni Broome (19 pts, 18 reb) vs. Georgia (2/1/23) Johni Broome (13 pts, 12 reb) vs. Georgia (2/1/23) Johni Broome (14 pts, 11 reb) vs. Florida (12/28/22); (22 pts, 12 reb) at Georgia (1/4/23); Johni Broome (14 pts, 11 reb) vs. Florida (12/28/22); (22 pts, 12 reb) at Georgia (1/4/23); (10 pts, 10 reb) vs. Arkansas (1/7/23); Johni Broome (14 pts, 11 reb) vs. Florida (12/28/22); (22 pts, 12 reb) at Georgia (1/4/23); (10 pts, 10 reb) vs. Arkansas (1/7/23); (19 pts, 11 reb) at Ole Miss (1/10/23) (10 pts, 10 reb) vs. Bradley (3/17/88); (20 pts, 11 reb) at LSU (3/5/88); Georgia (3/11/88); (13 pts, 13 reb) vs. Bradley (3/17/88); (22 pts, 11 reb) vs. Oklahoma (3/19/88) hni Broome (27 pts, 11 reb); Wendell Green Jr. (16 pts, 12 ast) at South Carolina (1/21/23) Walker Kessler (12 pts, 11 reb) vs. Texas A&M (2/12/22)
J. Smith (12), W. Kessler (Six players scored in double figures (SEC) J. Smith (12), W. Kessler (Had at least 15 rebounds Had at least 15 rebounds (SEC) Had at least 20 rebounds Had at least 25 rebounds Had at least 20 pts & 20 reb Had two players with at least 10 rebounds Had at least three players with 10 rebounds Had a double-double Had a double-double before halftime Had two straight double-doubles Had four straight double-doubles Had four straight double-doubles Had five straight double-doubles Had a double-double Had five straight double-doubles Had five straight double-doubles Had two players with a double-double Jol Had a double-double with points and assists Had 10 assists	15), K.D. Johnson (12), A. Flanigan (10), W. Green Jr. (12), J. Williams (13) vs. Georgia (1/19/22) Johni Broome (18) vs. Georgia (2/1/23) Johni Broome (18) vs. Georgia (2/1/23) Kelvin Ardister (20) vs. Tennessee (1/4/89) Rex Frederick (25) at Ole Miss (1/6/58) Kelvin Ardister (22 pts, 20 reb) vs. Tennessee (1/4/89) Johni Broome (11), Allen Flanigan (10) at South Carolina (1/21/23) Korvotney Barber (13), Quantez Robertson (10), Lucas Hargrove (10) at Virginia (12/20/08) Johni Broome (19 pts, 18 reb) vs. Georgia (2/1/23) Johni Broome (19 pts, 18 reb) vs. Georgia (2/1/23) Johni Broome (13 pts, 12 reb) vs. Georgia (2/1/23) Johni Broome (14 pts, 11 reb) vs. Florida (12/28/22); (22 pts, 12 reb) at Georgia (1/4/23); (10 pts, 10 reb) vs. Arkansas (1/7/23); (19 pts, 11 reb) at Georgia (1/4/23); (10 pts, 10 reb) vs. Bradley (3/17/88); (20 pts, 11 reb) at LSU (3/5/88); Georgia (3/11/88); (13 pts, 13 reb) vs. Bradley (3/17/88); (22 pts, 11 reb) vs. Oklahoma (3/19/88) hni Broome (27 pts, 11 reb); Wendell Green Jr. (16 pts, 12 ast) at South Carolina (1/21/23) Wendell Green Jr. (12 pts, 11 reb) vs. Texas A&M (2/12/22) Wendell Green Jr. (12 pts, 0 reb, 12 reb) at Carolina (1/21/23) Wendell Green Jr. (12 pts, 11 reb) vs. Texas A&M (2/12/22) Wendell Green Jr. (12 pts, 0 reb) vs. Texas A&M (2/12/22) Wendell Green Jr. (12 pts, 0 reb) vs. Texas A&M (2/12/22) Wendell Green Jr. (12 pts, 0 reb) vs. Texas A&M (2/12/22)
J. Smith (12), W. Kessler (Six players scored in double figures (SEC) J. Smith (12), W. Kessler (Had at least 15 rebounds Had at least 15 rebounds (SEC) Had at least 20 rebounds Had at least 20 rebounds Had at least 20 pts & 20 reb Had two players with at least 10 rebounds Had at least three players with 10 rebounds Had a double-double Had a double-double before halftime Had two straight double-doubles Had three straight double-doubles Had five straight double-doubles Had five straight double-doubles Had five straight double-doubles Had two players with a double-doubles Had five straight double-doubles Had five straight double-doubles Had two players with a double-double Had 10 assists Had 15 assists	15), K.D. Johnson (12), A. Flanigan (10), W. Green Jr. (12), J. Williams (13) vs. Georgia (1/19/22) Johni Broome (18) vs. Georgia (2/1/23) Johni Broome (18) vs. Georgia (2/1/23) Kelvin Ardister (20) vs. Tennessee (1/4/89) Kelvin Ardister (20) vs. Tennessee (1/4/89) Kelvin Ardister (22 pts, 20 reb) vs. Tennessee (1/4/89) Johni Broome (11), Allen Flanigan (10) at South Carolina (1/21/23) Korvotney Barber (13), Quantez Robertson (10), Lucas Hargrove (10) at Virginia (12/20/08) Johni Broome (19 pts, 18 reb) vs. Georgia (2/1/23) Johni Broome (19 pts, 18 reb) vs. Georgia (2/1/23) Johni Broome (13 pts, 12 reb) vs. Georgia (2/1/23) Johni Broome (14 pts, 11 reb) vs. Florida (12/28/22); (22 pts, 12 reb) at Georgia (1/4/23); (10 pts, 10 reb) vs. Arkansas (1/7/23); Johni Broome (14 pts, 11 reb) vs. Florida (12/28/22); (22 pts, 12 reb) at Georgia (1/4/23); (10 pts, 10 reb) vs. Arkansas (1/7/23); (19 pts, 11 reb) at Ole Miss (1/10/23) (10 pts, 10 reb) vs. Bradley (3/17/88); (20 pts, 11 reb) at LSU (3/5/88); Georgia (3/11/88); (13 pts, 13 reb) vs. Bradley (3/17/88); (22 pts, 11 reb) vs. Oklahoma (3/19/88) hni Broome (27 pts, 11 reb); Wendell Green Jr. (16 pts, 12 ast) at South Carolina (1/21/23) Walker Kessler (12 pts, 11 reb) vs. Texas A&M (2/12/22) Walker Kessler (12 pts, 11 reb, 12 blks) vs. Texas A&M (2/12/22) Yvon McCormick (16) vs. CSUN (11/15/19)
	15), K.D. Johnson (12), A. Flanigan (10), W. Green Jr. (12), J. Williams (13) vs. Georgia (2/1/23) Johni Broome (18) vs. Georgia (2/1/23) Kelvin Ardister (20) vs. Tennessee (1/4/89) Rex Frederick (25) at Ole Miss (1/6/58) Kelvin Ardister (22 pts, 20 reb) vs. Tennessee (1/4/89) Johni Broome (11), Allen Flanigan (10) at South Carolina (1/21/23) Korvotney Barber (13), Quantez Robertson (10), Lucas Hargrove (10) at Virginia (12/20/08) Johni Broome (19 pts, 18 reb) vs. Georgia (2/1/23) Johni Broome (19 pts, 18 reb) vs. Georgia (2/1/23) Johni Broome (12 pts, 12 reb) at Georgia (1/4/23); (10 pts, 10 reb) vs. Arkansas (1/7/23) Johni Broome (14 pts, 11 reb) vs. Florida (12/28/22); (22 pts, 12 reb) at Georgia (1/4/23); Johni Broome (14 pts, 11 reb) vs. Florida (12/28/22); (22 pts, 12 reb) at Georgia (1/4/23); Johni Broome (14 pts, 11 reb) vs. Florida (12/28/22); (22 pts, 11 reb) at Ole Miss (1/10/23) (10 pts, 10 reb) vs. Arkansas (1/7/23); (19 pts, 11 reb) at Ceorgia (1/4/23); Georgia (3/11/88); (13 pts, 13 reb) vs. Bradley (3/17/88); (20 pts, 11 reb) vs. Oklahoma (3/19/88) hni Broome (27 pts, 11 reb); Wendell Green Jr. (16 pts, 12 ast) at South Carolina (1/21/23) Wendell Green Jr. (16 pts, 12 ast) at South Carolina (1/21/23) Wendell Green Jr. (16 pts, 12 ast) at South Carolina (1/21/23) J'Von McCormick (16) vs. CSUN (11/15/19) Devan Cambridge (5) and Jaylin Williams (5) at Georgia (1/13/21)
	15), K.D. Johnson (12), A. Flanigan (10), W. Green Jr. (12), J. Williams (13) vs. Georgia (1/19/22) Johni Broome (18) vs. Georgia (2/1/23) Johni Broome (18) vs. Georgia (2/1/23) Kelvin Ardister (20) vs. Tennessee (1/4/89) Rex Frederick (25) at Ole Miss (1/6/58) Johni Broome (11), Allen Flanigan (10) at South Carolina (1/21/23) Korvotney Barber (13), Quantez Robertson (10), Lucas Hargrove (10) at Virginia (12/20/08) Johni Broome (19 pts, 18 reb) vs. Georgia (2/1/23) Johni Broome (14 pts, 11 reb) vs. Florida (12/28/22); (22 pts, 12 reb) at Georgia (1/4/23); (10 pts, 10 reb) vs. Arkansas (1/7/23) Johni Broome (14 pts, 11 reb) vs. Florida (12/28/22); (22 pts, 12 reb) at Georgia (1/4/23); (10 pts, 10 reb) vs. Arkansas (1/7/23) Johni Broome (14 pts, 11 reb) vs. Florida (12/28/22); (22 pts, 11 reb) at Ole Miss (1/10/23) (10 pts, 10 reb) vs. Arkansas (1/7/23); (19 pts, 11 reb) at LSU (3/5/88); Georgia (3/11/88); (13 pts, 13 reb) vs. Bradley (3/17/88); (22 pts, 11 reb) vs. Oklahoma (3/19/88) hni Broome (27 pts, 11 reb); Wendell Green Jr. (16 pts, 12 ast) at South Carolina (1/21/23)
	15), K.D. Johnson (12), A. Flanigan (10), W. Green Jr. (12), J. Williams (13) vs. Georgia (1/19/22) Johni Broome (18) vs. Georgia (2/1/23) Johni Broome (18) vs. Georgia (2/1/23) Kelvin Ardister (20) vs. Tennessee (1/4/89) Rex Frederick (25) at Ole Miss (1/6/58) Johni Broome (11), Allen Flanigan (10) at South Carolina (1/21/23) Korvotney Barber (13), Quantez Robertson (10), Lucas Hargrove (10) at Virginia (12/20/08) Johni Broome (19 pts, 18 reb) vs. Georgia (2/1/23) Johni Broome (13 pts, 12 reb) vs. Georgia (2/1/23) Johni Broome (14 pts, 11 reb) vs. Florida (12/28/22); (22 pts, 12 reb) vs. Georgia (1/4/23); (10 pts, 10 reb) vs. Arkansas (1/7/23) Johni Broome (14 pts, 11 reb) vs. Florida (12/28/22); (22 pts, 12 reb) at Georgia (1/4/23); (10 pts, 10 reb) vs. Arkansas (1/7/23); (19 pts, 11 reb) at Ole Miss (1/10/23) Johni Broome (26 pts, 11 reb) vs. Ole Miss (3/2/88); (20 pts, 11 reb) at LSU (3/5/88); Georgia (3/11/88); (13 pts, 13 reb) vs. Bradley (3/17/88); (22 pts, 11 reb) vs. Oklahoma (3/19/88) hni Broome (27 pts, 11 reb); Wendell Green Jr. (16 pts, 12 ast) at South Carolina (1/21/23) Wendell Green Jr. (16 pts, 12 ast) at South Carolina (1/21/23) Wendell Green Jr. (16 pts, 12 hs) by vs. Texas A&M (2/12/22) Wendell Green Jr. (16 pts, 12 by vs. Texas A&M (2/12/22) Wendell Green Jr. (16 pts, 12 by vs. Texas A&M (2/12/22) Zep Jasper (5), Walker Kessler (11) vs. LSU (12/29/21) Zep Jasper (5), Walker Kessler (5) vs. Nebraska (12/11/21)
J. Smith (12), W. Kessler (Six players scored in double figures (SEC) J. Smith (12), W. Kessler (Had at least 15 rebounds Had at least 15 rebounds (SEC) Had at least 20 rebounds Had at least 20 rebounds Had at least 20 pts & 20 reb Had two players with at least 10 rebounds Had at least three players with 10 rebounds Had a double-double Had a double-double before halftime Had two straight double-doubles Had four straight double-doubles Had four straight double-doubles Had five straight double-doubles Had two players with a double-double Had two players with a double-double Had two players with a double-double Had 10 assists Had 10 assists Had 10 blocks Had five steals Had five steals (SEC)	15), K.D. Johnson (12), A. Flanigan (10), W. Green Jr. (12), J. Williams (13) vs. Georgia (1/19/22) Johni Broome (18) vs. Georgia (2/1/23) Johni Broome (18) vs. Georgia (2/1/23) Kelvin Ardister (20) vs. Tennessee (1/4/89) Rex Frederick (25) at Ole Miss (1/6/58) Johni Broome (11), Allen Flanigan (10) at South Carolina (1/21/23) Johni Broome (11), Allen Flanigan (10) at South Carolina (1/21/23) Johni Broome (13), Quantez Robertson (10), Lucas Hargrove (10) at Virginia (12/20/08) Johni Broome (13), Quantez Robertson (10), Lucas Hargrove (10) at Virginia (12/20/08) Johni Broome (13 pts, 12 reb) vs. Georgia (2/1/23) Johni Broome (12 pts, 12 reb) at Georgia (1/4/23); (10 pts, 10 reb) vs. Arkansas (1/7/23) Johni Broome (14 pts, 11 reb) vs. Florida (12/28/22); (22 pts, 12 reb) at Georgia (1/4/23); (10 pts, 10 reb) vs. Arkansas (1/7/23); (19 pts, 11 reb) at Georgia (1/4/23); (10 pts, 10 reb) vs. Arkansas (1/7/23); (19 pts, 11 reb) at Georgia (1/4/23); Johni Broome (14 pts, 11 reb) vs. Ole Miss (3/2/88); (20 pts, 11 reb) at LSU (3/5/88); Georgia (3/11/88); (13 pts, 13 reb) vs. Bradley (3/17/88); (22 pts, 11 reb) vs. Oklahoma (3/19/88) hni Broome (27 pts, 11 reb); Wendell Green Jr. (16 pts, 12 ast) at South Carolina (1/21/23) Wendell Green Jr. (16 pts, 12 ast) at South Carolina (1/21/23) Wendell Green Jr. (12) at South Carolina (1/21/23) Douth Caromick (16) vs. CSUN (11/15/19) Devan Cambridge (5) and Jaylin Williams (5) at Georgia (1/3/21) Zep Jasper (5), Walker Kessler (11) vs. LSU (12/29/21) Zep Jasper (5), Walker Kessler (5) vs. Tennessee (2/22/20)
J. Smith (12), W. Kessler (Six players scored in double figures (SEC) J. Smith (12), W. Kessler (Had at least 15 rebounds Had at least 15 rebounds (SEC) Had at least 20 rebounds Had at least 20 rebounds Had at least 20 pts & 20 reb Had two players with at least 10 rebounds Had at least three players with 10 rebounds Had a double-double Had a double-double before halftime Had two straight double-doubles Had four straight double-doubles Had four straight double-doubles Had five straight double-doubles Had a triple-double with points and assists Had 10 assists Had 10 assists Had 10 blocks Had five steals (SEC) Made 25-straight free throws	15), K.D. Johnson (12), A. Flanigan (10), W. Green Jr. (12), J. Williams (13) vs. Georgia (1/19/22) Johni Broome (18) vs. Georgia (2/1/23) Johni Broome (18) vs. Georgia (2/1/23) Kelvin Ardister (20) vs. Tennessee (1/4/89) Rex Frederick (25) at Ole Miss (1/6/58) Johni Broome (11), Allen Flanigan (10) at South Carolina (1/21/23) Johni Broome (11), Allen Flanigan (10) at South Carolina (1/21/23) Johni Broome (13), Quantez Robertson (10), Lucas Hargrove (10) at Virginia (1/2/20/08) Johni Broome (13), Quantez Robertson (10), Lucas Hargrove (10) at Virginia (1/2/23) Johni Broome (13 pts, 12 reb) vs. Georgia (2/1/23) Johni Broome (12 pts, 12 reb) at Georgia (1/4/23); (10 pts, 10 reb) vs. Arkansas (1/7/23) Johni Broome (14 pts, 11 reb) vs. Florida (12/28/22); (22 pts, 12 reb) at Georgia (1/4/23); (10 pts, 10 reb) vs. Arkansas (1/7/23); (19 pts, 11 reb) at Georgia (1/4/23); (10 pts, 10 reb) vs. Arkansas (1/7/23); (19 pts, 11 reb) at Georgia (1/4/23); (10 pts, 10 reb) vs. Arkansas (1/7/23); (19 pts, 11 reb) at Georgia (1/4/23); (10 pts, 10 reb) vs. Bradley (3/17/88); (20 pts, 11 reb) at LSU (3/5/88); Georgia (3/11/88); (13 pts, 13 reb) vs. Bradley (3/17/88); (22 pts, 11 reb) vs. Oklahoma (3/19/88) hni Broome (27 pts, 11 reb); Wendell Green Jr. (16 pts, 12 ast) at South Carolina (1/21/23) Wendell Green Jr. (16 pts, 12 ast) at South Carolina (1/21/23) Wendell Green Jr. (12) at South Carolina (1/21/23) Zep Jasper (5), Walker Kessler (11) vs. LSU (1/2/2) Zep Jasper (5), Walker Kessler (5) vs. Tennessee (2/22/20) Wendell Green Jr. (25) (1/7/23-1/21/23)
J. Smith (12), W. Kessler (Six players scored in double figures (SEC) J. Smith (12), W. Kessler (Had at least 15 rebounds Had at least 15 rebounds (SEC) Had at least 20 rebounds Had at least 20 rebounds Had at least 20 pts & 20 reb Had two players with at least 10 rebounds Had at least three players with 10 rebounds Had a double-double Had a double-double before halftime Had two straight double-doubles Had three straight double-doubles Had five straight double-doubles Had five straight double-doubles Had five straight double-doubles Had two players with a double-double Had two players with a double-double Had 10 assists Had 10 assists Had 10 blocks Had five steals (SEC) Made 25-straight free throws Hit buzzer-beater shot to win a game	15), K.D. Johnson (12), A. Flanigan (10), W. Green Jr. (12), J. Williams (13) vs. Georgia (1/19/22) Johni Broome (18) vs. Georgia (2/1/23) Johni Broome (18) vs. Georgia (2/1/23) Kelvin Ardister (20) vs. Tennessee (1/4/89) Rex Frederick (25) at Ole Miss (1/6/58) Johni Broome (11), Allen Flanigan (10) at South Carolina (1/21/23) Johni Broome (11), Allen Flanigan (10) at South Carolina (1/21/23) Johni Broome (13), Quantez Robertson (10), Lucas Hargrove (10) at Virginia (12/20/08) Johni Broome (13), Quantez Robertson (10), Lucas Hargrove (10) at Virginia (12/20/08) Johni Broome (13 pts, 12 reb) vs. Georgia (2/1/23) Johni Broome (12 pts, 12 reb) at Georgia (1/4/23); (10 pts, 10 reb) vs. Arkansas (1/7/23) Johni Broome (14 pts, 11 reb) vs. Florida (12/28/22); (22 pts, 12 reb) at Georgia (1/4/23); (10 pts, 10 reb) vs. Arkansas (1/7/23); (19 pts, 11 reb) at Georgia (1/4/23); (10 pts, 10 reb) vs. Arkansas (1/7/23); (19 pts, 11 reb) at Georgia (1/4/23); Johni Broome (14 pts, 11 reb) vs. Ole Miss (3/2/88); (20 pts, 11 reb) at LSU (3/5/88); Georgia (3/11/88); (13 pts, 13 reb) vs. Bradley (3/17/88); (22 pts, 11 reb) vs. Oklahoma (3/19/88) hni Broome (27 pts, 11 reb); Wendell Green Jr. (16 pts, 12 ast) at South Carolina (1/21/23) Wendell Green Jr. (16 pts, 12 ast) at South Carolina (1/21/23) Wendell Green Jr. (12) at South Carolina (1/21/23) Douth Caromick (16) vs. CSUN (11/15/19) Devan Cambridge (5) and Jaylin Williams (5) at Georgia (1/3/21) Zep Jasper (5), Walker Kessler (11) vs. LSU (12/29/21) Zep Jasper (5), Walker Kessler (5) vs. Tennessee (2/22/20)

TEAM GAME-BY-GAME

Auburn70vs. George Mason52Auburn67vs. USF59Auburn89vs. Winthrop65Auburn72vs. Winthrop65Auburn72vs. Texas Southern56Auburn85vs. Bradley64Auburn43vs. Northwestern42Auburn65vs. Saint Louis66Auburn93vs. Colgate66Auburn73vs. Memphis82Auburn72	2 7 7 5 5 5 5 5 5 5 5 5 5 5 5 5 5 5 5 5	24-71 21-56 22-62 34-73 22-61 25-56 22-61 31-55 24-56 13-50 14-56 24-59 25-65 37-67 25-57 24-63 30-60	.338 .375 .404 .355 .466 .361 .446 .361 .564 .429 .260 .250 .407 .385 .552 .552 .439	4-25 7-20 5-25 2-14 9-23 6-21 7-27 1-11 8-17 8-24 5-21 2-24 3-16 6-21 10-22	.160 .350 .200 .143 .391 .286 .259 .091 .471 .333 .238 .083 .188 .286	18-29 3-8 20-32 13-25 12-20 15-23 15-20 11-16 15-20 8-13 12-18 12-16 14-22	.621 .375 .625 .520 .600 .652 .750 .688 .750 .615 .667 .750	22-26-48 10-27-37 15-26-41 20-23-43 25-28-53 16-17-33 12-25-37 14-20-34 8-25-33 9-17-26 13-31-44 9-27-36	16 23 22 23 18 13 21 17 19 18 18	12 9 12 7 17 9 20 8 18 18 14 7	9 19 20 17 8 11 20 20 14 15 14	14 3 11 10 7 5 14 14 14 8 6 4	10 4 7 1 11 3 8 3 5 1
Auburn67vs. USF59Auburn89vs. Winthrop65Auburn72vs. Texas Southern56Auburn85vs. Bradley64Auburn43vs. Northwestern42Auburn65vs. Saint Louis66Auburn93vs. Colgate66Auburn73vs. Memphis82Auburn72	7 7 5 2 2 5 5 5 5 5 5 5 5 5 5 5 5 5	21-52 22-62 34-73 22-61 25-56 22-61 31-55 24-56 13-50 14-56 24-59 25-65 37-67 25-57 24-63	.404 .355 .466 .361 .446 .361 .564 .429 .260 .250 .407 .385 .552 .439	5-25 2-14 9-23 6-21 7-27 1-11 8-17 8-24 5-21 2-24 3-16 6-21	.200 .143 .391 .286 .259 .091 .471 .333 .238 .083 .188 .286	20-32 13-25 12-20 15-23 15-20 11-16 15-20 8-13 12-18 12-16	.625 .520 .600 .652 .750 .688 .750 .615 .667	15-26-41 20-23-43 25-28-53 16-17-33 12-25-37 14-20-34 8-25-33 9-17-26 13-31-44	22 23 18 13 21 17 19 18 18	12 7 17 9 20 8 18 14 7	20 17 8 11 20 20 14 15	11 10 7 5 14 14 8 6	7 1 11 3 8 3 5 1
vs. USF59Auburn89vs. Winthrop69Auburn72vs. Texas Southern56Auburn89vs. Bradley64Auburn43vs. Northwestern42Auburn65vs. Saint Louis66Auburn93vs. Colgate66Auburn73vs. Memphis82Auburn72	9 5 5 6 5 4 3 2 5 <t< td=""><td>22-62 34-73 22-61 25-56 22-61 31-55 24-56 13-50 14-56 24-59 25-65 37-67 25-57 24-63</td><td>.355 .466 .361 .446 .361 .564 .429 .260 .250 .407 .385 .552 .439</td><td>2-14 9-23 6-21 7-27 1-11 8-17 8-24 5-21 2-24 3-16 6-21</td><td>.143 .391 .286 .259 .091 .471 .333 .238 .083 .188 .286</td><td>13-25 12-20 15-23 15-20 11-16 15-20 8-13 12-18 12-16</td><td>.520 .600 .652 .750 .688 .750 .615 .667</td><td>20-23-43 25-28-53 16-17-33 12-25-37 14-20-34 8-25-33 9-17-26 13-31-44</td><td>23 18 13 21 17 19 18 18</td><td>7 17 9 20 8 18 14 7</td><td>17 8 11 20 20 14 15</td><td>10 7 5 14 14 8 6</td><td>1 11 3 8 3 5 1</td></t<>	22-62 34-73 22-61 25-56 22-61 31-55 24-56 13-50 14-56 24-59 25-65 37-67 25-57 24-63	.355 .466 .361 .446 .361 .564 .429 .260 .250 .407 .385 .552 .439	2-14 9-23 6-21 7-27 1-11 8-17 8-24 5-21 2-24 3-16 6-21	.143 .391 .286 .259 .091 .471 .333 .238 .083 .188 .286	13-25 12-20 15-23 15-20 11-16 15-20 8-13 12-18 12-16	.520 .600 .652 .750 .688 .750 .615 .667	20-23-43 25-28-53 16-17-33 12-25-37 14-20-34 8-25-33 9-17-26 13-31-44	23 18 13 21 17 19 18 18	7 17 9 20 8 18 14 7	17 8 11 20 20 14 15	10 7 5 14 14 8 6	1 11 3 8 3 5 1
Auburn89vs. Winthrop65Auburn72vs. Texas Southern56Auburn85vs. Bradley64Auburn43vs. Northwestern42Auburn65vs. Saint Louis60Auburn93vs. Colgate66Auburn73vs. Memphis82Auburn72	9 5 2 6 3 2 5 4 3 2 5 0 3 6 3 6 3 2 2 3 2 2	34-73 22-61 25-56 22-61 31-55 24-56 13-50 14-56 24-59 25-65 37-67 25-57 24-63	.466 .361 .446 .361 .564 .429 .260 .250 .407 .385 .552 .439	9-23 6-21 7-27 1-11 8-17 8-24 5-21 2-24 3-16 6-21	.391 .286 .259 .091 .471 .333 .238 .083 .188 .286	12-20 15-23 15-20 11-16 15-20 8-13 12-18 12-16	.600 .652 .750 .688 .750 .615 .667	25-28-53 16-17-33 12-25-37 14-20-34 8-25-33 9-17-26 13-31-44	18 13 21 17 19 18 18	17 9 20 8 18 14 7	8 11 20 20 14 15	7 5 14 14 8 6	11 3 8 3 5 1
vs. Winthrop65Auburn72vs. Texas Southern56Auburn85vs. Bradley64Auburn43vs. Northwestern42Auburn65vs. Saint Louis60Auburn93vs. Colgate66Auburn73vs. Memphis82Auburn72	5 2 6 5 5 4 3 2 2 5 5 5 5 5 5 5 5 3 3 6 3 3 2 2 2	22-61 25-56 22-61 31-55 24-56 13-50 14-56 24-59 25-65 37-67 25-57 24-63	.361 .446 .361 .564 .429 .260 .250 .407 .385 .552 .439	6-21 7-27 1-11 8-17 8-24 5-21 2-24 3-16 6-21	.286 .259 .091 .471 .333 .238 .083 .188 .286	15-23 15-20 11-16 15-20 8-13 12-18 12-16	.652 .750 .688 .750 .615 .667	16-17-33 12-25-37 14-20-34 8-25-33 9-17-26 13-31-44	13 21 17 19 18	9 20 8 18 14 7	11 20 20 14 15	5 14 14 8 6	3 8 3 5 1
Auburn72vs. Texas Southern56Auburn85vs. Bradley64Auburn43vs. Northwestern42Auburn65vs. Saint Louis60Auburn93vs. Colgate66Auburn73vs. Memphis82Auburn72	2 5 4 3 2 5 5 5 5 5 7 3 3 6 3 2 2	25-56 22-61 31-55 24-56 13-50 14-56 24-59 25-65 37-67 25-57 24-63	.446 .361 .564 .429 .260 .250 .407 .385 .552 .439	7-27 1-11 8-17 8-24 5-21 2-24 3-16 6-21	.259 .091 .471 .333 .238 .083 .188 .286	15-20 11-16 15-20 8-13 12-18 12-16	.750 .688 .750 .615 .667	12-25-37 14-20-34 8-25-33 9-17-26 13-31-44	21 17 19 18 18	20 8 18 14 7	20 20 14 15	14 14 8 6	8 3 5 1
vs. Texas Southern56Auburn85vs. Bradley64Auburn43vs. Northwestern42Auburn65vs. Saint Louis60Auburn93vs. Colgate66Auburn73vs. Memphis82Auburn72	6 5 4 3 2 5 5 5 5 5 5 3 3 6 3 3 2 2	22-61 31-55 24-56 13-50 14-56 24-59 25-65 37-67 25-57 24-63	.361 .564 .429 .260 .250 .407 .385 .552 .439	1-11 8-17 8-24 5-21 2-24 3-16 6-21	.091 .471 .333 .238 .083 .188 .286	11-16 15-20 8-13 12-18 12-16	.688 .750 .615 .667	14-20-34 8-25-33 9-17-26 13-31-44	17 19 18 18	8 18 14 7	20 14 15	14 8 6	3 5 1
Auburn85vs. Bradley64Auburn43vs. Northwestern42Auburn65vs. Saint Louis60Auburn93vs. Colgate66Auburn73vs. Memphis82Auburn72	5 4 3 2 5 5 5 5 5 5 3 3 6 6 3 3 2 2	31-55 24-56 13-50 14-56 24-59 25-65 37-67 25-57 24-63	.564 .429 .260 .250 .407 .385 .552 .439	8-17 8-24 5-21 2-24 3-16 6-21	.471 .333 .238 .083 .188 .286	15-20 8-13 12-18 12-16	.750 .615 .667	8-25-33 9-17-26 13-31-44	19 18 18	18 14 7	14 15	8 6	5 1
vs. Bradley64Auburn43vs. Northwestern42Auburn65vs. Saint Louis60Auburn93vs. Colgate66Auburn73vs. Memphis82Auburn72	4 3 2 5 0 3 6 3 2 2	24-56 13-50 14-56 24-59 25-65 37-67 25-57 24-63	.429 .260 .250 .407 .385 .552 .439	8-24 5-21 2-24 3-16 6-21	.333 .238 .083 .188 .286	8-13 12-18 12-16	.615 .667	9-17-26 13-31-44	18 18	14 7	15	6	1
Auburn43vs. Northwestern42Auburn65vs. Saint Louis60Auburn93vs. Colgate66Auburn73vs. Memphis82Auburn72	3 2 5 0 3 6 3 2 2 2	13-50 14-56 24-59 25-65 37-67 25-57 24-63	.260 .250 .407 .385 .552 .439	5-21 2-24 3-16 6-21	.238 .083 .188 .286	12-18 12-16	.667	13-31-44	18	7			
vs. Northwestern42Auburn65vs. Saint Louis60Auburn93vs. Colgate60Auburn73vs. Memphis82Auburn72	2 5 0 3 6 3 2 2	14-56 24-59 25-65 37-67 25-57 24-63	.250 .407 .385 .552 .439	2-24 3-16 6-21	.083 .188 .286	12-16					14	1	/
Auburn65vs. Saint Louis60Auburn93vs. Colgate60Auburn73vs. Memphis82Auburn72	5 2) 3 6 3 2 2 2	24-59 25-65 37-67 25-57 24-63	.407 .385 .552 .439	3-16 6-21	.188 .286		.750	0_27.24				-	6
vs. Saint Louis60Auburn93vs. Colgate60Auburn73vs. Memphis82Auburn72	2 3 6 3 2 2 2	25-65 37-67 25-57 24-63	.385 .552 .439	6-21	.286	14-22			16	4	8	8	8
Auburn93vs. Colgate66Auburn73vs. Memphis82Auburn72	3 6 3 2 2	37-67 25-57 24-63	.552 .439				.636	7-34-41	17	10	12	6	11
vs. Colgate66Auburn73vs. Memphis82Auburn72	6 3 2 2	25-57 24-63	.439	10-22		4-14	.286	11-31-42	20	13	12	5	2
Auburn73vs. Memphis82Auburn72	3 2 2	24-63			.455	9-16	.563	13-26-39	17	14	8	10	8
vs. Memphis 82 Auburn 72	2 2		001	8-18	.444	8-19	.421	11-22-33	15	11	12	6	3
Auburn 72	2	30-60	.381	6-24	.250	19-24	.792	11-21-32	23	11	15	6	2
			.500	4-11	.364	18-25	.720	14-29-43	23	14	19	9	2
		25-49	.510	3-12	.250	19-30	.633	7-19-26	17	12	11	9	11
vs. Georgia State 64		22-58	.379	5-17	.294	15-20	.750	15-20-35	25	11	16	4	2
Auburn 71		22-47	.468	8-23	.348	19-24	.792	10-22-32	25	15	23	7	4
at USC 74		24-52	.462	4-13	.308	22-27	.815	8-11-19	15	12	12	13	1
Auburn 84	4	33-59	.559	8-17	.471	10-16	.625	11-31-42	19	22	15	9	2
at Washington 6		21-57	.368	5-20	.250	14-18	.778	6-18-24	13	7	14	8	4
Auburn 61		21-55	.382	3-14	.214	16-24	.667	17-23-40	16	16	15	8	3
vs. Florida 58		19-47	.404	3-19	.158	17-19	.895	5-23-28	18	9	12	9	6
Auburn 64		24-69	.348	6-28	.214	10-16	.625	21-23-44	20	14	11	6	4
at Georgia 76		24-53	.453	6-15	.400	22-32	.688	11-28-39	19	11	11	10	3
Auburn 72		24-55	.436	7-21	.333	17-22	.773	7-25-32	20	13	8	8	7
vs. Arkansas 59		19-56	.339	2-16	.125	19-32	.594	17-28-45	21	9	14	4	5
Auburn 82		30-61	.492	4-14	.286	18-22	.818	12-26-38	17	19	10	8	1
at Ole Miss 73		24-55	.436	9-25	.360	16-18	.889	6-22-28	17	14	11	6	8
Auburn 69		24-55	.436	11-25	.440	10-13	.769	10-22-32	22	11	20	10	1
vs. Mississippi State 63		21-56	.375	0-18	.000	21-28	.750	15-23-38	14	7	16	9	4
Auburn 67		26-59	.441	8-24	.333	7-11	.636	11-30-41	16	11	10	8	7
at LSU 49		17-58	.293	4-20	.200	11-17	.647	14-24-38	13	7	11	5	5
Auburn 81		30-60	.500	3-17	.176	18-25	.720	10-25-35	16	20	9	8	4
at South Carolina 66		20-56	.357	7-28	.250	19-24	.792	12-23-35	23	8	14	6	2
Auburn 63		21-49	.429	3-16	.188	18-24	.750	7-21-28	18	14	13	3	10
vs. Texas A&M 79		26-55	.473	7-19	.368	20-24	.833	9-24-33	18	11	9	8	1
Auburn 77		29-59	.492	6-19	.316	13-18	.722	9-22-31	21	15	13	7	3
at West Virginia 80		25-54	.463	9-20	.450	21-25	.840	8-22-30	13	16	12	9	2
Auburn 94	-	36-64	.563	9-25	.360	13-21	.619	13-24-37	16	22	5	8	3
vs. Georgia 73		23-53	.434	14-34	.412	13-19	.684	11-17-28	20	14	13	4	0
Auburn 43		13-55	.23.6	3-27	.111	14-19	.737	8-34-42	18	5	12	9	4
at Tennessee 46	5	17-63	.270	2-21	.095	10-17	58.8	15-32-47	14	11	9	5	3
Auburn													
at Texas A&M													
Auburn													
vs. Alabama													
Auburn													
vs. Missouri													
Auburn													
at Vanderbilt													
Auburn													
vs. Ole Miss													
Auburn													
at Kentucky													
Auburn													
at Alabama													
Auburn													
vs. Tennessee													

TEAM GAME-BY-GAME | SPECIALTY STATISTICS

Opponent	P.O.T.	PAINT	2ND CH PTS	FTBRK	BENCH	DUNKS	TIME LEADING	TIME TRAILING	TIME TIED
Auburn	25	32	25	5	25	1	38:50	1:10	0
vs. George Mason	9	28	10	4	21	3	1:10	38:50	0
Auburn	16	30	15	6	34	3	14:20	23:57	0
vs. USF	16	36	19	16	18	4	23:57	14:20	0
Auburn	12	50	19	17	39	3	39:14	00:26	0
vs. Winthrop	<u>13</u> 17	32	17	3	<u>35</u> 26	0	00:26	39:14	0
Auburn	25	36	4	28		5	36:28 0:53	0:53 36:28	3
vs. Texas Southern Auburn	<u>25</u> 17	<u> </u>	16 13	7	<u>16</u> 41	2 4	39:30	0:00	3
vs. Bradley	12	26	12	13	12	4	0:00	39:30	1
Auburn	9	14	10	4	23	2	26:51	7:15	4
vs. Northwestern	9	14	11	4	13	1	7:15	26:51	4
Auburn	8	36	10	10	18	2	23:43	7:23	11
vs. Saint Louis	12	32	8	11	14	2	7:23	23:43	11
Auburn	17	48	24	18	44	8	37:28	1:05	1
vs. Colgate	6	32	17	3	9	0	1:05	37:28	1
Auburn	11	24	9	18	26	3	5:49	33:05	2
vs. Memphis	19	50	11	19	19	4	33:05	5:49	2
Auburn	18	44	11	7	18	3	25:14	8:49	5
vs. Georgia State	15	28	15	8	20	1	8:49	25:14	5
Auburn	18	24	16	13	34	1	9:04	27:44	6
at USC	23	34	9	14	13	3	27:44	9:04	6
Auburn	16	48	15	12	22	7	38:43	0:00	1
at Washington	15	28	3	4	21	1	0:00	38:43	1
Auburn	13	30	12	6	12	4	20:47	12:30	10
vs. Florida	16	28	8	4	27	5	12:30	20:47	10
Auburn	11	28	19	4	18	2	00:14	38:28	1
at Georgia Auburn	10 25	<u>36</u> 32	<u>17</u> 11	<u>10</u> 5	<u>18</u> 27	<u>6</u> 3	<u>38:28</u> 39:46	00:14	0
vs. Arkansas	25 6	32 32	8	5 5	8	3 5	0:00	39:46	0
Auburn	13	46	7	11	25	5	23:00	13:54	4
at Ole Miss	9	26	10	11	27	4	13:54	23:00	4
Auburn	14	20	9	11	12	2	37:55	00:56	0
vs. Mississippi State	17	40	17	3	11	4	00:56	37:55	õ
Auburn	15	32	7	5	22	3	39:47	0:00	0
at LSU	2	20	9	3	17	0	0:00	39:47	0
Auburn	22	46	12	27	14	8	38:40	0:00	1
at South Carolina	5	20	7	9	10	1	0:00	38:40	1
Auburn	6	34	6	9	9	2	9:33	29:42	2
vs. Texas A&M	16	34	8	5	13	1	29:42	9:33	2
Auburn	13	42	10	13	22	2	0:00	38:52	0
at West Virginia	17	24	11	9	17	1	38:52	0:00	0
Auburn	20	48	12	6	31	1	37:33	1:07	2
vs. Georgia	10	18	8	9	39	0	1:07	37:33	2
Auburn	8	20	2	13	10	0	10:17	27:14	2
at Tennessee	6	20	10	0	10	0	27:14	10:17	2
Auburn									
at Texas A&M Auburn									
vs. Alabama									
Auburn									
vs. Missouri									
Auburn									
at Vanderbilt									
Auburn									
vs. Ole Miss									
Auburn									
at Kentucky									
Auburn									
at Alabama									
Auburn									
vs. Tennessee									

G | 6-0 | 185 | Jr. Atlanta, Ga. (Hargrave Military Academy (Va.))



PERSONAL

Son of Jada Johnson ... Born on May 25, 2001 ... Goes by the nickname, K.D., which is short for Kadarius ... Enrolled in the College of Liberal Arts.

CAREER HONORS

- 2022-23 Preseason All-SEC Second Team
- 2020-21 SEC All-Freshman Team
- SEC Freshman of the Week (Jan. 18, 2021)

SOPHOMORE (2021-22)

Played in all 34 games of the season with 31 starts ... Averaged 12.3 points per game, which was second most on the team ... Led the Tigers in steals (64) ... Ranked eighth in the SEC in steals (1.88) and 18th in scoring (12.3) ... Scored in double figures on 24 occasions ... Had a nine-game doubledigit scoring streak from Jan. 8 to Feb. 5 ... Scored Auburn's last five points including the go-ahead bucket in a 55-54 road win at Missouri (1/25/22) ... Made his first career start and registered a career-high 27 points versus No. 21 UConn at the Battle 4 Atlantis (11/24/21) ... Emotional leader of team ... Notched a team-high 20 points at Georgia to mark his third 20-point game of season (2/5/22) ... Knocked down 18 points on 7-of-13 shooting from the field at Tennessee (2/26/22) ... Tallied 12 of his 14 points in overtime to spark the Tigers to a big road win at Mississippi State to clinch the SEC regular-season championship title (3/2/22) ... His 12 points in overtime was the most by a Tiger since Jared Harper's 12 versus Kentucky in the 2019 NCAA Elite Eight ... Registered 10 points, a careerhigh seven assists and five rebounds in the team's NCAA Tournament first-round win over Jacksonville State (3/18/22).

CAREER SUPERLATIVES

Points: 27 vs. UConn (11/24/21) Field Goals Made: 9 at Tennessee (2/10/21), vs. Auburn (1/13/21)

Field Goals Attempted: 22 at Georgia (2/5/22) 3-Point Field Goals Made: 4 (three times) 3-Point Field Goals Attempted: 9 vs. George Mason (11/7/22) Free Throws Made: 11 vs. UConn (11/24/21) Free Throws Attempted: 16 vs. UConn (11/24/21) Rebounds: 8 at Alabama (1/11/22) Assists: 7 vs. Jacksonville State (3/18/22) Blocks: 2 vs. Auburn (1/13/21) Steals: 5 vs. UConn (11/24/21), vs. Syracuse (11/26/21) Minutes Played: 37 vs. UConn (11/24/21) Double-Figure Games: 46 20-Point Games: 7 10-Rebound Games: None 5-Steal Games: 2 Double-Doubles: None Dunks: 6

GAI	NE-B	Y-GAI	NE ST	ATIST	CS

George Mason 22 4-13 2-9 2-4 0-3-3 3 3 2 4 0 12 USF 19 0-4 0-2 0-0 1-0-1 4 0 2 1 0 0 Winthrop 19 2-6 1-3 1-1 1-3-4 2 3 1 0 16 Texas Southern 22 4-8 2-5 6-7 1-1-2 3 1 3 1 0 16 vs. Bradley 19 5-8 1-2 2-3 0-2-2 2 0 2 1 0 12 Saint Louis 24 3-7 0-2 3-4 0-1-1 1 2 1 0 0 9 Colgate 18 5-9 4-5 2-2 0-0 1 2 0 0 0 14 Georgia State DNP	Орр.	GS	Min.	FG-A	3FG-A	FT-A	O-D-T	PF	А	то	STL	BLK	PTS
Winthrop 19 2-6 1-3 1-1 1-3-4 2 3 1 0 0 6 Texas Southern 22 4-8 2-5 6-7 1-1-2 3 1 3 1 0 16 vs. Northwestern 25 2-8 1-2 2-3 0-2-2 2 0 2 1 0 13 vs. Northwestern 25 2-8 1-5 7-7 0-1-1 3 1 1 0 0 9 Colgate 18 5-9 4-5 2-2 0-0-0 1 2 0 0 0 16 vs. Memphis 25 5-15 1-7 3-4 1-1-2 2 0 3 2 0 14 Georgia State DNP	George Mason		22	4-13	2-9	2-4	0-3-3	3	3	2	4	0	12
Texas Southern 22 4-8 2-5 6-7 1-1-2 3 1 3 1 0 16 vs. Bradley 19 5-8 1-2 2-3 0-2-2 2 0 2 1 0 13 vs. Northwestern 25 2-8 1-5 7-7 0-1-1 3 1 1 1 0 0 9 Colgate 18 5-9 4-5 2-2 0-0-0 1 2 0 0 0 14 Georgia State DNP			19	0-4	0-2	0-0	1-0-1			2	1	0	0
vs. Bradley 19 5-8 1-2 2-3 0-2-2 2 0 2 1 0 13 vs. Northwestern 25 2-8 1-5 7-7 0-1-1 3 1 1 1 0 12 Saint Louis 24 3-7 0-2 3-4 0-1-1 1 2 1 0 0 9 Colgate 18 5-9 4-5 2-2 0-0-0 1 2 0 3 2 0 14 Georgia State DNP	Winthrop		19	2-6	1-3	1-1	1-3-4		3		0	0	6
vs. Northwestern 25 2-8 1-5 7-7 0-1-1 3 1 1 1 0 12 Saint Louis 24 3-7 0-2 3-4 0-1-1 1 2 1 0 0 9 Colgate 18 5-9 4-5 2-2 0-0-0 1 2 0 3 2 0 14 Georgia State DNP at USC 26 0-5 0-3 6-7 0-3-3 4 4 6 1 1 6 at Washington 14 2-4 1-1 0-0 0-1-1 3 1 0 2 5 Florida 23 2-8 0-3 4-7 0-1-1 2 3 1 0 0 8 at Georgia 18 1-5 1-2 0-0 1-1-2 2 1 1 1 0 0 8 at Georgia 18 1-5 1-2 0-0 1-1-2 2 1 1 0 1 0 4 at Georgia 18 1-5 1-2 0-0 1-1-2 2 1 1 0 1 0 4 at Georgia 18 1-5 1-2 0-0 0-1-1 2 1 0 1 0 4 at Georgia 18 1-5 1-2 0-0 0-1-1 2 1 0 1 0 4 at Georgia 18 1-5 1-2 0-0 0-1-1 2 1 0 1 0 4 at Georgia 18 1-5 1-2 0-0 0-1-1 2 1 0 1 0 4 at Georgia 18 1-5 1-2 0-0 0-1-1 2 1 0 1 0 4 at Georgia 18 1-5 1-2 0-0 0-1-1 2 1 0 1 0 5 at LSU 22 2-7 2-4 2-2 0-1-1 1 1 0 2 0 8 at S. Carolina 17 1-4 0-1 0-0 0-1-1 4 0 0 0 0 0 2 2 Texas A&M 18 2-6 0-2 1-3 1-2-3 3 1 2 3 0 10 Georgia 25 4-7 1-3 4-5 0-1-1 2 1 1 2 0 13 at Tennessee 23 2-6 0-3 6-8 0-2-2 2 0 2 0 2 0 0 10 at Texas A&M Alabama	Texas Southern	1 I		4-8							1		
Saint Louis 24 3-7 0-2 3-4 0-1-1 1 2 1 0 0 9 Colgate 18 5-9 4-5 2-2 0-0-0 1 2 0 0 0 16 vs. Memphis 25 5-15 1-7 3-4 1-1-2 2 0 3 2 0 14 Georgia State DNP at USC 26 0-5 0-3 6-7 0-3-3 4 4 6 1 1 6 at Washington 14 2-4 1-1 0-0 0-1-1 3 1 0 2 0 5 Florida 23 2-8 0-3 4-7 0-1-1 2 3 1 0 0 8 at Georgia 18 1-5 1-2 0-0 1-1-2 1 1 0 4 Arkansas 20 2-5 0-1 0-2 0-1-1 2 1 0 1 0 4 Miss. State 17 2	vs. Bradley		19	5-8	1-2	2-3	0-2-2		0	2	1	0	13
Colgate 18 5-9 4-5 2-2 0-0-0 1 2 0 0 16 vs. Memphis 25 5-15 1-7 3-4 1-1-2 2 0 3 2 0 14 Georgia State DNP	vs. Northweste	rn	25	2-8	1-5	7-7	0-1-1	3	1	1	1	0	12
vs. Memphis 25 5-15 1-7 3-4 1-1-2 2 0 3 2 0 14 Georgia State DNP 1 3-4 1-1-2 2 0 3 2 0 14 Georgia State DNP 1 0 2 0 3 4 4 6 1 1 6 at Washington 14 2-4 1-1 0-0 0-1-1 3 1 0 2 0 8 at Georgia 18 1-5 1-2 0-0 1-1-2 2 1 1 0 3 3 1 0 0 8 at Georgia 18 1-5 1-2 0-0 1-1-2 1 1 0 2 0 3 3 0 0 1 1 0 2 0 3 3 1 0 1 1 0 2 0 8 3 1<	Saint Louis		24	3-7	0-2	3-4	0-1-1	1	2	1	0	0	9
Georgia State at USC DNP at USC 26 0-5 0-3 6-7 0-3-3 4 4 6 1 1 6 at Washington 14 2-4 1-1 0-0 0-1-1 3 1 0 2 0 5 Florida 23 2-8 0-3 4-7 0-1-1 2 3 1 0 0 8 at Georgia 18 1-5 1-2 0-0 1-1-2 2 1 1 1 0 3 Arkansas 20 2-10 0-4 0-0 1-1-2 1 1 0 1 4 at Ole Miss 20 2-5 0-1 0-2 0-1-1 1 1 0 4 Miss. State 17 2-5 1-2 0-0 0 1 1 1 0 2 0 8 at LSU 22 2-7 2-4 2-2 0-1-1	Colgate		18	5-9	4-5	2-2	0-0-0						16
at USC 26 0-5 0-3 6-7 0-3-3 4 4 6 1 1 6 at Washington 14 2-4 1-1 0-0 0-1-1 3 1 0 2 0 5 Florida 23 2-8 0-3 4-7 0-1-1 2 3 1 0 0 8 at Georgia 18 1-5 1-2 0-0 1-1-2 2 1 1 0 3 Arkansas 20 2-10 0-4 0-0 1-1-2 1 1 0 4 Miss. State 17 2-5 1-2 0-0 1 0 1 0 4 Miss. State 17 2-5 1-2 0-0 0-0-0 1 0 1 0 4 Miss. State 17 2-4 2-2 0-1-1 1 1 0 2 0 8 at S. Carolina 17 1-4 0-1 0-0 0-1-1 4 0 0 0 0 <td>vs. Memphis</td> <td></td> <td>25</td> <td>5-15</td> <td>1-7</td> <td>3-4</td> <td>1-1-2</td> <td>2</td> <td>0</td> <td>3</td> <td>2</td> <td>0</td> <td>14</td>	vs. Memphis		25	5-15	1-7	3-4	1-1-2	2	0	3	2	0	14
at Washington 14 2-4 1-1 0-0 0-1-1 3 1 0 2 0 5 Florida 23 2-8 0-3 4-7 0-1-1 2 3 1 0 0 8 at Georgia 18 1-5 1-2 0-0 1-1-2 2 1 1 1 0 3 Arkansas 20 2-10 0-4 0-0 1-1-2 1 1 0 4 at Ole Miss 20 2-5 0-1 0-2 0-1-1 2 1 0 1 0 4 Miss. State 17 2-5 1-2 0-0 0-0-0 1 0 1 0 5 at S.Carolina 17 1-4 0-1 0-0 0-1-1 4 0 0 5 at West Va. 24 4-9 1-5 1-3 1-2-3 3 1 2 0 13 at Tennessee 23 2-6 0-3 6-8 0-2-2 2 0 0	Georgia State		DNP										
Florida 23 2-8 0-3 4-7 0-1-1 2 3 1 0 0 8 at Georgia 18 1-5 1-2 0-0 1-1-2 2 1 1 1 0 3 Arkansas 20 2-10 0-4 0-0 1-1-2 1 1 0 4 at Ole Miss 20 2-5 0-1 0-2 0-1-1 2 1 0 1 0 4 Miss. State 17 2-5 1-2 0-0 0-0-0 1 0 1 0 2 0 8 at SC. Carolina 17 1-4 0-1 0-0 0-1-1 4 0 0 0 2 0 8 at SC. Carolina 17 1-4 0-1 0-0 0-1-1 4 0 0 0 2 0 8 at Kenza A&M 18 2-6 0-2 1-1 2 1 1 2 0 10 Georgia 25 4-7 1-3<	at USC		26	0-5	0-3	6-7	0-3-3	4	4	6		1	6
at Georgia 18 1-5 1-2 0-0 1-1-2 2 1 1 1 0 3 Arkansas 20 2-10 0-4 0-0 1-1-2 1 1 0 1 0 4 at Ole Miss 20 2-5 0-1 0-2 0-1-1 2 1 0 1 0 4 Miss. State 17 2-5 1-2 0-0 0-0-0 1 0 1 0 5 at LSU 22 2-7 2-4 2-2 0-1-1 1 1 0 2 0 8 at S.Carolina 17 1-4 0-1 0-0 0-1-1 4 0 0 0 2 0 8 at S.Carolina 17 1-4 0-1 0-0 0-1-1 4 0 0 0 0 2 0 8 at West Va. 24 4-9 1-5 1-2-3 3 1 2 0 13 3 0 10 Georgia	at Washington		14	2-4	1-1	0-0	0-1-1			0	2	0	
Arkansas 20 2-10 0-4 0-0 1-1-2 1 1 0 1 0 4 at Ole Miss 20 2-5 0-1 0-2 0-1-1 2 1 0 1 0 4 Miss 20 2-5 0-1 0-2 0-1-1 2 1 0 1 0 4 Miss. State 17 2-5 1-2 0-0 0-0-0 1 0 1 1 0 5 at LSU 22 2-7 2-4 2-2 0-1-1 1 1 0 2 0 8 at S. Carolina 17 1-4 0-1 0-0 0-10-1 4 0 0 0 0 2 8 at S. Carolina 17 1-4 0-1 0-0 0-10-1 4 0 0 0 0 0 2 Texas A&M 18 2-6 0-2 1-1 2 1 1 2 0 13 at Tennessee 23 2-6	Florida		23	2-8	0-3	4-7	0-1-1	2	3	1	0	0	
at Ole Miss 20 2-5 0-1 0-2 0-1-1 2 1 0 1 0 4 Miss. State 17 2-5 1-2 0-0 0-0-0 1 0 1 1 0 5 at LSU 22 2-7 2-4 2-2 0-1-1 1 1 1 0 2 0 8 at S. Carolina 17 1-4 0-1 0-0 0-1-1 4 0 0 0 2 0 8 at S. Carolina 17 1-4 0-1 0-0 0-1-1 4 0 0 0 0 2 0 8 at S. Carolina 17 1-4 0-1 0-0 0-1-1 4 0 0 0 5 1 3 1 3 0 0 5 1 3 1 2 3 1 1 2 0 13 1 2 0 13 1 2 0 13 at Texas A&M 1 2 0 0	at Georgia		18	1-5	1-2		1-1-2						
Miss. State 17 2-5 1-2 0-0 0-0-0 1 0 1 1 0 5 at LSU 22 2-7 2-4 2-2 0-1-1 1 1 0 2 0 8 at S. Carolina 17 1-4 0-1 0-0 0-1-1 4 0 0 0 2 0 8 at S. Carolina 17 1-4 0-1 0-0 0-1-1 4 0 0 0 0 2 0 8 at S. Carolina 17 1-4 0-1 0-0 0-1-1 4 0 0 0 0 2 2 3 1 3 0 0 5 at West Va. 24 4-9 1-5 1-3 1-2 3 1 2 0 13 at Texas A&M Alabama Alabama Alabama -2 0 0 0 0 0 0 10 1 1 2 0 10 10 10 10 10 10 10<	Arkansas		20	2-10	0-4	0-0	1-1-2	1	1	0	1	0	4
at LSU 22 2-7 2-4 2-2 0-1-1 1 1 0 2 0 8 at S. Carolina 17 1-4 0-1 0-0 0-1-1 4 0 0 0 0 2 2 Texas A&M 18 2-6 0-2 1-1 2-1-3 3 1 3 0 0 5 at West Va. 24 4-9 1-5 1-2-3 3 1 2 3 0 10 Georgia 25 4-7 1-3 4-5 0-1-1 2 1 1 2 0 13 at Tensessee 23 2-6 0-3 6-8 0-2-2 2 0 2 0 10 at Texas A&M Alabama Nissouri 4	at Ole Miss		20	2-5	0-1	0-2	0-1-1	2	1	0	1	0	
at S. Carolina 17 1-4 0-1 0-0 0-1-1 4 0 0 0 2 Texas A&M 18 2-6 0-2 1-1 2-1-3 3 1 3 0 0 5 at West Va. 24 4-9 1-5 1-3 1-2-3 3 1 2 3 0 10 Georgia 25 4-7 1-3 4-5 0-1-1 2 1 1 2 0 13 at Tennessee 23 2-6 0-3 6-8 0-2-2 2 0 2 0 10 at Texas A&M Alabama Alabama	Miss. State		17	2-5	1-2	0-0	0-0-0	1	0	1	1	0	5
Texas A&M 18 2-6 0-2 1-1 2-1-3 3 1 3 0 0 5 at West Va. 24 4-9 1-5 1-3 1-2-3 3 1 2 3 0 10 Georgia 25 4-7 1-3 4-5 0-1-1 2 1 1 2 0 13 at Tennessee 23 2-6 0-3 6-8 0-2-2 2 0 2 0 10 Alabama Hissouri His	at LSU			2-7	2-4	2-2							
at West Va. 24 4-9 1-5 1-3 1-2-3 3 1 2 3 0 10 Georgia 25 4-7 1-3 4-5 0-1-1 2 1 1 2 0 13 at Tennessee 23 2-6 0-3 6-8 0-2-2 2 0 2 0 0 10 at Texas A&M Alabama Alabama Vanderbilt Vanderbilt <td>at S. Carolina</td> <td></td> <td>17</td> <td>1-4</td> <td>0-1</td> <td>0-0</td> <td>0-1-1</td> <td>4</td> <td>0</td> <td></td> <td>0</td> <td>0</td> <td></td>	at S. Carolina		17	1-4	0-1	0-0	0-1-1	4	0		0	0	
Georgia 25 4-7 1-3 4-5 0-1-1 2 1 1 2 0 13 at Tennessee 23 2-6 0-3 6-8 0-2-2 2 0 2 0 0 10 at Texas A&M Alabama Nissouri 4	Texas A&M		18	2-6	0-2								
at Tennessee 23 2-6 0-3 6-8 0-2-2 2 0 2 0 0 10 at Texas A&M Alabama Missouri at Vanderbilt Ole Miss at Kentucky at Alabama	at West Va.		24	4-9	1-5	1-3	1-2-3	3	1	2	3	0	10
at Texas A&M Alabama Missouri at Vanderbilt Ole Miss at Kentucky at Alabama	Georgia		25	4-7	1-3	4-5							
Alabama Missouri at Vanderbilt Ole Miss at Kentucky at Alabama	at Tennessee		23	2-6	0-3	6-8	0-2-2	2	0	2	0	0	10
Missouri at Vanderbilt Ole Miss at Kentucky at Alabama	at Texas A&M												
at Vanderbilt Ole Miss at Kentucky at Alabama	Alabama												
Ole Miss at Kentucky at Alabama	Missouri												
at Kentucky at Alabama	at Vanderbilt												
at Alabama													
Tennessee	at Alabama												
	Tennessee												

				Field G	oals	3-Poir	nt	F-Thro	ws		Rebo	unds							Sco	ring
SEASON	TEAM	GP-GS	MIN/AVG	FG-FGA	FG%	3FG-3FGA	3FG%	FT-FTA	FT%	OFF	DEF	тот	AVG	PF-FO	Α	то	BLK	STL	PTS	AVG
2020-21	UGa	16-0	362/22.6	68-161	.422	24-62	.387	56-91	.615	11	33	44	2.8	45-0	19	34	3	29	216	13.5
2021-22	AUB	34-31	941/27.7	133-345	.386	45-155	.290	106-147	.721	19	78	97	2.9	87-0	53	62	2	64	417	12.3
2022-23	AUB	22-0	467/21.2	56-159	.352	19-74	.257	50-67	.746	9	28	37	1.7	51-0	27	32	1	24	181	8.2
TOTAL FO	R AUB	56-31	1408/25.1	189-504	.375	64-229	.279	156-214	.729	28	106	134	2.4	138-0	80	94	3	88	598	10.7
тоти	AL	72-31	1769/24.6	257-665	.386	88-291	.302	212-305	.695	39	139	178	2.5	183-0	99	128	6	117	814	11.3

G | 5-11 | 175 | Jr. Detroit, Mich. (La Lumiere School (Ind.))



CAREER HONORS

- 2022-23 Preseason All-SEC Second Team
- 2022-23 Preaseason Bob Cousy Award Watch List
- 2021-22 Bob Cousy Point Guard of the Year Award Candidate
- SEC Player of the Week (Feb. 7, 2022)
- 2020-21 All-Ohio Valley Conference First Team
- 2020-21 OVC All-Newcomer Team
- 2020-21 OVC All-Tournament Team
- Five-Time OVC Freshman of the Week

SOPHOMORE (2021-22)

Played in all 34 games of the season with five starts ... Team's third-leading scorer averaging 12.0 points per game ... Dished out a team-leading 172 assists, the eighth most in a single season in program history ... Ranked No. 35 nationally and No. 3 in the SEC in assists per game (5.1) ... Also ranked in the Top 50 with a 2.26 assist-to-turnover ratio ... Was third on the team in rebounding with 3.7 per contest, while being the shortest player on team ... In SEC play, led Auburn in assists (5.4 apg) and was second in scoring (12.7 ppg) ... Averaged 12.9 ppg while coming off the bench during an 18-game stretch from Nov. 24-Feb. 1 ... Turned in 23 doubledigit efforts including two double-doubles ... Made a season-high 11 assists to along with 12 points against Georgia (1/19/22) ... Ranked second in the conference in assists (5.4), third in assist-to-turnover ratio (2.3) and fourth in free-throw percentage (.860) in conference only games ... His 98 assists in SEC play was the most by an AU player in league play over the last 22 years ... Had a 17-consecutive game streak with a 3-pointer during the season ... Registered 23 points, eight rebounds, six assists including 13 points and five boards in the second half against Alabama (2/3/22) ... Named SEC Player of the Week (2/7/22) ... Hit the game-winning layup with three seconds left in the Tigers' 74-72 road win at Georgia (2/5/22) ... Had one of his most complete games of season with 12 points, nine assists, seven rebounds and two steals in 31 minutes off the bench versus Vanderbilt (2/16/22) ... Ranked first nationally in assists off the bench with 155 and seventh in points off the bench with 335 ... In the last 22 years of Auburn Basketball, he had more bench points than any other player, passing Chuma Okeke, (255 pts, 2017-18) ... Hit 76 of his 90 free-throw attempts (.844) - the 11th-best percentage in a single season in program history ... Had three-or-more assists in 33-of-34 games ... AD Honor Roll student.

PERSONAL

Son of Wendell Green Sr. and Rhonda Dalton-Green ... Born on August 7, 2002 ... Enrolled in the College of Liberal Arts.

CAREER SUPERLATIVES

Points: 30 at Austin Peay (1/2/21)

Field Goals Made: 12 vs. Morehead State (3/5/21) Field Goals Attempted: 22 at Eastern Illinois (1/16/21) 3-Point FG Made: 5 vs. Texas A&M (3/11/12), at Austin Peay (1/2/21) 3-Point FG Attempted: 10 at Alabama (1/11/12), at Jacksonville St. (2/2/21) Free Throws Made: 12 vs. Tennessee State (2/27/21) Free Throws Attempted: 15 vs. Georgia State (12/14/22) Rebounds: 10 vs. Northwestern (11/23/22), vs. Murray State (12/22/21) Assists: 15 vs. Tennessee Tech (1/9/21) Blocks: 1 (four times) Steals: 6 at Austin Peay (1/2/21) Minutes Played: 39 at Austin Peay (1/2/21) Double-Figure Games: 60 20-Point Games: 15 10-Rebound Games: 2 10-Assist Games: 3 Double-Doubles: 4

<u>GAME-BY-GAME STATISTICS</u>

Орр.	GS	Min.	FG-A	3FG-A	FT-A	O-D-T	PF	Α	ТО	STL	BLK	PTS
George Mason	*	26	5-14	1-4	5-6	0-4-4	2	4	3	1	0	16
USF	*	23	5-11	1-5	9-11	1-3-4	2	4	3	1	0	20
Winthrop	*	22	6-10	4-6	0-0	0-4-4	0	5	0	0	0	16
Texas Southern	*	19	2-6	0-2	0-0	0-3-3	3	3	5	0	0	4
vs. Bradley	*	24	5-10	2-4	2-3	0-3-3	1	6	4	3	0	14
vs. Northwester	'n *	30	1-9	0-3	0-0	0-10-10	2	3	4	1	0	2
Saint Louis	*	33	7-14	2-6	6-8	0-4-4	2	1	3	1	0	22
Colgate	*	21	5-8	2-4	1-1	1-1-2	3	4	2	1	1	13
vs. Memphis	*	32	3-9	0-4	8-9	0-2-2	5	5	4	1	0	14
Georgia State	*	27	3-9	0-2	11-15	0-3-3	1	3	2	2	0	17
at USC	*	12	0-4	0-2	2-2	0-2-2	1	2	3	1	0	2
at Washington	*	21	2-9	1-5	6-7	0-3-3	2	4	5	1	0	11
Florida	*	27	3-8	2-4	6-8	2-3-5	2	2	3	1	0	14
at Georgia	*	25	2-12	0-6	3-3	1-2-3	1	3	4	3	0	7
Arkansas	*	28	5-8	2-4	7-9	0-3-3	1	5	3	3	0	19
at Ole Miss	*	32	5-15	2-5	11-11	2-3-5	0	7	2	3	0	23
Miss. State	*	31	4-11	2-6	7-7	0-0-0	3	3	3	4	0	17
at LSU	*	29	5-14	1-6	3-3	0-4-4	0	4	0	2	0	14
at S. Carolina	*	31	5-11	1-4	5-7	0-2-2	1	12	4	2	0	16
Texas A&M	*	33	4-10	1-4	7-9	0-1-1	4	5	4	2	0	16
at West Va.	*	29	2-10	1-5	4-4	0-2-2	2	5	4	1	0	9
Georgia	*	25	6-11	3-5	3-4	0-2-2	2	6	2	2	0	18
at Tennessee	*	33	2-10	2-9	3-5	0-7-7	1	3	3	4	0	9
at Texas A&M												
Alabama												
Missouri												
at Vanderbilt												
01.14												


Ole Miss

- at Kentucky at Alabama
- Tennessee

				Field Go	als	3-Poir	nt	F-Thro	ws		Rebo	unds							Scol	ring
SEASON	TEAM	GP-GS	MIN/AVG	FG-FGA	FG%	3FG-3FGA	3FG%	FT-FTA	FT%	OFF	DEF	тот	AVG	PF-FO	Α	то	BLK	STL	PTS	AVG
2020-21	EKU	29-25	882/30.4	158-399	.396	48-132	.364	93-121	.769	18	81	99	3.4	57-0	146	80	3	47	457	15.8
2021-22	AUB	34-5	906/26.6	136-373	.365	59-186	.317	76-90	.844	19	108	127	3.7	69-1	172	76	0	50	407	12.0
2022-23	AUB	23-23	624/27.1	87-233	.373	30-105	.286	109-132	.826	7	71	78	3.4	41-1	99	70	1	40	313	13.6
TOTAL FO	R AUB	57-28	1530/26.8	223-606	.368	89-291	.306	185-222	.833	26	179	205	3.6	110-2	271	146	1	90	720	12.6
тоти	AL .	86-53	2412/28.0	381-1005	.379	137-423	.324	278-343	.810	44	260	304	3.5	167-2	417	226	4	137	1177	13.7



F | 6-8 | 230 | Sr. Nahunta, Ga. (Brantley County HS)



CAREER HONORS

Two-Time SEC Academic Honor Roll (2020-21 and 2021-22)

JUNIOR (2021-22)

One of the team's top reserves seeing action in 31 games of the season averaging 5.6 points, 2.7 rebounds and 0.5 blocks per game ... Connected on 27-of-33 free-throw attempts (.818) ... Had six double-digit scoring efforts including a season-high 14 points against Florida (1/8/22) ... Snagged nine points and seven boards in a win over Syracuse in the Battle 4 Atlantis (11/26/21) ... Tallied 4.4 points and 2.6 rebounds per game in SEC play ... Turned in 13 points and five rebounds in 16 minutes of play in the team's first meeting with Georgia (1/19/22) ... Tied his career high with 11 rebounds in just 16 minutes versus Texas A&M (2/12/22) ... Netted eight points in just 12 minutes off the bench against Vanderbilt (2/16/22) ... Scored eight points including two 3-pointers before suffering a mouth injury early in the second half versus Jacksonville State in the NCAA First Round (3/18/22) ... Recorded a team-high 12 points on 5-of-8 shooting from the field before fouling out against Miami (Fla.) in the NCAA Second Round (3/20/22) ... Named to the SEC Academic Honor Roll.

PERSONAL

Son of Shantel Williams ... Is an only child ... Enrolled in the College of Education.

CAREER SUPERLATIVES

Points: 24 at Ole Miss (1/6/21) Field Goals Made: 9 vs. Georgia (2/2/21) Field Goals Attempted: 15 vs. Mississippi State (1/14/23) 3-Point Field Goals Made: 6 at Ole Miss (1/6/21) 3-Point Field Goals Attempted: 10 at Ole Miss (1/6/21) Free Throws Made: 8 vs. Tennessee (2/27/21) Free Throws Attempted: 10 vs. Tennessee (2/27/21) Rebounds: 11 vs. Texas A&M (2/12/22), vs. Saint Joseph's (11/26/20) Assists: 8 vs. Memphis (12/12/20) Blocks: 5 at Georgia (1/13/21) Steals: 4 vs. Texas Southern (11/18/22) Minutes Played: 37 vs. Saint Joseph's (11/26/20) Double-Figure Games: 33 20-Point Games: 4 10-Rebound Games: 3 Double-Doubles: 1 Dunks: 41

- P.P.	GS	Min.	FG-A	3FG-A	FT-A	O-D-T	PF	Α		STL E		
George Mason	*	23	2-5	0-2	3-4	2-4-6	1	1	1	3	0	7
USF	*	27	1-5	0-4	1-2	2-6-8	4	3	1	1	1	3
Winthrop	*	23	2-7	0-1	0-0	2-1-3	2	3	1	0	2	4
Texas Southern	*	25	4-8	2-5	4-6	3-5-8	1	4	2	4	2	14
vs. Bradley	*	18	4-6	2-3	1-2	1-3-4	3	3	1	0	0	11
vs. Northwestern	۱*	28	4-10	3-6	0-0	1-3-4	0	0	1	1	2	11
Saint Louis	*	32	4-9	0-1	1-3	2-5-7	3	2	2	3	1	9
Colgate		DNP										
vs. Memphis	*	20	2-6	1-1	0-0	1-4-5	3	2	1	1	0	5
Georgia State	*	27	8-11	2-3	2-2	0-8-8	0	1	0	1	3	20
at USC	*	27	3-5	1-2	1-2	1-0-1	3	1	1	0	0	8
at Washington	*	30	6-10	2-3	4-5	2-6-8	3	1	1	1	0	18
Florida	*	30	5-11	1-3	2-2	0-2-2	2	1	4	1	0	13
at Georgia	*	30	1-9	1-5	2-2	2-5-7	2	4	0	0	1	5
Arkansas	*	20	2-4	1-2	4-4	1-0-1	3	2	0	0	1	9
at Ole Miss	*	30	5-8	0-2	2-3	1-2-3	3	5	3	2	0	12
Miss. State	*	30	8-15	5-7	0-0	3-4-7	5	2	1	1	0	21
at LSU	*	32	6-13	1-4	1-1	3-4-7	2	2	2	0	3	14
at S. Carolina	*	30	5-11	0-2	2-3	4-2-6	3	1	1	1	0	12
Texas A&M	*	27	3-5	0-2	2-3	1-2-3	2	7	0	0	1	8
at West Va.	*	32	7-11	1-3	3-4	1-4-5	2	1	1	1	1	18
Georgia	*	25	2-6	0-1	0-0	2-3-5	2	4	0	0	1	4
at Tennessee	*	32	1-10	0-4	2-2	1-8-9	3	1	1	1	1	4
at Texas A&M												
Alabama												
Missouri												
at Vanderbilt												
Ole Miss												
at Kentucky												
at Alabama												

GAME-BY-GAME STATISTICS

				Field G	oals	3-Poir	nt	F-Thr	ows		Rebo	unds							Sco	ring
SEASON	TEAM	GP-GS	MIN/AVG	FG-FGA	FG%	3FG-3FGA	3FG%	FT-FTA	FT%	OFF	DEF	тот	AVG	PF-FO	Α	то	BLK	STL	PTS	AVG
2019-20	AUB	14-0	100/7.1	15-28	.536	1-9	.111	3-3	1.000	8	17	25	1.8	12-0	6	6	5	6	34	2.4
2020-21	AUB	27-27	713/26.4	116-224	.518	32-94	.340	31-49	.633	36	91	127	4.7	66-0	54	49	39	18	295	10.9
2021-22	AUB	33-0	462/14.0	72-151	.477	15-51	.294	27-33	.818	33	55	88	2.7	57-1	27	30	16	8	186	5.6
2022-23	AUB	22-22	605/27.5	85-185	.459	23-66	.348	37-50	.740	36	81	117	5.3	52-1	51	25	20	22	230	10.5
тот	AL	96-49	1879/19.6	288-588	.490	71-220	.323	98-135	.726	113	244	357	3.7	187-2	138	110	80	54	745	7.8

Tennessee

G | 6-2 | 190 | Fr. Tallahassee, Fla. (Florida State University School)



"Tre is like having another coach on the floor. He has a very high basketball IQ and is a great communicator. He brings a football toughness and mentality to the game and is a great leader." - Head Coach Bruce Pearl

HIGH SCHOOL

One of the top two-sport athletes in the Class of 2022 ... Played quarterback and defensive back for Florida State University High School in Tallahassee, Fla. ... Coached by former Heisman Trophy winner Charlie Ward ... The No. 20-ranked safety and No. 33 overall football prospect in the state of Florida ... Completed 68 percent of his passes for 1,765 yards with 15 touchdowns ... Earned Tallahassee Democrat Big Bend Offensive Player of the Year honors following the 2020 football season ... On the hardwood, averaged 11.1 points, 3.9 rebounds and 3.6 assists and led his team to a 19-2 overall record during his junior campaign ... A four-star recruit by 247 Sports and ESPN ... The No. 133 overall prospect in the nation in the 247 Sports Composite Rankings and No. 18 point guard in the country ... Named the 2022 Florida Dairy Farmers Association Player of the Year after leading the Seminoles to a state championship title as a senior ... Honored on the Class 3A All-State First Team ... Averaged 16.4 points, 5.3 rebounds, 3.7 assists and 2.4 steals per game.

CAREER SUPERLATIVES

Points: 12 at USC (12/18/22) Field Goals Made: 4 at USC (12/18/22) Field Goals Attempted: 8 at USC (12/18/22) 3-Point Field Goals Made: 2 at USC (12/18/22) 3-Point Field Goals Attempted: 4 at USC (12/18/22) Free Throws Made: 2 vs. Texas A&M (1/25/23), at USC (12/18/22) Free Throws Attempted: 3 at USC (12/18/22) Rebounds: 5 vs. Winthrop (11/15/22) Assists: 7 at Washington (12/21/22) Blocks: None Steals: 4 at USC (12/18/22) Minutes Played: 18 at Washington (12/21/22), vs. Georgia State (12/14/22) Double-Figure Games:1 20-Point Games: None 10-Rebound Games: None Double-Doubles: None Dunks:1

PERSONAL

Son of Rhodney Donaldson and Stacie Symonds ... Goes by the nickname, Tre, which is short for Rhodney Donaldson III ... Has five sisters: McKenzie Woodard, Preslee Donaldson, Jordan Rosier, Chelsey Rosier and Taylor Rosier ... His father played basketball at Troy University from 1993-97 and ranks 11th all-time in career scoring (1,363 points) for the Trojans ... His uncle, Duke Donaldson, played football at Auburn from 1984-87 and led the team in receptions his senior year ... Enjoys working out and hanging out with his teammates and friends ... Enrolled in the Harbert College of Business.

GAME-BY-GAME STATISTICS

Орр.	GS	Min.	FG-A	3FG-A	FT-A	O-D-T	PF	А	ТО	STL	BLK	PTS
George Mason		13	0-4	0-2	1-2	0-3-3	1	1	0	0	0	1
USF		10	2-3	0-1	0-0	0-2-2	1	2	0	1	0	4
Winthrop		12	2-4	0-0	1-2	0-5-5	1	1	1	2	0	5
Texas Southern		11	0-3	0-2	0-0	1-0-1	1	2	2	1	0	0
vs. Bradley		5	0-0	0-0	0-0	0-0-0	2	0	1	0	0	0
vs. Northwester	'n	3	0-0	0-0	0-0	0-0-0	0	0	1	0	0	0
Saint Louis		DNP										
Colgate		3	0-0	0-0	0-0	0-1-1	0	0	0	0	0	0
vs. Memphis		DNP										
Georgia State		18	2-3	1-1	1-2	0-2-2	3	3	1	3	0	6
at USC		16	4-8	2-4	2-3	1-1-2	5	1	2	4	0	12
at Washington		18	1-2	0-1	0-0	1-3-4	1	7	1	1	0	2
Florida		12	0-1	0-0	0-0	0-2-2	1	1	1	0	0	0
at Georgia		14	0-3	0-3	1-2	0-2-2	1	1	0	1	0	1
Arkansas		11	1-3	1-1	0-0	0-0-0	1	0	0	0	0	3
at Ole Miss		7	0-0	0-0	0-0	0-0-0	1	0	0	0	0	0
Miss. State		8	0-2	0-1	0-0	0-0-0	0	1	0	0	0	0
at LSU		10	0-1	0-1	0-0	0-4-4	0	1	0	1	0	0
at S. Carolina		9	0-1	0-1	1-2	0-1-1	2	1	1	1	0	1
Texas A&M		7	0-0	0-0	2-2	0-0-0	0	0	0	0	0	2
at West Va.		10	3-4	1-1	0-1	0-2-2	0	1	0	0	0	7
Georgia		14	1-3	1-1	0-0	0-1-1	0	5	0	0	0	3
at Tennessee		6	0-1	0-1	0-0	0-1-1	0	0	0	0	0	0
at Texas A&M												
Alabama												
Missouri												
at Vanderbilt												
Ole Miss												
at Kentucky												
at Alabama												
Tennessee												

				Field G	ioals	3-Poir	nt	F-Thr	ows	F	Rebo	unds	5						Sco	ring
SEASON	I TEAM	GP-GS	MIN/AVG	FG-FGA	FG%	3FG-3FGA	3FG%	FT-FTA	FT%	OFF	DEF	тот	AVG	PF-FO	Α	то	BLK	STL	PTS	AVG
2022-23	AUB	21-0	223/10.6	16-46	.348	6-21	.286	9-16	.563	3	30	33	1.6	21-1	28	11	0	15	47	2.2
тот	AL	21-0	223/10.6	16-46	.348	6-21	.286	9-16	.563	3	30	33	1.6	21-1	28	11	0	15	47	2.2



F | 6-10 | 235 | So. Plant City, Fla. (Morehead State)



CAREER HONORS

- 2022-23 Preseason Karl Malone Award Watch List
- Two-Time CollegeInsider.com Lou Henson All-America Team
- Two-Time NABC All-District 18 First Team (2020-21 and 2021-22)
- 2021-22 CollegeInsider.com Lefty Driesell Defensive All-American
- \cdot 2021-22 Ohio Valley Conference Defensive Player of the Year
- 2020-21 OVC Freshman of the Year
- Two-Time All-OVC First Team (2020-21 and 2021-22)
- Two-Time OVC All-Tournament Team (2020-21 and 2021-22)
- 2020-21 OVC Tournament MVP
- 2020-21 OVC All-Newcomer Team
- Two-Time OVC Player of the Week
- Nine-Time OVC Freshman of the Week
- Morehead State's single-season record holder for blocks (131)

MOREHEAD STATE (2021-22)

Named Ohio Valley Conference Defensive Player of the Year becoming only the second player in program history to earn that award ... All-OVC First Team and NABC All-District 18 First Team selection ... Lefty Driesell National Defensive Player of the Year finalist Named to the Lou Henson All-American Team and was a finalist for Lou Henson Mid-Major National Player of the Year ... Honored on the OVC All-Tournament Team ... Set the school's single-season blocked shot record with 131 ... Played in all 34 games of season averaging 28.3 minutes per game ... One of seven players in program history to have more than 500 points and 300 rebounds in one season ... Led the OVC with 358 rebounds and ranked in the Top 5 nationally in rebounds ... Finished with a .555 fieldgoal shooting percentage ... Led the OVC in blocked shots averaging 3.9 per game, which ranked No. 3 nationally ... Led the team in scoring (16.0) and rebounding (10.5) ... Finished in the Top 5 nationally with 23 doubledoubles - the second most in program history behind the school record of 28 ... Knocked down a career-high 32 points versus Murray State in the OVC Championship Game (3/5/22) ... Set a career high of 18 rebounds versus Belmont (1/20/22) ... Turned in a near triple-double performance with 19 points, 12 blocks and nine rebounds at UT Martin (2/16/22) ... COVID year as a true freshman in 2020-21.

PERSONAL

Son of John and Julie Broome ... First name, Johni, pronounced JUH-Nye (like Dye) ... Has one older brother, John Broome Jr., who played football at FIU, and one older sister, Jade'a ... Enjoys hanging out with friends, going to the beach and playing video games ... Enrolled in the College of Liberal Arts.

CAREER SUPERLATIVES

Points: 32 vs. Murray State (3/5/22) Field Goals Made: 13 vs. Murray State (3/5/22) Field Goals Attempted: 21 at Xavier (12/15/21) 3-Point FG Made: 2 at Georgia (1/4/23) 3-Point FG Att: 5 at Georgia (1/4/23) Free Throws Made: 9 vs. Presbyterian (12/6/21) Free Throws Attempted: 14 at SIUE (2/22/21) Rebounds: 18 vs. Georgia (2/1/23), vs. Belmont (1/20/22) Assists: 5 (three times) Blocks: 12 vs. UT Martin (2/16/22) Steals: 4 vs. Colgate (12/2/22) Minutes Played: 37 at Murray State (1/29/22) Double-Figure Games: 73 20-Point Games: 20 10-Rebound Games: 43 Double-Doubles: 42 Dunks: 60

GAME-BY-GAME STATISTICS

Opp.		GS	Min.	FG-A	3FG-A		O-D		PF A	то	STL	BLK	PTS
Georg	e Mason	*	24	5-11	0-		4-2	-6	_	1 1	2	4	12
USF		*	22	0-6	0-	1 3-7	2-6	-8	3	13	2	0	3
Winth	rop	*	19	9-17	0-0	0-0	8-5-	-13	2 () ()	2	5	18
Texas S	Southern		DNP										
vs. Bra	idley	*	17	5-8	0-		2-7	-9	2 2		1	3	14
vs. No	rthwestei		24	1-3	0-0		2-6		2 (1	2	5
Saint L	ouis	*	23	4-14	0-	1 3-4	2-6	-8	3 () 1	0	8	11
Colga	te	*	22	6-13	0-		2-7	-9	3 (4	2	13
vs. Me	mphis	*	23	5-9	0-0) 1-3	3-3	-6	2 () 2	0	0	11
Georg	ia State	*	27	6-8	0-0) 1-4	4-3	-7	3	12	0	4	13
at USC	2	*	30	7-8	1-	1 1-2	3-5	-8	5	1 4	0	2	16
at Was	shington	*	28	9-17	0-0	0-0	0-8	-8	3 5	53	1	1	18
Florida	а	*	27	6-13	0-0) 2-3	5-6	-11	3 4	1 1	0	1	14
at Geo	orgia	*	29	9-17	2-5	5 2-4	6-6-	-12	3 () 4	1	1	22
Arkans	sas	*	30	5-12	0-	1 0-1	1-9-	10	3 2	2 2	1	6	10
at Ole	Miss	*	30	8-13	0-0) 3-4	3-8	-11	4 3	31	1	1	19
Miss. S	State	*	24	2-5	0-	1 2-4	1-3	-4	4	1 4	2	0	6
at LSU	J	*	22	2-5	0-0	0-2	1-5	-6	3 () 3	2	2	4
at S. C	arolina	*	30	12-17	0-0) 3-3	2-9	-11	1 () 1	0	2	27
Texas	A&M	*	33	6-12	0-0) 4-7	2-5	-7	3 () 2	0	7	16
at Wes	st Va.	*	27	7-12	0-0) 1-1	1-6	-7	5 5	5 1	0	1	15
Georg	ia	*	21	8-11	0-2	2 3-3	7-11-	18	0	1 0	1	1	19
at Ten	nessee	*	31	5-13	0-	1 1-2	3-6	-9	4 () ()	2	3	11
at Texa	as A&M												
Alabar	ma												
Misso	uri												
at Van	derbilt												
Ole M	iss												
at Ken	itucky												
at Alak	bama												
Tenne	ssee												
-Thro	ws		Rebo	ounds							Sc	ori	าต
-FTA		OFF	DEF	тот		PF-FO	Α	то	BIK	STL	PTS		VG
-110	.618	91	179	270	9.0	61-0	20	57	56	18	41		13.7
-110	.010	91	1/9	270	9.0	01-0	20	57	50	10	41	4	13.7

				Field G	oals	3-Poir	nt	F-Thro	ws		Rebo	unds							Sco	ring
SEASON	TEAM	GP-GS	MIN/AVG	FG-FGA	FG%	3FG-3FGA	3FG%	FT-FTA	FT%	OFF	DEF	тот	AVG	PF-FO	Α	то	BLK	STL	PTS	AVG
2020-21	More	30-27	776/25.9	172-302	.570	0-0	.000	68-110	.618	91	179	270	9.0	61-0	20	57	56	18	412	13.7
2021-22	More	34-34	961/28.3	244-440	.555	0-5	.000	84-132	.636	112	246	358	10.5	84-1	41	81	131	24	572	16.8
2022-23	AUB	22-22	569/25.9	127-244	.520	3-16	.188	40-71	.563	64	132	196	8.9	63-2	27	40	56	23	297	13.5
TOTAL FO	R AUB	22-22	569/25.9	127-244	.520	3-16	.188	40-71	.563	64	132	196	8.9	63-2	27	40	56	23	297	13.5
тоти	AL	86-83	2306/26.8	543-986	.551	3-21	.143	192-313	.613	267	557	824	9.6	208-3	88	178	243	65	1281	14.9



F | 6-6 | 230 | Jr. West Memphis, Ark. (West Memphis HS)



SOPHOMORE (2021-22)

Saw action in 25 contests averaging 1.7 points and 1.4 rebounds per game as a reserve ... Registered a season-and career-high 16 points in the team's win over ULM (12/12/21) ... Tied his career high with six rebounds versus Yale (12/4/21) ... Played in 11 SEC games with his best outing scoring five points and four rebounds on the road at South Carolina (1/4/22) ... Tallied two points and an assist versus Vanderbilt (2/16/22) ... Nine of his 13 boards in SEC play were on the offensive end ... Played in all three postseason games against Texas A&M (3/11/22) in the SEC Tournament and Jacksonville State (3/18/22) and Miami (3/20/22) in the

PERSONAL

Son of Chris and Shirley Moore ... Goes by the nickname, CMo ... Has one brother, Alvin Hawkins ... Enjoys playing NBA 2K and riding scooters ... Enrolled in the College of Liberal Arts.

CAREER SUPERLATIVES

Points: 16 vs. ULM (11/12/21) Field Goals Made: 5 at Washington (12/21/22), vs. ULM (11/12/21) Field Goals Attempted: 9 vs. ULM (11/12/21) 3-Point Field Goals Made: 3 vs. Texas Southern (11/18/22), vs. Missouri (1/26/21) 3-Point Field Goals Attempted: 4 vs. Georgia (2/1/23), vs. Texas Southern (11/18/22) Free Throws Made: 6 vs. ULM (11/12/21) Free Throws Attempted: 6 at USC (12/18/22), vs. ULM (11/12/21) Rebounds: 7 vs. Texas Southern (11/18/22) Assists: 3 vs. Texas Southern (11/18/22) Blocks: 2 vs. Yale (12/4/21) Steals: 3 vs. Florida (12/28/22), vs. Troy (12/19/20) Minutes Played: 25 vs. Florida (12/28/22) Double-Figure Games: 5 20-Point Games: None 10-Rebound Games: None Double-Doubles: None Dunks: 8

GAME-BY-GAME STATISTICS

George Mason * 18 3-5 1-1 1-1 2-1-3 1 0 0 2 0 8 USF * 15 3-3 0-0 1-2 3-2-5 1 0 0 2 1 0 7 Winthrop * 11 1-2 0-1 2-2 2-2-4 1 0 0 0 4 Texas Southern * 22 4-7 3-4 3-3 1-6-7 2 3 2 1 1 1 1 1 1 1 1 0 0 1 2 1 1 1 2 1 1 1 1 2 1 1 1 1 1 0 0 1 1 0 0 1 2 1 1 4 1 2 3 1 1 1 1 1 1 2 1 1 1 1 1 1 1 1 1 1 1 1 1 1 1	Opp.	GS	Min.	FG-A	3FG-A	FT-A	O-D-T	PF	А	то	STL	BLK	PTS
OSF 15 3-5 0-0 1-2 2-2-3 1 0 0 0 7 Winthrop * 11 1-2 2-2 2-4 1 0 0 0 0 7 Yexas Southern * 22 4-7 3-4 3-3 1-6-7 2 3 2 1 1 14 vs. Bradley * 17 1-2 0-1 0-0 0-0-0 3 1 0 0 1 2 vs. Northwestern * 13 1-2 0-0 1-2-3 2-1-3 1 0 1 0 0 0 3 3 0 1 0 0 8 0 0 3 0 1 0 1 0 1 0 1 0 1 1 12 Georgia State * 18 2-2 0-0 0-0 0-0-0 3 2 2 1 1 4 4 15 2 0 1 0 5 3 1 10	George Mason	*	18	3-5	1-1	1-1	2-1-3	1	0	0	2	0	8
Winthop 11 1-2 0-1 2-2 2-2-4 1 0 0 0 4 Texas Southern * 22 4-7 3-4 3-3 1-6-7 2 3 2 1	USF	*	15	3-3	0-0	1-2	3-2-5	1	0	2	1	0	7
Texas Solutient 22 4-7 3-4 3-5 1-6-7 2 3 2 1	Winthrop	*	11	1-2	0-1	2-2	2-2-4	1	0	0	0	0	4
Vs. Drately 17 17-2 0-1 0-0 0-0-0 3 1 0 0 1 2 vs. Northwestern * 15 0-4 0-1 0-0 1-0-1 3 0 1 0 0 0 3 Colgate * 13 1-2 0-0 1-2 0-0-0 1 0 0 0 0 0 3 Colgate * 21 3-6 0-1 2-3 2-1-3 1 0 1 0 0 0 8 vs. Memphis * 20 3-6 2-2 4-4 2-1-3 3 0 0 1 1 0 5 Georgia State * 18 2-2 0-0 0-0 0-5 6 2-1-3 2 0 1 1 0 5 at USC 1 10 0 5 at USC 1 10 0 7 7 7 6-6 2-2 0-1 1-1-1-2 3 0 0 1 1 0 <t< td=""><td>Texas Southern</td><td>*</td><td>22</td><td>4-7</td><td>3-4</td><td>3-3</td><td>1-6-7</td><td>2</td><td>3</td><td>2</td><td>1</td><td>1</td><td>14</td></t<>	Texas Southern	*	22	4-7	3-4	3-3	1-6-7	2	3	2	1	1	14
Wa. North Western 15 0-4 0-1 0-0 1-0 1 0 1 0 12 0 1 1 0 1 1 12 0 0 0 1 1 0 1 0 1 1 12 1 0 0 0 1 1 12 1 1 12 0	vs. Bradley	*	17	1-2	0-1	0-0	0-0-0	3	1	0	0	1	2
Saint Lobis 15 12 0-0 12 0-0 1 0 1 0 0 3 Colgate * 21 3-6 0-1 2-3 2-1-3 1 0 1 0 0 0 8 vs. Memphis * 20 3-6 2-2 4-4 2-1-3 3 0 0 1 0 1 0 1 4 at USC * 19 0-1 0-0 5-6 2-1-3 2 0 1 1 12 Georgia State * 18 2-2 0-0 0-0 0-0-0 3 2 2 1 1 4 at USC * 19 0-1 0-0 5-6 2-1-3 0 0 1 1 12 5 at Washington * 17 5-6 2-2 0-1 1-1-2 3 0 0 1 1 1 1 1 1 1 1 1 1 1 0 1 1 <t< td=""><td>vs. Northweste</td><td>rn *</td><td>15</td><td>0-4</td><td>0-1</td><td>0-0</td><td>1-0-1</td><td>3</td><td>0</td><td>1</td><td>0</td><td>0</td><td>0</td></t<>	vs. Northweste	rn *	15	0-4	0-1	0-0	1-0-1	3	0	1	0	0	0
Congate 21 3-6 2-2 4-4 2-1-3 3 0 0 1 0 1 0 1 1 0 0 1 1 0 1 1 0 1 1 0 1 1 1 0 1 1 1 0 1	Saint Louis	*	13	1-2	0-0	1-2	0-0-0	1	0	0	0	0	3
Georgia State * 18 2-2 0-0 0-0 0-0-0 3 2 2 1 1 4 at USC * 19 0-1 0-0 5-6 2-1-3 2 0 1 1 0 5 at Washington * 17 5-6 2-2 0-1 1-1-2 3 0 0 1 1 12 Florida * 25 3-6 0-1 2-3 2-1-3 0 2 0 3 1 8 at Georgia * 22 3-7 0-2 1-2 2-3-5 1 1 0 0 0 7 Arkansas * 21 1-2 0-0 0-0 2-2-4 4 0 1 0 0 2 2 at Ole Miss * 2 0-1 0-0 0-0 0-0 0 1 0 0 0 0 0 1 0 0 0 0 0 1 0 0 0 0 <	Colgate	*	21	3-6	0-1	2-3	2-1-3		0	1	0	0	8
Georgia State 18 222 0-0 0-0 0-0 0-0 3 2 1 1 1 4 at USC * 19 0-1 0-0 5-6 2-1-3 2 0 1 1 1 0 5 at Washington * 17 5-6 2-2 0-1 1-1-2 3 0 0 1 1 12 Florida * 25 3-6 0-1 2-3 2-1-3 0 2 0 3 1 8 at Georgia * 22 3-7 0-2 1-2 2-3-5 1 1 0 0 0 7 Arkansas * 21 1-2 0-0 0-0 0-0 1 0 0 0 2 2 3 1 0 0 0 2 2 0 1 0 0 0 2 2 0 1 0 0 0 0 1 0 0 0 0 0 0 0<	vs. Memphis	*	20	3-6	2-2	4-4	2-1-3	3	0	0	1	0	12
at Washington * 17 5-6 2-2 0-1 1-1-2 3 0 0 1 1 1 12 Florida * 25 3-6 0-1 2-3 2-1-3 0 2 0 3 1 8 at Georgia * 22 3-7 0-2 1-2 2-3-5 1 1 0 0 0 7 Arkansas * 21 1-2 0-0 0-0 2-2-4 4 0 1 0 0 2 a at Ole Miss * 2 0-1 0-0 0-0 0-0 1 0 0 1 0 0 Miss. State DNP at LSU DNP at S. Carolina DNP Texas A&M 12 0-0 0-0 0-0 0-0 1-1 1 0 1 0 0 0 at West Va. 8 0-0 0-0 0-0 2-0-2 1 0 1 0 1 0 Georgia 13 2-5 1-4 0-0 0-0-0 2 1 0 0 0 5 at Tennessee 11 0-1 0-1 0-0 0-1-1 2 0 1 1 0 0 at Texas A&M Alabama Missouri at Kentucky at Alabama												1	
at Washington 17 3-6 0-1 1-1-2 3 0 0 1 1 12 Florida * 25 3-6 0-1 2-3 2-1-3 0 2 0 3 1 8 at Georgia * 22 3-7 0-2 1-2 2-3-5 1 1 0 0 0 7 Arkansas * 21 1-2 0-0 0-0 2-2-4 4 0 1 0 0 2 2 at Ole Miss * 2 0-1 0-0 0-0 0-0-0 1 0 0 1 0 0 2 at Ole Miss * 2 0-1 0-0 0-0 0-0-0 1 0 1 0 0 0 0 0 Miss State DNP - - 0 0 0 0 0 0 0 0 0 0 0 0 0 0 0 1 0 1 0 0 0 <td>at USC</td> <td></td> <td></td> <td>0-1</td> <td>0-0</td> <td>5-6</td> <td></td> <td>_</td> <td>0</td> <td>1</td> <td>1</td> <td>0</td> <td>-</td>	at USC			0-1	0-0	5-6		_	0	1	1	0	-
Florida 25 3-6 0-1 2-3 2-1-3 0 2 0 3 1 0 a at Georgia * 22 3-7 0-2 1-2 2-3-5 1 1 0 0 0 7 Arkansas * 21 1-2 0-0 0-0 2-2-4 4 0 1 0 0 2 at Ole Miss * 2 0-1 0-0 0-0 0-0-0 1 0 0 1 0 0 2 at Ole Miss * 2 0-1 0-0 0-0 0-0-0 1 0 0 1 0 0 0 Miss.State DNP at S.Carolina DNP 3 0 1 0 0 0 1 0 0 0	at Washington							-	~	-		1	
ar Georgia 12 3-7 0-2 1-2 2-3-5 1 1 1 0 0 7 Arkansas * 2 0-1 0-0 0-2 2-2-4 4 0 1 0 0 2 1 1 1 0 0 2 1 1 1 0 0 2 1 1 1 0 0 2 1 1 1 0 0 2 1 1 1 0 0 1 0 0 1 0 0 1 0 0 1 0 0 0 1 0 0 0 1 0 <td>Florida</td> <td></td> <td></td> <td>3-6</td> <td></td> <td></td> <td>2-1-3</td> <td>0</td> <td>2</td> <td>0</td> <td>-</td> <td>1</td> <td>8</td>	Florida			3-6			2-1-3	0	2	0	-	1	8
at Ole Miss * 2 0-1 0-0 0-0 0-0-0 1 0 0 1 0 0 Miss. State DNP at LSU DNP 0<									1	0	-	0	
at Ole Miss 2 0-1 0-0 0-0 0-0 0-1 0 1 0 0 1 0 0 1 0 0 1 0 0 1 0 0 1 0 0 1 0 0 1 0 0 0 1 1 0 1 0 1 0 1 0 1 0 1 0 1 0 1 0 1 0 1 0 1 0 1 0 1 0 1 0 1 0 1 0 1 0 1 0 0 0 3 3 2 5 1-4 0-0 0-0-0 2 1 0 0 0 5 3 4 1 0 0 0 3 3 3 2 5 1-4 0-0 0-0-1-1 2 0 1 1 0 0 0 3 3 3 3 3 3 3 3 3 3 3 <td></td> <td></td> <td></td> <td></td> <td></td> <td></td> <td> ·</td> <td></td> <td>-</td> <td></td> <td>-</td> <td></td> <td>_</td>							·		-		-		_
at LSU DNP at S. Carolina DNP Texas A&M 12 0-0 0-0 0-1-1 1 0 1 0 0 at West Va. 8 0-0 0-0 2-0-2 1 0 1 0 1 0 1 0 1 0 0 0 Georgia 13 2-5 1-4 0-0 0-0-0 2 1 0 0 0 5 at Tenassee 11 0-1 0-1 0-0 0-1-1 2 0 1 1 0 0 Alabama Missouri at Kentucky at Kentucky at Kahama ist Kentucky		*		0-1	0-0	0-0	0-0-0	1	0	0	1	0	0
at S. Carolina DNP Texas A&M 12 0-0 0-0 0-1-1 1 0 1 0 0 0 at West Va. 8 0-0 0-0 0-0 2-0-2 1 0 0 0 5 3 1 0 0 0 1 1 0 0 1 1 0 0 1 1 0 0 1 1 0 0 1 1 0 0 1 1 0 0 1 1 0 0 1 1 0 0 1													
Texas A&M 12 0-0 0-0 0-1-1 1 0 1 0 0 0 at West Va. 8 0-0 0-0 0-0 2-0-2 1 0 0 0 5 3 3 3 2 5 1-4 0-0 0-0-0 2 1 0 0 0 3													
at West Va. 8 0-0 0-0 2-0-2 1 0 1 0 Georgia 13 2-5 1-4 0-0 0-0-0 2 1 0 0 5 at Tennessee 11 0-1 0-1 0-0 0-1-1 2 0 1 1 0 0 at Texas A&M Alabama Missouri at Vanderbilt 0 0 1 0 0 0 1 0 0 0 1 0 0 0 5 1 0 0 0 5 1 0 0 0 5 3 1 0 0 0 5 3 1 0 0 0 5 3 1 0 0 0 3													
Georgia 13 2-5 1-4 0-0 0-0-0 2 1 0 0 5 at Tennessee 11 0-1 0-1 0-0 0-1-1 2 0 1 1 0 0 at Texas A&M Alabama Missouri 4 Vanderbilt 0 0 5 4 Texas A&M 4 Vanderbilt 0 0 1 1 0 0 1 1 0 0 1 1 0 0 1 1 0 0 1 1 0 0 1 1 0 0 1 1 0 0 1 1 0 0 1 1 0 0 1 1 0 0 1 1 0 0 1 1 0 0 1 1 0 0 1 1 0 0 1 1 0 0 1 1 0							0.1.1		~		-	-	-
at Tennessee 11 0-1 0-1 0-0 0-1-1 2 0 1 1 0 0 at Texas A&M Alabama Missouri at Vanderbilt Ole Miss at Kentucky at Alabama			-						-		-		-
at Texas A&M Alabama Missouri at Vanderbilt Ole Miss at Kentucky at Alabama	0							_					
Alabama Missouri at Vanderbilt Ole Miss at Kentucky at Alabama			11	0-1	0-1	0-0	0-1-1	2	0	1	1	0	0
Missouri at Vanderbilt Ole Miss at Kentucky at Alabama													
at Vanderbilt Ole Miss at Kentucky at Alabama													
Ole Miss at Kentucky at Alabama													
at Kentucky at Alabama													
at Alabama													
Tennessee													
	Tennessee												

				Field G	oals	3-Poii	nt	F-Thr	ows		Rebo	ounds	5						Sco	ring
SEASON	TEAM	GP-GS	MIN/AVG	FG-FGA	FG%	3FG-3FGA	3FG%	FT-FTA	FT%	OFF	DEF	тот	AVG	PF-FO	Α	то	BLK	STL	PTS	AVG
2020-21	AUB	25-0	281/11.3	27-48	.563	6-15	.400	11-19	.579	28	23	51	2.0	28-0	12	18	6	8	71	2.8
2021-22	AUB	25-0	185/7.4	16-37	.432	0-5	.000	10-15	.667	20	15	35	1.4	19-0	6	15	4	8	42	1.7
2022-23	AUB	20-16	326/16.3	35-68	.515	9-21	.429	22-29	.759	24	23	47	2.4	36-0	10	13	6	13	101	5.1
тот	TOTAL 70-16 793/11			78-153	.510	15-41	.366	43-63	.683	72	61	133	1.9	83-0	28	46	16	29	214	3.1

CHANCE WEST G | 6-6 | 190 | Fr. Harrisburg, Pa. (AZ Compass Prep School [Ariz.])



"Chance is a long, active defender with a really high basketball IQ. He can get downhill and score through traffic, but is a really willing passer. Chance has tremendous upside and wants to be great." - Head Coach **Bruce Pearl**

HIGH SCHOOL

A consensus four-star prospect ranked No. 26 overall by Rivals, No. by ESPN and No. 38 by 247Sports ... Averaged 13.8 points, 3.4 rebound 3.3 assists and 1.3 steals for No. 3 nationally-ranked AZ Compass Pre School in Phoenix, Ariz. ... Led the Dragons to the quarterfinals of the GEICO High School Nationals ... Transferred from Sierra Canyon Scho in Chatsworth, Calif., where he averaged 14.2 points per game as a juni-... Previously began his career at Trinity High School in Camp Hill, Penn. Averaged 24.1 points, 5.3 rebounds and 3.1 assists per game and earned Class 3A Player of the Year honors during his sophomore campaign Surpassed 1,000 career points in just two seasons at Trinity, leading th Shamrocks to a 22-3 overall record as a freshman ... One of 50 high scho players nationally to be named to the 2022 Jersey Mike's Naismith Hig School Trophy Boys Watch List ... Received an invitation to play for the USA Basketball Junior National Team.

PERSONAL

Son of Ersell Westry and Carolyn Wallace ... Has four siblings: China, Coc Chakka and Trenton ... Enjoys cooking, fashion and music ... Enrolled the College of Liberal Arts.

CAREER SUPERLATIVES

Points: 8 vs. Colgate (12/2/22) Field Goals Made: 4 vs. Colgate (12/2/22) Field Goals Attempted: 10 vs. Colgate (12/2/22) 3-Point Field Goals Made: None 3-Point Field Goals Attempted: 3 vs. Memphis (12/10/22), Colgate (12/2/22) Free Throws Made: 1 (three times) FT Attempted: 2 vs. Northwestern (11/23/22) Rebounds: 2 vs. Colgate (12/2/22), vs. Winthrop (11/15/22) Assists: 3 vs. Memphis (12/10/22), vs. Texas Southern (11/18/22) Blocks: 1 vs. Colgate (12/2/22), vs. Texas Southern (11/18/22) Steals: 3 vs. Texas Southern (11/18/22) Minutes Played: 17 vs. Colgate (12/2/22), vs. Bradley (11/22/22) Double-Figure Games: None 20-Point Games: None 10-Rebound Games: None Double-Doubles: None Dunks: 1

Opp.		Min.	FG-A	3FG-A	FT-A	O-D-T	PF	Α	TO	STL E	BLK	PTS
George Mason		DNP										
USF		DNP										
Winthrop		16	2-6	0-2	1-1	0-2-2	3	2	2	0	0	5
Texas Southerr	1	16	2-5	0-2	1-1	0-0-0	1	3	1	3	1	5
vs. Bradley		17	2-4	0-1	0-1	0-0-0	3	1	0	2	0	5
vs. Northweste	rn	10	0-3	0-2	0-2	0-0-0	2	0	0	0	0	0
Saint Louis		7	1-1	0-0	0-1	0-1-1	1	0	0	0	0	2
Colgate		17	4-10	0-3	0-1	2-0-2	3	2	1	2	1	8
vs. Memphis		8	0-5	0-3	0-0	0-0-0	3	3	3	0	0	0
Georgia State		7	0-3	0-1	0-0	1-0-1	0	0	0	1	0	0
at USC		1	0-0	0-0	0-0	0-1-1	0	0	2	0	0	0
at Washington		1	1-1	0-0	0-0	1-0-1	0	0	0	0	0	2
Florida		DNP										
at Georgia		1	0-0	0-0	0-0	0-0-0	1	0	0	0	0	0
Arkansas		DNP										
at Ole Miss		DNP										
Miss. State		DNP										
at LSU		DNP										
at S. Carolina		DNP										
Texas A&M		DNP										
at West Va.		DNP										
Georgia		DNP										
at Tennessee		DNP										
at Texas A&M												
Alabama												
Missouri												
at Vanderbilt												
	George Mason USF Winthrop Texas Southerr vs. Bradley vs. Northweste Saint Louis Colgate vs. Memphis Georgia State at USC at Washington Florida at Georgia Arkansas at Ole Miss Miss. State at LSU at S. Carolina Texas A&M at West Va. Georgia at Tennessee at Texas A&M Alabama Missouri	George Mason USF Winthrop Texas Southern vs. Bradley vs. Northwestern Saint Louis Colgate vs. Memphis Georgia State at USC at Washington Florida at Georgia Arkansas at Ole Miss Miss. State at LSU at S. Carolina Texas A&M at West Va. Georgia at Tennessee at Texas A&M Alabama Missouri	George MasonDNPUSFDNPWinthrop16Texas Southern10Saint Louis7Colgate17vs. Northwestern10Saint Louis7Colgate17vs. Memphis8Georgia State7at USC1at Washington1FloridaDNPat Georgia1ArkansasDNPat Ole MissDNPat LSUDNPat LSUDNPat West Va.DNPat West Va.DNPat Texas A&MAlabamaMissouriHissouri	George MasonDNPUSFDNPWinthrop162-6Texas Southern162-5vs. Bradley172-4vs. Northwestern100-3Saint Louis71-1Colgate174-10vs. Memphis80-5Georgia State70-3at USC10-0at Washington11-1FloridaDNPat Georgia10-0ArkansasDNPat Ole MissDNPat LSUDNPat LSUDNPat West Va.DNPat West Va.DNPat TennesseeDNPat TennesseeDNPAlabamaMissouri	George Mason DNP USF DNP Winthrop 16 2-6 0-2 Texas Southern 16 2-5 0-2 vs. Bradley 17 2-4 0-1 vs. Northwestern 10 0-3 0-2 Saint Louis 7 1-1 0-0 Colgate 17 4-10 0-3 ys. Memphis 8 0-5 0-3 Georgia State 7 0-3 0-1 at USC 1 0-0 0-0 at Washington 1 1-1 0-0 Florida DNP 4 at Georgia 1 0-0 0-0 Arkansas DNP at State DNP at LSU DNP at LSU DNP at West Va. DNP at West Va. DNP	George Mason DNP USF DNP Winthrop 16 2-6 0-2 1-1 Texas Southern 16 2-5 0-2 1-1 rexas Southern 10 0-3 0-2 0-2 Saint Louis 7 1-1 0-0 0-1 Colgate 17 4-10 0-3 0-2 Saint Louis 7 1-1 0-0 0-1 Colgate 17 4-10 0-3 0-1 Colgate 17 4-10 0-3 0-1 Colgate 17 4-10 0-3 0-1 Scorgia State 7 0-3 0-1 0-0 dt USC 1 0-0 0-0 0-0 at USC 1 0-0 0-0 0-0 Arkansas DNP 4 16 At Scorolina DNP 4 At Sub Va. DNP	George Mason USF DNP USF DNP Winthrop 16 2-6 0-2 1-1 0-2-2 Texas Southern 16 2-5 0-2 1-1 0-0-0 vs. Bradley 17 2-4 0-1 0-1 0-0-0 Southern 10 0-3 0-2 0-2 0-0 Saint Louis 7 1-1 0-0 0-1 0-11 Colgate 17 4-10 0-3 0-1 2-0-2 vs. Memphis 8 0-5 0-3 0-0 0-0-0 Georgia State 7 0-3 0-1 0-0 1-0-1 at USC 1 0-0 0-0 0-0 1-0-1 at Georgia 1 1-1 0-0 0-0 1-0-1 at Georgia 1 0-0 0-0 0-0 0-0 At Georgia 1 0-0 0-0 0-0 0-0 At Georgia DNP at LSU	George Mason DNP USF DNP Winthrop 16 2-6 0-2 1-1 0-2-2 3 Texas Southern 16 2-5 0-2 1-1 0-0-0 1 vs. Bradley 17 2-4 0-1 0-1 0-0-0 3 vs. Northwestern 10 0-3 0-2 0-2 0-0-0 2 Saint Louis 7 1-1 0-0 0-1 0-1-1 1 Colgate 17 4-10 0-3 0-1 2-0-2 3 vs. Memphis 8 0-5 0-3 0-0 0-0-0 3 Georgia State 7 0-3 0-1 0-0 1-0-1 0 at USC 1 0-0 0-0 0-0 1-0-1 0 at Georgia DNP 1-11 0-0 0-0 1-0-1 0 at Georgia DNP 1-1-1 0 <td>George Mason USF DNP Winthrop 16 2-6 0-2 1-1 0-2-2 3 2 Texas Southern 16 2-5 0-2 1-1 0-0-0 1 3 vs. Bradley 17 2-4 0-1 0-1 0-0-0 3 1 vs. Northwestern 10 0-3 0-2 0-2 0-0-0 2 0 Saint Louis 7 1-1 0-0 0-1 0-1-1 1 0 Colgate 17 4-10 0-3 0-1 2-0-2 3 2 vs. Memphis 8 0-5 0-3 0-0 0-0-0 3 3 Georgia State 7 0-3 0-1 0-0 1-0-1 0 0 at USC 1 0-0 0-0 0-0 1-0-1 0 0 at Georgia DNP 1-1 0-0 0-0 0-0 0-0-0 1 0 Arkansas</td> <td>George Mason USF DNP Winthrop 16 2-6 0-2 1-1 0-2-2 3 2 2 Texas Southern 16 2-5 0-2 1-1 0-0-0 1 3 1 0 vs. Bradley 17 2-4 0-1 0-1 0-0-0 3 1 0 Sint Louis 7 1-1 0-0 0-1 0-1 1 0 0 Southern 10 0-3 0-2 0-2 0-0-0 2 0 0 Southern 10 0-3 0-2 0-2 0-0-0 3 1 0 0 Southern 10 0-3 0-2 0-2 0</td> <td>Carbon USF DNP USF DNP Winthrop 16 2-6 0-2 1-1 0-2-2 3 2 2 0 Texas Southern 16 2-5 0-2 1-1 0-0-0 1 3 1 0 2 0 1 1 0 0 0 0 1</td> <td>George Mason USF DNP Winthrop 16 2-6 0-2 1-1 0-2-2 3 2 2 0 0 Texas Southern 16 2-5 0-2 1-1 0-0-0 3 1 0 2 0 0 Vs. Bradley 17 2-4 0-1 0-1 0-0-0 3 1 0 2 0</td>	George Mason USF DNP Winthrop 16 2-6 0-2 1-1 0-2-2 3 2 Texas Southern 16 2-5 0-2 1-1 0-0-0 1 3 vs. Bradley 17 2-4 0-1 0-1 0-0-0 3 1 vs. Northwestern 10 0-3 0-2 0-2 0-0-0 2 0 Saint Louis 7 1-1 0-0 0-1 0-1-1 1 0 Colgate 17 4-10 0-3 0-1 2-0-2 3 2 vs. Memphis 8 0-5 0-3 0-0 0-0-0 3 3 Georgia State 7 0-3 0-1 0-0 1-0-1 0 0 at USC 1 0-0 0-0 0-0 1-0-1 0 0 at Georgia DNP 1-1 0-0 0-0 0-0 0-0-0 1 0 Arkansas	George Mason USF DNP Winthrop 16 2-6 0-2 1-1 0-2-2 3 2 2 Texas Southern 16 2-5 0-2 1-1 0-0-0 1 3 1 0 vs. Bradley 17 2-4 0-1 0-1 0-0-0 3 1 0 Sint Louis 7 1-1 0-0 0-1 0-1 1 0 0 Southern 10 0-3 0-2 0-2 0-0-0 2 0 0 Southern 10 0-3 0-2 0-2 0-0-0 3 1 0 0 Southern 10 0-3 0-2 0-2 0	Carbon USF DNP USF DNP Winthrop 16 2-6 0-2 1-1 0-2-2 3 2 2 0 Texas Southern 16 2-5 0-2 1-1 0-0-0 1 3 1 0 2 0 1 1 0 0 0 0 1	George Mason USF DNP Winthrop 16 2-6 0-2 1-1 0-2-2 3 2 2 0 0 Texas Southern 16 2-5 0-2 1-1 0-0-0 3 1 0 2 0 0 Vs. Bradley 17 2-4 0-1 0-1 0-0-0 3 1 0 2 0

			Field G	Goals	3-Poi	nt	F-Thr	ows	F	Rebo	unds						Scori	ng
SEASON TEA	AM GP-GS	MIN/AVG	FG-FGA	FG%	3FG-3FGA	3FG%	FT-FTA	FT%	OFF	DEF	TOT AVG	PF-FO	Α	TO I	BLK	STL	PTS A	VG
2022-23 AU	JB 11-0	105/9.5	12-38	.316	0-14	.000	3-7	.429	4	4	8 0.7	17-0	11	9	2	8	27	2.5
TOTAL	11-0	105/9.5	12-38	.316	0-14	.000	3-7	.429	4	4	8 0.7	17-0	11	9	2	8	27 2	2.5

Ole Miss

at Kentucky at Alabama Tennessee



G | 6-1 | 190 | Gr. Augusta, Ga. (College of Charleston)



... Registered 11 points on 3-of-4 shooting from three with three assists, three rebounds and two steals in an overtime win at Mississippi State (3/2/22) ... Tallied six points and four assists against Jacksonville State in the NCAA First Round (3/18/22).

PERSONAL

Son of William and Sandra Jasper ... Goes by the nickname, Zep, which is short for Zephaniah ... Has one brother, Vonte, and one sister, Latoya ... Nicknamed the "Honey Badger" for his on-ball defense ... Graduated from College of Charleston in Summer of 2021 with a bachelor's degree in general studies with minors in leadership, change and social responsibility and coaching ... Enrolled in the College of Liberal Arts.

GAME-BY-GAME STATISTICS

Opp.	GS	Min.	FG-A	3FG-A	FT-A	O-D-T	PF	А	ТО	STL E	BLK	PTS
George Mason	*	16	1-7	0-2	0-0	1-0-1	2	0	0	1	0	2
USF	*	23	0-4	0-3	0-0	0-0-0	2	0	0	3	0	0
Winthrop	*	18	3-6	2-4	0-0	1-0-1	3	0	1	0	0	8
Texas Southern	*	16	4-7	0-2	0-1	0-0-0	1	1	0	0	0	8
vs. Bradley	*	16	1-1	1-1	0-0	0-0-0	1	0	1	0	0	3
vs. Northwester	rn *	15	0-2	0-1	2-3	0-1-1	1	0	1	0	0	2
Saint Louis	*	16	1-2	0-1	0-0	0-0-0	1	1	0	1	0	2
Colgate	*	19	1-3	1-2	0-0	1-1-2	0	0	0	0	0	3
vs. Memphis	*	15	2-4	1-3	0-0	1-2-3	1	0	0	0	0	5
Georgia State	*	20	0-3	0-3	0-0	0-0-0	1	1	0	0	0	0
at USC	*	24	2-5	2-4	0-0	0-2-2	2	0	0	0	0	6
at Washington	*	19	1-2	1-2	0-0	0-1-1	0	1	0	1	0	3
Florida	*	16	0-2	0-2	0-0	0-0-0	2	1	0	3	0	0
at Georgia	*	18	2-3	1-2	0-1	2-0-2	5	2	0	0	0	5
Arkansas	*	20	2-5	0-2	1-2	0-1-1	4	1	0	1	0	5
at Ole Miss	*	19	1-2	1-2	0-0	0-1-1	3	1	1	0	0	3
Miss. State	*	23	1-4	1-3	0-0	0-2-2	1	0	0	0	0	3
at LSU	*	18	2-4	1-2	0-0	2-0-2	0	1	1	0	0	5
at S. Carolina	*	22	0-1	0-1	4-4	0-1-1	0	1	0	1	0	4
Texas A&M	*	21	2-4	2-4	0-0	0-1-1	2	0	0	0	0	6
at West Va.	*	16	0-1	0-0	0-0	0-0-0	0	0	0	1	0	0
Georgia	*	13	0-3	0-2	0-0	0-0-0	1	0	0	0	0	0
at Tennessee	*	16	0-1	0-1	0-0	0-0-0	2	0	0	0	0	0
at Texas A&M												
Alabama												
Missouri												
at Vanderbilt												
Ole Miss												
at Kentucky												
at Alabama												
Tennessee												

				Field G	oals	3-Poir	nt	F-Thro	ws		Rebo	unds							Sco	ring
SEASON	TEAM	GP-GS	MIN/AVG	FG-FGA	FG%	3FG-3FGA	3FG%	FT-FTA	FT%	OFF	DEF	тот	AVG	PF-FO	Α	то	BLK	STL	PTS	AVG
2018-19	CC	33-14	836/25.3	55-139	.396	36-90	.400	32-42	.762	12	59	71	2.2	60-0	42	25	1	24	178	5.4
2019-20	CC	31-30	943/30.4	76-189	.402	36-99	.364	49-55	.891	15	38	53	1.7	64-1	53	26	1	28	237	7.6
2020-21	CC	19-19	623/32.8	108-247	.437	38-110	.345	42-48	.875	15	56	71	3.7	40-1	50	25	2	15	296	15.6
2021-22	AUB	32-32	736/23.0	51-145	.352	26-71	.366	34-42	.810	13	27	40	1.3	58-0	68	25	2	23	162	5.1
2022-23	AUB	23-23	427/18.6	26-76	.342	14-49	.286	7-11	.636	8	13	21	0.9	35-1	11	5	0	12	73	3.2
TOTAL FO	R AUB	55-55	1163/21.1	77-221	.348	40-120	.333	41-53	.774	21	40	61	1.1	93-1	79	30	2	35	235	4.3
тоти	AL .	138-118	3565/25.8	316-796	.397	150-419	.358	164-198	.828	63	193	256	1.9	257-3	224	106	6	102	946	6.9

CAREER HONORS

- 2020-21 All-Colonial Athletic Association Second Team
- 2020-21 CAA All-Defensive Team
- 2020-21 NABC All-District 10 Second Team
- CAA Player of the Week (Feb. 8, 2021)

SENIOR (2021-22)

One of the top on-ball defenders in the country ... Played and started in 32 games of the season averaging 5.1 points per game ... Shot .810 percent from the free throw line (34-42) and was tied for second on the team in assists per game (2.1) ... Had a team-best 2.72 assist-to-turnover ratio and led the nation in the category during the season ... Had no turnovers in 14 contests ... Committed just 25 turnovers in 736 minutes, which is one turnover every 29.4 minutes ... Missed two games during conference play due to a non-COVID illness ... Returned to the starting lineup against Texas A&M (2/12/22) ... Recorded double figures in five games including 13 points in road wins at South Florida (11/19/21) and at South Carolina (1/4/22) ... Equaled his career high dishing out six assists versus ULM (11/12/21) and Loyola Chicago (11/25/21) at the Battle 4 Atlantis ... Turned in six points, five steals and five assists in a win over Nebraska (12/11/22) ... Poured in nine points along with three rebounds and two steals versus Oklahoma in the Big 12/SEC Challenge (1/29/22) ... Had a streak of eightconsecutive SEC games without a turnover ... Scored a season-high 15 points on 4-of-5 shooting from long range against Ole Miss (2/23/22)

CAREER SUPERLATIVES

Points: 38 vs. Columbus State (2/20/21) Field Goals Made: 13 vs. Columbus State (2/20/21) Field Goals Attempted: 21 vs. Drexel (3/7/21) 3-Point FG Made: 5 vs. Drexel (3/7/21), vs. Limestone (11/28/20) 3-Point Field Goals Attempted: 10 vs. Drexel (3/7/21) Free Throws Made: 10 vs. Towson (1/2/20) Free Throws Attempted: 10 vs. Towson (1/2/20) Rebounds: 7 vs. Towson (2/7/21), at Towson (2/1/20) Assists: 6 (three times) Blocks: 1 (six times) Steals: 5 vs. Nebraska (12/11/21) Minutes Played: 42 vs. Columbus State (2/20/21) Double-Figure Games: 40 30-Point Games: 1 20-Point Games: 4 10-Rebound Games: None 10-Assist Games: None Double-Doubles: None Dunks: 1



G | 6-5 | 200 | Jr. Birmingham, Ala. (Mountain Brook HS)



GAME-BY-GAME STATISTICS

CAREER HONORS

• 2021-22 SEC Academic Honor Roll

SOPHOMORE (2021-22)

Member of the scout team ... Played in four games of the season including minutes against Nebraska (12/11/21) ... Made his collegiate debut grabbing one rebound versus UCF (12/1/21) ... Brought down a career-high two boards and went to the free throw line against Yale (12/4/21) ... Scored his first career points against rival Alabama (2/1/22) ... AD Honor Roll student ... Named to the SEC Academic Honor Roll.

FRESHMAN (2020-21)

Did not see any game action.

HIGH SCHOOL

Played at Mountain Brook High School ... Won a state championship during his junior year ... Team was runner-up during his senior year ... Honored on the all-metro, all-regional and all-state tournament team ... Played on the AAU circuit with the Birmingham Raptors.

PERSONAL

Son of Scott and Jenny Sobera ... Enrolled in the Harbert College of Business.

CAREER SUPERLATIVES

Points: 3 vs. Alabama (2/1/22) Field Goals Made: 1 vs. Alabama (2/1/22) Field Goals Attempted: 1 vs. Alabama (2/1/22) 3-Point Field Goals Made: None 3-Point Field Goals Attempted: None Free Throws Made: 1 vs. Alabama (2/1/22) Free Throws Attempted: 2 vs. Yale (12/4/21) Rebounds: 2 vs. Yale (12/4/21) Assists: None Blocks: None Steals: 1 vs. Yale (12/4/21) Minutes Played: 2 vs. Yale (12/4/21) Double-Figure Games: None 20-Point Games: None 10-Rebound Games: None Double-Doubles: None Dunks: None

George Mason 1 0-0 0-0 0-0 0-0 0 0 0 0 0 0 0
USF DNP
Winthrop DNP
Texas Southern DNP
vs. Bradley DNP
vs. Northwestern DNP
Saint Louis DNP
Colgate 1 0-0 0-0 0-0 0-0 0 0 0 0 0 0
vs. Memphis DNP
Georgia State DNP
at USC DNP
at Washington DNP
Florida DNP
at Georgia DNP
Arkansas DNP
at Ole Miss DNP
Miss. State DNP
at LSU DNP
at S. Carolina DNP
Texas A&M DNP
at West Va. DNP
Georgia 1 0-0 0-0 0-0 0-0 0 0 0 0 0 0
at Tennessee DNP
at Texas A&M
Alabama
Missouri
at Vanderbilt
Ole Miss
at Kentucky
at Alabama
Tennessee

				Field (Goals	3-Poir	nt	F-Thr	ows	Re	ebo	unds							Sco	ring
SEASON	TEAM	GP-GS	MIN/AVG	FG-FGA	FG%	3FG-3FGA	3FG%	FT-FTA	FT%	OFF D	EF	ΤΟΤ Αν	'G P	F-FO	A	то	BLK	STL	PTS	AVG
2021-22	AUB	4-0	6/1.6	1-1	1.000	0-0	.000	1-3	.333	0	4	4 1	0	1-0	0	1	0	1	3	0.8
2022-23	AUB	3-0	2/0.6	0-0	.000	0-0	.000	0-0	.000	0	0	0 0	0	0-0	0	0	0	0	0	0.0
тоти	AL	7-0	8/1.1	1-1	1.000	0-0	.000	1-3	.333	0	4	4 0.	6	1-0	0	1	0	1	3	0.4

F | 6-10 | 225 | Fr. Tours, France (Dream City Christian School [Ariz.])



"I have great respect for players like Yohan, who come to the U.S. to pursue their academic and athletic dreams, far away from their families. Talk about a cultural fit to our program. Yohan is humble and hungry. He is incredibly disciplined, a hard worker and wants to be coached. He has tremendous upside because of his effort, his attitude, his size and his skill level." – Head Coach Bruce Pearl

HIGH SCHOOL

One of the nation's top prospects out of Dream City Christian School in Glendale, Ariz ... Ranked No. 8 overall in the Class of 2022 by Rivals and Sports Illustrated and No. 15 by 247Sports ...The top-ranked player in the state of Arizona ... Previously starred at Prolific Prep of Napa Christian High School in Napa, Calif. ... Played AAU Basketball with Dream Vision averaging 25 points and 14 rebounds per game as the team went on to win the adidas Boys 3SSB Championship in Summer of 2021... Member of the U15 and U16 French National Teams ... Received invitations to participate in the Nike Hoop Summit (2022), Allen Iverson Roundball Classic (2022), Pangos All-American Camp (2021) and NBPA Top 100 Camp (2021).

PERSONAL

Son of Mah Bana Traore ... Has three brothers, Marvynn, Aymerick and Christ Layvinn ... Has one sister, Yvanna ... Second-highest ranked recruit to sign with Auburn behind All-American Jabari Smith ... Moved to the U.S. in 2020 ... Enjoys hanging out with his friends and drawing ... Enrolled in the Harbert College of Business.

CAREER SUPERLATIVES

Points: 11 vs. Winthrop (11/15/22) Field Goals Made: 3 (four times) Field Goals Attempted: 7 vs. Winthrop (11/15/22) 3-Point Field Goals Made: 2 at South Carolina (1/21/23) 3-Point Field Goals Attempted: 5 at South Carolina (1/21/23) Free Throws Made: 4 vs. Winthrop (11/15/22) Free Throws Attempted: 8 vs. Winthrop (11/15/22) Rebounds: 5 vs. Colgate (12/2/22) Assists: 2 vs. Colgate (12/2/22) Blocks: 1 at Georgia (1/4/23), vs. Colgate (12/2/22) Steals: None Minutes Played: 21 vs. Bradley (11/22/22) Double-Figure Games:1 20-Point Games: None 10-Rebound Games: None Double-Doubles: None Dunks: 6

Opp.	GS	Min.	FG-A	3FG-A	FT-A	O-D-T	PF	А	то	STL	BLK	PTS
George Mason		17	3-6	0-2	0-2	3-1-4	2	0	0	0	0	6
USF		13	2-4	1-3	0-2	1-2-3	0	0	1	0	0	5
Winthrop		16	3-7	1-4	4-8	2-1-3	0	0	0	0	0	11
Texas Southern	1	12	0-1	0-1	0-0	0-1-1	4	0	3	0	0	0
vs. Bradley		21	2-5	0-1	1-2	0-2-2	0	1	0	0	0	5
vs. Northweste	rn	11	0-1	0-1	0-0	1-2-3	0	0	1	0	0	0
Saint Louis		7	0-0	0-0	0-0	1-1-2	0	1	1	0	0	0
Colgate		17	3-4	0-1	2-3	2-3-5	0	2	1	0	1	8
vs. Memphis		11	0-1	0-1	0-0	0-1-1	0	0	0	0	0	0
Georgia State		11	0-2	0-0	1-2	0-0-0	1	0	0	0	0	1
at USC		9	1-1	1-1	0-0	0-0-0	0	0	0	0	0	3
at Washington		10	1-2	0-1	0-2	2-0-2	0	0	0	0	0	2
Florida		7	0-0	0-0	0-0	0-1-1	0	0	0	0	0	0
at Georgia		8	0-0	0-0	0-0	0-0-0	0	0	0	0	1	0
Arkansas		6	0-1	0-1	0-0	0-0-0	1	0	1	0	0	0
at Ole Miss		9	1-2	0-1	0-0	0-0-0	1	0	1	0	0	2
Miss. State		5	0-0	0-0	0-0	1-0-1	1	0	1	0	0	0
at LSU		7	1-2	0-1	0-0	0-0-0	0	0	1	0	0	2
at S. Carolina		9	3-6	2-5	0-2	0-1-1	0	0	0	0	0	8
Texas A&M		DNP										
at West Va.		DNP										
Georgia		DNP										
at Tennessee		8	0-1	0-1	0-0	0-1-1	1	0	0	0	0	0
at Texas A&M												
Alabama												
Missouri												
at Vanderbilt												
Ole Miss												
at Kentucky												
at Alabama												

				Field G	oals	3-Poi	nt	F-Thr	ows	I	Rebo	unds							Sco	ring
SEASON	TEAM	GP-GS	MIN/AVG	FG-FGA	FG%	3FG-3FGA	3FG%	FT-FTA	FT%	OFF	DEF	тот /	AVG	PF-FO	A	то	BLK	STL	PTS	AVG
2022-23	AUB	20-0	221/11.1	20-46	.435	5-25	.200	8-23	.348	13	17	30	1.5	11-0	4	11	2	0	53	2.7
ΤΟΤΑ	AL	20-0	221/11.1	20-46	.435	5-25	.200	8-23	.348	13	17	30	1.5	11-0	4	11	2	0	53	2.7

Tennessee



G | 6-6 | 220 | Sr. Little Rock, Ark. (Parkview Magnet HS)



PERSONAL

Son of Wes and Katrina Flanigan ... Has two siblings, Collin and Mike ... His father, Wes, was a four-year starting point guard at Auburn from 1993-97 and ranks in the Top 25 in program history in career scoring with 1,228 points ... He was also an All-SEC selection in 1996 and is currently an assistant coach on Bruce Pearl's staff at Auburn ... Enrolled in the College of Liberal Arts.

GAME-BY-GAME STATISTICS

Opp.	GS	Min.	FG-A	3FG-A	FT-A	O-D-T	PF	А	ТО	STL E	3LK	PTS
George Mason		22	0-5	0-2	3-4	1-1-2	0	0	1	1	1	3
USF		25	6-10	3-6	3-4	1-3-4	4	1	5	0	1	18
Winthrop		19	1-3	1-2	3-4	2-3-5	2	1	1	0	0	6
Texas Southern	۱	22	2-5	0-3	1-2	1-4-5	0	3	1	3	0	5
vs. Bradley		21	3-7	2-3	4-4	1-2-3	1	1	3	1	1	12
vs. Northweste	rn	21	3-6	1-2	0-2	0-4-4	3	2	0	0	0	7
Saint Louis		27	3-9	1-5	0-0	1-9-10	2	2	1	0	1	7
Colgate	*	27	5-7	2-3	0-0	2-5-7	3	3	1	1	0	12
vs. Memphis		27	1-5	1-3	2-2	0-5-5	1	0	1	1	0	5
Georgia State		23	2-5	0-1	2-3	0-2-2	2	1	4	0	1	6
at USC		25	3-8	1-6	2-2	0-3-3	2	5	3	0	1	9
at Washington		18	1-2	0-1	0-1	1-3-4	1	0	4	0	0	2
Florida		17	1-4	0-1	0-0	2-1-3	2	0	3	0	0	2
at Georgia		18	5-10	0-2	1-2	2-1-3	2	1	1	0	0	11
Arkansas		32	5-9	3-6	5-6	1-7-8	0	2	1	2	0	18
at Ole Miss		34	6-12	1-3	2-2	0-5-5	1	2	0	0	0	15
Miss. State	*	31	4-8	2-4	0-0	0-7-7	3	3	7	2	1	10
at LSU	*	23	3-6	2-3	0-0	0-7-7	5	0	1	1	0	8
at S. Carolina	*	32	3-7	0-2	2-2	2-8-10	1	3	0	2	0	8
Texas A&M	*	29	3-10	0-3	2-2	1-3-4	1	0	0	0	0	8
at West Va.	*	30	4-9	1-4	4-5	2-2-4	4	0	4	1	0	13
Georgia	*	29	8-10	3-5	3-5	0-1-1	2	1	0	2	0	22
at Tennessee	*	28	3-11	1-6	2-2	1-7-8	2	1	3	1	0	9
at Texas A&M												
Alabama												
Missouri												
at Vanderbilt												
Ole Miss												
at Kentucky												
at Alabama												
Tennessee												

				Field G	oals	3-Poir	nt	F-Thro	ws		Rebo	ounds							Sco	ring
SEASON	TEAM	GP-GS	MIN/AVG	FG-FGA	FG%	3FG-3FGA	3FG%	FT-FTA	FT%	OFF	DEF	тот	AVG	PF-FO	Α	то	BLK	STL	PTS	AVG
2019-20	AUB	31-3	424/13.7	39-99	.394	5-35	.143	17-37	.459	24	59	83	2.7	52-0	11	25	4	8	100	3.2
2020-21	AUB	27-27	821/30.4	122-268	.455	44-130	.338	97-125	.776	27	122	149	5.5	62-0	78	89	5	24	385	14.3
2021-22	AUB	22-20	537/24.4	49-124	.395	8-39	.205	33-51	.647	14	64	78	3.5	42-0	28	47	2	14	139	6.3
2022-23	AUB	23-8	587/25.5	75-168	.446	25-76	.329	41-54	.759	21	93	114	5.0	44-1	32	45	7	18	216	9.4
тот	AL	103-58	2370/23.0	285-659	.432	82-280	.293	188-267	.704	86	338	424	4.1	200-1	149	206	18	64	840	8.2

CAREER HONORS

- 2021-22 Preseason All-SEC First Team
- 2019-20 First-Year SEC Academic Honor Roll

JUNIOR (2021-22)

Played in 22 games of the season with 20 starts averaging the fifth-most minutes on the team (24.4) ... Coaches' Preseason All-SEC First Team selection ... Had successful procedure in early September to repair his right Achilles after suffering a non-basketball related trauma ... Made a return to the lineup versus Murray State (12/22/21) and started against No. 16 LSU (12/29/21) ... Averaged 6.6 points, 3.2 rebounds and 1.2 assists per game in SEC play ... Recorded 10 points and three assists in 24 minutes of action versus Georgia (1/19/22) ... Turned in six double-figure scoring games in 20 starts ... Registered a season-high 16 points with four rebounds and two assists against Texas A&M (2/12/22) ... Tallied 10 points, five rebounds and one assist in the team's NCAA Tournament First Round win over Jacksonville State (3/18/22) ... Grabbed a season-best eight boards including three on the offensive glass versus Miami (3/20/22).

CAREER SUPERLATIVES

Points: 24 at South Carolina (1/23/21) Field Goals Made: 8 vs. Georgia (2/1/23), at Kentucky (2/13/21) Field Goals Attempted: 14 (four times) 3-Point Field Goals Made: 4 (four times) 3-Point Field Goals Attempted: 7 (five times) Free Throws Made: 8 vs. Kentucky (1/16/21) Free Throws Attempted: 11 vs. Tennessee (2/27/21) Rebounds: 10 (three times) Assists: 6 at Baylor (1/30/21), vs. Appalachian State (12/22/20) Blocks: 1 (18 times) Steals: 4 at Arkansas (1/20/21) Minutes Played: 37 vs. Tennessee (2/27/21) Double-Figure Games: 36 20-Point Games: 6 10-Rebound Games: 3 Double-Doubles:1 Dunks: 24



C | 6-10 | 245 | Sr. Ogun, Nigeria (McEachern HS [Ga.])



CAREER HONORS

- Two-Time SEC Basketball Leadership Council (2021-22 and 2022-23)
- 2020-21 SEC Academic Honor Roll
- 2019-20 First-Year SEC Academic Honor Roll

JUNIOR (2021-22)

Saw action in six games of the season with limited minutes off the bench ... Scored two points against Nebraska (12/11/21) ... Checked into the Tigers' NCAA Tournament First Round win over Jacksonville State (3/18/22) after not having played since December ... Represented Auburn as a member of the 2021-22 Southeastern Conference Basketball Leadership Council.

PERSONAL

Son of Akintayo and Temitayo Akingbola ... Has four sisters: Yinka, Laide, Kemi and Lola ... Goes by the nickname, "Stretch" ... Enrolled in the Harbert College of Business.

CAREER SUPERLATIVES

Points: 7 vs. Saint Joseph's (11/26/20) Field Goals Made: 2 (five times) Field Goals Attempted: 4 vs. Tennessee (2/27/21), at UCF (11/30/20) 3-Point Field Goals Made: 1 vs. Saint Joseph's (11/26/20) 3-Point Field Goals Attempted: 2 vs. Yale (12/4/21) Free Throws Made: 2 (three times) Free Throws Attempted: 5 vs. Saint Joseph's (11/26/20) Rebounds: 8 vs. Saint Joseph's (11/26/20) Assists: 2 vs. Appalachian State (12/22/20) Blocks: 5 vs. Missouri (1/26/21) Steals: 2 vs. Saint Joseph's (11/26/20), vs. Memphis (12/12/10) Minutes Played: 26 vs. Saint Joseph's (11/26/20) Double-Figure Games: None 20-Point Games: None 10-Rebound Games: None Double-Doubles: None Dunks: 11

Opp. George Mason	GS	Min. 1	FG-A 0-0	3FG-A 0-0	FT-A 1-2	O-D-T 1-0-1	PF 0	A 0	TO 0	STL O	BLK O	PTS 1
USF		DNP	0-0	0-0	1-2	1-0-1	0	0	0	0	0	
Winthrop		4	0-2	0-0	0-0	1-0-1	0	0	0	1	0	0
Texas Southern	n	8	0-3	0-1	0-0	0-0-0	1	0	0	0	1	0
vs. Bradley		1	0-0	0-0	0-0	0-0-0	0	0	0	0	0	0
vs. Northweste	rn	DNP										
Saint Louis		DNP										
Colgate		DNP										
vs. Memphis		DNP										
Georgia State		DNP										
at USC		DNP										
at Washington		DNP										
Florida		DNP										
at Georgia		DNP										
Arkansas		DNP										
at Ole Miss		DNP										
Miss. State		DNP										
at LSU		DNP										
at S. Carolina		DNP										
Texas A&M		DNP										
at West Va.		DNP										
Georgia		DNP										
at Tennessee		DNP										
at Texas A&M												
Alabama												
Missouri												
at Vanderbilt												
Ole Miss												
at Kentucky												
at Alabama												
Tennessee												

GAMF-RY-GAMF STATISTICS

SEASON	TEAM	GP-GS	MIN/AVG	FG-FGA	FG%	3FG-3FGA	3FG%	FT-FTA	FT%	OFF	DEF	тот	AVG	PF-FO	A	то	BLK	STL	PTS	AVG
2019-20	AUB	13-0	29/2.3	1-4	.250	0-1	.000	0-0	.000	1	3	4	0.3	7-0	2	3	5	0	2	0.2
2020-21	AUB	27-0	295/10.9	21-44	.477	1-4	.250	8-23	.348	35	34	69	2.6	49-0	5	16	25	9	51	1.9
2021-22	AUB	6-0	20/3.3	1-6	.167	0-3	.000	0-0	.000	0	5	5	0.8	2-0	1	2	3	0	2	0.3
2022-23	AUB	4-0	15/3.7	0-5	.000	0-1	.000	1-2	.500	2	0	2	0.5	1-0	0	0	1	1	1	0.3
тоти	۹L	50-0	359/7.2	23-59	.390	1-9	.111	9-25	.360	38	42	80	1.6	59-0	8	21	34	10	56	1.1



G | 6-4 | 215 | Sr. Birmingham, Ala. (Mountain Brook HS)



GAME-BY-GAME STATISTICS

Орр.	GS	Min.	FG-A	3FG-A	FT-A	O-D-T	PF	А	то	STL E	BLK	PTS
George Mason		2	0-0	0-0	0-0	0-0-0	0	0	0	0	0	0
USF		DNP										
Winthrop		DNP										
Texas Southerr	۱	2	0-0	0-0	0-0	0-1-1	1	0	0	0	0	0
vs. Bradley		DNP										
vs. Northweste	rn	DNP										
Saint Louis		DNP										
Colgate		11	1-3	1-2	0-0	0-0-0	0	0	0	1	0	3
vs. Memphis		DNP										
Georgia State		5	0-1	0-1	0-0	0-0-0	0	0	0	1	0	0
at USC		DNP										
at Washington		9	1-1	1-1	0-0	0-0-0	2	1	0	0	0	3
Florida		DNP										
at Georgia		3	1-1	1-1	0-0	0-1-1	1	0	0	0	0	3
Arkansas		DNP										
at Ole Miss		3	0-0	0-0	0-0	0-0-0	1	0	0	0	0	0
Miss. State		12	1-2	0-1	1-2	1-2-3	2	0	1	0	0	3
at LSU		16	3-4	1-2	1-1	1-0-1	2	0	0	0	0	8
at S. Carolina		8	0-1	0-1	1-2	2-0-2	2	0	1	0	0	1
Texas A&M		10	1-2	0-1	0-0	0-4-4	0	1	0	1	0	2
at West Va.		9	1-2	1-1	0-0	0-0-0	1	0	0	0	0	3
Georgia		11	1-3	0-2	0-0	1-0-1	1	0	1	1	0	2
at Tennessee		8	0-1	0-0	0-0	2-0-2	1	0	0	0	0	0
at Texas A&M												
Alabama												
Missouri												_
at Vanderbilt												
Ole Miss												_
at Kentucky												
at Alabama T												_
Tennessee												

CAREER HONORS

- Two-Time SEC Academic Honor Roll (2020-21 and 2021-22)
- 2021 NABC Honors Court
- 2019-20 First-Year SEC Academic Honor Roll

JUNIOR (2021-22)

Played in 20 games of the season averaging 2.0 points and 0.7 rebounds per game ... Increased his role off the bench in the first half of the season, before missing seven games due to injury ... First action since early January came against Texas A&M (2/12/22) ... Connected on 8-of-17 three pointers (.471), the best percentage from long range on the team ... Reset his career high with eight points on 3-of-6 shooting from the field against Nebraska (12/11/21) ... Played 16 minutes with a crucial 3-pointer to lift the Tigers to a second-half comeback at Saint Louis (12/18/21) ... Hit multiple 3-pointers in three games ... Named to the SEC Academic Honor Roll ... AD Honor Roll student.

PERSONAL

Son of Elan and Jennifer Berman ... Has two siblings, Josie and Lev ... His grandfather, Floyd Berman, ran track and played lacrosse at Virginia ... His uncle, Dan Berman, played baseball at Brandeis ... His grandfather, Eddie Phillips, played football at East Mississippi ... Enrolled in the College of Architecture, Design and Construction.


CAREER SUPERLATIVES

Points: 8 at LSU (1/18/23), vs. Nebraska (12/11/21) Field Goals Made: 3 at LSU (1/18/23), vs. Nebraska (12/11/21) Field Goals Attempted: 6 vs. Nebraska (12/11/21) 3-Point Field Goals Made: 2 (four times) 3-Point Field Goals Attempted: 4 at South Carolina (1/23/21) Free Throws Made: 1 (four times) Free Throws Attempted: 2 at South Carolina (1/21/23), vs. Mississippi State (1/14/23) Rebounds: 4 vs. Texas A&M (1/25/23), vs. North Alabama (12/14/21) Assists: 1 (eight times) Blocks: 1 vs. North Alabama (12/14/21) Steals: 1 (nine times) Minutes Played: 19 vs. Nebraska (12/11/21) Double-Figure Games: None 20-Point Games: None 10-Rebound Games: None Double-Doubles: None Dunks: None

				Field G	ioals	3-Poir	nt	F-Thr	ows		Rebo	und	5						Sco	ring
SEASON	I TEAM	GP-GS	MIN/AVG	FG-FGA	FG%	3FG-3FGA	3FG%	FT-FTA	FT%	OFF	DEF	тот	AVG	PF-FO	A	то	BLK	STL	PTS	AVG
2019-20	AUB	2-0	3/1.4	0-1	.000	0-0	.000	0-0	.000	0	0	0	0.0	0-0	0	0	0	0	0	0.0
2020-21	AUB	11-0	29/2.7	4-12	.333	4-11	.364	1-1	1.000	0	2	2	0.2	1-0	0	0	0	0	13	1.2
2021-22	AUB	20-0	166/8.3	16-40	.400	8-17	.471	0-1	.000	8	6	14	0.7	18-0	6	3	1	5	40	2.0
2022-23	AUB	14-0	114/8.1	10-21	.476	5-13	.385	3-5	.600	7	8	15	1.1	14-0	2	3	0	4	28	2.0
тот	AL	47-0	312/6.6	30-74	.405	17-41	.415	4-7	.571	15	16	31	0.7	33-0	8	6	1	9	81	1.7



G | 6-3 | 195 | Sr. Athens, Ala. (Athens HS)



GAME-BY-GAME STATISTICS

CAREER HONORS

- Two-Time SEC Academic Honor Roll (2020-21 and 2021-22)
- 2021 NABC Honors Court

JUNIOR (2021-22)

Member of the scout team ... Played in nine games of the season including minutes against Yale (12/4/21) and North Alabama (12/14/21) ... Tied his career high with 3-pointers versus ULM (11/12/21) and Ole Miss (2/23/22) ... AD Honor Roll student ... Named to the SEC Academic Honor Roll.

SOPHOMORE (2020-21)

Appeared in three games off the bench ... Made his collegiate debut against Texas Southern (12/15/20) ... Scored his first career points on a 3-pointer versus Troy (12/19/20) ... Also added an offensive rebound ... Saw action versus Appalachian State (12/22/20) ... Named to the SEC Academic Honor Roll and NABC Honors Court.

PERSONAL

Son of Larry and Shane and Leopard ... Has one sister, Emily ... Enrolled in the Ginn College of Engineering.

CAREER SUPERLATIVES

Points: 3 (three times)

Field Goals Made: 1 (three times) Field Goals Attempted: 2 vs. Troy (12/19/20), vs. Yale (12/4/21) 3-Point Field Goals Made: 1 (three times) 3-Point Field Goals Attempted: 2 vs. Troy (12/19/20), vs. Yale (12/4/21) Free Throws Made: None Free Throws Attempted: None Rebounds: 1 vs. Troy (12/19/20), vs. ULM (11/12/21) Assists: None Blocks: None Steals: None Minutes Played: 3 vs. Troy (12/19/20) Double-Figure Games: None 20-Point Games: None 10-Rebound Games: None Double-Doubles: None Dunks: None

Орр.	GS	Min.	FG-A	3FG-A	FT-A	O-D-T	PF	А	то	STL	BLK	PTS
George Mason	1	1	0-0	0-0	0-0	0-0-0	0	0	0	0	0	0
USF		DNP										
Winthrop		DNP										
Texas Southerr	۱	1	0-0	0-0	0-0	0-0-0	0	0	0	0	0	0
vs. Bradley		DNP										
vs. Northweste	rn	DNP										
Saint Louis		DNP										
Colgate		1	0-0	0-0	0-0	0-0-0	0	0	0	0	0	0
vs. Memphis		DNP										
Georgia State		DNP										
at USC		DNP										
at Washington		DNP										
Florida		DNP										
at Georgia		DNP										
Arkansas		DNP										
at Ole Miss		DNP										
Miss. State		DNP										
at LSU		DNP										
at S. Carolina		DNP										
Texas A&M		DNP										
at West Va.		DNP										
Georgia		1	0-0	0-0	0-0	0-0-0	0	0	0	0	0	0
at Tennessee		DNP										
at Texas A&M												
Alabama												
Missouri												_
at Vanderbilt												
Ole Miss												
at Kentucky												
at Alabama												_
Tennessee												

				Field G	ioals	3-Poii	nt	F-Thr	ows	Re	ebo	unds	5						Sco	ring
SEASON	TEAM	GP-GS	MIN/AVG	FG-FGA	FG%	3FG-3FGA	3FG%	FT-FTA	FT%	OFF D)EF	тот	AVG	PF-FO	A	то	BLK	STL	PTS	AVG
2020-21	AUB	3-0	4/1.4	1-2	.500	1-2	.500	0-0	.000	1	0	1	0.3	0-0	0	0	0	0	3	1.0
2021-22	AUB	9-0	13/1.5	2-5	.400	2-5	.400	0-0	.000	0	1	1	0.1	0-0	0	0	0	0	6	0.7
2022-23	AUB	4-0	2/0.6	0-0	.000	0-0	.000	0-0	.000	0	0	0	0.0	0-0	0	0	0	0	0	0.0
TOTA	AL .	16-0	20/1.3	3-7	.429	3-7	.429	0-0	.000	1	1	2	0.1	0-0	0	0	0	0	9	0.6



C | 6-11 | 256 | Jr. Augusta, Ga. (McEachern HS)



GAME-BY-GAME STATISTICS

CAREER HONORS

- 2021-22 SEC Community Service Team
- 2021-22 SEC Academic Honor Roll
- 2020-21 First-Year SEC Academic Honor Roll

SOPHOMORE (2021-22)

Played in all 34 games of the season averaging 11.6 minutes off the bench ... Also averaged 3.0 points, 3.0 rebounds and 1.2 blocks per game ... Ranked second on the team in blocked shots (42) and third in offensive rebounds (53) ... Shot .735 (25-of-34) from the field in his last 14 contests ... Brought down a season-high seven rebounds against ULM (11/12/21) and Florida (1/8/22) ... Recorded four points, four boards and three blocks in the team's first meeting of the season versus Georgia (1/19/22) ... Streak of 14-consecutive games with a blocked shot snapped at Missouri ... Tallied six points, two assists and two steals in overtime win at Mississippi State (3/2/22) ... Named to the SEC Community Service Team and SEC Academic Honor Roll ... AD Honor Roll student.

PERSONAL

Enrolled in the Harbert College of Business.

CAREER SUPERLATIVES

Points: 10 vs. Ole Miss (2/6/21), vs. Yale (12/4/21) Field Goals Made: 5 vs. Ole Miss (2/6/21), vs. Yale (12/4/21) Field Goals Attempted: 7 vs. Ole Miss (2/6/21), at South Carolina (1/23/21) 3-Point Field Goals Made: 1 vs. Mississippi State (3/6/21) 3-Point Field Goals Attempted: 1 (three times) Free Throws Made: 6 vs. Missouri (1/26/21) Free Throws Attempted: 7 vs. Missouri (1/26/21) Rebounds: 9 vs. George Mason (11/7/22) Assists: 3 (three times) Blocks: 5 vs. USF (11/11/22), vs. George Mason (11/7/22) Steals: 4 at South Carolina (1/4/22) Minutes Played: 29 vs. Ole Miss (2/6/21) Double-Figure Games: 2 20-Point Games: None 10-Rebound Games: None Double-Doubles: None Dunks: 63

Орр.	GS	Min.	FG-A	3FG-A	FT-A	O-D-T	PF	А	ТО	STL		
George Mason		14	1-1	0-0	0-0	5-4-9	2	2	1	0	5	2
USF		18	2-2	0-0	3-4	1-1-2	1	1	1	1	5	7
Winthrop		16	3-3	0-0	0-2	4-2-6	2	2	0	2	4	6
Texas Southern	*	20	3-3	0-0	0-0	1-2-3	3	0	1	1	3	6
vs. Bradley		20	3-4	0-0	0-0	3-5-8	1	3	0	0	0	6
vs. Northwester	m	15	2-4	0-0	0-0	3-2-5	2	1	1	0	2	4
Saint Louis		17	0-1	0-0	0-0	1-4-5	3	1	2	1	1	0
Colgate		18	4-4	0-0	1-2	0-6-6	3	1	1	1	3	9
vs. Memphis		16	3-3	0-0	1-2	3-2-5	2	1	1	0	2	7
Georgia State		12	2-2	0-0	1-2	2-1-3	3	0	0	0	2	5
at USC		10	2-2	0-0	0-0	2-3-5	1	1	0	0	0	4
at Washington		12	3-3	0-0	0-0	2-2-4	1	2	1	1	0	6
Florida		13	1-2	0-0	0-1	1-2-3	2	2	1	0	1	2
at Georgia		8	0-2	0-0	0-0	0-2-2	1	1	0	0	1	0
Arkansas		10	1-1	0-0	0-0	1-0-1	2	0	0	0	0	2
at Ole Miss		10	2-3	0-0	0-0	1-3-4	0	0	1	0	0	4
Miss. State		15	2-3	0-0	0-0	2-0-2	2	1	0	0	0	4
at LSU		17	2-3	0-1	0-2	3-4-7	3	2	0	0	2	4
at S. Carolina		9	1-1	0-0	0-0	0-0-0	2	2	0	1	2	2
Texas A&M		6	0-0	0-0	0-0	0-0-0	2	0	3	0	2	0
at West Va.		12	1-1	0-0	0-0	0-3-3	3	2	0	0	0	2
Georgia		18	4-5	0-0	0-4	1-4-5	4	3	1	0	1	8
at Tennessee		DNP										
at Texas A&M												
Alabama												
Missouri												
at Vanderbilt												
Ole Miss												
at Kentucky												
at Alabama												
Tennessee												

				Field G	oals	3-Poi	nt	F-Thr	ows		Rebo	unds							Sco	ring
SEASON	TEAM	GP-GS	MIN/AVG	FG-FGA	FG%	3FG-3FGA	3FG%	FT-FTA	FT%	OFF	DEF	тот	AVG	PF-FO	Α	то	BLK	STL	PTS	AVG
2020-21	AUB	27-0	409/15.1	43-61	.705	1-1	1.000	16-28	.571	49	49	98	3.6	57-1	13	41	17	12	103	3.8
2021-22	AUB	34-0	394/11.6	49-71	.690	0-1	.000	4-10	.400	53	49	102	3.0	60-0	18	9	42	18	102	3.0
2022-23	AUB	22-1	312/14.2	42-53	.792	0-1	.000	6-19	.316	36	52	88	4.0	45-0	28	15	36	8	90	4.1
тот	AL	83-1	1115/13.4	134-185	.724	1-3	.333	26-57	.456	138	150	288	3.5	162-1	59	65	95	38	295	3.6

2022 23 OVERALL STATISTICS

Record	Overall	Home	Away	Neutral	Team	1st	2nd	ОТ	то
ALL GAMES	17-6	11-1	4-4	2-1		-		-	-
CONFERENCE	7-3	4-1	3-2	0-0	Auburn	741	916	0	1657
NON-CONFERENCE	10-3	7-0		2-1	Opponents	676	791	0	1467

	Plassar				Tota	l	3-Poir	nt	F-Thre	w		Rebo	ounds									
NO.	Player	GP-GS	MIN	AVG	FG-FGA	FG%	3FG-3FGA	3FG%	FT-FTA	FT%	OFF	DEF	тот	AVG	PF	DQ	Α	то	BLK	STL	PTS	AVG
1	GREEN JR., Wendell	23-23	624:09	27.1	87-233	.373	30-105	.286	109-132	.826	7	71	78	3.4	41	1	99	70	1	40	313	13.6
4	BROOME, Johni	22-22	569:28	25.9	127-244	.520	3-16	.188	40-71	.563	64	132	196	8.9	63	2	27	40	56	23	297	13.5
2	WILLIAMS, Jaylin	22-22	604:44	27.5	85-185	.459	23-66	.348	37-50	.740	36	81	117	5.3	52	1	51	25	20	22	230	10.5
22	FLANIGAN, Allen	23-8	587:29	25.5	75-168	.446	25-76	.329	41-54	.759	21	93	114	5.0	44	1	32	45	7	18	216	9.4
0	JOHNSON, K.D.	22-0	466:47	21.2	56-159	.352	19-74	.257	50-67	.746	9	28	37	1.7	51	0	27	32	1	24	181	8.2
5	MOORE, Chris	20-16	326:04	16.3	35-68	.515	9-21	.429	22-29	.759	24	23	47	2.4	36	0	10	13	6	13	101	5.1
44	CARDWELL, Dylan	22-1	312:01	14.2	42-53	.792	0-1	.000	6-19	.316	36	52	88	4.0	45	0	28	15	36	8	90	4.1
12	JASPER, Zep	23-23	426:44	18.6	26-76	.342	14-49	.286	7-11	.636	8	13	21	0.9	35	1	11	5	0	12	73	3.2
21	TRAORE, Yohan	20-0	221:23	11.1	20-46	.435	5-25	.200	8-23	.348	13	17	30	1.5	11	0	4	11	2	0	53	2.7
10	WESTRY, Chance	11-0	104:53	9.5	12-38	.316	0-14	.000	3-7	.429	4	4	8	0.7	17	0	11	9	2	8	27	2.5
3	DONALDSON, Tre	21-0	222:32	10.6	16-46	.348	6-21	.286	9-16	.563	3	30	33	1.6	21	1	28	11	0	15	47	2.2
24	BERMAN, Lior	14-0	113:54	8.1	10-21	.476	5-13	.385	3-5	.600	7	8	15	1.1	14	0	2	3	0	4	28	2.0
23	AKINGBOLA, Babatunde	4-0	14:56	3.7	0-5	.000	0-1	.000	1-2	.500	2	0	2	0.5	1	0	0	0	1	1	1	0.3
55	HARPER, Jalen	2-0	00:55	0.5	0-0	.000	0-0	.000	0-0	.000	0	0	0	0.0	0	0	0	0	0	0	0	0.0
20	SOBERA, Carter	3-0	01:45	0.6	0-0	.000	0-0	.000	0-0	.000	0	0	0	0.0	0	0	0	0	0	0	0	0.0
25	LEOPARD, Chandler	4-0	02:19	0.6	0-0	.000	0-0	.000	0-0	.000	0	0	0	0.0	0	0	0	0	0	0	0	0.0
Теа	m										45	37	82					16				
Tot	al	23	4600		591-1342	.440	139-482	.288	336-486	.691	279	589	868	37.7	431	7	330	295	132	188	1657	72.0
Op	ponents	23	4620		507-1307	.388	121-449	.269	332-479	.693	266	528	794	34.5	411	9	236	307	73	166	1467	63.8

Team Statistics

Team Statistics	AUB	OPP
Scoring	1657	1467
Points per game	72.0	63.8
Scoring margin	+8.3	-
Field goals-att	591-1342	507-1307
Field goal pct	.440	.388
3 point fg-att	139-482	121-449
3-point FG pct	.288	.269
3-pt FG made per game	6.0	5.3
Free throws-att	336-486	332-479
Free throw pct	.691	.693
F-Throws made per game	14.6	14.4
Rebounds	868	794
Rebounds per game	37.7	34.5
Rebounding margin	+3.2	-
Assists	330	236
Assists per game	14.3	10.3
Turnovers	295	307
Turnovers per game	12.8	13.3
Turnover margin	+0.5	-
Assist/turnover ratio	1.1	0.8
Steals	188	166
Steals per game	8.2	7.2
Blocks	132	73
Blocks per game	5.7	3.2
Winning streak	0	-
Home win streak	1	-
Attendance	109452	88033
Home games-Avg/Game	12-9121	8-11004
Neutral site-Avg/Game	-	3-3301

eam Results	i			
Date	Opponent		Score	Att.
11/07/2022	George Mason	W	70-52	9121
11/11/2022	South Fla.	W	67-59	9121
11/15/2022	Winthrop	W	89-65	9121
11/18/2022	Texas Southern	w	72-56	9121
11/22/2022	vs Bradley	w	85-64	951
11/23/2022	vs Northwestern	w	43-42	1156
11/27/2022	Saint Louis	w	65-60	9121
12/02/2022	Colgate	w	93-66	9121
12/10/2022	vs Memphis	L	73-82	7795
12/14/2022	Georgia St.	w	72-64	9121
12/18/2022	at Southern California	L	71-74	4517
12/21/2022	at Washington	w	84-61	8502
12/28/2022	Florida	W	61-58	9121
01/04/2023	at Georgia	L	64-76	10232
01/07/2023	Arkansas	W	72-59	9121
01/10/2023	at Ole Miss	W	82-73	5973
01/14/2023	Mississippi St.	W	69-63	9121
01/18/2023	at LSU	W	67-49	9967
01/21/2023	at South Carolina	W	81-66	13048
01/25/2023	Texas A&M	L	63-79	9121
01/28/2023	at West Virginia	L	77-80	14116
02/01/2023	Georgia	w	94-73	9121
02/04/2023	at Tennessee	L	43-46	21678

2022 23 CONFERENCE STATISTICS

Game Records					Score by Periods				
Record	Overall	Home	Away	Neutral	Team	1st	2nd	ОТ	тот
ALL GAMES	7-3	4-1	3-2	0-0		315	381	0	696
CONFERENCE	7-3	4-1	3-2	0-0	Auburn			0	
NON-CONFERENCE	0-0	0-0	0-0	0-0	Opponents	280	362	0	642

Team Box Score

i ea	m Box Score																					
No	Player				Tota	I	3-Poir	nt	F-Thro	w		Rebo	ounds	6								
NO.	riayei	GP-GS	MIN	AVG	FG-FGA	FG%	3FG-3FGA	3FG%	FT-FTA	FT%	OFF	DEF	тот	AVG	PF	DQ	Α	то	BLK	STL	PTS	AVG
1	GREEN JR., Wendell	10-10	299:03	29.9	41-110	.373	16-53	.302	55-66	.833	5	27	32	3.2	15	0	50	28	0	26	153	15.3
4	BROOME, Johni	10-10	280:51	28.1	63-118	.534	2-10	.200	20-33	.606	31	68	99	9.9	28	0	11	18	24	10	148	14.8
22	FLANIGAN, Allen	10-6	276:55	27.7	41-87	.471	12-35	.343	17-21	.810	9	47	56	5.6	19	1	13	16	1	10	111	11.1
2	WILLIAMS, Jaylin	10-10	290:32	29.1	38-92	.413	9-32	.281	17-20	.850	18	32	50	5.0	27	1	29	12	8	6	102	10.2
0	JOHNSON, K.D.	10-0	206:31	20.7	20-63	.317	5-25	.200	17-25	.680	4	10	14	1.4	20	0	9	9	0	8	62	6.2
5	MOORE, Chris	7-4	108:25	15.5	9-22	.409	1-8	.125	3-5	.600	6	8	14	2.0	11	0	4	3	1	5	22	3.1
12	JASPER, Zep	10-10	190:07	19.0	10-29	.345	6-21	.286	5-7	.714	4	6	10	1.0	20	1	7	2	0	5	31	3.1
44	CARDWELL, Dylan	9-0	108:47	12.1	13-20	.650	0-1	.000	0-7	.000	9	15	24	2.7	18	0	11	6	9	1	26	2.9
24	BERMAN, Lior	8-0	73:28	9.2	7-14	.500	2-8	.250	3-5	.600	7	7	14	1.8	10	0	1	3	0	2	19	2.4
21	TRAORE, Yohan	8-0	61:49	7.7	5-12	.417	2-9	.222	0-2	.000	1	3	4	0.5	4	0	0	4	1	0	12	1.5
3	DONALDSON, Tre	10-0	100:57	10.1	2-15	.133	2-9	.222	4-6	.667	0	11	11	1.1	6	0	10	2	0	3	10	1.0
20	SOBERA, Carter	1-0	00:50	0.8	0-0	.000	0-0	.000	0-0	.000	0	0	0	0.0	0	0	0	0	0	0	0	0.0
25	LEOPARD, Chandler	1-0	00:50	0.8	0-0	.000	0-0	.000	0-0	.000	0	0	0	0.0	0	0	0	0	0	0	0	0.0
10	WESTRY, Chance	1-0	00:55	0.9	0-0	.000	0-0	.000	0-0	.000	0	0	0	0.0	1	0	0	0	0	0	0	0.0
Теа	im										22	19	41					10				
Tot	al	10	2000		249-582	.428	57-211	.270	141-197	.716	116	253	369	36.9	179	3	145	113	44	76	696	69.6
Op	ponents	10	2020		210-552	.380	54-215	.251	168-230	.730	115	244	359	35.9	177	2	101	120	37	66	642	64.2

Team Statistics

	AUB	OPP
Scoring	696	642
Points per game	69.6	64.2
Scoring margin	+5.4	-
Field goals-att	249-582	210-552
Field goal pct	.428	.380
3 point fg-att	57-211	54-215
3-point FG pct	.270	.251
3-pt FG made per game	5.7	5.4
Free throws-att	141-197	168-230
Free throw pct	.716	.730
F-Throws made per game	14.1	16.8
Rebounds	369	359
Rebounds per game	36.9	35.9
Rebounding margin	+1.0	-
Assists	145	101
Assists per game	14.5	10.1
Turnovers	113	120
Turnovers per game	11.3	12.0
Turnover margin	+0.7	-
Assist/turnover ratio	1.3	0.8
Steals	76	66
Steals per game	7.6	6.6
Blocks	44	37
Blocks per game	4.4	3.7
Winning streak	0	-
Home win streak	1	-
Attendance	45605	60898
Home games-Avg/Game	5-9121	5-12180
Neutral site-Avg/Game	-	0-0

Team Results				
Date	Opponent		Score	Att.
12/28/2022	Florida	W	61-58	9121
01/04/2023	at Georgia	L	64-76	10232
01/07/2023	Arkansas	w	72-59	9121
01/10/2023	at Ole Miss	w	82-73	5973
01/14/2023	Mississippi St.	w	69-63	9121
01/18/2023	at LSU	w	67-49	9967
01/21/2023	at South Carolina	w	81-66	13048
01/25/2023	Texas A&M	L	63-79	9121
02/01/2023	Georgia	w	94-73	9121
02/04/2023	at Tennessee	L	43-46	21678

TEAM AND OPPONENT SUPERLATIVES

AUBURN GAME HIGHS

POINTS	94		Georgia (02/01/2023)
	93		Colgate (12/02/2022)
	89		Winthrop (11/15/2022)
	85		vs Bradley (N) (11/22/2022)
	84		at Washington (12/21/2022)
FIELD GOALS MADE	37		Colgate (12/02/2022)
	36		Georgia (02/01/2023)
FIELD GOAL ATTEMPTS	73		Winthrop (11/15/2022)
	71		George Mason (11/07/2022)
FIELD GOAL PERCENTAGE	.564	(31-55)	
	.563	(36-64)	
3 PT FG MADE	11		Mississippi St. (01/14/2023)
	10		Colgate (12/02/2022)
3 PT FG ATTEMPTS	28		at Georgia (01/04/2023)
	27		at Tennessee (02/04/2023)
	27		Texas Southern (11/18/2022)
3 PT FG PERCENTAGE	.471	(8-17)	at Washington (12/21/2022)
	.471	(8-17)	vs Bradley (N) (11/22/2022)
FREE THROWS MADE	20		South Fla. (11/11/2022)
	19		at Southern California (12/18/2022)
	19		Georgia St. (12/14/2022)
	19		vs Memphis (N) (12/10/2022)
FREE THROW ATTEMPTS	32		South Fla. (11/11/2022)
	30		Georgia St. (12/14/2022)
FREE THROW PERCENTAGE	.818	(18-22)	at Ole Miss (01/10/2023)
	.792	(19-24)	at Southern California (12/18/2022)
	.792	(19-24)	
REBOUNDS	53		Winthrop (11/15/2022)
	48		George Mason (11/07/2022)
ASSISTS	22		Georgia (02/01/2023)
	22		at Washington (12/21/2022)
STEALS	14		Texas Southern (11/18/2022)
	14		George Mason (11/07/2022)
BLOCKED SHOTS	11		Georgia St. (12/14/2022)
	11		Saint Louis (11/27/2022)
	11		Winthrop (11/15/2022)
TURNOVERS	23		at Southern California (12/18/2022)
	20		Mississippi St. (01/14/2023)
	20		Texas Southern (11/18/2022)
	20		South Fla. (11/11/2022)
FOULS	25		at Southern California (12/18/2022)
	23		vs Memphis (N) (12/10/2022)

	UI I UNLINI (JHIVIL	. IIIUIIU
POINTS	82		vs Memphis (N) (12/10/2022)
	80		at West Virginia (01/28/2023)
	79		Texas A&M (01/25/2023)
	76		at Georgia (01/04/2023)
	74		at Southern California (12/18/2022)
FIELD GOALS MADE	30		vs Memphis (N) (12/10/2022)
	26		Texas A&M (01/25/2023)
FIELD GOAL ATTEMPTS	65		Saint Louis (11/27/2022)
	63		at Tennessee (02/04/2023)
FIELD GOAL PERCENTAGE	.500	(30-60)	vs Memphis (N) (12/10/2022)
	.473	(26-55)	Texas A&M (01/25/2023)
3 PT FG MADE	14		Georgia (02/01/2023)
	9		at West Virginia (01/28/2023)
	9		at Ole Miss (01/10/2023)
3 PT FG ATTEMPTS	34		Georgia (02/01/2023)
	28		at South Carolina (01/21/2023)
3 PT FG PERCENTAGE	.450	(9-20)	at West Virginia (01/28/2023)
	.444	(8-18)	Colgate (12/02/2022)
FREE THROWS MADE	22		at Georgia (01/04/2023)
	22		at Southern California (12/18/2022)
FREE THROW ATTEMPTS	32		Arkansas (01/07/2023)
	32		at Georgia (01/04/2023)
FREE THROW PERCENTAGE	.895	(17-19)	Florida (12/28/2022)
	.889	(16-18)	at Ole Miss (01/10/2023)
REBOUNDS	47		at Tennessee (02/04/2023)
	45		Arkansas (01/07/2023)
ASSISTS	16		at West Virginia (01/28/2023)
	14		Georgia (02/01/2023)
	14		at Ole Miss (01/10/2023)
	14		vs Memphis (N) (12/10/2022)
	14		vs Bradley (N) (11/22/2022)
STEALS	14		Texas Southern (11/18/2022)
	13		at Southern California (12/18/2022)
BLOCKED SHOTS	8		at Ole Miss (01/10/2023)
	8		vs Northwestern (N) (11/23/2022)
TURNOVERS	20		Texas Southern (11/18/2022)
	19		vs Memphis (N) (12/10/2022)
	19		George Mason (11/07/2022)
FOULS	25		Georgia St. (12/14/2022)
	23		at South Carolina (01/21/2023)
	23		vs Memphis (N) (12/10/2022)
	23		South Fla. (11/11/2022)
	23		George Mason (11/07/2022)

OPPONENT GAME HIGHS

AIIDI	INN P	VWE.	LOWS
AUDL	JAN D	AIVIE	LUWD
POINTS	43		at Tennessee (02/04/2023)
	43		vs Northwestern (N) (11/23/2022)
	61 63		Florida (12/28/2022) Texas A&M (01/25/2023)
	64		at Georgia (01/04/2023)
FIELD GOALS MADE	13		at Tennessee (02/04/2023)
FIELD GOALS MADE	13		vs Northwestern (N) (11/23/2022)
FIELD GOAL ATTEMPTS	47		at Southern California (12/18/2022)
	49		Texas A&M (01/25/2023)
	49		Georgia St. (12/14/2022)
FIELD GOAL PERCENTAGE	.236	(13-55)	at Tennessee (02/04/2023)
	.260	(13-50)	vs Northwestern (N) (11/23/2022)
3 PT FG MADE	3		at Tennessee (02/04/2023)
	3		Texas A&M (01/25/2023)
	3		at South Carolina (01/21/2023)
	3		Florida (12/28/2022)
	3		Georgia St. (12/14/2022)
	3		Saint Louis (11/27/2022)
3 PT FG ATTEMPTS	12		Georgia St. (12/14/2022)
	14		at Ole Miss (01/10/2023)
	14	(0.00)	Florida (12/28/2022)
3 PT FG PERCENTAGE	.111	(3-27)	at Tennessee (02/04/2023)
FREE THROWS MADE	.160	(4-25)	George Mason (11/07/2022) at LSU (01/18/2023)
FREE THROWS MADE	9		at LSU (01/18/2023) Colgate (12/02/2022)
FREE THROW ATTEMPTS	11		at LSU (01/18/2023)
	13		Mississippi St. (01/14/2023)
FREE THROW PERCENTAGE	.563	(9-16)	Colgate (12/02/2022)
	.600	(12-20)	
REBOUNDS	26	(/	Georgia St. (12/14/2022)
	28		Texas A&M (01/25/2023)
ASSISTS	5		at Tennessee (02/04/2023)
	7		vs Northwestern (N) (11/23/2022)
STEALS	3		Texas A&M (01/25/2023)
	4		vs Northwestern (N) (11/23/2022)
BLOCKED SHOTS	1		Mississippi St. (01/14/2023)
	1		at Ole Miss (01/10/2023)
TURNOVERS	5		Georgia (02/01/2023)
	8		Arkansas (01/07/2023)
	8		Colgate (12/02/2022) Winthrop (11/15/2022)
FOULS	16		Georgia (02/01/2023)
10013	16		at South Carolina (01/21/2023)
	16		at LSU (01/18/2023)
	16		Florida (12/28/2022)
	16		George Mason (11/07/2022)

	OPPONENT	GAMI	ELOWS
POINTS	42		vs Northwestern (N) (11/23/2022)
	46		at Tennessee (02/04/2023)
	49		at LSU (01/18/2023)
	52		George Mason (11/07/2022)
	56		Texas Southern (11/18/2022)
FIELD GOALS MADE	14		vs Northwestern (N) (11/23/2022)
	17		at Tennessee (02/04/2023)
	17		at LSU (01/18/2023)
FIELD GOAL ATTEMPTS	47		Florida (12/28/2022)
	52		at Southern California (12/18/2022)
FIELD GOAL PERCENTAGE	.250	(14-56)	vs Northwestern (N) (11/23/2022)
	.270	(17-63)	at Tennessee (02/04/2023)
3 PT FG MADE	0		Mississippi St. (01/14/2023)
	1		Texas Southern (11/18/2022)
3 PT FG ATTEMPTS	11		vs Memphis (N) (12/10/2022)
	11	(0.00)	Texas Southern (11/18/2022)
3 PT FG PERCENTAGE	.000	(0-18)	Mississippi St. (01/14/2023)
FREE THROWS MADE	.083	(2-24)	vs Northwestern (N) (11/23/2022)
FREE THROWS MADE	3		George Mason (11/07/2022)
	4		Saint Louis (11/27/2022)
FREE THROW ATTEMPTS	8		George Mason (11/07/2022)
FREE THROW PERCENTAGE	.286	(4-14)	vs Bradley (N) (11/22/2022) Saint Louis (11/27/2022)
FREE THROW PERCENTAGE	.280	(4-14)	
REBOUNDS	.3/5	(3-8)	George Mason (11/07/2022) at Southern California (12/18/2022)
REBOUNDS	24		at Southern California (12/18/2022) at Washington (12/21/2022)
ASSISTS	4		vs Northwestern (N) (11/23/2022)
A551515	4		at LSU (01/18/2023)
	7		Mississippi St. (01/14/2023)
	7		at Washington (12/21/2022)
	7		South Fla. (11/11/2022)
STEALS	3		George Mason (11/07/2022)
STEALS	4		Georgia (02/01/2023)
	4		Arkansas (01/07/2023)
	4		Georgia St. (12/14/2022)
BLOCKED SHOTS	0		Georgia (02/01/2023)
beccheb shorts	1		Texas A&M (01/25/2023)
	1		at Southern California (12/18/2022)
	1		vs Bradley (N) (11/22/2022)
	1		South Fla. (11/11/2022)
TURNOVERS	8		vs Northwestern (N) (11/23/2022)
	9		at Tennessee (02/04/2023)
	9		Texas A&M (01/25/2023)
FOULS	13		at West Virginia (01/28/2023)
	13		at LSU (01/18/2023)
	13		at Washington (12/21/2022)
	13		Winthrop (11/15/2022)

INDIVIDUAL AND OPPONENT SUPERLATIVES

POINTS 27 johni Broome at South Carolina (01/21/2023) 23 Wendell Green Jr. at Ole Miss (01/10/2023) 22 24 Johni Broome at Georgia (02/01/2023) 22 25 Johni Broome at Georgia (01/01/2023) 22 26 Johni Broome at Georgia (01/01/2023) 22 3 Johni Broome at South Carolina (01/21/2023) 3 9 Johni Broome at South Carolina (01/21/2023) 3 17 Johni Broome at South Carolina (01/21/2023) 3 18 Johni Broome at South Carolina (01/21/2023) 3 19 Johni Broome at South Carolina (01/21/2023) 3 10 Johni Broome at South Carolina (01/21/2023) 3 11 Johni Broome at South Carolina (01/21/2023) 4 12 Johni Broome at South Carolina (01/21/2023) 4 3 PT FG ATTEMPTS 9 Wendell Green Jr. 4t Washington (12/21/2023) 3 P	AUBURN	INDI	VIDU	AL HIGHS
23 Wendell Green Jr. at Ole Miss 101/02023) 22 Allen Fingan vs Gergid (20/12/02) 22 Johni Broome at Georgia (01/04/023) 22 Johni Broome at Georgia (01/04/023) 9 Johni Broome at Georgia (01/04/023) 17 Johni Broome at Georgia (01/04/023) 17 Johni Broome at Georgia (01/04/023) 17 Johni Broome at Winthrog (11/12/022) 17 Johni Broome at Winthrog (11/21/022) 17 Johni Broome at Winthrog (11/21/022) 18 Broome at Washington (12/21/022) 19 Fr GADE 5 19 Wendell Green Jr. w Winthrog (11/15/022) 3 PT FG ATTEMPTS 9 K.D. Johnson vs George Mason (11/07/022) 3 PT FG PERCENTAGE (min 2 made) 1.000 (2-2) Chris Moore at Washington (12/21/022) 3 PT FG PERCENTAGE (min 2 made) 1.000 (2-2) Chris Moore at Washington (12/21/022) <	POINTS	27		Johni Broome at South Carolina (01/21/2023)
22 Allen Flangan vs. Georgia (02/01/2023) 22 johni Brome at Georgia (02/01/2023) 23 Wendell Green jr. vs. Saint. Louis (11/27/2022) 24 johni Brome at South Carolina (01/27/2023) 3 johni Brome at South Carolina (01/27/2023) 4 johni Brome at South Carolina (01/27/2023) 5 johni Brome at South Carolina (01/27/2022) 3 PT FG MADE 5 4 South Carolina (01/27/2022) 3 PT FG MADE 5 5 Jaylin Williams vs Missispipi St. (01/47/2023) 6 Chris Moore at Washington (12/27/2022) 3 PT FG MADE 9 5 Jaylin Williams vs Masispipi St. (01/47/2023) 6 Chris Moore at Washington (12/27/2022) 7 Vendell Green jr. vs Winthrog (11/27/2023) 7 PT FG PARCENTAGE (min 2 made) 1000 1000 (2-2) Chris Moore at Washington (12/27/2022) 7		23		
22 Wendell Green Jr. vs Sant Losis (1)/27/2022) FIELD GOALS MADE 12 Johni Broome at Ceorgia (01/04/023) 9 Johni Broome at South Carolina (01/21/022) Johni Broome at South Carolina (01/21/022) 9 Johni Broome at South Carolina (01/21/022) Johni Broome at Washington (12/21/022) 17 Johni Broome at Washington (12/21/022) Johni Broome at Washington (12/21/022) 17 Johni Broome at South Carolina (01/21/022) Johni Broome at Washington (12/21/022) 17 Johni Broome at South Carolina (12/13/022) Johni Broome at South Carolina (12/13/022) 3 PT FG MADE 5 Jaylin Williams vs Missispip St. (01/14/0223) 3 PT FG MADE 5 Jaylin Williams vs Missispip St. (01/14/0223) 3 PT FG ATTEMPTS 9 Wendell Green Jr. vs Winthrog (11/15/022) 3 PT FG ATTEMPTS 9 Wendell Green Jr. vs Winthrog (11/15/022) 3 PT FG RECENTAGE (min 2 made) 10.00 (2-2) Chris Moore vs Memphic (MI (12/10/022)) FREE THROW SMADE 11 Wendell Green Jr. vs Georgia St. (12/14/022) FREE THROW PERCENTAGE (min 3 made) 1.000 (1-11) Wendell Green Jr. vs Georgia St. (12/14/022) 1000				
FIELD GOALS MADE 12 John Broome at South Carolina (0121/2023) 9 John Broome at Koengia (01/04/2023) John Broome at Koengia (01/04/2023) 9 John Broome at Winthrog (11/12/2023) John Broome at Winthrog (11/12/2023) 9 John Broome at Winthrog (11/12/2023) John Broome at Winthrog (11/12/2023) 17 John Broome at Georgia (01/04/2023) John Broome at Winthrog (11/12/2023) 17 John Broome at Winthrog (11/12/2023) John Broome at Winthrog (11/12/2023) 17 John Broome at Winthrog (11/12/2023) John Broome at Washington (12/21/2022) 3 PT FG ADE 833 (5-6) Chris Moore at Washington (12/21/2022) 3 PT FG ATTEMPTS 9 Wondell Green Jr. Winthrog (11/15/2022) Wondell Green Jr. Winthrog (11/15/2022) 3 PT FG PERCENTAGE (min 2 made) 1.000 (2-2) Chris Moore at Washington (12/21/2022) 3 PT FG PERCENTAGE (min 2 made) 1.000 (2-2) Chris Moore at Washington (12/21/2022) FREE THROW MADE 11 Wendell Green Jr. Wongris St. (12/14/2022) FREE THROW PERCENTAGE (min 3 made) (10/11/11) Wendell Green Jr. at Oems St. St. (12/14/2022) 1000 (4-4) <td< th=""><th></th><th>22</th><th></th><th>Johni Broome at Georgia (01/04/2023)</th></td<>		22		Johni Broome at Georgia (01/04/2023)
International state 9 joint Broome at Georgia (01/04/023) FIELD GOAL ATTEMPTS 17 joint Broome at South Carolina (01/21/022) Joint Broome at Washington (12/21/022) joint Broome at Washington (12/21/022) Joint Broome at Mashington (12/21/022) joint Broome at South Carolina (01/21/022) Joint Broome at Mashington (12/21/022) joint Broome at South Carolina (01/21/022) Joint Broome at South Carolina (12/12/022) joint Broome at South Carolina (12/12/022) Joint Broome at South Carolina (12/12/022) joint Broome at South Carolina (12/12/022) J J Joint Broome at South Carolina (12/12/022) J J Joint Broome at Southern California (12/12/022) J J Joint Broome at Southern California (12/12/022) J J J Joint Broome at Southern California (12/12/022) J J J Wendel Green Jr, st Winthrop (11/15/022) J J F FG MADE 1000 (2-2) Chris Moore at Washington (12/21/022) J F FG ERCENTAGE (min 2 made) 1000 (2-2) Chris Moore at Washington (12/12/022) J F FG ERCENTAGE (min 3 made) 1000 (2-2) Chris Moore at Washington (12/12/022) FREE THROW PERCENTAGE (min 3 made) 1000 (1-11)<		22		Wendell Green Jr. vs Saint Louis (11/27/2022)
9 johni Broome at Washington (1221/2022) FIELD GOAL ATTEMPTS 17 johni Broome at Kouth Carolina (01/21/2023) 17 johni Broome at Georgia (01/04/2023) johni Broome at Georgia (01/04/2023) 17 johni Broome at Mashington (1221/2022) johni Broome at Washington (1221/2022) 17 johni Broome at Washington (1221/2022) johni Broome at Washington (1221/2022) 3 PT FG MADE 83 (5-6) Chris Moore at Washington (1221/2022) 3 PT FG MADE 5 [7-8] johni Broome at Washington (1221/2022) 3 PT FG MADE 5 [7-8] johni Broome at Washington (1221/2022) 3 PT FG ATTEMPTS 9 Wendell Green Jr, * Winthrog (11/15/2022) 3 PT FG PERCENTAGE (min 2 made) 1.000 (2-2) Chris Moore at Washington (1221/2022) FREE THROW ATTEMPTS 15 Wendell Green Jr, * dio Massiopi St. (121/4/2023) 11 Wendell Green Jr, * dio Massiopi St. (121/4/2023) 11 Wendell Green Jr, * dio Massiopi St. (121/4/2023) 11 Wendell Green Jr, * dio Massiopi St. (121/4/2023) 11 Wendell Green Jr, * dio Massiopi St. (121/4/2023) 11000 (1-31)	FIELD GOALS MADE	12		Johni Broome at South Carolina (01/21/2023)
9 johni Broome vs Witchrop (11):52022) FIELD GOAL ATTEMPTS 17 johni Broome at Georgia (01)/04/2023) 17 johni Broome at Mashington (12/21/2022) 17 johni Broome at Georgia (01)/04/2023) 17 johni Broome at Mashington (12/21/2022) 17 johni Broome at Southern California (12/8/2022) 18 johni Broome at Southern California (12/8/2022) 3 PT FG MADE 5 19/10 Williams vs Masissippi St. (10/8/2023) 3 PT FG ATTEMPTS 9 9 Wendell Green Jr, vs Winthrop (11)/5/2022) 3 PT FG PERCENTAGE (min 2 made) 1.000 1.000 (2-2) Chris Moore at Washington (12/21/2022) 7 K.D. Johnson vs Colgate (12/0/2022) 7 K.D. Johnson vs Colgate (10/8/2023) 7 FREE THROWS MADE 110 1000 (2-2) Chris Moore at Washington (12/21/2022) 7 1.000 (2-2) Chris Moore at Washington (12/21/2022) 7 K.D. Johnson vs Nothwestern (N) (12/0/2023) Wendell Green Jr. at Ole Miss (01/0/2023) 7 K.D. Johnson vs Chrise (11/0/2022) Wendell Gre		9		Johni Broome at Georgia (01/04/2023)
FIELD GOAL ATTEMPTS 17 johni Broome at South Carolina (01/21/2023) 17 johni Broome at South Carolina (01/21/2023) johni Broome at Veshington (12/21/2022) 17 johni Broome at Veshington (12/21/2022) johni Broome at Veshington (12/21/2022) 17 johni Broome at Veshington (12/21/2022) johni Broome at Veshington (12/21/2022) 3 PT FG MADE 87 (7-8) johni Broome at Veshington (12/21/2022) 3 PT FG MADE 5 japini Williams vs Missispipi S. (01/14/2023) K.D. Johnson vs Colgate (12/02/2022) 3 PT FG ATTEMPTS 9 Wendell Green Jr. vs Winthrog (11/15/2022) 3 PT FG ATTEMPTS 9 Wendell Green Jr. vs Winthrog (11/15/2022) 3 PT FG ATTEMPTS 9 Wendell Green Jr. vs Winthrog (11/16/2023) FREE THROW MADE 11 Wendell Green Jr. vs Wonthrog (11/16/2022) FREE THROW ATTEMPTS 15 Wendell Green Jr. vs Georgia S. (12/14/2022) 1000 (2-2) Chr. Moore sk Winshigton (12/21/2022) 11 Wendell Green Jr. vs Georgia S. (12/14/2022) 11 Wendell Green Jr. vs Georgia S. (12/14/2022) 11 Wendell Green Jr. vs Georgia S. (12/14/2022) 1				Johni Broome at Washington (12/21/2022)
Image: Second				
17 johni Broome at Washington (12/12/022) FIELD GOAL PERCENTAGE (min 5 made) 37 57 (7.8) johni Broome at Washington (12/18/2022) 3 PT FG MADE 5 (7.8) johni Broome at Washington (12/18/2022) 3 PT FG MADE 5 (7.8) johni Broome at Suthern California (12/18/2022) 3 PT FG MADE 5 Japini Willmars V Mississipi St. (01/14/2023) 3 PT FG ATTEMPTS 9 Wendell Green Jr. st Winthrog (11/15/2022) 3 PT FG ATTEMPTS 9 Wendell Green Jr. st Winthrog (11/15/2022) 3 PT FG PERCENTAGE (min 2 made) 1000 (2.2) Chris Moore st Memphic (10/12/022) FREE THROW ATTEMPTS 15 Wendell Green Jr. vs Georgia St. (12/14/2022) FREE THROW ATTEMPTS 15 Wendell Green Jr. vs Georgia St. (12/14/2022) FREE THROW PERCENTAGE (min 3 made) 11.000 (1-11) Wendell Green Jr. vs Georgia St. (12/14/2023) 1000 (4-4) Zep Jasper at South Fa. (11/14/2023) 11000 (4-4) Zep Jasper at South Carolina (01/22/2023) 1000 (4-4) Zep Jasper at South Carolina (01/22/2023) 1000 (4-4) Zep Jasper at South Carolina (01/22/2023) 1	FIELD GOAL ATTEMPTS			
17 johni Broome x Winthrop 11/15/2022) FIELD GOAL PERCENTAGE (min 5 made) 875 (7.8) johni Broome at Subhron California (12/18/022) 3 PT FG MADE 5 jaylin Williams vs Masisapip SL. (11/18/022) 3 PT FG MADE 5 jaylin Williams vs Masisapip SL. (11/18/022) 3 PT FG ATTEMPTS 9 Wendel Green Jr, vs Winthrop (11/18/022) 3 PT FG ATTEMPTS 9 Wendel Green Jr, vs Winthrop (11/18/022) 3 PT FG PERCENTAGE (min 2 made) 1.000 (2-2) Chris Moore at Washington (12/21/022) 3 PT FG PERCENTAGE (min 2 made) 1.000 (2-2) Chris Moore at Washington (12/21/022) FREE THROWS MADE 11 Wendel Green Jr, vs Georgia St. (12/14/022) FREE THROW ATTEMPTS 15 Wendel Green Jr, vs Georgia St. (12/14/022) FREE THROW ATTEMPTS 15 Wendel Green Jr, vs Georgia St. (12/14/022) FREE THROW PERCENTAGE (min 3 made) 1000 (1-11) Wendel Green Jr, vs Masissippi St. (01/14/022) FREE THROW PERCENTAGE (min 3 made) 1000 (1-11) Wendel Green Jr, vs Masissippi St. (01/14/022) 11 Wendel Green Jr, vs Masissippi St. (01/14/022) 1.000 (1-7) </th <th></th> <th></th> <th></th> <th></th>				
FIELD GOAL PERCENTAGE (min 5 made) 875 (7.6) John Broome at Southern California 112/18/2022) 3 PT FG MADE 5 Jayifi Washington (12/12/2022) (7.6) Jayifi Williams vs Missispi St. (01/14/2023) 3 PT FG MADE 5 Jayifi Williams vs Missispi St. (01/14/2023) (7.6) Jayifi Williams vs Missispi St. (01/14/2023) 3 PT FG ATTEMPTS 9 Wendell Green Jr. vs Wintrop (11/15/2022) (7.6) (7.6) 3 PT FG ATTEMPTS 9 Wendell Green Jr. vs Wintrop (11/15/2022) (7.6) (7.6) 3 PT FG ATTEMPTS 9 Wendell Green Jr. vs Wintrop (11/15/2022) (7.6) (7.7) 3 PT FG ATTEMPTS 10.00 (2.2) Chris Moore st Menphis (10/12/022) (7.7) FREE THROW MADE 11 Wendell Green Jr. vs Georgia St. (12/14/2022) (7.7) Wendell Green Jr. vs Georgia St. (12/14/2022) 11 Wendell Green Jr. vs Oth Fia. (11/12/022) (11/10/12/12/12) (11/10/12/12) (11/10/12/12) FREE THROW PERCENTAGE (min 3 made) 1.000 (11/11) Wendell Green Jr. at US (10/12/022) (11/12/022) 1000 (11/11) Wendell Green Jr. at US (10/12/022) (11/12				
833 (5-6) Jayrin Moore at Washington (1221/2022) 3 PT FG MADE 5 K.D. Johnson vs Colgate (12/02/2022) 3 PT FG MADE 4 Wendel Green Jr, vs Winchrop (11/2/2022) 3 PT FG ATTEMPTS 9 Wendel Green Jr, vs Winchrop (11/2/2022) 3 PT FG ATTEMPTS 9 Wendel Green Jr, vs Winchrop (11/2/2022) 3 PT FG PERCENTAGE (min 2 made) 1.000 (2-2) Chris Moore at Washington (12/2/10/202) FREE THROW S MADE 11 Wendel Green Jr, vs Georgia St. (12/14/022) FREE THROW ATTEMPTS 15 Wendel Green Jr, vs Georgia St. (12/14/022) FREE THROW ATTEMPTS 15 Wendel Green Jr, vs Georgia St. (12/14/022) FREE THROW ATTEMPTS 15 Wendel Green Jr, vs Georgia St. (12/14/022) FREE THROW PERCENTAGE (min 3 made) 1000 (1-11) Wendel Green Jr, vs Georgia St. (12/14/022) 1000 (4-4) Zep Jasper at South File. (11/12/022) 11 Wendel Green Jr, vs Georgia St. (12/14/022) 1000 (4-4) Zep Jasper at South File. (11/12/022) 11 Wendel Green Jr, at West Wrighia (01/12/022) 11000 (4-4) Zep Jasper at South Carolina (01/21/022)				
3 PT FG MADE 5 Jaylin Williams vs Missispip St. (1/14/2023) 3 PT FG ATTEMPTS 9 Wendell Green Jr. vs Winthrop (11/15/2022) 3 PT FG ATTEMPTS 9 Wendell Green Jr. vs Winthrop (11/15/2022) 3 PT FG PERCENTAGE (min 2 made) 1.000 (2-2) Chris Moore vs Mengha Masin (11/07/2022) 3 PT FG PERCENTAGE (min 2 made) 1.000 (2-2) Chris Moore vs Mengha Masin (11/07/2022) FREE THROWS MADE 11 Wendell Green Jr. vs Georgia St. (12/14/2022) FREE THROW ATTEMPTS 15 Wendell Green Jr. vs Georgia St. (12/14/2022) FREE THROW PERCENTAGE (min 3 made) 1.000 (11-11) Wendell Green Jr. vs Mississiph St. (01/14/2023) 1000 (17-7) Wendell Green Jr. vs Mississiph St. (01/14/2023) (11/12/2022) 1000 (17-7) Wendell Green Jr. vs Mississiph St. (01/14/2023) (10/14/2023) 1000 (17-7) Wendell Green Jr. vs Mississiph St. (01/14/2023) (10/14/2023) 1000 (17-7) Wendell Green Jr. vs Mississiph St. (01/14/2023) (10/14/2023) 1000 (13-11) Wendell Green Jr. vs Mississiph St. (01/14/2023) 1000 (4-4) Zepa	FIELD GOAL PERCENTAGE (min 5 made)			
4 (Å), phrson vs Colgate (12)02/2022) 3 PT FG ATTEMPTS 9 Wendell Green Jr. st Winthrog (11)5/2022) 3 PT FG ATTEMPTS 9 Wendell Green Jr. st Tennessee (02/04/2023) 3 PT FG PERCENTAGE (min 2 made) 1.000 (2-2) Chris Moore at Washington (12)21/2022) FREE THROW SMADE 110 Wendell Green Jr. st Georgia St. (12)4/2022) FREE THROW ATTEMPTS 15 Wendell Green Jr. st Georgia St. (12)4/2022) FREE THROW ATTEMPTS 15 Wendell Green Jr. st Georgia St. (12)4/2022) FREE THROW ATTEMPTS 15 Wendell Green Jr. st Georgia St. (12)4/2022) FREE THROW ATTEMPTS 15 Wendell Green Jr. st Georgia St. (12)4/2022) FREE THROW PERCENTAGE (min 3 made) (1000 (111) Wendell Green Jr. st Ole Miss (01)/02/2023) 1000 (4-4) Zop Isper at South Fill (11)1/2022) (11)2/2022) 1000 (4-4) Zop Isper at South Caroling (01/21/2023) (1000 1000 (4-4) Zop Isper at South Caroling (01/21/2023) (1001/21/2023) 1000 (3-3) Johin Broome vs Georgia (02/01/2023) (20/12/2023) 1000 (3-3)			(5-6)	
4 Wendell Green Jr. vs Winthrog (11)2022) 3 PT FG ATTEMPTS 9 Wendell Green Jr. at Tennesse (02)04/2023) 3 PT FG PERCENTAGE (min 2 made) 1.000 (2-2) Chris Moore vs Mengha (N) (12)10/2023) FREE THROWS MADE 11 Wendell Green Jr. at Genrage Mason (11)07/0223 FREE THROWS MADE 11 Wendell Green Jr. at Genragi St. (12)14/0223) FREE THROW ATTEMPTS 15 Wendell Green Jr. vs Georgia St. (12)14/0223) FREE THROW PERCENTAGE (min 3 made) 1000 (11-11) Wendell Green Jr. vs Georgia St. (12)14/0223) FREE THROW PERCENTAGE (min 3 made) 1000 (17)7 Wendell Green Jr. vs Masissippi St. (01)14/0223) FREE THROW PERCENTAGE (min 3 made) 1000 (17)7 Wendell Green Jr. vs Masissippi St. (01)14/0223) 1000 (17)7 Wendell Green Jr. vs Masissippi St. (01)14/2023) (1004/4) 1000 (17)7 Wendell Green Jr. vs Masissippi St. (01)12/2023) (1004/4) 1000 (13)100 (4)4 Zep Jasper at South Canina (01)22/2023) (1004/4) 1000 (3)3 Johni Broome vs Georgia (20)10/2023) (1000 (3)3 Johni Broome vs Georgia (20)10/2023)	3 PT FG MADE			
3 PT FG ATTEMPTS 9 Wendell Green jr. at Tennessee (0240202) 3 PT FG PERCENTAGE (min 2 made) 1.000 (2-2) Chris Moore at Washington (1221/2022) 3 PT FG PERCENTAGE (min 2 made) 1.000 (2-2) Chris Moore at Washington (1221/2022) FREE THROW SMADE 11 Wendell Green jr. vio Georgia St. (1214/2022) FREE THROW ATTEMPTS 15 Wendell Green jr. vio Georgia St. (1214/2022) FREE THROW ATTEMPTS 15 Wendell Green jr. vio Georgia St. (1214/2022) FREE THROW PERCENTAGE (min 3 made) 1.000 (1-11) Wendell Green jr. vio Georgia St. (1214/2022) FREE THROW PERCENTAGE (min 3 made) 1.000 (1-11) Wendell Green jr. vio Seorgia St. (1214/2022) 1.000 (1-11) Wendell Green jr. vio Seorgia St. (1214/2022) (1/12/2022) 1.000 (1-11) Wendell Green jr. vio Seorgia St. (1214/2022) (1/12/2022) 1.000 (1-4) Wendell Green jr. vio Seorgia St. (1214/2023) (1/12/2022) (1/12/2022) 1.000 (1-4) Wendell Green jr. vio Seorgia St. (1/12/2023) (1/12/2023) (1/12/2023) (1/12/2023) (1/12/2023) (1/12/2023) (1/12/2023)				
9 K.D. phrson vs George Mason (11/07/02/2) 3 PT FG PERCENTAGE (min 2 made) 1000 (2:2) Chris Moore at Washington (12/21/02/22) FREE THROWS MADE 11 Wendell Green Jr. at Ole Miss (01/10/02/23) FREE THROW ATTEMPTS 15 Wendell Green Jr. vs Georgia St. (12/14/02/23) FREE THROW PERCENTAGE (min 3 made) 1000 (1-11) Wendell Green Jr. vs Georgia St. (12/14/02/23) FREE THROW PERCENTAGE (min 3 made) 1000 (1-11) Wendell Green Jr. vs Georgia St. (12/14/02/23) FREE THROW PERCENTAGE (min 3 made) 1000 (1-11) Wendell Green Jr. vs Georgia St. (12/14/02/23) FREE THROW PERCENTAGE (min 3 made) 1000 (1-11) Wendell Green Jr. vs Missispip St. (10/14/02/23) 1000 (7-7) KD. Johnson vs Northwestern (N) (11/23/02/2) (10/14/02/2) 1000 (4-4) Vendell Green Jr. et Old Wissispip St. (10/14/02/2) 1000 (4-4) Zeorga St. St. (12/12/02/2) 1000 (3-3) Johni Broome vs Georgia (20/12/02/3) 1000 (3-3) Johni Broome vs Georgia (20/12/02/3) 1000 (3-3) Johni Broome vs Georgia (20/12/02/3) 1000<				
3 PT FG PERCENTAGE (min 2 made) 1.000 (2.2) Chris Moore vs Memphis (N) (12/10/2023) FREE THROWS MADE 11 Wendell Green Jr. vs Georgia St. (12/14/2023) FREE THROW ATTEMPTS 11 Wendell Green Jr. vs Georgia St. (12/14/2022) FREE THROW ATTEMPTS 11 Wendell Green Jr. vs Georgia St. (12/14/2022) FREE THROW PERCENTAGE (min 3 made) 1.000 (13.11) Wendell Green Jr. vs Georgia St. (12/14/2022) FREE THROW PERCENTAGE (min 3 made) 1.000 (13.11) Wendell Green Jr. vs Georgia St. (12/14/2022) FREE THROW PERCENTAGE (min 3 made) 1.000 (13.11) Wendell Green Jr. vs Georgia St. (12/14/2023) 1.000 (14.11) Wendell Green Jr. vs Mothwestern (N) (12/12/022) (10.01/12/022) 1.000 (14.11) Wendell Green Jr. vs Memphis (N) (12/12/023) (10.01/12/022) 1.000 (14.41) Zep Jasper at South Carolina (01/12/022) (10.01/12/022) 1.000 (14.41) Zep Jasper at South Carolina (01/12/10/23) (10.01/12/10/23) 1.000 (14.41) Zep Jasper at South Carolina (01/12/10/23) (10.01/12/10/23) 1.000 (3.3) Johini Broome vs Georgia (10/14/10/23) <th>3 PT PG ATTEMPTS</th> <th></th> <th></th> <th></th>	3 PT PG ATTEMPTS			
1.000 (2-2) Chris Moore vs Memphis (N) (12/10/2022) FREE THROWS MADE 11 Wendell Green Jr. 410 (MS 10/10/2023) FREE THROW ATTEMPTS 15 Wendell Green Jr. 40 (MS 10/10/2023) FREE THROW ATTEMPTS 15 Wendell Green Jr. 40 (MS 10/10/2023) FREE THROW PERCENTAGE (min 3 made) 1.00 (11-11) Wendell Green Jr. vs Gorgia St. (12/14/2022) FREE THROW PERCENTAGE (min 3 made) 1.000 (11-11) Wendell Green Jr. vs Missispip St. (10/12/2023) FREE THROW PERCENTAGE (min 3 made) 1.000 (11-11) Wendell Green Jr. vs Missispip St. (10/12/2023) 1.000 (17-7) KD. Johnson vs Northwestern (W) (11/2/2022) (10/12/2023) 1.000 (4-4) Dapser at South Grania (01/2/2023) (10/02/202) 1.000 (4-4) Dapser at South Grania (01/2/2023) (20/12/202) 1.000 (4-4) Allen Fanigan vs Bradley (W) (11/2/2023) (20/12/202) 1.000 (3-3) Johni Broome vs Georgia (20/12/203) (20/12/202) 1.000 (3-3) Johni Broome vs Georgia (20/12/203) (20/12/202) 1.000 (3-3) Johni Broome vs Georgia	2 DT EC DEDCENTACE (min 2 made)	-	(2.2)	
FREE THROWS MADE 11 Wendell Green Jr. vs Georgia St. (12/14/2022) FREE THROW ATTEMPTS 15 Wendell Green Jr. vs Georgia St. (12/14/2022) 11 Wendell Green Jr. vs Georgia St. (12/14/2023) 11 Wendell Green Jr. vs Out Fia. (11/12/2023) 11 Wendell Green Jr. vs Out Fia. (11/12/2023) 1000 (11-11) Wendell Green Jr. vs Out Fia. (11/12/2023) 1000 (12/14) Wendell Green Jr. vs Out Fia. (11/12/2023) 1000 (7-7) Wendell Green Jr. vs Out Fia. (11/12/2023) 1000 (4-4) Zep Jasper at South Canina (01/22/2023) 1000 (4-4) Zep Jasper at South Canina (01/22/2023) 1000 (4-4) Zaplasper at South Canina (01/22/2023) 1000 (3-3) Johni Broome vs Georgia (20/10/2023) 1000 (3-3) Johni Broome vs Georgia (20/10/2023) 1000 (3-3) Johni Broome vs Georgia (20/10/2023) 1000 (3-3) Johni	3 PT FG PERCENTAGE (min 2 made)			
11 Wendell Green jr. vs. Georgia St. (12/14/2022) FREE THROW ATTEMPTS 15 Wendell Green jr. vs. Georgia St. (12/14/2022) 11 Wendell Green jr. vs. Georgia St. (12/14/2022) Wendell Green jr. vs. Georgia St. (12/14/2022) FREE THROW PERCENTAGE (min 3 made) 1.000 (11-11) Wendell Green jr. vs. Global Global Green jr. vs. Global	EREE THROWS MADE		(2-2)	
FREE THROW ATTEMPTS 15 Wendell Green jr. vs Georgia St. (1214/022) 11 Wendell Green jr. at Ole Miss (01/10/023) Wendell Green jr. at Ole Miss (01/10/023) 11 Wendell Green jr. at Ole Miss (01/10/023) Wendell Green jr. at Ole Miss (01/10/023) 1000 (11-11) Wendell Green jr. at Ole Miss (01/10/023) 1000 (11-11) Wendell Green jr. st Social Sissippi St. (01/42/023) 1000 (7-7) Wendell Green jr. st Social Sissippi St. (01/42/023) 1000 (4-4) Johnson sv Northwestem (NI (121/20/023) 1000 (4-4) Zeg Jasper at South Carolina (01/22/023) 1000 (3-3) Johni Broome vs Georgia (02/04/2023) 1000 (3-3) Johni Broome vs Georgia (02/04/2023) 1000 (3-3) Johni Broome vs Georgia (02/04/2023) 1000 (3-3) Johni Broome vs Georgia (02/04/2023) <				
11 Wendell Green jr. st. Ole Miss (01/10/2023) FREE THROW PERCENTAGE (min 3 made) 1.000 (11.11) Wendell Green jr. vs. Missispip St. (10/14/2023) FREE THROW PERCENTAGE (min 3 made) 1.000 (11.11) Wendell Green jr. vs. Missispip St. (10/14/2023) 1.000 (7-7) K.D. Johnson vs. Northwestern (W) (11/24/2023) 1.000 1.000 (4-4) Wendell Green jr. rs. Wissispip St. (10/14/2023) 1.000 1.000 (4-4) Wendell Green jr. ra. West Winglinis (01/28/2023) 1.000 1.000 (4-4) Zep Jasper 4 South Canolina (01/21/2023) 1.000 1.000 (4-4) Zep Jasper 4 South Canolina (01/21/2023) 1.000 1.000 (4-4) Zep Jasper 4 South Canolina (01/21/2023) 1.000 1.000 (4-4) Zep Jasper 4 South Canolina (01/21/2023) 1.000 1.000 (3-3) Johni Broome vs Georgia (02/01/2023)	FREE THROW ATTEMPTS			
11 Wendell Green jr. vs South Fis: (111/10/22) FREE THROW PERCENTAGE (min 3 made) 1.000 (11-11) Wendell Green jr. vs Mississippi St. (01/14/2023) 1.000 (7-7) Wendell Green jr. vs Mississippi St. (01/14/2023) 1.000 (7-7) Wendell Green jr. vs Mississippi St. (01/14/2023) 1.000 (7-7) K.D. Johnson vs Northwestern (NI (112/20/22) 1.000 (4-4) Zep Jasper at South Carolina (01/22/022) 1.000 (4-4) Zep Jasper at South Carolina (01/22/023) 1.000 (3-3) Johni Broome vs Georgia (02/04/023) 1.000 (3-3) Johni Broome vs Georgia (02/04/0202) ASSISTS <				
FREE THROW PERCENTAGE (min 3 made) 1000 (11.11) Wendell Green (r, wissispip 5: (011/42023) 1000 (7.7) Wendell Green (r, wissispip 5: (011/42023) (01/12/0022) 1000 (7.7) KD, phrson vs Northwestern (N) (11/23/0022) 1000 (4.4) Ventell Green (r, wissispip 5: (011/42/023)) 1000 (4.4) Ventell Green (r, wissispip 5: (011/42/023)) 1000 (4.4) Vents Virginia (01/28/023) 1000 (4.4) Vents Virginia (01/28/023) 1000 (4.4) Vents Virginia (01/28/023) 1000 (4.4) Chris Moore vs Mempilo (01/21/2023) 1000 (4.4) Chris Moore vs Mempilo (02/01/2023) 1000 (3.3) Johni Broome vs Georgia (02/01/2023) 1000 (3.3) Vendell Green (r, t 15/01/40/203) 1000 (3.3) Johni Broome vs Georgia (02/01/2023) 1000 (3.3) Johni Broome vs Georgia (02/01/2023) 1000 (3.3) Vendell Green (r, t 15/022) ASSISTS 12 Wendell Green (r, t 20/01/2023) 13 Johni Broome vs Georgia (02/01/2023)				
1.000 (7-7) Wendell Green Jr. vs Missispip 54. (101/42023) 1.000 (7-7) KC, bhosn vs Northwestern (N) (11/23/022) 1.000 (4-4) Wendell Green Jr. at West Virginia (01/28/2023) 1.000 (4-4) Zep Jasper at South Carolina (01/21/2023) 1.000 (4-4) Zep Jasper at South Carolina (01/21/2023) 1.000 (4-4) Zep Jasper at South Carolina (01/21/2023) 1.000 (4-4) Jayin Willimus vs Artanass (01/07/2023) 1.000 (4-4) Aleri Iranjan vs Bradity (N) (11/22/2021) 1.000 (3-3) Johni Broome vs Georgia (02/01/2023) 1.000 (3-3) Johni Broome vs Georgia (02/01/2023) 1.000 (3-3) Wendell Green Jr. at Georgia (01/04/2023) 1.000 (3-3) Johni Broome vs Georgia (02/01/2023) 1.000 (3-3) Johni Broome vs Georgia (01/04/2023) 1.000 (3-3) Johni Broome vs Georgia (01/04/2023) 1.000 (3-3) Vendell Green Jr. at Georgia (01/04/2023) 1.000 (3-3) Johni Broome vs Georgia (01/04/2023) 1.000 To more vs Winthreg 111/15/2022)	FREE THROW PERCENTAGE (min 3 made)	1.000	(11-11)	
1000 (4-4) Wendell Green Jr, at West Virginia (01/21/2023) 1000 (4-4) Zep Jasper at South Carolina (01/21/2023) 1000 (4-4) Zep Jasper at South Carolina (01/21/2023) 1000 (4-4) Jaylin Williams vs Arkanas (01/07/2023) 1000 (4-4) Zep Jasper at South Carolina (01/21/2023) 1000 (4-4) Zep Jasper at South Carolina (01/21/2023) 1000 (4-4) Zep Jasper at South Carolina (01/21/2023) 1000 (3-3) Johni Broome vs Georgia (01/04/2023) 1000 (3-3) Johni Broome vs Georgia (01/04/2023) 1000 (3-3) Vendell Green Jr, at Georgia (01/04/2023) 1000 (3-3) Johni Broome vs Georgia (01/04/2023) 1000 (3-3) Johni Broome vs Georgia (01/04/2023) 1000 (3-3) Johni Broome vs Georgia (01/04/2023) 11000 (3-3) Vendell Green Jr, at Georgia (01/04/2023) 12 Wendell Green Jr, at Georgia (01/04/2023) 13 Johni Broome vs South Carolina (01/21/2023) 7 Tre Donaldson at Washington (12/21/2022) 7 Wendell		1.000	(7-7)	
1.000 (4-4) Zep Jasper at South Carolia (01/21/2023) 1.000 (4-4) Zep Jasper at South Carolia (01/21/2023) 1.000 (4-4) Lapit Millims vs Arkansse (01/07/0023) 1.000 (3-3) Johni Broome vs Georgia (02/01/2023) 1.000 (3-3) Wendell Green Jr. et Log (01/18/2023) 1.000 (3-3) Wendell Green Jr. et Log (01/18/2023) 1.000 (3-3) Kontor vs Txass Southern (01/18/2023) 1.000 (3-3) Christ Moore vs Txass Southern (01/18/2023) ASSISTS 12 Wendell Green Jr. et Log (02/04/2023) 7 Tre Donadison at Wushington (12/12/2022) STEALS 4 Wendell Green Jr. et Georgis (02/04/2023) 4 Wendell Green Jr. et Georgis (02/04/2023) 4 Wendell Green Jr. et Southern California (12/18/2022) 4 Wendell Green Jr. et Southern California (12/18/2022) 4 Wendell Green Jr.		1.000	(7-7)	K.D. Johnson vs Northwestern (N) (11/23/2022)
1.000 (4-4) Jaylin Williams vs Arkanses (01070203) 1.000 (4-4) Allen Flanigan vs Bradik (W) (122102023) 1.000 (4-4) Allen Flanigan vs Bradik (W) (1222022) 1.000 (3-3) John Broome vs Georgia (0201/2023) 1.000 (3-3) John Broome 4 South Carolina (012/2023) 1.000 (3-3) Wendel Green Jr, at Carolina (012/2023) 1.000 (3-3) Wendel Green Jr, at Georgia (0104/2023) 1.000 (3-3) Chris Moore vs Texas Southen (111R0202) REBOUNDS 18 John Broome vs Winthrop (12/1023) 1.000 (3-3) Vendel Green Jr, at Georgia (0104/2023) ASSISTS 12 Wendel Green Jr, at Georgia (0102/1023) 7 Tre Donaldson at Washington (12/21/2023) 7 Tre Donaldson at Suther Carolina (01/21/2023) 8 Johni Broome vs Golgate (12/02/2023) 4 Wendel Green Jr, at Georgia (10/4/2023) 4 Wendel Green Jr, at South Carolina (01/21/2022) 5 4 Wendel Green Jr, at South Carolina (12/18/2022) 4 Wendel Green Jr, at Southern (111/18/2022) Johni		1.000	(4-4)	Wendell Green Jr. at West Virginia (01/28/2023)
I 000 (4-4) Chris Moore vs Memphic (%) (12/10/2022) I 000 (4-4) Allen Finigan vs Bradley (%) (11/2/2022) I 000 (3-3) Johni Broome vs Georgia (02/01/2023) I 000 (3-3) Johni Broome vs Georgia (02/01/2023) I 000 (3-3) Wendell Green Jr. et LSU (01/18/2023) I 000 (3-3) Un Moore vs Texas Southem (11/18/2023) I 000 (3-3) Johni Broome vs Georgia (02/01/2023) I 000 (3-3) Johni Broome vs Georgia (02/01/2023) I 000 (3-3) Chris Moore vs Texas Southem (11/18/2022) ASSISTS 12 Wendell Green Jr. et LSU (01/12/2023) 7 Igaini Milmans vs Texas AAM (01/25/2023) 7 Tre Donaldson at Washington (12/12/2022) STEALS 4 Wendell Green Jr. es Glassispipl S: (01/14/2023)		1.000	(4-4)	Zep Jasper at South Carolina (01/21/2023)
1.000 (4-4) Allen Flangan vs Bradley (M) (11/12/2022) 1.000 (3-3) Johni Broome vs Georgia (02/01/2023) 1.000 (3-3) Johni Broome at South Carolina (01/21/023) 1.000 (3-3) Wendell Green Jr, at Georgia (01/04/023) ASSISTS 12 Wendell Green Jr, at South Carolina (01/21/023) 7 Wendell Green Jr, at South Carolina (01/21/023) 17 7 Tre Donaldson at Washington (12/21/022) 17 8 Vendell Green Jr, at South Carolina (01/21/022) 14 4 Wendell Green Jr, at South Carolina (01/21/022) 14 5 4 Wendell Green Jr, at South Carolina (01/21/022) 14 8 Johni Broome vs Colgate (12/02/022) 19/14/14/022) 19/14/14/022) 8 Johni Broome vs George Mason (11/07/022) 19/14/14/04/02) 10/14/14/022)				
I 000 (3-3) Johni Broome vs Georgia (020/12023) I 000 (3-3) Johni Broome at South Carolina (01/21/2023) I 000 (3-3) Wendell Green Jr. at LSU (01/38/2023) I 000 (3-3) Wendell Green Jr. at LSU (01/38/2023) I 000 (3-3) Wendell Green Jr. at LSU (01/38/2023) I 000 (3-3) Um Morev vs Texas Southem (11/38/2023) I 000 (3-3) Christ Morev vs Texas Southem (11/38/2023) ASSISTS 13 Johni Broome vs Winthrop (11/5/2023) ASSISTS 12 Wendell Green Jr. at South Carolina (01/21/2023) T Tex Donaldson at Washington (12/21/2023) T Tre Donaldson at Washington (12/21/2022) STEALS 4 Wendell Green Jr. at Tennessee (02/04/2023) 4 Wendell Green Jr. at Southern California (12/18/2022) 4 Johni Broome vs Southern California (12/18/2022) 4 Johni Broome vs Golaget (12/02/2022)			(4-4)	Chris Moore vs Memphis (N) (12/10/2022)
1.000 (3-3) johni Broome at South Carolina (01/21/2023) 1.000 (3-3) Wendell Green Jr. at LSU (01/18/2023) 1.000 (3-3) Wendell Green Jr. at LSU (01/18/2023) 1.000 (3-3) Chris Moore vs Texas Southen (11/18/2023) 1.000 (3-3) Johni Broome vs Keorgia (02/01/2023) 1.000 (3-3) Johni Broome vs Winthop (11/15/2023) ASSISTS 12 Wendell Green Jr. at Control (01/12/2023) 7 Jaylin Williams vs Texas ASM (01/25/2023) Yest Statistics 7 Jaylin Williams vs Texas ASM (01/25/2023) Yest Statistics 7 Tre Donaldson at Washington (12/21/2022) Yest Statistics 8 Wendell Green Jr. at Statistics Vs (10/14/2023) Yest Statistics Vs (10/14/2023) 7 Tre Donaldson at Southern (11/18/2022) Yest Statistics Vs (11/27/2022) 4 Wendell Green Jr. with Statistics Vs (11/17/2022) Jaylin Williams vs Texas Southern (11/18/2022) 4 Jaylin Williams vs Texas Southern (11/18/2022) Jaylin Williams vs Texas Southern (11/18/2022) 4 Johni Broome vs George Mason (11/17/2022) Jaylin Williams vs Texas Southern (11/18/2022)				
1.000 (3-3) Wendell Green Jr. Ed CSU (01/18/2023) 1.000 (3-3) Wendell Green Jr. Ed CSU (01/18/2023) 1.000 (3-3) Wendell Green Jr. Ed CSU (01/18/2023) 1.000 (3-3) Chris Moore vs Texas Southern (11/18/2022) REBOUNDS 18 Johni Broome vs Georgia (02/01/2023) 13 Johni Broome vs Georgia (02/01/2023) ASSISTS 12 Wendell Green Jr. et Gouth Carolina (01/27/2023) 7 Wendell Green Jr. et Gouth Carolina (01/27/2023) 7 Wendell Green Jr. et Gouth Carolina (01/27/2022) STEALS 4 Wendell Green Jr. et South Carolina (01/27/2022) 4 Wendell Green Jr. et South Carolina (01/27/2022) 5 4 Wendell Green Jr. et South Carolina (01/27/2022) 4 Wendell Green Jr. et South Carolina (01/27/2022) 4 Wendell Green Jr. et Southern California (12/18/2022) 4 Wendell Green Jr. et Southern California (12/18/2022) 4 Johni Broome vs Gouthern (11/27/2022) 4 Wendell Green Jr. et Southern California (12/18/2022) 4 Wendell Green Jr. Southern California (12/18/2022) 4 </th <th></th> <th></th> <th></th> <th></th>				
1.000 (3-3) Wendell Green (r. at Georgia (01/04/2023) REBOUNDS 18 Johni Broome vs Texas Southern (11/18/2022) ASSISTS 13 Johni Broome vs Winthrog (11/15/2023) ASSISTS 12 Wendell Green (r. at Georgia (02/01/2023) 7 Jaylin Williams vs Texas ASM (01/22/2023) 7 Wendell Green (r. at South Carolina (01/22/2023) 7 Wendell Green (r. at South Carolina (01/22/2023) 7 Tre Donaldson at Washington (12/21/2023) 8 Vendell Green (r. at South Carolina (02/2023) 7 Tre Donaldson at Southern (11/18/2022) 4 Wendell Green (r. at Southern (11/18/2022) 4 Johni Broome vs Calget (12/02/2023) 9 Johni Broome vs Calget (12/02/2023) 8 Johni Broome vs Calget (12/02/2022) 8 Johni Broome vs Calget (12/02/2022)				
1.000 (3-3) Chris Moore vs Faxas Southern (11/18/2022) REBOUNDS 18 johni Broome vs Georgia (02/01/203) 13 johni Broome vs Winholt (10/12/023) ASSISTS 12 Wendell Green jr, at South Carrillan (10/12/023) 7 jaylin Williams vs Texas AGM (01/22/023) 7 Wendell Green jr, at Ole Miss (01/10/2023) 7 Wendell Green jr, at South Carrillan (10/12/10/23) 7 Wendell Green jr, at South Carrillan (21/12/022) STEALS 4 4 Wendell Green jr, at Souther Callionraia (12/18/2022) 4 Wendell Green jr, vs Missispio St. (01/14/2023) 4 Johni Broome vs Colgate (12/02/2022) 4 Johni Broome vs George Mason (11/16/2022) 4 Johnis Orse ex Southern (11/16/2022) 5 8 Johnis Moore vs Southern (11/16/2022)				
REBOUNDS 18 johni Broome vs (Georgia (2020/2023) ASSISTS 13 johni Broome vs (Georgia (2020/2023) ASSISTS 12 Wendell Green jr, at South Carolina A&M (01/2/023) 7 ibylin Williams vs Torack A&M (01/2/023) 7 Wendell Green jr, at Ole Miss (01/10/2023) 7 Tre Donaldson at Washington (12/2/2023) 7 Wendell Green jr, r at Ole Miss (01/10/2023) 7 Wendell Green jr, r utorsese (02/04/2023) 7 Wendell Green jr, r vs Missispip St. (10/14/2023) 4 Wendell Green jr, r vs Missispip St. (10/14/2023) 4 Wendell Green jr, r vs Missispip St. (10/14/2023) 4 Wendell Green jr, vs Missispip St. (10/14/2023) 4 Wendell Green jr, vs Missispip St. (10/14/2023) 4 Wendell Green jr, vs Missispip St. (10/14/2023) 4 Johni Broome vs Colgate (12/02/2022) 4 Johni Broome vs George Mason (11/07/022) 8 Johnis Torome vs Saint Louis (11/27/2022)				
13 johni Broome vs Winthrop (11/15/2022) ASSISTS 12 Wendell Green jr. at South Carolina (01/21/02/3) 7 jayiin Williams vs Texas AdM (01/25/02/3) 7 Wendell Green jr. at Ole Miss (01/10/02/3) 7 Tre Donaldson at Washington (12/21/02/3) 5TEALS 4 4 Wendell Green jr. at Tennessee (02/40/23) 4 Wendell Green jr. at Sissippi St. (01/14/02/3) 4 Wendell Green jr. vs Missispi St. (01/14/02/3) 4 Wendell Green jr. vs Missispi St. (01/14/02/3) 4 Wendell Green jr. vs Missispi St. (01/14/02/2) 4 Johni Broome vs Colgate (12/02/02/2) 4 Johni Broome vs Colgate (12/02/02/2) 4 Johnis more Searge Mason (11/07/02/2) 8 Johnis More vs Saint Louis (11/27/02/2)	REPOUNDS		(3-3)	
ASSISTS 12 Wendell Green Jr, at South Carolina (01/2/2023) jayini Williams vs Toxas AAM (01/2/2023) 7 jayini Williams vs Toxas AAM (01/2/2023) Yestiman vs Toxas AAM (01/2/2023) 7 Wendell Green Jr, at Ole Miss (01/10/2023) Yestiman vs Toxas AAM (01/2/2023) 5TEALS 4 Wendell Green Jr, at Tennessee (02/04/2023) 4 Wendell Green Jr, r at Tennessee (02/04/2023) 4 Wendell Green Jr, r st Mississipi St. (01/14/2023) 4 Wendell Green Jr, r vs Mississipi St. (01/14/2023) 4 Wendell Green Jr, r vs Mississipi St. (01/14/2023) 4 Wendell Green Jr, r vs Mississipi St. (01/14/2023) 4 Johni Broome vs Colgate (12/02/2022) 4 Johni Broome vs Goutern (11/18/2022) 4 Johnis Torome vs George Mason (11/10/7022) 8 Johnis Torome vs Saint Louis (11/27/2022)	REDOURDS			
7 jaylin Williams vs Texas A&M (01/25/2023) 7 Wendell Green (r. at Ole Miss (01/10/2023) 7 Tre Donaldson at Washington (12/21/2022) STEALS 4 Wendell Green (r. st Missispipi St. (01/14/2023) 4 Tre Donaldson at Southern Callformit (12/18/2022) 4 Jjohni Srome vs Golget (12/02/2022) 4 Jaylin Williams vs Texas Southern (11/18/2022) 4 K.D. Johnson vs George Mason (11/10/7022) BLOCKED SHOTS 8 Johni Brome vs Sangle Louis (11/27/2022)	ASSISTS			
7 Wendell Green (r. at Ole Miss (01/2002a)) 7 Tre Donaldson at Weshington (12/21/2022) STEALS 4 Wendell Green (r. at Tennessee (02/04/2023)) 4 Wendell Green (r. at Tennessee (02/04/2023)) 4 Wendell Green (r. st Mississipi St. (01/14/2023)) 4 Tre Donaldson at Studente California (12/18/2022) 4 Johni Broome vs Calgate (12/02/2022) 4 Johnis Broome vs Calgate (12/02/2022) 4 Johnis Broome vs George Mason (11/07/2022) BLOCKED SHOTS 8 Johnis Broome vs Saint Long (11/27/2022)	1001010			
7 Tre Donaldson at Washington (12/21/2022) STEALS 4 Wendell Green Jr. vs Mississiphi St. (01/4/2023) 4 Wendell Green Jr. vs Mississiphi St. (01/4/2023) 4 Wendell Green Jr. vs Mississiphi St. (01/4/2023) 4 Tre Donaldson at Southern California (12/18/022) 4 Ijohni Broome vs Calgate (12/02/022) 4 Jaylin Williams vs Texas Southern (11/07/022) 8 Johni Broome vs Calgate Louis (11/27/022)				
STEALS 4 Wendell Green (r, witssispip St. (01/14/0203) 4 Wendell Green (r, witssispip St. (01/14/0203) 4 Tre Donaldson at Southern California (12/18/0202) 4 Johnil Broome vs Colgate (12/02/0202) 4 Jaylin Willmars vs Texas Southern (11/18/0202) 4 Jaylin Willmars vs Texas Southern (11/18/0202) 4 Johnis Broome vs George Mason (11/07/0202) 4 Johnis Torome vs Saint Loos (11/12/70202) 8 Johnis Torome vs Saint Loos (11/12/70202)		7		
4 Wendell Green Jr. vs Mississippi St. (01/14/2023) 4 Tre Donaldson at Southern California (21/28/2022) 4 Johni Broome vs Colgate (12/08/2022) 4 Jaylin Williams vs Texas Southern (11/18/2022) 4 Jaylin Williams vs Texas Southern (11/18/2022) 4 K.D. Johnson vs George Mason (11/07/2022) 8 Johni Broome vs Calificati Louis (11/27/2022)	STEALS			
4 Tre Donaldson at Southern Califormia (1218/8/02/2) johni Srome vs Colgete (1206/2002) jaylin Williams vs Texas Southern (11/18/2022) jaylin Williams vs Texas Sou		4		
4 Jaylin Williams vs Texas Southern (11/18/002) 4 K.D. johnson vs George Mason (11/07/2022) BLOCKED SHOTS 8 Johni Broome vs Saint Louis (11/27/2022)		4		
4 K.D. Johnson vs George Mason (11/07/2022) BLOCKED SHOTS 8 Johni Broome vs Saint Louis (11/27/2022)		4		Johni Broome vs Colgate (12/02/2022)
BLOCKED SHOTS 8 Johni Broome vs Saint Louis (11/27/2022)		4		Jaylin Williams vs Texas Southern (11/18/2022)
		4		K.D. Johnson vs George Mason (11/07/2022)
7 Johni Broome vs Texas A&M (01/25/2023)	BLOCKED SHOTS			
		7		Johni Broome vs Texas A&M (01/25/2023)

OPPONENT INDIVIDUAL HIGHS

POINTS	31		Erik Stevenson at West Virginia (01/28/2023)
	30		Tyrece Radford vs Texas A&M (01/25/2023)
	30		Gregory "GG" Jackson II at South Carolina (01/21/2023)
	28		Boogie Ellis at Southern California (12/18/2022)
	27		Kendric Davis vs Memphis (N) (12/10/2022)
FIELD GOALS MADE	10		Erik Stevenson at West Virginia (01/28/2023)
	10		Gregory "GG" Jackson II at South Carolina (01/21/2023)
FIELD GOAL ATTEMPTS	21		Gregory "GG" Jackson II at South Carolina (01/21/2023)
	19		Kendric Davis vs Memphis (N) (12/10/2022)
FIELD GOAL PERCENTAGE (min 5 made)	.714	(5-7)	Jimmy Bell Jr. at West Virginia (01/28/2023)
	.714	(5-7)	Keegan Records vs Colgate (12/02/2022)
3 PT FG MADE	7		Erik Stevenson at West Virginia (01/28/2023)
	6		Mardrez McBride vs Georgia (02/01/2023)
3 PT FG ATTEMPTS	10		Erik Stevenson at West Virginia (01/28/2023)
	9		Meechie Johnson at South Carolina (01/21/2023)
	9		Gibson Jimerson vs Saint Louis (11/27/2022)
	9		Duke Deen vs Bradley (N) (11/22/2022)
3 PT FG PERCENTAGE (min 2 made)	1.000	(2-2)	Kalik Brooks vs Georgia St. (12/14/2022)
	.750	(6-8)	Mardrez McBride vs Georgia (02/01/2023)
	.750	(3-4)	Tye Fagan at Ole Miss (01/10/2023)
	.750	(3-4)	Oliver Lynch-Daniels vs Colgate (12/02/2022)
FREE THROWS MADE	13		Anthony Black vs Arkansas (01/07/2023)
	11		Tyrece Radford vs Texas A&M (01/25/2023)
	11		Dashawn Davis vs Mississippi St. (01/14/2023)
FREE THROW ATTEMPTS	16		Anthony Black vs Arkansas (01/07/2023)
	13		Dashawn Davis vs Mississippi St. (01/14/2023)
FREE THROW PERCENTAGE (min 3 made)	1.000	(8-8)	Matthew Murrell at Ole Miss (01/10/2023)
	1.000	(7-7)	Kendric Davis vs Memphis (N) (12/10/2022)
	1.000	(6-6)	Meechie Johnson at South Carolina (01/21/2023)
	1.000	(6-6)	Kobe Johnson at Southern California (12/18/2022)
	1.000	(5-5)	Jimmy Bell Jr. at West Virginia (01/28/2023)
	1.000	(4-4)	Josiah-Jordan James at Tennessee (02/04/2023)
	1.000	(4-4) (4-4)	Joe Toussaint at West Virginia (01/28/2023) Colin Castleton vs Florida (12/28/2022)
	1.000		
	1.000	(4-4) (4-4)	Kyle Lofton vs Florida (12/28/2022) Cole Bajema at Washington (12/21/2022)
	1.000	(4-4)	Ty Berry vs Northwestern (N) (11/23/2022)
	1.000	(4-4)	Brooks Barnhizer vs Northwestern (N) (11/23/2022)
	1.000	(4-4)	Malevy Leons vs Bradley (N) (11/22/2022)
	1.000	(4-4)	Davon Barnes vs Texas Southern (11/18/2022)
	1.000	(4-4)	Sin'Cere McMahon vs Winthrop (11/15/2022)
	1.000	(3-3)	Zakai Zeigler at Tennessee (02/04/2023)
	1.000	(3-3)	Andersson Garcia vs Texas A&M (01/25/2023)
REBOUNDS	14		Josiah-Jordan James at Tennessee (02/04/2023)
	14		Kelton Talford vs Winthrop (11/15/2022)
ASSISTS	9		Yuri Collins vs Saint Louis (11/27/2022)
	6		Zakai Zeigler at Tennessee (02/04/2023)
	6		Kedrian Johnson at West Virginia (01/28/2023)
	6		Kendric Davis vs Memphis (N) (12/10/2022)
STEALS	6		Kobe Johnson at Southern California (12/18/2022)
	4		Braelen Bridges at Georgia (01/04/2023)
	4		PJ Henry vs Texas Southern (11/18/2022)
	4		Keyshawn Bryant vs South Fla. (11/11/2022)
BLOCKED SHOTS	5		Theo Akwuba at Ole Miss (01/10/2023)
	4		Colin Castleton vs Florida (12/28/2022)

2022 23 BOX SCORES

GAME ONE | NO. 15 AUBURN 70, GEORGE MASON 52

-	re Mason - 52		Ber	ord: 0-1		^	Ge	org	asketb e Ma: 22 Nev 's Bask	son rille Ar	at a	Aubur Aubur	urn	n			Offi	icials: D	oug S	hows, Wil	Game Du Attend	me: 7:00 F iration: 2: lance: 9,1: haun Seal
				FG	3P	FT	Re	bou	nds	Fo	uls					Blo	cks			Shooti	ng By Pe	riod
NO.	Name		Min	M-A	M-A	M-A	OR	DR	тот	PF	FD	TP	AS	то	ST	BS	BA	+/-	1 st	FG%	10-27	37.0%
13	Josh Oduro	F	22:24	3-7	1-1	1-3	1	3	4	4	4	8	1	3	0	0	3	-21		3PT%	3-10	30.0%
0	DeVon Cooper	G	22:28	2-9	2-6	0-0	1	2	3	1	3	6	0	2	0	0	2	-20		FT%	1-2	50%
2	Victor Bailey Jr.	G	37:16	4-17	1-5	0-0	0	5	5	2	2	9	1	4	1	0	1	-18	2 nd	FG%	11-29	37.9%
3	Davonte Gaines	G	23:28	1-4	1-4	0-0	0	4	4	4	1	3	0	3	0	1	0	-8		3PT%	4-10	40.0%
15	Saquan Singleton	G	16:06	2-3	0-0	1-2	0	2	2	2	2	5	2	3	0	0	0	-9		FT%	2-6	33.3%
1	Ronald Polite III		29:52	4-9	2-4	0-0	1	3	4	3	2	10	4	2	1	0	3	-10	GN	IFG%	21-56	37.5%
20	Ginika Ojiako		18:10	2-4	0-0	1-2	2	1	3	2	1	5	0	0	0	2	1	-6		3PT%	7-20	35.09
5	Devin Dinkins		04:43	0-0	0-0	0-1	0	1	1	1	1	0	1	1	0	0	0	-5		FT%	3-8	37.5%
4	Justyn Fernandez		03:12	0-0	0-0	0-0	0	0	0	1	0	0	0	0	0	0	0	-1		Dead	Ball Rebo	ounds: 3,
35	Malik Henry		13:57	2-2	0-0	0-0	1	1	2	2	0	4	0	0	1	1	0	7				
23	Elvis Nnaji		08:10	1-1	0-0	0-0	1	2	3	1	0	2	0	1	0	0	0	1				
12	Peter Oduro		00:14	0-0	0-0	0-0	0	0	0	0	0	0	0	0	0	0	0	0				
Tear	n						3	3	6			0		0								
Гota	ls			21-56	7-20	3-8	10	27	37	23	16	52	9	19	3	4	10	-18				
	rn - 70			ord: 1-0									Т	echr	nical	Fou	ls::N	IONE				

				FG	3P	FT	Re	bou	nds	Fo	uls	тп		то	ет	Blo	cks	+/-		Shootin	ng By Pe	riod
NO.	Name		Min	M-A	M-A	M-A	OR	DR	тот	PF	FD	110	~S	10	31	BS	BA	+/-	1 st	FG%	13-41	31.7%
2	Jaylin Williams	F	22:51	2-5	0-2	3-4	2	4	6	1	3	7	1	1	3	0	0	18		3PT%	2-17	11.8%
4	Johni Broome	F	24:35	5-11	0-1	2-4	4	2	6	2	3	12	1	1	2	4	1	6		FT%	3-9	33.3%
5	Chris Moore	F	17:58	3-5	1-1	1-1	2	1	3	1	1	8	0	0	2	0	0	10	2 nd	FG%	11-30	36.7%
1	Wendell Green Jr.	G	25:52	5-14	1-4	5-6	0	4	4	2	3	16	4	3	1	0	0	13		3PT%	2-8	25.0%
12	Zep Jasper	G	16:26	1-7	0-2	0-0	1	0	1	2	0	2	0	0	1	0	0	18		FT%	15-20	75%
0	K.D. Johnson		22:10	4-13	2-9	2-4	0	3	3	3	4	12	3	2	4	0	0	6	GN	IFG%	24-71	33.8%
22	Allen Flanigan		22:11	0-5	0-2	3-4	1	1	2	0	3	3	0	1	1	1	1	4		3PT%	4-25	16.0%
21	Yohan Traore		16:55	3-6	0-2	0-2	3	1	4	2	1	6	0	0	0	0	0	0		FT%	18-29	62.1%
44	Dylan Cardwell		14:30	1-1	0-0	0-0	5	4	9	2	3	2	2	1	0	5	0	10		Dead	Ball Rebo	unds: 8, 1
3	Tre Donaldson		12:46	0-4	0-2	1-2	0	3	3	1	1	1	1	0	0	0	2	4				
24	Lior Berman		02:09	0-0	0-0	0-0	0	0	0	0	0	0	0	0	0	0	0	-1				
23	Babatunde Akingbola		00:55	0-0	0-0	1-2	1	0	1	0	1	1	0	0	0	0	0	2				
20	Carter Sobera		00:14	0-0	0-0	0-0	0	0	0	0	0	0	0	0	0	0	0	0				
25	Chandler Leopard		00:14	0-0	0-0	0-0	0	0	0	0	0	0	0	0	0	0	0	0				
55	Jalen Harper		00:14	0-0	0-0	0-0	0	0	0	0	0	0	0	0	0	0	0	0				
Tear	n						3	3	6			0		0								
Tota	ls			24-71	4-25	18-29	22	26	48	16	23	70	12	9	14	10	4	18				
													Te	chn	ical	Foul	s::N	ONE				

	GMU	AUB	Points from	GMU	ALID				
Biggest lead	0 (1 st 20.00)	20 (2 nd 2:09)			21	Period			
Best Scoring Run		- ()	Paint	9			1st	2nd	TOT
-	8(2"*** 18:58)	7(15, 17:29)		28	32	GMU	24	28	52
Lead Changes		0	Second Chance	-	25	00	2.4	20	01
Times Tied		0	Fast Breaks	4	5	AUB	21	39	70
Time with Lead	00:00	38:50	Bench	21	25	700	5	3	70

GAME THREE | NO. 13 AUBURN 89, WINTHROP 65

NC					c	W	I Bask /inth //15/22 Aub	rop	at A	Aub na, A	urn	inal				Of	ficials	: Tony Green	Game D Atten	ime: 6:00 PM uration: 1:55 dance: 9,121 , Todd Austin
Winth	rop - 65	B	ecord: 2	-2																
			FG	3P	FT	Re	bour	nds	Fo	uls	-		-	ST	Blo	cks		Sho	oting By P	eriod
NO.	Name	Min	M-A	M-A	M-A	OR	DR	тот	PF	FD	TP	AS	то	SI	BS	ва	+/-	1 st FG%	9-29	31.0%
4	Kelton Talford	30:14	6-9	0-0	4-8	6	8	14	2	4	16	1	4	0	1	1	-22	3PT5	6 4-11	36.4%
12	Corv Hightower	18:11	0-5	0-3	0-1	2	1	3	1	1	0	1	1	0	0	0	-24	FT%	4-9	44.4%
33	Chase Claxton F	21:49	2-7	1-2	0-0	3	1	4	5	1	5	1	1	0	1	3	-22	2nd FG%	13-32	40.6%
0	Sin'Cere McMahon 0	22:42	1-6	1-5	4-4	0	1	1	0	3	7	3	1	0	0	0	-12	3PT	6 2-10	20.0%
21	Isaiah Wilson	17:58	0-3	0-0	2-4	0	1	1	1	3	2	1	3	1	0	1	-27	FT%	11-14	78.6%
1	Toneari Lane	25:17	6-13	3-7	3-4	2	2	4	2	1	18	0	0	1	0	0	2	GM FG%	22-61	36.1%
11	Kasen Harrison	24:46	5-11	1-1	0-0	1	0	1	2	1	11	0	0	1	0	4	-15	3PT		28.6%
23	Michael Moore	09:46	1-1	0-0	0-0	1	1	2	0	0	2	0	0	0	1	0	-2	FT%	15-23	65.2%
5	Howard Fleming Jr.	23:06	0-4	0-2	2-2	0	2	2	0	3	2	2	1	1	0	2	-6	De	ad Ball Reb	ounde: 3.1
2	Xavier McKelvy	06:11	1-2	0-1	0-0	0	0	0	0	0	2	0	0	1	0	0	8	00	au Dun Hee	001103.0,1
Tear						1	0	1	-	÷	0	-	0		÷					
Tota			22-61	6-21	15-23		17	33	13	17	65	9	11	5	3	11	-24			
1018	15		22-01	0-21	10-20	10	17	33	13	17	00									
												16	ecnn	ical	Fou	IS::IN	ONE			
Aubu	rn - 89	R	ecord: 3								-	-	_	_	1		_			
			FG	3P	FT		ebou		-	uls	TP	AS	то	ST		ocks	+/-		oting By P	
	Name	Min	M-A	M-A	M-A			TOT	PF	FD					BS	BA		1 st FG%		40.5%
2	Jaylin Williams F		2-7	0-1	0-0	2	1	3	2	0	4	3	1	0	2	0	22	3PT ^o		33.3%
4	Johni Broome F		9-17	0-0	0-0	8	5	13	2	0	18	0	0	2	5	2	24	FT%	5-8	62.5%
5	Chris Moore F		1-2	0-1	2-2	2	2	4	1	1	4	0	0	0	0	0	12	2 nd FG%		52.8%
1	Wendell Green Jr.		6-10	4-6	0-0	0	4	4	0	0	16	5	0	0	0	0	28	3PT ^o		45.5%
12	Zep Jasper C		3-6	2-4	0-0	1	0	1	3	0	8	0	1	0	0	0	6	FT%	7-12	58.3%
0	K.D. Johnson	19:14	2-6	1-3	1-1	1	3	4	2	1	6	3	1	0	0	0	17	GM FG%		46.6%
22	Allen Flanigan	19:49	1-3	1-2	3-4	2	3	5	2	2	6	1	1	0	0	0	14	3PT ^o		39.1%
10	Chance Westry	16:33	2-6	0-2	1-1	0	2	2	3	2	5	2	2	0	0	0	-4	FT%	12-20	60.0%
21	Yohan Traore								-											
		16:31	3-7	1-4	4-8	2	1	3	0	4	11	0	0	0	0	0	2	De	ad Ball Reb	ounds: 4, 0
44	Dylan Cardwell	16:10	3-3	0-0	0-2	4	2	6	2	2	6	0 2	0 0	2	4	0	0	Dea	ad Ball Reb	ounds: 4, 0
3	Dylan Cardwell Tre Donaldson	16:10 12:07	3-3 2-4	0-0 0-0	0-2	4 0	2	6 5	2	2	6 5	0 2 1	0 0 1	2	4	0	0 -1	Dea	ad Ball Reb	ounds: 4, 0
3 23	Dylan Cardwell Tre Donaldson Babatunde Akingbola	16:10	3-3	0-0	0-2	4 0 1	2 5 0	6 5 1	2	2	6 5 0	0 2	0 0 1	2	4	0	0	De	ad Ball Reb	ounds: 4, 0
3	Dylan Cardwell Tre Donaldson Babatunde Akingbola	16:10 12:07	3-3 2-4 0-2	0-0 0-0 0-0	0-2 1-2 0-0	4 0 1 2	2 5 0	6 5 1 2	2 1 0	2	6 5 0	0 2 1	0 1 0 1	2	4	0 0 1	0 -1 0	De	ad Ball Reb	ounds: 4, 0
3 23	Dylan Cardwell Tre Donaldson Babatunde Akingbola n	16:10 12:07	3-3 2-4	0-0 0-0	0-2	4 0 1	2 5 0	6 5 1	2	2	6 5 0	0 2 1	0 0 1	2	4	0	0 -1	Des	ad Ball Reb	ounds: 4, 0
3 23 Tear	Dylan Cardwell Tre Donaldson Babatunde Akingbola n	16:10 12:07	3-3 2-4 0-2	0-0 0-0 0-0	0-2 1-2 0-0	4 0 1 2	2 5 0	6 5 1 2	2 1 0	2 1 0	6 5 0 0 89	0 2 1 0 17	0 1 0 1 8	2 2 1 7	4 0 0	0 0 1	0 -1 0 24	De	ad Ball Reb	ounds: 4, 0
3 23 Tear	Dylan Cardwell Tre Donaldson Babatunde Akingbola n Is	16:10 12:07 04:13	3-3 2-4 0-2 34-73	0-0 0-0 0-0	0-2 1-2 0-0	4 0 1 2	2 5 0	6 5 1 2	2 1 0	2 1 0	6 5 0 0 89	0 2 1 0 17	0 1 0 1 8	2 2 1 7	4 0 0	0 0 1	0 -1 0 24	De	ad Ball Reb	ounds: 4,0
3 23 Tear Tota	Dylan Cardwell Tre Donaldson Babatunde Akingbola n Is WIN	16:10 12:07 04:13	3-3 2-4 0-2 34-73	0-0 0-0 0-0 9-23	0-2 1-2 0-0	4 0 1 2	2 5 0	6 5 1 2 53	2 1 0	2 1 0 13 Tec	6 5 0 89	0 2 1 0 17 al Fo	0 1 0 1 8 0	2 2 1 7 Joh	4 0 0	0 0 1 2 nd	0 -1 0 24	De	ad Ball Reb	ounds: 4, 0
3 23 Tear Tota Bigg	Dylan Cardwell Tre Donaldson Babatunde Akingbola Is Is WIN est lead 2 (1 st 19:40)	16:10 12:07 04:13 AU 84 (2 nd	3-3 2-4 0-2 34-73 B 8:01)	0-0 0-0 0-0 9-23	0-2 1-2 0-0 12-20	4 0 1 2	2 5 0 28	6 5 1 2 53	2 1 0 18	2 1 0 13 Tec	6 5 0 89	0 2 1 0 17 al Fo	0 1 0 1 8 0 1 8 0 0 1 8	2 2 1 7 Joh	4 0 0	0 0 1 3 2 nd	0 -1 0 24	De	ad Ball Reb	ounds: 4, 0
3 23 Tear Tota Bigg	Dylan Cardwell Tre Donaldson Babatunde Akingbola n Is WIN est lead 2 (1 st 19:40)	16:10 12:07 04:13	3-3 2-4 0-2 34-73 B 8:01)	0-0 0-0 0-0 9-23 Point:	0-2 1-2 0-0 12-20	4 0 1 2	2 5 0 28 WIN	6 5 1 2 53	2 1 0 18	2 1 0 13 Tec	6 5 0 89 hnic	0 2 1 0 17 cal Fo by P 1st	0 1 0 1 8 0 0 1 8 0 0 1 8 0 0 1 2 7	2 2 1 7 Joh	4 0 11 inson	0 0 1 3 2 nd	0 -1 0 24	De	ad Ball Reb	ounds: 4, 0
3 23 Tear Tota Bigg Best	Dylan Cardwell Tre Donaldson Babatunde Akingbola Is Is WIN est lead 2 (1 st 19:40)	16:10 12:07 04:13 AU 84 (2 nd	3-3 2-4 0-2 34-73 B 8:01)	0-0 0-0 0-0 9-23 Point: Turno Paint	0-2 1-2 0-0 12-20	4 0 1 2 25	2 5 0 28 WIN 13	6 5 1 2 53	2 1 0 18 8 2	2 1 0 13 Tec	6 5 0 89	0 2 1 0 17 al Fo	0 1 0 1 8 0 1 8 0 0 1 8	2 2 1 7 Joh	4 0 0 11 inson	0 0 1 3 2 nd	0 -1 0 24	De	ad Ball Reb	ounds: 4, 0
3 23 Tear Tota Bigg Best Lead	Dylan Cardwell Tre Donaldson Babatunde Akingbola n Is VIIN est lead 2 (1 st 19:40) Scoring Run 7(2 nd 4:24)	16:10 12:07 04:13 AU 34 (2 nd 12(1 st 1	3-3 2-4 0-2 34-73 B 8:01) 6:20)	0-0 0-0 0-0 9-23 Points Turno Paint Secor	0-2 1-2 0-0 12-20 s from	4 0 1 2 25	2 5 0 28 WIN 13 32	6 5 1 2 53	2 1 0 18 8 2 0	2 1 0 13 Tec W	6 5 0 89 hnic	0 2 1 0 17 cal Fo by P 1st	0 1 0 1 8 0 0 1 8 0 0 1 8 0 0 1 2 7	2 2 1 :Joh d Se 9	4 0 11 inson	0 0 1 3 2 nd	0 -1 0 24	Der	ad Ball Reb	ounds: 4,0

GAME TWO | NO. 15 AUBURN 67. USF 59

NC	тад					c	S	outh /11/2	iketbal Fla. 2 Nevili Auburn	at A	ub a, Au	urn				Off	icials	: Mike I	lance	e, Garrick S		ration: 2 ance: 9,
South	h Fla 59		Re	cord: 0															_			
NO.	Name		Min	FG M-A	3P M-A	FT M-A		DR	nds TOT	Fou		ΤР	AS	то	ST	Blo	BA	+/-	15	Shooti	ng By Pe 12-30	40.0
20	Sam Hines Jr.	. F	29:29	4-11	0-0	1-3	5	5	10	4	4	9	0	1	1	0	2	3	Ľ	3PT%	2-7	28.6
23	Keyshawn Bry	yant F	26:25	4-11	0-3	2-2	4	5	9	3	1	10	2	4	4	0	0	-11		FT%	4-7	57.1
54	Russel Tchew	va C	27:48	2-5	0-0	1-4	1	2	3	4	4	5	0	1	1	0	0	-8	2^r	nd FG%	10-32	31.3
2	Tyler Harris	G	29:03	2-12	0-5	3-4	2	2	4	4	2	7	3	2	0	0	0	12	Г	3PT%	0-7	0.0
24	Jamir Chaplin	G	27:41	4-7	0-2	2-5	2	3	5			10	1	4	1	0	1	-3		FT%	9-18	50'
1	Selton Miguel		28:08	5-9	2-3	1-3	1	1	2			13	1	1	1	0	2	-10	G	M FG%	22-62	35.5
15	Corey Walker	Jr.	16:34	1-5	0-0	2-2	1	0	1	3	2	4	0	2	1	1	2	-11		3PT%	2-14	14.3
0	Ryan Conwell		13:39	0-1	0-1	1-2	0	2	2		1	1	0	1	1	0	0	-14		FT%	13-25	52.0
5	Jake Boggs		01:13	0-1	0-0	0-0	0	0	0	0	0	0	0	0	0	0	0	2		Dead	Ball Rebo	unds: 5
Tear	n						4	3	7			0		1								
Tota	ls			22-62	2-14	13-25	20	23			22	59	7	17	10							
ubu	ırn - 67		Re	cord: 2	-0				43			39						-8 ONE	_	Shooti	ng Py Po	riod
	rn - 67 . Name		Re			FT M-A	Re		inds	Fol PF	lls	TP					s::N		1 ⁵	Shooti	ng By Pe 6-24	
	. Name Jaylin Williams		Min 27:04	Cord: 2 FG M-A 1-5	-0 3P M-A 0-4	FT M-A 1-2	Re OR 2	bou DR 6	Inds TOT 8	Fol PF	JIS FD 2	TP	Те АS 3	TO 1	ical ST	Blo BS	s::N cks BA 0	+/-	15	FG% 3PT%	6-24 2-14	25.0 14.3
NO. 2 4	Name Jaylin Williams Johni Broome	F	Min 27:04 21:51	Cord: 2 FG M-A 1-5 0-6	-0 3P M-A 0-4 0-1	FT M-A 1-2 3-7	Re OR 2	bou DR 6 6	Inds TOT 8 8	Fol PF 4 3	IIS FD 2 4	TP 3 3	AS 3	TO 1 3	ST 1 2	Foul Blc BS 1 0	s::N BA 0 0	+/- 12 -2	Ĺ	FG% 3PT% FT%	6-24	25.0 14.3
NO. 2 4 5	Name Jaylin Williams Johni Broome Chris Moore	F	Min 27:04 21:51 15:39	FG M-A 1-5 0-6 3-3	-0 3P M-A 0-4 0-1 0-0	FT M-A 1-2 3-7 1-2	Re OR 2 2 3	bou DR 6 6 2	Inds TOT 8 8 5	Fol PF 4 3 1	JIS FD 2 4 1	TP 3 3 7	AS 3 1 0	TO 1 3 2	1 2 1	Blo BS 1 0	s::N BA 0 0	+/- 12 -2 2	Ĺ	FG% 3PT% FT%	6-24 2-14	25.0 14.3 53.8 53.6
NO. 2 4 5 1	Name Jaylin Williams Johni Broome Chris Moore Wendell Greer	F F n Jr. G	Min 27:04 21:51 15:39 27:08	FG M-A 1-5 0-6 3-3 5-11	-0 3P M-A 0-4 0-1 0-0 1-5	FT M-A 1-2 3-7 1-2 9-11	Re OR 2 3 1	DR 6 2 3	Inds TOT 8 8 5 4	Fol PF 4 3 1 2	IIS FD 2 4 1 9	TP 3 7 20	AS 3 1 0 4	TO 1 3 2 3	ICAL ST 1 2 1 1	Foul Blo BS 1 0 0	s::N BA 0 0 0 0	+/- 12 -2 8	Ĺ	FG% 3PT% FT% FG% 3PT%	6-24 2-14 7-13 15-28 3-11	25.0 14.3 53.8 53.6 27.3
NO. 2 4 5 1	Name Jaylin Williams Johni Broome Chris Moore Wendell Greer Zep Jasper	F	Min 27:04 21:51 15:39 27:08 23:31	cord: 2 FG M-A 1-5 0-6 3-3 5-11 0-4	-0 3P M-A 0-4 0-1 0-0 1-5 0-3	FT M-A 1-2 3-7 1-2 9-11 0-0	Re OR 2 3 1 0	DR 6 6 2 3 0	Inds TOT 8 8 5 4 0	Fol PF 4 3 1 2 2	IIS FD 2 4 1 9 0	TP 3 3 7 20 0	AS 3 1 0 4 0	TO 1 3 2 3 0	ical ST 1 2 1 1 3	Blo BS 1 0 0 0	s::N BA 0 0 0 0 1	+/- 12 -2 2 8 4	2 ^r	t FG% 3PT% FT% d FG% 3PT% FT%	6-24 2-14 7-13 15-28 3-11 13-19	25.0 14.3 53.8 53.6 27.3 68.4
NO. 2 4 5 1 12 0	Name Jaylin Williams Johni Broome Chris Moore Wendell Greer Zep Jasper K.D. Johnson	F F n Jr. G G	Min 27:04 21:51 15:39 27:08 23:31 18:57	cord: 2 FG M-A 1-5 0-6 3-3 5-11 0-4 0-4	0 3P M-A 0-4 0-1 0-0 1-5 0-3 0-2	FT M-A 1-2 3-7 1-2 9-11 0-0 0-0	Re OR 2 3 1 0	2 0 0 0	Inds TOT 8 8 5 4 0 1	Fol PF 4 3 1 2 2 4	JIS FD 2 4 1 9 0	TP 3 3 7 20 0 0	AS 3 1 0 4 0 0	TO 1 3 2 3 0 2	1 2 1 3 1	Blo BS 1 0 0 0 0	s::N BA 0 0 0 0 1 0	+/- 12 -2 2 8 4 1	2 ^r	t FG% 3PT% FT% d FG% 3PT% FT% M FG%	6-24 2-14 7-13 15-28 3-11 13-19 21-52	25.0 14.3 53.8 53.6 27.3 68.4 40.4
NO. 2 4 5 1 12 0 22	Name Jaylin Williams Johni Broome Chris Moore Wendell Greer Zep Jasper K.D. Johnson Allen Flanigan	F F n Jr. G G	Min 27:04 21:51 15:39 27:08 23:31 18:57 24:51	Cord: 2 FG M-A 1-5 0-6 3-3 5-11 0-4 0-4 6-10	0 3P M-A 0-4 0-1 0-0 1-5 0-3 0-2 3-6	FT M-A 1-2 3-7 1-2 9-11 0-0 0-0 3-4	Re OR 2 3 1 0 1 1	DR 6 6 2 3 0 0 3	Inds TOT 8 8 5 4 0 1 4	Fol PF 4 3 1 2 2 4 4 4	JIS FD 2 4 1 9 0 1 2	TP 3 7 20 0 18	AS 3 1 0 4 0 1	TO 1 3 2 3 0 2 5	ST 1 2 1 1 3 1 0	Blo BS 1 0 0 0 0 1	s::N BA 0 0 0 0 1 0 0	+/- 12 -2 2 8 4 1 7	2 ^r	* FG% 3PT% FT% d FG% 3PT% FT% M FG% 3PT%	6-24 2-14 7-13 15-28 3-11 13-19 21-52 5-25	25.0' 14.3' 53.6' 27.3' 68.4' 40.4' 20.0'
NO. 2 4 5 1 12 0 22 44	Name Jaylin Williams Johni Broome Chris Moore Wendell Greer Zep Jasper K.D. Johnson Allen Flanigan Dylan Cardwe	F F n Jr. G G	Min 27:04 21:51 15:39 27:08 23:31 18:57 24:51 17:39	Cord: 2 FG M-A 1-5 0-6 3-3 5-11 0-4 0-4 6-10 2-2	0 3P M-A 0-4 0-1 0-0 1-5 0-3 0-2 3-6 0-0	FT M-A 1-2 3-7 1-2 9-11 0-0 0-0 3-4 3-4	Re 0R 2 2 3 1 0 1 1 1	BR 6 6 2 3 0 0 3 1	Inds TOT 8 8 5 4 0 1 4 2	Fol PF 4 3 1 2 2 4 4 4 1	IIS FD 2 4 1 9 0 1 2 2	TP 3 3 7 20 0 0 18 7	AS 3 1 0 4 0 0 1 1	TO 1 3 2 3 0 2 5 1	st 1 2 1 1 3 1 0 1	Blo BS 1 0 0 0 0 1 5	s::N BA 0 0 0 0 1 0 0 0	+/- 12 -2 2 8 4 1 7 9	2 ^r	* FG% 3PT% FT% * FG% 3PT% FT% M FG% 3PT% FT%	6-24 2-14 7-13 15-28 3-11 13-19 21-52 5-25 20-32	25.0 14.3 53.8 53.6 27.3 68.4 40.4 20.0 62.5
NO. 2 4 5 1 12 0 22 44 21	Name Jaylin Williams Johni Broome Chris Moore Wendell Greer Zep Jasper K.D. Johnson Allen Flanigan Dylan Cardwe Yohan Traore	F F n Jr. G G	Min 27:04 21:51 15:39 27:08 23:31 18:57 24:51 17:39 12:56	Cord: 2 FG M-A 1-5 0-6 3-3 5-11 0-4 0-4 6-10 2-2 2-4	-0 3P M-A 0-4 0-1 0-0 1-5 0-3 0-2 3-6 0-0 1-3	FT M-A 1-2 3-7 1-2 9-11 0-0 0-0 3-4 3-4 0-2	Re OR 2 3 1 0 1 1 1 1	DR 6 6 2 3 0 0 3 1 2	Inds TOT 8 8 5 4 0 1 4 2 3	Fol PF 4 3 1 2 2 4 4 4 1 0	IIS FD 2 4 1 9 0 1 2 2 2 2 2	TP 3 7 20 0 18 7 5	AS 3 1 0 4 0 0 1 1 0	TO 1 3 2 3 0 2 5 1 1	ST 1 2 1 1 3 1 0 1 0	Bio BS 1 0 0 0 0 0 1 5 0	BA O 0 0 0 0 1 0 0 0 0 0 0 0 0 0 0 0 0 0 0 0 0 0 0 0	+/- 12 -2 2 8 4 1 7 9 -4	2 ^r	* FG% 3PT% FT% * FG% 3PT% FT% M FG% 3PT% FT%	6-24 2-14 7-13 15-28 3-11 13-19 21-52 5-25	25.0 14.3 53.8 53.6 27.3 68.4 40.4 20.0 62.5
NO. 2 4 5 1 12 0 22 44 21 3	Name Jaylin Williams Johni Broome Chris Moore Wendell Greer Zep Jasper K.D. Johnson Allen Flanigan Dylan Cardwe Yohan Traore Tre Donaldsor	F F n Jr. G G	Min 27:04 21:51 15:39 27:08 23:31 18:57 24:51 17:39	Cord: 2 FG M-A 1-5 0-6 3-3 5-11 0-4 0-4 6-10 2-2	0 3P M-A 0-4 0-1 0-0 1-5 0-3 0-2 3-6 0-0	FT M-A 1-2 3-7 1-2 9-11 0-0 0-0 3-4 3-4	Re OR 2 2 3 1 0 1 1 1 1 1 0	DR 6 6 2 3 0 0 3 1 2 2	Inds TOT 8 8 5 4 0 1 4 2 3 2	Fol PF 4 3 1 2 2 4 4 4 1	IIS FD 2 4 1 9 0 1 2 2	TP 3 3 7 20 0 18 7 5 4	AS 3 1 0 4 0 0 1 1	TO 1 3 2 3 0 2 5 1 1 1 0	st 1 2 1 1 3 1 0 1	Blo BS 1 0 0 0 0 1 5	s::N BA 0 0 0 0 1 0 0 0	+/- 12 -2 2 8 4 1 7 9	2 ^r	* FG% 3PT% FT% * FG% 3PT% FT% M FG% 3PT% FT%	6-24 2-14 7-13 15-28 3-11 13-19 21-52 5-25 20-32	25.0 14.3 53.8 53.6 27.3 68.4 40.4 20.0 62.5
NO. 2 4 5 1 12 0 22 44 21 3 Tear	Name Jaylin Williams Johni Broome Chris Moore Wendell Greer Zep Jasper K.D. Johnson Allen Flanigan Dylan Cardwe Yohan Traore Tre Donaldsor m	F F n Jr. G G	Min 27:04 21:51 15:39 27:08 23:31 18:57 24:51 17:39 12:56	Cord: 2 FG M-A 1-5 0-6 3-3 5-11 0-4 0-4 0-4 6-10 2-2 2-4 2-3	0 3P M-A 0-4 0-1 0-0 1-5 0-3 0-2 3-6 0-0 1-3 0-1	FT M-A 1-2 3-7 1-2 9-11 0-0 0-0 3-4 3-4 0-2 0-0	Re OR 2 2 3 1 0 1 1 1 1 3	bou DR 6 6 2 3 0 0 3 1 2 2 1	Inds TOT 8 8 8 5 4 0 1 1 4 2 3 2 4	FoL PF 4 3 1 2 2 4 4 4 1 0 1	JIS FD 2 4 1 9 0 1 2 2 2 2 0	TP 3 3 7 20 0 18 7 5 4 0	AS 3 1 0 4 0 1 1 1 0 2	TO 1 3 2 3 0 2 5 1 1 0 2 2 5	ST 1 2 1 1 3 1 0 1 0 1 0 1	Bio BS 1 0 0 0 0 0 1 5 0	BA O 0 0 0 0 1 0 0 0 0 0 0 0 0 0 0 0 0 0 0 0 0 0 0 0	+/- 12 -2 2 8 4 1 7 9 -4 3	2 ^r	* FG% 3PT% FT% * FG% 3PT% FT% M FG% 3PT% FT%	6-24 2-14 7-13 15-28 3-11 13-19 21-52 5-25 20-32	25.0 14.3 53.8 53.6 27.3 68.4 40.4 20.0 62.5
NO. 2 4 5 1 12 0 22 44 21 3	Name Jaylin Williams Johni Broome Chris Moore Wendell Greer Zep Jasper K.D. Johnson Allen Flanigan Dylan Cardwe Yohan Traore Tre Donaldsor m	F F n Jr. G G	Min 27:04 21:51 15:39 27:08 23:31 18:57 24:51 17:39 12:56	Cord: 2 FG M-A 1-5 0-6 3-3 5-11 0-4 0-4 6-10 2-2 2-4	0 3P M-A 0-4 0-1 0-0 1-5 0-3 0-2 3-6 0-0 1-3 0-1	FT M-A 1-2 3-7 1-2 9-11 0-0 0-0 3-4 3-4 0-2	Re OR 2 2 3 1 0 1 1 1 1 1 0	bou DR 6 6 2 3 0 0 3 1 2 2 1	Inds TOT 8 8 5 4 0 1 4 2 3 2	FoL PF 4 3 1 2 2 4 4 4 1 0 1	IIS FD 2 4 1 9 0 1 2 2 2 2 2	TP 3 3 7 20 0 18 7 5 4	AS 3 1 0 4 0 1 1 0 2 12	TO 1 3 2 3 0 2 5 1 1 0 2 20	ST 1 2 1 1 3 1 0 1 0 1 1 1 1 1	Blo BS 1 0 0 0 0 0 0 0 1 5 0 0 0 7	s::N bcks BA 0 0 0 0 0 0 0 0 0 0 0 0 0 0 0 1	+/- 12 -2 2 8 4 1 7 9 -4	2 ^r	* FG% 3PT% FT% * FG% 3PT% FT% M FG% 3PT% FT%	6-24 2-14 7-13 15-28 3-11 13-19 21-52 5-25 20-32	25.0 14.3 53.8 53.6 27.3 68.4 40.4 20.0 62.5
NO. 2 4 5 1 12 0 22 44 21 3 Tear	Name Jaylin Williams Johni Broome Chris Moore Wendell Greer Zep Jasper K.D. Johnson Allen Flanigan Dylan Cardwe Yohan Traore Tre Donaldsor m	F F n Jr. G G	Min 27:04 21:51 15:39 27:08 23:31 18:57 24:51 17:39 12:56	cord: 2 FG M-A 1-5 0-6 3-3 5-11 0-4 0-4 6-10 2-2 2-4 2-3 21-52	0 3P M-A 0-4 0-1 0-0 1-5 0-3 0-2 3-6 0-0 1-3 0-1 5-25	FT M-A 1-2 3-7 1-2 9-11 0-0 0-0 3-4 3-4 0-2 0-0 20-32	Re OR 2 2 3 1 0 1 1 1 1 3	bbol DR 6 6 2 3 0 0 3 1 2 2 1 26	Inds TOT 8 8 8 5 4 0 1 4 2 3 2 2 4 4 4	Fol PF 4 3 1 2 2 4 4 1 0 1 2 2 2 2 2	IIS FD 2 4 1 9 0 1 2 2 2 0 23	TP 3 3 7 20 0 18 7 5 4 0 67	AS 3 1 0 4 0 1 1 0 2 12 Te	TO 1 3 2 3 0 2 5 1 1 0 2 20 echn	ST 1 2 1 1 3 1 0 1 0 1 1 1 1 1 1 1 1 1 1 1 1 1	Bio Bio Bio C Bio C C C C C C C C	s::N backs baa 0 0 0 0 0 0 0 0 0 0 0 0 0 0 0 0 0 0	+/- 12 -2 2 8 4 1 7 9 -4 3 8 8	2 ^r	* FG% 3PT% FT% * FG% 3PT% FT% M FG% 3PT% FT%	6-24 2-14 7-13 15-28 3-11 13-19 21-52 5-25 20-32	25.0 14.3 53.8 53.6 27.3 68.4 40.4 20.0 62.5
NO. 2 4 5 1 12 0 22 44 21 3 Tear Tota	Name Jaylin Williams Johni Broome Chris Moore Wendell Greer Zep Jasper K.D. Johnson Allen Flanigan Dylan Cardwe Tre Donaldsor n als	n Jr. G G M N USF	Min 27:04 21:51 15:39 27:08 23:31 18:57 24:51 17:39 12:56 10:24	Cord: 2 FG M-A 1-5 0-6 3-3 5-11 0-4 0-4 6-10 2-2 2-4 2-3 21-52	0 3P M-A 0-4 0-4 0-1 1-5 0-3 0-2 3-6 0-0 1-3 0-1 5-25 Points	FT M-A 1-2 3-7 1-2 9-11 0-0 0-0 3-4 3-4 0-2 0-0 20-32	Re OR 2 2 3 1 0 1 1 1 1 3	DR 6 6 2 3 0 0 3 1 2 2 1 26	Inds TOT 8 8 5 4 0 1 4 2 3 2 4 41 AU	FoL PF 4 3 1 2 2 4 4 1 0 1 1 22 8	IIS FD 2 4 1 9 0 1 2 2 2 0 23	TP 3 3 7 20 0 18 7 5 4 0 67	Te AS 3 1 0 4 0 1 1 0 2 12 Te by P	TO 1 3 2 3 0 2 5 1 1 0 2 20 echn	ST 1 2 1 1 1 1 1 1 1 1 1 1 1 1 1	Bio Bio Bio C Bio C C C C C C C C	s::N backs baa 0 0 0 0 0 0 0 0 0 0 0 0 0 0 0 0 0 0	+/- 12 -2 2 8 4 1 7 9 -4 3 8 8	2 ^r	* FG% 3PT% FT% * FG% 3PT% FT% M FG% 3PT% FT%	6-24 2-14 7-13 15-28 3-11 13-19 21-52 5-25 20-32	25.0 14.3 53.8 53.6 27.3 68.4 40.4 20.0 62.5
NO. 2 4 5 1 12 0 22 44 21 3 Tear Tota Bigg	Name Jaylin Williams Johni Broome Chris Moore Wendell Greer Zep Jasper K.D. Johnson Allen Flanigan Dylan Cardwe Yohan Traore Tre Donaldsor m Is gest lead	F F n Jr. G G M N 9 (1 st 1:08) 1	Min 27:04 21:51 15:39 27:08 23:31 18:57 24:51 17:39 12:56 10:24 AUE 0 (2 nd C	cord: 2 FG M-A 1-5 0-6 3-3 5-11 0-4 0-4 6-10 2-2 2-4 2-3 21-52 21-52	0 3P M-A 0-4 0-1 0-0 1-5 0-3 0-2 3-6 0-0 1-3 0-1 5-25	FT M-A 1-2 3-7 1-2 9-11 0-0 0-0 3-4 3-4 0-2 0-0 20-32	Re OR 2 2 3 1 0 1 1 1 1 3	bbol DR 6 6 2 3 0 0 3 1 2 2 1 26	Inds TOT 8 8 8 5 4 0 1 4 2 3 2 2 4 4 4	FoL PF 4 3 1 2 2 4 4 1 0 1 2 2 8 8	IIS FD 2 4 1 9 0 1 2 2 0 23 Peri	TP 3 3 7 20 0 0 18 7 5 4 0 67 od	AS 3 1 0 4 0 1 1 0 2 12 Te by P 1st	TO 1 3 2 3 0 2 5 1 1 0 2 20 echn erioc	I I I I I I I I I I I I I I I I I I I	Bio Bio Bio Bio C C C C C C C C	s::N backs baa 0 0 0 0 0 0 0 0 0 0 0 0 0 0 0 0 0 0	+/- 12 -2 2 8 4 1 7 9 -4 3 8 8	2 ^r	* FG% 3PT% FT% * FG% 3PT% FT% M FG% 3PT% FT%	6-24 2-14 7-13 15-28 3-11 13-19 21-52 5-25 20-32	25.0 14.3 53.8 53.6 27.3 68.4 40.4 20.0 62.5
NO. 2 4 5 1 12 0 22 44 21 3 Tear Tota Bigg	Name Jaylin Williams Johni Broome Chris Moore Wendell Greer Zep Jasper K.D. Johnson Allen Flanigan Dylan Cardwe Yohan Traore Tre Donaldsor m Is gest lead	F F n Jr. G G M N 9 (1 st 1:08) 1	Min 27:04 21:51 15:39 27:08 23:31 18:57 24:51 17:39 12:56 10:24 AUB	cord: 2 FG M-A 1-5 0-6 3-3 5-11 0-4 6-10 2-2 2-4 2-3 21-52 21-52 21-52	0 3P M-A 0-4 0-1 0-0 1-5 0-3 0-2 3-6 0-0 0-1 1-3 0-1 5-25 Points Turno	FT M-A 1-2 3-7 1-2 9-11 0-0 0-0 3-4 3-4 0-2 0-0 20-32	Re OR 2 2 3 1 0 1 1 1 1 1 1 3 15	DR 6 6 2 3 0 0 3 1 2 2 1 26 USF 16	Inds TOT 8 8 8 5 4 0 1 4 2 3 2 4 4 4 4 1 6 1 6 1 1 6 1 1 1 6 1 1 1 1 1	FoL PF 4 3 1 2 2 4 4 1 0 1 22 8 8 0 1 22 8 0 1 22 4 4 1 0 1 2 2 4 4 5 1 1 2 2 4 4 5 1 1 2 2 4 4 5 1 1 2 2 4 4 5 1 1 1 2 2 2 4 4 5 1 1 1 1 1 1 1 1 1 1 1 1 1	IIS FD 2 4 1 9 0 1 2 2 2 0 23	TP 3 3 7 20 0 0 18 7 5 4 0 67 od	Te AS 3 1 0 4 0 1 1 0 2 12 Te by P	TO 1 3 2 3 0 2 5 1 1 0 2 20 echn	I I I I I I I I I I I I I I I I I I I	Bio Bio Bio C Bio C C C C C C C C	s::N backs baa 0 0 0 0 0 0 0 0 0 0 0 0 0 0 0 0 0 0	+/- 12 -2 2 8 4 1 7 9 -4 3 8 8	2 ^r	* FG% 3PT% FT% * FG% 3PT% FT% M FG% 3PT% FT%	6-24 2-14 7-13 15-28 3-11 13-19 21-52 5-25 20-32	25.0 14.3 53.8 53.6 27.3 68.4 40.4 20.0 62.5
NO. 2 4 5 1 12 0 22 44 21 3 Tear Tota Bigg Bess	Name Jaylin Williams Johni Broome Chris Moore Chris Moore Zep Jasper K.D. Johnson Allen Flanigan Dylan Cardwe Yohan Traore Tre Donaldsor m Is esst lead Scoring Run	P F F F F F F F F F F F F F F F F F F F	Min 27:04 21:51 15:39 27:08 23:31 18:57 24:51 17:39 12:56 10:24 AUE 0 (2 nd C	cord: 2 FG M-A 1-5 0-6 3-3 5-11 0-4 0-4 0-4 0-4 2-2 2-4 2-3 21-52 21-52	0 3P M-A 0-4 0-4 0-1 1-5 0-3 0-2 3-6 0-0 1-3 0-1 5-25 Points Turno Paint Secon	FT M-A 1-2 3-7 1-2 9-11 0-0 0-0 3-4 3-4 0-2 0-0 20-32 sfrom	Re OR 2 2 3 1 0 1 1 1 1 1 1 3 15	DR 6 6 2 3 0 0 3 1 2 2 1 26 USF 16 36	Inds TOT 8 8 8 5 4 0 1 4 2 3 2 4 4 4 4 1 6 30 30	Fol PF 4 3 1 2 4 4 1 0 1 2 2 4 4 1 0 1 2 2 4 4 5 0 5 0 5 0 5 0 5 0 0 0 0 0 0 0 0 0 0 0 0 0	IIS FD 2 4 1 9 0 1 2 2 0 23 Peri	TP 3 7 20 0 18 7 5 4 0 67 od F	AS 3 1 0 4 0 1 1 0 2 12 Te by P 1st	TO 1 3 2 3 0 2 5 1 1 0 2 20 echn erioc	ST 1 2 1 1 2 1 1 3 1 0 1 1 0 1 1 1 1 1 1 1 1 1 1 1 1 1	Bio Bio Bio Bio C C C C C C C C	s::N backs baa 0 0 0 0 0 0 0 0 0 0 0 0 0 0 0 0 0 0	+/- 12 -2 2 8 4 1 7 9 -4 3 8 8	2 ^r	* FG% 3PT% FT% * FG% 3PT% FT% M FG% 3PT% FT%	6-24 2-14 7-13 15-28 3-11 13-19 21-52 5-25 20-32	25.0 14.3 53.8 53.6 27.3 68.4 40.4 20.0 62.5

GAME FOUR | NO. 13 AUBURN 72, TEXAS SOUTHERN 56

NCAA						exa	s Si	ketbal DUTh 2 Nevil -23 Me	ern le Are	at A	Aub	urn			Of	ficials	: Byron	Jarret	t. Patrick		iance: 9,1
exas Southern - 56		Re	cord: 1-	5													,				
NO. Name		Min	FG M·A	3P M-A	FT M-A		bou DB	nds	Fo		TP	AS	то	sт	Blo	CKS	+/-	.st	Shootin FG%	ng By Po 13-30	eriod 43.3%
2 Davon Barnes	s F	33:02	4-8	0-1	4-4	1	1	2	2	3	12	1	4	2	0	1	-18	1	3PT%	1-7	14.39
24 John Walker		36:16	3-9	0-2	2-4	1	2	3	4	3	8	2	2	3	1	2	-17		FT%	0-2	09
25 Gravson Cart	er F	05:24	0-0	0-0	0-0	0	1	1	2	0	0	0	0	0	0	0	-4	2nd	FG%	9-31	29.09
3 PJ Henry	G	33:19	4-18	1-6	2-2	2	1	3	1	3	11	2	4	4	0	2	-21	~	3PT%	0-4	0.09
12 Zytarious Mor	rtle G	25:50	4-6	0-0	1-2	2	4	6	4	2	9	2	4	2	0	1	-16		FT%	11-14	78.69
5 Joirdon Karl N	licholas	34:36	6-15	0-0	1-2	5	8	13	2	6	13	0	3	1	2	1	-12	GM	FG%	22-61	36.19
0 Isaiah Marin		10:54	0-1	0-0	0-0	0	0	0	0	0	0	1	0	1	0	1	1		3PT%	1-11	9.19
23 Shaqir O'Neal	I	06:58	0-2	0-2	0-0	0	0	0	1	1	0	0	1	0	0	0	2		FT%	11-16	68.89
14 Kolby Grange	n'	09:57	0-0	0-0	1-2	1	0	1	0	3	1	0	0	1	0	0	4		Dead	Ball Reb	ounds: 5,
20 Kehlin Farooq	1	03:44	1-2	0-0	0-0	1	0	1	1	0	2	0	1	0	0	0	1				
Team						1	3	4			0		1								
lotals 🛛			22-61	1-11	11-16	14	20	34	17	21	56	8	20	14	3	8	-16				
																	¹ 6:08				
uburn - 72		Re	cord: 4-		FT	De	hou	inde	Fo	ule	1	1	1		Blo	cke	-6:08	_	Shootir	n By P	ariod
		Re Min	FG M-A	0 3P M-A	FT M-A		bou DR	Inds TOT	Fo	uls FD	TP	AS	то	ST	Blo	cks BA	+/-	1 st	Shootir FG%	11-31	
	s F		FG	3P							TP	AS 4	TO 2	ST 4				1 st			35.5%
NO. Name	s F F	Min	FG M-A	3P M-A	M-A	OR	DR	тот	PF	FD		-		-	BS	BA	+/-	1 st	FG%	11-31	35.5%
NO. Name 2 Jaylin William	F	Min 25:22	FG M-A 4-8	3P M-A 2-5	M-A 4-6	OR 3	DR 5	тот 8	PF 1 2 3	FD 4	14	4 3 0	2 2 1	4	BS 2	ва 0	+/- 16	Ĺ	FG% 3PT%	11-31 3-15	35.5% 20.0% 80%
NO. Name 2 Jaylin William 5 Chris Moore	F ell C	Min 25:22 22:07	FG M-A 4-8 4-7	3P M-A 2-5 3-4	M-A 4-6 3-3	OR 3 1	DR 5 6	тот 8 7	PF 1 2	FD 4 3	14 14 6 4	4	2	4	вs 2 1	ва 0 0	+/- 16 8 26 6	Ĺ	FG% 3PT% FT%	11-31 3-15 4-5	35.5% 20.0% 80% 56.0%
NO. Name 2 Jaylin William 5 Chris Moore 44 Dylan Cardwe 1 Wendell Gree 12 Zep Jasper	F ell C in Jr. G G	Min 25:22 22:07 19:50 18:53 16:36	FG M-A 4-8 4-7 3-3 2-6 4-7	3P M-A 2-5 3-4 0-0 0-2 0-2	M-A 4-6 3-3 0-0 0-0 0-1	OR 3 1 1 0 0	DR 5 6 2 3 0	тот 8 7 3 3 0	PF 1 2 3 3 1	FD 4 3 1 0 1	14 14 6 4 8	4 3 0 3 1	2 2 1 5 0	4 1 1 0 0	BS 2 1 3 0 0	BA 0 0 1 1	+/- 16 8 26 6 17	Ĺ	FG% 3PT% FT% FG%	11-31 3-15 4-5 14-25	35.5% 20.0% 80% 56.0% 33.3%
NO. Name 2 Jaylin William 5 Chris Moore 44 Dylan Cardwe 1 Wendell Gree 12 Zep Jasper 0 K.D. Johnson	F ell C in Jr. G G	Min 25:22 22:07 19:50 18:53 16:36 22:49	FG M-A 4-8 4-7 3-3 2-6 4-7 4-8	3P M-A 2-5 3-4 0-0 0-2 0-2 2-5	M-A 4-6 3-3 0-0 0-0 0-1 6-7	OR 3 1 1 0 0 1	DR 5 6 2 3 0 1	тот 8 7 3 3 0 2	PF 1 2 3 3 1 3	FD 4 3 1 0 1 4	14 14 6 4 8 16	4 3 0 3 1 1	2 2 1 5 0 3	4 1 1 0 0 1	BS 2 1 3 0 0 0	BA 0 0 1 1 1	+/- 16 8 26 6 17 0	2 nd	FG% 3PT% FT% FG% 3PT% FT% FG%	11-31 3-15 4-5 14-25 4-12 11-15 25-56	35.59 20.09 809 56.09 33.39 73.39 44.69
NO. Name 2 Jaylin William 5 Chris Moore 44 Dylan Cardwe 1 Wendell Gree 12 Zep Jasper 0 K.D. Johnson 21 Yohan Traore	F ell C n Jr. G G	Min 25:22 22:07 19:50 18:53 16:36 22:49 11:53	FG M-A 4-8 4-7 3-3 2-6 4-7 4-8 0-1	3P M-A 2-5 3-4 0-0 0-2 0-2 2-5 0-1	M-A 4-6 3-3 0-0 0-0 0-1 6-7 0-0	OR 3 1 1 0 0 1 0	DR 5 6 2 3 0 1 1	TOT 8 7 3 3 0 2 1	PF 1 2 3 3 1 3 4	FD 4 3 1 0 1 4 0	14 14 6 4 8 16 0	4 3 0 3 1 1 0	2 2 1 5 0 3 3	4 1 1 0 0 1 0	BS 2 1 3 0 0 0 0 0	BA 0 0 1 1 1 1 0	+/- 16 8 26 6 17 0 -4	2 nd	FG% 3PT% FG% 3PT% FT% FG% 3PT%	11-31 3-15 4-5 14-25 4-12 11-15 25-56 7-27	35.59 20.09 809 56.09 33.39 73.39 44.69 25.99
NO. Name 2 Jaylin William 5 Chris Moore 44 Dylan Cardwe 1 Wendell Gree 12 Zep Jasper 0 K.D. Johnson 21 Yohan Traore 22 Allen Flanigan	F ell C in Jr. G G	Min 25:22 22:07 19:50 18:53 16:36 22:49 11:53 22:40	FG M-A 4-8 4-7 3-3 2-6 4-7 4-8 0-1 2-5	3P M-A 2-5 3-4 0-0 0-2 0-2 2-5 0-1 0-3	M-A 4-6 3-3 0-0 0-0 0-1 6-7 0-0 1-2	OR 3 1 1 0 0 1 0 1 0 1	DR 5 6 2 3 0 1 1 4	TOT 8 7 3 3 0 2 1 5	PF 1 2 3 3 1 3 4 0	FD 4 3 1 0 1 4 0 1 4 0	14 14 6 4 8 16 0 5	4 3 0 3 1 1 0 3	2 2 1 5 0 3 3 1	4 1 1 0 0 1 0 3	BS 2 1 3 0 0 0 0 0 0 0 0	BA 0 0 1 1 1 0 0	+/- 16 8 26 6 17 0 -4 6	2 nd	FG% 3PT% FG% 3PT% FT% FG% 3PT% FT%	11-31 3-15 4-5 14-25 4-12 11-15 25-56 7-27 15-20	35.59 20.09 809 56.09 33.39 73.39 44.69 25.99 75.09
NO. Name 2 Jaylin William 5 Chris Moore 44 Dylan Cardwe 1 Wendell Gree 12 Zep Jasper 0 K.D. Johnson 21 Yohan Traore 22 Allen Flanigar 10 Chance West	F ell C n Jr. G G n ry	Min 25:22 22:07 19:50 18:53 16:36 22:49 11:53 22:40 16:44	FG M-A 4-8 4-7 3-3 2-6 4-7 4-8 0-1 2-5 2-5	3P M-A 2-5 3-4 0-0 0-2 0-2 2-5 0-1 0-3 0-2	M-A 4-6 3-3 0-0 0-0 0-1 6-7 0-0 1-2 1-1	OR 3 1 1 0 0 1 0 1 0 1 0	DR 5 6 2 3 0 1 1 4 0	TOT 8 7 3 3 0 2 1 5 0	PF 1 2 3 3 1 3 4 0 1	FD 4 3 1 0 1 4 0 1 3	14 14 6 4 8 16 0 5 5	4 3 0 3 1 1 0 3 3 3	2 2 1 5 0 3 3 1 1	4 1 1 0 0 1 0 3 3	BS 2 1 3 0 0 0 0 0 0 1	BA 0 0 1 1 1 0 0 0 0	+/- 16 8 26 6 17 0 -4 6 8	2 nd	FG% 3PT% FG% 3PT% FT% FG% 3PT% FT%	11-31 3-15 4-5 14-25 4-12 11-15 25-56 7-27 15-20	35.59 20.09 809 56.09 33.39 73.39 44.69 25.99 75.09
NO. Name 2 Jaylin William 5 Chris Moore 44 Dylan Cardwe 1 Wendell Gree 12 Zep Jasper 0 K.D. Johnson 21 Yohan Traore 22 Allen Flanigan 10 Chance West 23 Babatunde Al	F ell C n Jr. G G h try kingbola	Min 25:22 22:07 19:50 18:53 16:36 22:49 11:53 22:40 16:44 08:17	FG M-A 4-8 4-7 3-3 2-6 4-7 4-8 0-1 2-5 2-5 2-5 0-3	3P M-A 2-5 3-4 0-0 0-2 2-5 0-1 0-3 0-2 0-2 0-1	M-A 4-6 3-3 0-0 0-0 0-1 6-7 0-0 1-2 1-1 0-0	OR 3 1 1 0 0 1 0 1 0 0 0	DR 5 6 2 3 0 1 1 4 0 0 0	TOT 8 7 3 3 0 2 1 5 0 0 0	PF 1 2 3 3 1 3 4 0 1 1 1	FD 4 3 1 0 1 4 0 1 4 0 1 3 0	14 14 6 4 8 16 0 5 5 0	4 3 0 3 1 1 1 0 3 3 0	2 2 1 5 0 3 3 1 1 0	4 1 1 0 1 0 3 3 0	BS 2 1 3 0 0 0 0 0 1 1	BA 0 0 1 1 1 1 0 0 0 0 0	+/- 16 8 26 6 17 0 -4 6 8 -7	2 nd	FG% 3PT% FG% 3PT% FT% FG% 3PT% FT%	11-31 3-15 4-5 14-25 4-12 11-15 25-56 7-27 15-20	35.59 20.09 809 56.09 33.39 73.39 44.69 25.99 75.09
NO. Name 2 Jaylin William 5 Chris Moore 44 Dylan Cardwe 1 Wendell Gree 12 Zep Jasper 0 K.D. Johnson 21 Yohan Traore 22 Allen Flanigan 10 Chance West 23 Babatunde Ak 3 Tre Donaldso	F ell C n Jr. G G h try kingbola	Min 25:22 22:07 19:50 18:53 16:36 22:49 11:53 22:40 16:44 08:17 11:32	FG M-A 4-8 4-7 3-3 2-6 4-7 4-8 0-1 2-5 2-5 0-3 0-3 0-3	3P M-A 2-5 3-4 0-0 0-2 2-5 0-1 0-3 0-2 0-1 0-2	M-A 4-6 3-3 0-0 0-0 0-1 6-7 0-0 1-2 1-1 0-0 0-0 0-0	OR 3 1 1 0 0 1 0 1 0 1 0 1 0 1 0 1 0 1 1 0 1 1 0 1 1 0 1 1 0 1 1 0 0 1 1 1 0 0 1 1 0 0 1 1 0 1 1 0 1 1 0 1 1 0 1 1 0 1 1 1 1 1 1 1 1 1 1 1 1 1	DR 5 6 2 3 0 1 1 4 0 0 0 0	TOT 8 7 3 3 0 2 1 5 0 0 1 1	PF 1 2 3 3 1 3 4 0 1 1 1 1	FD 4 3 1 0 1 4 0 1 3 0 0 0 0	14 14 6 4 8 16 0 5 5 0 0	4 3 0 3 1 1 0 3 3 0 2	2 2 1 5 0 3 3 1 1 0 2	4 1 0 0 1 0 3 3 0 1	BS 2 1 3 0 0 0 0 0 0 1 1 1 0	BA 0 0 1 1 1 1 0 0 0 0 0 0	+/- 16 8 26 6 17 0 -4 6 8 -7 8	2 nd	FG% 3PT% FG% 3PT% FT% FG% 3PT% FT%	11-31 3-15 4-5 14-25 4-12 11-15 25-56 7-27 15-20	35.59 20.09 809 56.09 33.39 73.39 44.69 25.99 75.09
NO. Name 2 Jaylin William 5 Chris Moore 44 Dylan Cardwd 1 Wendell Gree 12 Zep Jasper 0 K.D. Johnson 12 Yohan Tracore 22 Allen Flanigan 10 Chance West 23 Babatunde Ål 3 Tre Donaldsco 24 Lior Berman	F ell C n Jr. G G n ry singbola n	Min 25:22 22:07 19:50 18:53 16:36 22:49 11:53 22:40 16:44 08:17 11:32 02:42	FG M-A 4-8 4-7 3-3 2-6 4-7 4-8 0-1 2-5 2-5 2-5 0-3 0-3 0-3 0-0	3P M-A 2-5 3-4 0-0 0-2 2-5 0-1 0-3 0-2 0-1 0-3 0-2 0-1 0-2 0-1 0-2 0-0	M-A 4-6 3-3 0-0 0-0 0-1 6-7 0-0 1-2 1-1 0-0 0-0 0-0 0-0 0-0 0-0	OR 3 1 1 0 0 1 0 1 0 1 0 1 0 1 0 1 0 1 0 1 0 1 0 0 1 0 0 1 0 0 1 0 0 1 0 0 0 1 0 0 0 0 0 0 0 0 0 0 0 0 0	DR 5 6 2 3 0 1 1 4 0 0 0 1	TOT 8 7 3 3 0 2 1 5 0 0 1 1 1	PF 1 2 3 1 3 1 3 4 0 1 1 1 1 1	FD 4 3 1 0 1 4 0 1 3 0 0 0 0 0	14 14 6 4 8 16 0 5 5 0 0 0 0	4 3 0 3 1 1 0 3 3 0 2 0	2 2 1 5 0 3 3 1 1 0 2 0	4 1 1 0 0 1 0 3 3 0 1 0 1 0	BS 2 1 3 0 0 0 0 0 0 0 1 1 1 0 0 0	BA 0 0 0 1 1 1 1 1 0 0 0 0 0 0 0 0 0 0 0	+/- 16 8 26 6 17 0 -4 6 8 -7 8 -3	2 nd	FG% 3PT% FG% 3PT% FT% FG% 3PT% FT%	11-31 3-15 4-5 14-25 4-12 11-15 25-56 7-27 15-20	35.59 20.09 809 56.09 33.39 73.39 44.69 25.99 75.09
NO. Name 2 Jaylin William 5 Chris Moore 44 Dylan Cardwu 1 Wendell Gree 12 Zep Jasper 0 K.D. Johnson 21 Yohan Traore 22 Allen Flanigan 10 Chance West 23 Babatunde Ak 3 Tre Donakso 24 Lior Berman 25 Chandler Leoj	F ell C n Jr. G G n ry singbola n	Min 25:22 22:07 19:50 18:53 16:36 22:49 11:53 22:40 16:44 08:17 11:32	FG M-A 4-8 4-7 3-3 2-6 4-7 4-8 0-1 2-5 2-5 0-3 0-3 0-3	3P M-A 2-5 3-4 0-0 0-2 2-5 0-1 0-3 0-2 0-1 0-2	M-A 4-6 3-3 0-0 0-0 0-1 6-7 0-0 1-2 1-1 0-0 0-0 0-0	OR 3 1 1 0 0 1 0 1 0 1 0 1 0 1 0 0 1 0 0 1 0 0 1 0 0 1 0 0 1 0 0 0 1 0 0 0 0 0 0 0 0 0 0 0 0 0	DR 5 6 2 3 0 1 1 4 0 0 0 0 1 0	TOT 8 7 3 0 2 1 5 0 0 1 1 0	PF 1 2 3 3 1 3 4 0 1 1 1 1	FD 4 3 1 0 1 4 0 1 3 0 0 0 0	14 14 6 4 8 16 0 5 5 0 0 0 0 0 0	4 3 0 3 1 1 0 3 3 0 2	2 2 1 5 0 3 3 1 1 0 2 0 0	4 1 0 0 1 0 3 3 0 1	BS 2 1 3 0 0 0 0 0 0 1 1 1 0	BA 0 0 1 1 1 1 0 0 0 0 0 0	+/- 16 8 26 6 17 0 -4 6 8 -7 8	2 nd	FG% 3PT% FG% 3PT% FT% FG% 3PT% FT%	11-31 3-15 4-5 14-25 4-12 11-15 25-56 7-27 15-20	35.59 20.09 809 56.09 33.39 73.39 44.69 25.99 75.09
NO. Name 2 Jaylin William 5 Chris Moore 44 Dylan Cardwd 12 Zep Jasper 0 K.D. Johnson 21 Yohan Traore 22 Allen Flanigan 10 Chance West 23 Babatunde Å 3 Tre Donaldso 24 Lior Berman 25 Chandler Leoj Team	F ell C n Jr. G G n ry singbola n	Min 25:22 22:07 19:50 18:53 16:36 22:49 11:53 22:40 16:44 08:17 11:32 02:42	FG M-A 4-8 4-7 3-3 2-6 4-7 4-8 0-1 2-5 2-5 0-3 0-3 0-0 0-0	3P M-A 2-5 3-4 0-0 0-2 2-5 0-2 2-5 0-1 0-2 0-1 0-2 0-1 0-2 0-0 0-0	M-A 4-6 3-3 0-0 0-1 6-7 0-0 1-2 1-1 0-0 0-0 0-0 0-0 0-0	OR 3 1 1 0 0 1 0 0 1 0 0 1 0 0 1 0 0 1 0 0 1 0 0 0 1 0 0 0 0 1 0 0 0 0 0 1 0 0 0 0 0 0 0 0 0 0 0 0 0	DR 5 6 2 3 0 1 1 1 4 0 0 0 1 0 0 1 0 2	TOT 8 7 3 3 0 2 1 5 0 0 1 1 0 6	PF 1 2 3 3 1 3 4 0 1 1 1 1 1 0	FD 4 3 1 0 1 4 0 1 4 0 1 3 0 0 0 0 0 0 0	14 14 6 4 8 16 0 5 5 0 0 0 0 0 0 0	4 3 0 3 1 1 1 0 3 3 0 2 0 0 0	2 2 1 5 0 3 3 1 1 1 0 2 0 0 0 0	4 1 0 0 1 0 3 3 0 1 0 0 0	BS 2 1 3 0 0 0 0 0 0 0 1 1 1 0 0 0 0	BA 0 0 0 1 1 1 1 1 0 0 0 0 0 0 0 0 0 0 0	+/- 16 8 26 6 17 0 -4 6 8 -7 8 -3 -1	2 nd	FG% 3PT% FG% 3PT% FT% FG% 3PT% FT%	11-31 3-15 4-5 14-25 4-12 11-15 25-56 7-27 15-20	35.59 20.09 809 56.09 33.39 73.39 44.69 25.99 75.09
NO. Name 2 Jaylin William 5 Chris Moore 44 Dylan Cardwd 12 Zep Jasper 0 K.D. Johnson 21 Yohan Traore 22 Allen Flanigan 10 Chance West 23 Babatunde Å 3 Tre Donaldso 24 Lior Berman 25 Chandler Leoj Team	F ell C n Jr. G G n ry singbola n	Min 25:22 22:07 19:50 18:53 16:36 22:49 11:53 22:40 16:44 08:17 11:32 02:42	FG M-A 4-8 4-7 3-3 2-6 4-7 4-8 0-1 2-5 2-5 2-5 0-3 0-3 0-3 0-0	3P M-A 2-5 3-4 0-0 0-2 2-5 0-1 0-3 0-2 0-1 0-3 0-2 0-1 0-2 0-1 0-2 0-0	M-A 4-6 3-3 0-0 0-0 0-1 6-7 0-0 1-2 1-1 0-0 0-0 0-0 0-0 0-0 0-0	OR 3 1 1 0 0 1 0 1 0 1 0 1 0 1 0 0 1 0 0 1 0 0 1 0 0 1 0 0 1 0 0 0 1 0 0 0 0 0 0 0 0 0 0 0 0 0	DR 5 6 2 3 0 1 1 4 0 0 0 0 1 0	TOT 8 7 3 0 2 1 5 0 0 1 1 0	PF 1 2 3 1 3 1 3 4 0 1 1 1 1 1	FD 4 3 1 0 1 4 0 1 3 0 0 0 0 0	14 14 6 4 8 16 0 5 5 0 0 0 0 0 0	4 3 0 3 1 1 1 0 3 3 0 2 0 0 0 2 0	2 2 1 5 0 3 3 1 1 0 2 0 0	4 1 0 0 1 0 3 3 0 1 0 0 0 1 1 0 0	BS 2 1 3 0 0 0 0 0 0 0 1 1 1 0 0 0 8	BA 0 0 1 1 1 1 1 0 0 0 0 0 0 0 0 0 0 0 3	+/- 16 8 26 6 17 0 -4 6 8 -7 8 -3 -1 16	2 nd	FG% 3PT% FG% 3PT% FT% FG% 3PT% FT%	11-31 3-15 4-5 14-25 4-12 11-15 25-56 7-27 15-20	35.59 20.09 809 56.09 33.39 73.39 44.69 25.99 75.09
NO. Name 2 Jaylin William 5 Chris Moore 44 Dylan Cardwd 12 Zep Jasper 10 K.D. Johnson 21 Yohan Traore 22 Allen Flanigan 10 Chance West 23 Babatunde Å 3 Tre Donaldso 24 Lior Berman 25 Chandler Leoj Team	F ell C n Jr. G G n ry singbola n	Min 25:22 22:07 19:50 18:53 16:36 22:49 11:53 22:40 16:44 08:17 11:32 02:42	FG M-A 4-8 4-7 3-3 2-6 4-7 4-8 0-1 2-5 2-5 0-3 0-3 0-0 0-0 25-56	3P M-A 2-5 3-4 0-0 0-2 2-5 0-1 0-2 0-1 0-2 0-1 0-2 0-0 0-0 7-27	M-A 4-6 3-3 0-0 0-1 6-7 0-0 1-2 1-1 0-0 0-0 0-0 0-0 0-0 15-20	OR 3 1 1 0 0 1 0 1 0 0 1 0 0 1 0 0 1 1 0 0 1 1 0 0 1 1 0 1 1 0 1 1 0 1 1 0 1 1 0 1 0 1 1 0 0 1 0 0 1 0 0 1 0 0 1 0 0 0 1 0 0 0 1 0 0 0 1 0 0 0 0 1 0 0 0 1 0 0 0 1 0 0 0 1 0 0 0 1 0 0 0 1 0 0 0 1 0 0 0 1 1 0 0 0 0 0 0 1 1 0 0 0 0 0 0 0 0 0 0 0 0 0	DR 5 6 2 3 0 1 1 4 0 0 0 1 0 2 25	TOT 8 7 3 3 0 2 1 5 0 0 1 1 0 6 37	PF 1 2 3 3 1 3 4 0 1 1 1 1 1 1 2 1 2 1	FD 4 3 1 0 1 4 0 1 4 0 1 3 0 0 0 0 0 0 1 17 17	14 14 6 4 8 16 0 5 5 0 0 0 0 0 0 0 72	4 3 0 3 1 1 1 0 3 3 0 2 0 0 0 0 20 Te	2 2 1 5 0 3 3 1 1 1 0 2 0 0 0 0 20	4 1 1 0 0 1 0 3 3 0 1 0 0 0 1 1 0 0 0 1 1 4 1 4 1 1 0 1 0	BS 2 1 3 0 0 0 0 0 0 0 1 1 0 0 0 0 1 1 0 0 0 8 Foul	BA 0 0 0 1 1 1 1 1 0 0 0 0 0 0 0 0 0 0 0	+/- 16 8 26 6 17 0 -4 6 8 -7 8 -3 -1 16	2 nd	FG% 3PT% FG% 3PT% FT% FG% 3PT% FT%	11-31 3-15 4-5 14-25 4-12 11-15 25-56 7-27 15-20	35.59 20.09 809 56.09 33.39 73.39 44.69 25.99 75.09
NO. Name 2 Jaylin William 5 Chris Moore 44 Dylan Cardwe 12 Zep Jasper 0 K.D. Johnson 21 Yohan Traore 22 Allen Flanigan 10 Chance West 23 Babatunde A4 3 Tre Donaldso 4 Lior Berman 25 Chandler Leoj Team Totals	F ell C n Jr. G G h ry kingbola n pard TSU	Min 25:22 22:07 19:50 18:53 16:36 22:49 11:53 22:49 11:53 22:49 11:53 22:49 16:44 08:17 11:32 02:42 00:35	FG M-A 4-8 4-7 3-3 2-6 4-7 4-8 4-7 4-8 0-1 2-5 2-5 0-3 0-0 0-0 25-56 B	3P M-A 2-5 3-4 0-0 0-2 2-5 0-1 0-2 0-1 0-2 0-0 0-0 0-0 7-27 Poin	M-A 4-6 3-3 0-0 0-1 6-7 0-0 1-2 1-1 0-0 0-0 0-0 0-0 0-0 15-20 ts from	OR 3 1 1 0 0 1 0 1 0 0 1 0 0 1 0 0 1 1 0 0 1 1 0 0 1 1 0 1 1 0 1 1 0 1 1 0 1 1 0 1 0 1 1 0 0 1 0 0 1 0 0 1 0 0 1 0 0 0 1 0 0 0 1 0 0 0 1 0 0 0 0 1 0 0 0 1 0 0 0 1 0 0 0 1 0 0 0 1 0 0 0 1 0 0 0 1 0 0 0 1 1 0 0 0 0 0 0 1 1 0 0 0 0 0 0 0 0 0 0 0 0 0	DR 5 6 2 3 0 1 1 1 4 0 0 0 1 0 2 25 75	TOT 8 7 3 0 2 1 5 0 0 1 1 0 6 37 SU A	PF 1 2 3 3 1 3 1 1 3 4 0 1 1 1 1 0 21	FD 4 3 1 0 1 4 0 1 4 0 1 3 0 0 0 0 0 0 1 17 17	14 14 6 4 8 16 0 5 5 0 0 0 0 0 0 0 72	4 3 1 1 0 3 3 0 2 0 0 0 0 20 0 0 0 0 0 0 0 0 0	2 2 1 5 0 3 3 1 1 1 0 2 0 0 0 20 20 Peri	4 1 1 0 1 0 1 0 1 0 0 1 0 0 1 1 0 0 1 1 0 0 1 1 0 0 1 1 0 0 1 0 1 0 0 1 0 0 1 0 0 1 0 0 1 0 0 1 0 0 0 1 0 0 0 0 1 0	BS 2 1 3 0 0 0 0 1 0 0 0 1 0	BA 0 0 1 1 1 1 1 0 0 0 0 0 0 0 0 0 0 0 0	+/- 16 8 26 6 17 0 -4 6 8 -7 8 -3 -1 16	2 nd	FG% 3PT% FG% 3PT% FT% FG% 3PT% FT%	11-31 3-15 4-5 14-25 4-12 11-15 25-56 7-27 15-20	35.59 20.09 809 56.09 33.39 73.39 44.69 25.99 75.09
NO. Name 2 Jaylin William 5 Chris Moore 4 Dylan Cardwe 1 Wendell Gree 12 Zep Jasper 0 K.D. Johnson 21 Yohan Traore 22 Allen Flanigan 10 Chance West 23 Babatunde Ak 3 Tre Donaktos 24 Lior Berman 25 Chandler Leop Team Totals Biggest lead	F all C n Jr. G G in Jr. G n rry singbola n pard 2 (2 nd 18:24)	Min 25:22 22:07 19:50 18:53 16:36 22:49 11:53 22:49 11:53 22:49 11:53 22:49 16:44 08:17 11:32 02:42 00:35	FG M-A 4-8 4-7 3-3 2-6 4-7 4-8 4-7 4-8 4-7 4-8 0-1 2-5 2-5 0-3 0-0 0-0 25-56 B 3:49)	3P M-A 2-5 3-4 0-0 0-2 2-5 0-1 0-2 0-1 0-2 0-0 0-0 0-0 7-27 Poin	M-A 4-6 3-3 0-0 0-1 6-7 0-0 1-2 1-1 0-0 0-0 0-0 0-0 0-0 0-0 15-20 ts from overs	OR 3 1 1 0 0 1 0 1 0 0 1 0 0 1 0 0 1 1 0 0 1 1 0 0 1 1 0 1 1 0 1 1 0 1 1 0 1 1 0 1 0 1 1 0 0 1 0 0 1 0 0 1 0 0 1 0 0 0 1 0 0 0 1 0 0 0 1 0 0 0 0 1 0 0 0 1 0 0 0 1 0 0 0 1 0 0 0 1 0 0 0 1 0 0 0 1 0 0 0 1 1 0 0 0 0 0 0 1 1 0 0 0 0 0 0 0 0 0 0 0 0 0	DR 5 6 2 3 0 1 1 1 4 0 0 0 1 0 2 25 25 7 5 22 25	TOT 8 7 3 3 0 2 1 5 0 0 1 1 0 6 37 5 5 0 4 5 5 5 0 0 1 1 5 5 0 0 1 5 5 5 6 6 6 7 7 5 5 6 6 7 7 7 7 7 7 7 7 7 7 7 7 7	PF 1 2 3 3 1 3 4 0 1 1 1 1 1 1 2 1 2 1	FD 4 3 1 0 1 4 0 1 3 0 0 0 0 0 1 7 P	14 14 6 4 8 16 0 5 5 0 0 0 0 0 0 72	4 3 0 3 1 1 1 0 3 3 0 2 0 0 0 2 0 0 0 2 0 0 0 7 6 0 2 0 0 0 1 1 5 1 1 1 1 0 3 3 0 2 0 0 0 1 1 1 1 1 1 1 1 1 1 1 1 1 1 1	2 2 1 5 0 3 3 1 1 1 0 2 0 0 0 20 echn st 2	4 1 1 0 1 0 3 3 0 1 0 0 1 0 0 1 1 0 0 0 1 1 0 0 1 1 0 0 1 0 0 1 0 1 0 0 1 0 0 1 0 0 1 0 0 1 0 0 1 0 0 1 0 0 1 0 0 1 0 0 1 0 0 0 1 0 0 0 1 0 0 0 0 1 0 0 0 0 0 1 0 0 0 0 0 1 0	BS 2 1 3 0 0 0 0 0 1 1 0 0 0 8 Foul Foul TC	BA 0 0 1 1 1 1 1 0 0 0 0 0 0 0 0 0 0 0 0	+/- 16 8 26 6 17 0 -4 6 8 -7 8 -3 -1 16	2 nd	FG% 3PT% FG% 3PT% FT% FG% 3PT% FT%	11-31 3-15 4-5 14-25 4-12 11-15 25-56 7-27 15-20	35.59 20.09 809 56.09 33.39 73.39 44.69 25.99 75.09
No. Name 2 Jaylin William 5 Chris Moore 4 Dylan Cardwd 1 Wendell Gree 1 Zep Jasper 0 K.D. Johnson 1 Yohan Traore 22 Allen Flanigan 10 Chance West 23 Babatunde Ab 3 Tre Donaldso 24 Lior Berman 25 Chandler Leop Team Totals Biggest lead Best Scoring Run	F all C n Jr. G G in Jr. G n rry singbola n pard 2 (2 nd 18:24)	Min 25:22 22:07 19:50 18:53 16:36 22:49 11:53 22:40 16:44 08:17 11:32 02:42 00:35 AU 21 (2 nd	FG M-A 4-8 4-7 3-3 2-6 4-7 4-8 4-7 4-8 4-7 4-8 0-1 2-5 2-5 0-3 0-0 0-0 25-56 B 3:49)	ЗР м-А 2-5 3-4 0-0 0-2 2-5 0-1 0-2 2-5 0-1 0-2 0-1 0-2 0-0 0-2 0-2 0-2 0-2 2-5 0-1 0-2 0-2 0-2 0-2 0-2 0-2 0-2 0-2	M-A 4-6 3-3 0-0 0-1 6-7 0-0 1-2 1-1 0-0 0-0 0-0 0-0 0-0 0-0 15-20 ts from overs	OR 3 1 1 0 0 1 0 1 0 0 1 0 0 1 0 0 4 12 0	DR 5 6 2 3 0 1 1 1 4 0 0 0 1 1 1 4 0 0 0 1 2 25 7 5 2 2 5 3 3	TOT 8 7 3 3 0 2 1 5 0 0 1 1 0 6 37 5 5 0 4 5 5 5 0 0 1 1 5 5 0 0 1 5 5 5 6 6 6 7 7 5 5 6 6 7 7 7 7 7 7 7 7 7 7 7 7 7	PF 1 2 3 3 1 3 4 0 1 1 1 1 1 0 21	FD 4 3 1 0 1 4 0 1 3 0 0 0 0 0 1 7 P	14 14 6 4 8 16 0 5 5 0 0 0 0 0 0 0 72	4 3 0 3 1 1 1 0 3 3 0 2 0 0 0 2 0 0 0 2 0 0 0 7 6 0 2 0 0 0 1 1 5 1 1 1 1 0 3 3 0 2 0 0 0 1 1 1 1 1 1 1 1 1 1 1 1 1 1 1	2 2 1 5 0 3 3 1 1 1 0 2 0 0 0 20 echn st 2	4 1 1 0 1 0 1 0 1 0 0 1 0 0 1 1 0 0 1 1 0 0 1 1 0 0 1 1 0 0 1 0 1 0 0 1 0 0 1 0 0 1 0 0 1 0 0 1 0 0 0 1 0 0 0 0 1 0	BS 2 1 3 0 0 0 0 0 1 0	BA 0 0 1 1 1 1 1 0 0 0 0 0 0 0 0 0 0 0 0	+/- 16 8 26 6 17 0 -4 6 8 -7 8 -3 -1 16	2 nd	FG% 3PT% FG% 3PT% FT% FG% 3PT% FT%	11-31 3-15 4-5 14-25 4-12 11-15 25-56 7-27 15-20	35.59 20.09 809 56.09 33.39 73.39 44.69 25.99 75.09
5 Chris Moore 44 Dylan Cardwe 1 Wendell Gree 12 Zep Jasper 0 K.D. Johnson 21 Yohan Traore 22 Allen Flanigan 10 Chance West 23 Babatunde Ak 3 Tre Donaldso 24 Lior Berman 25 Chandler Leop	F all C n Jr. G G y ry viry viry viry viry viry viry viry	Min 25:22 22:07 19:50 18:53 16:36 22:40 11:53 22:40 16:44 08:17 11:32 02:42 00:35 02:42 00:35 02:42 00:35	FG M-A 4-8 4-7 3-3 2-6 4-7 4-8 4-7 4-8 4-7 4-8 0-1 2-5 2-5 0-3 0-0 0-0 25-56 B 3:49)	3P M-A 2-5 3-4 0-0 0-2 2-5 3-4 0-2 0-2 0-1 0-2 0-1 0-2 0-1 0-2 0-1 0-2 0-1 0-2 0-1 0-2 0-1 0-2 0-2 0-1 0-2 0-2 0-2 0-1 0-2 0-2 0-2 0-2 0-1 0-2 0-2 0-2 0-2 0-2 0-2 0-2 0-2	MA 4-6 3-3 0-0 0-1 6-7 0-0 1-1 0-0 0-1 1-2 1-1 0-0 0-0 0-0 0-0 0-0 15-20 ts from overs t	OR 3 1 1 0 0 1 0 1 0 1 0 0 1 0 0 1 0 0 1 0 1 0 0 1 0 0 1 0 1 0 0 1 0 1 0 0 1 0 0 1 0 0 1 0 0 1 0 0 1 0 0 0 1 0 0 0 1 0 0 0 1 0 0 0 0 0 0 0 0 0 0 0 0 0	DR 5 6 2 3 0 1 1 1 4 0 0 0 1 0 0 1 0 2 25 7 5 2 25 7 5 2 25 7 5 3 3 8 1	TOT 8 7 3 3 0 2 1 5 0 0 1 1 5 0 0 1 1 0 6 37 SU A B B C C C C C C C C	PF 1 2 3 3 1 3 4 0 1 1 1 1 1 1 1 1 2 3 3 1 3 4 0 1 1 1 1 1 1 1 1 1 1 1 1 1	FD 4 3 1 0 1 4 0 1 4 0 1 3 0 0 0 0 0 0 1 7 1 7 1 1 4 0 1 1 4 0 1 1 4 0 1 1 1 1 1 1 1 1 1 1 1 1 1	14 14 6 4 8 16 0 5 5 0 0 0 0 0 0 72	4 3 0 3 1 1 0 3 3 0 2 0 0 0 2 0 0 0 2 0 0 0 2 0 0 0 2 0 0 0 2 0 0 0 2 0 0 0 2 0 0 0 2 0 0 2 0 1 2 1 1 2 2 0 1 2 1 2	2 2 1 5 0 3 3 1 1 0 2 0 0 0 20 20 echn st 2 7	4 1 1 0 1 0 3 3 0 1 0 0 1 0 0 1 1 0 0 0 1 1 0 0 1 1 0 0 1 0 0 1 0 1 0 0 1 0 0 1 0 0 1 0 0 1 0 0 1 0 0 1 0 0 1 0 0 1 0 0 0 1 0 0 0 1 0 0 0 1 0 0 0 1 0 0 0 0 0 1 0	BS 2 1 3 0 0 0 0 0 0 0 0 0 0 1 1 0 0 0 0 8 Foul TC	BA 0 0 0 1 1 1 1 0 0 0 0 0 0 0 0 0 0 0 0	+/- 16 8 26 6 17 0 -4 6 8 -7 8 -3 -1 16	2 nd	FG% 3PT% FG% 3PT% FT% FG% 3PT% FT%	11-31 3-15 4-5 14-25 4-12 11-15 25-56 7-27 15-20	35.5% 20.0% 80% 73.3% 73.3% 73.3% 73.5% 75.0% 75.0%

2022 23 BOX SCORES

GAME FIVE | NO. 13 AUBURN 85, BRADLEY 64

NC	ZAA					,		Brac 22 Ha	ketba Iley i ard Ro 23 Me	at A ck Ca	ubu	urn Can								Game Du	me: 6:00 uration: 2 ndance: 9
Prodi	ey - 64		Ro	ord: 3-													c	Official	s: Bill Elk, Lando	in Brandes,	, Alfred Sn
sraui	ey - 64		ne	FG	2 3P	FT	Re	noc	nde	Fo	ıle					Blo	rks		Shoot	ing By P	eriod
NO.	Name		Min	M-A	M-A	M-A	OR		тот	PF		TP	AS	то	ST	BS	BA	+/-	1 st FG%	12-26	46.2
14	Malevy Leons	F	31:44	3-6	1-2	4-4	1	2	3	0	4	11	0	0	1	1	1	-24	3PT%	5-14	35.7
35	Darius Hannah	F	23:30	2-5	0-0	0-0	1	2	3	4	2	4	0	2	1	0	0	-22	FT%	3-6	50'
10	Connor Hickman	G	28:06	6-12	3-5	0-0	0	1	1	2	1	15	3	3	0	0	1	-18	2nd FG%	12-30	40.0
21	Duke Deen	G	31:44	6-15	3-9	0-0	1	0	1	3	2	15	4	3	2	0	2	-15	3PT%	3-10	30.0
23	Ville Tahvanainen	G	29:46	3-10	1-8	0-0	2	3	5	2	2	7	1	1	0	0	0	-19	FT%	5-7	71.4
34	Connor Linke		16:44	0-0	0-0	0-0	0	3	3	5	0	0	1	2	0	0	0	-10	GM EG%	24-56	42.9
1	James "Pop" Weathers		17:37	1-4	0-0	2-5	1	1	2	1	5	4	4	2	2	0	1	-9	3PT%	8-24	33.3
5	Christian Davis		08:14	2-2	0-0	0-0	0	1	1	0	0	4	0	0	0	0	0	-3	FT%	8-13	61.5
25	Goanar Biliew		10:53	1-1	0-0	2-4	0	2	2	1	3	4	1	0	0	0	0	10	Deer	Ball Reb	ounde: 3
12	Cade Hardtke		01:42	0-1	0-0	0-0	1	0	1	0	0	0	0	0	0	0	0	5	Deut	Dun noon	001103.1
-	2000.1.0.0010			• ·			2	2	4			0	-	2			-	-			
Tear																					
				24-56	8-24	8-13	_	17	26	18	19	64	14 T	15	6 ical	1 Foul	5 Is::N	-21 ONE			
Tota				24-56 cord: 5-1		8-13 FT	9	_	26	Fo	19 ouls	64	Т	15 echn	ical	Foul		ONE		ing By Pi	eriod
Tota	rn - 85 Name		Min	FG M-A	3Р м-а	FT M-A	9 Re	17 ebou	26 Inds	Fc		64 TP	AS	15 echn	ical ST	Foul	IS::N DCKS BA	ONE +/-	Shoot 1 st FG%	ing By Po 17-29	
Tota	rn - 85 Name Jaylin Williams	F	Min 18:40	FG M-A 4-6	3P M-A 2-3	FT M-A 1-2	9 8 0R 1	17 ebou DR 3	26 Inds TOT 4	Fc PF 3	ouls FD	64 TP 11	AS 3	15 echn TO	ical	Foul Blc BS 0	IS::N	+/-	1 st FG% 3PT%	17-29 6-13	58.6 46.2
Tota lubu	nr - 85 Name Jaylin Williams Johni Broome	F	Min	FG M-A 4-6 5-8	3P M-A 2-3 0-1	FT M-A	9 Re OR 1 2	17 bou DR 3 7	26 Inds TOT 4 9	Fc PF 3 2	Puls FD 1 5	64 TP 11 14	AS	15 echn 10 1	ical ST 0 1	Foul Blo BS	IS::N DCKS BA 0 0	+/- 12 9	1 st FG%	17-29	58.6 46.2
NO.	rn - 85 Name Jaylin Williams Johni Broome Chris Moore	F	Min 18:40 16:56 17:14	FG M-A 4-6 5-8 1-2	3P M-A 2-3 0-1 0-1	FT M-A 1-2 4-5 0-0	9 8 0R 1	17 bou DR 3 7 0	26 Inds TOT 4 9 0	Fc PF 3	ouls FD 1 5 0	64 11 14 2	T AS 3 2 1	15 echn 1 1 1 0	0 1 0	Foul Blc BS 0	IS::N	+/- 12 9 27	1 st FG% 3PT%	17-29 6-13	58.6 46.2 83.3
NO.	is m - 85 Name Jaylin Williams Johni Broome Chris Moore Wendell Green Jr.	F F G	Min 18:40 16:56 17:14 23:56	FG M-A 4-6 5-8	3P M-A 2-3 0-1	FT M-A 1-2 4-5 0-0 2-3	9 Re OR 1 2	17 bou DR 3 7 0 3	26 Inds TOT 4 9 0 3	Fc PF 3 2	Puls FD 1 5	64 11 14 2 14	AS 3 2 1 6	15 echn 1 1 1 0 4	0 1 3	Foul Blc BS 0 3 1 0	DCKS BA 0 0 0 0 0	+/- 12 9 27 15	1 st FG% 3PT% FT%	17-29 6-13 5-6	58.6 46.2 83.3 53.8
NO. 2 4 5	Is nn - 85 Jaylin Williams Johni Broome Chris Moore Wendell Green Jr. Zep Jasper	F F G	Min 18:40 16:56 17:14	FG M-A 4-6 5-8 1-2	3P M-A 2-3 0-1 0-1	FT M-A 1-2 4-5 0-0 2-3 0-0	9 9 0R 1 2 0	17 bou DR 3 7 0 3 0	26 Inds TOT 4 9 0 3 0	Fc PF 3 2 3 1	FD 1 5 0 3 0	64 11 14 2	T AS 3 2 1	15 echn 1 1 1 0 4 1	ical ST 0 1 0 3 0	Foul Blc BS 0 3 1	DCKS BA 0 0 0	+/- 12 9 27	1 st FG% 3PT% FT% 2 nd FG%	17-29 6-13 5-6 14-26	58.6 46.2 83.3 53.8 50.0
NO. 2 4 5 1	Is nn - 85 Name Jaylin Wiliams Johni Broome Chris Moore Wendell Green Jr. Zep Jasper K.D. Johnson	F F G	Min 18:40 16:56 17:14 23:56 16:06 19:42	FG M-A 4-6 5-8 1-2 5-10 1-1 5-8	3P M-A 2-3 0-1 0-1 2-4 1-1 1-2	FT M-A 1-2 4-5 0-0 2-3	9 Re OR 1 2 0 0	17 bou DR 3 7 0 3 0 2	26 TOT 4 9 0 3 0 2	Fc PF 3 2 3 1	FD 1 5 0 3 0 3	64 TP 11 14 2 14 3 13	AS 3 2 1 6	15 echn 1 1 1 1 0 4 1 2	0 1 3	Foul Blc BS 0 3 1 0	0 0 0 0 0 0 0 0 0 0	+/- 12 9 27 15	1 st FG% 3PT% FT% 2 nd FG% 3PT%	17-29 6-13 5-6 14-26 2-4	58.6 46.2 83.3 53.8 50.0 71.4
NO. 2 4 5 1 12	Is nn - 85 Jaylin Williams Johni Broome Chris Moore Wendell Green Jr. Zep Jasper	F F G	Min 18:40 16:56 17:14 23:56 16:06	FG M-A 4-6 5-8 1-2 5-10 1-1	3P M-A 2-3 0-1 0-1 2-4 1-1	FT M-A 1-2 4-5 0-0 2-3 0-0	9 8 0 0 1 2 0 0 0 0 0	17 bou DR 3 7 0 3 0	26 Inds TOT 4 9 0 3 0	Fc PF 3 2 3 1	FD 1 5 0 3 0	64 11 14 2 14 3	T AS 3 2 1 6 0	15 echn 1 1 1 0 4 1	ical ST 0 1 0 3 0	Foul BS 0 3 1 0 0	0 0 0 0 0 0 0 0 0	+/- 12 9 27 15 29	1 st FG% 3PT% FT% 2 nd FG% 3PT% FT%	17-29 6-13 5-6 14-26 2-4 10-14	58.6 46.2 83.3 53.8 50.0 71.4 56.4
NO. 2 4 5 1 12 0	Is nn - 85 Name Jaylin Wiliams Johni Broome Chris Moore Wendell Green Jr. Zep Jasper K.D. Johnson	F F G	Min 18:40 16:56 17:14 23:56 16:06 19:42	FG M-A 4-6 5-8 1-2 5-10 1-1 5-8	3P M-A 2-3 0-1 0-1 2-4 1-1 1-2	FT M-A 1-2 4-5 0-0 2-3 0-0 2-3	9 8 0 0 1 2 0 0 0 0 0 0	17 bou DR 3 7 0 3 0 2	26 TOT 4 9 0 3 0 2	FC PF 3 2 3 1 1 2	FD 1 5 0 3 0 3	64 TP 11 14 2 14 3 13	T AS 3 2 1 6 0 0	15 echn 1 1 1 1 0 4 1 2	iical ST 0 1 0 3 0 1 1	Foul BIC BS 0 3 1 0 0 0	0 0 0 0 0 0 0 0 0 0	+/- 12 9 27 15 29 -4	1 st FG% 3PT% FT% 2 nd FG% 3PT% FT% GM FG%	17-29 6-13 5-6 14-26 2-4 10-14 31-55	58.6 46.2 83.3 53.8 50.0 71.4 56.4 47.1
NO. 2 4 5 1 12 0 22	Is m - 85 Name Johni Broome Chris Moore Wendell Green Jr. Zep Jasper K.D. Johnson Allen Flanigan Dylan Cardwell Charce Westry	F F G	Min 18:40 16:56 17:14 23:56 16:06 19:42 21:05 20:48 17:12	FG M-A 4-6 5-8 1-2 5-10 1-1 5-8 3-7 3-4 2-4	3P M-A 2-3 0-1 0-1 2-4 1-1 1-2 2-3	FT M-A 1-2 4-5 0-0 2-3 0-0 2-3 4-4	9 8 0 0 0 0 0 0 0 1 1 2 0 0 0 0 1 1 2 0 0 0 1 1 2 0 0 0 1 1 2 0 0 0 1 1 2 0 0 1 1 1 2 0 0 1 1 1 2 1 1 1 1 2 1 1 1 1 1 1 1 1 1 1 1 1 1	17 2000 20 5 0 20 5 0	26 100 100 100 100 100 100 100 100 100 10	Fc PF 3 2 3 1 1 2 1 1 2 1 1 3	FD 1 5 0 3 0 3 2 0 2	64 11 14 2 14 3 12 6 5	T AS 3 2 1 6 0 0 1	15 echn 1 1 1 1 1 2 3 0 0 0	ical ST 0 1 0 3 0 1 1 1 0 2	Foul BIC BS 0 3 1 0 0 0 0 1	0 0 0 0 0 0 0 0 0 0 0 0 0 0 0 0 0 0 0	+/- 12 9 27 15 29 -4 -1 15 -4	1 st FG% SPT% FT% 2 nd FG% 3PT% FT% GM FG% 3PT% FT%	17-29 6-13 5-6 14-26 2-4 10-14 31-55 8-17	58.6 46.2 83.3 53.8 50.0 71.4 56.4 47.1 75.0
NO. 2 4 5 1 12 0 22 44	is m - 85 Jaylin Williams Johni Broome Chris Moore Wendell Green Jr. Zep Jasper K.D. Johnson Allen Flanigan Dylan Cardwell Chance Westry Yohan Traore	F F G	Min 18:40 16:56 17:14 23:56 16:06 19:42 21:05 20:48 17:12 21:20	FG M-A 4-6 5-8 1-2 5-10 1-1 5-8 3-7 3-4	3P M-A 2-3 0-1 0-1 2-4 1-1 1-2 2-3 0-0	FT M-A 1-2 4-5 0-0 2-3 0-0 2-3 4-4 0-0	9 8 0 0 0 0 0 0 0 1 3	117 2000 200 200 200 200 200 200 2	26 Inds TOT 4 9 0 3 0 2 3 8 0 2 3 8 0 2	Fc PF 3 2 3 1 1 1 2 1 1 3 0	PDUIS FD 1 5 0 3 0 3 2 0 2 2 2	64 11 14 2 14 3 13 12 6 5 5	AS 3 2 1 6 0 0 1 1 3 1 1	15 echn 1 1 1 1 1 1 2 3 0	ical ST 0 1 0 3 0 1 1 1 0 2 0	Foul BIC BS 0 3 1 0 0 0 1 0 0	DCks BA 0 0 0 0 0 0 0 1 0 0 0	ONE +/- 12 9 27 15 29 -4 -1 15 -4 -1 15 -4 9 9	1 st FG% SPT% FT% 2 nd FG% 3PT% FT% GM FG% 3PT% FT%	17-29 6-13 5-6 14-26 2-4 10-14 31-55 8-17 15-20	58.6 46.2 83.3 53.8 50.0 71.4 56.4 47.1 75.0
NO. 2 4 5 1 12 0 22 44 10	rs - 85 Name Jaylin Williams Johni Broome Chris Moore Wendell Green Jr. Zep Jasper K.D. Johnson Alten Flanigan Dylan Cardwell Dylan Cardwell Dylan Cardwell Trei Donaktson	F F G	Min 18:40 16:56 17:14 23:56 16:06 19:42 21:05 20:48 17:12 21:20 05:30	Cord: 5-1 FG M-A 4-6 5-8 1-2 5-10 1-1 5-8 3-7 3-4 2-4 2-5 0-0	3P M-A 2-3 0-1 0-1 2-4 1-1 1-2 2-3 0-0 0-1	FT M-A 1-2 4-5 0-0 2-3 0-0 2-3 4-4 0-0 1-1	9 Re 0R 0 0 0 0 0 0 0 0 1 3 0	17 2000 20 5 0 20 5 0	26 100 100 100 100 100 100 100 100 100 10	Fc PF 3 2 3 1 1 2 1 1 2 1 1 3	FD 1 5 0 3 0 3 2 0 2	64 11 14 2 14 3 12 6 5	AS 3 2 1 6 0 0 1 3 1	15 echn 1 1 1 1 1 1 2 3 0 0 0 0 1	ical ST 0 1 0 3 0 1 1 1 0 2	Foul Blc BS 0 3 1 0 0 0 1 0 0 0 1 0 0	00000000000000000000000000000000000000	+/- 12 9 27 15 29 -4 -1 15 -4	1 st FG% SPT% FT% 2 nd FG% 3PT% FT% GM FG% 3PT% FT%	17-29 6-13 5-6 14-26 2-4 10-14 31-55 8-17 15-20	58.6 46.2 83.3 53.8 50.0 71.4 56.4 47.1 75.0
NO . 2 4 5 1 12 0 22 44 10 21	is m - 85 Jaylin Williams Johni Broome Chris Moore Wendell Green Jr. Zep Jasper K.D. Johnson Allen Flanigan Dylan Cardwell Chance Westry Yohan Traore	F F G	Min 18:40 16:56 17:14 23:56 16:06 19:42 21:05 20:48 17:12 21:20	FG M-A 4-6 5-8 1-2 5-10 1-1 5-8 3-7 3-4 2-4 2-5	3P M-A 2-3 0-1 0-1 2-4 1-1 1-2 2-3 0-0 0-1 0-1 0-1	FT M-A 1-2 4-5 0-0 2-3 0-0 2-3 4-4 0-0 1-1 1-2	9 8 0 0 0 0 0 0 0 0 0 0 0 0 0	117 2000 200 200 200 200 200 200 2	26 Inds TOT 4 9 0 3 0 2 3 8 0 2 3 8 0 2	Fc PF 3 2 3 1 1 1 2 1 1 3 0	FD 1 5 0 3 0 3 2 0 2 2 2	64 11 14 2 14 3 13 12 6 5 5	AS 3 2 1 6 0 0 1 1 3 1 1	15 echn 1 1 1 1 1 1 2 3 0 0 0 0	ical ST 0 1 0 3 0 1 1 1 0 2 0	Bic Bic Bic Bic Bic Bic Bic Bic Bic Bic Bic Bic Bic Bic Bic Bic Bic Bic Bic Bic Bic Bic Distance Distance Distance Distance Distance Distance Distance Distance Distance Distance Distance Distance Distance Distance Distance Distance Distance Distance Distance Distance Distance Distance Distance Distance Distance Distance Distance Distance Distance Distance Distance Distance Distance Distance Distance Distance Distance Distance Distance Distance Distance Distance Distance Distance Distance Distance Distance Distance Distance Distance Distance Distance Distance Distance Distance Distance Distance Distance Distance Distance Distance Distance Distance Distance Distance Distance Distance Distance Distance Distance Distance Distance Distance Distance Distance Distance Distance Distance Distance Distance Distance Distance Distance Distance Distance Distance Distance Distance Distance Distance Distance Distance Distance Distance Distance Distance Distance Distance Distance Distance Distance Distance Distance Distance Distance Distance Distance Distance Distance Distance Distance Distance Distance Distance Distance Distance Distance Distance Distance Distance Distance Distance Distance Distance Distance Distance Distance Distance Distance Distance Distance Distance Distance Distance Distance Distance Distance Distance Distance Distance Distance Distance Distance Distance Distance Distance Distance Distance Distance Distance Distance Distance Distance Distance Distance Distance Distance Distanc	Docks BA 0 0 0 0 0 0 0 0 0 0 0 0 0 0 0 0 0 0	ONE +/- 12 9 27 15 29 -4 -1 15 -4 -1 15 -4 9 9	1 st FG% SPT% FT% 2 nd FG% 3PT% FT% GM FG% 3PT% FT%	17-29 6-13 5-6 14-26 2-4 10-14 31-55 8-17 15-20	58.6 46.2 83.3 53.8 50.0 71.4 56.4 47.1 75.0
NO. 2 4 5 1 12 0 22 44 10 21 3	is m - 85 Jaylin Williams Johni Broome Chris Moore Wendell Green Jr. Zep Jasper K.D. Johnson Allen Flanigan Dylan Cardwell Vahane Westry Yohan Traore Tre Donaidson Babatunde Akingbola	F F G	Min 18:40 16:56 17:14 23:56 16:06 19:42 21:05 20:48 17:12 21:20 05:30	Cord: 5-1 FG M-A 4-6 5-8 1-2 5-10 1-1 5-8 3-7 3-4 2-4 2-5 0-0	3P M-A 2-3 0-1 0-1 2-4 1-1 1-2 2-3 0-0 0-1 0-1 0-1 0-0	FT M-A 1-2 4-5 0-0 2-3 0-0 2-3 4-4 0-0 1-1 1-2 0-0	9 8 0 0 0 0 0 0 0 0 0 0 0 0 0	117 2000 200 200 200 200 200 200 2	26 TOT 4 9 0 3 0 2 3 8 0 2 0 2 0	Fc PF 3 2 3 1 1 2 1 1 3 0 2	Puls FD 1 5 0 3 0 3 2 0 2 2 0 2 2 0	64 TP 111 14 2 14 3 13 12 6 5 5 0	AS 321160011331100	15 echn 1 1 1 1 1 1 2 3 0 0 0 0 1	ical ST 0 1 0 3 0 1 1 0 2 0 0 0	Bic Bic Bic Bic Bic Bic Bic Bic Bic Bic Bic Bic Bic Bic Bic Bic Bic Bic C C C C C C C C	00000000000000000000000000000000000000	+/- 12 9 27 15 29 -4 -1 15 -4 9 2	1 st FG% SPT% FT% 2 nd FG% 3PT% FT% GM FG% 3PT% FT%	17-29 6-13 5-6 14-26 2-4 10-14 31-55 8-17 15-20	58.6 46.2 83.3 53.8 50.0 71.4 56.4 47.1 75.0

	BRD	AUB							
Biggest lead	o (181 oo oo)	26 (2 nd 2:04)			AUB	Period	by Pe	eriod S	coring
	- ()	26 (2 2:04)	Turnovers	12	17		1st	2nd	TOT
Best Scoring Run	7(1st 2:10)	10(1st 17:38)	Paint	26	46	BRD	32	32	
Lead Changes		0	Second Chance	12	13	BRD	32	32	64
Times Tied		1	Fast Breaks	13	7	AUB	45	40	85
Time with Lead	00:00	39:30	Bench	12	41	AUB	40	40	85

GAME SIX | NO. 13 AUBURN 43, NORTHWESTERN 42

N	таа						11/23	22 H	at N ard Roc 23 Mer	k Ca	ncun,	Cano								Game Du Attend	lance: 1, Offici
\ubu	rn - 43		Re	cord: 6-	0																
				FG	3P	FT	Re	bou	Inds		uls	TP	AS	то	ST	Blo	ocks	+/-		ng By Pe	eriod
	Name		Min	M·A	M-A	M-A	OR		TOT		FD					BS	BA	T /-	1 st FG%	5-27	18.5
2	Jaylin Williams	F	28:23	4-10	3-6	0-0	1	3	4	0	1	11	0	1	1	2	1	4	3PT%	2-11	18.2
4	Johni Broome	F	24:18	1-3	0-0	3-4	2	6	8	2	4	5	0	3	1	2	0	4	FT%	7-11	63.6
5	Chris Moore	F	15:17	0-4	0-1	0-0	1	0	1	3	0	0	0	1	0	0	0	-3	2nd FG%	8-23	34.8
1	Wendell Green J	lr. G	30:16	1-9	0-3	0-0	0	10	10	2	0	2	3	4	1	0	1	2	3PT%	3-10	30.0
12	Zep Jasper	G		0-2	0-1	2-3	0	1	1	1	1	2	0	1	0	0	1	-4	FT%	5-7	71.4
0	K.D. Johnson		25:05	2-8	1-5	7-7	0	1	1	3	8	12	1	1	1	0	2	5	GM FG%	13-50	26.0
22	Allen Flanigan		21:13	3-6	1-2	0-2	0	4	4	3	1	7	2	0	0	0	1	7	3PT%	5-21	23.4
44	Dylan Cardwell		15:42	2-4	0-0	0-0	3	2	5	2	0	4	1	1	0	2	0	-3	FT%	12-18	66.
10	Chance Westry		10:23	0-3	0-2	0-2	0	0	0	2	1	0	0	0	0	0	2	-2	Dead	Ball Rebo	ounds:
21	Yohan Traore		11:37	0-1	0-1	0-0	1	2	3	0	0	0	0	1	0	0	0	-3			
3	Tre Donaldson		02:51	0-0	0-0	0-0	0	0	0	0	0	0	0	1	0	0	0	-2			
Tea	m						5	2	7			0		0							
Tota	lls			13-50	5-21	12-18	13	31	44	18	16	43	7	14	4	6	8	1			
													Τe	chn	ical	Foul	s::N	ONE			
lorth	western - 42		Re	cord: 5-	1																
				FG	3P	FT	Re	bou	inds	Fo	uls	ΤР	AS	то	ST	Blo	ocks	+/-	Shooti	ng By Pe	eriod
NO.	Name		Min	M-A	M-A	M-A	OR	DR	тот	PF	FD		~5	10	51	BS	BA	T /-	1 st FG%	4-24	16.
10	Tydus Verhoeve	n F	20:51	1-2	0-1	0-2	0	4	4	2	1	2	0	0	1	2	0	-3	3PT%	0-12	0.0
31	Robbie Beran	F	36:58	1-9	0-5	0-0	2	6	8	2	4	2	0	1	1	1	1	-1	FT%	11-14	78.6
0	Boo Buie	G	37:05	3-13	0-6	0-0	1	4	5	2	1	6	3	3	2	0	3	-3	2 nd FG%	10-32	31.3
1	Chase Audige	G	31:32	4-14	1-4	1-2	1	2	3	3	1	10	0	1	2	3	0	-5	3PT%	2-12	16.
3	Ty Berry	G	26:07	2-9	1-6	4-4	1	2	3	2	3	9	0	1	1	0	1	-3	FT%	1-2	5
13	Brooks Barnhize	r	28:20	1-6	0-2	4-4	1	5	6	2	4	6	1	0	0	0	0	8	GM FG%	14-56	25.
34	Matthew Nichols	on	19:07	2-3	0-0	3-4	2	2	4	3	4	7	0	2	1	2	1	2	3PT%	2-24	8.3
Tear	n					•	1	2	3			0		0					FT%	12-16	75.0
Fota	ls			14-56	2-24	12-16	9	27	36	16	18	42	4	8	8	8	6	-1	Dead	Ball Rebo	ounds:
				•		•						-	Te	chn	ical	Foul	s::N	ONE			
		AUB	NW							_											
Diag	est lead 9	AUB (1 st 11:55) 6	NW		Point	s from		AU 9	BN		Pe	riod	by F	erio	d Sc	orin	g				

	AUB	NW							
			Points from	AUB	NW	Period	by Pr	ariod S	coring
Biggest lead	9 (1 st 11:55)	6 (2 nd 12:02)	Turnovers	9	9		1st	2nd	TOT
Best Scoring Run	10(2 nd 9:23)	7(1 st 2:35)	Paint	14	18				
Lead Changes		6	Second Chance	10	11	AUB	19	24	43
Times Tied		4	Fast Breaks	4	4	NW	19	23	42
Time with Lead	26:51	07:15	Bench	23	13	NW	19	23	42

GAME SEVEN | NO. 13 AUBURN 65, SAINT LOUIS 60

N	Louis - 60		Ba	cord: 5-	2	c	Sa	aint L	ketbal Loui: 2 Nevill 23 Me	s at	Au ma, A	bur	n				Officia	als: Do	ug Sho		Game Du Attend	me: 2:00 PM iration: 2:02 lance: 9,121 Ron Groover
				FG	3P	FT	Re	bour	ahe	Foi	ule			1		Blo	cks		т	Shootir	ng By Pe	eriod
NO	Name		Min	M-A	M-A		OR		тот		FD	TP	AS	то	ST	BS	BA	+/-	1st	FG%	13-33	39.4%
3	Javonte Perkins	F	19:32	2-8	0-2	0-2	0	1	1	2	3	4	0	0	0	0	1	-10	ŧĽ	3PT%	4-10	40.0%
5	Francis Okoro	F	28:51	1-5	0-0	2-2	1	6	7	3	2	4	Ō	5	1	0	1	-5		FT%	3-3	100%
1	Yuri Collins	G	33:54	5-13	0-3	0-2	0	2	2	2	3	10	9	4	0	0	3	-1	200	FG%	12-32	37.5%
4	Javon Pickett	G	31:51	7-14	2-4	0-2	1	4	5	5	1	16	0	0	0	0	3	-8	2	3PT%	2-11	18.2%
24	Gibson Jimerson	G	33:19	4-11	4-9	0-0	0	6	6	1	1	12	0	0	1	0	0	-10		FT%	1-11	9.1%
10	Jake Forrester		08:23	2-3	0-0	1-3	2	2	4	4	2	5	1	2	0	2	0	-2	GN	IFG%	25-65	38.5%
20	Fred Thatch Jr.		24:13	2-6	0-1	0-2	2	5	7	2	2	4	2	0	3	0	2	-1	Giv	3PT%	6-21	28.6%
21	Sincere Parker		09.02	1-3	0-1	1-1	0	0	0	1	3	3	0	0	0	0	1	7		ET%	4-14	28.6%
22	Terrence Hargrove Jr.		10:55	1-2	0-1	0-0	1	1	2	0	0	2	1	1	0	0	0	5				unds: 4. 0
Tea		_	10.00			00	4	4	8	<u> </u>	Ů	0	·	0	<u> </u>	v		Ŭ	ł	Deau	ball neuc	101105.4,0
Tota				25-65	6-21	4-14	11		42	20	17	60	13	12	5	2	11	-5	ł			
1018	13	_		25-05	0-21	4-14		51	42	20	17	00		echn					1			
			-											ecnn	Ical	FOU	ISTIN	UNE	-			
Aubu	ım - 65	_	Re	cord: 7-	-							-			-			-	. —			
				FG M·A	3P M-A	FT		ebou	TOT	PF	FD	TP	AS	то	ST	BI	DCKS	+/-			ng By Pe	
	Name		Min			M-A													1 ⁵¹	FG%	14-30	46.7%
2	Jaylin Williams	F	32:39	4-9	0-1	1-3	2	5	7	3	2	9 11	2	2	3	1	0	6		3PT%	3-10 5-6	30.0%
4	Johni Broome	F	23:04	4-14	0-1	3-4	2	6	8													83.3%
5														1	0	8	0	7		FT%		
	Chris Moore	F	13:01	1-2	0-0	1-2	0	0	0	1	1	3	0	0	0	0	0	-3	2 ⁿ⁰	FG%	10-29	34.5%
1	Wendell Green Jr.	G	32:55	7-14	2-6	1-2 6-8	0 0	0 4	0 4	1 2	1 6	3 22	0	0 3	0	0	0	-3 9	2 ⁿ⁰	FG% 3PT%	10-29 0-6	0.0%
12	Wendell Green Jr. Zep Jasper		32:55 15:52	7-14 1-2	2-6 0-1	1-2 6-8 0-0	0 0 0	0 4 0	0 4 0	1 2 1	1 6 1	3 22 2	0 1 1	0 3 0	01	0 0 0	0 1 0	-3 9 2	-	FG% 3PT% FT%	10-29 0-6 9-16	0.0%
12 22	Wendell Green Jr. Zep Jasper Allen Flanigan	G	32:55 15:52 26:59	7-14 1-2 3-9	2-6 0-1 1-5	1-2 6-8 0-0 0-0	0 0 0	0 4 0 9	0 4 0 10	1 2 1 2	1 6 1	3 22 2 7	0 1 1 2	0 3 0 1	0 1 1 0	0 0 0	0 1 0 0	-3 9 2 8	-	FG% 3PT% FT% FG%	10-29 0-6 9-16 24-59	0.0% 56.3% 40.7%
12 22 0	Wendell Green Jr. Zep Jasper Allen Flanigan K.D. Johnson	G	32:55 15:52 26:59 24:08	7-14 1-2 3-9 3-7	2-6 0-1 1-5 0-2	1-2 6-8 0-0 0-0 3-4	0 0 1 0	0 4 0 9	0 4 0 10	1 2 1 2 1	1 6 1 1 5	3 22 2 7 9	0 1 1	0 3 0 1	0 1 1 0 0	0 0 0 1	0 1 0 0	-3 9 2 8 3	-	FG% 3PT% FT% FG% 3PT%	10-29 0-6 9-16 24-59 3-16	0.0% 56.3% 40.7% 18.8%
12 22 0 44	Wendell Green Jr. Zep Jasper Allen Flanigan K.D. Johnson Dylan Cardwell	G	32:55 15:52 26:59 24:08 16:56	7-14 1-2 3-9 3-7 0-1	2-6 0-1 1-5 0-2 0-0	1-2 6-8 0-0 0-0 3-4 0-0	0 0 1 0 1	0 4 0 9 1 4	0 4 0 10 1 5	1 2 1 2 1 3	1 6 1 1 5 0	3 22 2 7 9 0	0 1 1 2 2 1	0 3 0 1 1 2	0 1 1 0 0 1	0 0 1 0	0 1 0 0 1 0	-3 9 2 8 3 -2	-	FG% 3PT% FT% FG% 3PT% FT%	10-29 0-6 9-16 24-59 3-16 14-22	0.0% 56.3% 40.7% 18.8% 63.6%
12 22 0 44 10	Wendell Green Jr. Zep Jasper Allen Flanigan K.D. Johnson Dylan Cardwell Chance Westry	G	32:55 15:52 26:59 24:08 16:56 07:05	7-14 1-2 3-9 3-7 0-1 1-1	2-6 0-1 1-5 0-2 0-0 0-0	1-2 6-8 0-0 0-0 3-4 0-0 0-1	0 0 1 0 1 0	0 4 0 9 1 4 1	0 4 0 10 1 5 1	1 2 1 2 1 3 1	1 6 1 5 0	3 22 7 9 0 2	0 1 1 2 2 1 0	0 3 0 1 1 2 0	0 1 1 0 0 1 0	0 0 1 0 1 0	0 1 0 0 1 0 0	-3 9 2 8 3 -2 -4	-	FG% 3PT% FT% FG% 3PT% FT%	10-29 0-6 9-16 24-59 3-16 14-22	0.0% 56.3% 40.7% 18.8%
12 22 0 44 10 21	Wendell Green Jr. Zep Jasper Allen Flanigan K.D. Johnson Dylan Cardwell Chance Westry Yohan Traore	G	32:55 15:52 26:59 24:08 16:56	7-14 1-2 3-9 3-7 0-1	2-6 0-1 1-5 0-2 0-0	1-2 6-8 0-0 0-0 3-4 0-0	0 0 1 0 1 0 1 0 1	0 4 0 9 1 4 1 1	0 4 0 10 1 5 1 2	1 2 1 2 1 3	1 6 1 1 5 0	3 22 7 9 0 2 0	0 1 1 2 2 1	0 3 1 1 2 0 1	0 1 1 0 0 1	0 0 1 0	0 1 0 0 1 0	-3 9 2 8 3 -2	-	FG% 3PT% FT% FG% 3PT% FT%	10-29 0-6 9-16 24-59 3-16 14-22	0.0% 56.3% 40.7% 18.8% 63.6%
12 22 0 44 10	Wendell Green Jr. Zep Jasper Allen Flanigan K.D. Johnson Dylan Cardwell Chance Westry Yohan Traore	G	32:55 15:52 26:59 24:08 16:56 07:05	7-14 1-2 3-9 3-7 0-1 1-1 0-0	2-6 0-1 1-5 0-2 0-0 0-0 0-0 0-0	1-2 6-8 0-0 3-4 0-0 0-1 0-0	0 0 1 0 1 0 1 0 1 0	0 4 0 9 1 4 1 1 3	0 4 0 10 1 5 1 2 3	1 2 1 2 1 3 1 0	1 6 1 5 0 1	3 22 7 9 0 2 0	0 1 1 2 2 1 0 1	0 3 0 1 1 2 0 1 1	0 1 1 0 0 1 0 0	0 0 1 0 1 0	0 1 0 1 0 0 0 0	-3 9 2 8 3 -2 -4 -1	-	FG% 3PT% FT% FG% 3PT% FT%	10-29 0-6 9-16 24-59 3-16 14-22	0.0% 56.3% 40.7% 18.8% 63.6%
12 22 0 44 10 21	Wendeil Green Jr. Zep Jasper Allen Flanigan K.D. Johnson Dylan Cardwell Chance Westry Yohan Traore n	G	32:55 15:52 26:59 24:08 16:56 07:05	7-14 1-2 3-9 3-7 0-1 1-1 0-0	2-6 0-1 1-5 0-2 0-0 0-0 0-0 0-0	1-2 6-8 0-0 0-0 3-4 0-0 0-1	0 0 1 0 1 0 1 0 1	0 4 0 9 1 4 1 1	0 4 0 10 1 5 1 2	1 2 1 2 1 3 1	1 6 1 5 0 1	3 22 7 9 0 2 0	0 1 1 2 2 1 0	0 3 1 1 2 0 1	0 1 1 0 0 1 0	0 0 1 0 1 0	0 1 0 0 1 0 0	-3 9 2 8 3 -2 -4	-	FG% 3PT% FT% FG% 3PT% FT%	10-29 0-6 9-16 24-59 3-16 14-22	0.0% 56.3% 40.7% 18.8% 63.6%
12 22 0 44 10 21 Tea	Wendeil Green Jr. Zep Jasper Allen Flanigan K.D. Johnson Dylan Cardwell Chance Westry Yohan Traore n	G	32:55 15:52 26:59 24:08 16:56 07:05	7-14 1-2 3-9 3-7 0-1 1-1 0-0	2-6 0-1 1-5 0-2 0-0 0-0 0-0 0-0	1-2 6-8 0-0 3-4 0-0 0-1 0-0	0 0 1 0 1 0 1 0 1 0	0 4 0 9 1 4 1 1 3	0 4 0 10 1 5 1 2 3	1 2 1 2 1 3 1 0	1 6 1 5 0 1	3 22 7 9 0 2 0	0 1 1 2 2 1 0 1 1 10	0 3 0 1 1 2 0 1 1	0 1 1 0 0 1 0 0	0 0 1 0 1 0 0	0 1 0 1 0 0 0 0 2	-3 9 2 8 3 -2 -4 -1 5	GN	FG% 3PT% FT% FG% 3PT% FT%	10-29 0-6 9-16 24-59 3-16 14-22	0.0% 56.3% 40.7% 18.8% 63.6%
12 22 0 44 10 21 Tea	Wendeil Green Jr. Zep Jasper Allen Flanigan K.D. Johnson Dylan Cardwell Chance Westry Yohan Traore n	G	32:55 15:52 26:59 24:08 16:56 07:05	7-14 1-2 3-9 3-7 0-1 1-1 0-0 24-59	2-6 0-1 1-5 0-2 0-0 0-0 0-0 0-0 3-16	1-2 6-8 0-0 0-0 3-4 0-0 0-1 0-0 14-22	0 0 1 0 1 0 1 0 7	0 4 0 9 1 4 1 1 3 34	0 4 0 10 1 5 1 2 3 41	1 2 1 2 1 3 1 0 17	1 6 1 5 0 1 1 20	3 22 2 7 9 0 2 0 0 65	0 1 2 2 1 0 1 10 T	0 3 0 1 1 2 0 1 1 1 2 0 1 1 12 echn	0 1 1 0 0 1 0 0 0 6 ical	0 0 1 0 1 0 1 0 0 11 0 0 7	0 1 0 1 0 0 0 2 Is: :N	-3 9 2 8 3 -2 -4 -1 5	GN	FG% 3PT% FT% FG% 3PT% FT%	10-29 0-6 9-16 24-59 3-16 14-22	0.0% 56.3% 40.7% 18.8% 63.6%
12 22 0 44 10 21 Tear Tota	Wendell Green Jr. Zep Jasper Allen Flanigan K.D. Johnson Dylan Cardwell Chance Westry Yohan Traore m Its	GG	32:55 15:52 26:59 24:08 16:56 07:05 07:21 AUB	7-14 1-2 3-9 3-7 0-1 1-1 0-0 24-59	2-6 0-1 1-5 0-2 0-0 0-0 0-0 0-0 3-16	1-2 6-8 0-0 0-0 3-4 0-0 0-1 0-0 14-22 from	0 0 1 0 1 0 1 0 7	0 4 0 9 1 4 1 1 3 34 SLU	0 4 0 10 1 5 1 2 3 41 AU	1 2 1 2 1 3 1 0 17	1 6 1 5 0 1 1 20	3 22 2 7 9 0 2 0 0 65	0 1 2 2 1 0 1 10 T	0 3 0 1 1 2 0 1 1 1 12	0 1 1 0 0 1 0 0 0 6 ical	0 0 1 0 1 0 1 0 0 11 0 0 7	0 1 0 1 0 0 0 2 Is: :N	-3 9 2 8 3 -2 -4 -1 5	GN	FG% 3PT% FT% FG% 3PT% FT%	10-29 0-6 9-16 24-59 3-16 14-22	0.0% 56.3% 40.7% 18.8% 63.6%
12 22 0 44 10 21 Tear Tota	Wendell Green Jr. Zep Jaspor Allen Flanigan K.D. Johnson Dylan Cardwell Chance Westry Yohan Traore m Is SLU gest lead 5 (2 nd 4:43)	G G 9	32:55 15:52 26:59 24:08 16:56 07:05 07:21 AUB (1 st 14:	7-14 1-2 3-9 3-7 0-1 1-1 0-0 24-59 39) P	2-6 0-1 1-5 0-2 0-0 0-0 0-0 3-16	1-2 6-8 0-0 0-0 3-4 0-0 0-1 0-0 14-22 from	0 0 1 0 1 0 1 0 7	0 4 0 9 1 4 1 1 3 34 SLU 12	0 4 0 10 1 5 1 2 3 41 AU 8	1 2 1 2 1 3 1 0 17 B	1 6 1 5 0 1 1 20	3 22 2 7 9 0 2 0 0 65	0 1 2 2 1 0 1 10 T	0 3 0 1 1 2 0 1 1 1 2 0 1 1 12 echn	0 1 1 0 0 1 0 0 6 ical	0 0 1 0 1 0 1 0 0 11 0 0 7	0 1 0 1 0 0 0 2 Is: :N	-3 9 2 8 3 -2 -4 -1 5	GN	FG% 3PT% FT% FG% 3PT% FT%	10-29 0-6 9-16 24-59 3-16 14-22	0.0% 56.3% 40.7% 18.8% 63.6%
12 22 0 44 10 21 Teal Tota Bigg Bes	Wendoll Green Jr. Zep Jasper Allen Flanigan K.D. Johnson Dylan Cardwell Chance Westry Yohan Traore m Js Scring Run (6) (15 1320) L Scring Run (6) (15 1320)	G G 9	32:55 15:52 26:59 24:08 16:56 07:05 07:21 AUB	7-14 1-2 3-9 3-7 0-1 1-1 0-0 24-59 39) P T 30) P	2-6 0-1 1-5 0-2 0-0 0-0 0-0 0-0 3-16	1-2 6-8 0-0 0-0 3-4 0-0 0-1 0-0 14-22 from	0 0 1 0 1 0 1 0 7	0 4 0 9 1 4 1 1 1 3 3 4 SLU 32	0 4 0 10 1 5 1 2 3 41 AU 8 8 36	1 2 1 2 1 3 1 0 17 B	1 6 1 5 0 1 1 1 20	3 22 7 9 0 2 0 0 65	0 1 1 2 2 1 0 1 1 0 1 1 0 1 1 0 7 0 1 1 0 1 1 0 1 1 1 0 1 1 1 0 1 1 1 0 1 1 1 0 1 1 0 1 1 1 0 1 1 1 1 0 1	0 3 0 1 1 2 0 1 1 12 echn erioc 2nc	0 1 1 0 0 1 0 0 1 0 0 1 0 0 1 0 0 1 1 0 0 0 1 1 0 0 1 1 0 0 0 1 1 0 0 0 1 1 0 0 0 1 1 0 0 0 0 1 1 0 0 0 0 1 1 0 0 0 0 1 1 0 0 0 0 1 1 0	0 0 1 0 1 0 1 0 0 1 1 0 0 0 1 1 7 0 0	0 1 0 1 0 0 0 2 Is: :N	-3 9 2 8 3 -2 -4 -1 5	GN	FG% 3PT% FT% FG% 3PT% FT%	10-29 0-6 9-16 24-59 3-16 14-22	0.0% 56.3% 40.7% 18.8% 63.6%
12 22 0 44 10 21 Tean Tota Bigg Bes	Wendell Green Jr. Zep Jaspor Allen Flangan K.D. Johnson Dylan Cardwell Chance Westry Yohan Traore m Is SLU gest lead 5 (2 nd 4.43) I Scoring Run ₆ (1st 13.20) I Ghanges	G G 9 11 8	32:55 15:52 26:59 24:08 16:56 07:05 07:21 AUB (1 st 14:	7-14 1-2 3-9 3-7 0-1 1-1 0-0 24-59 39) P T S S	2-6 0-1 1-5 0-2 0-0 0-0 0-0 0-0 3-16 3-16	1-2 6-8 0-0 0-0 3-4 0-0 0-1 0-0 14-22 from rers	0 0 1 0 1 0 1 0 7	0 4 0 9 1 4 1 1 3 4 1 1 3 3 4 SLU 12 32 8	0 4 0 10 1 5 1 2 3 41 41 AU 8 8 36 10	1 2 1 2 1 3 1 0 17 B	1 6 1 5 0 1 1 20	3 22 7 9 0 2 0 0 65	0 1 2 2 1 0 1 10 To by Po	0 3 0 1 1 2 0 1 1 1 2 0 1 1 12 echn	0 1 1 0 0 1 0 0 1 0 0 1 0 0 1 0 0 1 1 0 0 0 1 1 0 0 1 1 0 0 0 1 1 0 0 0 1 1 0 0 0 1 1 0 0 0 0 1 1 0 0 0 0 1 1 0 0 0 0 1 1 0 0 0 0 1 1 0	0 0 1 1 0 1 0 0 1 1 0 0 1 1 0 0	0 1 0 1 0 0 0 2 Is: :N	-3 9 2 8 3 -2 -4 -1 5	GN	FG% 3PT% FT% FG% 3PT% FT%	10-29 0-6 9-16 24-59 3-16 14-22	0.0% 56.3% 40.7% 18.8% 63.6%
12 22 0 44 10 21 Tean Tota Bigg Bes	Wendell Green Jr. Zep Jaspor Allen Flangan K.D. Johnson Dylan Cardwell Chance Westry Yohan Traore m Is SLU gest lead 5 (2 nd 4.43) I Scoring Run ₆ (1st 13.20) I Ghanges	G G 9	32:55 15:52 26:59 24:08 16:56 07:05 07:21 AUB (1 st 14:	7-14 1-2 3-9 3-7 0-1 1-1 0-0 24-59 39) P T S S	2-6 0-1 1-5 0-2 0-0 0-0 0-0 0-0 3-16	1-2 6-8 0-0 0-0 3-4 0-0 0-1 0-0 14-22 from rers	0 0 1 0 1 0 1 0 7	0 4 0 9 1 4 1 1 1 3 3 4 SLU 32	0 4 0 10 1 5 1 2 3 41 AU 8 8 36	1 2 1 2 1 3 1 0 17 B	1 6 1 5 0 1 1 1 20	3 22 2 7 9 0 2 0 0 65 65	0 1 1 2 2 1 0 1 1 0 1 1 0 1 1 0 7 0 1 1 0 1 1 0 1 1 1 0 1 1 1 0 1 1 1 0 1 1 1 0 1 1 0 1 1 1 0 1 1 1 1 0 1	0 3 0 1 1 2 0 1 1 12 echn erioc 2nc	0 1 1 0 0 1 0 0 6 ical	0 0 1 0 1 0 1 0 0 1 1 0 0 0 1 1 7 0 0	0 1 0 1 0 0 0 2 Is: :N	-3 9 2 8 3 -2 -4 -1 5	GN	FG% 3PT% FT% FG% 3PT% FT%	10-29 0-6 9-16 24-59 3-16 14-22	0.0% 56.3% 40.7% 18.8% 63.6%

GAME EIGHT | NO. 15 AUBURN 93, COLGATE 66

NC	ал					c		al Basi Colg 2/02/22 2022-	ate a	at A e Arei	ubu 1a, A	irn Jburn					04	ficiale	Don P	baily K P I	Game Du Attend	me: 7:00 Pf ration: 1:5 lance: 9,12
Colas	ate - 66		R	cord: 5-	5												01	licials.	DOIL	Jany, K.D. I	buldett 31.	, wii Howai
	110 - 00			FG	3P	FT	Re	bour	nds	Fou	ls					Blo	cks			Shootir	ng By Pe	eriod
NO.	Name		Min	M-A	M-A	M-A		DR			FD	TP	AS	то	ST	BS	BA	+/-	1 st	FG%	12-24	50.0%
4	Ryan Moffatt	F	25:03	3-4	1-1	0-0	1	1	2	1	0	7	1	1	1	0	1	-12		3PT%	4-7	57.1%
14	Keegan Recor	rds F	22:26	5-7	0-0	3-7	5	1	6	3	5	13	1	1	0	0	0	-10		FT%	5-9	55.6%
2	Braeden Smith	n G	35:53	7-10	1-2	2-3	0	7	7	2	6	17	1	1	2	0	0	-23	2 nd	FG%	13-33	39.4%
15	Tucker Richar	dson G	32:06	3-14	1-7	2-4	0	3	3	1	2	9	1	1	1	0	2	-20		3PT%	4-11	36.4%
33	Oliver Lynch-E	Daniels G	28:45	4-10	3-4	0-0	0	3	3	4	1	11	2	1	1	0	2	-16		FT%	3-10	30%
12	Sam Thomson	ı	15:34	0-0	0-0	0-2	0	0	0	1	1	0	0	0	0	1	0	-15	GN	FG%	25-57	43.9%
55	Jeff Woodward	d	20:27	1-6	0-0	1-3	3	4	7	1	2	3	5	3	0	2	2	-17		3PT%	8-18	44.4%
10	Chandler Bake	er	14:11	1-3	1-2	0-0	0	1	1	1	0	3	0	3	1	0	1	-21		FT%	8-19	42.1%
1	Brady Cummi	ns	02:27	0-0	0-0	0-0	0	0	0	1	0	0	0	1	0	0	0	-2		Dead	Ball Rebo	ounds: 6,0
5	Nicolas Louis-	Jacques	02:27	1-2	1-1	0-0	0	1	1	0	0	3	0	0	0	0	0	-2				
34	Alex Capitano		00:41	0-1	0-1	0-0	0	0	0	0	0	0	0	0	0	0	0	3				
Tear	n						2	1	3			0		0								
Tota	ls			25-57	8-18	8-19	11	22	33	15	17	66	11	12	6	3	8	-27				
													Te	chn	ical	Foul	s::N	ONE				
Aubu	rn - 93		B	cord: 8-	'n																	
	111 - 50																					
				FG	3P	FT	R	ehou	nde	Fo	ule					Blo	ocks			Shootir	na By Pe	eriod
NO.	Name		Min	FG M-A	3P M-A	FT M-A		ebou	nds TOT	Fo PF	uls FD	ΤР	AS	то	ST	Blo	BA	+/-	1st		ng By Pe 18-32	eriod 56.3%
NO.	Name	F					OF	R DR		PF	FD		-	-	ST 4	BS	BA		1 st	Shootin FG% 3PT%		
4	Johni Broome		21:52	M-A 6-13	M-A 0-1	M-A 1-4	0F 2	R DR	тот 9	PF 3	FD 3	13	0	1	4	BS	ва 0	9	1 st	FG%	18-32	56.3% 58.3%
		F	21:52 21:30	M-A	M-A	M-A	OF	R DR	тот	PF	FD		-	-	-	BS	BA		ĺ	FG% 3PT% FT%	18-32 7-12	56.3%
4 5 1	Johni Broome Chris Moore Wendell Green	n Jr. G	21:52 21:30 21:45	M-A 6-13 3-6	M-A 0-1 0-1	M-A 1-4 2-3	0F 2 2 1	7 1	тот 9 3	PF 3 1	FD 3 2	13 8 13	0 0 4	1 1 2	4 0 1	BS 2 0 1	ва 0 1	9 8 14	ĺ	FG% 3PT% FT% FG%	18-32 7-12 4-7 19-35	56.3% 58.3% 57.1% 54.3%
4 5 1 12	Johni Broome Chris Moore Wendell Green Zep Jasper	F	21:52 21:30 21:45 19:20	M-A 6-13 3-6 5-8	M-A 0-1 0-1 2-4	M-A 1-4 2-3 1-1	0F 2 2 1	7 1 1 1	тот 9 3 2	PF 3 1 3 0	FD 3 2 3	13 8	0 0 4 0	1 1 2 0	4	BS 2 0 1 0	BA 0 1 0	9 8 14 9	ĺ	FG% 3PT% FT% FG% 3PT%	18-32 7-12 4-7 19-35 3-10	56.3% 58.3% 57.1% 54.3% 30.0%
4 5 1	Johni Broome Chris Moore Wendell Greer Zep Jasper Allen Flanigan	n Jr. G	21:52 21:30 21:45 19:20	M-A 6-13 3-6 5-8 1-3	M-A 0-1 0-1 2-4 1-2	M-A 1-4 2-3 1-1 0-0	0F 2 2 1	7 1 1 1	тот 9 3 2 2	PF 3 1 3	FD 3 2 3 0	13 8 13 3	0 0 4	1 1 2	4 0 1 0	BS 2 0 1	BA 0 1 0 0	9 8 14 9 17	2 nd	FG% 3PT% FT% FG% 3PT% FT%	18-32 7-12 4-7 19-35 3-10 5-9	56.3% 58.3% 57.1% 54.3% 30.0% 55.6%
4 5 1 12 22 0	Johni Broome Chris Moore Wendell Greer Zep Jasper Allen Flanigan K.D. Johnson	F n Jr. G G	21:52 21:30 21:45 19:20 27:14 18:25	M-A 6-13 3-6 5-8 1-3 5-7	M-A 0-1 0-1 2-4 1-2 2-3	M-A 1-4 2-3 1-1 0-0 0-0	0F 2 2 1 1 2 0	7 1 1 1 5 0	TOT 9 3 2 2 7 0	PF 3 1 3 0 3 1	FD 3 2 3 0 1	13 8 13 3 12 16	0 0 4 0 3 2	1 1 2 0 1 0	4 0 1 0 1 0	BS 2 0 1 0 0 0 0	BA 0 1 0 0 0 1	9 8 14 9 17 17	2 nd	FG% 3PT% FT% FG% 3PT%	18-32 7-12 4-7 19-35 3-10 5-9 37-67	56.3% 58.3% 57.1% 54.3% 30.0% 55.6% 55.2%
4 5 1 12 22 0 10	Johni Broome Chris Moore Wendell Greer Zep Jasper Allen Flanigan	F n Jr. G G	21:52 21:30 21:45 19:20 27:14	M-A 6-13 3-6 5-8 1-3 5-7 5-9	M-A 0-1 0-1 2-4 1-2 2-3 4-5	M-A 1-4 2-3 1-1 0-0 0-0 2-2 0-1	0F 2 1 1 2 0 2	7 1 1 1 5 0	TOT 9 3 2 2 7	PF 3 1 3 0 3 1 3	FD 3 2 3 0 1 1 1	13 8 13 3 12 16 8	0 0 4 0 3 2 2	1 1 2 0 1 0 1 0	4 0 1 0 1 0 2	BS 2 0 1 0 0 0 0 1	BA 0 1 0 0 0	9 8 14 9 17 17 16	2 nd	FG% 3PT% FT% FG% 3PT% FT%	18-32 7-12 4-7 19-35 3-10 5-9	56.3% 58.3% 57.1% 54.3% 30.0% 55.6% 55.2% 45.5%
4 5 1 12 22 0	Johni Broome Chris Moore Wendell Greer Zep Jasper Allen Flanigan K.D. Johnson Chance Westr	F n Jr. G G y	21:52 21:30 21:45 19:20 27:14 18:25 17:34	M-A 6-13 3-6 5-8 1-3 5-7 5-9 4-10	M-A 0-1 2-4 1-2 2-3 4-5 0-3	M-A 2-3 1-1 0-0 0-0 2-2	0F 2 2 1 1 2 0	7 1 1 1 5 0 0 3	TOT 9 3 2 2 7 0 2	PF 3 1 3 0 3 1	FD 3 2 3 0 1 1	13 8 13 3 12 16	0 0 4 0 3 2	1 1 2 0 1 0	4 0 1 0 1 0	BS 2 0 1 0 0 0 0	BA 0 1 0 0 0 1 0	9 8 14 9 17 17	2 nd	FG% 3PT% FT% 4 FG% 3PT% FT% 3PT% 5T%	18-32 7-12 4-7 19-35 3-10 5-9 37-67 10-22 9-16	56.3% 58.3% 57.1% 54.3% 30.0% 55.6% 55.2% 45.5% 56.3%
4 5 1 12 22 0 10 21	Johni Broome Chris Moore Wendell Greer Zep Jasper Allen Flanigan K.D. Johnson Chance Westr Yohan Traore	F n Jr. G G y	21:52 21:30 21:45 19:20 27:14 18:25 17:34 17:49	M-A 6-13 3-6 5-8 1-3 5-7 5-9 4-10 3-4	M-A 0-1 2-4 1-2 2-3 4-5 0-3 0-1	M-A 1-4 2-3 1-1 0-0 0-0 2-2 0-1 2-3	0F 2 1 1 2 0 2 2 2	7 1 1 1 5 0 0 3 6	TOT 9 3 2 2 7 0 2 5	PF 3 1 3 0 3 1 3 1 3 0	FD 3 2 3 0 1 1 1 3	13 8 13 3 12 16 8 8	0 0 4 0 3 2 2 2 2	1 1 2 0 1 0 1 1 1	4 0 1 0 1 0 2 0	BS 2 0 1 0 0 0 1 1 1	BA 0 1 0 0 0 1 0 0	9 8 14 9 17 17 16 22	2 nd	FG% 3PT% FT% 4 FG% 3PT% FT% 3PT% 5T%	18-32 7-12 4-7 19-35 3-10 5-9 37-67 10-22 9-16	56.3% 58.3% 57.1% 54.3% 30.0% 55.6% 55.2% 45.5% 56.3%
4 5 1 12 22 0 10 21 44	Johni Broome Chris Moore Wendell Greer Zep Jasper Allen Flanigan K.D. Johnson Chance Westr Yohan Traore Dylan Cardwe	y	21:52 21:30 21:45 19:20 27:14 18:25 17:34 17:49 18:08	M-A 6-13 3-6 5-8 1-3 5-7 5-9 4-10 3-4 4-4	M-A 0-1 0-1 2-4 1-2 2-3 4-5 0-3 0-1 0-0	M-A 1-4 2-3 1-1 0-0 0-0 2-2 0-1 2-3 1-2	0F 2 1 1 2 0 2 2 0 2 0	7 1 1 1 1 5 0 0 3 6 0	TOT 9 3 2 2 7 0 2 5 6	PF 3 1 3 0 3 1 3 0 3 1 3 0 3	FD 3 2 3 0 1 1 1 3 1 3	13 8 13 3 12 16 8 9	0 0 4 0 3 2 2 2 2 1	1 1 2 0 1 0 1 1 1 1	4 0 1 0 1 0 2 0 1	BS 2 0 1 0 0 0 1 1 3	BA 0 1 0 0 0 1 0 0 0 0	9 8 14 9 17 17 16 22 18	2 nd	FG% 3PT% FT% 4 FG% 3PT% FT% 3PT% 5T%	18-32 7-12 4-7 19-35 3-10 5-9 37-67 10-22 9-16	56.3% 58.3% 57.1% 54.3% 30.0% 55.6% 55.2% 45.5% 56.3%
4 5 1 12 22 0 10 21 44 24	Johni Broome Chris Moore Wendell Greer Zep Jasper Allen Flanigan K.D. Johnson Chance Westr Yohan Traore Dylan Cardwe Lior Berman	y n Jr. G G y	21:52 21:30 21:45 19:20 27:14 18:25 17:34 17:49 18:08 10:53	M-A 6-13 3-6 5-8 1-3 5-7 5-9 4-10 3-4 4-4 1-3	M-A 0-1 0-1 2-4 1-2 2-3 4-5 0-3 0-1 0-0 1-2	M-A 1-4 2-3 1-1 0-0 0-0 2-2 0-1 2-3 1-2 0-0	0F 2 2 1 1 2 0 2 2 0 0 0 0	7 1 1 1 1 5 0 0 3 6 0	TOT 9 3 2 2 7 0 2 5 6 0	PF 3 1 3 0 3 1 3 0 3 0 3 0 3 0	FD 3 2 3 0 1 1 1 3 1 0 0	13 8 13 3 12 16 8 9 3	0 0 4 0 3 2 2 2 1 0	1 1 2 0 1 0 1 1 1 1 1 0	4 0 1 0 1 0 2 0 1 1 1	BS 2 0 1 0 0 0 1 1 3 0	BA 0 1 0 0 0 1 0 0 0 0 1	9 8 14 9 17 17 16 22 18 8 6	2 nd	FG% 3PT% FT% 4 FG% 3PT% FT% 3PT% 5T%	18-32 7-12 4-7 19-35 3-10 5-9 37-67 10-22 9-16	56.3% 58.3% 57.1% 54.3% 30.0% 55.6% 55.2% 45.5% 56.3%
4 5 1 12 22 0 10 21 44 24 3	Johni Broome Chris Moore Wendell Greer Zep Jasper Allen Flanigan K.D. Johnson Chance Westr Yohan Traore Dylan Cardwe Lior Berman Tre Donaklsor Carter Sobera	r Jr. G G G Y	21:52 21:30 21:45 19:20 27:14 18:25 17:34 17:49 18:08 10:53 03:27	M-A 6-13 3-6 5-8 1-3 5-7 5-9 4-10 3-4 4-4 1-3 0-0	M-A 0-1 2-4 1-2 2-3 4-5 0-3 0-1 0-0 1-2 0-0	M-A 1-4 2-3 1-1 0-0 0-0 2-2 0-1 2-3 1-2 0-0 0-0 0-0	0F 2 2 1 1 2 0 2 2 0 0 0 0 0 0	7 1 1 1 5 0 0 3 6 0 1	TOT 9 3 2 2 7 0 2 5 6 0 1	PF 3 1 3 0 3 1 3 0 3 0 3 0 0 0	FD 3 2 3 0 1 1 1 3 1 3 1 0 0 0 0	13 8 13 3 12 16 8 9 3 0	0 0 4 0 3 2 2 2 1 0 0	1 1 2 0 1 0 1 1 1 1 0 0	4 0 1 0 1 0 2 0 1 1 0	BS 2 0 1 0 0 0 1 1 3 0 0 0	BA 0 1 0 0 0 1 0 0 0 0 1 0 0 1 0	9 8 14 9 17 17 16 22 18 8	2 nd	FG% 3PT% FT% 4 FG% 3PT% FT% 3PT% 5T%	18-32 7-12 4-7 19-35 3-10 5-9 37-67 10-22 9-16	56.3% 58.3% 57.1% 54.3% 30.0% 55.6% 55.2% 45.5% 56.3%
4 5 1 12 22 0 10 21 44 24 3 20	Johni Broome Chris Moore Wendell Greer Zep Jasper Allen Flanigan K.D. Johnson Chance Westr Yohan Traore Dylan Cardwe Lior Berman Tre Donaldsor	r Jr. G G G Y	21:52 21:30 21:45 19:20 27:14 18:25 17:34 17:49 18:08 10:53 03:27 00:41	M-A 6-13 3-6 5-8 1-3 5-7 5-9 4-10 3-4 4-4 1-3 0-0 0-0	M-A 0-1 2-4 1-2 2-3 4-5 0-3 0-1 0-0 1-2 0-0 0-0	M-A 1-4 2-3 1-1 0-0 0-0 2-2 0-1 2-3 1-2 0-0 0-0 0-0 0-0 0-0 0-0	0F 2 2 1 1 2 2 0 2 2 2 0 0 0 0 0 0 0 0 0 0	7 1 1 1 5 0 0 3 6 0 1 0	TOT 9 3 2 2 7 0 2 5 6 0 1 0	PF 3 1 3 0 3 1 3 0 3 0 0 0 0 0 0	FD 3 2 3 0 1 1 1 3 1 0 0 0 0 0 0	13 8 13 3 12 16 8 8 9 3 0 0	0 0 4 0 3 2 2 2 1 0 0 0	1 1 2 0 1 0 1 1 1 1 0 0 0 0	4 0 1 0 1 0 2 0 1 1 1 0 0	BS 2 0 1 0 0 0 1 1 3 0 0 0 0 0	BA 0 1 0 0 0 1 0 0 0 1 0 0 1 0 0	9 8 14 9 17 17 16 22 18 8 6 -3	2 nd	FG% 3PT% FT% 4 FG% 3PT% FT% 3PT% 5T%	18-32 7-12 4-7 19-35 3-10 5-9 37-67 10-22 9-16	56.3% 58.3% 57.1% 54.3% 30.0% 55.6% 55.2% 45.5% 56.3%
4 5 1 12 22 0 10 21 44 24 3 20 25	Johni Broome Chris Moore Wendell Greer Zep Jasper Allen Flanigan K.D. Johnson Chance Westr Yohan Traore Dylan Cardwe Lior Berman Tre Donaldsor Carter Sobera Chandler Leop Jalen Harper	r Jr. G G G Y	21:52 21:30 21:45 19:20 27:14 18:25 17:34 17:49 18:08 10:53 03:27 00:41 00:41	M-A 6-13 3-6 5-8 1-3 5-7 5-9 4-10 3-4 4-4 1-3 0-0 0-0 0-0 0-0	M-A 0-1 2-4 1-2 2-3 4-5 0-3 0-1 0-0 1-2 0-0 0-0 0-0 0-0	M-A 1-4 2-3 1-1 0-0 0-0 2-2 0-1 2-3 1-2 0-0 0-0 0-0 0-0 0-0 0-0 0-0 0	0F 2 2 1 1 2 2 0 2 2 2 0 0 0 0 0 0 0 0 0 0	7 1 1 1 5 0 0 3 6 0 1 0 0	TOT 9 3 2 2 7 0 2 5 6 0 2 5 6 0 1 0 0	PF 3 1 3 0 3 1 3 0 3 0 3 0 0 0 0 0 0 0 0	FD 3 2 3 0 1 1 1 3 1 0 0 0 0 0 0 0	13 8 13 3 12 16 8 8 9 3 0 0 0 0 0	0 0 4 0 3 2 2 2 1 0 0 0 0	1 1 2 0 1 0 1 1 1 1 0 0 0 0 0	4 0 1 0 1 0 2 0 1 1 1 0 0 0 0 0	BS 2 0 1 0 0 0 1 1 3 0 0 0 0 0 0	BA 0 1 0 0 0 0 1 0 0 0 0 1 0 0 0 0 0 0 0	9 8 14 9 17 17 16 22 18 8 6 -3 -3 -3	2 nd	FG% 3PT% FT% 4 FG% 3PT% FT% 3PT% 5T%	18-32 7-12 4-7 19-35 3-10 5-9 37-67 10-22 9-16	56.3% 58.3% 57.1% 54.3% 30.0% 55.6% 55.2% 45.5%
4 5 1 12 22 0 10 21 44 24 3 20 25 55	Johni Broome Chris Moore Wendell Greer Zep Jasper Allen Flanigan K.D. Johnson Chance Westr Yohan Traore Dylan Cardwe Lior Berman Tre Donaklsor Carter Sobera Chandler Leop Jalen Harper m	r Jr. G G G Y	21:52 21:30 21:45 19:20 27:14 18:25 17:34 17:49 18:08 10:53 03:27 00:41 00:41	M-A 6-13 3-6 5-8 1-3 5-7 5-9 4-10 3-4 4-4 1-3 0-0 0-0 0-0 0-0 0-0	M-A 0-1 2-4 1-2 2-3 4-5 0-3 0-1 0-0 1-2 0-0 0-0 0-0 0-0 0-0 0-0	M-A 1-4 2-3 1-1 0-0 0-0 2-2 0-1 2-3 1-2 0-0 0-0 0-0 0-0 0-0 0-0 0-0 0	0F 22 1 1 2 2 0 2 2 0 0 0 0 0 0 0 0 0 0 0	B DR 7 1 1 1 1 1 5 0 0 3 6 0 1 0 0 0 1 1	TOT 9 3 2 7 0 2 5 6 0 1 0 0 0	PF 3 1 3 0 3 1 3 0 3 0 3 0 0 0 0 0 0 0 0	FD 3 2 3 0 1 1 1 3 1 0 0 0 0 0 0 0	13 8 13 3 12 16 8 8 9 3 0 0 0 0 0 0	0 0 4 0 3 2 2 2 1 0 0 0 0	1 1 2 0 1 1 0 1 1 1 1 1 1 0 0 0 0 0 0 0	4 0 1 0 1 0 2 0 1 1 1 0 0 0 0 0	BS 2 0 1 0 0 0 1 1 3 0 0 0 0 0 0	BA 0 1 0 0 0 0 1 0 0 0 0 1 0 0 0 0 0 0 0	9 8 14 9 17 17 16 22 18 8 6 -3 -3 -3	2 nd	FG% 3PT% FT% 4 FG% 3PT% FT% 3PT% 5T%	18-32 7-12 4-7 19-35 3-10 5-9 37-67 10-22 9-16	56.3% 58.3% 57.1% 54.3% 30.0% 55.6% 55.2% 45.5% 56.3%
4 5 1 12 22 0 10 21 44 24 3 20 25 55 Tear	Johni Broome Chris Moore Wendell Greer Zep Jasper Allen Flanigan K.D. Johnson Chance Westr Yohan Traore Dylan Cardwe Lior Berman Tre Donaklsor Carter Sobera Chandler Leop Jalen Harper m	r Jr. G G G Y	21:52 21:30 21:45 19:20 27:14 18:25 17:34 17:49 18:08 10:53 03:27 00:41 00:41	M-A 6-13 3-6 5-8 1-3 5-7 5-9 4-10 3-4 4-4 1-3 0-0 0-0 0-0 0-0	M-A 0-1 2-4 1-2 2-3 4-5 0-3 0-1 0-0 1-2 0-0 0-0 0-0 0-0	M-A 1-4 2-3 1-1 0-0 0-0 2-2 0-1 2-3 1-2 0-0 0-0 0-0 0-0 0-0 0-0 0-0 0	0F 22 1 1 2 2 0 2 2 0 0 0 0 0 0 0 0 0 0 0	B DR 7 1 1 1 1 1 5 0 0 3 6 0 1 0 0 0 1 1	TOT 9 3 2 2 7 0 2 7 0 2 5 6 0 1 0 0 0 0 0 2 2	PF 3 1 3 0 3 1 3 0 3 1 3 0 3 0 0 0 0 0 0 0	FD 3 2 3 0 1 1 1 1 3 1 0 0 0 0 0 0 0 0	13 8 13 3 12 16 8 8 9 3 0 0 0 0 0 0 0 0 0	0 0 4 0 3 2 2 2 2 2 1 0 0 0 0 0 0 0 0 1 4	1 1 2 0 1 0 1 1 1 1 1 1 0 0 0 0 0 0 0 8	4 0 1 0 1 0 2 0 1 1 0 0 0 0 0 0 0 10	BS 2 0 1 0 0 0 0 0 0 0 0 0 0 0 0 0 8	BA 0 1 0 0 0 1 0 0 0 0 0 0 0 0 0 0 0 3	9 8 14 9 17 17 16 22 18 8 6 -3 -3 -3 -3 27	2 nd	FG% 3PT% FT% 4 FG% 3PT% FT% 3PT% 5T%	18-32 7-12 4-7 19-35 3-10 5-9 37-67 10-22 9-16	56.3% 58.3% 57.1% 54.3% 30.0% 55.6% 55.2% 45.5% 56.3%
4 5 1 22 0 10 21 44 24 3 20 25 55 Tear	Johni Broome Chris Moore Wendell Greer Zep Jasper Allen Flanigan K.D. Johnson Chance Westr Yohan Traore Dylan Cardwe Lior Berman Tre Donaklsor Carter Sobera Chandler Leop Jalen Harper m	F n Jr. G G Y H N n Nard	21:52 21:30 21:45 19:20 27:14 18:25 17:34 17:49 18:08 10:53 03:27 00:41 00:41	M-A 6-13 3-6 5-8 1-3 5-7 5-9 4-10 3-4 4-4 1-3 0-0 0-0 0-0 0-0 0-0 37-67	M-A 0-1 2-4 1-2 2-3 4-5 0-3 0-1 0-0 1-2 0-0 0-0 0-0 0-0 0-0 0-0	M-A 1-4 2-3 1-1 0-0 0-0 2-2 0-1 2-3 1-2 0-0 0-0 0-0 0-0 0-0 0-0 0-0 0	0F 22 1 1 2 2 0 2 2 0 0 0 0 0 0 0 0 0 0 0	B DR 7 1 1 1 1 1 5 0 0 3 6 0 1 0 0 0 1 1	TOT 9 3 2 2 7 0 2 7 0 2 5 6 0 1 0 0 0 0 0 2 2	PF 3 1 3 0 3 1 3 0 3 1 3 0 3 0 0 0 0 0 0 0	FD 3 2 3 0 1 1 1 1 3 1 0 0 0 0 0 0 0 0	13 8 13 3 12 16 8 8 9 3 0 0 0 0 0 0 0 0 0	0 0 4 0 3 2 2 2 2 2 1 0 0 0 0 0 0 0 0 1 4	1 1 2 0 1 0 1 1 1 1 1 1 0 0 0 0 0 0 0 8	4 0 1 0 1 0 2 0 1 1 0 0 0 0 0 0 0 10	BS 2 0 1 0 0 0 0 0 0 0 0 0 0 0 0 0 8	BA 0 1 0 0 0 1 0 0 0 0 0 0 0 0 0 0 0 3	9 8 14 9 17 17 16 22 18 8 6 -3 -3 -3 -3	2 nd	FG% 3PT% FT% 4 FG% 3PT% FT% 3PT% 5T%	18-32 7-12 4-7 19-35 3-10 5-9 37-67 10-22 9-16	56.3% 58.3% 57.1% 54.3% 30.0% 55.6% 55.2% 45.5% 56.3%
4 5 1 22 0 10 21 44 24 3 20 25 55 Tear Tota	Johni Broome Chris Moore Wendell Greer Zep Jasper Allen Flanigan K.D. Johnson Chance Westtr Yohan Traore Dylan Cardwe Lior Berman Tre Donaldsor Carter Sobera Chandler Leog Jalen Harper n	F n Jr. G G Y M Mard COL	21:52 21:30 21:45 19:20 27:14 18:25 17:34 17:49 18:08 10:53 03:27 00:41 00:41 00:41	M-A 6-13 3-6 5-8 1-3 5-7 5-9 4-10 3-4 4-4 1-3 0-0 0-0 0-0 0-0 0-0 0-0 37-67	M-A 0-1 2-4 1-2 2-3 4-5 0-3 0-1 0-0 1-2 0-0 0-0 0-0 0-0 0-0 0-0	M-A 2-3 1-1 0-0 0-0 2-2 0-1 2-3 1-2 0-0 0-0 0-0 0-0 0-0 0-0 0-0 0-0 0-0 0	0F 22 1 1 2 2 0 2 2 0 0 0 0 0 0 0 0 0 0 0	B DR 7 1 1 1 1 1 5 0 0 3 6 0 1 0 0 0 1 1	TOT 9 3 2 2 7 0 2 5 6 0 1 0 0 0 0 2 39	PF 3 1 3 0 3 1 3 0 3 1 3 0 3 0 0 0 0 0 0 0	FD 3 2 3 0 1 1 1 3 1 0 0 0 0 0 0 0 15	13 8 13 3 12 16 8 8 9 3 0 0 0 0 0 0 0 93	0 0 4 0 3 2 2 2 2 1 0 0 0 0 0 0 0 0 0 1 4 Te	1 1 2 0 1 0 1 1 1 1 1 0 0 0 0 0 0 0 0 0	4 0 1 0 1 0 2 0 1 1 1 0 0 0 0 0 0 0 0 0 0	BS 2 0 1 0 0 1 1 3 0 0 0 0 0 0 0 0 0 8 Foul	BA 0 1 0 0 0 0 1 0 0 0 0 1 0 0 0 0 1 0 0 0 1 0 0 0 1 0 0 0 1 0 0 0 0 1 0 0 0 0 0 0 0 0 0 0 0 0 0	9 8 14 9 17 17 16 22 18 8 6 -3 -3 -3 -3 27	2 nd	FG% 3PT% FT% 4 FG% 3PT% FT% 3PT% 5T%	18-32 7-12 4-7 19-35 3-10 5-9 37-67 10-22 9-16	56.3% 58.3% 57.1% 54.3% 30.0% 55.6% 55.2% 45.5% 56.3%
4 5 1 22 0 10 21 44 24 3 20 25 55 Tear Tota	Johni Broome Chris Moore Wendell Greer Zep Jasper Allen Flanigan K.D. Johnson Chance Westtr Yohan Traore Dylan Cardwe Lior Berman Tre Donaldsor Carter Sobera Chandler Leog Jalen Harper n	F n Jr. G G Y H N n Nard	21:52 21:30 21:45 19:20 27:14 18:25 17:34 17:49 18:08 10:53 03:27 00:41 00:41 00:41	M-A 6-13 3-6 5-8 1-3 5-7 5-9 4-10 3-4 4-4 1-3 0-0 0-0 0-0 0-0 0-0 0-0 0-0 0-0 0-0 0	M-A 0-1 2-4 1-2 2-3 4-5 0-3 0-1 0-0 1-2 0-0 0-0 0-0 0-0 0-0 10-22	M-A 2-3 1-1 0-0 0-0 2-2 0-1 2-3 1-2 0-0 0-0 0-0 0-0 0-0 0-0 0-0 0-0 0-0 0	0F 22 1 1 2 2 0 2 2 0 0 0 0 0 0 0 0 0 0 0	B DR 7 1 1 1 1 1 5 0 0 3 6 0 1 0 0 1 0 0 1 3 26	TOT 9 3 2 2 7 0 2 5 6 0 1 0 0 0 0 2 39	PF 3 1 3 0 3 1 3 0 3 0 0 0 0 0 0 0 0 1 1 7 JB	FD 3 2 3 0 1 1 1 3 1 0 0 0 0 0 0 0 15	13 8 13 3 12 16 8 8 9 3 0 0 0 0 0 0 0 93	0 0 4 0 3 2 2 2 2 1 0 0 0 0 0 0 0 0 14 Te	1 1 2 0 1 0 1 1 1 1 1 0 0 0 0 0 0 0 0 0	4 0 1 0 2 0 1 1 0 0 1 1 0 0 0 0 0 0 0 0 0	BS 2 0 1 0 0 1 0 0 1 1 3 0 0 0 0 0 0 0 0 0 0	BA 0 1 0 0 0 0 1 0 0 0 1 0 0 0 0 1 0 0 0 1 0 0 0 1 0 0 0 1 0 0 0 1 0 0 0 0 0 1 0 0 0 0 0 0 0 0 0 0 0 0 0	9 8 14 9 17 17 16 22 18 8 6 -3 -3 -3 -3 27	2 nd	FG% 3PT% FT% 4 FG% 3PT% FT% 3PT% 5T%	18-32 7-12 4-7 19-35 3-10 5-9 37-67 10-22 9-16	56.3% 58.3% 57.1% 54.3% 30.0% 55.6% 55.2% 45.5% 56.3%
4 5 1 12 22 0 10 21 44 24 3 20 25 55 Tear Tota Bigg	Johni Broome Chris Moore Wendell Greer Zep Jasper Allen Flanigan K.D. Johnson Chance Westtr Yohan Traore Dylan Cardwe Lior Berman Tre Donaldsor Carter Sobera Chandler Leog Jalen Harper n	F Jr. C G Y II Nard 2 (1 st 19:14)	21:52 21:30 21:45 19:20 27:14 18:25 17:34 17:49 18:08 10:53 03:27 00:41 00:41 00:41	M-A 6-13 3-6 5-8 1-3 5-7 5-9 4-10 3-4 4-4 1-3 0-0 0-0 0-0 0-0 0-0 37-67 B 0:41)	M-A 0-1 0-1 2-4 1-2 2-3 4-5 0-3 0-1 0-0 1-2 0-0 0-0 0-0 0-0 0-0 0-0 0-0 0-0	M-A 2-3 1-1 0-0 0-0 2-2 0-1 2-3 1-2 0-0 0-0 0-0 0-0 0-0 0-0 0-0 0-0 0-0 0	0F 22 1 1 2 2 0 2 2 0 0 0 0 0 0 0 0 0 0 0	B DR 7 1 1 5 0 3 6 0 1 0 0 1 3 6 0 1 3 6 0 1 3 26	TOT 9 3 2 2 7 0 2 5 6 0 1 0 0 0 2 39 4 4 4 4 4 4 4 4 4 4 4 4 4	PF 3 1 3 0 3 1 3 0 3 0 0 0 0 0 0 0 0 0 1 7 JB	FD 3 2 3 0 1 1 1 3 1 0 0 0 0 0 1 5 Per	13 8 13 3 12 16 8 9 3 0 0 0 0 0 0 0 0 93	0 0 4 0 3 2 2 2 2 1 0 0 0 0 0 0 0 0 0 1 4 14 Te by F	1 1 2 0 1 0 1 1 1 1 0 0 0 0 0 0 0 0 0 8 8 echn Perio	4 0 1 0 2 0 1 1 0 0 0 0 0 0 0 0 0 0 0 0 0	BS 2 0 1 0 0 1 1 3 0 0 0	BA 0 1 0 0 0 0 1 0 0 0 1 0 0 0 0 1 0 0 0 1 0 0 0 1 0 0 0 1 0 0 0 1 0 0 0 0 0 1 0 0 0 0 0 0 0 0 0 0 0 0 0	9 8 14 9 17 17 16 22 18 8 6 -3 -3 -3 -3 27	2 nd	FG% 3PT% FT% 4 FG% 3PT% FT% 3PT% 5T%	18-32 7-12 4-7 19-35 3-10 5-9 37-67 10-22 9-16	56.3% 58.3% 57.1% 54.3% 30.0% 55.6% 55.2% 45.5% 56.3%
4 5 1 12 22 0 10 21 44 24 3 20 25 55 55 Tear Tota Bigg	Johni Broome Chris Moore Wendell Green Zep Jasper Alten Flanigan K.D. Johnson Chance Westr Yohan Traore Dylan Cardwe Lior Berman Tre Donaktor Chandler Leop Jalen Harper m Is	F Jr. C G Y II Nard 2 (1 st 19:14)	21:52 21:30 21:45 19:20 27:14 18:25 17:34 17:34 17:34 17:34 17:49 18:08 10:53 03:27 00:41 00:41 00:41 00:41 00:41	M-A 6-13 3-6 5-8 1-3 5-7 5-9 4-10 3-4 4-4 1-3 0-0 0-0 0-0 0-0 0-0 37-67 B 0:41)	M-A 0-1 0-1 2-4 1-2 2-3 4-5 0-3 0-1 0-0 0-0 0-0 0-0 0-0 0-0 0-0 0-0 0-0	M-A 1-4 2-3 1-1 0-0 0-0 2-2 0-1 2-3 1-2 0-0 0-0 0-0 0-0 0-0 0-0 0-0 0-0 0-0 0	000 2 2 2 1 1 2 2 0 0 2 2 0 0 0 0 0 0 0	B DR 7 1 1 1 5 0 0 3 6 0 1 0 0 1 0 0 1 1 3 26 COI 6 32	TOT 9 3 2 2 7 0 2 5 6 0 1 0 0 0 2 39 L AL 1	PF 3 1 3 0 3 1 3 0 3 1 3 0 3 0 0 0 0 0 0 0 0 0 0 0 0 0	FD 3 2 3 0 1 1 1 3 1 0 0 0 0 0 1 5 Per	13 8 13 3 12 16 8 8 9 3 0 0 0 0 0 0 0 93	0 0 4 0 3 2 2 2 2 1 0 0 0 0 0 0 0 0 14 Te	1 1 2 0 1 0 1 1 1 1 1 0 0 0 0 0 0 0 0 0	4 0 1 0 2 0 1 1 0 0 0 0 0 0 0 0 0 0 0 0 0	BS 2 0 1 0 0 1 0 0 1 1 3 0 0 0 0 0 0 0 0 0 0	BA 0 1 0 0 0 0 1 0 0 0 1 0 0 0 0 1 0 0 0 1 0 0 0 1 0 0 0 1 0 0 0 1 0 0 0 0 0 1 0 0 0 0 0 0 0 0 0 0 0 0 0	9 8 14 9 17 17 16 22 18 8 6 -3 -3 -3 -3 27	2 nd	FG% 3PT% FT% 4 FG% 3PT% FT% 3PT% 5T%	18-32 7-12 4-7 19-35 3-10 5-9 37-67 10-22 9-16	56.3% 58.3% 57.1% 54.3% 30.0% 55.6% 55.2% 45.5% 56.3%
4 5 1 12 22 0 10 21 44 24 3 20 25 55 55 Tear Tota Bigg	Johni Broome Chris Moore Wendell Gree Zep Jasper Allen Fanigan K.D. Johnson Chance Westr Vylan Tracer Dylan Cardwe Lior Berman Tre Donaldsor Cartler Sobera Chandler Loop Jalen Harper n Is	F n Jr. C C y ill n vard <u>COL</u> 2 (1 ^{s1} 19:14) 6(1 ^{s1} 1:58)	21:52 21:30 21:45 19:20 27:14 18:25 17:34 17:34 17:34 17:34 17:49 18:08 10:53 03:27 00:41 00:41 00:41 00:41 00:41	MA 6-13 3-6 5-8 1-3 5-7 5-9 4-10 3-4 4-44 4-4 4-4 4-4 4-4 4-4 3-4 4-3 0-0 0-0 0-0 0-0 37-67 8 0:411 :00)	M-A 0-1 0-1 2-4 1-2 2-3 2-3 2-3 2-3 0-1 0-0 0-0 0-0 0-0 0-0 0-0 0-0 0-0 0-0	M-A 1-4 2-3 1-1 0-0 0-0 2-2 0-0 0-0 2-2 2-3 1-2 2-3 1-2 2-3 1-2 2-3 1-2 0-0 0-0 0-0 0-0 0-0 0-0 0-0 0-0 0-0 0	000 2 2 2 1 1 2 2 0 0 2 2 0 0 0 0 0 0 0	B DR 7 1 1 1 5 0 0 3 6 0 1 0 0 1 3 26 6 32	TOT 9 3 2 2 7 7 0 2 5 6 0 1 0 0 0 2 39 L AL 1 4	PF 3 1 3 0 3 1 3 0 3 1 3 0 3 0 0 0 0 0 0 0	FD 3 2 3 0 1 1 1 3 1 0 0 0 0 0 0 0 0 0 0 0 0 0	13 8 13 3 12 16 8 9 3 0 0 0 0 0 0 0 0 93	0 0 4 0 3 2 2 2 2 1 0 0 0 0 0 0 0 0 0 1 4 14 Te by F	1 1 2 0 1 0 1 1 1 1 0 0 0 0 0 0 0 0 0 8 8 echn Perio	4 0 1 0 2 0 1 1 0 0 0 1 0 0 0 0 0 0 0 0 0	BS 2 0 1 0 0 1 1 3 0 0 0	BA 0 1 0 0 0 0 1 0 0 0 1 0 0 0 0 1 0 0 0 1 0 0 0 1 0 0 0 1 0 0 0 1 0 0 0 0 0 1 0 0 0 0 0 0 0 0 0 0 0 0 0	9 8 14 9 17 17 16 22 18 8 6 -3 -3 -3 -3 27	2 nd	FG% 3PT% FT% 4 FG% 3PT% FT% 3PT% 5T%	18-32 7-12 4-7 19-35 3-10 5-9 37-67 10-22 9-16	56.3% 58.3% 57.1% 54.3% 30.0% 55.6% 55.2% 45.5% 56.3%

2022 | 23 BOX SCORES

						-	fficio	l Bask	otholl	Pou	e		lool							Game Tir	ne: 5:01 P
10								lemp					inai								ration: 2:2
	- 7 ,7,7						12/1	0/22 St	ate Fa	ırm A	rena,	Atlan	ta							Attend	ance: 7,79
								2022-2	3 Men	i's Ba	sketi	al							s: Chuck Jones.		
/em	ohis - 82		Re	cord: 8-	2												c	official	s: Chuck Jones,	Pat Evans	, Hob Hork
				FG	3P	FT	Re	boun	nds	Fo	uls	TP	AS	то	ст	Blo	cks	+/-	Shooti	ng By Pe	riod
NO.	Name		Min	M-A	M-A	M-A	OR	DR 1	гот	PF	FD		AS	10	31	BS	BA	+/*	1 st FG%	15-31	48.4%
4	Chandler Lawson	F	14:40	0-1	0-0	2-2	1	1	2	3	1	2	1	3	1	0	1	-17	3PT%	3-7	42.9%
12	DeAndre Williams	F	25:04	7-13	0-1	2-5	4		11	4	5	16	3	3	2	0	0	8	FT%	5-8	62.5%
2	Alex Lomax	G	28:40	4-8	0-0	5-6	1	3	4	3	3	13	1	3	1	0	0	0	2nd FG%	15-29	51.7%
3	Kendric Davis	G	37:44	9-19	2-6	7-7	0	9	9	2	7	27	6	5	2	0	1	13	3PT%	1-4	25.0%
25	Jayden Hardaway	G	24:01	2-10	1-3	0-1	2	0	2	0	1	5	0	0	0	1	0	6	FT%	13-17	76.5%
1	Keonte Kennedy		31:30	4-4	1-1	0-0	0	3	3	4	1	9	1	4	2	0	0	16	GM FG%	30-60	50.0%
0	Elijah McCadden		20:37	2-3	0-0	0-2	4	2	6	2	3	4	1	1	1	0	0	5	3PT%	4-11	36.4%
23	Malcolm Dandridge		08:26	2-2	0-0	2-2	1	1	2	5	1	6	1	0	0	1	0	7	FT%	18-25	72.0%
5	Kaodirichi Akobundu- Ehiogu		09:18	0-0	0-0	0-0	0	1	1	0	0	0	0	0	0	0	0	7	Dead	Ball Rebo	unds: 2, 1
Tea							1	2	3			0		0							
Tota	ls			30-60	4-11	18-25	14	29	43	23	22	82	14	19	9	2	2	9			
										1	[ech	nica	al Fo	uls:	Dano	drida	e 1 st	13:33			
b.:	rn - 73		Re	cord: 8-	1								-				-				
							De	bour	nds	Fo	ulo				ST	Blo	cks		Shooti	ng By Pe	riod
1000				FG	3P	FT	ne			FU	uis	TD									
	Name		Min	FG M-A	3P M-A	FT M-A		DR 1			FD	TP	AS	то	51	BS	BA	+/-	1 st FG%	10-28	35.7%
		F	Min 20:02									TP	AS 2	то 1	1	BS 0	BA	+/-	1 st FG% 3PT%	10-28 4-14	35.7% 28.6%
NO. 2 4	Name Jaylin Williams Johni Broome	F	20:02 23:31	M-A 2-6 5-9	M-A 1-1 0-0	M-A 0-0 1-3	OR 1 3	DR 1 4 3	тот 5 6	PF 3 2	FD 0 4	5 11	2	1	1	0	0	0	3PT% FT%		
NO. 2	Name Jaylin Williams Johni Broome Chris Moore	F	20:02 23:31 20:31	M-A 2-6 5-9 3-6	M-A 1-1 0-0 2-2	M-A 0-0 1-3 4-4	OR 1 3 2	DR 1 4 3 1	тот 5 6 3	PF 3 2 3	FD 0 4 3	5 11 12	2 0 0	1	1 0 1	0 0 0	0 0 1	0 -1 7	3PT%	4-14	28.6%
NO. 2 4	Name Jaylin Williams Johni Broome	F F G	20:02 23:31 20:31 32:05	M-A 2-6 5-9 3-6 3-9	M-A 1-1 0-0 2-2 0-4	M-A 0-0 1-3 4-4 8-9	0R 1 3 2 0	DR 1 4 3 1 2	5 6 3 2	PF 3 2 3 5	FD 0 4 3 5	5 11 12 14	2 0 0 5	1	1 0 1	0 0 0	0 0 1	0 -1 7 -2	3PT% FT%	4-14 8-10	28.6% 80%
NO 2 4 5 1 12	Name Jaylin Williams Johni Broome Chris Moore Wendell Green Jr. Zep Jasper	F	20:02 23:31 20:31 32:05 15:08	M-A 2-6 5-9 3-6 3-9 2-4	M-A 1-1 0-0 2-2 0-4 1-3	M-A 0-0 1-3 4-4 8-9 0-0	OR 1 3 2 0	DR 1 4 3 1 2 2	5 6 3 2 3	PF 3 2 3 5 1	FD 0 4 3 5 2	5 11 12 14 5	2 0 5 0	1 2 0 4 0	1 0 1 1 0	0 0 0 0	0 0 1 1 0	0 -1 7 -2 2	3PT% FT% 2 nd FG%	4-14 8-10 14-35	28.6% 80% 40.0% 20.0% 78.6%
NO 2 4 5 1 12 22	Name Jaylin Williams Johni Broome Chris Moore Wendell Green Jr. Zep Jasper Allen Flanigan	F F G	20:02 23:31 20:31 32:05 15:08 27:43	M-A 2-6 5-9 3-6 3-9 2-4 1-5	M-A 1-1 0-0 2-2 0-4 1-3 1-3	M-A 0-0 1-3 4-4 8-9 0-0 2-2	OR 1 3 2 0 1 0	DR 1 4 3 1 2 2 5	5 6 3 2 3 5	PF 3 2 3 5 1 1	FD 0 4 3 5 2 2	5 11 12 14 5 5	2 0 0 5 0	1 2 0 4 0	1 0 1 1 0 1	0 0 0 0 0	0 0 1 1 0 0	0 -1 7 -2 2 -9	3PT% FT% 2 nd FG% 3PT% FT% GM FG%	4-14 8-10 14-35 2-10 11-14 24-63	28.6% 80% 40.0% 20.0% 78.6% 38.1%
NO 2 4 5 1 12 22 0	Name Jaylin Williams Johni Broome Chris Moore Wendell Green Jr. Zep Jasper Allen Flanigan K.D. Johnson	F F G	20:02 23:31 20:31 32:05 15:08 27:43 24:52	M-A 2-6 5-9 3-6 3-9 2-4 1-5 5-15	M-A 1-1 0-0 2-2 0-4 1-3 1-3 1-7	M-A 0-0 1-3 4-4 8-9 0-0 2-2 3-4	OR 1 3 2 0 1 0 1	DR 1 4 3 1 2 2 5 1	5 6 3 2 3 5 2	PF 3 2 3 5 1 1 2	FD 0 4 3 5 2 2 3	5 11 12 14 5 5 14	2 0 0 5 0 0 0	1 2 0 4 0 1 3	1 0 1 1 0 1 2	0 0 0 0 0 0	0 1 1 0 0	0 -1 7 -2 2 -9 -11	3PT% FT% 2 nd FG% 3PT% FT%	4-14 8-10 14-35 2-10 11-14 24-63 6-24	28.6% 80% 40.0% 20.0% 78.6% 38.1% 25.0%
NO 2 4 5 1 12 22 0 44	Name Jaylin Williams Johni Broome Chris Moore Wendell Green Jr. Zep Jasper Allen Flanigan K.D. Johnson Dylan Cardwell	F F G	20:02 23:31 20:31 32:05 15:08 27:43 24:52 16:29	M-A 2-6 5-9 3-6 3-9 2-4 1-5 5-15 3-3	M-A 1-1 0-0 2-2 0-4 1-3 1-3 1-7 0-0	M-A 0-0 1-3 4-4 8-9 0-0 2-2 3-4 1-2	OR 1 3 2 0 1 0 1 3	DR 1 4 3 1 2 2 5 1 2	5 6 3 2 3 5 2 5 5	PF 3 2 3 5 1 1 2 2 2	FD 0 4 3 5 2 3 2 3 2	5 11 12 14 5 5 14 7	2 0 5 0 0 0 1	1 2 0 4 0 1 3 1	1 0 1 1 0 1 2 0	0 0 0 0 0 0 0 0 2	0 1 1 0 0 0 0	0 -1 7 -2 2 -9 -11 -8	3PT% FT% 2 nd FG% 3PT% FT% GM FG% 3PT% FT%	4-14 8-10 14-35 2-10 11-14 24-63 6-24 19-24	28.6% 80% 40.0% 20.0% 78.6% 38.1% 25.0% 79.2%
NO 2 4 5 1 12 22 0 44 10	Name Jaylin Williams Johni Broome Chris Moore Wendell Green Jr. Zep Jasper Allen Flanigan K.D. Johnson Dylan Cardwell Chance Westry	F F G	20:02 23:31 20:31 32:05 15:08 27:43 24:52 16:29 07:55	M-A 2-6 5-9 3-6 3-9 2-4 1-5 5-15 3-3 0-5	M-A 1-1 0-0 2-2 0-4 1-3 1-3 1-7 0-0 0-3	M-A 0-0 1-3 4-4 8-9 0-0 2-2 3-4 1-2 0-0	OR 1 3 2 0 1 0 1 3 0 1 3 0	DR 1 4 3 1 2 2 5 1 2 0	5 6 3 2 3 5 2 5 0	PF 3 2 3 5 1 1 2 2 3	FD 0 4 3 5 2 2 3 2 1	5 11 12 14 5 5 14 7 0	2 0 5 0 0 0 1 3	1 2 0 4 0 1 3 1 3	1 0 1 1 0 1 2 0 0	0 0 0 0 0 0 0 0 2 0	0 1 1 0 0 0 0 0	0 -1 7 -2 2 -9 -11 -8 -7	3PT% FT% 2 nd FG% 3PT% FT% GM FG% 3PT% FT%	4-14 8-10 14-35 2-10 11-14 24-63 6-24 19-24	28.6% 80% 40.0% 20.0% 78.6% 38.1% 25.0%
NO 2 4 5 1 12 22 0 44 10 21	Name Jaylin Williams Johni Broome Chris Moore Wendell Green Jr. Zep Jasper Allen Flanigan K.D. Johnson Dylan Cardwell Chance Westry Yohan Trace	F F G	20:02 23:31 20:31 32:05 15:08 27:43 24:52 16:29	M-A 2-6 5-9 3-6 3-9 2-4 1-5 5-15 3-3	M-A 1-1 0-0 2-2 0-4 1-3 1-3 1-7 0-0	M-A 0-0 1-3 4-4 8-9 0-0 2-2 3-4 1-2	0R 1 3 2 0 1 0 1 3 0 0 0 0	DR 1 4 3 1 2 2 5 1 2 0 1	TOT 5 6 3 2 3 5 2 5 0 1	PF 3 2 3 5 1 1 2 2 2	FD 0 4 3 5 2 3 2 3 2	5 11 12 14 5 5 14 7 0 0	2 0 5 0 0 0 1	1 2 0 4 0 1 3 1 3 0	1 0 1 1 0 1 2 0	0 0 0 0 0 0 0 0 2	0 1 1 0 0 0 0	0 -1 7 -2 2 -9 -11 -8	3PT% FT% 2 nd FG% 3PT% FT% GM FG% 3PT% FT%	4-14 8-10 14-35 2-10 11-14 24-63 6-24 19-24	28.6% 80% 40.0% 20.0% 78.6% 38.1% 25.0% 79.2%
NO 2 4 5 1 12 22 0 44 10	Name Jaylin Williams Johni Broome Chris Moore Wendell Green Jr. Zep Jasper Allen Flanigan K.D. Johnson Dylan Cardwell Chance Westry Yohan Traore n	F F G	20:02 23:31 20:31 32:05 15:08 27:43 24:52 16:29 07:55	M-A 2-6 5-9 3-6 3-9 2-4 1-5 5-15 3-3 0-5	M-A 1-1 0-0 2-2 0-4 1-3 1-3 1-7 0-0 0-3	M-A 0-0 1-3 4-4 8-9 0-0 2-2 3-4 1-2 0-0	OR 1 3 2 0 1 0 1 3 0 1 3 0	DR 1 4 3 1 2 2 5 1 2 0 1 0	TOT 5 6 3 2 3 5 2 5 0 1 0	PF 3 2 3 5 1 1 2 2 3	FD 0 4 3 5 2 2 3 2 1	5 11 12 14 5 5 14 7 0	2 0 5 0 0 0 1 3	1 2 0 4 0 1 3 1 3	1 0 1 1 0 1 2 0 0	0 0 0 0 0 0 0 0 2 0	0 1 1 0 0 0 0 0	0 -1 7 -2 2 -9 -11 -8 -7	3PT% FT% 2 nd FG% 3PT% FT% GM FG% 3PT% FT%	4-14 8-10 14-35 2-10 11-14 24-63 6-24 19-24	28.6% 80% 40.0% 20.0% 78.6% 38.1% 25.0% 79.2%

	MEM	AUB							
		-	Points from	MEM	AUB	Period	by Pe	eriod S	corina
Biggest lead	15 (2 nd 7:55)	3 (1 st 19:08)	Turnovers	19	11		1st	2nd	TOT
Best Scoring Run	9(1 st 1:40)	8(1 st 9:35)	Paint	50	24				
Lead Changes	g	9	Second Chance	11	9	MEM	38	44	82
Times Tied	2	2	Fast Breaks	19	18	ALLE	22	41	73
Time with Lead	33:05	05:49	Bench	19	26	AUB	32	*1	13
Times Tied	33:05	05:49	Fast Breaks	19	18	AUB	32	41	

GAME 10 | NO. 18 AUBURN 72, GEORGIA STATE 64

NC	raa						Ge	org	ketbal ia St Nevill 23 Me	at Arer	Aut	burn								Game D Atten	ime: 7:00 uration: 3 dance: 9,
ieor	gia St 64		Re	cord: 5-	5											Off	icials:	Bart Le	nox, Bharat Ra	amnanan, I	Doug Sirm
			1	FG	3P	FT	Re	bou	nds	Fou	ıls	TP	AS	то	ST	Blo	cks	+/-	Shoot	ing By P	eriod
NO.	Name		Min	M-A	M-A	M-A	OR	DR	тот	PF	FD		AS	10	31	BS	BA	+/-	1 st FG%	13-29	44.8
15	Ja'Heim Huds			3-12	0-4	2-2	5	6	11	2	1	8	2	2	1	0	2	-5	3PT%	4-8	50.0
4	Edward Nnam			2-3	0-0	1-2	1	2	3	3	1	5	0	0	0	0	0	-1	FT%	1-2	50
1	Dwon Odom	G		4-16	1-3	4-6	3	2	5	1	4	13	5	3	1	0	3	-8	2nd FG%	9-29	31.0
5	Brenden Tuck			4-10	1-1	1-2	0	3	3	4	1	10	0	1	0	0	4	1	3PT%	1-9	11.1
21	Kalik Brooks	G		3-4	2-2	0-0	1	2	3	5	1	8	1	5	1	0	1	-3	FT%	14-18	77.8
23	Joe Jones III		04:00	0-0	0-0	0-0	0	0	0	3	0	0	0	0	0	1	0	-5	GM FG%	22-58	37.9
0	Evan Johnson	1	28:07	3-10	1-7	7-8	1	1	2	4	6	14	2	2	1	0	1	-10	3PT%	5-17	29.4
30	Kaleb Scott		16:59	3-3	0-0	0-0	1	1	2	2	2	6	1	0	0	1	0	-2	FT%	15-20	75.0
20	Danny Stubbs	1	08:23	0-0	0-0	0-0	0	0	0	1	0	0	0	0	0	0	0	-7	Dead	Ball Reb	ounds: 6
Tear	n						3	3	6			0		3							
Tota	ls			22-58	5-17	15-20	15	20	35	25	16	64	11	16	4	2	11	-8			
ubu	rn - 72		Po	cord: 9-	4								те	echn	ical	Foul	Is::N	ONE			
ubu				FG	3P	FT	Re	ebou	nds	Fo	uls	TD		70		Blo	ocks		Shoot	ing By P	eriod
	Name		Min	FG M-A	3P M-A	FT M-A			nds тот	Fo PF		ΤР	AS	то	ST	Blo BS	BA	+/-	Shoot 1 st FG%	ing By P 7-22	
	. Name Jaylin Williams	s F	26:53	-	-				тот 8			TP 20	AS 1	0	ST	-		+/- 6			31.8
NO. 2 4	Jaylin Williams Johni Broome	s F	26:53 27:19	M-A 8-11 6-8	M-A 2-3 0-0	M-A 2-2 1-4	ов 0 4	DR 8 3	тот 8 7	PF 0 3	FD 1 5	20 13	1	0	1	вs 3 4	ва 0 1	6 6	1 st FG%	7-22	31.8 16.7
NO. 2	Jaylin Williams Johni Broome Chris Moore	F	26:53 27:19 18:26	M-A 8-11 6-8 2-2	M-A 2-3 0-0 0-0	M-A 2-2 1-4 0-0	0 0 4 0	DR 8 3 0	тот 8 7 0	PF 0 3 3	FD 1 5 1	20 13 4	1 1 2	0 2 2	1 0 1	BS 3 4 1	BA 0 1 0	6 6 13	1 st FG% 3PT%	7-22 1-6	31.8 16.7 68.4
NO. 2 4	Jaylin Williams Johni Broome	F F n Jr. G	26:53 27:19 18:26 27:39	M-A 8-11 6-8	M-A 2-3 0-0 0-0 0-2	M-A 2-2 1-4	ов 0 4	DR 8 3 0 3	тот 8 7	PF 0 3	FD 1 5	20 13 4 17	1	0 2 2 2 2	1 0 1 2	BS 3 4 1 0	ва 0 1	6 6 13 5	1 st FG% 3PT% FT%	7-22 1-6 13-19	31.8 16.7 68.4 66.7
NO. 2 4 5	Jaylin Williams Johni Broome Chris Moore	F F n Jr. G	26:53 27:19 18:26 27:39 20:32	M-A 8-11 6-8 2-2 3-9 0-3	M-A 2-3 0-0 0-0 0-2 0-3	M-A 2-2 1-4 0-0	0R 4 0 0 0	DR 8 3 0 3 0	TOT 8 7 0 3 0	PF 0 3 3 1 1	FD 1 5 1	20 13 4 17 0	1 1 2	0 2 2 2 0	1 0 1 2 0	BS 3 4 1 0 0	BA 0 1 0 0 0	6 6 13 5 8	1 st FG% 3PT% FT% 2 nd FG%	7-22 1-6 13-19 18-27	31.8 16.7 68.4 66.7 33.3
NO. 2 4 5 1 12 22	Jaylin Williams Johni Broome Chris Moore Wendell Green Zep Jasper Allen Flanigan	F F n Jr. G G	26:53 27:19 18:26 27:39 20:32 22:52	M-A 8-11 6-8 2-2 3-9 0-3 2-5	M-A 2-3 0-0 0-0 0-2 0-3 0-1	M-A 2-2 1-4 0-0 11-15 0-0 2-3	0R 4 0 0 0 0	DR 8 3 0 3 0 2	TOT 8 7 0 3 0 2	PF 0 3 3 1 1 2	FD 1 5 1 9 1 4	20 13 4 17 0 6	1 1 2 3 1 1	0 2 2 2 0 4	1 0 1 2 0 0	BS 3 4 1 0 0 1	BA 0 1 0 0 0 0 0	6 6 13 5 8 -6	1 st FG% 3PT% FT% 2 nd FG% 3PT%	7-22 1-6 13-19 18-27 2-6	31.8' 16.7' 68.4' 66.7' 33.3' 54.5'
NO. 2 4 5 1 12 22 44	Jaylin Williams Johni Broome Chris Moore Wendell Green Zep Jasper Allen Flanigan Dylan Cardwe	F F n Jr. G G	26:53 27:19 18:26 27:39 20:32 22:52 12:41	M-A 8-11 6-8 2-2 3-9 0-3 2-5 2-2	M-A 2-3 0-0 0-0 0-2 0-3 0-1 0-0	M-A 2-2 1-4 0-0 11-15 0-0 2-3 1-2	0R 0 4 0 0 0 0 2	DR 8 3 0 3 0 2 1	TOT 8 7 0 3 0 2 3	PF 0 3 1 1 2 3	FD 1 5 1 9 1 4 1	20 13 4 17 0 6 5	1 1 2 3 1 1 0	0 2 2 2 0 4 0	1 0 1 2 0 0 0	BS 3 4 1 0 0 1 2	BA 0 1 0 0 0 0 0	6 6 13 5 8 -6 2	1 st FG% 3PT% FT% 2 nd FG% 3PT% FT% GM FG% 3PT%	7-22 1-6 13-19 18-27 2-6 6-11 25-49 3-12	31.8 16.7 68.4 66.7 33.3 54.5 51.0 25.0
NO. 2 4 5 1 12 22 44 10	Jaylin Williams Johni Broome Chris Moore Wendell Green Zep Jasper Allen Flanigan Dylan Cardwe Chance Westr	F F n Jr. G G	26:53 27:19 18:26 27:39 20:32 22:52 12:41 07:42	M-A 8-11 6-8 2-2 3-9 0-3 2-5 2-2 0-3	M-A 2-3 0-0 0-2 0-3 0-1 0-0 0-1	M-A 2-2 1-4 0-0 11-15 0-0 2-3 1-2 0-0	0R 4 0 0 0 0 2 1	DR 8 3 0 3 0 2 1 0	TOT 8 7 0 3 0 2 3 1	PF 0 3 3 1 1 2 3 0	FD 1 5 1 9 1 4 1 0	20 13 4 17 0 6 5 0	1 1 2 3 1 1 0 0	0 2 2 2 0 4 0 0	1 0 1 2 0 0 0 1	BS 3 4 1 0 0 1 2 0	BA 0 1 0 0 0 0 0 0 0 0	6 6 13 5 8 -6 2 3	1 st FG% 3PT% FT% 2 nd FG% 3PT% FT% GM FG%	7-22 1-6 13-19 18-27 2-6 6-11 25-49	31.8 16.7 68.4 66.7 33.3 54.5 51.0 25.0
NO. 2 4 5 1 12 22 44 10 21	Jaylin Williams Johni Broome Chris Moore Wendell Green Zep Jasper Allen Flanigan Dylan Cardwe Chance Westr Yohan Traore	F F n Jr. G G NI Y	26:53 27:19 18:26 27:39 20:32 22:52 12:41 07:42 11:49	M-A 8-11 6-8 2-2 3-9 0-3 2-5 2-2 0-3 0-2	M-A 2-3 0-0 0-2 0-3 0-1 0-0 0-1 0-0	M-A 2-2 1-4 0-0 11-15 0-0 2-3 1-2 0-0 1-2	08 0 0 0 0 0 2 1 0	DR 8 3 0 3 0 2 1 0 0 0	TOT 8 7 0 3 0 2 3 1 0	PF 0 3 1 1 2 3 0 1	FD 1 5 1 9 1 4 1 0 1	20 13 4 17 0 6 5 0 1	1 1 2 3 1 1 0 0 0	0 2 2 2 0 4 0 0 0	1 0 1 2 0 0 0 1 0	BS 3 4 1 0 0 1 2 0 0	BA 0 1 0 0 0 0 0 0 0 0 0	6 6 13 5 8 -6 2 3 3	1 st FG% 3PT% FT% 2 nd FG% 3PT% FT% GM FG% 3PT% FT%	7-22 1-6 13-19 18-27 2-6 6-11 25-49 3-12	31.8' 16.7' 68.4' 66.7' 33.3' 54.5' 51.0' 25.0' 63.3'
NO. 2 4 5 1 12 22 44 10 21 3	Jaylin Williams Johni Broome Chris Moore Wendell Green Zep Jasper Allen Flanigan Dylan Cardwe Chance Westr Yohan Traore Tre Donaldsor	F F n Jr. G G NI Y	26:53 27:19 18:26 27:39 20:32 22:52 12:41 07:42 11:49 18:39	M-A 8-11 6-8 2-2 3-9 0-3 2-5 2-2 0-3 0-2 2-3	M-A 2-3 0-0 0-2 0-3 0-1 0-0 0-1 0-0 1-1	M-A 2-2 1-4 0-0 11-15 0-0 2-3 1-2 0-0 1-2 1-2	08 0 4 0 0 0 0 2 1 0 0 0	DR 8 3 0 3 0 2 1 0 0 2 2	TOT 8 7 0 3 0 2 3 1 0 2 3 1 0 2	PF 0 3 1 1 2 3 0 1 3 0	FD 1 5 1 9 1 4 1 0 1 2	20 13 4 17 0 6 5 0 1 6	1 1 2 3 1 1 0 0 0 3	0 2 2 2 0 4 0 0 0 0 1	1 0 1 2 0 0 0 1 0 1 0 3	BS 3 4 1 0 0 1 2 0 0 0 0 0	BA 0 1 0 0 0 0 0 0 0 0 0 1	6 6 13 5 8 -6 2 3 3 1	1 st FG% 3PT% FT% 2 nd FG% 3PT% FT% GM FG% 3PT% FT%	7-22 1-6 13-19 18-27 2-6 6-11 25-49 3-12 19-30	31.8' 16.7' 68.4' 66.7' 33.3' 54.5' 51.0' 25.0' 63.3'
NO. 2 4 5 1 12 22 44 10 21 3 24	Jaylin Williams Johni Broome Chris Moore Wendell Green Zep Jasper Allen Flanigan Dylan Cardwe Chance Westr Yohan Traore Tre Donaldsor Lior Berman	F F n Jr. G G NI Y	26:53 27:19 18:26 27:39 20:32 22:52 12:41 07:42 11:49	M-A 8-11 6-8 2-2 3-9 0-3 2-5 2-2 0-3 0-2	M-A 2-3 0-0 0-2 0-3 0-1 0-0 0-1 0-0	M-A 2-2 1-4 0-0 11-15 0-0 2-3 1-2 0-0 1-2	08 0 4 0 0 0 2 1 0 0 0 0 0 0 0	DR 8 3 0 3 0 2 1 0 0 2 0 2 0	TOT 8 7 0 3 0 2 3 1 0 2 0 2 0 2 0 2 0 2 0 2 0 2 0 1 0 2 0 0 2 0 0 0 0 0 0 0 0 0 0 0 0 0	PF 0 3 1 1 2 3 0 1	FD 1 5 1 9 1 4 1 0 1	20 13 4 17 0 6 5 0 1 6 0	1 1 2 3 1 1 0 0 0	0 2 2 2 0 4 0 0 0 1 0	1 0 1 2 0 0 0 1 0	BS 3 4 1 0 0 1 2 0 0	BA 0 1 0 0 0 0 0 0 0 0 0 0	6 6 13 5 8 -6 2 3 3	1 st FG% 3PT% FT% 2 nd FG% 3PT% FT% GM FG% 3PT% FT%	7-22 1-6 13-19 18-27 2-6 6-11 25-49 3-12 19-30	31.8' 16.7' 68.4' 66.7' 33.3' 54.5' 51.0' 25.0' 63.3'
NO. 2 4 5 1 12 22 44 10 21 3 24 Tear	Jaylin Williams Johni Broome Chris Moore Wendell Greet Zep Jasper Allen Flanigan Dylan Cardwe Chance Westr Yohan Traore Lior Berman m	F F n Jr. G G NI Y	26:53 27:19 18:26 27:39 20:32 22:52 12:41 07:42 11:49 18:39	M-A 8-11 6-8 2-2 3-9 0-3 2-5 2-2 0-3 0-2 2-3 0-1	M-A 2-3 0-0 0-2 0-3 0-1 0-0 0-1 0-0 1-1 0-1	M-A 2-2 1-4 0-0 11-15 0-0 2-3 1-2 0-0 1-2 1-2 0-0	0R 0 4 0 0 0 2 1 0 0 0 0 0 0 0 0	DR 8 3 0 3 0 2 1 0 0 2 0 0 0 0	TOT 8 7 0 3 0 2 3 1 0 2 3 1 0 2 0 0	PF 0 3 3 1 1 2 3 0 1 3 0 1 3 0	FD 1 5 1 9 1 4 1 0 1 2 0	20 13 4 17 0 6 5 0 1 6 0 1 6 0 0	1 1 2 3 1 1 0 0 0 3 0	0 2 2 2 0 4 0 0 0 1 0 0	1 0 1 2 0 0 0 0 1 0 1 0 3 1	BS 3 4 1 0 0 1 2 0 0 0 0 0 0 0	BA 0 1 0 0 0 0 0 0 0 0 0 0 1 0	6 6 13 5 8 -6 2 3 3 1 -1	1 st FG% 3PT% FT% 2 nd FG% 3PT% FT% GM FG% 3PT% FT%	7-22 1-6 13-19 18-27 2-6 6-11 25-49 3-12 19-30	31.8' 16.7' 68.4' 66.7' 33.3' 54.5' 51.0' 25.0' 63.3'
NO. 2 4 5 1 12 22 44 10 21 3 24	Jaylin Williams Johni Broome Chris Moore Wendell Greet Zep Jasper Allen Flanigan Dylan Cardwe Chance Westr Yohan Traore Lior Berman m	F F n Jr. G G NI Y	26:53 27:19 18:26 27:39 20:32 22:52 12:41 07:42 11:49 18:39	M-A 8-11 6-8 2-2 3-9 0-3 2-5 2-2 0-3 0-2 2-3	M-A 2-3 0-0 0-2 0-3 0-1 0-0 0-1 0-0 1-1 0-1	M-A 2-2 1-4 0-0 11-15 0-0 2-3 1-2 0-0 1-2 1-2	08 0 4 0 0 0 2 1 0 0 0 0 0 0 0	DR 8 3 0 3 0 2 1 0 0 2 0 2 0	TOT 8 7 0 3 0 2 3 1 0 2 0 2 0 2 0 2 0 2 0 2 0 2 0 1 0 2 0 0 2 0 0 0 0 0 0 0 0 0 0 0 0 0	PF 0 3 3 1 1 2 3 0 1 3 0 1 3 0 1 7 7	FD 1 5 1 9 1 4 1 0 1 2 0 25	20 13 4 17 0 6 5 0 1 6 0 1 6 0 72	1 1 2 3 1 1 1 0 0 0 3 0 1 2	0 2 2 2 0 4 0 0 0 0 1 0 0 1 1 0 0	1 0 1 2 0 0 0 0 1 1 0 3 1 9	BS 3 4 1 0 0 1 2 0 0 0 0 0 1 1 1 1 1 1 1 1 1 1 1 1 1	BA 0 1 0 0 0 0 0 0 0 0 0 0 0 0 0 1 0 0 2	6 6 13 5 8 -6 2 3 3 1 -1 8	1 st FG% 3PT% FT% 2 nd FG% 3PT% FT% GM FG% 3PT% FT%	7-22 1-6 13-19 18-27 2-6 6-11 25-49 3-12 19-30	31.8' 16.7' 68.4' 66.7' 33.3' 54.5' 51.0' 25.0' 63.3'
NO. 2 4 5 1 12 22 44 10 21 3 24 Tear	Jaylin Williams Johni Broome Chris Moore Wendell Greet Zep Jasper Allen Flanigan Dylan Cardwe Chance Westr Yohan Traore Lior Berman m	F F n Jr. G M I I Y Y	26:53 27:19 18:26 27:39 20:32 22:52 12:41 07:42 11:49 18:39 05:28	M-A 8-11 6-8 2-2 3-9 0-3 2-5 2-2 0-3 0-2 2-3 0-1	M-A 2-3 0-0 0-2 0-3 0-1 0-0 0-1 0-0 1-1 0-1	M-A 2-2 1-4 0-0 11-15 0-0 2-3 1-2 0-0 1-2 1-2 0-0	0R 0 4 0 0 0 2 1 0 0 0 0 0 0 0 0	DR 8 3 0 3 0 2 1 0 0 2 0 0 0 0	TOT 8 7 0 3 0 2 3 1 0 2 3 1 0 2 0 0	PF 0 3 3 1 1 2 3 0 1 3 0 1 3 0 1 7 7	FD 1 5 1 9 1 4 1 0 1 2 0 25	20 13 4 17 0 6 5 0 1 6 0 1 6 0 72	1 1 2 3 1 1 1 0 0 0 3 0 1 2	0 2 2 2 0 4 0 0 0 0 1 0 0 1 1 0 0	1 0 1 2 0 0 0 0 1 1 0 3 1 9	BS 3 4 1 0 0 1 2 0 0 0 0 0 1 1 1 1 1 1 1 1 1 1 1 1 1	BA 0 1 0 0 0 0 0 0 0 0 0 1 0	6 6 13 5 8 -6 2 3 3 1 -1 8	1 st FG% 3PT% FT% 2 nd FG% 3PT% FT% GM FG% 3PT% FT%	7-22 1-6 13-19 18-27 2-6 6-11 25-49 3-12 19-30	31.8 16.7 68.4 66.7 33.3 54.5 51.0 25.0 63.3
NO. 2 4 5 1 12 22 44 10 21 3 24 Tear Tota	Jaylin Williams Johni Broome Chris Moore Wendell Greer Zep Jasper Allen Flanigan Dylan Cardwe Chance Wests Yohan Traore Lior Berman m Ms	F F F G M I Y Y S S S U	26:53 27:19 18:26 27:39 20:32 22:52 12:41 07:42 11:49 18:39 05:28	M-A 8-11 6-8 2-2 3-9 0-3 2-5 2-2 0-3 0-2 2-3 0-1 25-49	M-A 2-3 0-0 0-2 0-3 0-1 0-0 0-1 0-0 1-1 0-1 3-12	M-A 2-2 1-4 0-0 11-15 0-0 2-3 1-2 0-0 1-2 1-2 0-0	0R 0 4 0 0 0 2 1 0 0 0 0 0 0 0 0	DR 8 3 0 2 1 0 0 2 0 0 0 19 GSI	TOT 8 7 0 3 0 2 3 1 0 2 0 0 26 J AL	PF 0 3 3 1 1 2 3 0 1 3 0 1 3 0 1 7 7 JB	FD 1 5 1 9 1 4 1 0 1 2 0 25 Tec	20 13 4 17 0 6 5 0 1 6 0 1 6 0 72 hnic	1 1 2 3 1 1 0 0 0 3 0 0 12	0 2 2 2 0 4 0 0 0 0 1 0 0 1 1 0 0	1 0 1 2 0 0 0 1 0 3 1 9 Flar	BS 3 4 1 0 0 1 2 0 0 0 0 0 1 1 1 1 1 1 1 1 1 1 1 1 1	BA 0 1 0 0 0 0 0 0 0 0 0 0 0 0 0 0 0 0 0	6 6 13 5 8 -6 2 3 3 1 -1 8	1 st FG% 3PT% FT% 2 nd FG% 3PT% FT% GM FG% 3PT% FT%	7-22 1-6 13-19 18-27 2-6 6-11 25-49 3-12 19-30	31.8 16.7 68.4 66.7 33.3 54.5 51.0 25.0 63.3
NO. 2 4 5 1 12 22 44 10 21 3 24 Tear Tota Bigg	Jaylin Williams Johni Broome Chris Moore Wendell Greer Zep Jasper Allen Flanigan Dylan Cardwe Chance Wests Yohan Tracre Lior Berman m als	F F n Jr. G M f y f 6 (1 st 0:38) 1(26:53 27:19 18:26 27:39 20:32 22:52 12:41 07:42 11:49 18:39 05:28 AUB	M-A 8-11 6-8 2-2 3-9 0-3 2-5 2-2 0-3 0-2 2-3 0-1 25-49	M-A 2-3 0-0 0-2 0-3 0-1 0-0 0-1 0-0 1-1 0-1 3-12 Points Turno	M-A 2-2 1-4 0-0 11-15 0-0 2-3 1-2 0-0 1-2 1-2 0-0 1-2 1-2 0-0	0R 0 4 0 0 0 2 1 0 0 0 0 0 0 0 0	DR 8 3 0 2 1 0 0 2 1 0 0 2 0 0 19 GSI 15	TOT 8 7 0 3 0 2 3 1 0 2 0 0 2 0 0 2 0 1 1 1 1 1	PF 0 3 3 1 1 2 3 0 1 3 0 1 3 0 1 3 0 1 7 8	FD 1 5 1 9 1 4 1 0 1 2 0 25 Tec	20 13 4 17 0 6 5 0 1 6 0 1 6 0 72 hnic	1 1 2 3 1 1 0 0 0 3 0 0 12	0 2 2 2 0 4 0 0 0 1 0 0 1 1 0 0 11 0 0 11 2 2 2 2 0 4 0 0 1 1 0 0 1 1 1 0 0 1 1 1 1 1 1 1	1 0 1 2 0 0 0 1 0 1 0 3 1 9 : Flar	BS 3 4 1 0 0 1 2 0 0 0 0 0 1 1 1 1 1 1 1 1 1 1 1 1 1	BA 0 1 0 0 0 0 0 0 0 0 0 0 0 0 0 0 0 0 0	6 6 13 5 8 -6 2 3 3 1 -1 8	1 st FG% 3PT% FT% 2 nd FG% 3PT% FT% GM FG% 3PT% FT%	7-22 1-6 13-19 18-27 2-6 6-11 25-49 3-12 19-30	31.8 16.7 68.4 66.7 33.3 54.5 51.0 25.0 63.3
NO. 2 4 5 1 12 22 44 10 21 3 24 Tear Tota Bigg	Jaylin Williams Johni Broome Chris Moore Wendell Greet Zep Jasper Allen Flanigan Dylan Cardwe Chance Westt Allen Flanigan Troore Tre Donaldsor Lior Berman m als gest lead & Scoring Run	F F n Jr. G M f ry 6 (1 st 0.38) 10 5(1 st 0.38) s	26:53 27:19 18:26 27:39 20:32 22:52 12:41 07:42 11:49 18:39 05:28 0.05:28	M-A 8-11 6-8 2-2 3-9 0-3 2-5 2-2 0-3 0-2 2-3 0-1 25-49 25-49	M-A 2-3 0-0 0-0 0-2 0-3 0-1 0-0 0-1 0-0 0-1 0-0 1-1 0-1 3-12 Points Turno Paint	M-A 2-2 1-4 0-0 11-15 0-0 2-3 1-2 0-0 1-2 1-2 1-2 0-0 1-2 1-2 0-0	0R 0 4 0 0 0 2 1 0 0 0 0 7	DR 8 3 0 2 1 0 0 2 0 0 0 19 GSI 15 28	TOT 8 7 0 3 0 2 3 1 0 2 3 1 0 2 3 1 0 2 3 1 0 2 3 1 0 2 3 1 0 2 3 1 0 2 3 1 0 2 3 1 0 2 3 1 0 2 3 1 0 2 3 1 0 2 3 1 0 2 3 1 0 2 3 1 1 0 2 3 1 1 1 1 1 1 1 1 1 1 1 1 1	PF 0 3 3 1 1 2 3 0 1 3 0 1 3 0 1 3 0 1 1 7 JB 8 4	FD 1 5 1 9 1 4 1 0 1 2 0 25 Tec	20 13 4 17 0 6 5 0 1 6 0 1 6 0 72 hnic	1 1 2 3 1 1 1 0 0 0 3 0 0 12 cal F	0 2 2 2 0 4 0 0 0 1 0 0 1 1 0 0 11 0 0 11 2 2 2 2 0 4 0 0 1 1 0 0 1 1 1 0 0 1 2 2 2 2 2 0 4 0 0 1 1 0 1 1 1 1 1 1 1 1 1 1 1 1 1	1 0 1 2 0 0 0 1 0 1 0 3 1 9 :Flar ed	BS 3 4 1 0 0 1 2 0 0 0 0 0 0 1 1 1 1 1 1 1 1 0 0 0 0 0 0 0 0 0 0 0 0 0	BA 0 1 0 0 0 0 0 0 0 0 0 0 0 0 0 0 0 0 0	6 6 13 5 8 -6 2 3 3 1 -1 8	1 st FG% 3PT% FT% 2 nd FG% 3PT% FT% GM FG% 3PT% FT%	7-22 1-6 13-19 18-27 2-6 6-11 25-49 3-12 19-30	31.8 16.7 68.4 66.7 33.3 54.5 51.0 25.0 63.3
NO. 2 4 5 1 12 22 44 10 21 3 24 Tear Tota Bigg Bess	Jaylin Williams Johni Broome Chris Moore Wendell Greer Zep Jasper Allen Flanigan Dylan Cardwe Chance Wests Yohan Tracre Lior Berman m als	F F n Jr. G M f y f 6 (1 st 0:38) 1(26:53 27:19 18:26 27:39 22:52 12:41 07:42 11:49 18:39 05:28 AUB 0 (2 nd 10	MA 8-11 6-8 2-2 3-9 0-3 2-5 2-2 0-3 0-2 2-3 0-1 25-49 25-49 (13)	M-A 2-3 0-0 0-2 0-3 0-1 0-0 0-1 0-0 0-1 0-1 0-1 0-1 1-1 0-1 3-12 Points Turno Paint Secor	M-A 2-2 1-4 0-0 11-15 0-0 2-3 1-2 0-0 1-2 1-2 0-0 1-2 1-2 0-0	0R 0 4 0 0 0 2 1 0 0 0 0 7	DR 8 3 0 2 1 0 0 2 1 0 0 2 0 0 19 GSI 15	TOT 8 7 0 3 0 2 3 1 0 2 0 0 2 0 0 2 0 1 1 1 1 1	PF 0 3 1 1 2 3 0 1 3 0 1 3 0 1 3 0 1 7 17 JB 8 4 1	FD 1 5 1 9 1 4 1 0 1 2 0 25 Tec	20 13 4 17 0 6 5 0 1 6 0 1 6 0 72 hnic	1 1 2 3 1 1 1 0 0 0 3 0 0 12 2 2 12 5 5 9 7 5 7 5 7 7 12 7 7 7 7 7 7 7 7 7 7 7 7 7 7 7 7	0 2 2 2 0 4 0 0 1 0 0 1 1 0 0 11 0 0 11 0 0 11 0 0 11 0 0 1 0	1 0 1 2 0 0 0 1 0 1 0 3 1 9 :Flar ed	BS 3 4 1 0 0 1 2 0 0 0 0 0 0 0 1 1 2 0 0 0 0 0 0 0 0 0 0 0 0 0	BA 0 1 0 0 0 0 0 0 0 0 0 0 0 0 0 0 0 0 0	6 6 13 5 8 -6 2 3 3 1 -1 8	1 st FG% 3PT% FT% 2 nd FG% 3PT% FT% GM FG% 3PT% FT%	7-22 1-6 13-19 18-27 2-6 6-11 25-49 3-12 19-30	31.8' 16.7' 68.4' 66.7' 33.3' 54.5' 51.0' 25.0' 63.3'

GAME 11 | USC 74, NO. 18 AUBURN 71

N	aa,					c	12/18	Au	iketbal I burr Salen C -23 Me	at ienter	US Los	C Angel									Game Du	ne: 2:30 PN ration: 2:0 ance: 4,51
Aubu	m - 71		Re	cord: 9-	2												Offic	ials: Jo	hn Higg	ins, Tony	Padilla, R	andy McCa
				FG	3P	FT	Re	bou	inds	Fo	uls					Blo	cks			Shooti	ng By Pe	eriod
NO.	Name		Min	M-A	M-A	M-A	OR	DR	тот	PF		TP	AS	то	ST	BS	BA	+/-		FG%	15-28	53.6%
2	Javlin Williams	F	26:50	3-5	1-2	1-2	1	0	1	3	1	8	1	1	0	0	0	8		3PT%	5-13	38.5%
4	Johni Broome	F	30:05	7-8	1-1	1-2	3	5	8	5	1	16	1	4	0	2	0	-8		FT%	4-5	80%
5	Chris Moore	E	18:46	0-1	0-0	5-6	2	1	3	2	3	5	0	1	1	0	0	-5	ond	FG%	7-19	36.8%
1	Wendell Green Jr.	G	12:00	0-4	0-2	2-2	0	2	2	1	3	2	2	3	1	0	0	-10	Ē.,	3PT%	3-10	30.0%
12	Zep Jasper	G	24:10	2-5	2-4	0-0	0	2	2	2	1	6	0	0	0	0	0	-3		FT%	15-19	78.9%
22	Allen Flanigan		24:53	3-8	1-6	2-2	0	3	3	2	1	9	5	3	0	1	0	1	GM	FG%	22-47	46.8%
0	K.D. Johnson		26:20	0-5	0-3	6-7	0	3	3	4	4	6	4	6	1	1	0	0		3PT%	8-23	34.8%
3	Tre Donaldson		16:03	4-8	2-4	2-3	1	1	2	5	1	12	1	2	4	0	1	9		FT%	19-24	79.2%
44	Dylan Cardwell		09:55	2-2	0-0	0-0	2	3	5	1	0	4	1	0	0	0	0	5	-	Dead	Ball Rebo	unds: 6. 0
21	Yohan Traore		09:31	1-1	1-1	0-0	0	0	0	0	0	3	0	0	0	0	0	-10				
10	Chance Westry		01:27	0-0	0-0	0-0	0	1	1	0	0	0	0	2	0	0	0	-2				
Tea	n						1	1	2			0		1								
Tota	ls			22-47	8-23	19-24	10	22	32	25	15	71	15	23	7	4	1	-3				
													Te	echn	ical	Fou	s::N	ONE				
usc	.74		Ro	cord: 9-	3																	
000	14		110	FG	3P	FT	Be	bou	inds	Fo	uls					Blo	cks			Shooti	na By Pe	riod
NO.	Name		Min	M-A	M-A	M-A	OR	DR	тот	PF	FD	TP	AS	то	ST	BS	BA	+/-		FG%	15-28	53.6%
24	Joshua Morgan	F	30.42	3-4	0-0	4-6	1	3	4	1	5	10	0	1	0	0	0	17	· .	3PT%	3-6	50.0%
0	Kobe Johnson	G	34:30	2-3	0-1	6-6	1	4	5	2	4	10	4	3	6	0	0	3		FT%	2-2	100%
5	Boogie Ellis	G	35:24	9-15	2-5	8-10	0	1	1	4	10	28	2	2	2	0	1	11	ond	FG%	9-24	37.5%
13	Drew Peterson	G	37:17	2-10	0-2	2-2	0	1	1	1	4	6	4	2	2	0	0	6	Ξ.	3PT%	1-7	14.3%
22	Tre White	G	26:09	2-7	1-2	2-2	3	1	4	5	1	7	1	1	1	1	0	6		FT%	20-25	80%
33	Kijani Wright		09:17	1-3	0-0	0-0	2	1	3	1	0	2	0	0	0	0	0	-13	GM	FG%	24-52	46.2%
2	Reese Dixon-Waters		19:19	2-6	0-1	0-0	1	0	1	1	0	4	1	0	2	0	3	-5		3PT%	4-13	30.8%
1	Malik Thomas		07:22	3-4	1-2	0-1	0	0	0	0	1	7	0	2	0	0	0	-10		FT%	22-27	81.5%
T	n						0	0	0			0		1					-	Dead	Ball Rebo	unds: 3. 3
Tear																						
Tota	ls			24-52	4-13	22-27	8	11	19	15	25	74	12	12	13	1	4	3				

	AUB	USC							
Biggest lead			Points from	AUB	USC	Period	by Pe	eriod S	coring
55	6 (2 nd 18:28)	- (/	Turnovers	18	23		1st	2nd	TOT
Best Scoring Run	12(2nd 18:28)	9(2nd 14:21)	Paint	24	34				
Lead Changes	8	I	Second Chance	16	9	AUB	39	32	71
Times Tied	6		Fast Breaks	13	14		0.5		74
Time with Lead	09:04	27:44	Bench	34	13	USC	35	39	74

GAME 12 | NO. 23 AUBURN 84, WASHINGTON 61

NC	ад						Au	burr _{Naska}	ketbal 1 at Airline 23 Mer	Nas s Aren	hin 1a, Se	gto:	n	L		Offici	ials: N	fichael	Irving	, Verne Har		ance: 8,5
\ubu	rn - 84		Re	cord: 1															_			
				FG	3P	FT		bou		Foi		тр	AS	то	ST		cks	+/-			ng By Pe	
	Name		Min	M-A	M-A	M-A	OR		TOT	PF			-	-	-	BS	BA		1 ^s		12-30	40.09
2	Jaylin Williams		29:52	6-10	2-3	4-5	2	6	8	3	3	18	1	1	1	0	0	24		3PT%	3-8	37.59
4	Johni Broome	F	27:55	9-17	0-0	0-0	0	8	8	3	0	18	5	3	1	1	2	15		FT%	4-9	44.49
5	Chris Moore	F	17:44	5-6	2-2	0-1	1	1	2	3	1	12	0	0	1	1	0	11	2 ⁿ	d FG%	21-29	72.4%
1	Wendell Green		20:55	2-9	1-5	6-7	0	3	3	2	6	11	4	5	1	0	0	19		3PT%	5-9	55.69
12	Zep Jasper	G	19:17	1-2	1-2	0-0	0	1	1	0	0	3	1	0	1	0	0	3		FT%	6-7	85.7%
0	K.D. Johnson		14:34	2-4	1-1	0-0	0	1	1	3	0	5	1	0	2	0	1	3	GI	M FG%	33-59	55.9%
44	Dylan Cardwe		12:05	3-3	0-0	0-0	2	2	4	1	1	6	2	1	1	0	0	8		3PT%	8-17	47.19
3	Tre Donaldson	1	17:56	1-2	0-1	0-0	1	3	4	1	0	2	7	1	1	0	1	9		FT%	10-16	62.5%
22	Allen Flanigan		18:46	1-2	0-1	0-1	1	3	4	1	1	2	0	4	0	0	0	13	-	Dead	Ball Rebo	unds: 2,
21	Yohan Traore		10:08	1-2	0-1	0-2	2	0	2	0	1	2	0	0	0	0	0	-1				
24	Lior Berman		09:25	1-1	1-1	0-0	0	0	0	2	0	3	1	0	0	0	0	12				
10	Chance Westr	У	01:23	1-1	0-0	0-0	1	0	1	0	0	2	0	0	0	0	0	-1				
Tear	n						1	3	4			0		0								
Tota	ls			33-59	8-17	10-16	11	31	42	19	13	84	22	15	9	2	4	23				
										Т	ech	nica	l Fou	uls:D	onal	dsor	n 1 ^{st.}	13:12				
Vash	ington - 61		Re	cord: 9	-4					Т	echi	nica	l Foi	uls:D	Ional	ldsor	n 1 ^{st.}	13:12				
Vash	ington - 61		Re	cord: 9 FG	-4 3P	FT	Re	bou	nds	To						dsor Blo			Г		ng By Pe	riod
	ington - 61 Name		Re Min			FT M-A			nds тот	Fou		nica TP	I Fou		ional ST			+/-	1 ⁵	Shootii	ng By Pe 7-33	
	-	Jr. F		FG	3P					Fou	ıls					Blo	cks		1 ⁵			21.2%
NO.	Name		Min	FG M-A	3P M-A	M-A	OR	DR	тот	Fou	IIS FD	тр	AS	то	ST	Blo BS	CKS BA	+/-	1 ⁵	t FG%	7-33	21.2% 15.4%
NO. 1	Name Keion Brooks		Min 35:22	FG M-A 6-16	3P M-A 1-5	M-A 2-2	OR 1	DR 4	тот 5	Fou PF	IIS FD 2	TP	AS 1	TO 4 2 3	ST	Blo BS	CKS BA 0	+/-	Ĺ	⁴ FG% 3PT%	7-33 2-13	21.2% 15.4% 87.5%
NO. 1 34	Name Keion Brooks Braxton Meah	C	Min 35:22 24:35	FG M-A 6-16 2-5	3P M-A 1-5 0-0	M-A 2-2 4-6	OR 1 3	DR 4 6	тот 5 9	Fol PF 1 3	IIS FD 2 6	TP 15 8	AS 1 0	TO 4 2	ST 0 2	Blo BS 1	Cks BA 0 1	+/- -18 -13	Ĺ	⁴ FG% 3PT% FT%	7-33 2-13 7-8	21.2% 15.4% 87.5% 58.3%
NO. 1 34 4	Name Keion Brooks - Braxton Meah PJ Fuller II	C	Min 35:22 24:35 24:10	FG M-A 6-16 2-5 2-6	3P M-A 1-5 0-0 0-3	M-A 2-2 4-6 2-3	0R 1 3 0	DR 4 6 2	тот 5 9 2	Fou PF 1 3 1	JIS FD 2 6 4	TP 15 8 6	AS 1 0 0	TO 4 2 3	ST 0 2 2	Blo BS 1 1 1	cks BA 0 1	+/- -18 -13 -25	Ĺ	f FG% 3PT% FT%	7-33 2-13 7-8 14-24	21.2% 15.4% 87.5% 58.3% 42.9%
NO. 1 34 4 5	Name Keion Brooks Braxton Meah PJ Fuller II Jamal Bey	G G G	Min 35:22 24:35 24:10 23:39	FG M-A 6-16 2-5 2-6 1-5	3P M-A 1-5 0-0 0-3 1-3	M-A 2-2 4-6 2-3 1-2	OR 1 3 0 1	DR 4 6 2 1	TOT 5 9 2 2	Fol PF 1 3 1 1	IIS FD 2 6 4 2	TP 15 8 6 4	AS 1 0 0 0	TO 4 2 3 2	ST 0 2 2 0	Blo BS 1 1 1 1 0	Cks BA 0 1 0 0	+/- -18 -13 -25 -9	2 ⁿ	⁴ FG% 3PT% FT% ^d FG% 3PT%	7-33 2-13 7-8 14-24 3-7	21.29 15.49 87.59 58.39 42.99 709
NO 1 34 4 5 22	Name Keion Brooks Braxton Meah PJ Fuller II Jamal Bey Cole Bajema	G G G G	Min 35:22 24:35 24:10 23:39 32:55	FG M-A 6-16 2-5 2-6 1-5 1-5	3P M-A 1-5 0-0 0-3 1-3 1-4	M-A 2-2 4-6 2-3 1-2 4-4	OR 1 3 0 1 0	DR 4 6 2 1 4	TOT 5 9 2 2 4	Fol PF 1 3 1 1 2	IIS FD 2 6 4 2 2	TP 15 8 6 4 7	AS 1 0 0 0	TO 4 2 3 2 1	ST 0 2 2 0 1	Blo BS 1 1 1 0 0	Cks BA 0 1 0 0 0 0	+/- -18 -13 -25 -9 -21	2 ⁿ	* FG% 3PT% FT% ** FG% 3PT% FT%	7-33 2-13 7-8 14-24 3-7 7-10	21.2% 15.4% 87.5% 58.3% 42.9% 70% 36.8%
NO 1 34 4 5 22 23	Name Keion Brooks - Braxton Meah PJ Fuller II Jamal Bey Cole Bajema Keyon Menifie	C G G Id n	Min 35:22 24:35 24:10 23:39 32:55 25:00	FG M-A 6-16 2-5 2-6 1-5 1-5 4-9	3P M-A 1-5 0-0 0-3 1-3 1-4 1-2	M-A 2-2 4-6 2-3 1-2 4-4 0-0	OR 1 3 0 1 0 0	DR 4 6 2 1 4 1	TOT 5 9 2 2 4 1	Fol PF 1 3 1 1 2 0	JIS FD 2 6 4 2 2 0	TP 15 8 6 4 7 9	AS 1 0 0 0 0 3	TO 4 2 3 2 1 0	ST 0 2 0 1 2	Blo BS 1 1 1 0 0 0	Cks BA 0 1 0 0 0 0 1	+/- -18 -13 -25 -9 -21 -18	2 ⁿ	* FG% 3PT% FT% d FG% 3PT% FT% M FG%	7-33 2-13 7-8 14-24 3-7 7-10 21-57	21.29 15.49 87.59 58.39 42.99 709 36.89 25.09
NO. 1 34 4 5 22 23 0	Name Keion Brooks - Braxton Meah PJ Fuller II Jamal Bey Cole Bajema Keyon Menifie Koren Johnson	C G G Id Id t	Min 35:22 24:35 24:10 23:39 32:55 25:00 21:42	FG M-A 6-16 2-5 2-6 1-5 1-5 1-5 4-9 5-9	3P M-A 1-5 0-0 0-3 1-3 1-4 1-2 1-3	M-A 2-2 4-6 2-3 1-2 4-4 0-0 1-1	OR 1 3 0 1 0 0 0 0	DR 4 6 2 1 4 1 0	TOT 5 9 2 2 4 1 0	Fol PF 1 3 1 1 2 0 4	2 6 4 2 0 2	TP 15 8 6 4 7 9	AS 1 0 0 0 0 3 2	TO 4 2 3 2 1 0 2	ST 0 2 2 0 1 2 1	Blo BS 1 1 1 0 0 0 0 0	cks BA 0 1 0 0 0 1 0	+/- -18 -13 -25 -9 -21 -18 -5	2 ⁿ	* FG% 3PT% FT% d FG% 3PT% FT% M FG% 3PT% FT%	7-33 2-13 7-8 14-24 3-7 7-10 21-57 5-20	21.2% 15.4% 87.5% 58.3% 42.9% 70% 36.8% 25.0% 77.8%
NO. 1 34 4 5 22 23 0 12 13	Name Keion Brooks of Braxton Meah PJ Fuller II Jamal Bey Cole Bajema Keyon Menifie Koren Johnson Jackson Gran Langston Wils	C G G Id Id t	Min 35:22 24:35 24:10 23:39 32:55 25:00 21:42 04:51	FG M-A 6-16 2-5 2-6 1-5 1-5 1-5 4-9 5-9 0-0	3P M-A 1-5 0-0 0-3 1-3 1-4 1-2 1-3 0-0	M-A 2-2 4-6 2-3 1-2 4-4 0-0 1-1 0-0	OR 1 3 0 1 0 0 0 0 0	DR 4 6 2 1 4 1 0 0	TOT 5 9 2 2 4 1 0 0	For PF 1 3 1 1 2 0 4 0	IIS FD 2 6 4 2 2 0 2 0 2 0	TP 15 8 6 4 7 9 12 0	AS 1 0 0 0 3 2 0	TO 4 2 3 2 1 0 2 0	ST 0 2 2 0 1 2 1 0	Blo BS 1 1 1 0 0 0 0 0 0 0	Cks BA 0 1 0 0 0 1 0 0 1 0 0	+/- -18 -13 -25 -9 -21 -18 -5 -1	2 ⁿ	* FG% 3PT% FT% d FG% 3PT% FT% M FG% 3PT% FT%	7-33 2-13 7-8 14-24 3-7 7-10 21-57 5-20 14-18	21.2% 15.4% 87.5% 58.3% 42.9% 70% 36.8% 25.0% 77.8%
NO 1 34 4 5 22 23 0 12	Name Keion Brooks Braxton Meah PJ Fuller II Jamal Bey Cole Bajema Keyon Menifie Koren Johnsou Jackson Gran Langston Wilson	C G G Id Id t	Min 35:22 24:35 24:10 23:39 32:55 25:00 21:42 04:51	FG M-A 6-16 2-5 2-6 1-5 1-5 1-5 4-9 5-9 0-0	3P M-A 1-5 0-0 0-3 1-3 1-4 1-2 1-3 0-0 0-0 0-0	M-A 2-2 4-6 2-3 1-2 4-4 0-0 1-1 0-0	OR 1 3 0 1 0 0 0 0 0 0 0	DR 4 6 2 1 4 1 0 0 0 0	TOT 5 9 2 2 4 1 0 0 0	For PF 1 3 1 1 2 0 4 0	IIS FD 2 6 4 2 2 0 2 0 1	TP 15 8 6 4 7 9 12 0 0	AS 1 0 0 0 3 2 0	TO 4 2 3 2 1 0 2 0 0	ST 0 2 2 0 1 2 1 0	Blo BS 1 1 1 0 0 0 0 0 0 0	Cks BA 0 1 0 0 0 1 0 0 1 0 0	+/- -18 -13 -25 -9 -21 -18 -5 -1	2 ⁿ	* FG% 3PT% FT% d FG% 3PT% FT% M FG% 3PT% FT%	7-33 2-13 7-8 14-24 3-7 7-10 21-57 5-20 14-18	21.2% 15.4% 87.5% 58.3% 42.9% 70% 36.8% 25.0% 77.8%
NO. 1 34 4 5 22 23 0 12 13 Teal	Name Keion Brooks Braxton Meah PJ Fuller II Jamal Bey Cole Bajema Keyon Menifie Koren Johnsou Jackson Gran Langston Wilson	C G G Id Id t	Min 35:22 24:35 24:10 23:39 32:55 25:00 21:42 04:51	FG M-A 6-16 2-5 2-6 1-5 1-5 1-5 4-9 5-9 0-0 0-2	3P M-A 1-5 0-0 0-3 1-3 1-4 1-2 1-3 0-0 0-0 0-0	M-A 2-2 4-6 2-3 1-2 4-4 0-0 1-1 0-0 0-0	OR 1 3 0 1 0 0 0 0 0 1 1 0 1 0 0 0 0 1 1 0 1 0 0 0 0 0 0 0 0 0 0 0 0 0	DR 4 6 2 1 4 1 0 0 0 0 0	TOT 5 9 2 2 4 1 0 0 0 1	Fot PF 1 3 1 1 2 0 4 0 1	IIS FD 2 6 4 2 2 0 2 0 1	TP 15 8 6 4 7 9 12 0 0 0	AS 1 0 0 0 0 3 2 0 1 7	TO 4 2 3 2 1 0 2 0 0 0 0 14	ST 0 2 2 0 1 2 1 0 0 0	Blo BS 1 1 1 0 0 0 0 0 0 1 4	cks BA 0 1 0 0 0 1 0 0 0 0 2	+/- -18 -13 -25 -9 -21 -18 -5 -1 -5	2 ⁿ	* FG% 3PT% FT% d FG% 3PT% FT% M FG% 3PT% FT%	7-33 2-13 7-8 14-24 3-7 7-10 21-57 5-20 14-18	21.29 15.49 87.59 58.39 42.99 709 36.89 25.09 77.89
NO. 1 34 4 5 22 23 0 12 13 Tear Tota	Name Keion Brooks . Braxton Meah PJ Fuller II Jamal Bey Cole Bajema Keyon Menifie Koren Johnsou Jackson Gran Langston Wils n Is	C G G Id Id t	Min 35:22 24:35 24:10 23:39 32:55 25:00 21:42 04:51	FG M-A 6-16 2-5 2-6 1-5 1-5 1-5 4-9 5-9 0-0 0-2 21-57	3P M-A 1-5 0-0 0-3 1-3 1-4 1-2 1-3 0-0 0-0 0-0 5-20	M-A 2-2 4-6 2-3 1-2 4-4 0-0 1-1 0-0 0-0 14-18	OR 1 3 0 1 0 0 0 0 0 1 1 0 1 0 0 0 0 1 1 0 1 0 0 0 0 0 0 0 0 0 0 0 0 0	DR 4 6 2 1 4 1 0 0 0 0 0 18	TOT 5 9 2 2 4 1 0 0 0 1 24	For PF 1 3 1 1 2 0 4 0 1 1 3 1 1 1 1 1 1 1 1 1 1 1 1 1 1 1 1	IIS FD 2 6 4 2 2 0 2 0 1	TP 15 8 6 4 7 9 12 0 0 0 61	AS 1 0 0 0 3 2 0 1 7 Te	TO 4 2 3 2 1 0 2 0 0 0 14 echn	ST 0 2 2 0 1 2 1 0 0 0 8 ical	Blo BS 1 1 1 0 0 0 0 0 1 4 Foul	Cks BA 0 1 0 0 0 1 0 0 0 0 2 (s::N	+/- -18 -25 -9 -21 -18 -5 -1 -5 -1 -5 -23	2 ⁿ	* FG% 3PT% FT% d FG% 3PT% FT% M FG% 3PT% FT%	7-33 2-13 7-8 14-24 3-7 7-10 21-57 5-20 14-18	21.2% 15.4% 87.5% 58.3% 42.9% 70% 36.8% 25.0% 77.8%
NO. 1 34 4 5 22 23 0 12 13 Teal Tota	Name Keion Brooks . Braxton Meah PJ Fuller II Jamal Bey Cole Bajema Keyon Menifie Koren Johnsou Jackson Gran Langston Wils- n Is	C G G Id n t t	Min 35:22 24:35 24:10 23:39 32:55 25:00 21:42 04:51 07:46	FG M-A 6-16 2-5 2-6 1-5 1-5 1-5 4-9 5-9 0-0 0-2 21-57	3P M-A 1-5 0-0 0-3 1-3 1-4 1-2 1-3 0-0 0-0 0-0	M-A 2-2 4-6 2-3 1-2 4-4 0-0 1-1 0-0 0-0 14-18 14-18	OR 1 3 0 1 0 0 0 0 0 1 1 0 1 0 0 0 0 1 1 0 1 0 0 0 0 0 0 0 0 0 0 0 0 0	DR 4 6 2 1 4 1 0 0 0 0 0	TOT 5 9 2 2 4 1 0 0 0 1 24 8 W/	Fot PF 1 3 1 1 2 0 4 0 1	IIS FD 2 6 4 2 2 0 2 0 1	TP 15 8 6 4 7 9 12 0 0 0 61	AS 1 0 0 0 3 2 0 1 7 Te d by	TO 4 2 3 2 1 0 2 0 0 0 0 14 Peri	ST 0 2 2 0 1 2 1 0 0 0 8 ical	Blo BS 1 1 1 1 0 0 0 0 1 4 Foul	cks BA 0 1 0 0 0 1 0 0 0 0 2 8::N	+/- -18 -25 -9 -21 -18 -5 -1 -5 -1 -5 -23	2 ⁿ	* FG% 3PT% FT% d FG% 3PT% FT% M FG% 3PT% FT%	7-33 2-13 7-8 14-24 3-7 7-10 21-57 5-20 14-18	21.2% 15.4% 87.5% 58.3% 42.9% 70% 36.8% 25.0% 77.8%
NO. 1 34 4 5 22 23 0 12 13 Tear Tota Bigg	Name Keion Brooks . Braxton Meah PJ Fuller II Jamal Bey Cole Bajema Keyon Menifie Koren Johnsou Jackson Gran Langston Wils n Is	C G G G Id n t t on AUB	Min 35:22 24:35 24:10 23:39 32:55 25:00 21:42 04:51 07:46	FG M-A 6-16 2-5 2-6 1-5 1-5 1-5 1-5 4-9 5-9 0-0 0-2 21-57 21-57	3P M-A 1-5 0-0 0-3 1-3 1-4 1-2 1-3 0-0 0-0 0-0 5-20	M-A 2-2 4-6 2-3 1-2 4-4 0-0 1-1 0-0 0-0 14-18 14-18	OR 1 3 0 1 0 0 0 0 0 1 1 0 1 0 0 0 0 1 1 0 1 0 0 0 0 0 0 0 0 0 0 0 0 0	DR 4 6 2 1 4 1 0 0 0 0 18 AUE	TOT 5 9 2 2 4 1 0 0 0 1 24 3 WA	For PF 1 3 1 1 2 0 4 0 1 1 1 3 1 3	IIS FD 2 6 4 2 2 0 2 0 1	TP 15 8 6 4 7 9 12 0 0 0 61	AS 1 0 0 0 3 2 0 1 7 Te d by	TO 4 2 3 2 1 0 2 0 0 0 0 14 Peri	ST 0 2 2 0 1 2 1 0 0 0 8 ical	Blo BS 1 1 1 1 0 0 0 0 1 4 Foul	Cks BA 0 1 0 0 0 1 0 0 0 0 2 (s::N	+/- -18 -25 -9 -21 -18 -5 -1 -5 -1 -5 -23	2 ⁿ	* FG% 3PT% FT% d FG% 3PT% FT% M FG% 3PT% FT%	7-33 2-13 7-8 14-24 3-7 7-10 21-57 5-20 14-18	21.2% 15.4% 87.5% 58.3% 42.9% 70% 36.8% 25.0% 77.8%

Lead Changes	()		Second Chance	15	3	-			
Times Tied	1			Fast Breaks	12	4	WASH	23	38	~
Time with Lead	38:43	00:00	٦	Bench	22	21	WASH	23	38	61

2022 23 BOX SCORES

GAME 13 | NO. 20 AUBURN 61, FLORIDA 58

	а - 58		Re	cord: 7-	6 (0-1)	c	12	Flor 28/22	ketbal ida a 2 Nevili 23 Mer	t Are	ubu na, Ar	rn aburn	inal				Offici	als: Pa	t Adams, Terry	Game Du Attend	me: 6:00 Pf ration: 2:0 lance: 9,12 Byron Jarre
				FG	3P	FT						ΤР	AS	то	ST		cks	+/-		ng By Pe	
	Name		Min	M-A	M-A	M-A	OR		TOT		FD					BS	BA		1 st FG%	8-22	36.4%
3	Alex Fudge	F	33:01	4-6	1-1	0-0	1	3	4	3	0	9	1	1	1	1	0	-6	3PT%	1-8	12.5%
12	Colin Castleton	F	32:41	1-6	0-0	4-4	0	8	8	2	4	6	4	3	2	4	2	-2	FT%	9-10	90%
2	Trey Bonham	G	21:56	2-5	0-3	2-3	0	4	4	3	3	6	0	2	2	0	0	-5	2 nd FG%	11-25	44.0%
5	Will Richard	G	15:07	0-5	0-4	2-2	1	1	2	1	1	2	1	2	1	0	0	-8	3PT%	2-11	18.2%
11	Kyle Lofton	G	28:58	2-4	0-1	4-4	0	1	1	1	3	8	2	1	1	0	0	-8	FT%	8-9	88.9%
0	Myreon Jones		27:43	2-5	1-4	5-6	0	1	1	2	5	10	1	0	2	0	0	8	GM FG%	19-47	40.4%
14	Kowacie Reeves		26:16	7-14	1-5	0-0	2	2	4	2	0	15	0	2	0	0	1	4	3PT%	3-19	15.8%
1	CJ Felder		06:59	1-2	0-1	0-0	1	1	2	2	0	2	0	0	0	0	0	3	FT%	17-19	89.5%
33	Jason Jitoboh		07:19	0-0	0-0	0-0	0	0	0	2	0	0	0	1	0	1	0	-1	Dead	Ball Rebo	ounds: 2, 0
Tear	n						0	2	2			0		0							
Tota	ls			19-47	3-19	17-19	5	23	28	18	16	58	9	12	9	6	3	-3			
													Te	chn	ical	Foul	s::N	ONE			

Aubu	m - 61		Re	cord: 11	-2 (1-0)													_		
				FG	3P	FT	Re	bou	nds	Fo	uls	TD	AS	то	от	Blo	cks	+/-	Shoo	ting By P	eriod
NO.	Name		Min	M-A	M-A	M-A	OR	DR	тот	PF	FD	IP	AS	10	51	BS	BA	+/-	1 st FG%	8-28	28.6%
2	Jaylin Williams	F	30:12	5-11	1-3	2-2	0	2	2	2	2	13	1	4	1	0	0	8	3PT%	2-6	33.39
4	Johni Broome	F	26:51	6-13	0-0	2-3	5	6	11	3	3	14	4	1	0	1	2	10	FT%	5-8	62.59
5	Chris Moore	F	24:56	3-6	0-1	2-3	2	1	3	0	2	8	2	0	3	1	1	9	2nd FG%	13-27	48.19
1	Wendell Green Jr.	G	27:42	3-8	2-4	6-8	2	3	5	2	4	14	2	3	1	0	1	5	3PT9	1-8	12.59
12	Zep Jasper	G	16:28	0-2	0-2	0-0	0	0	0	2	0	0	1	0	3	0	0	9	FT%	11-16	68.89
0	K.D. Johnson		23:32	2-8	0-3	4-7	0	1	1	2	5	8	3	1	0	0	1	-6	GM FG%	21-55	38.29
3	Tre Donaldson		12:18	0-1	0-0	0-0	0	2	2	1	0	0	1	1	0	0	0	-2	3PT9	3-14	21.49
22	Allen Flanigan		17:31	1-4	0-1	0-0	2	1	3	2	1	2	0	3	0	0	1	-9	FT%	16-24	66.7%
44	Dylan Cardwell		13:09	1-2	0-0	0-1	1	2	3	2	1	2	2	1	0	1	0	-7	Dea	d Ball Reb	ounds: 2,
21	Yohan Traore		07:21	0-0	0-0	0-0	0	1	1	0	0	0	0	0	0	0	0	-2			
Tear	n						5	4	9			0		1							
Tota	ils			21-55	3-14	16-24	17	23	40	16	18	61	16	15	8	3	6	3			
													Te	chn	ical	Foul	s::N	ONE			

1	FLA	AUB							
			Points from	FLA	AUB	Period	hy Pr	priod S	coring
Biggest lead	6 (1 st 0:23)	7 (1 st 17:20)	Turnovers	16	13		1st	2nd	TOT
Best Scoring Run	8(1 st 0:23)	7(1st 17:20)	Paint	28	30	-			
Lead Changes		12	Second Chance	8	12	FLA	26	32	58
Times Tied	1	10	Fast Breaks	4	6	AUB	23	38	61
Time with Lead	12:30	20:47	Bench	27	12	AUB	23	30	01

GAME 14 | GEORGIA 76, NO. 20 AUBURN 64

N	244						/ 01/04	ubu 23 Ste	vetbal Irn a Igemai 23 Mer	t G	eorg	dia Athe									Game Tir Game Du Attenda	ration: nce: 10
Aubu	rm - 64		Ro	cord: 1	1.3 (1.1	, ,										Offici	ials: D	oug Sh	ow:	s, Rob Rorke,	, Vladimir V	oyard-
1000				FG	3P	FT	Re	boui	nds	Fo	uls	-		-		Blo	cks		Г	Shootir	ng By Pe	riod
NO.	Name		Min	M-A	M-A	M-A	OR	DR	тот	PF	FD	TP	AS	то	ST	BS	BA	+/-		1 st FG%	10-33	30.3
2	Javlin Williams	F	30:28	1-9	1-5	2-2	2	5	7	2	4	5	4	0	0	1	0	-8		3PT%	3-11	27.
4	Johni Broome	F	29:24	9-17	2-5	2-4	6	6	12	3	3	22	0	4	1	1	0	-18		FT%	7-11	63.
41	Chris Moore	F	22:38	3-7	0-2	1-2	2	3	5	1	2	7	1	0	0	0	1	0		ond FG%	14-36	38.
1	Wendell Green Jr			2-12	0-6	3-3	1	2	3	1	5	7	3	4	3	0	1	-10	1	3PT%	3-17	17.
12	Zep Jasper	. G		2-3	1-2	0-1	2	0	2	5	1	5	2	0	0	0	0	-4		FT%	3-5	6
0	K.D. Johnson		18:39	1-5	1-2	0-0	1	1	2	2	0	3	1	1	1	0	0	-6		GM FG%	24-69	34.
3	Tre Donaldson		14:18	0-3	0-3	1-2	0	2	2	1	3	1	1	0	1	0	0	-2		3PT%	6-28	21.
22	Allen Flanigan		18:46	5-10	0-2	1-2	2	1	3	2	1	11	1	1	0	0	1	-9		FT%	10-16	62.
44	Dylan Cardwell		08:36	0-2	0-2	0-0	0	2	2	1	0	0	1	0	0	1	0	1	L		Ball Rebo	
21	Yohan Traore		08:06	0-2	0-0	0-0	0	0	0	0	0	0	0	0	0	1	0	-3		Dead	ball Hebo	unds
24	Lior Berman		03:39	1-1	1-1	0-0	0	1	1	1	0	3	0	0	0	0	0	-3				
10	Chance Westry		00:55	0-0	0-0	0-0	0	0	0	1	0	0	0	0	0	0	0	-1				
			00.55	0.0	0.0	0.0	5	0	5		U	0	U	1	U	U	U	-1				
Tea								÷						•								
Tota	llS			24-69	6-28	10-16	21	23	44	20	19	64	14	11	6	4	3	-12				
	qia - 76			cord: 1							Тес	chni	cal F	ouls	s:Fla	iniga	n 1 st	10:08				
ieor	gia - 76		ne		1-3 (1-0																	
				FG	3P	FT	Br	bou	nds	Fo	uls					Blo	ocks		Г	Shootir	na By Pe	riod
NO.	Name		Min	FG M-A	3P M·A	FT M-A		bou DR		Fo PF		TΡ	AS	то	ST	Blo	BA	+/-	[Shootir 1 st FG%	ng By Pe 13-31	
-	Name Matthew-Alexand	ler	Min	M-A	M·A	M-A	OR	DR	тот	PF	FD		_	-	-	BS	BA		-		ng By Pe 13-31 4-9	41.
NO. 12		ler F	Min 31:21									TP 9	AS 3	то 2	ST 2			+/- 15	[1 st FG%	13-31	41. 44.
-	Matthew-Alexand	ler F C	31:21	M-A	M·A	M-A	OR	DR	тот	PF	FD		_	-	-	BS	BA			1 st FG% 3PT% FT%	13-31 4-9 7-8	41. 44. 87.
12	Matthew-Alexand Moncrieffe	F	31:21	M-A 3-5	M-A	м-а 3-4	OR 3	DR 6	тот 9	PF 4	FD 3	9	3	2	2	BS 0	ва 0	15		1 st FG% 3PT% FT% 2 nd FG%	13-31 4-9 7-8 11-22	41. 44. 87. 50.
12 23	Matthew-Alexand Moncrieffe Braelen Bridges	F C	31:21 18:43	M-A 3-5 2-8	M-A 0-0 0-0	M-A 3-4 0-0	оя 3 2	DR 6 2	тот 9 4	PF 4 3	FD 3 0	9 4	3	2	2	вs 0 0	ва 0 0	15 2		1 st FG% 3PT% FT% 2 nd FG% 3PT%	13-31 4-9 7-8 11-22 2-6	41. 44. 87. 50. 33.
12 23 0	Matthew-Alexand Moncrieffe Braelen Bridges Terry Roberts	F C G G	31:21 18:43 29:45 30:56	M-A 3-5 2-8 8-16	M-A 0-0 0-0 1-4	M-A 3-4 0-0 9-12	OR 3 2 0	DR 6 2 0	тот 9 4 0	PF 4 3 2	FD 3 0 8	9 4 26	3 1 2	2 0 2	2 4 3	BS 0 0	BA 0 0	15 2 15		1 st FG% 3PT% FT% 2 nd FG% 3PT% FT%	13-31 4-9 7-8 11-22 2-6 15-24	41. 44. 87. 50. 33. 62.
12 23 0 3	Matthew-Alexand Moncrieffe Braelen Bridges Terry Roberts Kario Oquendo	F C G G	31:21 18:43 29:45 30:56	M-A 3-5 2-8 8-16 6-10	M-A 0-0 0-0 1-4 3-5	M-A 3-4 0-0 9-12 2-2	0R 3 2 0 0	DR 6 2 0 4	9 4 0 4	PF 4 3 2 0	FD 3 0 8 2	9 4 26 17	3 1 2 1	2 0 2 1	2 4 3 1	BS 0 0 0 1	BA 0 0 1	15 2 15 14		1 st FG% 3PT% FT% 2 nd FG% 3PT% FT% GM FG%	13-31 4-9 7-8 11-22 2-6 15-24 24-53	41. 44. 87. 50. 33. 62. 45.
12 23 0 3 13	Matthew-Alexand Moncrieffe Braelen Bridges Terry Roberts Kario Oquendo Mardrez McBride	G G G	31:21 18:43 29:45 30:56 17:04	M-A 3-5 2-8 8-16 6-10 1-2	M-A 0-0 0-0 1-4 3-5 0-1	M-A 3-4 0-0 9-12 2-2 0-0	OR 3 2 0 0 0	DR 6 2 0 4 0	9 4 0 4 0	PF 4 3 2 0 2	FD 3 0 8 2 0	9 4 26 17 2	3 1 2 1 1	2 0 2 1 2	2 4 3 1 0	BS 0 0 0 1 0	BA 0 0 0 1 0	15 2 15 14 -9		1 st FG% 3PT% FT% 2 nd FG% 3PT% FT% GM FG% 3PT%	13-31 4-9 7-8 11-22 2-6 15-24 24-53 6-15	41. 44. 87. 50. 33. 62. 45. 40.
12 23 0 3 13 5	Matthew-Alexand Moncrieffe Braelen Bridges Terry Roberts Kario Oquendo Mardrez McBride Frank Anselem	G G G	31:21 18:43 29:45 30:56 17:04 20:04	M-A 3-5 2-8 8-16 6-10 1-2 2-3	M-A 0-0 1-4 3-5 0-1 0-0	M-A 3-4 0-0 9-12 2-2 0-0 0-4	OR 3 2 0 0 0 2	DR 6 2 0 4 0 3	TOT 9 4 0 4 0 5	PF 4 3 2 0 2 2	FD 3 0 8 2 0 3	9 4 26 17 2 4	3 1 2 1 1 1	2 0 2 1 2 0	2 4 3 1 0 0	BS 0 0 1 0 2	BA 0 0 1 0 0	15 2 15 14 -9 10		1 st FG% 3PT% FT% 2 nd FG% 3PT% FT% GM FG% 3PT% FT%	13-31 4-9 7-8 11-22 2-6 15-24 24-53 6-15 22-32	41. 44. 87. 50. 33. 62. 45. 40. 68.
12 23 0 3 13 5 1	Matthew-Alexand Moncrieffe Braelen Bridges Terry Roberts Kario Oquendo Mardrez McBride Frank Anselem Jabri Abdur-Rahir	G G G	31:21 18:43 29:45 30:56 17:04 20:04 14:32	M-A 3-5 2-8 8-16 6-10 1-2 2-3 1-2	M-A 0-0 1-4 3-5 0-1 0-0 1-2	M-A 3-4 0-0 9-12 2-2 0-0 0-4 5-6	OR 3 2 0 0 0 2 1	DR 6 2 0 4 0 3 2	TOT 9 4 0 4 0 5 3	PF 4 3 2 0 2 3	FD 3 0 8 2 0 3 2	9 4 26 17 2 4 8	3 1 2 1 1 1 1 0	2 0 2 1 2 0 1	2 4 3 1 0 0 0	BS 0 0 1 0 2 0	BA 0 0 1 0 0 0 0 0	15 2 15 14 -9 10 13		1 st FG% 3PT% FT% 2 nd FG% 3PT% FT% GM FG% 3PT% FT%	13-31 4-9 7-8 11-22 2-6 15-24 24-53 6-15	41. 44. 87. 50. 33. 62. 45. 40. 68.
12 23 0 3 13 5 1 4 11	Matthew-Alexand Moncrieffe Braelen Bridges Terry Roberts Kario Oquendo Mardrez McBride Frank Anselem Jabri Abdur-Rahin Jusaun Holt	G G G	31:21 18:43 29:45 30:56 17:04 20:04 14:32 09:04	M-A 3-5 2-8 8-16 6-10 1-2 2-3 1-2 0-1	M-A 0-0 1-4 3-5 0-1 0-0 1-2 0-0	M-A 3-4 0-0 9-12 2-2 0-0 0-4 5-6 0-0	OR 3 2 0 0 0 2 1 0	DR 6 2 0 4 0 3 2 3 3	TOT 9 4 0 4 0 5 3 3 3	PF 4 3 2 0 2 3 2 3 2	FD 3 0 8 2 0 3 2 0	9 4 26 17 2 4 8 0	3 1 2 1 1 1 1 0 0	2 0 2 1 2 0 1 0	2 4 3 1 0 0 0 0 0	BS 0 0 1 0 2 0 0 0	BA 0 0 1 0 0 0 0 0	15 2 15 14 -9 10 13 -2		1 st FG% 3PT% FT% 2 nd FG% 3PT% FT% GM FG% 3PT% FT%	13-31 4-9 7-8 11-22 2-6 15-24 24-53 6-15 22-32	41. 44. 87. 50. 33. 62. 45. 40. 68.
12 23 0 3 13 5 1 4 11	Matthew-Alexand Moncrieffe Braelen Bridges Terry Roberts Kario Oquendo Mardrez McBride Frank Anselem Jabri Abdur-Rahii Jusaun Holt Justin Hill Jailyn Ingram	G G G	31:21 18:43 29:45 30:56 17:04 20:04 14:32 09:04 19:52	M-A 3-5 2-8 8-16 6-10 1-2 2-3 1-2 0-1 1-3	M-A 0-0 1-4 3-5 0-1 0-0 1-2 0-0 1-1	M-A 3-4 0-0 9-12 2-2 0-0 0-4 5-6 0-0 3-4	OR 3 2 0 0 0 2 1 0 0 0 2	DR 6 2 0 4 0 3 2 3 5	TOT 9 4 0 4 0 5 3 3 5	PF 4 3 2 0 2 3 2 1	FD 3 0 8 2 0 3 2 0 2	9 4 26 17 2 4 8 0 6	3 1 2 1 1 1 0 0 0	2 0 2 1 2 0 1 0 1 0 2	2 4 3 1 0 0 0 0 0 0	BS 0 0 1 0 2 0 0 0 0 0	BA 0 0 1 0 0 0 0 1 1 1	15 2 15 14 -9 10 13 -2 5		1 st FG% 3PT% FT% 2 nd FG% 3PT% FT% GM FG% 3PT% FT%	13-31 4-9 7-8 11-22 2-6 15-24 24-53 6-15 22-32	41. 44. 87. 50. 33. 62. 45. 40. 68.
12 23 0 3 13 5 1 4 11 15	Matthew-Alexanc Moncrieffe Bradelen Bridges Terry Roberts Kario Oquendo Mardrez McBride Frank Anselem Jabri Abdur-Rahii Jusaun Holt Justin Hill Justin Hill Jailyn Ingram	G G G	31:21 18:43 29:45 30:56 17:04 20:04 14:32 09:04 19:52	M-A 3-5 2-8 8-16 6-10 1-2 2-3 1-2 0-1 1-3	M-A 0-0 1-4 3-5 0-1 0-0 1-2 0-0 1-1 0-2	M-A 3-4 0-0 9-12 2-2 0-0 0-4 5-6 0-0 3-4	OR 3 2 0 0 0 2 1 0 0 0 2 1 0 0 0 0	DR 6 2 0 4 0 3 2 3 5 1	TOT 9 4 0 4 0 5 3 3 5 1	PF 4 3 2 0 2 3 2 1	FD 3 0 8 2 0 3 2 0 2 0 2 0	9 4 26 17 2 4 8 0 6 0	3 1 2 1 1 1 0 0 0	2 0 2 1 2 0 1 0 2 0	2 4 3 1 0 0 0 0 0 0	BS 0 0 1 0 2 0 0 0 0 0	BA 0 0 1 0 0 0 0 1 1 1	15 2 15 14 -9 10 13 -2 5		1 st FG% 3PT% FT% 2 nd FG% 3PT% FT% GM FG% 3PT% FT%	13-31 4-9 7-8 11-22 2-6 15-24 24-53 6-15 22-32	41. 44. 87. 50. 33. 62. 45. 40. 68.
12 23 0 3 13 5 1 4 11 15 Tear	Matthew-Alexanc Moncrieffe Bradelen Bridges Terry Roberts Kario Oquendo Mardrez McBride Frank Anselem Jabri Abdur-Rahii Jusaun Holt Justin Hill Justin Hill Jailyn Ingram	G G G	31:21 18:43 29:45 30:56 17:04 20:04 14:32 09:04 19:52	M-A 3-5 2-8 8-16 6-10 1-2 2-3 1-2 0-1 1-3 0-3	M-A 0-0 1-4 3-5 0-1 0-0 1-2 0-0 1-1 0-2	M-A 3-4 0-0 9-12 2-2 0-0 0-4 5-6 0-0 3-4 0-0	OR 3 2 0 0 0 2 1 0 0 2 1 0 0 0 3	DR 6 2 0 4 0 3 2 3 5 1 2	TOT 9 4 0 4 0 5 3 3 5 1 5	PF 4 3 2 0 2 2 3 2 1 0	FD 3 0 8 2 0 3 2 0 2 0 2 0	9 4 26 17 2 4 8 0 6 0 0 0	3 1 2 1 1 1 1 0 0 0 2 2 11	2 0 2 1 2 0 1 0 2 0 1 0 2 0 1 1 11	2 4 3 1 0 0 0 0 0 0 0 0 10	BS 0 0 1 0 2 0 0 0 0 0 0 0 3	BA 0 0 1 0 0 0 1 1 1 1 1	15 2 15 14 -9 10 13 -2 5 -3		1 st FG% 3PT% FT% 2 nd FG% 3PT% FT% GM FG% 3PT% FT%	13-31 4-9 7-8 11-22 2-6 15-24 24-53 6-15 22-32	41. 44. 87. 50. 33. 62. 45. 40. 68.
12 23 0 3 13 5 1 4 11 15 Tear	Matthew-Alexanc Moncrieffe Braelen Bridges Terry Roberts Kario Oquendo Mardrez McBride Frank Anselem Jabri Abdur-Rahi Jusaun Holt Jusaun Holt Jusaun Holt Jusaun Holt Jusaun Holt Jusaun Holt Jusaun Holt	F C G G m	31:21 18:43 29:45 30:56 17:04 20:04 14:32 09:04 19:52 08:39	M-A 3-5 2-8 8-16 6-10 1-2 2-3 1-2 0-1 1-3 0-3 24-53	M-A 0-0 1-4 3-5 0-1 0-0 1-2 0-0 1-1 0-2 6-15	M-A 3-4 0-0 9-12 2-2 0-0 0-4 5-6 0-0 3-4 0-0 22-32	OR 3 2 0 0 0 2 1 0 0 0 2 1 0 0 0 3 11	DR 6 2 0 4 0 3 2 3 5 1 2 28	TOT 9 4 0 4 0 5 3 3 5 1 5 39	PF 4 3 2 0 2 2 3 2 1 0 19	FD 3 0 8 2 0 3 2 0 2 0 2 0	9 4 26 17 2 4 8 0 6 0 0 0	3 1 2 1 1 1 1 0 0 0 2 2 11	2 0 2 1 2 0 1 0 2 0 1 0 2 0 1 1 11	2 4 3 1 0 0 0 0 0 0 0 0 10	BS 0 0 1 0 2 0 0 0 0 0 0 0 3	BA 0 0 1 0 0 0 1 1 1 1 1	15 2 15 14 -9 10 13 -2 5 -3 12		1 st FG% 3PT% FT% 2 nd FG% 3PT% FT% GM FG% 3PT% FT%	13-31 4-9 7-8 11-22 2-6 15-24 24-53 6-15 22-32	41. 44. 87. 50. 33. 62. 45. 40. 68.
12 23 0 3 13 5 1 4 11 15 Tear	Matthew-Alexand Moncrieffe Braelen Bridges Terry Roberts Kario Cquendo Mardrez McBride Frank Anselem Justin Hill Justin Hill Justin Hill Jailyn Ingram m	G G G	31:21 18:43 29:45 30:56 17:04 20:04 14:32 09:04 19:52 08:39	M-A 3-5 2-8 8-16 6-10 1-2 2-3 1-2 0-1 1-3 0-3 24-53	M-A 0-0 1-4 3-5 0-1 0-0 1-2 0-0 1-1 0-2	M-A 3-4 0-0 9-12 2-2 0-0 0-4 5-6 0-0 3-4 0-0 22-32 from	OR 3 2 0 0 0 2 1 0 0 0 2 1 0 0 0 3 11	DR 6 2 0 4 0 3 2 3 5 1 2 28	TOT 9 4 0 4 0 5 3 3 5 1 5	PF 4 3 2 0 2 2 3 2 1 0 19	FD 3 0 8 2 0 3 2 0 2 0 2 0 20	9 4 26 17 2 4 8 0 6 0 0 76	3 1 2 1 1 1 1 1 0 0 0 2 2 11	2 0 2 1 2 0 1 0 2 0 1 1 0 2 0 1 1 11	2 4 3 1 0 0 0 0 0 0 0 0 0 0 0 0 0 0 0 0 0 0	BS 0 0 1 0 2 0 0 0 0 0 0 5 0 0 0 7 5	BA 0 0 1 0 0 0 1 1 1 1 1 1 1 1 1 1 1 1 5::N	15 2 15 14 -9 10 13 -2 5 -3 12		1 st FG% 3PT% FT% 2 nd FG% 3PT% FT% GM FG% 3PT% FT%	13-31 4-9 7-8 11-22 2-6 15-24 24-53 6-15 22-32	41. 44. 87. 50. 33. 62. 45. 40. 68.

	AUB	UGA	Points from	AUB	UGA	Period	by Pe	priod S	coring
Biggest lead	1 (1 st 4:12)	13 (2 nd 6:01)	Turnovers	11	10		1st	2nd	TOT
Best Scoring Run	11(1 st 6:08)	10(1 st 10:08)	Paint	28	36	-			
Lead Changes	,	2	Second Chance	19	17	AUB	30	34	64
Times Tied		1	Fast Breaks	4	10	UGA	37	39	76
Time with Lead	00:14	38:28	Bench	18	18	UGA	3/	39	76

GAME 15 | NO. 20 AUBURN 72, NO. 13 ARKANSAS 59

NC	ZAA.					c	A 01	rkar 107/23	ketbal 1888 Nevill 23 Me	at A	Aub	urn	inal			Offic	ials: To	arry Ogi	lesb	y, Steven A	Attend	me: 7:30 PM iration: 1:59 lance: 9,12 atrick Evans
Arkar	isas - 59		Re	cord: 12	2-3 (1-2	2)																
				FG	3P	FT	Re	bou	nds	Foi	uls	ΤР	AS	то	ст	Blo	ocks	+/-	Г	Shooti	ng By P	eriod
NO.	Name		Min	M-A	M-A	M-A	OR	DR	тот	PF	FD	11	AS	10	31	BS	BA	+/-	1	st FG%	8-24	33.3%
13	Jordan Walsh	F	32:01	2-10	0-3	2-4	4	6	10	4	З	6	2	2	0	1	2	-5		3PT%	1-6	16.7%
15	Makhi Mitchell	F	22:22	3-4	0-0	0-3	1	6	7	2	3	6	0	1	0	2	1	-5		FT%	8-17	47.1%
0	Anthony Black	G	30:11	5-11	0-3	13-16	3	4	7	4	7	23	4	4	1	1	0	-10	2'	nd FG%	11-32	34.4%
1	Ricky Council IV	G	36:05	5-15	2-6	2-2	1	1	2	1	1	14	1	3	0	1	1	-3		3PT%	1-10	10.0%
4	Davonte Davis	G	24:43	1-5	0-2	0-0	0	2	2	2	0	2	2	1	0	0	0	-6		FT%	11-15	73.3%
20	Kamani Johnson		19:55	0-2	0-0	1-2	3	2	5	3	2	1	0	0	2	0	2	-5	G	M FG%	19-56	33.9%
22	Makhel Mitchell		06:43	1-1	0-0	0-0	0	2	2	1	0	2	0	1	0	0	0	-8		3PT%	2-16	12.5%
5	Joseph Pinion		14:24	0-1	0-1	0-0	0	1	1	2	0	0	0	0	1	0	0	-15		FT%	19-32	59.4%
11	Jalen Graham		12:16	2-6	0-0	1-5	3	3	6	2	3	5	0	1	0	0	1	-4		Dead	Ball Reb	ounds: 8, 1
12	Barry Dunning Jr.		00:40	0-1	0-1	0-0	0	0	0	0	0	0	0	0	0	0	0	-2				
23	Derrian Ford		00:40	0-0	0-0	0-0	0	0	0	0	0	0	0	0	0	0	0	-2				
Tear	n						2	1	3			0		1								
	1-											59	9	14	4	5	7					
Tota Aubu	n - 72		Re	19-56 cord: 12			17	28	45	21		39		echn			/ ls::N	-13 ONE				
lubu	rn - 72			cord: 12	2-3 (2-1 3P) FT	Re	bou	inds	Fo	uls	TP		TO	ical	Fou	is::N				ng By P	
Aubu NO.	rn - 72 Name	F	Min	FG M-A	2-3 (2-1 3P M-A) FT M-A	Re	bou	Inds TOT	Fo PF	uls FD	тр	T AS	то	ical ST	Fou Ble BS	IS::N DCKS BA	ONE +/-	1'	st FG%	12-29	41.4%
NO.	rn - 72 Name Jaylin Williams	F	Min 20:22	FG M-A 2-4	2-3 (2-1 3P M-A 1-2) FT M-A 4-4	Re OR	bou DR 0	Inds TOT	Fo PF 3	uls FD 4	TP 9	T (AS 2	то 0	ical ST 0	Fou Blo BS	IS::N DCKS BA 0	ONE +/- 11	1*			
NO. 2 4	rn - 72 Name Jaylin Williams Johni Broome	F	Min 20:22 29:58	FG M-A 2-4 5-12	2-3 (2-1 3P M-A 1-2 0-1) FT M-A	Re or 1	bou DR 0 9	Inds TOT	Fo PF 3 3	uls FD 4 2	TP 9	AS	то	ST 0 1	Fou Blo BS 1 6	Is::N bcks BA 0 2	+/- 11 14	Ĺ	st FG% 3PT% FT%	12-29 5-12 7-9	41.4% 41.7% 77.8%
NO.	rn - 72 Name Jaylin Williams		Min 20:22	FG M-A 2-4	2-3 (2-1 3P M-A 1-2) FT M-A 4-4 0-1	Re OR	bou DR 0	inds тот 1 10	Fo PF 3	uls FD 4	TP 9	T (AS 2	TO 0 2	ical ST 0	Fou Blo BS	IS::N DCKS BA 0	ONE +/- 11	Ĺ	st FG% 3PT% FT%	12-29 5-12 7-9 12-26	41.4% 41.7% 77.8% 46.2%
NO. 2 4 5	nn - 72 Name Jaylin Williams Johni Broome Chris Moore	F	Min 20:22 29:58 21:11	FG M-A 2-4 5-12 1-2	2-3 (2-1 3P M-A 1-2 0-1 0-0	FT M-A 4-4 0-1 0-0	Re or 1 2	bou DR 0 9 2	Inds TOT 1 10 4	Fo PF 3 3 4	uls FD 4 2 2	TP 9 10 2	AS 2 2 0	TO 0 2 1	0 1 0	Bla BS 1 6 0	Is::N BA 0 2 0	+/- 11 14 10	Ĺ	st FG% 3PT% FT%	12-29 5-12 7-9	41.4% 41.7% 77.8%
NO. 2 4 5 1	nn - 72 Name Jaylin Williams Johni Broome Chris Moore Wendell Green Jr.	F F G	Min 20:22 29:58 21:11 28:38	FG M-A 2-4 5-12 1-2 5-8	2-3 (2-1 3P M-A 1-2 0-1 0-0 2-4	FT M-A 4-4 0-1 0-0 7-9	Re or 1 2 0	bou DR 0 9 2 3	1 10 4 3	Fo PF 3 3 4 1	uls FD 4 2 2 7	TP 9 10 2 19	AS 2 2 0 5	0 2 1 3	0 1 3	Bio BS 1 6 0	DCks BA 0 2 0 1	+/- 11 14 10 15	2 ^r	st FG% 3PT% FT% nd FG% 3PT%	12-29 5-12 7-9 12-26 2-9	41.4% 41.7% 77.8% 46.2% 22.2%
NO. 2 4 5 1 12	nn - 72 Name Jaylin Williams Johni Broome Chris Moore Wendell Green Jr. Zep Jasper	F F G	Min 20:22 29:58 21:11 28:38 20:05	FG M-A 2-4 5-12 1-2 5-8 2-5	2-3 (2-1 3P M-A 1-2 0-1 0-0 2-4 0-2	FT M-A 4-4 0-1 0-0 7-9 1-2	Re OR 1 2 0 0	DR 0 9 2 3 1	1 10 4 3 1	Fo PF 3 3 4 1 4	uls FD 4 2 7 1	TP 9 10 2 19 5	AS 2 2 0 5 1	0 2 1 3 0	ST 0 1 0 3 1	Fou Bla BS 1 6 0 0 0	Docks BA 0 2 0 1 0	+/- 11 14 10 15 2	2 ^r	t FG% 3PT% FT% GM FG% 3PT% FT%	12-29 5-12 7-9 12-26 2-9 10-13	41.4% 41.7% 77.8% 46.2% 22.2% 76.9%
NO. 2 4 5 1 12 0	rn - 72 Name Jaylin Williams Johni Broome Chris Moore Wendell Green Jr. Zep Jasper K.D. Johnson	F F G	Min 20:22 29:58 21:11 28:38 20:05 19:55	FG M-A 2-4 5-12 1-2 5-8 2-5 2-10	2-3 (2-1 3P M-A 1-2 0-1 0-0 2-4 0-2 0-4	FT M-A 4-4 0-1 0-0 7-9 1-2 0-0	Re OR 1 2 0 0 1	DR 0 9 2 3 1	1 10 4 3 1 2	Fo PF 3 4 1 4 1	uls FD 4 2 7 1 2	9 10 2 19 5 4	AS 2 2 0 5 1	TO 2 1 3 0 0	ST 0 1 0 3 1	Bio BS 1 6 0 0 0 0	Docks BA 0 2 0 1 0 1	+/- 11 14 10 15 2 11	2 ^r	** FG% 3PT% FT% *********************************	12-29 5-12 7-9 12-26 2-9 10-13 24-55	41.4% 41.7% 77.8% 46.2% 22.2% 76.9% 43.6%
NO. 2 4 5 1 12 0 22	n - 72 Jaylin Williams Johni Broome Chris Moore Wendell Green Jr. Zep Jasper K.D. Johnson Allen Flanigan	F F G	Min 20:22 29:58 21:11 28:38 20:05 19:55 32:24	FG M-A 2-4 5-12 1-2 5-8 2-5 2-10 5-9	2-3 (2-1 3P M-A 1-2 0-1 0-0 2-4 0-2 0-4 3-6	FT M-A 4-4 0-1 0-0 7-9 1-2 0-0 5-6	Re OR 1 2 0 1 1 1 2 0 1 1 1 1 2 0 1 1 1 2 0 1 1 1 2 0 1 1 1 2 0 1 1 1 1 1 2 0 1 1 1 1 1 1 1 1 1 1 1 1 1	bou DR 0 9 2 3 1 1 7	1 10 4 3 1 2 8	Fo PF 3 3 4 1 4 1 0	uls FD 4 2 7 1 2 3	TP 9 10 2 19 5 4 18	AS 2 2 0 5 1 1 2	TO 0 2 1 3 0 0 1	ST 0 1 0 3 1 1 2	Bio B S 1 6 0 0 0 0 0 0	DCks BA 0 2 0 1 0 1 0	+/- 11 14 10 15 2 11 3	2 ^r	** FG% 3PT% FT% and FG% 3PT% FT% 3PT% FT%	12-29 5-12 7-9 12-26 2-9 10-13 24-55 7-21 17-22	41.4% 41.7% 77.8% 46.2% 22.2% 76.9% 43.6% 33.3%
NO. 2 4 5 1 12 0 22 44	m - 72 Name Jaylin Williams Johni Broome Chris Moore Wendell Green Jr. Zep Jasper K.D. Johnson Allen Flanigan Dylan Cardwell	F F G	Min 20:22 29:58 21:11 28:38 20:05 19:55 32:24 10:02	FG M-A 2-4 5-12 1-2 5-8 2-5 2-10 5-9 1-1	2-3 (2-1 3P M-A 1-2 0-1 0-0 2-4 0-2 0-4 3-6 0-0) FT M-A 4-4 0-1 0-0 7-9 1-2 0-0 5-6 0-0	Re OR 1 1 2 0 0 1 1 1 1	bou DR 0 9 2 3 1 1 7 0	1 10 4 3 1 2 8 1	Fo PF 3 3 4 1 4 1 0 2	uls FD 4 2 7 1 2 3 0	TP 9 10 2 19 5 4 18 2	AS 2 2 0 5 1 1 2 0	TO 2 1 3 0 0 1 0	ST 0 1 0 3 1 1 2 0	Blue BS 1 6 0 0 0 0 0 0 0 0	DCks BA 0 2 0 1 0 1 0 1 0 0	+/- 11 14 10 15 2 11 3 -1	2 ^r	** FG% 3PT% FT% and FG% 3PT% FT% 3PT% FT%	12-29 5-12 7-9 12-26 2-9 10-13 24-55 7-21 17-22	41.4% 41.7% 77.8% 46.2% 22.2% 76.9% 43.6% 33.3% 77.3%
NO. 2 4 5 1 12 0 22 44 21	m - 72 Name Jaylin Wiliams Johni Broome Chris Moore Wendell Green Jr. Zep Jasper K.D. Johnson Allen Flanigan Dylan Cardwell Yohan Traore Tre Donaldson	F F G	Min 20:22 29:58 21:11 28:38 20:05 19:55 32:24 10:02 06:03	Cord: 12 FG M-A 2-4 5-12 1-2 5-8 2-5 2-10 5-9 1-1 0-1	2-3 (2-1 3P M-A 1-2 0-1 0-0 2-4 0-2 0-4 3-6 0-0 0-1) FT M-A 4-4 0-1 0-0 7-9 1-2 0-0 5-6 0-0 0-0 0-0	Re OR 1 1 2 0 0 1 1 1 1 0	bou DR 0 9 2 3 1 1 7 0 0	1 10 4 3 1 2 8 1 0	Fo PF 3 3 4 1 4 1 0 2 1	uls FD 4 2 7 1 2 3 0 0	TP 9 10 2 19 5 4 18 2 0	AS 2 2 0 5 1 1 2 0 0 0	TO 2 1 3 0 1 0 1 0	ST 0 1 0 3 1 1 2 0 0	Bi BS 1 6 0 0 0 0 0 0 0 0 0 0	DCks BA 0 2 0 1 0 1 0 0 0 0 0	+/- 11 14 10 15 2 11 3 -1 2	2 ^r	** FG% 3PT% FT% and FG% 3PT% FT% 3PT% FT%	12-29 5-12 7-9 12-26 2-9 10-13 24-55 7-21 17-22	41.4% 41.7% 77.8% 46.2% 22.2% 76.9% 43.6% 33.3% 77.3%
Aubu 2 4 5 1 12 0 22 44 21 3	m - 72 Name Jaylin Williams Johni Broome Chris Moore Wendell Green Jr. Zep Jasper K.D. Johnson Allen Flanigan Dylan Cardwell Yohan Traore Tre Donaldson n	F F G	Min 20:22 29:58 21:11 28:38 20:05 19:55 32:24 10:02 06:03	Cord: 12 FG M-A 2-4 5-12 1-2 5-8 2-5 2-10 5-9 1-1 0-1	2-3 (2-1 3P M-A 1-2 0-1 0-0 2-4 0-2 0-4 3-6 0-0 0-1) FT M-A 4-4 0-1 0-0 7-9 1-2 0-0 5-6 0-0 0-0 0-0	Re OR 1 1 2 0 0 1 1 1 0 0 0 1 1 0 0 0 0 1 1 1 0 0 0 0 1 1 1 0 0 0 0 0 0 0 0 0 0 0 0 0	bou DR 0 9 2 3 1 1 7 0 0 0 0	nds TOT 1 10 4 3 1 2 8 1 0 0 0	Fo PF 3 3 4 1 4 1 0 2 1	uls FD 4 2 7 1 2 3 0 0	TP 9 10 2 19 5 4 18 2 0 3	AS 2 2 0 5 1 1 2 0 0 0	TO 2 1 3 0 1 0 1 0 1 0	ST 0 1 0 3 1 1 2 0 0	Bi BS 1 6 0 0 0 0 0 0 0 0 0 0	DCks BA 0 2 0 1 0 1 0 0 0 0 0	+/- 11 14 10 15 2 11 3 -1 2	2 ^r	** FG% 3PT% FT% and FG% 3PT% FT% 3PT% FT%	12-29 5-12 7-9 12-26 2-9 10-13 24-55 7-21 17-22	41.4% 41.7% 77.8% 46.2% 22.2% 76.9% 43.6% 33.3% 77.3%
Aubu 2 4 5 1 12 0 22 44 21 3 Tear	m - 72 Name Jaylin Williams Johni Broome Chris Moore Wendell Green Jr. Zep Jasper K.D. Johnson Allen Flanigan Dylan Cardwell Yohan Traore Tre Donaldson n	F F G	Min 20:22 29:58 21:11 28:38 20:05 19:55 32:24 10:02 06:03	FG M-A 2-4 5-12 1-2 5-8 2-5 2-10 5-9 1-1 0-1 1-3	2-3 (2-1 3P M-A 1-2 0-1 0-0 2-4 0-2 0-4 3-6 0-0 0-1 1-1) FT M-A 4-4 0-1 0-0 7-9 1-2 0-0 5-6 0-0 0-0 0-0 0-0	Re OR 1 1 2 0 1 1 1 1 0 0 0 0 0 0 0 0 0 0 0 0 0	bou DR 0 9 2 3 1 1 7 7 0 0 0 0 2	nds TOT 1 10 4 3 1 2 8 1 0 0 2	Fo PF 3 3 4 1 4 1 0 2 1 1	UIS FD 4 2 2 7 1 2 3 0 0 0 0 0	TP 9 10 2 19 5 4 18 2 0 3 0 72	AS 2 2 2 0 5 1 1 2 0 0 0 0 0 1 3	TO 0 2 1 3 0 0 1 0 1 0 0 8	ST 0 1 0 3 1 1 2 0 0 0 0 8	Fou Bla BS 1 6 0 0 0 0 0 0 0 0 0 0 7	Jis::N ocks BA 0 2 0 1 0 1 0 1 0 1 0 1 0 1 0 1	+/- 111 14 10 15 2 111 3 -1 2 -2 13	2 ^r	** FG% 3PT% FT% and FG% 3PT% FT% 3PT% FT%	12-29 5-12 7-9 12-26 2-9 10-13 24-55 7-21 17-22	41.4% 41.7% 77.8% 46.2% 22.2% 76.9% 43.6% 33.3% 77.3%
NO. 2 4 5 1 12 0 22 44 21 3 Tear Tota	m - 72 Name Johni Broome Chris Moore Wandell Green Jr. Zep Jasper K.D. Johnson Allen Flanigan Dylan Cardwell Yohan Traore Tre Dnadson n Is AR	F G G	Min 20:22 29:58 21:11 28:38 20:05 19:55 32:24 10:02 06:03 11:22	Cord: 12 FG M-A 2-4 5-12 1-2 5-8 2-5 2-10 5-9 1-1 0-1 1-3 24-55 8	2-3 (2-1 3P M-A 1-2 0-1 0-0 2-4 0-2 0-4 3-6 0-0 0-1 1-1 7-21) FT M-A 4-4 0-1 0-0 7-9 1-2 0-0 5-6 0-0 0-0 0-0 0-0	Re OR 1 1 2 0 0 1 1 1 0 0 0 7	bou DR 0 9 2 3 1 1 7 0 0 0 2 25	Inds TOT 1 10 4 3 1 2 8 1 0 0 2 32	Fo PF 3 3 4 1 4 1 0 2 1 1	uls FD 4 2 7 1 2 3 0 0 0 0 21	TP 9 10 2 19 5 4 18 2 0 3 0 72	AS 2 2 0 5 1 1 2 0 0 0 0 1 1 3 iical	TO 2 1 3 0 0 1 0 1 0 0 8 8 Foul	ST 0 1 0 3 1 1 2 0 0 0 0 8 8 8	Bl BS 1 6 0 0 0 0 0 0 0 0 0 7 7	Is::N Docks BA 0 2 0 1 0 1 0 0 1 0 0 1 0 1 0 0 1 0 0 1 0 0 1 0 0 1	+/- 111 14 10 15 2 111 3 -1 2 -2 13	2 ^r	** FG% 3PT% FT% and FG% 3PT% FT% 3PT% FT%	12-29 5-12 7-9 12-26 2-9 10-13 24-55 7-21 17-22	41.4% 41.7% 77.8% 46.2% 22.2% 76.9% 43.6% 33.3% 77.3%
NO. 2 4 5 1 12 0 22 44 21 3 Tear Tota	m - 72 Name Johni Broome Chris Moore Wendel Green Jr. Zep Jaspër K.D. Johnson Allen Flanigan Dylan Cardwell Yohan Traore Tre Donaldson n	F G G	Min 20:22 29:58 21:11 28:38 20:05 19:55 32:24 10:02 06:03 11:22	Cord: 12 FG M-A 2-4 5-12 1-2 5-8 2-5 2-10 5-9 1-1 0-1 1-3 24-55 8	2-3 (2-1 3P M-A 1-2 0-1 0-0 2-4 0-2 0-4 3-6 0-0 0-1 1-1 7-21 Poin	FT M-A 4-4 0-1 0-0 7-9 1-2 0-0 5-6 0-0 0-0 0-0 17-22	Re OR 1 1 2 0 0 1 1 1 0 0 0 7	bou DR 0 9 2 3 1 1 7 0 0 0 2 25	Inds TOT 1 10 4 3 1 2 8 1 0 0 2 32 RK A	Fo PF 3 3 4 1 4 1 0 2 1 1 20	uls FD 4 2 7 1 2 3 0 0 0 0 21	TP 9 10 2 19 5 4 18 2 0 3 0 72	AS 2 2 0 5 1 1 2 0 0 0 0 0 1 3 13 13 13	TO 2 1 3 0 1 0 1 0 1 0 8 Foul	ST 0 1 0 3 1 1 2 0 0 0 0 8 8 8 8 8 8 8 8 8 8 8 8 8 8 8	Bid BS 1 6 0 0 0 0 0 0 0 0 0 0 0 0 0	Is::N BA 0 2 0 1 0 1 0 1 0 1 0 1 0 1 0 1 0 1 0 1 0 1 0 1 0 1 0 1 0 1 0 1 1 0 1 1 0 1 1 0 1 1 1 1 1 1 1 1 1 1 1 1 1	+/- 111 14 10 15 2 111 3 -1 2 -2 13	2 ^r	** FG% 3PT% FT% and FG% 3PT% FT% 3PT% FT%	12-29 5-12 7-9 12-26 2-9 10-13 24-55 7-21 17-22	41.4% 41.7% 77.8% 46.2% 22.2% 76.9% 43.6% 33.3% 77.3%
Aubu 2 4 5 1 12 0 22 44 21 3 Tear Tota Bigg	m - 72 Name Johni Broome Chris Moore Wandell Green Jr. Zep Jasper K.D. Johnson Allen Flanigan Dylan Cardwell Yohan Traore Tre Dnadson n Is AR	F G G K 0:00) 1	Min 20:22 29:58 21:11 28:38 20:05 19:55 32:24 10:02 06:03 11:22	Cord: 12 FG MA 2-4 5-12 1-2 5-8 2-5 2-10 5-9 1-1 1-3 24-55 24-55 3 7.7:26)	2-3 (2-1 3P M-A 1-2 0-1 0-0 2-4 0-2 0-4 3-6 0-0 0-1 1-1 7-21 Poin) FT M-A 4-4 0-1 0-0 7-9 1-2 0-0 5-6 0-0 0-0 0-0 17-22 ts from overs	Re OR 1 1 2 0 0 1 1 1 0 0 0 7	bou DR 0 9 2 3 1 1 7 0 0 0 2 25 25	Inds TOT 1 10 4 3 1 2 8 1 0 0 2 32 RK A 3	Fo PF 3 3 4 1 4 1 1 2 1 1 1 20	UIS FD 4 2 2 7 1 2 3 0 0 0 0 21 Te	TP 9 10 2 19 5 4 18 2 0 3 0 72 echr	AS 2 2 0 5 1 1 2 0 0 0 0 0 1 3 1 3 1 1 2 0 0 0 0 1 3 1 1 2 1 1 2 0 5 1 1 1 2 0 5 1 1 1 2 0 5 1 1 1 2 0 5 1 1 1 1 2 0 5 1 1 1 1 2 1 1 1 1 1 1 1 1 1 1 1 1 1 1	TO 2 1 3 0 0 1 0 1 0 1 0 8 Foul St 2	ST 0 1 0 3 1 1 2 0 0 0 0 8 8 8 8 8 8 8 8 8 8 8 8 8 8 8	Fou Bla BS 1 6 0 0 0 0 0 0 0 0 0 0 0 0 0	Js:::N Docks BA 0 2 0 1 0 1 0 1 0 1 0 1 0 1 0 1 0 0 1 0 <td< td=""><td>+/- 111 14 10 15 2 111 3 -1 2 -2 13</td><td>2^r</td><td>** FG% 3PT% FT% and FG% 3PT% FT% 3PT% FT%</td><td>12-29 5-12 7-9 12-26 2-9 10-13 24-55 7-21 17-22</td><td>41.4% 41.7% 77.8% 46.2% 22.2% 76.9% 43.6% 33.3% 77.3%</td></td<>	+/- 111 14 10 15 2 111 3 -1 2 -2 13	2 ^r	** FG% 3PT% FT% and FG% 3PT% FT% 3PT% FT%	12-29 5-12 7-9 12-26 2-9 10-13 24-55 7-21 17-22	41.4% 41.7% 77.8% 46.2% 22.2% 76.9% 43.6% 33.3% 77.3%
NO. 2 4 5 1 22 44 21 3 Tear Bigg Best	m - 72 Name John Broome Chris Moore Wendel Green Jr. Zop Jasper K.D. Johnson Allen Flangan Dylan Cardwell Yohan Trave Tre Donaldson n Is Setted 0 (1 ^{eff} 2	F G G K 0:00) 1	Min 20:22 29:58 21:11 28:38 20:05 19:55 32:24 10:02 06:03 11:22 06:03 11:22 5 (2 nd 1 6(1 st 10	Cord: 12 FG MA 2-4 5-12 1-2 5-8 2-5 2-10 5-9 1-1 1-3 24-55 24-55 3 7.7:26)	2-3 (2-11 3P M-A 1-2 0-1 0-0 2-4 0-2 0-4 3-6 0-0 0-1 1-1 7-21 Poin Turn Pain) FT M-A 4-4 0-1 0-0 7-9 1-2 0-0 5-6 0-0 0-0 0-0 17-22 ts from overs	Re OR 1 1 2 0 0 1 1 1 0 0 0 7 1 1 1 0 0 0 7	bou DR 0 9 2 3 1 1 7 0 0 0 2 25 AF 6 3	Inds TOT 1 10 4 3 1 2 8 1 0 0 2 32 RK A 5 2	Fo PF 3 3 4 1 4 1 4 1 0 2 1 1 1 20	UIS FD 4 2 2 7 1 2 3 0 0 0 0 21 Te	TP 9 10 2 19 5 4 18 2 0 3 0 72	AS 2 2 0 5 1 1 2 0 0 0 0 0 1 3 1 3 1 1 2 0 0 0 0 1 3 1 1 2 1 1 2 0 5 1 1 1 2 0 5 1 1 1 2 0 5 1 1 1 2 0 5 1 1 1 1 2 0 5 1 1 1 1 2 1 1 1 1 1 1 1 1 1 1 1 1 1 1	TO 2 1 3 0 0 1 0 1 0 1 0 8 Foul St 2	ST 0 1 0 3 1 1 2 0 0 0 0 8 8 8 8 8 8 8 8 8 8 8 8 8 8 8	Bid BS 1 6 0 0 0 0 0 0 0 0 0 0 0 0 0	Js:::N Docks BA 0 2 0 1 0 1 0 1 0 1 0 1 0 1 0 1 0 0 1 0 <td< td=""><td>+/- 111 14 10 15 2 111 3 -1 2 -2 13</td><td>2^r</td><td>** FG% 3PT% FT% and FG% 3PT% FT% 3PT% FT%</td><td>12-29 5-12 7-9 12-26 2-9 10-13 24-55 7-21 17-22</td><td>41.4% 41.7% 77.8% 46.2% 22.2% 76.9% 43.6% 33.3% 77.3%</td></td<>	+/- 111 14 10 15 2 111 3 -1 2 -2 13	2 ^r	** FG% 3PT% FT% and FG% 3PT% FT% 3PT% FT%	12-29 5-12 7-9 12-26 2-9 10-13 24-55 7-21 17-22	41.4% 41.7% 77.8% 46.2% 22.2% 76.9% 43.6% 33.3% 77.3%
NO. 2 4 5 1 22 44 21 3 Tear Bigg Best	m - 72 Name John Broome Chris Moore Wendel Green Jr. Zep Jaspir KD, Johnson Allen Flanigan Dylan Cardwell Yohan Tracre Tre Donaldson n Is est lead 0 (1 ^{11/2} Scoring Run 5(1 ^{41/2}	F G G S (0:00) 1 3:56)	Min 20:22 29:58 21:11 28:38 20:05 32:24 10:02 06:03 11:22 AUI 5 (2 nd 1 6(1 st 10)	Cord: 12 FG MA 2-4 5-12 1-2 5-8 2-5 2-10 5-9 1-1 1-3 24-55 24-55 3 7.7:26)	2-3 (2-1 3P M-A 1-2 0-1 0-0 2-4 0-2 0-4 3-6 0-0 0-1 1-1 7-21 Poin Turn Pain Secc) FT M-A 4-4 0-1 0-0 7-9 1-2 0-0 5-6 0-0 0-0 0-0 17-22 ts from overs t	Re OR 1 1 2 0 0 1 1 1 0 0 0 7 1 1 0 0 0 7 1 1 1 0 0 0 0 1 1 1 1 1 1 1 0 0 0 1 1 1 1 1 1 1 1 1 1 1 1 1	bou DR 0 9 2 3 1 1 7 0 0 0 2 25 AF 6 3	Inds TOT 1 10 4 3 1 2 8 1 0 2 32 32 32 32 33	Fo PF 3 3 4 1 4 1 2 1 1 2 2 1 1 2 0 2 2 5 32	uls FD 4 2 2 7 1 2 3 0 0 0 0 21	TP 9 10 2 19 5 4 18 2 0 3 0 72 echr	AS 2 2 0 5 1 1 2 0 0 0 0 0 1 3 1 3 1 1 2 0 0 0 0 1 3 1 1 2 1 1 2 0 5 1 1 1 2 0 5 1 1 1 2 0 5 1 1 1 2 0 5 1 1 1 1 2 0 5 1 1 1 1 2 1 1 1 1 1 1 1 1 1 1 1 1 1 1	TO 0 2 1 3 0 0 1 0 1 0 8 Foul St 2 5	ST 0 1 0 3 1 1 2 0 0 0 0 8 8 8 8 8 8 8 8 8 8 8 8 8 8 8	Fou Bla BS 1 6 0 0 0 0 0 0 0 0 0 0 0 0 0	Js::N Docks BA 0 2 0 1 0 1 0 1 0 1 0 1 0 1 0 1 0 1 0 0 1 0 0 1 0 1 0 0 0 0 0 0 1 0 1 0 0 0 1 1 1 1 1 1 1 1 1 1 1 1 <tr tr=""></tr>	+/- 111 14 10 15 2 111 3 -1 2 -2 13	2 ^r	** FG% 3PT% FT% and FG% 3PT% FT% 3PT% FT%	12-29 5-12 7-9 12-26 2-9 10-13 24-55 7-21 17-22	41.4% 41.7% 77.8% 46.2% 22.2% 76.9% 43.6% 33.3% 77.3%

GAME 16 | NO. 21 AUBURN 82, OLE MISS 73

N	CAA				01/10/2	O 3 The San	A dy an	ubu Id Joh	ketbal Jrn a In Blaci 23 Mer	t Ol k Pav	e N	liss at Ole		Dxforc	l, Mis:	£.	Of	icials:	Joe L	indsay, Pa	Game Du Attend	me: 8:00 F iration: 2: lance: 5,9 Byron Jarr
۱ubu	Jm - 82		Re	cord: 13	-3 (3-1)																
				FG	3P	FT			Inds	Fo		TP	AS	то	ST		cks	+/-			ng By Pe	
	. Name		Min	M-A	M-A	M-A			TOT		FD		-	-	-	BS	BA		151	FG%	13-33	39.49
2	Jaylin William		30:42	5-8	0-2	2-3	1	2	3	3	3	12	5	3	2	0	0	0		3PT%	1-8	12.5%
4	Johni Broome		30:08	8-13	0-0	3-4	3	8	11	4	3	19	3	1	1	1	2	3		FT%	7-8	87.59
5	Chris Moore	F	02:24	0-1	0-0	0-0	0	0	0	1	0	0	0	0	1	0	1	-4	2 ⁿ	d FG%	17-28	60.79
1	Wendell Gree		32:32	5-15	2-5	11-11	2	3	5	0	8	23	7	2	3	0	2	4		3PT%	3-6	50.09
12		G	19:40	1-2	1-2	0-0	0	1	1	3	0	3	1	1	0	0	0	8		FT%	11-14	78.69
22		I	34:06	6-12	1-3	2-2	0	5	5	1	1	15	2	0	0	0	2	11	GN	/ FG%	30-61	49.2%
0	K.D. Johnson		20:20	2-5	0-1	0-2	0	1	1	2	1	4	1	0	1	0	0	1		3PT%	4-14	28.6%
3	Tre Donaldsor		07:28	0-0	0-0	0-0	0	0	0	1	1	0	0	0	0	0	0	5		FT%	18-22	81.89
44	Dylan Cardwe	əll	09:52	2-3	0-0	0-0	1	3	4	0	0	4	0	1	0	0	1	6		Dead	Ball Rebo	ounds: 1,
21	Yohan Traore		09:18	1-2	0-1	0-0	0	0	0	1	0	2	0	1	0	0	0	9				
24	Lior Berman		03:30	0-0	0-0	0-0	0	0	0	1	0	0	0	0	0	0	0	2				
Tea	m						5	3	8			0		1								
Tota	als			30-61	4-14	18-22	12	26	38	17	17	82	19	10	8	1	8	9				
													Те	chn	ical	Foul	s::N	ONE				
)le I	Miss - 73		Re	cord: 8- FG	8 (0-4) 3P	FT	Re	bou	inds	Fo	uls	70		-			s::N	_	Г	Shooti	ng By Pe	eriod
	Miss - 73 . Name		Re Min			FT M-A	Re		Inds TOT	Fo	uls FD	ТР	Te AS	-	st		-	-/+	1 ⁵¹	Shooti	ng By Pe 12-31	
		F	Min 20:10	FG M-A 3-5	3P M-A 0-0	M-A 0-0	OR 1	DR 2		PF 0		6	AS 2	-		Blo	BA 0	*/- 3	1 ⁵¹			38.79
ΝΟ	. Name		Min	FG M-A	3P M-A	M-A	OR	DR	тот	PF	FD		AS	то	ST	Blo	ICKS BA	+/-	1 ⁵¹	FG%	12-31	38.79 30.89
NO 3 4 10	. Name Myles Burns Jaemyn Brake Theo Akwuba	efield F	Min 20:10 32:08 25:47	FG M-A 3-5 4-9 1-3	3P M-A 0-0 2-5 0-0	M-A 0-0 2-2 0-2	0R 1 0	DR 2 4 3	тот 3 4 4	PF 0 2 4	FD 3	6 12 2	AS 2 3 0	TO 2 1	ST 2 1 0	Blc BS 1 1 5	BA 0 0 0	+/- 3 -6 -9	Ĺ	FG% 3PT%	12-31 4-13	38.79 30.89 1009
NO 3 4	Name Myles Burns Jaemyn Brake Theo Akwuba TJ Caldwell	efield F F G	Min 20:10 32:08 25:47 22:40	FG M-A 3-5 4-9 1-3 1-4	3P M-A 0-0 2-5 0-0 0-2	M-A 0-0 2-2 0-2 0-0	0R 1 0	DR 2 4 3 1	тот 3 4 4 1	PF 0 2 4 3	FD 3 1 1 0	6 12 2 2	AS 2 3 0	TO	2 1 2 2	Blc BS 1 1 5 0	BA 0 0 0 0	+/- 3 -6 -9 -3	Ĺ	FG% 3PT% FT%	12-31 4-13 7-7	38.79 30.89 1009 50.09
NO 3 4 10 2 11	. Name Myles Burns Jaemyn Brake Theo Akwuba TJ Caldwell Matthew Murr	efield F F G	Min 20:10 32:08 25:47 22:40 38:52	FG M-A 3-5 4-9 1-3 1-4 7-16	3P M-A 0-0 2-5 0-0 0-2 2-8	M-A 0-0 2-2 0-2 0-0 8-8	OR 1 0 1 0	DR 2 4 3 1 5	тот 3 4 4 1 6	PF 0 2 4 3 0	FD 3 1 1 0 8	6 12 2 2 24	AS 2 3 0 1 4	TO 2 1 1 1 1	2 1 0 2 0	Blc BS 1 1 5 0 0	0 0 0 0 0 0	+/- 3 -6 -9 -3 -9	Ĺ	FG% 3PT% FT% FG%	12-31 4-13 7-7 12-24	38.79 30.89 1009 50.09 41.79
NO 3 4 10 2 11 12	. Name Myles Burns Jaemyn Brake Theo Akwuba TJ Caldwell Matthew Murr Malique Ewin	efield F F G rell G	Min 20:10 32:08 25:47 22:40 38:52 10:13	FG M-A 3-5 4-9 1-3 1-4 7-16 0-1	3P M-A 0-0 2-5 0-0 0-2 2-8 0-0	M-A 0-0 2-2 0-2 0-0 8-8 2-2	OR 1 0 1 0 1 1	DR 2 4 3 1 5 2	TOT 3 4 4 1 6 3	PF 0 2 4 3 0 0	FD 3 1 1 0 8 1	6 12 2 2 24 2	AS 2 3 0 1 4 0	TO 2 1 1 1 1 1 0	2 1 0 2 0	Blc BS 1 1 5 0 0 0	BA 0 0 0 0 0 0 0	+/- 3 -6 -9 -3 -9 0	2 ⁿ	FG% 3PT% FT% d FG% 3PT% FT% M FG%	12-31 4-13 7-7 12-24 5-12	38.79 30.89 1009 50.09 41.79 81.89
NO 3 4 10 2 11	Name Myles Burns Jaemyn Brake Theo Akwuba TJ Caldwell Matthew Murr Malique Ewin Amaree Abrar	efield F F G rell G	Min 20:10 32:08 25:47 22:40 38:52 10:13 12:04	FG M-A 3-5 4-9 1-3 1-4 7-16 0-1 2-5	3P M-A 0-0 2-5 0-0 0-2 2-8	M-A 0-0 2-2 0-2 0-0 8-8	OR 1 0 1 0	DR 2 4 3 1 5 2 3	тот 3 4 4 1 6	PF 0 2 4 3 0 0 4	FD 3 1 1 0 8	6 12 2 24 2 5	AS 2 3 0 1 4 0 1	TO 2 1 1 1 1 2 2	2 1 0 2 0	Blc BS 1 1 5 0 0 0 1	0 0 0 0 0 0 0 0 0 0	+/- 3 -6 -9 -3 -9 -3 -9 0 -8	2 ⁿ	FG% 3PT% FT% FG% 3PT% FT%	12-31 4-13 7-7 12-24 5-12 9-11	38.7% 30.8% 100% 50.0% 41.7% 81.8% 43.6%
NO 3 4 10 2 11 12	. Name Myles Burns Jaemyn Brake Theo Akwuba TJ Caldwell Matthew Murr Malique Ewin Amaree Abrar Robert Allen	efield F F G rell G	Min 20:10 32:08 25:47 22:40 38:52 10:13 12:04 08:30	FG M-A 3-5 4-9 1-3 1-4 7-16 0-1 2-5 1-2	3P M-A 0-0 2-5 0-0 0-2 2-8 0-0 1-3 0-0	M-A 0-0 2-2 0-2 0-0 8-8 2-2 0-0 0-0 0-0	OR 1 0 1 0 1 1 0 1 1 0 1 1 0 1 1 0 1 1 0 1 1 0 1 0 1 1 1 0 1 1 1 1 1 1 1 1 1 1 1 1 1	DR 2 4 3 1 5 2 3 0	TOT 3 4 4 1 6 3 3 3 1	PF 0 2 4 3 0 0 4 1	FD 3 1 1 0 8 1	6 12 2 24 2 5 2	AS 2 3 0 1 4 0 1 2	TO 2 1 1 1 1 2 0 2 0	ST 2 1 0 2 0 0 1 0	Blc BS 1 1 5 0 0 0 1 0	0 0 0 0 0 0 0 0 0 0 1	+/- 3 -6 -9 -3 -9 -3 -9 0 -8 -2	2 ⁿ	FG% 3PT% FT% d FG% 3PT% FT% M FG%	12-31 4-13 7-7 12-24 5-12 9-11 24-55	38.7% 30.8% 100% 50.0% 41.7% 81.8% 43.6% 36.0%
NO 3 4 10 2 11 12 1 21 24	Name Myles Burns Jaemyn Brakk Theo Akwuba TJ Caldwell Matthew Murr Malique Ewin Amaree Abrar Robert Allen Daeshun Ruff	efield F F G vell G n	Min 20:10 32:08 25:47 22:40 38:52 10:13 12:04 08:30 10:39	FG M-A 3-5 4-9 1-3 1-4 7-16 0-1 2-5 1-2 1-2 1-4	3P M-A 0-0 2-5 0-0 0-2 2-8 0-0 1-3 0-0 1-3	M-A 0-0 2-2 0-2 0-0 8-8 2-2 0-0 0-0 0-0 2-2	OR 1 0 0 0 0 0 1 0 1 0 1 0 0 0 1 0 1 0 0 0 0 0 0 0 0 0 0 0 0 0	DR 2 4 3 1 5 2 3 0 0	TOT 3 4 4 1 6 3 3 1 0	PF 0 2 4 3 0 0 4 1 2	FD 3 1 1 0 8 1 0 0 1 0	6 12 2 24 2 5 2 5	AS 2 3 0 1 4 0 1 2 0	TO 2 1 1 1 1 2 0 2 0 2	ST 2 1 0 2 0 0 1 0 0	Blc BS 1 1 5 0 0 0 0 1 0 0 0	0 0 0 0 0 0 0 0 0 0 0 0 0 0 0 0 0 0 0	+/- 3 -6 -9 -3 -9 -3 -9 -9 -8 -2 -9	2 ⁿ	FG% 3PT% FT% d FG% 3PT% FT% 3PT% FT%	12-31 4-13 7-7 12-24 5-12 9-11 24-55 9-25	38.7% 30.8% 100% 50.0% 41.7% 81.8% 43.6% 36.0% 88.9%
NO 3 4 10 2 11 12 1 21 21 24 00	Name Myles Burns Jaemyn Brak Theo Akwuba TJ Caldwell Matthew Murr Malique Ewin Amaree Abrar Robert Allen Daeshun Ruff Jayveous Mcl	efield F F G vell G n	Min 20:10 32:08 25:47 22:40 38:52 10:13 12:04 08:30 10:39 04:00	FG M-A 3-5 4-9 1-3 1-4 7-16 0-1 2-5 1-2 1-4 0-1	3P M-A 0-0 2-5 0-0 0-2 2-8 0-0 1-3 0-0 1-3 0-0 1-3 0-0	M-A 0-0 2-2 0-2 0-0 8-8 2-2 0-0 0-0 2-2 0-0	OR 1 0 1 1 0 1 1 1 1 1 1 1 1 1 1 1 1 1	DR 2 4 3 1 5 2 3 0 0 0 0	TOT 3 4 4 1 6 3 3 1 0 1	PF 0 2 4 3 0 0 4 1 2 1	FD 3 1 1 0 8 1 0 0 1 0 1 0	6 12 2 2 2 4 2 5 2 5 0	AS 2 3 0 1 4 0 1 2 0 0 0	TO 2 1 1 1 1 1 2 0 2 0 2 0	ST 2 1 0 2 0 0 1 0 0 1 0 0 0	Blc BS 1 1 5 0 0 0 0 1 0 0 0 0 0 0 0	BA 0 0 0 0 0 0 0 0 0 0 1 0 0	+/- 3 -6 -9 -9 -3 -9 -9 -3 -9 0 -8 -2 -9 0	2 ⁿ	FG% 3PT% FT% d FG% 3PT% FT% 3PT% FT%	12-31 4-13 7-7 12-24 5-12 9-11 24-55 9-25 16-18	38.79 30.89 1009 50.09 41.79 81.89 43.69 36.09 88.99
NO 3 4 10 2 11 12 1 21 21 24 00 14	Name Myles Burns Jaemyn Brakt Theo Akwuba TJ Caldwell Mathew Murr Malique Ewin Amaree Abrar Robert Allen Daeshun Ruff Jayveous McI Tye Fagan	efield F F G vell G n	Min 20:10 32:08 25:47 22:40 38:52 10:13 12:04 08:30 10:39 04:00 13:06	FG M-A 3-5 4-9 1-3 1-4 7-16 0-1 2-5 1-2 1-4 0-1 4-5	3P M-A 0-0 2-5 0-0 0-2 2-8 0-0 1-3 0-0 1-3 0-0 1-3 0-0 3-4	M-A 0-0 2-2 0-2 0-0 8-8 2-2 0-0 8-8 2-2 0-0 2-2 0-0 2-2	OR 1 0 0 1 0 0 1 0 1 0 1 0 1 0 1 0 1 0 1 0 1 0 1 0 1 0 1 0 1 0 1 0 1 0 1 0 0 1 0 0 1 0 0 1 0 0 1 0 0 1 0 0 0 1 0 0 0 1 0 0 0 1 0 0 0 0 0 0 0 0 0 0 0 0 0	DR 2 4 3 1 5 2 3 0 0 0 0 2	TOT 3 4 4 1 6 3 3 1 0 1 2	PF 0 2 4 3 0 0 4 1 2 1 0	FD 3 1 1 0 8 1 0 0 1 0 1 0 2	6 12 2 2 2 2 2 2 2 2 2 5 2 5 0 13	AS 2 3 0 1 4 0 1 2 0 0 0 1	TO 2 1 1 1 1 1 0 2 0 2 0 1 1 1 1 1 1 1 1 1 1 1 1 1	ST 2 1 0 2 0 0 1 0 0 1 0 0 0 0 0 0 0	Blc BS 1 1 5 0 0 0 0 1 0 0 0 0 0 0 0 0 0 0	BA 0 0 0 0 0 0 0 0 0 0 0 0 0	+/- 3 -6 -9 -3 -9 0 -8 -2 -9 0 -2	2 ⁿ	FG% 3PT% FT% d FG% 3PT% FT% 3PT% FT%	12-31 4-13 7-7 12-24 5-12 9-11 24-55 9-25 16-18	38.7% 30.8% 100% 50.0% 41.7% 81.8% 43.6% 36.0% 88.9%
NO 3 4 10 2 11 12 1 21 21 24 00	Name Myles Burns Jaemyn Brak Theo Akwuba TJ Caldwell Matthew Murr Malique Ewin Amaree Abrar Robert Allen Daeshun Ruff Jayveous Mcl	efield F F G vell G n	Min 20:10 32:08 25:47 22:40 38:52 10:13 12:04 08:30 10:39 04:00	FG M-A 3-5 4-9 1-3 1-4 7-16 0-1 2-5 1-2 1-4 0-1	3P M-A 0-0 2-5 0-0 0-2 2-8 0-0 1-3 0-0 1-3 0-0 1-3 0-0	M-A 0-0 2-2 0-2 0-0 8-8 2-2 0-0 0-0 2-2 0-0	OR 1 0 1 1 0 1 1 1 1 1 1 1 1 1 1 1 1 1	DR 2 4 3 1 5 2 3 0 0 0 0 0 0 2 0 0	TOT 3 4 4 1 6 3 3 1 0 1 2 0	PF 0 2 4 3 0 0 4 1 2 1	FD 3 1 1 0 8 1 0 0 1 0 1 0	6 12 2 2 2 4 2 5 2 5 0 13 0	AS 2 3 0 1 4 0 1 2 0 0 0	TO 2 1 1 1 1 1 0 2 0 2 0 1 0 1 0	ST 2 1 0 2 0 0 1 0 0 1 0 0 0	Blc BS 1 1 5 0 0 0 0 1 0 0 0 0 0 0 0	BA 0 0 0 0 0 0 0 0 0 0 1 0 0	+/- 3 -6 -9 -9 -3 -9 -9 -3 -9 0 -8 -2 -9 0	2 ⁿ	FG% 3PT% FT% d FG% 3PT% FT% 3PT% FT%	12-31 4-13 7-7 12-24 5-12 9-11 24-55 9-25 16-18	38.7% 30.8% 100% 50.0% 41.7% 81.8% 43.6% 36.0% 88.9%
NO 3 4 10 2 11 12 1 21 21 24 00 14	Name Myles Burns Jaemyn Brakt Theo Akwuba TJ Caldwell Matthew Murr Malique Ewin Amaree Abrar Robert Allen Daeshun Ruff Jayveous Mcti Jayeous Mcti Tye Fagan James White	efield F F G vell G n	Min 20:10 32:08 25:47 22:40 38:52 10:13 12:04 08:30 10:39 04:00 13:06	FG M-A 3-5 4-9 1-3 1-4 7-16 0-1 2-5 1-2 1-4 0-1 4-5	3P M-A 0-0 2-5 0-0 0-2 2-8 0-0 1-3 0-0 1-3 0-0 1-3 0-0 3-4	M-A 0-0 2-2 0-2 0-0 8-8 2-2 0-0 8-8 2-2 0-0 2-2 0-0 2-2	OR 1 0 0 1 0 0 1 0 1 0 1 0 1 0 1 0 1 0 1 0 1 0 1 0 1 0 1 0 1 0 1 0 1 0 1 0 0 1 0 0 1 0 0 1 0 0 1 0 0 1 0 0 0 1 0 0 0 1 0 0 0 1 0 0 0 0 0 0 0 0 0 0 0 0 0	DR 2 4 3 1 5 2 3 0 0 0 0 2	TOT 3 4 4 1 6 3 3 1 0 1 2	PF 0 2 4 3 0 0 4 1 2 1 0	FD 3 1 1 0 8 1 0 0 1 0 1 0 2	6 12 2 2 2 2 2 2 2 2 2 5 2 5 0 13	AS 2 3 0 1 4 0 1 2 0 0 0 1	TO 2 1 1 1 1 1 0 2 0 2 0 1 1 1 1 1 1 1 1 1 1 1 1 1	ST 2 1 0 2 0 0 1 0 0 1 0 0 0 0 0 0 0	Blc BS 1 1 5 0 0 0 0 1 0 0 0 0 0 0 0 0 0 0	BA 0 0 0 0 0 0 0 0 0 0 0 0 0	+/- 3 -6 -9 -3 -9 0 -8 -2 -9 0 -2	2 ⁿ	FG% 3PT% FT% d FG% 3PT% FT% 3PT% FT%	12-31 4-13 7-7 12-24 5-12 9-11 24-55 9-25 16-18	38.79 30.89 1009 50.09 41.79 81.89 43.69 36.09 88.99
NO 3 4 10 2 11 12 1 21 21 21 24 00 14 5 Tea	Name Myles Burns Jaemyn Brakk Theo Akwuba TJ Caldwell Matthew Murr Malique Ewin Amaree Abrar Robert Allen Daeshun Ruff Jayveous McI Tye Fagan James White m	efield F F G vell G n	Min 20:10 32:08 25:47 22:40 38:52 10:13 12:04 08:30 10:39 04:00 13:06	FG M-A 3-5 4-9 1-3 1-4 7-16 0-1 2-5 1-2 1-4 0-1 4-5	3P M-A 0-0 2-5 0-0 0-2 2-8 0-0 1-3 0-0 1-3 0-0 1-3 0-0 3-4	M-A 0-0 2-2 0-2 0-0 8-8 2-2 0-0 8-8 2-2 0-0 2-2 0-0 2-2	OR 1 0 1 0 1 0 1 0 1 0 1 0 1 0 1 0 0 1 0 0 0 0 0 0 0 0 0 0 0 0 0	DR 2 4 3 1 5 2 3 0 0 0 0 0 0 2 0 0	TOT 3 4 4 1 6 3 3 1 0 1 2 0	PF 0 2 4 3 0 0 4 1 2 1 0	FD 3 1 1 0 8 1 0 0 1 0 2 0	6 12 2 2 2 4 2 5 2 5 0 13 0	AS 2 3 0 1 4 0 1 2 0 0 0 1	TO 2 1 1 1 1 1 0 2 0 2 0 1 0 1 0	ST 2 1 0 2 0 0 1 0 0 1 0 0 0 0 0 0 0	Blc BS 1 1 5 0 0 0 0 1 0 0 0 0 0 0 0 0 0 0	BA 0 0 0 0 0 0 0 0 0 0 0 0 0	+/- 3 -6 -9 -3 -9 0 -8 -2 -9 0 -2	2 ⁿ	FG% 3PT% FT% d FG% 3PT% FT% 3PT% FT%	12-31 4-13 7-7 12-24 5-12 9-11 24-55 9-25 16-18	38.7% 30.8% 100% 50.0% 41.7% 81.8% 43.6% 36.0% 88.9%
NO 3 4 10 2 11 12 1 21 21 21 24 00 14 5 Tea	Name Myles Burns Jaemyn Brakk Theo Akwuba TJ Caldwell Matthew Murr Malique Ewin Amaree Abrar Robert Allen Daeshun Ruff Jayveous McI Tye Fagan James White m	efield F G G n n Kinnis	Min 20:10 32:08 25:47 22:40 38:52 10:13 12:04 08:30 10:39 04:00 13:06 01:51	FG M-A 3-5 4-9 1-3 1-4 7-16 0-1 2-5 1-2 1-4 0-1 4-5 0-0 24-55	3P M-A 0-0 2-5 0-0 0-2 2-8 0-0 1-3 0-0 1-3 0-0 1-3 0-0 3-4 0-0 3-4	M-A 0-0 2-2 0-2 0-0 8-8 2-2 0-0 0-0 2-2 0-0 2-2 0-0 2-2 0-0	08 1 0 1 0 1 1 0 1 0 1 0 1 0 0 0 0 0	DR 2 4 3 1 5 2 3 0 0 0 0 0 2 0 0 0	TOT 3 4 4 1 6 3 3 1 0 1 2 0 0	PF 0 2 4 3 0 0 4 1 2 1 0 0 0	FD 3 1 1 0 8 1 0 0 1 0 2 0	6 12 2 2 2 4 2 5 2 5 0 13 0 0	AS 2 3 0 1 4 0 1 2 0 0 1 2 0 1 0 1 1 4	TO 2 1 1 1 1 2 0 2 0 2 0 1 0 0 1 0 0 1 1	ST 2 1 0 2 0 0 1 0 0 0 0 0 0 0 0 0 0 0 0 0	Blc BS 1 1 5 0 0 0 0 0 0 0 0 0 0 0 0 8	BA 0 0 0 0 0 0 0 0 0 0 0 0 0 0 0 0 0 0 0	+/- 3 -6 -9 -9 -9 -9 -9 -9 -2 -9 -9 -9 -2 0 -9 -9 -9 -9 -9 -9 -9 -9 -9 -9	2 ⁿ	FG% 3PT% FT% d FG% 3PT% FT% 3PT% FT%	12-31 4-13 7-7 12-24 5-12 9-11 24-55 9-25 16-18	38.7% 30.8% 100% 50.0% 41.7% 81.8% 43.6% 36.0% 88.9%
NO 3 4 10 2 11 12 1 21 24 00 14 5 Tea Tota	Name Myles Burns Jaemyn Braka TJ Caldweil Matthew Murr Malique Ewin Amaree Abrar Robert Allen Daeshun Ruff Jayveous McI Tye Fagan James White m	efield F F G C ell G m Kinnis Kinnis	Min 20:10 32:08 25:47 22:40 38:52 10:13 12:04 08:30 10:39 04:00 13:06 01:51	FG M-A 3-5 4-9 1-3 1-4 7-16 0-1 2-5 1-2 1-4 0-1 4-5 0-0 24-55	3P M-A 0-0 2-5 0-0 0-2 2-8 0-0 1-3 0-0 1-3 0-0 1-3 0-0 3-4 0-0 9-25	M-A 0-0 2-2 0-2 0-0 8-8 2-2 0-0 0-0 2-2 0-0 2-2 0-0 2-2 0-0	08 1 0 1 0 1 0 1 0 1 0 1 0 0 0 6	DR 2 4 3 1 5 2 3 0 0 0 0 0 2 0 0 0	TOT 3 4 4 1 6 3 3 1 0 1 2 0 0 28	PF 0 2 4 3 0 0 4 1 2 1 0 0 0	FD 3 1 1 0 8 1 0 1 0 1 0 2 0 17 17	6 12 2 2 2 2 2 2 2 2 2 2 2 5 2 5 0 13 0 0 73	AS 2 3 0 1 4 0 1 2 0 0 1 0 1 1 0 1 1 1 2 0 1 1 4 0 1 1 4 0 1 1 4 0 1 1 4 0 1 1 4 0 1 1 4 0 1 1 4 0 1 1 4 0 1 1 4 0 1 1 4 0 1 1 4 0 0 1 1 4 0 1 1 1 4 0 0 1 1 1 4 0 0 1 1 1 1 1 1 1 1 1 1 1 1 1	TO 2 1 1 1 1 0 2 0 1 0 0 1 0 0 11 chn	ST 2 1 0 2 0 0 1 0 0 0 0 0 0 0 0 0 0 0 0 0	Blc BS 1 1 5 0 0 0 0 1 0 0 0 0 0 0 0 0 0 8 Foul	BA 0 0 0 0 0 0 0 0 0 0 0 0 0 0 0 0 0 0 0	+/- 3 -6 -9 -9 -9 -9 -9 -9 -2 -9 -9 -9 -2 0 -9 -9 -9 -9 -9 -9 -9 -9 -9 -9	2 ⁿ	FG% 3PT% FT% d FG% 3PT% FT% 3PT% FT%	12-31 4-13 7-7 12-24 5-12 9-11 24-55 9-25 16-18	38.7% 30.8% 100% 50.0% 41.7% 81.8% 43.6% 36.0% 88.9%
NO 3 4 10 2 11 12 1 21 24 00 14 5 Tea Bigg	Name Myles Burns Jaemyn Braki Theo Akwuba Ti Catkivell Matthew Murr Jal Catkivell Matthew Murr Malique Ewin Amaree Abra Amaree Abra Daashun Ruft Jayveous McI Tye Fagan James White m as set lead	efield F G ell G n Kinnis Auburn 14 (2 nd 9:29)	Min 20:10 32:08 25:47 22:40 38:52 10:13 12:04 08:30 10:39 04:00 13:06 01:51 OM 7 (1 st 13	FG M-A 3-5 4-9 1-3 1-4 7-16 0-1 2-5 1-2 1-4 0-1 4-5 0-0 24-55 3:27)	3P M-A 0-0 2-5 0-0 0-2 2-8 0-0 1-3 0-0 1-3 0-0 1-3 0-0 3-4 0-0 9-25	MA 0-0 2-2 0-2 0-0 8-8 2-2 0-0 0-0 2-2 0-0 2-2 0-0 16-18 s from	08 1 0 1 0 1 0 1 0 1 0 1 0 0 0 6	DR 2 4 3 1 5 2 3 0 0 0 0 2 0 0 22 22	TOT 3 4 4 1 6 3 3 1 0 1 2 0 0 28 Durn	PF 0 2 4 3 0 0 4 1 2 1 0 0 17	FD 3 1 1 0 8 1 0 1 0 1 0 2 0 17 17	6 12 2 2 2 2 2 2 2 2 2 2 5 2 5 0 13 0 0 73	AS 2 3 0 1 4 0 1 2 0 0 1 2 0 1 0 1 1 4	TO 2 1 1 1 1 1 2 0 2 0 1 0 0 1 0 0 1 1 1 1 1 1 1 1 1 1 1 1 1	ST 2 1 0 2 0 0 1 0 0 0 0 0 0 0 0 0 0 0 0 0	Blc BS 1 1 5 0 0 0 1 0 0 0 0 0 0 0 0 0 0 0 8 Foul	BA 0 0 0 0 0 0 0 0 0 0 0 0 0 0 0 0 0 0 0	+/- 3 -6 -9 -9 -9 -9 -9 -9 -2 -9 -9 -9 -2 0 -9 -9 -9 -9 -9 -9 -9 -9 -9 -9	2 ⁿ	FG% 3PT% FT% d FG% 3PT% FT% 3PT% FT%	12-31 4-13 7-7 12-24 5-12 9-11 24-55 9-25 16-18	38.7% 30.8% 100% 50.0% 41.7% 81.8% 43.6% 36.0% 88.9%
NO 3 4 10 2 11 12 1 21 24 00 14 5 Tea Bigg	Name Myles Burns Jaemyn Braka TJ Caldweil Matthew Murr Malique Ewin Amaree Abrar Robert Allen Daeshun Ruff Jayveous McI Tye Fagan James White m	efield F F G ell G n Kinnis Auburn 14 (2 nd 9:29)	Min 20:10 32:08 25:47 22:40 38:52 10:13 12:04 08:30 10:39 04:00 13:06 01:51	FG M-A 3-5 4-9 1-3 1-4 7-16 0-1 2-5 1-2 1-4 0-1 4-5 0-0 24-55 3:27)	3P M-A 0-0 2-5 0-0 0-2 2-8 0-0 1-3 0-0 1-3 0-0 3-4 0-0 9-25 Point:	MA 0-0 2-2 0-2 0-0 8-8 2-2 0-0 0-0 2-2 0-0 2-2 0-0 16-18 s from	08 1 0 1 0 1 0 1 0 1 0 1 0 0 0 6	DR 2 4 3 1 5 2 3 0 0 0 0 2 2 0 0 0 22 0 0 22 0 0 22 4 4 3 1 5 2 3 0 0 0 0 2 2 4 3 0 0 0 0 2 4 4 3 1 2 4 3 1 1 5 2 4 3 1 1 5 1 2 1 1 1 1 1 1 1 1 1 1 1 1 1 1 1	TOT 3 4 4 1 6 3 3 1 0 1 2 0 0 0 28 Durn 3	PF 0 2 4 3 0 0 4 1 2 1 0 0 17 0 0	FD 3 1 1 0 8 1 0 1 0 1 0 2 0 17 17	6 12 2 2 2 4 2 2 2 4 2 5 2 5 0 13 0 0 73 Perio	AS 2 3 0 1 4 0 1 2 0 1 0 1 0 1 1 0 1 1 0 1 1 2 0 1 1 5 1 1 4 0 1 1 2 0 1 1 5 1 1 5 1 1 5 1 1 5 1 1 1 1 1 1 1 1 1 1 1 1 1	TO 2 1 1 1 1 1 2 0 2 0 1 0 1 1 0 1 1 0 2 0 1 1 1 1 0 2 0 1 1 1 1 0 2 0 1 1 1 1 1 0 2 0 1 1 1 1 1 1 0 2 0 1 1 1 1 1 0 2 0 1 1 1 1 1 1 1 0 2 0 1 1 1 1 1 1 1 1 1 1 1 1 1	ST 2 1 0 2 0 0 1 0 0 0 0 0 0 0 0 0 0 0 0 0	Blo BS 1 1 5 0 0 0 0 0 0 0 0 0 0 0 0 0 8 Foul Scool d 1	BA BA 0 0 0 0 0 0 0 0 0 0 0 0 0 0 0 0 0 0 0 0 0 0 0 0 0 0 0 0 0 0 0 0 0 0 0 0 0 0	+/- 3 -6 -9 -9 -9 -9 -9 -9 -2 -9 -9 -9 -2 0 -9 -9 -9 -9 -9 -9 -9 -9 -9 -9	2 ⁿ	FG% 3PT% FT% d FG% 3PT% FT% 3PT% FT%	12-31 4-13 7-7 12-24 5-12 9-11 24-55 9-25 16-18	38.7% 30.8% 100% 50.0% 41.7% 81.8% 43.6% 36.0% 88.9%
NO 3 4 10 2 11 12 1 21 24 00 14 5 Tea Tota Bigg	Name Nyles Burns Jaemyn Brak TJ Caldwell Mathew Murr Malique Ewin Amaree Abrar Robert Allen Caeshun Ruff Jayveous Mci Tye Fagan Janes White m Jas gest lead t Scoring Run	efield F G ell G n Kinnis Auburn 14 (2 nd 9:29)	Min 20:10 32:08 25:47 22:40 38:52 10:13 12:04 08:30 10:39 04:00 13:06 01:51 OM 7 (1 st 13	FG M-A 3-5 4-9 1-3 1-4 7-16 0-1 2-5 1-2 1-4 0-1 4-5 0-0 24-55 227) 229	3P M-A 0-0 2-5 0-0 0-2 2-8 0-0 1-3 0-0 1-3 0-0 1-3 0-0 1-3 0-0 9-25 9-25 Points Turno Paint	MA 0-0 2-2 0-2 0-0 8-8 2-2 0-0 0-0 2-2 0-0 2-2 0-0 16-18 s from	OR 1 0 1 0 1 0 1 0 1 0 1 0 0 0 6 0 0 0	DR 2 4 3 1 5 2 3 0 0 0 0 2 0 0 22 Aub 1	TOT 3 4 4 1 6 3 1 0 1 2 0 0 28 0 0 28 0 0 28 0 0 0 28 0 0 0 0 0 0 0 0 0 0 0 0 0	PF 0 2 4 3 0 0 4 1 2 1 0 0 4 1 2 1 0 0 17 0 0 9	FD 3 1 1 0 8 1 0 1 0 1 0 2 0 17 17	6 12 2 2 2 4 2 2 2 4 2 5 2 5 0 13 0 0 73 Perio	AS 2 3 0 1 4 0 1 2 0 0 1 0 1 1 0 1 1 1 2 0 1 1 4 0 1 1 4 0 1 1 4 0 1 1 4 0 1 1 4 0 1 1 4 0 1 1 4 0 1 1 4 0 1 1 4 0 1 1 4 0 1 1 4 0 0 1 1 4 0 1 1 1 4 0 0 1 1 1 4 0 0 1 1 1 1 1 1 1 1 1 1 1 1 1	TO 2 1 1 1 1 1 2 0 2 0 1 0 0 1 0 0 1 1 1 1 1 1 1 1 1 1 1 1 1	ST 2 1 0 2 0 0 1 0 0 0 0 0 0 0 0 0 0 0 0 0	Blo BS 1 1 5 0 0 0 0 0 0 0 0 0 0 0 0 0 8 Foul Scool d 1	Cks BA 0 0 0 0 0 0 0 0 0 0 0 0 0 0 0 0 0 0	+/- 3 -6 -9 -9 -9 -9 -9 -9 -2 -9 -9 -9 -2 0 -9 -9 -9 -9 -9 -9 -9 -9 -9 -9	2 ⁿ	FG% 3PT% FT% d FG% 3PT% FT% 3PT% FT%	12-31 4-13 7-7 12-24 5-12 9-11 24-55 9-25 16-18	38.7% 30.8% 100% 50.0% 41.7% 81.8% 43.6% 36.0% 88.9%
NO 3 4 10 2 11 12 11 21 21 24 00 14 5 Tea Bige Bes Lea	Name Myles Burns Jaemyn Braki Theo Akwuba Ti Catkivell Matthew Murr Jal Catkivell Matthew Murr Malique Ewin Amaree Abra Amaree Abra Daashun Ruft Jayveous McI Tye Fagan James White m as set lead	efield F G G eell G m Kinnis 14 (2 nd 9:29) 9(2 nd 17:16)	Min 20:10 32:08 25:47 22:40 38:52 10:13 12:04 08:30 10:39 04:00 13:06 01:51 OM 7 (1 st 13	FG M-A 3-5 4-9 1-3 1-4 1-4 1-4 2-5 1-2 1-4 4-5 0-0 24-55 1-2 24-55 1-2 1-2 1-4 4-5 0-1 1-2 1-2 1-2 1-2 1-4 1-5 1-2 1-2 1-2 1-2 1-2 1-2 1-2 1-2	3P M-A 0-0 2-5 0-0 0-2 2-8 0-0 1-3 0-0 1-3 0-0 1-3 0-0 1-3 0-0 1-3 0-0 1-3 0-0 1-3 0-0 1-3 0-0 1-3 0-0 1-3 0-0 1-3 1-3 0-0 1-3 1-3 1-3 1-3 1-3 1-3 1-3 1-3	M-A 0-0 2-2 0-2 0-2 0-0 8-8 2-2 0-0 2-2 0-0 2-2 0-0 2-2 0-0 16-18 s from	OR 1 0 1 0 1 0 1 0 1 0 1 0 0 0 6 0 0 0	DR 2 4 3 1 5 2 3 0 0 0 0 2 0 0 22 Aub 1 4 4 4 4 4 4 4 4 4 4 4 4 4	TOT 3 4 4 1 6 3 3 1 0 1 2 0 0 28 0 0 28 0 0 7	PF 0 2 4 3 0 4 1 2 1 0 4 1 2 1 0 0 17 0 9 26	FD 3 1 1 0 8 1 0 1 0 1 0 2 0 17 17	6 12 2 2 24 2 5 2 5 0 13 0 0 73 Peric	AS 2 3 0 1 4 0 1 2 0 1 0 1 0 1 1 0 1 1 0 1 1 2 0 1 1 5 1 1 4 0 1 1 2 0 1 1 5 1 1 5 1 1 5 1 1 5 1 1 1 1 1 1 1 1 1 1 1 1 1	TO 2 1 1 1 1 1 2 0 2 0 1 0 1 1 0 1 1 0 2 0 1 1 1 1 0 2 0 1 1 1 1 0 2 0 1 1 1 1 1 0 2 0 1 1 1 1 1 1 0 2 0 1 1 1 1 1 0 2 0 1 1 1 1 1 1 1 0 2 0 1 1 1 1 1 1 1 1 1 1 1 1 1	ST 2 1 0 2 0 0 1 0 0 0 0 0 0 0 0 0 0 0 0 0	Blc BS 1 1 5 0 0 0 0 1 0 0 0 0 0 0 0 0 0 0 0 0	BA BA 0 0 0 0 0 0 0 0 0 0 0 0 0 0 0 0 0 0 0 0 0 0 0 0 0 0 0 0 0 0 0 0 0 0 0 0 0 0	+/- 3 -6 -9 -9 -9 -9 -9 -9 -2 -9 -9 -9 -2 0 -9 -9 -9 -9 -9 -9 -9 -9 -9 -9	2 ⁿ	FG% 3PT% FT% d FG% 3PT% FT% 3PT% FT%	12-31 4-13 7-7 12-24 5-12 9-11 24-55 9-25 16-18	38.7% 30.8% 100% 50.0% 41.7% 81.8% 43.6% 36.0% 88.9%

2022 | 23 BOX SCORES

GAME 17 | NO. 21 AUBURN 69, MISSISSIPPI STATE 63

GAME 18 | NO. 16 AUBURN 67, LSU 49

NC	aa.						Miss	siss /14/2	iketbal ippi \$ 3 Nevill -23 Mer	St. a e Are	at A	ubu uburn									Game Du	ne: 7:30 P ration: 2:0 ance: 9,12
Nissi	ssippi St 63		Re	cord: 12		-												Don Da				.,
NO.	Name		Min	FG M-A	3P M-A	FT M-A			INds TOT	Fo	uls FD	TΡ	AS	то	sт	Blo	BA	+/-	Sh 1 st FC		ng By Pe 11-28	riod 39.3%
0	D.J. Jeffries	F	36:27	4-13	0-4	4-5	5	3	8	5	3	12	0	1	3	2	0	1		T%	0-6	0.0%
1	Tolu Smith	F	32:18	8-13	0-0	4-6	5	5	10	2	7	20	1	5	0	0	0	-7	FI	1%	0-0	0%
4	Cameron Matthews	F	20:57	3-4	0-0	1-2	1	4	5	3	2	7	0	1	0	0	1	1	2 nd FC	3%	10-28	35.7%
10	Dashawn Davis	G	32:45	1-5	0-3	11-13	0	3	3	1	6	13	4	4	2	0	0	-4	3P	т%	0-12	0.0%
11	Eric Reed, Jr.	G	19:10	0-4	0-3	0-0	2	1	3	1	0	0	0	1	0	0	0	-10	FI	1%	21-28	75%
12	KeShawn Murphy		11:20	1-3	0-2	0-0	0	0	0	1	0	2	1	0	0	0	0	-12	GM FC	3%	21-56	37.5%
3	Shakeel Moore		24:58	3-10	0-5	1-2	1	3	4	1	3	7	1	1	2	1	0	0	3P	'T%	0-18	0.09
13	Will McNair Jr.		07:01	1-1	0-0	0-0	0	0	0	0	0	2	0	1	0	1	0	-1	FT	%	21-28	75.0%
30	Shawn Jones, Jr.		05:42	0-1	0-1	0-0	0	1	1	0	1	0	0	1	2	0	0	-1		Dead	Ball Rebo	unds: 5,
14	Tyler Stevenson		08:56	0-2	0-0	0-0	1	1	2	0	0	0	0	0	0	0	0	2				
21	Martavious Russell		00:26	0-0	0-0	0-0	0	0	0	0	0	0	0	0	0	0	0	1				
Tear	n						0	2	2			0		1								
Tota	ls			21-56	0-18	21-28	15	23	38	14	22	63	7	16	9	4	1	-6				
Aubu	m - 69		Re	cord: 14	1-3 (4-1)							Te	chn	ical	Fou	ls::N	ONE				
				FG	3P	FT	R	ebo	unds	F	ouls	то	40	то	ст	Bl	ocks		Sh	iooti	ng By Pe	riod

			FG	3P	FT	Re	bou	nds	Fo	uls	тп		то	ет	Blo	cks	+/-	Shooti	ng By Pe	riod
NO.	Name	Min	M-A	M-A	M-A	OR	DR	тот	PF	FD	110	~5	10	31	BS	BA	+/-	1 st FG%	12-29	41.4%
2	Jaylin Williams F	30:30	8-15	5-7	0-0	3	4	7	5	2	21	2	1	1	0	0	10	3PT%	6-14	42.9%
4	Johni Broome F	24:43	2-5	0-1	2-4	1	3	4	4	4	6	1	4	2	0	0	7	FT%	0-0	0%
1	Wendell Green Jr. G	31:45	4-11	2-6	7-7	0	0	0	3	6	17	3	3	4	0	2	4	2 nd FG%	12-26	46.2%
12	Zep Jasper G	23:06	1-4	1-3	0-0	0	2	2	1	0	3	0	0	0	0	0	5	3PT%	5-11	45.5%
22	Allen Flanigan G	31:18	4-8	2-4	0-0	0	7	7	3	0	10	3	7	2	1	0	4	FT%	10-13	76.9%
0	K.D. Johnson	16:54	2-5	1-2	0-0	0	0	0	1	1	5	0	1	1	0	0	1	GM FG%	24-55	43.6%
44	Dylan Cardwell	15:17	2-3	0-0	0-0	2	0	2	2	0	4	1	0	0	0	1	-1	3PT%	11-25	44.0%
3	Tre Donaldson	08:15	0-2	0-1	0-0	0	0	0	0	0	0	1	0	0	0	1	2	FT%	10-13	76.9%
21	Yohan Traore	05:42	0-0	0-0	0-0	1	0	1	1	0	0	0	1	0	0	0	-5	Dead	Ball Rebo	unds: 1, 0
24	Lior Berman	12:30	1-2	0-1	1-2	1	2	3	2	1	3	0	1	0	0	0	3			
Tear	m					2	4	6			0		2							
Tota	lls		24-55	11-25	10-13	10	22	32	22	14	69	11	20	10	1	4	6			

24-55 11-25 10-13 10 22 32 22 14 69 11 20 10 1 4 6 Technical Fouls::NONE

	MSU	AUB	Points from	MOU	AUB				
Biggest lead	0 (45140-54)	13 (2 nd 13:12)		MSU	-	Period	by Pe	eriod S	coring
	,	13 (2 13:12)	Turnovers	17	14		1st	2nd	TOT
Best Scoring Run	6(1st 5:26)	7(1 st 15:02)	Paint	40	24				
Lead Changes		3	Second Chance	17	9	MSU	22	41	63
Times Tied		0	Fast Breaks	3	11	AUB	30	39	69
Time with Lead	00:56	37:55	Bench	11	12	AUB	30	39	69

NC	аа					01/18	'23 M	aravich 2022-	23 Me				on Ro	uge		Officia	uls: Do	un Sho	vs, Steven And	erson Coi	urtney Gu
Aubur	rn - 67		Re	cord: 15	5-3 (5-1))												-9			, .
				FG	3P	FT	Re	bou	nds	Fo	JIS	ΤР				Blo	cks		Shooti	ng By Pe	eriod
NO.	Name		Min	M-A	M-A	M-A	OR	DR	тот	PF	FD	IP	AS	то	ST	BS	BA	+/-	1 st FG%	12-25	48.0
2	Jaylin William	s F	32:44	6-13	1-4	1-1	3	4	7	2	1	14	2	2	0	3	0	14	3PT%	5-11	45.5
4	Johni Broome	F	22:41	2-5	0-0	0-2	1	5	6	3	3	4	0	3	2	2	0	5	FT%	3-7	42.9
1	Wendell Greet	n Jr. G	29:12	5-14	1-6	3-3	0	4	4	0	3	14	4	0	2	0	2	13	2 nd FG%	14-34	41.2
12	Zep Jasper	G	18:05	2-4	1-2	0-0	2	0	2	0	0	5	1	1	0	0	0	4	3PT%	3-13	23.1
22	Allen Flanigan	G	23:27	3-6	2-3	0-0	0	7	7	5	0	8	0	1	1	0	1	10	FT%	4-4	100
0	K.D. Johnson		21:55	2-7	2-4	2-2	0	1	1	1	1	8	1	0	2	0	2	14	GM FG%	26-59	44.1
44	Dylan Cardwe	əll	17:19	2-3	0-1	0-2	3	4	7	3	2	4	2	0	0	2	0	13	3PT%	8-24	33.3
21	Yohan Traore		07:16	1-2	0-1	0-0	0	0	0	0	0	2	0	1	0	0	0	4	FT%	7-11	63.6
3	Tre Donaldson	n	10:48	0-1	0-1	0-0	0	4	4	0	2	0	1	0	1	0	0	5	Dead	Ball Rebo	ounds: 2
24	Lior Berman		16:33	3-4	1-2	1-1	1	0	1	2	1	8	0	0	0	0	0	8			
Tean	n						1	1	2			0		2							
Total	ls			26-59	8-24	7-11	11	30		10	13	67	11								
.SU -	49		Re	cord: 12	2-6 (1-5 3P) FT		bou	41 nds	16 Fo			т			7 Foul Blo	5 s::N0	_	Shooti	ng By Pe	eriod
	49 Name		Re				Re		nds	Fo		TP	_	echn			Is::N	_	Shootii		
		F	Min	FG	3P	FT	Re	bou	nds	Fo	uls		т	echn	ical	Blo	cks BA	ONE		ng By Pe 7-27 2-11	25.9
NO. 12	Name		Min	FG M-A	3P M-A	FT M-A	Re	bou	nds TOT	Fo	uls FD	TP	T AS	echn TO	ical ST	Blo	cks	>NE +/-	1 st FG%	7-27	25.9 18.2
NO. 12 20	Name KJ Williams		Min 35:32	FG M-A 7-15	3P M-A 2-5	FT M-A 0-1	Re OR 3	bou DR 5	nds TOT 8	Fo PF 0	uls FD 2	TP 16	т АS 0	TO 3	ST 2	Blo BS 2	cks BA 2	+/- -12	1 st FG% 3PT%	7-27 2-11	25.9 18.2 71.4
NO. 12 20 1	Name KJ Williams Derek Fountai	in F G	Min 35:32 25:47	FG M-A 7-15 1-6	3P M-A 2-5 0-1	FT M-A 0-1 0-0	Re OR 3 4	bou DR 5	nds TOT 8 5	Fo PF 0 2	uls FD 2 1	TP	AS 0 0	TO 3 2	ST 2 1	Blo BS 2 1	cks BA 2 2 1	+/- -12 -17	1 st FG% 3PT% FT%	7-27 2-11 5-7	25.9 18.2 71.4 32.3
NO. 12 20 1 11	Name KJ Williams Derek Fountai Cam Hayes	in F G	Min 35:32 25:47 26:25	FG M-A 7-15 1-6 1-6	3P M-A 2-5 0-1 0-3	FT M-A 0-1 0-0 0-0	Re OR 3 4 0	bou DR 5 1 3	nds TOT 8 5 3	Fo PF 0 2 0 3 3	uls FD 2 1 0	TP 16 2 2	AS 0 2	TO 3 2 0	ST 2 1 0	Blo BS 2 1 0	cks BA 2 2 1	+/- -12 -17 -3	1 st FG% 3PT% FT% 2 nd FG%	7-27 2-11 5-7 10-31	25.9 18.2 71.4 32.3 22.2
NO. 12 20 1 11 44 0	Name KJ Williams Derek Fountai Cam Hayes Justice Willian Adam Miller Trae Hannibal	in F G ns G G	Min 35:32 25:47 26:25 31:33 36:34 23:26	FG M-A 7-15 1-6 1-6 3-7 2-11 3-11	3P M-A 2-5 0-1 0-3 1-1	FT M-A 0-1 0-0 0-0 0-0 0-0 10-12	Re OR 3 4 0 1 1	DR 5 1 3 5	nds TOT 8 5 3 6 3 2	F0 PF 0 2 0 3 3 2	uls FD 2 1 0 1	TP 16 2 7 5 16	AS 0 2 1 3 1	TO 3 2 0 1 4 1	ST 2 1 0 1 0 1 0	Blo BS 2 1 0 0 0 1	cks BA 2 1 1 1 0	+/- -12 -17 -3 -14	1 st FG% 3PT% FT% 2 nd FG% 3PT%	7-27 2-11 5-7 10-31 2-9	25.9 18.2 71.4 32.3 22.2 60
NO. 12 20 1 11 44 0 4	Name KJ Williams Derek Fountai Cam Hayes Justice Willian Adam Miller Trae Hannibal Kendal Colem	in F G ns G G	Min 35:32 25:47 26:25 31:33 36:34 23:26 05:40	FG M-A 7-15 1-6 1-6 3-7 2-11 3-11 0-0	3P M-A 2-5 0-1 0-3 1-1 1-8 0-1 0-0	FT M-A 0-1 0-0 0-0 0-0 0-0 10-12 1-2	Re OR 3 4 0 1 1 1 1 0	2000 DR 5 1 3 5 2 1 1 1	nds TOT 8 5 3 6 3 2 1	Fo PF 0 2 0 3 2 1	uls FD 2 1 0 1 1 8 1	TP 16 2 7 5 16	AS 0 0 2 1 3 1 0	TO 3 2 0 1 4 1 0	2 1 0 1 0 1 0	Blo BS 2 1 0 0 0 1 0	cks BA 2 1 1 1 0 0	+/- -12 -17 -3 -14 -17 -16 -1	1 st FG% 3PT% FT% 2 nd FG% 3PT% FT%	7-27 2-11 5-7 10-31 2-9 6-10	25.9 18.2 71.4 32.3 22.2 60 29.3
NO. 12 20 1 11 44 0 4 15	Name KJ Williams Derek Fountai Cam Hayes Justice Willian Adam Miller Trae Hannibal Kendal Colem Tyrell Ward	in F G ns G G	Min 35:32 25:47 26:25 31:33 36:34 23:26 05:40 03:21	FG M-A 7-15 1-6 1-6 3-7 2-11 3-11 0-0 0-1	3P M-A 2-5 0-1 0-3 1-1 1-8 0-1 0-0 0-1	FT M-A 0-1 0-0 0-0 0-0 10-12 1-2 0-0	Re OR 3 4 0 1 1 1 0 0	DR 5 1 3 5 2 1 1 0	nds TOT 8 5 3 6 3 2 1 0	For PF 0 2 0 3 3 2 1 1	uls FD 2 1 0 1 1 8 1 0	TP 16 2 7 5 16 1 0	AS 0 0 2 1 3 1 0 0	TO 3 2 0 1 4 1 0 0	ST 2 1 0 1 0 1 0 0 0 0	Blo BS 2 1 0 0 0 1 0 0 0 0	cks BA 2 2 1 1 1 0 0 0	+/- -12 -17 -3 -14 -17 -16 -1 -1 -6	1 st FG% 3PT% FT% 2 nd FG% 3PT% FT% GM FG%	7-27 2-11 5-7 10-31 2-9 6-10 17-58	eriod 25.9 18.2 71.4 32.3 22.2 60 29.3 20.0 64.7
NO. 12 20 1 11 44 0 4 15 13	Name KJ Williams Derek Fountai Cam Hayes Justice Willian Adam Miller Trae Hannibal Kendal Colem Tyrell Ward Jalen Reed	in F G ns G G an	Min 35:32 25:47 26:25 31:33 36:34 23:26 05:40 03:21 08:46	FG M-A 7-15 1-6 1-6 3-7 2-11 3-11 0-0 0-1 0-1	3P M-A 2-5 0-1 0-3 1-1 1-8 0-1 0-0 0-1 0-0 0-1 0-0	FT M-A 0-1 0-0 0-0 0-0 10-12 1-2 0-0 0-2	Re OR 3 4 0 1 1 1 1 0 0 1	bou DR 5 1 3 5 2 1 1 0 4	nds TOT 8 5 3 6 3 2 1 0 5	Fo PF 0 2 0 3 3 2 1 1 1	uls FD 2 1 0 1 1 8 1 0 2 2	TP 16 2 7 5 16 1 0 0	AS 0 0 2 1 3 1 0 0 0 0	TO 3 2 0 1 4 1 0 0 0	ST 2 1 0 1 0 0 1 0 0 1	Blo BS 2 1 0 0 0 1 0 0 1 0 1 0 1	cks BA 2 2 1 1 1 0 0 0 0	+/- -12 -17 -3 -14 -17 -16 -1 -1 -6 -1	1 st FG% 3PT% FT% 2 nd FG% 3PT% FT% GM FG% 3PT% FT%	7-27 2-11 5-7 10-31 2-9 6-10 17-58 4-20	25.9 18.2 71.4 32.3 22.2 60 29.3 20.0 64.7
NO. 12 20 1 11 44 0 4 15 13 34	Name KJ Williams Derek Fountai Cam Hayes Justice Willian Adam Miller Trae Hannibal Kendal Colem Tyrell Ward Jalen Reed Shawn Phillips	in F G ns G G an	Min 35:32 25:47 26:25 31:33 36:34 23:26 05:40 03:21	FG M-A 7-15 1-6 1-6 3-7 2-11 3-11 0-0 0-1	3P M-A 2-5 0-1 0-3 1-1 1-8 0-1 0-0 0-1	FT M-A 0-1 0-0 0-0 0-0 10-12 1-2 0-0	Re OR 3 4 0 1 1 1 0 0 1 0 0 1 0	bbou DR 5 1 3 5 2 1 1 1 0 4 0	nds TOT 8 5 3 6 3 2 1 0 5 0	For PF 0 2 0 3 3 2 1 1	uls FD 2 1 0 1 1 8 1 0	TP 16 2 7 5 16 1 0 0 0	AS 0 0 2 1 3 1 0 0	TO 3 2 0 1 4 1 0 0 0 0 0 0	ST 2 1 0 1 0 1 0 0 0 0	Blo BS 2 1 0 0 0 1 0 0 0 0	cks BA 2 2 1 1 1 0 0 0	+/- -12 -17 -3 -14 -17 -16 -1 -1 -6	1 st FG% 3PT% FT% 2 nd FG% 3PT% FT% GM FG% 3PT% FT%	7-27 2-11 5-7 10-31 2-9 6-10 17-58 4-20 11-17	25.9 18.2 71.4 32.3 22.2 60 29.3 20.0 64.7
NO. 12 20 1 11 44 0 4 15 13 34 Tean	Name KJ Williams Derek Fountai Cam Hayes Justice Willian Adam Miller Trae Hannibal Kendal Colem Tyrell Ward Jalen Reed Shawn Phillips	in F G ns G G an	Min 35:32 25:47 26:25 31:33 36:34 23:26 05:40 03:21 08:46	FG M-A 7-15 1-6 1-6 3-7 2-11 3-11 0-0 0-1 0-1 0-1 0-0	3P M-A 2-5 0-1 0-3 1-1 1-8 0-1 0-0 0-1 0-0 0-0 0-0 0-0	FT M-A 0-1 0-0 0-0 0-0 10-12 1-2 0-0 0-2 0-0	Re OR 3 4 0 1 1 1 0 0 1 0 3 3	bou DR 5 1 3 5 2 1 1 0 4 0 2	nds TOT 8 5 3 6 3 2 1 0 5 0 5	Fo PF 0 2 0 3 3 2 1 1 1 0	uls FD 2 1 0 1 1 8 1 0 2 0	TP 16 2 7 5 16 1 0 0 0 0	AS 0 0 2 1 3 1 0 0 0 0	TO 3 2 0 1 4 1 0 0 0	ST 2 1 0 0 1 0 0 1 0 0 1 0	Blo BS 2 1 0 0 0 1 0 0 1 0 0 1 0 0	cks BA 2 2 1 1 0 0 0 0 0 0	+/- -12 -17 -3 -14 -17 -16 -1 -1 -3	1 st FG% 3PT% FT% 2 nd FG% 3PT% FT% GM FG% 3PT% FT%	7-27 2-11 5-7 10-31 2-9 6-10 17-58 4-20 11-17	25.9 18.2 71.4 32.3 22.2 60 29.3 20.0 64.7
NO. 12 20 1 11 44 0 4 15 13 34	Name KJ Williams Derek Fountai Cam Hayes Justice Willian Adam Miller Trae Hannibal Kendal Colem Tyrell Ward Jalen Reed Shawn Phillips	in F G ns G G an	Min 35:32 25:47 26:25 31:33 36:34 23:26 05:40 03:21 08:46	FG M-A 7-15 1-6 1-6 3-7 2-11 3-11 0-0 0-1 0-1	3P M-A 2-5 0-1 0-3 1-1 1-8 0-1 0-0 0-1 0-0 0-1 0-0	FT M-A 0-1 0-0 0-0 0-0 10-12 1-2 0-0 0-2	Re OR 3 4 0 1 1 1 0 0 1 0 0 1 0	bou DR 5 1 3 5 2 1 1 0 4 0 2	nds TOT 8 5 3 6 3 2 1 0 5 0	Fo PF 0 2 0 3 3 2 1 1 1	uls FD 2 1 0 1 1 8 1 0 2 2	TP 16 2 7 5 16 1 0 0 0	AS 0 0 2 1 3 1 0 0 0 0 0 7	TO 3 2 0 1 4 1 0 0 0 0 0 0 11	ST 2 1 0 0 1 0 0 1 0 0 1 0 5	Blo BS 2 1 0 0 0 1 0 0 1 0 0 1 0 5	cks BA 2 2 1 1 0 0 0 0 0 0 7 7	+/- -12 -17 -14 -17 -16 -1 -1 -3 -18	1 st FG% 3PT% FT% 2 nd FG% 3PT% FT% GM FG% 3PT% FT%	7-27 2-11 5-7 10-31 2-9 6-10 17-58 4-20 11-17	25.9 18.2 71.4 32.3 22.2 60 29.3 20.0 64.7
NO. 12 20 1 11 44 0 4 15 13 34 Tean	Name KJ Williams Derek Fountai Cam Hayes Justice Willian Adam Miller Trae Hannibal Kendal Colem Tyrell Ward Jalen Reed Shawn Phillips	in F G Ins G an s Jr.	Min 35:32 25:47 26:25 31:33 36:34 23:26 05:40 03:21 08:46 02:56	FG M-A 7-15 1-6 1-6 3-7 2-11 3-11 0-0 0-1 0-1 0-1 0-0 17-58	3P M-A 2-5 0-1 0-3 1-1 1-8 0-1 0-0 0-1 0-0 0-0 0-0 0-0	FT M-A 0-1 0-0 0-0 0-0 10-12 1-2 0-0 0-2 0-0	Re OR 3 4 0 1 1 1 0 0 1 0 3 3	bou DR 5 1 3 5 2 1 1 0 4 0 2	nds TOT 8 5 3 6 3 2 1 0 5 0 5	Fo PF 0 2 0 3 3 2 1 1 1 0	uls FD 2 1 0 1 1 8 1 0 2 0	TP 16 2 7 5 16 1 0 0 0 0	AS 0 0 2 1 3 1 0 0 0 0 0 7	TO 3 2 0 1 4 1 0 0 0 0 0 0 11	ST 2 1 0 0 1 0 0 1 0 0 1 0 5	Blo BS 2 1 0 0 0 1 0 0 1 0 0 1 0 5	cks BA 2 2 1 1 0 0 0 0 0 0	+/- -12 -17 -14 -17 -16 -1 -1 -3 -18	1 st FG% 3PT% FT% 2 nd FG% 3PT% FT% GM FG% 3PT% FT%	7-27 2-11 5-7 10-31 2-9 6-10 17-58 4-20 11-17	25.9 18.2 71.4 32.3 22.2 60 29.3 20.0 64.7
NO. 12 20 1 11 44 0 4 15 13 34 Tean Total	Name KJ Williams Derek Fountai Cam Hayes Justice William Adam Miller Trae Hannibal Kendal Colem Tyrell Ward Jalen Reed Shawn Phillips n Is	in F G ns G an s Jr. AUB	Min 35:32 25:47 26:25 31:33 36:34 23:26 05:40 03:21 08:46 02:56	FG M-A 7-15 1-6 1-6 3-7 2-11 3-11 0-0 0-1 0-1 0-1 0-0 17-58	3P M-A 2-5 0-1 0-3 1-1 1-8 0-1 0-0 0-1 0-0 0-0 0-0 0-0	FT M-A 0-1 0-0 0-0 0-0 10-12 1-2 0-0 0-2 0-0 11-17	Re OR 3 4 0 1 1 1 0 0 1 0 3 14 14	bou DR 5 1 3 5 2 1 1 0 4 0 2	nds TOT 8 5 3 6 3 2 1 0 5 0 5 3 8	Fo PF 0 2 0 3 3 2 1 1 1 0	UIS FD 2 1 0 1 1 8 1 0 2 0 16	TP 16 2 7 5 16 1 0 0 0 49	AS 0 0 2 1 3 1 0 0 0 0 0 7 7	TO 3 2 0 1 4 1 0 0 0 0 0 0 11 1 1 1 1 1 1 1 1 1 1 1 1	ST 2 1 0 1 0 0 0 1 0 0 0 1 0 0 5 ical	Blo BS 2 1 0 0 0 1 0 0 1 0 0 1 0 5 Foul	cks BA 2 2 1 1 0 0 0 0 0 0 0 0 0 0 0 0 0 0 0 0 0 0 0 0	+/- -12 -17 -14 -17 -16 -1 -1 -3 -18	1 st FG% 3PT% FT% 2 nd FG% 3PT% FT% GM FG% 3PT% FT%	7-27 2-11 5-7 10-31 2-9 6-10 17-58 4-20 11-17	25.9 18.2 71.4 32.3 22.2 60 29.3 20.0 64.7
NO. 12 20 1 11 44 0 4 15 13 34 Tean Total	Name KJ Williams Derek Fountai Cam Hayes Justice William Adam Miller Trae Hannibal Kendal Colem Tyrell Ward Jalen Reed Shawn Phillips n Is	in F G Ins G an s Jr.	Min 35:32 25:47 26:25 31:33 36:34 23:26 05:40 03:21 08:46 02:56	FG M-A 7-15 1-6 1-6 3-7 2-11 3-11 0-0 0-1 0-1 0-1 0-0 17-58	3P M-A 2-5 0-1 0-3 1-1 1-8 0-1 0-0 0-1 0-0 0-1 0-0 0-0 4-20	FT M-A 0-1 0-0 0-0 0-0 10-12 1-2 0-0 0-2 0-0 11-17 11-17	Re OR 3 4 0 1 1 1 0 0 1 0 3 14 14	DR 5 1 3 5 2 1 1 0 4 0 2 24	nds TOT 8 5 3 6 3 2 1 0 5 3 8 5 3 8 1 0 5 3 8 8 8 8 8 5 3 6 3 2 1 0 5 5 3 8 5 5 3 6 3 8 5 5 5 5 5 5 5 5 5 5 5 5 5	Fo PF 0 2 0 3 3 2 1 1 1 0 13	UIS FD 2 1 0 1 1 8 1 0 2 0 16	TP 16 2 7 5 16 1 0 0 0 49	AS 0 0 2 1 3 1 0 0 0 0 0 7 7	TO 3 2 0 1 4 1 0 0 0 0 0 0 11 echn	ST 2 1 0 0 1 0 0 1 0 0 1 0 0 1 0 5 ical	Blo BS 2 1 0 0 0 1 0 0 1 0 0 1 0 5 Foul	cks BA 2 2 1 1 1 1 0 0 0 0 0 0 0 0 0 5 5 ::NO	+/- -12 -17 -14 -17 -16 -1 -1 -3 -18	1 st FG% 3PT% FT% 2 nd FG% 3PT% FT% GM FG% 3PT% FT%	7-27 2-11 5-7 10-31 2-9 6-10 17-58 4-20 11-17	25.9 18.2 71.4 32.3 22.2 60 29.3 20.0 64.7
NO. 12 20 1 11 44 0 4 15 13 34 Tean Total Bigg	Name KJ Williams Derek Fountai Cam Hayes Justice William Adam Miller Trae Hannibal Kendal Colem Tyrell Ward Jalen Reed Shawn Phillips n Is	in F G ns G an s Jr. 19 (2 nd 6:44)	Min 35:32 25:47 26:25 31:33 36:34 23:26 05:40 03:21 08:46 02:56	FG M-A 7-15 1-6 1-6 3-7 2-11 3-11 0-0 0-1 0-1 0-0 17-58 J D:00)	3P M-A 2-5 0-1 0-3 1-1 1-8 0-1 0-0 0-1 0-0 0-0 4-20 Points	FT M-A 0-1 0-0 0-0 0-0 10-12 1-2 0-0 0-2 0-0 11-17 11-17	Re OR 3 4 0 1 1 1 0 0 1 0 3 14 14	DR 5 1 3 5 2 1 1 0 4 0 2 24	nds TOT 8 5 3 6 3 2 1 0 5 3 8 1 0 5 3 8 8 8 8 8 1 0 5 3 8 8 8 8 8 8 8 8 8 8 8 8 8	Fo PF 0 2 0 3 2 1 1 1 1 0 13 SU 2	uls FD 2 1 0 1 1 8 1 0 2 0 16	TP 16 2 7 5 16 1 0 0 0 49 riod	AS 0 0 2 1 3 1 0 0 0 0 7 To by F	TO 3 2 0 1 4 1 0 0 0 0 0 11 2 rio 2 0 1 2 0 1 4 1 0 0 0 0 0 1 1 2 0 1 4 1 2 0 1 4 1 2 0 0 1 2 0 1 4 1 0 0 0 0 0 1 1 1 1 1 1 1 1 1 1 1 1 1	ST 2 1 0 0 1 0 0 1 0 0 1 0 0 1 0 0 1 0 0 5 ical d Sc d d	Blo BS 2 1 0 0 0 1 0 0 1 0 0 1 0 0 5 Foul	cks BA 2 2 1 1 1 1 0 0 0 0 0 0 0 0 0 5 5 ::NO	+/- -12 -17 -14 -17 -16 -1 -1 -3 -18	1 st FG% 3PT% FT% 2 nd FG% 3PT% FT% GM FG% 3PT% FT%	7-27 2-11 5-7 10-31 2-9 6-10 17-58 4-20 11-17	25.9 18.2 71.4 32.3 22.2 60 29.3 20.0 64.7
NO. 12 20 1 11 44 0 4 15 13 34 Tean Total Bigg Best	Name KJ Williams Derek Fountai Cam Hayes Justice William Adam Miller Trae Hannibal Kendal Colem Tyrell Ward Jalen Reed Shawn Phillips n Is est lead	in F G ns G an s Jr. 19 (2 nd 6:44)	Min 35:32 25:47 26:25 31:33 36:34 23:26 05:40 03:21 08:46 02:56 LSL 0(1 st 20)	FG M-A 7-15 1-6 1-6 3-7 2-11 3-11 0-0 0-1 0-1 0-0 17-58 J J ::00) 5:50)	3P M-A 2-5 0-1 0-3 1-1 1-8 0-1 0-0 0-1 0-0 0-1 0-0 0-0 4-20 Points Turno	FT M-A 0-1 0-0 0-0 0-0 0-0 10-12 1-2 0-0 0-2 0-0 0-2 0-0 11-17 5 from vers	Re OR 3 4 0 1 1 1 0 0 1 0 3 14 14 14	DR 5 1 3 5 2 1 1 0 4 0 2 2 4 AU 1 5 5 2 1 1 1 0 4 0 2 2 4	nds TOT 8 5 3 6 3 2 1 0 5 5 3 8 8 1 0 5 3 8 8 8 8 1 0 5 5 3 8 8 8 8 8 8 8 8 8 8 8 8 8	Fo PF 0 2 0 3 2 1 1 1 1 0 13 SU 2	uls FD 2 1 0 1 1 8 1 0 2 0 16	TP 16 2 7 5 16 1 0 0 0 49	AS 0 0 2 1 3 1 0 0 0 0 7 To by F	TO 3 2 0 1 4 1 0 0 0 0 0 11 2 rio 2 0 1 2 0 1 4 1 0 0 0 0 0 1 1 2 0 1 4 1 2 0 1 4 1 2 0 0 1 2 0 1 4 1 0 0 0 0 0 1 1 1 1 1 1 1 1 1 1 1 1 1	ST 2 1 0 0 1 0 0 1 0 0 1 0 0 1 0 0 1 0 0 5 ical d Sc d d	Blo BS 2 1 0 0 0 1 0 0 1 0 0 1 0 0 5 Foul	cks BA 2 2 1 1 1 1 0 0 0 0 0 0 0 0 0 5 5 ::NO	+/- -12 -17 -14 -17 -16 -1 -1 -3 -18	1 st FG% 3PT% FT% 2 nd FG% 3PT% FT% GM FG% 3PT% FT%	7-27 2-11 5-7 10-31 2-9 6-10 17-58 4-20 11-17	25.9 18.2 71.4 32.3 22.2 60 29.3 20.0 64.7
NO. 12 20 1 11 44 0 4 15 13 34 Tean Total Bigg Best Lead	Name KJ Williams Derek Fountai Cam Hayes Justico William Adam Miller Trae Hannibal Kendal Colem Tyrell Ward Jalen Reed Shawn Phillipe n Is est lead Scoring Run	in F G ns G an s Jr. 19 (2 nd 6:44) 12(1 st 2:29)	Min 35:32 25:47 26:25 31:33 36:34 23:26 05:40 03:21 08:46 02:56 LSL 0(1 st 20)	FG M-A 7-15 1-6 1-6 3-7 2-11 3-11 0-0 0-1 0-1 0-1 0-0 17-58	3P M-A 2-5 0-1 0-3 1-1 1-8 0-1 0-0 0-1 0-0 0-1 0-0 0-0 4-20 4-20 Points Turno Paint	FT M-A 0-1 0-0 0-0 0-0 0-0 10-12 1-2 0-0 0-2 0-0 0-2 0-0 11-17 1-17 1-17 1-17 1-17 1-17 1-17	Re OR 3 4 0 1 1 1 0 0 1 0 1 0 3 14 0 0 1 1 0 0 1 1 0 0 1 1 0 0 1 1 0 0 1 1 0 0 0 1 1 0 0 0 1 1 0 0 0 0 0 0 0 0 0 0 0 0 0	B D R 5 1 3 5 2 1 1 3 5 2 1 1 0 4 0 2 24 AU 1 5 1 3 5 2 1 1 3 5 2 1 1 1 1 1 1 1 1	nds TOT 8 5 3 6 3 2 1 0 5 3 8 8 5 3 6 3 2 1 0 5 3 8 8 5 3 6 3 2 1 0 5 5 3 8 5 5 5 5 5 5 5 5 5 5 5 5 5	Fo PF 0 2 0 3 3 2 1 1 1 1 0 13 SU 2 0 0	uls FD 2 1 0 1 1 8 1 0 2 0 16 Pe	TP 16 2 7 5 16 1 0 0 0 49 riod	AS 0 0 2 1 3 1 0 0 0 0 7 To by F	TO 3 2 0 1 4 1 0 0 0 0 0 11 2 rio 2 0 1 2 0 1 4 1 0 0 0 0 0 1 1 2 0 1 4 1 2 0 1 4 1 2 0 0 1 4 1 2 0 0 1 4 1 2 0 0 1 2 0 0 1 1 2 0 0 0 0 0 0 0 0 0 0 0 0 0	ST 2 1 0 0 1 0 0 1 0 0 1 0 0 1 0 0 1 0 0 1 0 5 ical 5 1 5	Blo BS 2 1 0 0 0 1 0 0 1 0 0 1 0 0 5 Foul	cks BA 2 2 1 1 1 1 0 0 0 0 0 0 0 0 0 5 5 ::NO	+/- -12 -17 -14 -17 -16 -1 -1 -3 -18	1 st FG% 3PT% FT% 2 nd FG% 3PT% FT% GM FG% 3PT% FT%	7-27 2-11 5-7 10-31 2-9 6-10 17-58 4-20 11-17	25.9 18.2 71.4 32.3 22.2 60 29.3 20.0 64.7

GAME 19 | NO. 16 AUBURN 81, SOUTH CAROLINA 66

NC	тад					#16/1	7 A	23 Co	ketbal Urn a Ionial L 23 Mer	at Se life Ar	outh ena, i	n Ca	rolir	na			01	ficials	: Bart Le	anox, Ro	Game Du Attenda	me: 3:30 PM iration: 1:58 ince: 13,048 ucas Santos
#16/1	7 Auburn - 81		Re	cord: 16																		
				FG	3P	FT		bou		Fo		ΤР	AS	то	ST	Blo		+/-			ng By P	
	Name		Min	M-A	M-A	M-A			TOT	PF	FD					BS	BA			FG%	16-28	57.1%
2	Jaylin Williams			5-11	0-2	2-3	4	2	6	3	4	12	1	1	1	0	1	16		3PT%	2-9	22.2%
4	Johni Broome	F		12-17	0-0	3-3	2	9	11	1	4	27	0	1	0	2	1	16		FT%	5-8	62.5%
1	Wendell Green			5-11	1-4	5-7	0	2	2	1	5	16	12	4	2	0	0	23	2nd I		14-32	43.8%
	Zep Jasper	G		0-1	0-1	4-4	0	1	1	0	4	4	1	0	1	0	0	12		3PT%	1-8	12.5%
	Allen Flanigan	G		3-7	0-2	2-2	2	8	10	1	1	8	3	0	2	0	0	22		FT%	13-17	76.5%
0	K.D. Johnson		17:31	1-4	0-1	0-0	0	1	1	4	1	2	0	0	0	0	0	3	GM	FG%	30-60	50.0%
44	Dylan Cardwe		09:39	1-1	0-0	0-0	0	0	0	2	1	2	2	0	1	2	0	-1	1	3PT%	3-17	17.6%
3	Tre Donaldsor	1 I	08:58	0-1	0-1	1-2	0	1	1	2	1	1	1	1	1	0	0	-8		FT%	18-25	72.0%
24	Lior Berman		07:56	0-1	0-1	1-2	2	0	2	2	1	1	0	1	0	0	0	-7		Dead	Ball Reb	ounds: 4, 2
21	Yohan Traore		09:41	3-6	2-5	0-2	0	1	1	0	1	8	0	0	0	0	0	-1				
Tear	n						0	0	0			0		1								
Tota	ils			30-60	3-17	18-25	10	25	35	16	23	81	20	9	8	4	2	15				
South	n Carolina - 66		Re	cord: 8-	11 (1-5	9							Те	chni	ical	Foul	s::N					
				FG	3P	FT		bou	nds	Fo		тр			ical ST	Blog	cks				ng By Pe	
NO.	Name		Min	FG M-A	3P M-A	FT M-A	OR	DR	nds тот	PF	FD		AS	то	ST	Bloo	cks BA	ONE	1 st F	FG%	8-31	25.8%
NO . 10	Name Hayden Browr		Min 19:29	FG M-A 1-4	3P M-A 1-3	FT M-A 4-6	OR 1	DR 2	nds TOT 3	PF 4	FD 3	7	AS 2	TO	ST 3	Bloo BS 0	cks BA 0	+/- -1	1 st F	FG% 3PT%	8-31 2-14	25.8% 14.3%
NO. 10 23	Name Hayden Brown Gregory "GG"	Jackson II F	Min 19:29 33:37	FG M-A 1-4 10-21	3P M-A 1-3 4-8	FT M-A 4-6 6-8	0R 1 3	DR 2 5	nds TOT 3 8	PF 4 2	FD 3 4	7 30	AS 2 0	TO 5 2	ST 3	Bloo BS 0 2	BA 0	+/- -1 -25	1 st F S	FG% 3PT% FT%	8-31 2-14 4-6	25.8% 14.3% 66.7%
NO. 10 23 1	Name Hayden Brown Gregory "GG" Jacobi Wright	Jackson II F	Min 19:29 33:37 19:18	FG M-A 1-4 10-21 0-1	3P M-A 1-3 4-8 0-0	FT M-A 4-6 6-8 0-0	0R 1 3 0	DR 2 5 2	nds ToT 3 8 2	PF 4 2 1	FD 3 4 1	7 30 0	AS 2 0 0	TO 5 2 1	ST 3 1 0	Bloo BS 0 2 0	Cks BA 0 1	+/- -1 -25 -21	1 st F S 2 nd F	FG% 3PT% FT% FG%	8-31 2-14 4-6 12-25	25.8% 14.3% 66.7% 48.0%
NO. 10 23 1 2	Name Hayden Brown Gregory "GG" Jacobi Wright Chico Carter,	Jackson II F G Jr. G	Min 19:29 33:37 19:18 38:22	FG M-A 1-4 10-21 0-1 3-8	3P M-A 1-3 4-8 0-0 1-6	FT M-A 4-6 6-8 0-0 1-2	OR 1 3 0	DR 2 5 2 2	nds ToT 3 8 2 2	PF 4 2 1 5	FD 3 4 1	7 30 0 8	AS 2 0 0 0	TO 5 2 1 0	ST 3 1 0 2	Bloc BS 0 2 0 0	Cks BA 0 1 1 0	+/- -1 -25 -21 -13	1 st F 2 nd I	FG% 3PT% FT% FG% 3PT%	8-31 2-14 4-6 12-25 5-14	25.8% 14.3% 66.7% 48.0% 35.7%
NO. 10 23 1	Name Hayden Brown Gregory "GG" Jacobi Wright	Jackson II F G Jr. G	Min 19:29 33:37 19:18 38:22 37:57	FG M-A 1-4 10-21 0-1	3P M-A 1-3 4-8 0-0 1-6 1-9	FT M-A 4-6 6-8 0-0	OR 1 3 0 0 0	DR 2 5 2 2 6	nds ToT 3 8 2 2 6	PF 4 2 1 5 3	FD 3 4 1 1 3	7 30 0 8 11	AS 2 0 0 0 5	TO 5 2 1	ST 3 1 0 2 0	Bloc BS 0 2 0 0 0	Cks BA 0 1 1 0 1	+/- -1 -25 -21 -13 -19	1 st F 2 nd I	FG% 3PT% FT% FG%	8-31 2-14 4-6 12-25	25.8% 14.3% 66.7% 48.0%
NO. 10 23 1 2 5	Name Hayden Brown Gregory "GG" Jacobi Wright Chico Carter,	Jackson II F G Jr. G	Min 19:29 33:37 19:18 38:22	FG M-A 1-4 10-21 0-1 3-8	3P M-A 1-3 4-8 0-0 1-6 1-9 0-0	FT M-A 4-6 6-8 0-0 1-2	OR 1 3 0	DR 2 5 2 2	nds ToT 3 8 2 2	PF 4 2 1 5 3 1	FD 3 4 1 3 2	7 30 0 8 11 6	AS 2 0 0 0 5 0	TO 5 2 1 0	ST 3 1 0 2	Bloc BS 0 2 0 0	Cks BA 0 1 1 0	+/- -1 -25 -21 -13 -19 12	1 st F 2 nd I	FG% 3PT% FT% FG% 3PT% FT%	8-31 2-14 4-6 12-25 5-14	25.8% 14.3% 66.7% 48.0% 35.7%
NO. 10 23 1 2 5 33	Name Hayden Brown Gregory "GG" Jacobi Wright Chico Carter, s Meechie John Josh Gray Zachary Davis	Jackson II F G Jr. G son G	Min 19:29 33:37 19:18 38:22 37:57	FG M-A 1-4 10-21 0-1 3-8 2-11	3P M-A 1-3 4-8 0-0 1-6 1-9	FT M-A 4-6 6-8 0-0 1-2 6-6	OR 1 3 0 0 0	DR 2 5 2 2 6	nds ToT 3 8 2 2 6	PF 4 2 1 5 3	FD 3 4 1 1 3	7 30 0 8 11	AS 2 0 0 0 5	TO 5 2 1 0 1	ST 3 1 0 2 0	Bloc BS 0 2 0 0 0	Cks BA 0 1 1 0 1	+/- -1 -25 -21 -13 -19	1 st F 2 nd I 3 GM F	FG% 3PT% FT% FG% 3PT% FT%	8-31 2-14 4-6 12-25 5-14 15-18 20-56 7-28	25.8% 14.3% 66.7% 48.0% 35.7% 83.3%
NO. 10 23 1 2 5 33	Name Hayden Brown Gregory "GG" Jacobi Wright Chico Carter, « Meechie John Josh Gray	Jackson II F G Jr. G son G	Min 19:29 33:37 19:18 38:22 37:57 21:02	FG M-A 1-4 10-21 0-1 3-8 2-11 2-4	3P M-A 1-3 4-8 0-0 1-6 1-9 0-0	FT M-A 4-6 6-8 0-0 1-2 6-6 2-2	OR 1 3 0 0 0 5	DR 2 5 2 2 6 3	nds ToT 3 8 2 2 6 8	PF 4 2 1 5 3 1	FD 3 4 1 3 2	7 30 0 8 11 6	AS 2 0 0 0 5 0	TO 5 2 1 0 1 1	ST 3 1 0 2 0 0	Bloc BS 0 2 0 0 0 0 0 0	BA 0 1 1 0 1 0	+/- -1 -25 -21 -13 -19 12	1 st F F 2 nd I GM I	FG% 3PT% FT% 3PT% FT% FG% 3PT% FT%	8-31 2-14 4-6 12-25 5-14 15-18 20-56 7-28 19-24	25.8% 14.3% 66.7% 48.0% 35.7% 83.3% 35.7% 25.0% 79.2%
NO. 10 23 1 2 5 33 12	Name Hayden Brown Gregory "GG" Jacobi Wright Chico Carter, w Meechie John Josh Gray Zachary Davis Beniamin Bosi	Jackson II F G Jr. G son G son G smans-	Min 19:29 33:37 19:18 38:22 37:57 21:02 19:05	FG M-A 1-4 10-21 0-1 3-8 2-11 2-4 1-4	3P M-A 1-3 4-8 0-0 1-6 1-9 0-0 0-2	FT M-A 4-6 6-8 0-0 1-2 6-6 2-2 0-0	OR 1 3 0 0 0 0 5 0	DR 2 5 2 6 3 0	nds <u>TOT</u> 3 8 2 2 6 8 0	PF 4 2 1 5 3 1 4	FD 3 4 1 3 2 0	7 30 8 11 6 2	AS 2 0 0 5 0 1	TO 5 2 1 0 1 1 1	ST 3 1 0 2 0 0 0	Bloc BS 0 2 0 0 0 0 0 0	Cks BA 0 1 1 0 1 0 1 0	+/- -1 -25 -21 -13 -19 12 3	1 st F F 2 nd I GM I	FG% 3PT% FT% 3PT% FT% FG% 3PT% FT%	8-31 2-14 4-6 12-25 5-14 15-18 20-56 7-28 19-24	25.8% 14.3% 66.7% 48.0% 35.7% 83.3% 35.7% 25.0%
NO. 10 23 1 2 5 33 12 31	Name Hayden Brown Gregory "GG" Jacobi Wright Chico Carter, , Meechie John Josh Gray Zachary Davis Benjamin Boss Benjamin Boss Verdonk Daniel Hankin:	Jackson II F G Jr. G son G son G smans-	Min 19:29 33:37 19:18 38:22 37:57 21:02 19:05 06:13	FG M-A 1-4 10-21 0-1 3-8 2-11 2-4 1-4 0-0	3P M-A 1-3 4-8 0-0 1-6 1-9 0-0 0-2 0-0	FT M-A 4-6 6-8 0-0 1-2 6-6 2-2 0-0 0-0	OR 1 3 0 0 0 5 0 0	DR 2 5 2 2 6 3 0 2	nds ToT 3 8 2 2 6 8 0 2	PF 4 2 1 5 3 1 4 2	FD 3 4 1 3 2 0 1	7 30 8 11 6 2 0	AS 2 0 0 0 5 0 1 0	TO 5 2 1 0 1 1 1 2	ST 3 1 0 2 0 0 0 0 0	Bloc BS 0 2 0 0 0 0 0 0 0 0 0	cks BA 0 1 1 0 1 0 1 0 1 0	+/- -1 -25 -21 -13 -19 12 3 -3	1 st F F 2 nd I GM I	FG% 3PT% FT% 3PT% FT% FG% 3PT% FT%	8-31 2-14 4-6 12-25 5-14 15-18 20-56 7-28 19-24	25.8% 14.3% 66.7% 48.0% 35.7% 83.3% 35.7% 25.0% 79.2%
NO. 10 23 1 2 5 33 12 31 30	Name Hayden Browr Gregory "GG" Jacobi Wright Chico Carter, , Meechie Johns Josh Gray Zachary Davis Benjamin Bost Verdonk Daniel Hankins n	Jackson II F G Jr. G son G son G smans-	Min 19:29 33:37 19:18 38:22 37:57 21:02 19:05 06:13	FG M-A 1-4 10-21 0-1 3-8 2-11 2-4 1-4 0-0	3P M-A 1-3 4-8 0-0 1-6 1-9 0-0 0-2 0-0	FT M-A 4-6 6-8 0-0 1-2 6-6 2-2 0-0 0-0	OR 1 3 0 0 0 5 0 0 1 2	DR 2 5 2 2 6 3 0 2	nds ToT 3 8 2 2 6 8 0 2 1	PF 4 2 1 5 3 1 4 2	FD 3 4 1 3 2 0 1	7 30 8 11 6 2 0 2	AS 2 0 0 0 5 0 1 0	TO 5 2 1 0 1 1 1 2	ST 3 1 0 2 0 0 0 0 0	Bloc BS 0 2 0 0 0 0 0 0 0 0 0	BA 0 1 1 0 1 0 1 0	+/- -1 -25 -21 -13 -19 12 3 -3	1 st F F 2 nd I GM I	FG% 3PT% FT% 3PT% FT% FG% 3PT% FT%	8-31 2-14 4-6 12-25 5-14 15-18 20-56 7-28 19-24	25.8% 14.3% 66.7% 48.0% 35.7% 83.3% 35.7% 25.0% 79.2%
NO. 10 23 1 2 5 33 12 31 30 Tear	Name Hayden Browr Gregory "GG" Jacobi Wright Chico Carter, , Meechie Johns Josh Gray Zachary Davis Benjamin Bost Verdonk Daniel Hankins n	Jackson II F G Jr. G son G son G smans-	Min 19:29 33:37 19:18 38:22 37:57 21:02 19:05 06:13	FG M-A 1-4 10-21 0-1 3-8 2-11 2-4 1-4 0-0 1-3	3P M-A 1-3 4-8 0-0 1-6 1-9 0-0 0-2 0-0 0-0 0-0	FT M-A 4-6 6-8 0-0 1-2 6-6 2-2 0-0 0-0 0-0 0-0	OR 1 3 0 0 0 5 0 0 1 2	DR 2 5 2 6 3 0 2 0 2 0	nds TOT 3 8 2 2 6 8 0 2 1 3	PF 4 2 1 5 3 1 4 2 1 4 2 1	FD 3 4 1 1 3 2 0 1 1 1 1 1 1 1 1 1 1 1 1 1 1 1 1 1 1	7 30 8 11 6 2 0 2 0	AS 2 0 0 5 0 1 0 0 1 8	TO 5 2 1 0 1 1 1 2 0 1 1 1 1 4	ST 3 1 0 2 0 0 0 0 0 0 0 0 0 0 0 0 0	Bloc BS 0 2 0 0 0 0 0 0 0 0 0 0 0 0	Cks BA 0 1 1 0 1 0 1 0 1 0 0 0	+/- -1 -25 -21 -13 -19 12 3 -3 -3 -8 -15	1 st F F 2 nd I GM I	FG% 3PT% FT% 3PT% FT% FG% 3PT% FT%	8-31 2-14 4-6 12-25 5-14 15-18 20-56 7-28 19-24	25.8% 14.3% 66.7% 48.0% 35.7% 83.3% 35.7% 25.0% 79.2%
NO. 10 23 1 2 5 33 12 31 30 Tear	Name Hayden Browr Gregory "GG" Jacobi Wright Chico Carter, , Meechie Johns Josh Gray Zachary Davis Benjamin Bost Verdonk Daniel Hankins n	Jackson II F G Jr. G son G son G smans-	Min 19:29 33:37 19:18 38:22 37:57 21:02 19:05 06:13	FG M-A 1-4 10-21 0-1 3-8 2-11 2-4 1-4 0-0 1-3 20-56	3P M-A 1-3 4-8 0-0 1-6 1-9 0-0 0-2 0-0 0-0 0-0 7-28	FT M-A 4-6 6-8 0-0 1-2 6-6 2-2 0-0 0-0 0-0 0-0 19-24	0R 1 3 0 0 0 5 0 0 1 2 12	DR 2 5 2 2 6 3 0 2 0 2 0 1 23	nds TOT 3 8 2 2 6 8 0 2 6 8 0 2 1 3 35	PF 4 2 1 5 3 1 4 2 1 2 3 2 3	FD 3 4 1 3 2 0 1 1 16	7 30 8 11 6 2 0 2 0 66	AS 2 0 0 0 5 0 1 0 0 0 8 Te	TO 5 2 1 0 1 1 1 2 0 1 1 1 4 chni	ST 3 1 0 2 0 0 0 0 0 0 0 0 0 0 0 0 0	Bloc BS 0 2 0 0 0 0 0 0 0 0 0 0 0 0 0	Cks BA 0 1 1 0 1 0 1 0 0 0 4 5::N	+/- -1 -25 -21 -13 -19 12 3 -3 -3 -8 -15	1 st F F 2 nd I GM I	FG% 3PT% FT% 3PT% FT% FG% 3PT% FT%	8-31 2-14 4-6 12-25 5-14 15-18 20-56 7-28 19-24	25.8% 14.3% 66.7% 48.0% 35.7% 83.3% 35.7% 25.0% 79.2%
NO. 10 23 1 2 5 33 12 31 30 Tear Tota	Name Hayden Browr Gregory "GG" Jacobi Wright Chico Carter, , Meechie John Josh Gray Zachary Davis Benjamin Bosr Verdonk Daniel Hankin n IIs	Jackson II F G Jr. G son G smans- s-Sanford AUB 26 (2 nd 15:16	Min 19:29 33:37 19:18 38:22 37:57 21:02 19:05 06:13 04:57 US 0 (1 ^{s1} :	FG M-A 1-4 10-21 0-1 3-8 2-11 2-4 1-4 0-0 1-3 20-56 SC 20:00)	3P M-A 1-3 4-8 0-0 1-6 1-9 0-0 0-2 0-0 0-0 0-0 7-28 Poin	FT M-A 4-6 6-8 0-0 1-2 6-6 2-2 0-0 0-0 0-0 0-0	0R 1 3 0 0 0 5 0 0 1 2 12	DR 2 5 2 6 3 0 2 0 2 0	nds TOT 3 8 2 2 6 8 0 2 1 3 35	PF 4 2 1 5 3 1 4 2 1 4 2 1	FD 3 4 1 3 2 0 1 1 16	7 30 8 11 6 2 0 2 0 66	AS 2 0 0 5 0 1 0 0 1 8	TO 5 2 1 0 1 1 1 2 0 1 1 1 4 chni Peri	ST 3 1 0 2 0 0 0 0 0 0 0 0 0 0 0 0 0	Bloc BS 0 2 0 0 0 0 0 0 0 0 0 0 0 0 0	Cks BA 0 1 1 0 1 0 1 0 0 4 s::N	+/- -1 -25 -21 -13 -19 12 3 -3 -3 -8 -15	1 st F F 2 nd I GM I	FG% 3PT% FT% 3PT% FT% FG% 3PT% FT%	8-31 2-14 4-6 12-25 5-14 15-18 20-56 7-28 19-24	25.8% 14.3% 66.7% 48.0% 35.7% 83.3% 35.7% 25.0% 79.2%
NO. 10 23 1 2 5 33 12 31 30 Tear Tota Bigg	Name Hayden Browr Gregory "GG" Jacobi Wright Chico Carter, , Meechie John Josh Gray Zachary Davis Benjamin Bosr Verdonk Daniel Hankin n IIs	Jackson II F G Jr. G son G s mans- s-Sanford AUB	Min 19:29 33:37 19:18 38:22 37:57 21:02 19:05 06:13 04:57	FG M-A 1-4 10-21 0-1 3-8 2-11 2-4 1-4 0-0 1-3 20-56 SC 20:00)	3P M-A 1-3 4-8 0-0 1-6 1-9 0-0 0-2 0-0 0-0 0-0 7-28 Poin	FT M-A 4-6 6-8 0-0 1-2 6-6 2-2 0-0 0-0 0-0 0-0 0-0 19-24 ts from	0R 1 3 0 0 0 5 0 0 1 2 12	DR 2 5 2 6 3 0 2 0 1 23 AL	nds TOT 3 8 2 2 6 8 0 2 1 3 35 JB U 2 JB U	PF 4 2 1 5 3 1 4 2 1 2 3 5 3 5 5 5 5 5 5 5 5 5 5 5 5 5 5 5 5	FD 3 4 1 1 3 2 0 1 1 16 P	7 30 8 11 6 2 0 2 0 66	AS 2 0 0 5 0 1 0 0 8 Te d by 1s	TO 5 2 1 0 1 1 1 2 0 1 1 1 4 chni Periot t 2 2 1 0 1 1 2 0 1 1 1 2 0 1 1 1 2 1 2 1 1 2 1 1 2 1 1 1 2 1 1 1 1 1 1 1 2 1 1 1 1 1 1 1 2 1 1 1 1 1 1 1 1 1 1 1 1 1	ST 3 1 0 2 0 0 0 0 0 0 0 0 0 0 0 0 0	Bloc BS 0 2 0 0 0 0 0 0 0 0 0 0 0 0 0	Cks BA 0 1 1 0 1 0 1 0 0 4 s::N	+/- -1 -25 -21 -13 -19 12 3 -3 -3 -8 -15	1 st F F 2 nd I GM I	FG% 3PT% FT% 3PT% FT% FG% 3PT% FT%	8-31 2-14 4-6 12-25 5-14 15-18 20-56 7-28 19-24	25.8% 14.3% 66.7% 48.0% 35.7% 83.3% 35.7% 25.0% 79.2%
NO. 10 23 1 2 5 33 12 31 30 Tear Tota Bigg Besl	Name Hayden Brown Gregory "GG" Jacobi Wright Chico Carter, Meechie John Josh Gray Zachary Davis Benjamin Bost Verdonk Daniel Hankin: n Is	Jackson II F G Jr. G son G son G s s-Sanford AUB 26 (2 nd 15:16 7(1 st 17:09)	Min 19:29 33:37 19:18 38:22 37:57 21:02 19:05 06:13 04:57 US 0 (1 ^{s1} :	FG M-A 1-4 10-21 0-1 3-8 2-11 2-4 1-4 0-0 1-3 20-56 SC 20:00)	3P M-A 1-3 4-8 0-0 1-6 1-9 0-0 0-2 0-0 0-0 0-0 7-28 Poin Turn Pain	FT M-A 4-6 6-8 0-0 1-2 6-6 2-2 0-0 0-0 0-0 0-0 0-0 19-24 ts from	0R 1 3 0 0 0 5 0 0 1 2 12 12	DR 2 5 2 2 6 3 0 2 0 1 23 AL 2 4	nds TOT 3 8 2 6 8 0 2 1 3 35 JB U 2 6 3	PF 4 2 1 5 3 1 4 2 1 23 ISC 5	FD 3 4 1 1 3 2 0 1 1 16 P	7 30 8 11 6 2 0 2 0 66	AS 2 0 0 5 0 1 0 0 8 Te d by	TO 5 2 1 0 1 1 1 2 0 1 1 1 4 chni Periodit 1 2 2 1 1 2 1 1 1 2 1 1 1 1 1 2 1 1 1 1 1 1 1 1 1 1 1 1 1	ST 3 1 0 2 0 0 0 0 0 0 0 0 0 0 0 0 0	Bloc BS 0 2 0 0 0 0 0 0 0 0 0 0 0 0 0	Cks BA 0 1 1 0 1 0 1 0 0 4 s::N	+/- -1 -25 -21 -13 -19 12 3 -3 -3 -8 -15	1 st F F 2 nd I GM I	FG% 3PT% FT% 3PT% FT% FG% 3PT% FT%	8-31 2-14 4-6 12-25 5-14 15-18 20-56 7-28 19-24	25.8% 14.3% 66.7% 48.0% 35.7% 83.3% 35.7% 25.0% 79.2%
NO. 10 23 1 2 5 33 12 31 30 Tear Tota Bigg Best	Name Hayden Browr Gregory "GG" Jacobi Wright Chico Carter, Meechie John Josh Gray Zachary Davis Benjamin Bos Verdonk Daniel Hankin: n Is sest lead Scoring Run	Jackson II F G Jr. G son G son G s s-Sanford AUB 26 (2 nd 15:16 7(1 st 17:09)	Min 19:29 33:37 19:18 38:22 37:57 21:02 19:05 06:13 04:57	FG M-A 1-4 10-21 0-1 3-8 2-11 2-4 1-4 0-0 1-3 20-56 SC 20:00)	3P M-A 1-3 4-8 0-0 1-6 1-9 0-0 0-2 0-0 0-0 0-0 7-28 7-28 Poin Turn Pain Secco	FT M-A 4-6 6-8 0-0 1-2 6-6 2-2 0-0 0-0 0-0 0-0 19-24 ts from iovers t	0R 1 3 0 0 0 5 0 0 1 2 12 12	DR 2 5 2 2 6 3 0 2 0 1 23 AL 2 4	nds TOT 3 8 2 6 8 0 2 1 3 35 JB U 2 6 3 2 2 1 3 3 3 5 2 2 6 8 0 2 2 6 8 0 2 2 6 8 0 2 2 6 8 0 2 2 6 8 0 2 2 6 8 0 2 2 6 8 0 2 2 6 8 0 2 2 6 8 0 2 2 6 8 0 2 2 6 8 0 2 2 6 8 0 2 2 6 8 0 2 2 6 8 0 2 2 1 1 1 1 1 1 1 1 1 1 1 1 1	PF 4 2 1 5 3 1 4 2 1 2 3 1 2 3 SC 5 20	FD 3 4 1 1 3 2 0 1 1 16	7 30 8 11 6 2 0 2 0 66	AS 2 0 0 5 0 1 0 0 8 Te d by 1s	TO 5 2 1 0 1 1 1 2 0 1 1 1 1 2 0 1 1 1 1 2 0 1 1 1 2 0 1 1 1 2 0 1 1 1 1 2 0 1 1 1 1 1 1 1 1 1 1 1 1 1	ST 3 1 0 2 0 0 0 0 0 0 0 0 0 0 0 0 0	Bloc BS 0 2 0 0 0 0 0 0 0 0 0 0 0 0 0	Cks BA 0 1 1 0 1 0 0 0 4 5::N	+/- -1 -25 -21 -13 -19 12 3 -3 -3 -8 -15	1 st F F 2 nd I GM I	FG% 3PT% FT% 3PT% FT% FG% 3PT% FT%	8-31 2-14 4-6 12-25 5-14 15-18 20-56 7-28 19-24	25.8% 14.3% 66.7% 48.0% 35.7% 83.3% 35.7% 25.0% 79.2%

GAME 20 | TEXAS A&M 79, NO. 15 AUBURN 63

	-777					C	Tex	xas	ketbal A&N Neville	/ at	Aul	burr								Game	Time: 8:00 F Duration: 2: indance: 9,1
-								2022-1	23 Mer	n's Ba	skett	ball				Off	ficials	: Joe L	indsay, Chu	ok Jones, ≬	Aichael Robe
exas	s A&M - 79		Re	cord: 14																	
				FG	3P	FT		bou		Fo		ΤР	AS	то	ST	Blog		+/-		oting By	
	. Name		Min	M-A	M-A	M-A	OR		тот	PF			-	-	-	ľ	BA		1 st FG?		
15	Henry Coleman I		30:26	2-5	0-0	3-4	0	5	5	4	2	7	1	1	2	0	3	10	3PT		54.5%
34	Julius Marble	F	22:25	4-7	0-0	1-2	1	2	3	3	1	9	0	2	1	0	1	-3	FT9		83.3%
0	Dexter Dennis	G	25:42	2-7	1-4	0-0	2	2	4	4	0	5	1	0	1	0	2	-5	2nd FG?	9-26	34.6%
4	Wade Taylor IV	G	20:49	6-9	3-5	0-0	0	2	2	4	0	15	4	4	1	0	1	10	3PT	% 1-8	12.5%
23	Tyrece Radford	G	37:31	8-17	3-7	11-12	3	6	9	1	7	30	2	1	1	0	2	9	FT9	15-18	3 83.3%
11	Andersson Garcia	ia	25:59	2-3	0-0	3-3	2	4	6	2	3	7	0	0	1	1	1	21	GM FG?		
20	Andre Gordon		22:19	1-4	0-1	2-3	0	1	1	0	3	4	2	0	1	0	0	14	3PT		
2	Hayden Hefner		13:48	1-3	0-2	0-0	0	1	1	0	2	2	1	1	0	0	0	21	FT9	20-24	4 83.3%
1	Khalen Robinson	1	01:01	0-0	0-0	0-0	0	0	0	0	0	0	0	0	0	0	0	3	De	ad Ball Re	bounds: 2,
Tear	m						1	1	2			0		0							
Tota	als			26-55	7-19	20-24	9	24	33	10	10	79	11	9	8	1	10	16			
							9	24	33	18	18	13	Te		-	Fouls	-				
	ırn - 63		Re	cord: 16				bour		18				chni	cal	÷	s::N	ONE	Sho	otina Bv	Period
lubu			Re Min	cord: 16	5-4 (6-2	2)		bour		Foi		тр		chni	-	Fouls	s::N		Sho 1 st FG		
lubu	ırn - 63	F		cord: 16 FG	5-4 (6-2 3P	2) FT	Re	bour	nds	Foi	JIS			chni	cal	Fouls	s::No	ONE		11-2	
Aubu NO.	ırn - 63 . Name	F	Min	FG M-A	6-4 (6-2 3P M-A	2) FT M-A	Re	bour	nds TOT	Fo	uls FD	ТР	AS	TO	st	Fouls Bloc BS	s::N ks BA	-/+	1 st FG	5 11-23 % 3-11	3 47.8%
NO.	Irn - 63 . Name Jaylin Williams	F	Min 27:35	FG M-A 3-5	6-4 (6-2 3P M-A 0-2	FT M-A 2-3	Rel OR	bour DR 2	nds TOT 3	Foi PF 2	uls FD 2	TP	AS 7	TO 0	ST 0	Bloc BS 1	s::N ks BA 0	-/+	1 st FG? 3PT	5-8	3 47.8% 27.3% 62.5%
NO. 2 4	Irn - 63 . Name Jaylin Williams Johni Broome	F	Min 27:35 33:26	FG M-A 3-5 6-12	3P M-A 0-2 0-0	FT M-A 2-3 4-7	Rel OR 1 2	bour DR 2 5	nds TOT 3 7	For PF 2 3	JIS FD 2 6	TP 8 16	AS 7	TO 2	ST 0 0	Bloc BS 1 7	s::No ba BA 0 1	+/- -8 -11	1 st FG9 3PT FT9	5-8 5-8 5-10-20	3 47.8% 27.3% 62.5%
NO. 2 4 1	rrn - 63 . Name Jaylin Williams Johni Broome Wendell Green Jr	r. G	Min 27:35 33:26 33:00	FG M-A 3-5 6-12 4-10	5-4 (6-2 3P M-A 0-2 0-0 1-4	P) FT M-A 2-3 4-7 7-9	Rei 0R 1 2 0	bour DR 2 5 1	nds ToT 3 7 1	Foi PF 2 3 4	JIS FD 2 6 5	TP 8 16 16	AS 7 0 5	TO 0 2 4	ST 0 2	Bloc BS 1 7 0	s::No ba BA 0 1 0	+/- -8 -11 -13	1 st FG? 3PT FT? 2 nd FG?	5 11-2 5 3-11 5-8 5 10-26 % 0-5	3 47.8% 27.3% 62.5% 5 38.5% 0.0%
NO. 2 4 1 12	rrn - 63 Jaylin Williams Johni Broome Wendell Green Jr Zep Jasper	r. G G	Min 27:35 33:26 33:00 21:37	FG M-A 3-5 6-12 4-10 2-4	3P M-A 0-2 0-0 1-4 2-4	FT M-A 2-3 4-7 7-9 0-0	Rei 0R 1 2 0 0	DR 2 5 1 1	nds TOT 3 7 1 1	For PF 2 3 4 2	JIS FD 2 6 5 1	TP 8 16 16 6	AS 7 0 5 0	TO 0 2 4 0	ST 0 2 0	Bloc BS 1 7 0 0	s::No ba BA 0 1 0 0 0	+/- -8 -11 -13 -7	1 st FG9 3PT FT9 2 nd FG9 3PT	5 11-23 3 3-11 5-8 5-8 10-26 5 10-26 5 10 100 5 10 10000000000	3 47.8% 27.3% 62.5% 5 38.5% 0.0% 5 81.3%
NO. 2 4 1 12 22	nn - 63 Jaylin Williams Johni Broome Wendell Green Jrr Zep Jasper Allen Flanigan	r. G G	Min 27:35 33:26 33:00 21:37 29:42	Cord: 16 FG M-A 3-5 6-12 4-10 2-4 3-10	5-4 (6-2 3P M-A 0-2 0-0 1-4 2-4 0-3	FT M-A 2-3 4-7 7-9 0-0 2-2	Rei 0R 1 2 0 1	bour DR 2 5 1 1 3	nds TOT 3 7 1 1 4	Foi PF 2 3 4 2 1	JIS FD 2 6 5 1 2	TP 8 16 16 6 8	AS 7 0 5 0 0	TO 0 2 4 0 0	ST 0 2 0 0	Bloc BS 1 7 0 0 0	<pre>s::No ks BA 0 1 0 0 0 0 0</pre>	+/- -8 -11 -13 -7 -16	1 st FG9 3PT FT9 2 nd FG9 3PT FT9	5 11-23 5 3-11 5 5-8 10-26 5 0-5 13-16 5 21-49	3 47.8% 27.3% 62.5% 5 38.5% 0.0% 5 81.3% 9 42.9%
NO. 2 4 1 12 22 0	Irn - 63 Jaylin Williams Johni Broome Wendell Green Jr Zep Jasper Allen Flanigan K.D. Johnson	r. G G	Min 27:35 33:26 33:00 21:37 29:42 18:23	FG M-A 3-5 6-12 4-10 2-4 3-10 2-6	5-4 (6-2 3P M-A 0-2 0-0 1-4 2-4 0-3 0-2	P) FT M-A 2-3 4-7 7-9 0-0 2-2 1-1	Rel 0R 1 2 0 1 2	bour 2 5 1 1 3 1	nds TOT 3 7 1 1 4 3	Foi PF 2 3 4 2 1 3	FD 2 6 5 1 2 1	TP 8 16 16 6 8 5	AS 7 0 5 0 0 1	TO 0 2 4 0 0 3	ST 0 2 0 0 0	Bloc BS 1 7 0 0 0 0 0	s::No BA 0 1 0 0 0 0 0	+/- -8 -11 -13 -7 -16 -9	1 ⁵¹ FG9 3PT FT9 2 nd FG9 3PT FT9 GM FG9	5 11-2: 5 3-11 5-8 10-2: 5 0-5 13-1: 5 21-4: 5 3-16	3 47.8% 27.3% 62.5% 5 38.5% 0.0% 5 81.3% 9 42.9% 18.8%
NO. 2 4 1 22 22 0 44	Irn - 63 Jaylin Williams Johni Broome Wendell Green Jr Zep Jasper Allen Flanigan K.D. Johnson Dylan Cardwell	r. G G	Min 27:35 33:26 33:00 21:37 29:42 18:23 06:34	FG M-A 3-5 6-12 4-10 2-4 3-10 2-6 0-0	5-4 (6-2 3P M-A 0-2 0-0 1-4 2-4 0-3 0-2 0-0	FT M-A 2-3 4-7 7-9 0-0 2-2 1-1 0-0	Rel 0R 1 2 0 1 2 0	bour DR 2 5 1 1 3 1 0	nds <u>TOT</u> 3 7 1 1 4 3 0	For PF 2 3 4 2 1 3 2	uls FD 2 6 5 1 2 1 0	TP 8 16 16 6 8 5 0	AS 7 0 5 0 0 1 0	TO 2 4 0 3 3	ST 0 2 0 0 0 0 0	Bloc BS 1 7 0 0 0 0 2	s::No ba 0 1 0 0 0 0 0 0 0	+/- -8 -11 -13 -7 -16 -9 -5	1 st FG9 3PT FT9 2 nd FG9 3PT FT9 GM FG9 3PT FT9	5 11-2: 5 3-11 5-8 10-28 5 10-28 5	3 47.8% 27.3% 62.5% 5 38.5% 0.0% 5 81.3% 9 42.9% 18.8%
NO. 2 4 12 22 0 44 5	Im - 63 Jaylin Williams Johni Broome Wendell Green Jr Zep Jasper Allen Flanigan K.D. Johnson Dylan Cardwell Chris Moore	r. G G	Min 27:35 33:26 33:00 21:37 29:42 18:23 06:34 12:25	Cord: 16 FG M-A 3-5 6-12 4-10 2-4 3-10 2-6 0-0 0-0 0-0	5-4 (6-2 3P M-A 0-2 0-0 1-4 2-4 0-3 0-2 0-0 0-0 0-0	FT M-A 2-3 4-7 7-9 0-0 2-2 1-1 0-0 0-0	Rel 0R 1 2 0 0 1 2 0 0	DR 2 5 1 1 3 1 0 1	nds TOT 3 7 1 1 4 3 0 1	For PF 2 3 4 2 1 3 2 1	uls FD 2 6 5 1 2 1 0 0	TP 8 16 16 6 8 5 0	AS 7 0 5 0 0 1 0 0	TO 0 2 4 0 3 3 1	ST 0 0 2 0 0 0 0 0 0 0 0 0 0	Bloc BS 1 7 0 0 0 0 2 0	SERVICE BA 0 1 0 0 0 0 0 0 0 0 0 0 0 0 0	+/- -8 -11 -13 -7 -16 -9 -5 -8	1 st FG9 3PT FT9 2 nd FG9 3PT FT9 GM FG9 3PT FT9	5 11-2: 5 3-11 5-8 10-28 5 10-28 5	3 47.8% 27.3% 62.5% 62.5% 38.5% 0.0% 81.3% 9 42.9% 18.8% 4
NO. 2 4 1 12 22 0 44 5 3 24	rm - 63 Jaylin Williams Johni Broome Wendell Green Jr Zep Jasper Allen Flanigan Dylan Cardwell Chris Moore Tre Donaldson Lior Berman	r. G G	Min 27:35 33:26 33:00 21:37 29:42 18:23 06:34 12:25 07:00	Cord: 16 FG M-A 3-5 6-12 4-10 2-4 3-10 2-6 0-0 0-0 0-0 0-0 0-0	5-4 (6-2 3P M-A 0-2 0-0 1-4 2-4 0-3 0-2 0-0 0-2 0-0 0-0 0-0 0-0 0-0	FT M-A 2-3 4-7 7-9 0-0 2-2 1-1 0-0 0-0 2-2	Rel OR 1 2 0 0 1 2 0 0 0 0 0 0 0 0 0 0 0 0 0	bour DR 2 5 1 1 3 1 0 1 0	nds <u>TOT</u> 3 7 1 1 4 3 0 1 0 1 0	PF 2 3 4 2 1 3 2 1 0	uls FD 2 6 5 1 2 1 0 0 1	TP 8 16 16 6 8 5 0 0 2	AS 7 0 5 0 0 1 0 0 0	TO 0 2 4 0 3 3 1 0	ST 0 2 0 0 0 0 0 0 0 0 0 0 0 0 0 0 0 0	Bloc BS 1 7 0 0 0 0 2 0 0 0 0	SEE BA 0 1 0 0 0 0 0 0 0 0 0 0 0 0 0	+/- -8 -11 -13 -7 -16 -9 -5 -5 -8 -3	1 st FG9 3PT FT9 2 nd FG9 3PT FT9 GM FG9 3PT FT9	5 11-2: 5 3-11 5-8 10-28 5 10-28 5	3 47.8% 27.3% 62.5% 62.5% 38.5% 0.0% 81.3% 9 42.9% 18.8% 4
NO. 2 4 1 12 22 0 44 5 3	rrn - 63 Jaylin Williams Johni Broome Wendell Green Jr Zep Jasper Allen Flanigan K.D. Johnson Dylan Cardwell Chris Moore Tre Donaldson Lior Berman m	r. G G	Min 27:35 33:26 33:00 21:37 29:42 18:23 06:34 12:25 07:00	Cord: 16 FG M-A 3-5 6-12 4-10 2-4 3-10 2-6 0-0 0-0 0-0 0-0 0-0	5-4 (6-2 3P M-A 0-2 0-0 1-4 2-4 0-3 0-2 0-0 0-2 0-0 0-0 0-0 0-0 0-0	P) FT M-A 2-3 4-7 7-9 0-0 2-2 1-1 0-0 0-0 2-2 0-0 2-2 0-0	Rel 0R 1 2 0 0 1 2 0 0 0 0 0 0 1 2 0 0 1 2 0 0 1 2 0 0 1 2 0 0 1 2 0 0 1 2 0 0 1 2 0 0 1 2 0 0 1 2 0 0 1 2 0 0 1 1 2 0 0 1 1 2 0 0 1 1 2 0 0 1 1 2 0 0 1 1 2 0 0 1 1 2 0 0 1 1 2 0 0 1 1 2 0 0 1 1 2 0 0 1 1 2 0 0 1 1 2 0 0 1 1 2 0 0 1 1 2 0 0 1 1 2 0 0 1 1 2 0 0 1 1 2 0 0 0 1 1 2 0 0 0 1 1 2 0 0 0 1 1 2 0 0 0 1 1 2 0 0 0 1 1 2 0 0 0 1 1 2 0 0 0 0 1 1 2 0 0 0 0 0 0 0 0 0 0 0 0 0	bour DR 2 5 1 1 3 1 0 1 0 4	nds <u>TOT</u> 3 7 1 1 4 3 0 1 0 4 4	PF 2 3 4 2 1 3 2 1 0	JIS FD 2 6 5 1 2 1 0 0 1 0	TP 8 16 6 8 5 0 0 2 2	AS 7 0 5 0 0 1 0 0 0	TO 0 2 4 0 0 3 3 1 0 0 0	ST 0 2 0 0 0 0 0 0 0 0 0 0 0 0 0 0 0 0	Bloc BS 1 7 0 0 0 0 2 0 0 0 0	SEE BA 0 1 0 0 0 0 0 0 0 0 0 0 0 0 0	+/- -8 -11 -13 -7 -16 -9 -5 -5 -8 -3	1 st FG9 3PT FT9 2 nd FG9 3PT FT9 GM FG9 3PT FT9	5 11-2: 5 3-11 5-8 10-28 5 10-28 5	3 47.8% 27.3% 62.5% 62.5% 38.5% 0.0% 81.3% 9 42.9% 18.8% 4
NO. 2 4 1 12 22 0 44 5 3 24 Tear	rrn - 63 Jaylin Williams Johni Broome Wendell Green Jr Zep Jasper Allen Flanigan K.D. Johnson Dylan Cardwell Chris Moore Tre Donaldson Lior Berman m	r. G G	Min 27:35 33:26 33:00 21:37 29:42 18:23 06:34 12:25 07:00	FG M-A 3-5 6-12 4-10 2-4 3-10 2-6 0-0 0-0 0-0 0-0 1-2	-4 (6-2 3P M-A 0-2 0-0 1-4 2-4 0-3 0-2 0-0 0-0 0-0 0-0 0-0 0-1	P) FT M-A 2-3 4-7 7-9 0-0 2-2 1-1 0-0 0-0 2-2 0-0 2-2 0-0	Rel 0R 1 2 0 0 1 2 0 0 0 0 0 0 1 2 0 0 1 2 0 0 1 2 0 0 1 2 0 0 1 2 0 0 1 2 0 0 1 2 0 0 1 2 0 0 1 2 0 0 1 2 0 0 1 1 2 0 0 1 1 2 0 0 1 1 2 0 0 1 1 2 0 0 1 1 2 0 0 1 1 2 0 0 1 1 2 0 0 1 1 2 0 0 1 1 2 0 0 1 1 2 0 0 1 1 2 0 0 1 1 2 0 0 1 1 2 0 0 1 1 2 0 0 1 1 2 0 0 1 1 2 0 0 0 1 1 2 0 0 0 1 1 2 0 0 0 1 1 2 0 0 0 1 1 2 0 0 0 1 1 2 0 0 0 1 1 2 0 0 0 0 1 1 2 0 0 0 0 0 0 0 0 0 0 0 0 0	bour DR 2 5 1 1 3 1 0 1 0 4 3	nds <u>TOT</u> 3 7 1 1 4 3 0 1 0 4 4 4 4 4 4 5 7 1 1 1 1 4 3 0 1 1 4 3 0 1 1 4 3 1 1 1 1 1 1 1 1 1 1 1 1 1	For PF 2 3 4 2 1 3 2 1 0 0	JIS FD 2 6 5 1 2 1 0 0 1 0	TP 8 16 6 8 5 0 0 2 2 0	AS 7 0 5 0 0 1 0 0 0 1 1 1 1 4	TO 0 2 4 0 0 3 3 1 0 0 0 13	ST 0 0 2 0 0 0 0 0 0 0 0 0 0 1 3	Bloc BS 1 7 0 0 0 0 0 0 0 0 0 0 0 0 0	s::No basic	+/- -8 -11 -13 -7 -16 -9 -5 -5 -8 -3 0 -16	1 st FG9 3PT FT9 2 nd FG9 3PT FT9 GM FG9 3PT FT9	5 11-2: 5 3-11 5-8 10-28 5 10-28 5	3 47.8% 27.3% 62.5% 62.5% 38.5% 0.0% 81.3% 9 42.9% 18.8% 4
NO. 2 4 1 12 22 0 44 5 3 24 Tear	rrn - 63 Jaylin Williams Johni Broome Wendell Green Jr Zep Jasper Allen Flanigan K.D. Johnson Dylan Cardwell Chris Moore Tre Donaldson Lior Berman m	r. G G	Min 27:35 33:26 33:00 21:37 29:42 18:23 06:34 12:25 07:00	Cord: 16 FG 3-5 6-12 4-10 2-4 3-10 2-4 3-10 2-6 0-0 0-0 0-0 1-2 21-49	5-4 (6-2 3P M-A 0-2 0-0 1-4 2-4 0-3 0-2 0-0 0-0 0-0 0-0 0-1 3-16	e) FT M-A 2-3 4-7 7-9 0-0 2-2 1-1 0-0 0-0 2-2 0-0 18-24	Rei 0R 1 2 0 0 1 2 0 0 0 0 0 0 1 7	bour DR 2 5 1 1 3 1 0 1 0 4 3 21	nds TOT 3 7 1 1 4 3 0 1 0 4 4 28	For PF 2 3 4 2 1 3 2 1 0 0 18	JIS FD 2 6 5 1 2 1 0 0 1 0 1 0 1 8	TP 8 16 6 8 5 0 2 2 0 63	AS 7 0 5 0 0 1 0 0 0 1 1 14 14	TO 0 2 4 0 0 3 3 1 0 0 0 13 echni	ST 0 0 2 0 0 0 0 0 0 0 0 0 1 3 ical	Bloc BS 1 7 0 0 0 0 0 0 0 0 0 0 0 0 0 0 0 0 0 0	s::No basic	+/- -8 -11 -13 -7 -16 -9 -5 -5 -8 -3 0 -16	1 st FG9 3PT FT9 2 nd FG9 3PT FT9 GM FG9 3PT FT9	5 11-2: 5 3-11 5-8 10-28 5 10-28 5	3 47.8% 27.3% 62.5% 62.5% 38.5% 0.0% 81.3% 9 42.9% 18.8% 4 4 75.0%
NO. 2 4 1 22 0 44 5 3 24 Tear Tota	rrn - 63 Name Jaylin Williams Johni Broome Wendell Green Jrr Zep Jasper Allen Flanigan Dylan Cardwell Chris Moore Tre Donaldson Lior Berman m	r. G G	Min 27:35 33:26 33:00 21:37 29:42 18:23 06:34 12:25 07:00 10:18 AUI	Cord: 16 FG M-A 3-5 6-12 4-10 2-4 3-10 2-4 3-10 2-6 0-0 0-0 0-0 1-2 21-49 B	5-4 (6-2 3P M-A 0-2 0-0 1-4 2-4 0-3 0-2 0-0 0-0 0-0 0-0 0-1 3-16 Point	e) FT M-A 2-3 4-7 7-9 0-0 2-2 1-1 0-0 0-0 2-2 0-0 18-24 ts from	Rei 0R 1 2 0 0 1 2 0 0 0 0 0 0 1 7	bour DR 2 5 1 1 3 1 0 1 0 4 3 21 TAI	nds TOT 3 7 1 1 4 3 0 1 0 4 4 28 M AI	PF 2 3 4 2 1 3 2 1 0 0 0 18	JIS FD 2 6 5 1 2 1 0 0 1 0 1 0 1 8	TP 8 16 6 8 5 0 2 2 0 63	AS 7 0 5 0 0 1 0 0 1 1 14 14 Te	TO 0 2 4 0 0 3 3 1 0 0 0 13 chni Perio	ST 0 0 2 0 0 0 0 0 0 0 0 0 0 0 0 0 0 0 1 3 3 1 3	Bloc BS 1 7 0 0 0 0 0 0 0 0 10 Fouls Corin	SERVICE SEA	+/- -8 -11 -13 -7 -16 -9 -5 -5 -8 -3 0 -16	1 st FG9 3PT FT9 2 nd FG9 3PT FT9 GM FG9 3PT FT9	5 11-2: 5 3-11 5-8 10-28 5 10-28 5	3 47.8% 27.3% 62.5% 62.5% 38.5% 0.0% 81.3% 9 42.9% 18.8% 4 4 75.0%
NO. 2 4 1 22 2 2 2 2 2 4 5 3 2 4 4 5 3 2 4 4 5 3 2 4 Tear Tota Bigg	rm - 63 Name Jaylin Williams Johni Broome Wendell Green Jr Zep Jasper Allen Flanigan Dylan Cardwell Chris Moore Tre Donaldson Lior Berman m m gest lead 16 16 16 16 16 16 16 16 16 16	r. G G G (2010) (2 nd 0:03)	Min 27:35 33:26 33:00 21:37 29:42 18:23 06:34 12:25 07:00 10:18 AUI	cord: 16 FG MA 3-5 6-12 4-10 2-4 3-10 2-6 0-0 0-0 0-0 1-2 21-49 8 7:41)	5-4 (6-2 3P M-A 0-2 0-0 1-4 2-4 0-3 0-2 0-0 0-0 0-0 0-0 0-1 3-16	FT M-A 2-3 4-7 7-9 0-0 2-2 1-1 0-0 2-2 1-1 0-0 2-2 0-0 18-24	Rei 0R 1 2 0 0 1 2 0 0 0 0 0 0 1 7	bour DR 2 5 1 1 3 1 0 1 0 4 3 21	nds TOT 3 7 1 1 4 3 0 1 0 4 4 28 M AI	For PF 2 3 4 2 1 3 2 1 0 0 18	LIS FD 2 6 5 1 2 1 0 0 1 0 1 0 1 8	TP 8 16 16 6 8 5 0 0 2 2 0 63 eriod	AS 7 0 5 0 0 1 0 0 0 1 1 4 14 Te	TO 0 2 4 0 0 3 3 1 0 0 0 13 Periot t 2r	Cal ST 0 0 2 0 0 0 0 0 0 0 0 0 0 0 0 0 0 1 3 3 ical d ST	Bloc BS 1 7 0 0 0 0 0 0 0 0 0 0 0 0 0	SERVICE SEA	+/- -8 -11 -13 -7 -16 -9 -5 -5 -8 -3 0 -16	1 st FG9 3PT FT9 2 nd FG9 3PT FT9 GM FG9 3PT FT9	5 11-2: 5 3-11 5-8 10-28 5 10-28 5	3 47.8% 27.3% 62.5% 62.5% 38.5% 0.0% 81.3% 9 42.9% 18.8% 4 4 75.0%
NO. 2 4 1 22 0 44 5 3 24 5 3 24 Tear Tota Bigg	rm - 63 Name Jaylin Williams Johni Broome Wendell Green Jr Zep Jasper Allen Flanigan Dylan Cardwell Chris Moore Tre Donaldson Lior Berman m m gest lead 16 16 16 16 16 16 16 16 16 16	r. G G G (1 (2 nd 0:03)	Min 27:35 33:26 33:00 21:37 29:42 18:23 06:34 12:25 07:00 10:18 AUI 8 (1 st 1 [:]	cord: 16 FG MA 3-5 6-12 4-10 2-4 3-10 2-6 0-0 0-0 0-0 1-2 21-49 8 7:41)	-4 (6-2 3P M-A 0-2 0-0 1-4 2-4 0-3 0-2 0-0 0-0 0-0 0-0 0-1 3-16 Point Turne Paint	FT M-A 2-3 4-7 7-9 0-0 2-2 1-1 0-0 2-2 1-1 0-0 2-2 0-0 18-24	Re or 1 2 0 0 1 2 0 0 0 0 0 1 7	bour DR 2 5 1 1 3 1 0 1 0 4 3 21 TAI 16	nds TOT 3 7 1 1 4 3 0 1 1 4 3 0 1 1 4 28 M AI	PF 2 3 4 2 1 3 2 1 0 0 0 18 0 0 0	LIS FD 2 6 5 1 2 1 0 0 1 0 1 0 1 8	TP 8 16 6 8 5 0 2 2 0 63	AS 7 0 5 0 0 1 0 0 1 1 14 14 Te	TO 0 2 4 0 0 3 3 1 0 0 0 13 Periot t 2r	Cal ST 0 0 2 0 0 0 0 0 0 0 0 0 0 0 0 0 0 1 3 3 ical d ST	Bloc BS 1 7 0 0 0 0 0 0 0 0 10 Fouls Corin	SERVICE SEA	+/- -8 -11 -13 -7 -16 -9 -5 -5 -8 -3 0 -16	1 st FG9 3PT FT9 2 nd FG9 3PT FT9 GM FG9 3PT FT9	5 11-2: 5 3-11 5-8 10-28 5 10-28 5	3 47.8% 27.3% 62.5% 62.5% 38.5% 0.0% 81.3% 9 42.9% 18.8% 4
NO. 2 4 1 22 0 44 5 3 24 Tear Tota Bigg	rm - 63 Name Jaylin Williams Johni Broome Wendell Green Jr. Zep Jasper Allen Flanigan K.D. Johnson Dylan Cardwell Chris Moore Tre Donaldson Lior Berman m als pest lead 16 t Scoring Run 9	r. G G G i (2 nd 0:03) i(1 st 8:27)	Min 27:35 33:26 33:00 21:37 29:42 18:23 06:34 12:25 07:00 10:18 AUI 8 (1 st 1 [:]	cord: 16 FG MA 3-5 6-12 4-10 2-4 3-10 2-6 0-0 0-0 0-0 1-2 21-49 8 7:41)	-4 (6-2 3P M-A 0-2 0-0 1-4 2-4 0-3 0-2 0-0 0-0 0-0 0-1 3-16 Point Turno Paint Seco	FT M-A 2-3 4-7 7-9 0-0 2-2 1-1 0-0 0-0 2-2 0-0 18-24 18-24 18-24	Rei 0R 1 2 0 1 2 0 0 0 0 0 1 7 n n n	bour DR 2 5 1 1 3 1 0 1 0 4 3 21 TAI 16 34	nds TOT 3 7 1 1 4 3 0 1 0 4 4 28 M AI	For PF 2 3 4 2 1 3 2 1 0 0 1 1 8 6 34 1 3 2 1 3 2 1 0 0 0 1 8 1 1 1 1 1 1 1 1 1 1 1 1 1	UIS FD 2 6 5 1 2 1 0 0 1 0 1 8	TP 8 16 16 6 8 5 0 0 2 2 0 63 eriod	AS 7 0 5 0 0 1 0 0 0 1 1 4 14 Te	TO 0 2 4 0 3 3 1 0 0 0 13 0 0 13 0 0 13 0 0 13 0 0 13 0 0 13 0 0 13 0 0 13 0 0 13 0 0 13 0 0 13 0 0 0 13 0 0 0 13 0 0 0 13 0 0 0 13 0 0 0 0 13 0 0 0 0 0 0 0 0 0 0 0 0 0	Cal ST 0 0 2 0 0 0 0 0 0 0 0 0 0 0 0 0 0 1 3 3 ical d ST	Bloc BS 1 7 0 0 0 0 0 0 0 0 0 0 0 0 0	SERVICE SEA	+/- -8 -11 -13 -7 -16 -9 -5 -5 -8 -3 0 -16	1 st FG9 3PT FT9 2 nd FG9 3PT FT9 GM FG9 3PT FT9	5 11-2: 5 3-11 5-8 10-28 5 10-28 5	3 47.8% 27.3% 62.5% 62.5% 38.5% 0.0% 81.3% 9 42.9% 18.8% 4

2022 | 23 BOX SCORES

GAME 21 | WEST VIRGINIA 80, NO. 15 AUBURN 77

NC	ZAA,						Aut 8/23	wvu	ketbal n at V Coliseu -23 Mer	Ves .m, N	t Vi lorga	rgin	ia				Officia	ls: Gar	v Maxwell, Rick		ince: 14,
ubu	rn - 77		Re	cord: 16	i-5																
				FG	3P	FT	Re	bou	nds		uls	TP	AS	то	ST	Blo		+/-		ng By P	
	Name		Min	M-A	M-A	M-A			TOT		FD				•••	BS	BA		1 st FG%	11-27	40.7
2	Jaylin Williams	F	32:07	7-11	1-3	3-4	1	4	5	2	2	18	1	1	1	1	0	-5	3PT%	2-9	22.2
4	Johni Broome	F	27:33	7-12	0-0	1-1	1	6	7	5	1	15	5	1	0	1	1	8	FT%	5-8	62.5
1	Wendell Green Jr.	G	29:41	2-10	1-5	4-4	0	2	2	2	2	9	5	4	1	0	0	-3	2nd FG%	18-32	56.3
12	Zep Jasper	G	16:00	0-1	0-0	0-0	0	0	0	0	0	0	0	0	1	0	0	-5	3PT%	4-10	40.0
22	Allen Flanigan	G	30:18	4-9	1-4	4-5	2	2	4	4	3	13	0	4	1	0	1	-3	FT%	8-10	80
0	K.D. Johnson		24:00	4-9	1-5	1-3	1	2	3	3	3	10	1	2	3	0	0	2	GM FG%	29-59	49.2
5	Chris Moore		07:53	0-0	0-0	0-0	2	0	2	1	0	0	0	1	0	1	0	2	3PT%	6-19	31.6
44	Dylan Cardwell		12:21	1-1	0-0	0-0	0	3	3	3	1	2	2	0	0	0	0	-10	FT%	13-18	72.2
24	Lior Berman		09:48	1-2	1-1	0-0	0	0	0	1	0	3	0	0	0	0	0	-1	Dead	Ball Reb	ounds:
3	Tre Donaldson		10:19	3-4	1-1	0-1	0	2	2	0	1	7	1	0	0	0	0	0			
Tea	n						2	1	3			0		0							
Tota	ls			29-59	6-19	13-18	9	22	31	21	13	77	15	13	7	3	2	-3			
Vest	Virginia - 80		Re	cord: 13	1-8								Те	echn	ical	Fou	ls::N	ONE			
				FG	3P	FT	Re	bou	Inds	Fo	ouls	тр	AS	то	ST	Blo	ocks	+/-	Shooti	ng By P	eriod
NO.	Name		Min	M-A	M-A	M-A	OR	DR	тот	PF	FD		AS	10	31	BS	BA	+/-	1 st FG%	15-27	55.6
1	Emmitt Matthews Jr.	F	31:18	2-8	0-2	2-2	1	2	3	1	1	6	1	1	0	0	0	1	3PT%	3-7	42.9
3	Tre Mitchell	F	29:05	2-8	0-1	0-0	0	1	1	3	1	4	2	2	0	0	2	4	FT%	12-13	92.3
15	Jimmy Bell Jr.	F	29:00	5-7	0-0	5-5	3	4	7	1	3	15	0	1	3	0	0	4	2nd FG%	10-27	37.0
0	Kedrian Johnson	G	21:19	2-3	1-2	2-4	1	1	2	4	5	7	6	2	2	0	0	5	3PT%	6-13	46.2
	Erik Stevenson	G	37:55	10-17	7-10	4-5	1	5	6	0	5	31	3	2	1	0	0	3	FT%	9-12	75
10			07:11	1-1	0-0	0-0	0	1	1	0	0	2	0	0	0	0	0	0	GM FG%	25-54	46.3
10 11	Mohamed Wague					4-4	2	1	3	0	3	9	3	2	3	0	1	0	3PT%	9-20	45.0
	Mohamed Wague Joe Toussaint		22:40	2-9	1-5									0	0	0					
11			22:40 01:00	2-9 0-0	1-5 0-0	0-0	0	0	0	2	0	0	0	0	0	0	0	0	FT%	21-25	84.0
11 5	Joe Toussaint						0	0	0	2	0	0	0	1	0	0	0	0		21-25 Ball Rebr	_
11 5 14	Joe Toussaint Seth Wilson		01:00	0-0	0-0	0-0	-		-					-							84.0 ounds::
11 5 14 2	Joe Toussaint Seth Wilson Kobe Johnson James Okonkwo		01:00 05:48	0-0 0-0	0-0 0-0	0-0 0-0	0	1	1	0	0	ō	ō	1	0	Ō	0	0			

25-54 9-20 21-25 8 22 30 13 21 80 16 12 9 2 3 3 Technical Fouls::NONE

ALID	M0/11	-						
		Points from	AUB	wvu	Deriod	by De	priod S	coring
		Turnovers	13	17	renou	1st	2nd	TOT
7(2 nd 5:16)	6(1 st 15:10)	Paint	42	24				
	0	Second Chance	10	11	AUB	29	48	77
	0	Fast Breaks	13	9	W/\/11	45	25	80
00:00	38:52	Bench	22	17	***0	40	30	00
	7(2 nd 5:16)	0 (1 st 20:00) 17 (2 nd 19:37) 7(2 nd 5:16) 6(1 st 15:10) 0 0	0 (1st 20:00) 17 (2 nd 19:37) Turnovers 7(2 nd 5:16) 6(1 st 15:10) Paint 0 Second Chance 0 0 Fast Breaks Fast Breaks	Points from AUB 0.(1 st 20:00) 17 (2 nd 19:37) Turnovers 13 7(2 nd 5:16) 6(1 st 15:10) Paint 42 0 Second Chance 10 0 Fast Breaks 13	Points from AUB WVU 0 (1 st 20:00) 17 (2 nd 19:37) Turnovers 13 17 7(2 nd 5:16) 6(1 st 15:10) Paint 42 24 0 5econd Chance 10 11 9 0 Fast Breaks 13 9	O (1 ⁴² 20:00) 17 (2 nd 19:37) Points from AUB [WVU] Period 7(2 nd 5:16) 6(1 ⁴⁴ 15:10) Paint 42 24 AUB AUB	O (1 ⁴² 20:00) 17 (2 nd 19:37) Points from AUB (WU) Period by P	O(1 ⁴¹ 20:00) 17 (2 ⁶⁴ 19:37) Points from AUB [WVU Period by Period 2 Fill 2nd 7(2 ⁶⁴ 5:16) 6(1 ⁵¹ 15:10) Paint 42 24 18 29 48 0 Fast Breaks 13 9 WU 49 29 48

GAME 22 | NO. 23 AUBURN 94, GEORGIA 73

N	CAA					0	02	01/23	gia a Nevili 23 Mer	Are	na, Au	urn uburn	nai				Offi	cials:	Pat Adams, Ow	Attend	
Geor	gia - 73		Re		4-8 (4-5)																
				FG	3P	FT		ebou			uls	ΤР	AS	то	ST	Blo		+/-		ing By P	
NO.	. Name		Min	M-A	M-A	M-A	OR	DR	TOT	PF	FD					BS	BA		1 st FG%	7-22	31.8%
12	Matthew-Alex Moncrieffe	ander F	17:57	3-7	0-0	0-1	2	1	3	з	1	6	1	1	1	0	1	-15	3PT%	4-15 6-9	26.7%
5	Frank Anseler	n C	16:23	0-0	0-0	2-2	1	2	3	3	1	2	0	0	0	0	0	-15	FT% 2 nd FG%	16-31	66.7% 51.6%
0	Terry Roberts	G	19:39	2-5	2-4	1-2	1	1	2	3	1	7	2	3	0	0	0	-17	2*** PG% 3PT%	10-31	52.6%
3	Kario Oquend	o G	20:49	2-8	1-7	5-6	1	2	3	1	3	10	2	2	1	0	0	-10	5P1%	7-10	52.6%
4	Jusaun Holt	G	21:16	3-5	2-3	1-2	2	1	3	1	1	9	1	0	0	0	1	-16	GM EG%	23-53	43.4%
1	Jabri Abdur-R	ahim	23:36	2-6	1-4	1-2	0	2	2	4	3	6	0	1	2	0	0	-9	3PT%	14-34	41.2%
13	Mardrez McB	ride	25:25	6-9	6-8	2-2	0	0	0	1	1	20	з	2	0	0	1	-9	FT%	13-19	68.4%
23	Braelen Bridge	BS	15:17	1-3	0-0	0-0	1	1	2	0	2	2	0	1	0	0	0	-3		Ball Reb	
11	Justin Hill		20:21	2-6	0-4	1-2	0	4	4	2	1	5	4	3	0	0	0	-4	Deau	Dail Nebi	Junus. 1,
15	Jailyn Ingram		16:06	2-4	2-4	0-0	0	3	3	2	2	6	1	0	0	0	0	-8			
10	Jaxon Etter		03:11	0-0	0-0	0-0	1	0	1	0	0	0	0	0	0	0	0	1			
Tea	m						2	0	2			0		0							
	ala												14								
	urn - 94		Re	23-53 cord: 1	14-34 7-5 (7-2) 3P	13-19 FT	11 Re	17	28 nds	20 Fo	16 uls	73	Te			0 Foul Blo	3 s::N		Shoot	ing By P	eriod
NO.	urn - 94 . Name		Min	Cord: 1 FG M-A	7-5 (7-2) 3P M-A	FT M-A	Re	bou	nds TOT	Fo	uls FD	тр	Te	TO	ical ST	Foul Blo BS	s::N cks BA	0NE +/-	1 st FG%	ing By Po 15-33	45.5%
NO.	urn - 94 . Name Jaylin William:		Min 25:28	Cord: 1 FG M-A 2-6	7-5 (7-2) 3P M-A 0-1	FT M-A 0-0	Re OR 2	bou DR 3	nds TOT 5	Fo PF 2	uls FD 2	TP	Te AS 4	TO 0	ical ST 0	Foul Blo BS	s::N cks BA 0	+/- 12	1 st FG% 3PT%	15-33 4-14	45.5% 28.6%
NO. 2 4	urn - 94 . Name Jaylin William Johni Broome	F	Min 25:28 21:41	Cord: 1 FG M-A 2-6 8-11	7-5 (7-2) 3P M-A 0-1 0-2	FT M-A 0-0 3-3	Re OR 2 7	bou DR 3 11	nds TOT 5 18	Fo PF 2 0	uls FD 2 4	TP 4 19	Te AS 4 1	TO 0 0	ST 0 1	Foul Blo BS 1	s::N cks BA 0 0	+/- 12 13	1 st FG% 3PT% FT%	15-33 4-14 8-11	45.59 28.69 72.79
NO. 2 4 1	Jurn - 94 . Name Jaylin William Johni Broome Wendell Gree	n Jr. G	Min 25:28 21:41 25:48	Cord: 1 FG M-A 2-6 8-11 6-11	7-5 (7-2) 3P M-A 0-1 0-2 3-5	FT M-A 0-0 3-3 3-4	Re 0R 2 7 0	bou DR 3 11 2	nds TOT 5 18 2	Fo PF 2 0 2	uls FD 2 4 2	TP 4 19 18	Te AS 4 1 6	TO 0 2	0 1 2	Foul Blo BS 1 1 0	s::N cks BA 0 0 0	+/- 12 13 18	1 st FG% 3PT% FT% 2 nd FG%	15-33 4-14 8-11 21-31	45.5% 28.6% 72.7% 67.7%
NO. 2 4 1 12	Jurn - 94 Jaylin William: Johni Broome Wendell Gree Zep Jasper	n Jr. G	Min 25:28 21:41 25:48 13:34	FG M-A 2-6 8-11 6-11 0-3	7-5 (7-2) 3P M-A 0-1 0-2 3-5 0-2	FT M-A 0-0 3-3 3-4 0-0	Re 0R 2 7 0 0	DR 3 11 2 0	nds ToT 5 18 2 0	Fo PF 2 0 2	uls FD 2 4 2 1	TP 4 19 18 0	AS 4 1 6 0	TO 0 2 0	0 1 2 0	Blo BS 1 1 0 0	s::N BA 0 0 0 0	+/- 12 13 18 9	1 st FG% 3PT% FT% 2 nd FG% 3PT%	15-33 4-14 8-11 21-31 5-11	45.5% 28.6% 72.7% 67.7% 45.5%
NO. 2 4 12 22	. Name Jaylin William Johni Broome Wendell Gree Zep Jasper Allen Flanigan	n Jr. G	Min 25:28 21:41 25:48 13:34 28:59	Cord: 1 FG M-A 2-6 8-11 6-11 0-3 8-10	7-5 (7-2) 3P M·A 0-1 0-2 3-5 0-2 3-5	FT M-A 0-0 3-3 3-4 0-0 3-5	Re 0R 2 7 0 0 0	bou DR 3 11 2 0 1	nds TOT 5 18 2 0 1	Fo PF 2 0 2 1 2	uls FD 2 4 2 1 4	TP 4 19 18 0 22	AS 4 1 6 0 1	TO 0 2 0 0	0 1 2 2	Blo BS 1 1 0 0	s::N BA 0 0 0 0 0	+/- 12 13 18 9 14	1 st FG% 3PT% FT% 2 nd FG% 3PT% FT%	15-33 4-14 8-11 21-31 5-11 5-10	45.59 28.69 72.79 67.79 45.59 509
NO 2 4 1 12 22 0	Irn - 94 Jaylin William Johni Broome Wendell Gree Zep Jasper Allen Flanigan K.D. Johnson	n Jr. G G	Min 25:28 21:41 25:48 13:34 28:59 25:36	Cord: 1 FG M-A 2-6 8-11 6-11 0-3 8-10 4-7	7-5 (7-2) 3P M-A 0-1 0-2 3-5 0-2 3-5 1-3	FT M-A 0-0 3-3 3-4 0-0 3-5 4-5	Re or 2 7 0 0 0 0	DR 3 11 2 0 1 1	nds ToT 5 18 2 0 1 1	Fo PF 2 0 2 1 2 2	uls FD 2 4 2 1 4 2 1 4 2	TP 4 19 18 0 22 13	AS 4 1 6 0 1 1	TO 0 0 2 0 0 1	0 1 2 2 2	Blo BS 1 1 0 0 0	s::N BA 0 0 0 0 0 0	+/- 12 13 18 9 14 15	1 st FG% 3PT% FT% 2 nd FG% 3PT% FT% GM FG%	15-33 4-14 8-11 21-31 5-11 5-10 36-64	45.5% 28.6% 72.7% 67.7% 45.5% 50%
NO 2 4 1 22 22 0 3	um - 94 Jaylin William: Johni Broome Wendell Gree Zep Jasper Allen Flanigan K.D. Johnson Tre Donaldsoi	n Jr. G G G N	Min 25:28 21:41 25:48 13:34 28:59 25:36 14:12	Cord: 1 FG M-A 2-6 8-11 6-11 0-3 8-10 4-7 1-3	7-5 (7-2) 3P M-A 0-1 0-2 3-5 0-2 3-5 1-3 1-1	FT M-A 0-0 3-3 3-4 0-0 3-5 4-5 0-0	Re OR 2 7 0 0 0 0 0 0 0	DR 3 11 2 0 1 1 1	nds TOT 5 18 2 0 1 1 1	F0 PF 2 0 2 1 2 2 0	uls FD 2 4 2 1 4 2 1 4 2 0	TP 4 19 18 0 22 13 3	AS 4 1 6 0 1 1 5	TO 0 0 2 0 0 1 0	ical ST 0 1 2 0 2 2 0	Foul BIO BS 1 1 1 0 0 0 0 0	s::N BA 0 0 0 0 0 0 0 0	+/- 12 13 18 9 14 15 3	1 st FG% 3PT% FT% 2 nd FG% 3PT% GM FG% 3PT%	15-33 4-14 8-11 21-31 5-11 5-10 36-64 9-25	45.5% 28.6% 72.7% 67.7% 45.5% 50% 56.3% 36.0%
NO. 2 4 1 12 22 0 3 44	Im - 94 Jaylin William: Johni Broome Wendell Gree Zep Jasper Allen Flanigan K.D. Johnson Tre Donaldson Dylan Cardwe	n Jr. G G G N	Min 25:28 21:41 25:48 3 13:34 28:59 25:36 14:12 18:19	Cord: 1 FG M-A 2-6 8-11 6-11 0-3 8-10 4-7 1-3 4-5	7-5 (7-2) 3P M-A 0-1 0-2 3-5 0-2 3-5 1-3 1-1 0-0	FT M-A 0-0 3-3 3-4 0-0 3-5 4-5 0-0 0-4	Re OR 2 7 0 0 0 0 0 1	DR 3 11 2 0 1 1 1 4	nds TOT 5 18 2 0 1 1 1 5	F0 PF 2 0 2 1 2 2 0 4	uls FD 2 4 2 1 4 2 1 4 2 0 3	TP 4 19 18 0 22 13 3 8	AS 4 1 6 0 1 1 5 3	TO 0 0 2 0 0 1 0 1	ical ST 0 1 2 0 2 2 0 0 0	Blo BS 1 1 0 0 0 0 0 1	s::N BA 0 0 0 0 0 0 0 0 0 0 0	+/- 12 13 18 9 14 15 3 8	1 st FG% 3PT% 2 nd FG% 3PT% FT% GM FG% 3PT% FT%	15-33 4-14 8-11 21-31 5-11 5-10 36-64 9-25 13-21	45.5% 28.6% 72.7% 67.7% 45.5% 50% 56.3% 36.0% 61.9%
NO. 2 4 12 22 0 3 44 5	Irm - 94 Jaylin William Johni Broome Wendell Gree Zep Jasper Allen Flanigan K.D. Johnson Tre Donaldsoo Dylan Cardwe Chris Moore	n Jr. G G G N	Min 25:28 21:41 25:48 13:34 28:59 25:36 14:12 18:19 13:42	Cord: 1 FG M-A 2-6 8-11 6-11 0-3 8-10 4-7 1-3 4-5 2-5	7-5 (7-2) 3P M-A 0-1 0-2 3-5 0-2 3-5 1-3 1-1 0-0 1-4	FT M-A 0-0 3-3 3-4 0-0 3-5 4-5 0-0 0-4 0-4 0-0	Re or 2 7 0 0 0 0 0 0 1 0	DR 3 11 2 0 1 1 1 4 0	nds TOT 5 18 2 0 1 1 1 5 0 0	Fo PF 2 0 2 1 2 2 0 4 2	uls FD 2 4 2 1 4 2 1 4 2 0 3 0	TP 4 19 18 0 22 13 3 8 5	AS 4 1 6 0 1 1 5 3 1	TO 0 0 2 0 0 1 0 1 0 1 0	ical ST 0 1 2 0 2 2 0 0 0 0	Blo BS 1 1 0 0 0 0 0 1 0	CKS BA 0 0 0 0 0 0 0 0 0 0 0 0 0 0 0 0 0 0	+/- 12 13 18 9 14 15 3 8 12	1 st FG% 3PT% 2 nd FG% 3PT% FT% GM FG% 3PT% FT%	15-33 4-14 8-11 21-31 5-11 5-10 36-64 9-25	45.5% 28.6% 72.7% 67.7% 45.5% 50% 56.3% 36.0% 61.9%
NO. 2 4 12 22 0 3 44 5 24	Jaylin William: Jaylin William: Johni Broome Wendell Gree Zep Jasper Allen Flanigan K.D. Johnson Tre Donaldson Dylan Cardwe Chris Moore Lior Berman	n Jr. G G G N M	Min 25:28 21:41 25:48 13:34 28:59 25:36 14:12 18:19 13:42 11:01	Cord: 1 FG M-A 2-6 8-11 6-11 0-3 8-10 4-7 1-3 4-5 2-5 1-3	7-5 (7-2) 3P M·A 0-1 0-2 3-5 0-2 3-5 1-3 1-1 0-0 1-4 0-2	FT M-A 0-0 3-3 3-4 0-0 3-5 4-5 0-0 0-4 0-0 0-0 0-0	Re OR 2 7 0 0 0 0 0 0 1 0 1	bou DR 3 11 2 0 1 1 1 4 0 0 0	nds TOT 5 18 2 0 1 1 1 5 0 1 1 5 0 1 1 5 0 1 1 5 0 1 1 5 1 8 1 1 1 1 1 1 1 1 1 1 1 1 1	F0 PF 2 0 2 1 2 2 0 4 2 1	uls FD 2 4 2 1 4 2 1 4 2 0 3 0 2	TP 4 19 18 0 22 13 3 8 5 2	AS 4 1 6 0 1 1 5 3 1 0	TO 0 0 2 0 0 1 0 1 0 1 0 1	ical ST 0 1 2 0 2 2 0 0 0 0 1	Blo BS 1 1 0 0 0 0 0 0 1 0 0 0	CKS BA 0 0 0 0 0 0 0 0 0 0 0 0 0 0 0 0 0 0	+/- 12 13 18 9 14 15 3 8 12 7	1 st FG% 3PT% 2 nd FG% 3PT% FT% GM FG% 3PT% FT%	15-33 4-14 8-11 21-31 5-11 5-10 36-64 9-25 13-21	45.5% 28.6% 72.7% 67.7% 45.5% 50% 56.3% 36.0% 61.9%
NO. 2 4 12 22 0 3 44 5 24 20	Im - 94 Jaylin William Johni Broome Wendell Gree Zep Jasper Allen Flanigan K.D. Johnson Tre Donaldso Dylan Cardwe Chris Moore Lior Berman Carter Sobera	n Jr. G G I G N	Min 25:28 21:41 25:48 22:48 22:48 22:48 22:48 22:36 14:12 18:19 13:42 11:01 00:50	Cord: 1 FG M-A 2-6 8-11 6-11 0-3 8-10 4-7 1-3 4-5 2-5	7-5 (7-2) 3P M-A 0-1 0-2 3-5 0-2 3-5 1-3 1-1 0-0 1-4	FT M-A 0-0 3-3 3-4 0-0 3-5 4-5 0-0 0-4 0-4 0-0	Re or 2 7 0 0 0 0 0 0 1 0	boun DR 3 11 2 0 1 1 1 1 4 0 0 0 0	nds TOT 5 18 2 0 1 1 1 5 0 0	Fo PF 2 0 2 1 2 2 0 4 2	uls FD 2 4 2 1 4 2 1 4 2 0 3 0	TP 4 19 18 0 22 13 3 8 5	AS 4 1 6 0 1 1 5 3 1	TO 0 0 2 0 0 1 0 1 0 1 0 1 0 1 0	ical ST 0 1 2 0 2 2 0 0 0 0	Blo BS 1 1 1 0 0 0 0 0 0 0 0 0 0 0 0 0 0 0 0	CKS BA 0 0 0 0 0 0 0 0 0 0 0 0 0 0 0 0 0 0	+/- 12 13 18 9 14 15 3 8 12 7 -3	1 st FG% 3PT% 2 nd FG% 3PT% FT% GM FG% 3PT% FT%	15-33 4-14 8-11 21-31 5-11 5-10 36-64 9-25 13-21	45.5% 28.6% 72.7% 67.7% 45.5% 50% 56.3% 36.0% 61.9%
NO. 2 4 12 22 0 3 44 5 24 20	Mame Jaylin William Johni Broome Wendell Gree Zep Jasper Allen Flanigan K.D. Johnson Tre Donaldsoo Dylan Cardwe Chris Moore Lior Berman Carter Sobera Chandler Leop	n Jr. G G I G N	Min 25:28 21:41 25:48 13:34 28:59 25:36 14:12 18:19 13:42 11:01	FG M-A 2-6 8-11 6-11 0-3 8-10 4-7 1-3 4-5 2-5 1-3 0-0	7-5 (7-2) 3P M-A 0-1 0-2 3-5 0-2 3-5 1-3 1-1 0-0 1-4 0-2 0-0	FT M-A 0-0 3-3 3-4 0-0 3-5 4-5 0-0 0-4 0-0 0-0 0-0 0-0	Re OR 2 7 0 0 0 0 0 1 0 1 0 1 0	bou DR 3 11 2 0 1 1 1 4 0 0 0	nds TOT 5 18 2 0 1 1 1 5 0 1 0 1 0 1 0 1 0	F0 PF 2 0 2 1 2 2 0 4 2 0 4 2 1 0	uls FD 2 4 2 4 2 1 4 2 1 4 2 0 3 0 2 0 2 0	TP 4 19 18 0 22 13 3 8 5 2 0	AS 4 1 6 0 1 1 5 3 1 0 0	TO 0 0 2 0 0 1 0 1 0 1 0 1	ical ST 0 1 2 0 2 2 0 0 0 0 0 1 0 0	Blo BS 1 1 0 0 0 0 0 0 1 0 0 0	Cks BA 0 0 0 0 0 0 0 0 0 0 0 0 0 0 0 0 0 0	+/- 12 13 18 9 14 15 3 8 12 7	1 st FG% 3PT% 2 nd FG% 3PT% FT% GM FG% 3PT% FT%	15-33 4-14 8-11 21-31 5-11 5-10 36-64 9-25 13-21	45.5% 28.6% 72.7% 67.7% 45.5% 50% 56.3% 36.0% 61.9%
NO. 2 4 1 12 22 0 3 44 5 24 20 25 Teat	Name Jaylin William: Johni Broome Wendell Gree Zep Jasper Allen Flanigan K.D. Johnson Tre Donaldson Dylan Cardwe Chris Moore Lior Berman Carter Sobera Chandier Leop m	n Jr. G G I G N	Min 25:28 21:41 25:48 22:48 22:48 22:48 22:48 22:36 14:12 18:19 13:42 11:01 00:50	Cord: 11 FG M-A 2-6 8-11 6-11 0-3 8-10 4-7 1-3 4-5 2-5 1-3 0-0 0-0	7-5 (7-2) 3P M-A 0-1 0-2 3-5 0-2 3-5 1-3 1-1 0-0 1-4 0-2 0-0 0-0 0-0	FT M-A 0-0 3-3 3-4 0-0 3-5 4-5 0-0 0-4 0-0 0-0 0-0 0-0 0-0 0-0	Re OR 2 7 0 0 0 0 1 0 1 0 0 2 2	bout DR 3 11 2 0 1 1 1 4 0 0 0 0 0 1	nds TOT 5 18 2 0 1 1 1 5 0 1 0 0 0 0 0	F0 PF 2 0 2 1 2 2 0 4 2 1 0 4 2 1 0 0	uls FD 2 4 2 1 4 2 1 4 2 0 3 0 2 0 0 0 0	TP 4 19 18 0 22 13 3 8 5 2 0 0 0	AS 4 1 6 0 1 1 5 3 1 0 0	TO 0 0 2 0 0 1 0 1 0 1 0 0 1 0 0 0 0 0	ical ST 0 1 2 2 0 0 2 2 0 0 0 1 0 0 0 1 0 0	Bio BS 1 1 0 0 0 0 0 1 0 0 0 0 0 0 0 0 0 0 0	Cks BA 0 0 0 0 0 0 0 0 0 0 0 0 0 0 0 0 0 0	+/- 12 13 18 9 14 15 3 8 12 7 -3 -3	1 st FG% 3PT% 2 nd FG% 3PT% FT% GM FG% 3PT% FT%	15-33 4-14 8-11 21-31 5-11 5-10 36-64 9-25 13-21	45.5% 28.6% 72.7% 67.7% 45.5% 50% 56.3% 36.0% 61.9%
NO. 2 4 1 12 22 0 3 44 5 24 20 25	Name Jaylin William: Johni Broome Wendell Gree Zep Jasper Allen Flanigan K.D. Johnson Tre Donaldson Dylan Cardwe Chris Moore Lior Berman Carter Sobera Chandier Leop m	n Jr. G G I G N	Min 25:28 21:41 25:48 22:48 22:48 22:48 22:48 22:36 14:12 18:19 13:42 11:01 00:50	FG M-A 2-6 8-11 6-11 0-3 8-10 4-7 1-3 4-5 2-5 1-3 0-0	7-5 (7-2) 3P M-A 0-1 0-2 3-5 0-2 3-5 1-3 1-1 0-0 1-4 0-2 0-0 0-0 0-0	FT M-A 0-0 3-3 3-4 0-0 3-5 4-5 0-0 0-4 0-0 0-0 0-0 0-0	Re 0R 2 7 0 0 0 0 0 1 0 1 0 0 0 0 0 0 0 0 0 0 0 0 0	bout DR 3 11 2 0 1 1 1 4 0 0 0 0 0 1	nds TOT 5 18 2 0 1 1 1 5 0 1 1 5 0 1 0 0 3	F0 PF 2 0 2 1 2 2 0 4 2 1 0 4 2 1 0 0	uls FD 2 4 2 4 2 1 4 2 1 4 2 0 3 0 2 0 2 0	TP 4 19 18 0 22 13 3 8 5 2 0 0 0 0	AS 4 1 6 0 1 1 5 3 1 0 0 0 0 22	TO 0 0 2 0 0 1 0 1 0 1 0 1 0 0 5	ST 0 1 2 0 2 2 0 0 0 0 1 0 0 0 8	Blo BS 1 1 1 0 0 0 0 0 0 0 0 0 0 0 0 0 0 0 0	CKS BA 0 0 0 0 0 0 0 0 0 0 0 0 0 0 0 0 0 0	+/- 12 13 18 9 14 15 3 8 12 7 -3 -3 -3 21	1 st FG% 3PT% 2 nd FG% 3PT% FT% GM FG% 3PT% FT%	15-33 4-14 8-11 21-31 5-11 5-10 36-64 9-25 13-21	45.5% 28.6% 72.7% 67.7% 45.5% 50% 56.3% 36.0% 61.9%
NO. 2 4 1 12 22 0 3 44 5 24 20 25 Tear	Name Jaylin William: Johni Broome Wendell Gree Zep Jasper Allen Flanigan K.D. Johnson Tre Donaldson Dylan Cardwe Chris Moore Lior Berman Carter Sobera Chandier Leop m	n Jr. G G I G N	Min 25:28 21:41 25:48 22:48 22:48 22:48 22:48 22:36 14:12 18:19 13:42 11:01 00:50	Cord: 1' FG M-A 2-6 8-11 6-11 0-3 8-10 4-7 1-3 8-10 4-7 1-3 4-5 5 1-3 0-0 0-0 36-64	7-5 (7-2) 3P M-A 0-1 0-2 3-5 0-2 3-5 1-3 1-1 0-0 1-4 0-2 0-0 0-0 9-25	FT MA 0-0 3-3 3-4 0-0 3-5 4-5 0-0 0-4 0-0 0-0 0-0 0-0 0-0 13-21	Re OR 2 7 0 0 0 0 1 0 1 0 0 2 2	bound brain bound brain bound brain bound brain	nds TOT 5 18 2 0 1 1 1 5 0 1 1 0 0 0 3 37	Fo PF 2 0 2 1 2 2 0 4 2 1 0 4 2 1 0 1 0 1 1 1 0 1 1 1 1 1 1 1 1 1 1 1 1 1	uls FD 2 4 2 4 2 1 4 2 1 4 2 0 3 0 2 0 0 0 2 0	TP 4 19 18 0 22 13 3 8 5 2 0 0 0 0 94	AS 4 1 6 0 1 1 5 3 1 0 0 0 22 Te	TO 0 0 1 0 1 0 1 0 0 1 0 0 1 0 0 5 5	50 51 52 52 52 52 52 52 52 52 52 52 52 52 52	Foul Blo BS 1 1 0 0 0 0 0 0 0 0 0 0 0 5 Foul Foul	CKS BA 0 0 0 0 0 0 0 0 0 0 0 0 0 0 0 0 0 0	+/- 12 13 18 9 14 15 3 8 12 7 -3 -3 -3 21	1 st FG% 3PT% 2 nd FG% 3PT% FT% GM FG% 3PT% FT%	15-33 4-14 8-11 21-31 5-11 5-10 36-64 9-25 13-21	45.5% 28.6% 72.7% 67.7% 45.5% 50% 56.3% 36.0% 61.9%
NO. 2 4 1 22 22 0 3 44 5 24 25 Team Tota	Name Jaylin William: Johni Broome Wendell Gree Zep Jasper Allen Flanigan K.D. Johnson Tre Donaldson Dylan Cardwe Chris Moore Lior Berman Carter Sobera Chandier Leop m	n Jr. G n Jr. G n G n M bill bard	Min 25:28 21:41 25:48 25:48 25:36 14:12 14:12 14:12 13:42 11:01 00:50 00:50 AUE	Cord: 1' FG M-A 2-6 8-11 6-11 0-3 8-10 4-7 1-3 4-5 2-5 1-3 0-0 0-0 36-64	7-5 (7-2) M-A 0-1 0-2 3-5 0-2 3-5 0-2 3-5 1-3 1-1 0-0 1-4 0-2 0-0 0-0 9-25 Points	FT M-A 0-0 3-3 3-4 0-0 3-5 4-5 0-0 0-4 0-0 0-0 0-0 0-0 0-0 13-21	Re OR 2 7 0 0 0 0 1 0 1 0 0 2 2	bou DR 3 11 2 0 1 1 1 4 0 0 0 0 0 1 24	nds TOT 5 18 2 0 1 1 5 0 1 1 5 0 1 1 5 0 1 1 5 0 1 1 5 0 1 1 5 0 1 1 5 0 1 1 5 0 1 1 5 0 1 5 1 8 2 0 1 1 5 0 1 1 5 0 1 1 5 0 1 1 5 0 1 1 5 1 1 5 1 5 1 5 1 5 1 5 1 5 1 5 1 5 1 5 1 5 1 1 1 5 1 1 1 1 1 1 1 1 1 1 1 1 1	Fo PF 2 0 2 1 2 0 4 2 1 0 4 2 1 0 1 0 1 1 0 1 1 0 1 1 0 1 1 0 1 1 0 1 1 0 1 0 1 1 0 1 0 1 1 1 1 1 1 1 1 1 1 1 1 1	uls FD 2 4 2 4 2 1 4 2 1 4 2 0 3 0 2 0 0 0 2 0	TP 4 19 18 0 22 13 3 8 5 2 0 0 0 0 94	AS 4 1 6 0 1 1 5 3 1 0 0 0 0 22 Te by F	TO 0 0 0 1 0 1 0 1 0 0 1 0 0 5 sechn	5T 0 1 2 0 2 2 0 0 0 0 1 0 0 0 1 0 0 0 1 2 2 0 0 0 0 0 1 2 0 0 0 0 1 2 0 0 0 0 0 0 0 0 0 0 0 0 0	Foul Blo BS 1 1 0 0 0 0 0 0 1 0 0 0 0 1 0 0 0 0 5 Foul S S S S S S S S S S S S S	CKS BA 0 0 0 0 0 0 0 0 0 0 0 0 0 0 0 0 0 0	+/- 12 13 18 9 14 15 3 8 12 7 -3 -3 -3 21	1 st FG% 3PT% 2 nd FG% 3PT% FT% GM FG% 3PT% FT%	15-33 4-14 8-11 21-31 5-11 5-10 36-64 9-25 13-21	45.5% 28.6% 72.7% 67.7% 45.5% 50% 56.3% 36.0% 61.9%
NO. 2 4 1 22 0 3 44 5 24 20 25 Team Bigg	Im - 94 . Name Jaylin William Johni Broome Wendell Gree Zep Jasper Zep Jasper Te Donalsko Dylan Cardwe Chris Moore Chris Moore Chandler Leop m als	uga 2 (1 st 19:16)	Min 25:28 21:41 25:48 25:48 25:36 14:12 14:12 14:12 13:42 11:01 00:50 00:50 AUE	cord: 1' FG M-A 2-6 8-11 6-11 0-3 8-10 4-7 1-3 4-5 2-5 1-3 0-0 0-0 36-64 3 7:54)	7-5 (7-2) 3P M-A 0-1 0-2 3-5 0-2 3-5 1-3 1-1 0-0 1-4 0-2 0-0 0-0 9-25	FT M-A 0-0 3-3 3-4 0-0 3-5 4-5 0-0 0-4 0-0 0-0 0-0 0-0 0-0 13-21	Re OR 2 7 0 0 0 0 1 0 1 0 0 2 2	bound brain bound brain bound brain bound brain	nds TOT 5 18 2 0 1 1 1 5 0 1 1 0 0 0 3 37	Fo PF 2 0 2 1 2 2 0 4 2 1 0 4 2 1 0 0 1 6 1 0 0 1 1 0 0 1 1 0 0 1 0 0 1 0 0 0 1 0 0 0 0 0 0 0 0 0 0 0 0 0	uls FD 2 4 2 1 4 2 1 4 2 0 3 0 2 0 0 2 0 0 2 0 0 2 0	TP 4 19 18 0 22 13 3 8 5 2 0 0 0 94 riod	AS 4 1 6 0 1 5 3 1 0 0 22 Te by F	TO 0 0 2 0 0 1 0 1 0 0 1 0 0 5 5 5 6 6 7 7 7 7 7 7 7 7 7 7 7 7 7	ST 0 1 2 0 2 2 0 0 0 0 1 0 0 1 0 0 1 0 0 1 2 2 0 0 0 0 1 1 2 0 0 0 1 2 0 0 0 0 1 1 2 0 0 0 0 0 0 0 0 0 0 0 0 0	Bio BS 1 0 1 0 0 0 0 0 0 0 0 0	CKS BA 0 0 0 0 0 0 0 0 0 0 0 0 0 0 0 0 0 0	+/- 12 13 18 9 14 15 3 8 12 7 -3 -3 -3 21	1 st FG% 3PT% 2 nd FG% 3PT% FT% GM FG% 3PT% FT%	15-33 4-14 8-11 21-31 5-11 5-10 36-64 9-25 13-21	45.5% 28.6% 72.7% 67.7% 45.5% 50% 56.3% 36.0% 61.9%
NO. 2 4 1 22 0 3 44 5 24 20 25 Teal Bigg Bes	Im - 94 Anne Jaylin William Johni Broome Wendell Gree Zep Jasper Alen Flanjan K.D. Johnson Dylan Cardwe Chris Moore Lior Bernan Chandler Leog m als gest lead	uga 2 (1 st 19:16)	Min 25:28 21:41 25:28 21:41 25:48 13:34 28:59 25:36 14:12 18:19 13:42 11:01 00:50 00:50 00:50 AUE 29 (2 nd) 17(1 st 6	cord: 1' FG M-A 2-6 8-11 6-11 0-3 8-10 4-7 1-3 4-5 2-5 1-3 0-0 0-0 36-64 3 7:54)	7-5 (7-2) 3P M-A 0-1 0-2 3-55 1-3 1-1 0-0 1-4 0-2 0-2 3-5 1-3 1-1 0-0 1-4 0-2 0-2 9-25 Points Turno Paint	FT M-A 0-0 3-3 3-4 0-0 3-5 4-5 0-0 0-4 0-0 0-0 0-0 0-0 0-0 13-21	Re OR 2 7 0 0 0 0 0 1 0 0 1 0 2 13	bout DR 3 11 2 0 1 1 1 4 0 0 0 0 0 1 24 UGA	nds TOT 5 18 2 0 1 1 5 0 1 1 5 0 1 1 5 0 1 1 5 0 1 1 5 0 1 1 5 0 1 1 5 0 1 1 5 0 1 1 5 0 1 1 5 0 1 1 5 0 1 1 5 0 1 1 5 0 1 1 5 0 1 1 5 1 1 5 1 1 1 1 1 1 1 1 1 1 1 1 1	F0 PF 2 0 2 1 2 2 0 4 2 1 0 4 2 1 0 4 2 1 0 0 16	uls FD 2 4 2 1 4 2 1 4 2 0 3 0 2 0 0 2 0 0 2 0 0 2 0	TP 4 19 18 0 22 13 3 8 5 2 0 0 0 0 94	AS 4 1 6 0 1 1 5 3 1 0 0 0 0 22 Te by F	TO 0 0 2 0 0 1 0 1 0 0 1 0 0 5 5 5 6 6 7 7 7 7 7 7 7 7 7 7 7 7 7	5T 0 1 2 0 2 2 0 0 0 0 1 0 0 0 1 0 0 0 1 2 2 0 0 0 0 0 1 2 0 0 0 0 1 2 0 0 0 0 0 0 0 0 0 0 0 0 0	Foul Blo BS 1 1 0 0 0 0 0 0 1 0 0 0 0 1 0 0 0 0 5 Foul S S S S S S S S S S S S S	CKS BA 0 0 0 0 0 0 0 0 0 0 0 0 0 0 0 0 0 0	+/- 12 13 18 9 14 15 3 8 12 7 -3 -3 -3 21	1 st FG% 3PT% 2 nd FG% 3PT% FT% GM FG% 3PT% FT%	15-33 4-14 8-11 21-31 5-11 5-10 36-64 9-25 13-21	45.5% 28.6% 72.7% 67.7% 45.5% 50% 56.3% 36.0% 61.9%
NO. 2 4 1 22 0 3 44 5 24 20 25 Teal Bigg Bess Lead	rm - 94 Anne Jaylin William Jaylin William Yeng Japper Zep Jasper Zep Jasper Zep Jasper Zep Jasper Zep Jasper Alten Flanigan K.D. Johnson Tre Donaldos Dylan Cardwe Chris Moore Chris Moore Chris Moore mais gest lead t Scoring Run	In Jr. C C C M M M M M M M M M M M M M M M M M	Min 25:28 21:41 3:25:48 3:25:48 3:25:48 3:28:59 25:36 14:12 18:19 13:42 11:01 00:50 00:50 AUE 29 (2 nd 17(1 st 6	cord: 1' FG M-A 2-6 8-11 6-11 0-3 8-10 4-7 1-3 4-5 2-5 1-3 0-0 0-0 36-64 3 7:54)	7-5 (7-2) 3P M-A 0-1 0-2 3-55 1-3 1-1 0-0 1-4 0-2 0-2 3-5 1-3 1-1 0-0 1-4 0-2 0-2 9-25 Points Turno Paint	FT MA 0-0 3-3 3-3 3-4 0-0 3-5 4-5 0-0 0-4 0-0 0-0 0-0 0-0 0-0 13-21 13-21	Re OR 2 7 0 0 0 0 0 1 0 0 1 0 2 13	bou DR 3 11 2 0 1 1 1 1 4 0 0 0 0 1 24 UGA 18	nds TOT 5 18 2 0 1 1 1 5 0 1 1 1 5 0 1 0 0 3 37 4 AL	F0 PF 2 0 2 1 2 2 0 4 2 1 0 4 2 1 0 0 16 16	UIS FD 2 4 2 1 4 2 0 3 0 2 0 0 0 2 0 0 0 2 0 0 0 0 1 20	TP 4 19 18 0 22 13 3 8 5 2 0 0 0 94 riod	AS 4 1 6 0 1 5 3 1 0 0 22 Te by F	TO 0 0 2 0 0 1 0 1 0 1 0 1 0 0 5 echn Peric 4	ST 0 1 2 0 2 2 0 0 0 0 1 0 0 1 0 0 1 0 0 1 2 2 0 0 0 0 1 1 2 0 0 0 1 2 0 0 0 0 1 1 2 0 0 0 0 0 0 0 0 0 0 0 0 0	Bio BS 1 0	CKS BA 0 0 0 0 0 0 0 0 0 0 0 0 0 0 0 0 0 0	+/- 12 13 18 9 14 15 3 8 12 7 -3 -3 -3 21	1 st FG% 3PT% 2 nd FG% 3PT% FT% GM FG% 3PT% FT%	15-33 4-14 8-11 21-31 5-11 5-10 36-64 9-25 13-21	45.5% 28.6% 72.7% 67.7% 45.5% 50% 56.3% 36.0% 61.9%

GAME 23 | NO. 2 TENNESSEE 46, NO. 23 AUBURN 43

NC	an,					02/04/2	Au 3 Th	ompso	n at n-Bolin	Ten g Are	ne:	ssee Knaxv	e ille, Ter	nn.			Offi	cials: [Oon Daily	. Stever	Game Du Attenda	ne: 2:05 PN ration: 2:10 nce: 21,678
Aubu	rn - 43		Re	cord: 17	7-6 (7-3	9																
				FG	3P	FT	Re	bou	nds	Fou	uls					Blo	ocks			Shooti	na By Pe	riod
NO.	Name		Min	M-A	M-A	M-A	OR	DR	тот	PF	FD	TP	AS	то	ST	BS	BA	+/-	1 st F	FG%	6-26	23.1%
2	Javlin Williams	F	32:12	1-10	0-4	2-2	1	8	9	3	1	4	1	1	1	1	0	3		3PT%	1-11	9.1%
4	Johni Broome	F	31:38	5-13	0-1	1-2	3	6	9	4	3	11	0	0	2	3	1	-4	F	FT%	6-10	60%
1	Wendell Green Jr.	G	33:43	2-10	2-9	3-5	0	7	7	1	3	9	3	3	4	0	1	7	2nd	FG%	7-29	24.1%
12	Zep Jasper	G	16:14	0-1	0-1	0-0	0	0	0	2	0	0	0	0	0	0	0	4	-	3PT%	2-16	12.5%
	Allen Flanigan	G	28:38	3-11	1-6	2-2	1	7	8	2	1	9	1	3	1	0	1	7		FT%	8-9	88.9%
0	K.D. Johnson		23:46	2-6	0-3	6-8	0	2	2	2	4	10	0	2	0	0	0	-7	GM	FG%	13-55	23.6%
5	Chris Moore		11:09	0-1	0-1	0-0	0	1	1	2	0	0	Ō	1	1	0	0	-6		SPT%	3-27	11.1%
21	Yohan Traore		08:22	0-1	0-1	0-0	0	1	1	1	1	0	Ō	0	0	0	0	1		FT%	14-19	73.7%
3	Tre Donaldson		06:17	0-1	0-1	0-0	0	1	1	0	0	0	0	0	0	0	0	-10	<u> </u>			unds: 5, 1
24	Lior Berman		08:01	0-1	0-0	0-0	2	0	2	1	0	0	0	0	0	0	0	-10		Dead	ball nebo	unds: 5, 1
Tean		-	00.01	0.1	0.0	0-0	1	1	2	÷	0	0	0	2	0	0	0	-10				
				10.55	0.07	11.10		34	42	10	13	43	-	12	0	4	•					
Tota	IS			13-55	3-27	14-19	8	34	42				5 al Fo		9		3	-3				
	essee - 46			FG	3P	FT	Re	bou	nds	Fo	uls	тр	AS	то	ST		ocks	+/-			ng By Pe	
NO.	Name		Min	M-A	M-A																	
				IIPA	M-A	M-A	OR		тот		FD		~0		-	BS	BA		1 st	FG%	10-34	29.4%
2	Julian Phillips	F	18:52	1-3	0-0	M-A 0-0	он 1	DR 2	тот 3	PF 0	FD 1	2	0	0	0	BS 2	ва 0	-2		FG% 3PT%	1-9	11.1%
2 13	Julian Phillips Olivier Nkamhoua	F					1	2		0		9	-	0	0			-2 -1				
-	Olivier Nkamhoua		18:52	1-3	0-0	0-0	1	2	3	0 1 2	1	9 3	0	0		2	0	-1 -4	1	3PT% FT%	1-9	11.1%
13	Olivier Nkamhoua Zakai Zeigler	F	18:52 23:05	1-3 4-16	0-0 0-0	0-0 1-2	1	2	3 2	0	1	9	0	0	2	2 0	0 4	-1	2 nd	3PT% FT%	1-9 2-4	11.1% 50%
13 5	Olivier Nkamhoua Zakai Zeigler Santiago Vescovi	FGG	18:52 23:05 34:33	1-3 4-16 0-10	0-0 0-0 0-7	0-0 1-2 3-3	1 1 2	2 1 2	3 2 4	0 1 2	1 1 2	9 3	0 2 6	0 2 3	2 0	2 0 0	0 4 0	-1 -4	2 nd I	3PT% FT% FG%	1-9 2-4 7-29	11.1% 50% 24.1%
13 5 25	Olivier Nkamhoua Zakai Zeigler Santiago Vescovi	FGG	18:52 23:05 34:33 31:47	1-3 4-16 0-10 2-7	0-0 0-0 0-7 1-6	0-0 1-2 3-3 2-3	1 1 2 0	2 1 2 3	3 2 4 3	0 1 2 2	1 1 2 3	9 3 7	0 2 6 1	0 2 3 1	2 0 2	2 0 0 0	0 4 0 0	-1 -4 2	2 nd	3PT% FT% FG% 3PT%	1-9 2-4 7-29 1-12	11.1% 50% 24.1% 8.3%
13 5 25 30	Olivier Nkamhoua Zakai Zeigler Santiago Vescovi Josiah-Jordan James	FGG	18:52 23:05 34:33 31:47 31:10	1-3 4-16 0-10 2-7 5-12	0-0 0-0 0-7 1-6 1-7	0-0 1-2 3-3 2-3 4-4	1 1 2 0 2	2 1 2 3 12	3 2 4 3 14	0 1 2 2 1	1 2 3 4	9 3 7 15	0 2 6 1	0 2 3 1 1	2 0 2 0	2 0 0 0 0	0 4 0 0	-1 -4 2 3	2 nd I 3 GM I	3PT% FT% FG% 3PT% FT%	1-9 2-4 7-29 1-12 8-13	11.1% 50% 24.1% 8.3% 61.5%
13 5 25 30 0 4	Olivier Nkamhoua Zakai Zeigler Santiago Vescovi Josiah-Jordan James Jonas Aidoo	FGG	18:52 23:05 34:33 31:47 31:10 17:15	1-3 4-16 0-10 2-7 5-12 0-3	0-0 0-0 1-6 1-7 0-0	0-0 1-2 3-3 2-3 4-4 0-0	1 1 2 0 2 0	2 1 2 3 12 7	3 2 4 3 14 7	0 1 2 2 1 1	1 2 3 4 0	9 3 7 15 0 2 4	0 2 6 1 1 0	0 2 3 1 1 1	2 0 2 0	2 0 0 0 0 0 0	0 4 0 0 0	-1 -4 2 3 -1	2 nd I GM I	3PT% FT% FG% 3PT% FT% FG%	1-9 2-4 7-29 1-12 8-13 17-63	11.1% 50% 24.1% 8.3% 61.5% 27.0%
13 5 25 30 0 4	Olivier Nkamhoua Zakai Zeigler Santiago Vescovi Josiah-Jordan James Jonas Aidoo Tyreke Key	FGG	18:52 23:05 34:33 31:47 31:10 17:15 08:58	1-3 4-16 0-10 2-7 5-12 0-3 1-2	0-0 0-7 1-6 1-7 0-0 0-1	0-0 1-2 3-3 2-3 4-4 0-0 0-0	1 1 2 0 2 0 0	2 1 2 3 12 7 0	3 2 4 3 14 7 0	0 1 2 2 1 1 1	1 2 3 4 0	9 3 7 15 0 2	0 2 6 1 1 0 1	0 2 3 1 1 1 1 0	2 0 2 0 0 1	2 0 0 0 0 0 0 0	0 4 0 0 0 0 0	-1 -4 2 3 -1 3	2 nd I GM I	3PT% FT% FG% 3PT% FG% 3PT% FT%	1-9 2-4 7-29 1-12 8-13 17-63 2-21 10-17	11.1% 50% 24.1% 8.3% 61.5% 27.0% 9.5%
13 5 25 30 0 4 15	Olivier Nkamhoua Zakai Zeigler Santiago Vescovi Josiah-Jordan James Jonas Aidoo Tyreke Key Jahmai Mashack	FGG	18:52 23:05 34:33 31:47 31:10 17:15 08:58 07:28	1-3 4-16 0-10 2-7 5-12 0-3 1-2 2-5	0-0 0-7 1-6 1-7 0-0 0-1 0-0	0-0 1-2 3-3 2-3 4-4 0-0 0-0 0-0	1 1 2 0 2 0 0 3	2 1 2 3 12 7 0 0	3 2 4 3 14 7 0 3	0 1 2 1 1 1 1 2	1 2 3 4 0 0 1	9 3 7 15 0 2 4	0 2 6 1 1 0 1 0	0 2 3 1 1 1 0 0	2 0 2 0 1	2 0 0 0 0 0 0 0 0 0	0 4 0 0 0 0 0 0	-1 -4 2 3 -1 3 2	2 nd I GM I	3PT% FT% FG% 3PT% FG% 3PT% FT%	1-9 2-4 7-29 1-12 8-13 17-63 2-21 10-17	11.1% 50% 24.1% 8.3% 61.5% 27.0% 9.5% 58.8%
13 5 25 30 0 4 15 11	Olivier Nkamhoua Zakai Zeigler Santiago Vescovi Josiah-Jordan James Jonas Aidoo Tyreke Key Jahmai Mashack Tobe Awaka Uros Plavsic	FGG	18:52 23:05 34:33 31:47 31:10 17:15 08:58 07:28 15:06	1-3 4-16 0-10 2-7 5-12 0-3 1-2 2-5 1-3	0-0 0-7 1-6 1-7 0-0 0-1 0-0 0-0	0-0 1-2 3-3 2-3 4-4 0-0 0-0 0-0 0-0 0-2	1 1 2 0 2 0 0 3 2	2 1 2 3 12 7 0 0 2	3 2 4 3 14 7 0 3 4	0 1 2 1 1 1 2 1 1 2 1	1 2 3 4 0 0 1 3	9 3 7 15 0 2 4 2	0 2 6 1 1 0 1 0	0 2 3 1 1 1 0 0 1	2 0 2 0 1 0 0	2 0 0 0 0 0 0 0 0 1	0 4 0 0 0 0 0 0 0 0	-1 -4 2 3 -1 3 2 4	2 nd I GM I	3PT% FT% FG% 3PT% FG% 3PT% FT%	1-9 2-4 7-29 1-12 8-13 17-63 2-21 10-17	11.1% 50% 24.1% 8.3% 61.5% 27.0% 9.5% 58.8%
13 5 25 30 0 4 15 11 33	Olivier Nkamhoua Zakai Zeigler Santiago Vescovi Josiah-Jordan James Jonas Aidoo Tyreke Key Jahmai Mashack Tobe Awaka Uros Plavsic n	FGG	18:52 23:05 34:33 31:47 31:10 17:15 08:58 07:28 15:06	1-3 4-16 0-10 2-7 5-12 0-3 1-2 2-5 1-3	0-0 0-7 1-6 1-7 0-0 0-1 0-0 0-0	0-0 1-2 3-3 2-3 4-4 0-0 0-0 0-0 0-0 0-2	1 1 2 0 2 0 0 3 2 1	2 1 2 3 12 7 0 0 2 2 1	3 2 4 3 14 7 0 3 4 3	0 1 2 1 1 1 2 1 1 2 1	1 2 3 4 0 0 1 3 3	9 3 7 15 0 2 4 2 2	0 2 6 1 1 0 1 0	0 2 3 1 1 1 0 0 1 0	2 0 2 0 1 0 0	2 0 0 0 0 0 0 0 0 1	0 4 0 0 0 0 0 0 0 0	-1 -4 2 3 -1 3 2 4	2 nd I GM I	3PT% FT% FG% 3PT% FG% 3PT% FT%	1-9 2-4 7-29 1-12 8-13 17-63 2-21 10-17	11.1% 50% 24.1% 8.3% 61.5% 27.0% 9.5% 58.8%
13 5 25 30 0 4 15 11 33 Tean	Olivier Nkamhoua Zakai Zeigler Santiago Vescovi Josiah-Jordan James Jonas Aidoo Tyreke Key Jahmai Mashack Tobe Awaka Uros Plavsic n	FGG	18:52 23:05 34:33 31:47 31:10 17:15 08:58 07:28 15:06	1-3 4-16 0-10 2-7 5-12 0-3 1-2 2-5 1-3 1-2	0-0 0-7 1-6 1-7 0-0 0-1 0-0 0-0 0-0 0-0	0-0 1-2 3-3 2-3 4-4 0-0 0-0 0-0 0-2 0-2 0-3	1 1 2 0 2 0 0 3 2 1 3	2 1 2 3 12 7 0 0 2 2 1	3 2 4 3 14 7 0 3 4 3 4 3	0 1 2 2 1 1 1 2 1 2 1 3	1 2 3 4 0 1 3 3 3 18	9 3 7 15 0 2 4 2 2 0 46	0 2 6 1 1 0 1 0 0 0 0 1 1	0 2 3 1 1 1 1 0 0 1 0 0 9	2 0 2 0 1 0 0 1 0 0 0 5	2 0 0 0 0 0 0 1 0 3	0 4 0 0 0 0 0 0 0 0 0	-1 -4 2 3 -1 3 2 4 9	2 nd I GM I	3PT% FT% FG% 3PT% FG% 3PT% FT%	1-9 2-4 7-29 1-12 8-13 17-63 2-21 10-17	11.1% 50% 24.1% 8.3% 61.5% 27.0% 9.5% 58.8%
13 5 25 30 0 4 15 11 33 Tean	Olivier Nkamhoua Zakai Zeigler Santiago Vescovi Josiah-Jordan James Jonas Aidoo Tyreke Key Jahmai Mashack Tobe Awaka Uros Plavsic n	FGG	18:52 23:05 34:33 31:47 31:10 17:15 08:58 07:28 15:06	1-3 4-16 0-10 2-7 5-12 0-3 1-2 2-5 1-3 1-2 1-2 17-63	0-0 0-7 1-6 1-7 0-0 0-1 0-0 0-0 0-0 0-0 2-21	0-0 1-2 3-3 2-3 4-4 0-0 0-0 0-0 0-2 0-3 10-17	1 1 2 0 2 0 0 3 2 1 3 15	2 1 2 3 12 7 0 0 2 2 1 32	3 2 4 3 14 7 0 3 4 3 4 3 4 4 7	0 1 2 2 1 1 1 2 1 3 14	1 2 3 4 0 1 3 3 3 18	9 3 7 15 0 2 4 2 2 0 46 Tech	0 2 6 1 1 0 1 0 0 0 0 1 1 1 0 0 0	0 2 3 1 1 1 0 0 1 0 0 9 9	2 0 2 0 1 0 0 0 1 0 0 0 5 5	2 0 0 0 0 0 0 1 0 3 Plav:	0 4 0 0 0 0 0 0 0 0 4 4 sic 1 ⁵	-1 -4 2 3 -1 3 2 4 9	2 nd I GM I	3PT% FT% FG% 3PT% FG% 3PT% FT%	1-9 2-4 7-29 1-12 8-13 17-63 2-21 10-17	11.1% 50% 24.1% 8.3% 61.5% 27.0% 9.5% 58.8%
13 5 25 30 0 4 15 11 33 Tean Tota	Olivier Nikamhoua Zakai Zeigler Santiago Vescovi Josiah-Jordan James Jonas Aldoo Jonas Aldoo Jonas Aldoo Jonas Aldoo Tyreke Key Jahmai Mashack Tobe Awaka Uros Plavsic n Is AUB	FGGG	18:52 23:05 34:33 31:47 31:10 17:15 08:58 07:28 15:06 11:46 TENN	1-3 4-16 0-10 2-7 5-12 0-3 1-2 2-5 1-3 1-2 17-63	0-0 0-7 1-6 1-7 0-0 0-1 0-0 0-0 0-0 2-21	0-0 1-2 3-3 2-3 4-4 0-0 0-0 0-0 0-2 0-3 10-17 from	1 1 2 0 2 0 0 3 2 1 3 15	2 1 2 3 12 7 0 0 2 2 1 32	3 2 4 3 14 7 0 3 4 3 4 4 47 TEN	0 1 2 2 1 1 1 2 1 3 14	1 2 3 4 0 1 3 3 3 18	9 3 7 15 0 2 4 2 2 0 46 Tech	0 2 6 1 1 0 0 0 0 11 11 11 0 0 0 0	0 2 3 1 1 1 1 0 0 1 0 0 9 For	2 0 2 0 1 0 0 1 0 0 0 0 5 suls:1	2 0 0 0 0 0 0 1 0 3 Plav:	0 4 0 0 0 0 0 0 0 0 0 4 5 sic 1 ⁵	-1 -4 2 3 -1 3 2 4 9	2 nd I GM I	3PT% FT% FG% 3PT% FG% 3PT% FT%	1-9 2-4 7-29 1-12 8-13 17-63 2-21 10-17	11.1% 50% 24.1% 8.3% 61.5% 27.0% 9.5% 58.8%
13 5 25 30 0 4 15 11 33 Tean Tota Bigg	Olivier Nkamhoua Zakai Zoigler Santiago Vescovi Josiah-Jordan James Jonas Aidoo Tyreke Key Jahmai Mashack Tobe Awaka Uros Plavsic n Is	F G G G	18:52 23:05 34:33 31:47 31:10 17:15 08:58 07:28 15:06 11:46 TENN	1-3 4-16 0-10 2-7 5-12 0-3 1-2 2-5 1-3 1-2 17-63	0-0 0-7 1-6 1-7 0-0 0-1 0-0 0-0 0-0 0-0 2-21	0-0 1-2 3-3 2-3 4-4 0-0 0-0 0-0 0-2 0-3 10-17 from	1 1 2 0 2 0 0 3 2 1 3 15	2 1 2 3 12 7 0 0 2 2 1 32	3 2 4 3 14 7 0 3 4 3 4 3 4 4 7	0 1 2 2 1 1 1 2 1 3 14	1 2 3 4 0 1 3 3 18 Per	9 3 7 15 0 2 4 2 2 0 46 Tech	0 2 6 1 1 0 1 0 0 0 0 1 1 1 1 1 1 1 1 1 1 1	0 2 3 1 1 1 1 0 0 1 0 0 9 9 For erio	2 0 2 0 1 0 0 0 5 uls: I d Sc nd	2 0 0 0 0 0 0 0 0 0 1 0 0 1 0 0 2 0 0 0 0	0 4 0 0 0 0 0 0 0 0 0 4 5 sic 1 ⁵	-1 -4 2 3 -1 3 2 4 9	2 nd I GM I	3PT% FT% FG% 3PT% FG% 3PT% FT%	1-9 2-4 7-29 1-12 8-13 17-63 2-21 10-17	11.1% 50% 24.1% 8.3% 61.5% 27.0% 9.5% 58.8%
13 5 25 30 0 4 15 11 33 Tean Tota Bigg	Olivier Nikamhoua Zakai Zeigler Santiago Vescovi Josiah-Jordan James Jonas Aidoo Tyreke Key Jahmai Mashack Tobe Awaka Uros Plavsis n Is Soring Run 8(1 ^{er} 16:27) Scoring Run 8(1 ^{er} 16:27)	F G G G	18:52 23:05 34:33 31:47 31:10 17:15 08:58 07:28 15:06 11:46 TENN (2 nd 9:	1-3 4-16 0-10 2-7 5-12 0-3 1-2 2-5 1-3 1-2 17-63 P T O (9) P	0-0 0-7 1-6 1-7 0-0 0-1 0-0 0-0 0-0 2-21 2-21	0-0 1-2 3-3 2-3 4-4 0-0 0-0 0-0 0-2 0-3 10-17 from	1 1 2 0 2 0 0 3 2 1 3 15	2 1 2 3 12 7 0 0 2 2 1 32 8	3 2 4 3 14 7 0 3 4 3 4 4 47 TEN 6	0 1 2 2 1 1 1 2 1 3 14	1 2 3 4 0 1 3 3 18 Per	9 3 7 15 0 2 4 2 2 0 46 Tech	0 2 6 1 1 0 0 0 0 11 11 11 0 0 0 0	0 2 3 1 1 1 1 0 0 1 0 0 9 9 For erio	2 0 2 0 1 0 0 1 0 0 0 0 5 suls:1	2 0 0 0 0 0 0 1 0 3 Plav:	0 4 0 0 0 0 0 0 0 0 0 4 5 sic 1 ⁵	-1 -4 2 3 -1 3 2 4 9	2 nd I GM I	3PT% FT% FG% 3PT% FG% 3PT% FT%	1-9 2-4 7-29 1-12 8-13 17-63 2-21 10-17	11.1% 50% 24.1% 8.3% 61.5% 27.0% 9.5% 58.8%
13 5 25 30 0 4 15 11 33 Tean Tota Bigg Best Lead	Olivier Nikamhoua Zakai Zeigler Santiago Vescovi Josiah-Jordan James Jonas Aldoo Jonas Aldoo Jonas Aldoo Jonas Aldoo Tyreke Key Jahmai Mashack Tobe Awaka Uros Plavsic n Is Bet Iead 8 (1 st 16:27) Scoring Run 8(1 st 16:27)	F G G G 8 8	18:52 23:05 34:33 31:47 31:10 17:15 08:58 07:28 15:06 11:46 TENN (2 nd 9:	1-3 4-16 0-10 2-7 5-12 0-3 1-2 2-5 1-3 1-2 17-63 P T O (9) D (9) 	0-0 0-7 1-6 1-7 0-0 0-1 0-0 0-0 0-0 2-21 2-21	0-0 1-2 3-3 2-3 4-4 0-0 0-0 0-0 0-2 0-3 10-17 from vers	1 1 2 0 2 0 0 3 2 1 3 15	2 1 2 3 12 7 0 0 2 2 1 32 1 32 8 8 20	3 2 4 3 14 7 0 3 4 3 4 4 47 TEN 6 20	0 1 2 2 1 1 1 2 1 3 14	1 1 2 3 4 0 1 3 3 1 8 Per	9 3 7 15 0 2 4 2 2 0 46 Tech	0 2 6 1 1 0 1 0 0 0 0 1 1 1 1 1 1 1 1 1 1 1	0 2 3 1 1 1 1 0 0 1 0 0 9 9 1 For erio	2 0 2 0 1 0 0 0 0 5 uls: I d Sc nd	2 0 0 0 0 0 0 0 0 0 1 0 0 1 0 0 2 0 0 0 0	0 4 0 0 0 0 0 0 0 0 0 0 0 0 0 0 0 0 0 0	-1 -4 2 3 -1 3 2 4 9	2 nd I GM I	3PT% FT% FG% 3PT% FG% 3PT% FT%	1-9 2-4 7-29 1-12 8-13 17-63 2-21 10-17	11.1% 50% 24.1% 8.3% 61.5% 27.0% 9.5% 58.8%

2022 23 ROSTER & PRONUNCIATION GUIDE

No. 0	Name K.D. Johnson	Pos. G	Ht. 6-0	Wt. 185	CI. Jr.
1	Wendell Green Jr.	G	5-11	175	Jr.
2	Jaylin Williams	F	6-8	230	Sr.
3	Tre Donaldson	G	6-2	190	Fr.
4	Johni Broome	F	6-10	235	So.
5	Chris Moore	F	6-6	230	Jr.
10	Chance Westry	G	6-6	190	Fr.
12	Zep Jasper	G	6-1	190	Gr.
14	Presley Patterson	G	5-11	175	Fr.
20	Carter Sobera	G	6-5	200	Jr.
21	Yohan Traore	F	6-10	225	Fr.
22	Allen Flanigan	G	6-6	220	Sr.
23	Babatunde Akingbola	С	6-10	245	Sr.
24	Lior Berman	G	6-4	215	Sr.
25	Chandler Leopard	G	6-3	195	Sr.
42	Haston Alexander	С	6-10	230	Fr.
44	Dylan Cardwell	С	6-11	256	Jr.
55	Jalen Harper	G	6-1	175	Sr.

I .	Hometown (Last School)
r.	Atlanta, Ga. (Georgia)
r.	Detroit, Mich. (Eastern Kentucky)
r.	Nahunta, Ga. (Brantley County HS)
r.	Tallahassee, Fla. (Florida State Univ. School)
Э.	Plant City, Fla. (Morehead State)
r.	West Memphis, Ark. (West Memphis HS)
r.	Harrisburg, Pa. (AZ Compass Prep School [Ariz.])
ir.	Augusta, Ga. (College of Charleston)
r.	Knoxville, Tenn. (Knoxville Catholic HS)
r.	Birmingham, Ala. (Mountain Brook HS)
r.	Tours, France (Dream City Christian School [Ariz.])
r.	Little Rock, Ark. (Parkview Magnet HS)
r.	Ogun, Nigeria (McEachern HS [Ga.])
r.	Birmingham, Ala. (Mountain Brook HS)
r.	Athens, Ala. (Athens HS)
r.	Tuscumbia, Ala. (Covenant Christian School)
r.	Augusta, Ga. (McEachern HS)
r.	Mableton, Ga. (Shelton State CC)

Head Coach: Bruce Pearl (Boston College '82) - Ninth Season Assistant Coach: Wes Flanigan (Auburn '97) - Fifth Season Assistant Coach: Ira Bowman (Penn '96) - Fifth Season Assistant Coach: Steven Pearl (Tennessee '10) - Ninth Season Director of Operations/Chief of Staff: Chad Prewett (Troy State '94) - Ninth Season Recruiting Coordinator/Assistant to the Head Coach: Mike Burgomaster (Miami '16) - Seventh Season Director of Sports Performance: Damon Davis (Western Illinois '03) - 14th Season Senior Athletic Trainer: Clark Pearson (Kentucky '96) - 14th Season Director of Player Development: Marquis Daniels (Auburn '03) - Fourth Season Video Coordinator: Ian Borders (Louisville '07) - Fifth Season Executive Assistant to the Head Coach: Bridget Graba - 12th Season Assistant Director of Operations: Maddux Jeffreys (Auburn '20) - First Season Director of Creative Content: Steven Leonard (Indiana '17) - First Season Chaplain: Jeremy Napier (West Virginia State '07) - First Season Graduate Assistant: Geoff Gray (Emerson College '19) - First Season Student Assistant: Bryant Smith - First Season

Pronunciation Guide

BABATUNDE AKINGBOLA (goes by Stretch) HASTON Alexander LIOR Berman JOHNI Broome WENDELL Green Jr. YOHAN TRAORE JAYLIN Williams bah-bah-TOON-day AH-king-boh-luh HAY-stun LEE-oar JUH-nye (like dye) WEN-dull YO-WON Trey-OAR JAY-lynn