

2017 AUBURN BASEBALI

AUBURN ATHLETICS COMMUNICATIONS: 392 SOUTH DONAHUE DRIVE || AUBURN, AL 36830 || AUBURNTIGERS.COM || @AUBURNBASEBALL

2017 SCHEDIII F

740	1/ 361	1EDULE	
Day	Date	Opponent Tim	e/Result
Fri.	Feb. 17	GEORGE WASH. (SECN+)	W, 9-0
Sat.	Feb. 18	GEORGE WASH. (SECN+)	W, 2-0
Sat.	Feb. 18	GEORGE WASH. (SECN+)	L, 9-5
Sun.	Feb. 19	GEORGE WASH. (SECN+)	W, 4-3
Wed.	Feb. 22	FLORIDA A&M (SECN+)	W, 12-8
Fri.	Feb. 24	HOLY CROSS	W, 7-0
Sat.	Feb. 25	HOLY CROSS	W, 4-0
Sun.	Feb. 26	HOLY CROSS (SECN+)	W, 13-4
Tue.	Feb. 28	SAMFORD (SECN+)	L, 7-6
Fri.	Mar. 3	LIPSCOMB (SECN+)	W, 8-o
Sat.	Mar. 4	LIPSCOMB	W, 5-4
Sun.	Mar. 5		., 8-7 [10]
Tue.	Mar. 7	SOUTH ALABAMA (SECN+)	L, 14-3
Wed.		KENNESAW ST. (SECN+)	W, 6-4
Fri.	Mar. 10	PRESBYTERIAN	2 pm
Sat.	Mar. 11	PRESBYTERIAN (SECN+)	12 pm
Sun.	Mar. 12	PRESBYTERIAN (SECN+)	12 pm
Tue.	Mar. 14	UAB (SECN+)	3 pm
Wed. Fri.	Mar. 15	JACKSONVILLE ST. (SECN+) FLORIDA* (SECN+)	3 pm
Fri. Sat.	Mar. 17 Mar. 18	FLORIDA* (SECN+)	6 pm
Sun.	Mar. 19	FLORIDA* (SECN+)	2 pm
Tue.	Mar. 21	at Georgia Tech (ESPN3)	1 pm 5 pm
Fri.	Mar. 24	at Georgia* (SECN+)	6 pm
Sat.	Mar. 25	at Georgia* (SECN+)	1 pm
Sun.	Mar. 26	at Georgia* (SECN+)	12 pm
Tue.	Mar. 28	vs. Alabama % (ESPNU)	7 pm
Fri.	Mar. 31	SOUTH CAROLINA* (SECN+)	
Fri. Sat.	Mar. 31 April 1	SOUTH CAROLINA* (SECN+) SOUTH CAROLINA* (ESPNU)	6 pm
	_		
Sat.	April 1	SOUTH CAROLINA* (ESPNU)	6 pm 5 pm
Sat. Sun.	April 1 April 2	SOUTH CAROLINA* (ESPNU) SOUTH CAROLINA* (SECN+)	6 pm 5 pm 1 pm
Sat. Sun. Tue.	April 1 April 2 April 4	SOUTH CAROLINA* (ESPNU) SOUTH CAROLINA* (SECN+) GEORGIA TECH (SECN+)	6 pm 5 pm 1 pm 6 pm
Sat. Sun. Tue. Fri.	April 1 April 2 April 4 April 7	SOUTH CAROLINA* (ESPNU) SOUTH CAROLINA* (SECN+) GEORGIA TECH (SECN+) at Texas A&M* (SECN+) at Texas A&M* (SECN+) at Texas A&M* (SECN+)	6 pm 5 pm 1 pm 6 pm 6:30 pm 2 pm 1 pm
Sat. Sun. Tue. Fri. Sat.	April 1 April 2 April 4 April 7 April 8	SOUTH CAROLINA* (ESPNU) SOUTH CAROLINA* (SECN+) GEORGIA TECH (SECN+) at Texas A&M* (SECN+) at Texas A&M* (SECN+) at Texas A&M* (SECN+) at Samford (YouTube)	6 pm 5 pm 1 pm 6 pm 6:30 pm 2 pm 1 pm 6 pm
Sat. Sun. Tue. Fri. Sat. Sun. Tue. Thurs.	April 1 April 2 April 4 April 7 April 8 April 9 April 11 April 13	SOUTH CAROLINA* (ESPNU) SOUTH CAROLINA* (SECN+) GEORGIA TECH (SECN+) at Texas A&M* (SECN+) at Texas A&M* (SECN+) at Texas A&M* (SECN+) at Samford (YouTube) at Tennessee* (SECN)	6 pm 5 pm 1 pm 6 pm 6:30 pm 2 pm 1 pm 6 pm 6 pm
Sat. Sun. Tue. Fri. Sat. Sun. Tue. Thurs. Fri.	April 1 April 2 April 4 April 7 April 8 April 9 April 11 April 13 April 14	SOUTH CAROLINA* (ESPNU) SOUTH CAROLINA* (SECN+) GEORGIA TECH (SECN+) at Texas A&M* (SECN+) at Texas A&M* (SECN+) at Texas A&M* (SECN+) at Samford (YouTube) at Tennessee* (SECN) at Tennessee* (SECN+)	6 pm 5 pm 1 pm 6 pm 6:30 pm 2 pm 1 pm 6 pm 6 pm 5 pm
Sat. Sun. Tue. Fri. Sat. Sun. Tue. Thurs. Fri. Sat.	April 1 April 2 April 4 April 7 April 8 April 9 April 11 April 13 April 14 April 15	SOUTH CAROLINA* (ESPNU) SOUTH CAROLINA* (SECN+) GEORGIA TECH (SECN+) at Texas A&M* (SECN+) at Texas A&M* (SECN+) at Texas A&M* (SECN+) at Samford (YouTube) at Tennessee* (SECN) at Tennessee* (SECN+) at Tennessee*	6 pm 5 pm 1 pm 6 pm 6:30 pm 2 pm 1 pm 6 pm 6 pm 5 pm 1 pm
Sat. Sun. Tue. Fri. Sat. Sun. Tue. Thurs. Fri. Sat. Tue.	April 1 April 2 April 4 April 7 April 8 April 9 April 11 April 13 April 14 April 15 April 18	SOUTH CAROLINA* (ESPNU) SOUTH CAROLINA* (SECN+) GEORGIA TECH (SECN+) at Texas A&M* (SECN+) at Texas A&M* (SECN+) at Samford (YouTube) at Tennessee* (SECN) at Tennessee* (SECN+) at Tennessee* at Kennesaw St. (ESPN3)	6 pm 5 pm 1 pm 6 pm 6:30 pm 2 pm 1 pm 6 pm 6 pm 5 pm 1 pm 5 pm
Sat. Sun. Tue. Fri. Sat. Sun. Tue. Thurs. Fri. Sat. Tue. Fri.	April 1 April 2 April 4 April 7 April 8 April 9 April 11 April 13 April 14 April 15 April 18 April 21	SOUTH CAROLINA* (ESPNU) SOUTH CAROLINA* (SECN+) GEORGIA TECH (SECN+) at Texas AGM* (SECN+) at Texas AGM* (SECN+) at Texas AGM* (SECN+) at Samford (YouTube) at Tennessee* (SECN) at Tennessee* (SECN+) at Tennessee* at Kennesaw St. (ESPN3) ARKANSAS* (SECN+)	6 pm 5 pm 1 pm 6 pm 6:30 pm 2 pm 1 pm 6 pm 6 pm 5 pm 1 pm 5 pm 5 pm
Sat. Sun. Tue. Fri. Sat. Sun. Tue. Thurs. Fri. Sat. Tue. Fri. Sat.	April 1 April 2 April 4 April 7 April 8 April 9 April 11 April 13 April 14 April 15 April 18 April 21 April 21	SOUTH CAROLINA* (ESPNU) SOUTH CAROLINA* (SECN+) GEORGIA TECH (SECN+) at Texas A6M* (SECN+) at Texas A6M* (SECN+) at Texas A6M* (SECN+) at Texas A6M* (SECN+) at Tennessee* (SECN) at Tennessee* (SECN) at Tennessee* at Kennessee to (SECN+) at Kennessee to (SECN+) ARKANSAS* (SECN+)	6 pm 5 pm 1 pm 6 pm 6:30 pm 2 pm 1 pm 6 pm 5 pm 1 pm 5 pm 5 pm 1 pm 5 pm
Sat. Sun. Tue. Fri. Sat. Tue. Thurs. Fri. Sat. Tue. Fri. Sat. Tue. Fri. Sat. Sun.	April 1 April 2 April 4 April 7 April 8 April 9 April 11 April 13 April 14 April 15 April 18 April 21 April 22 April 22	SOUTH CAROLINA* (ESPNU) SOUTH CAROLINA* (SECN+) GEORGIA TECH (SECN+) at Texas A&M* (SECN+) at Texas A&M* (SECN+) at Texas A&M* (SECN+) at Texas A&M* (SECN+) at Samford (YouTube) at Tennessee* (SECN) at Tennessee* (SECN+) at Tennessee* at Kennesswe St. (ESPN3) ARKANSAS* (SECN+) ARKANSAS* (SECN+) ARKANSAS* (SECN+)	6 pm 5 pm 1 pm 6 pm 6:30 pm 2 pm 1 pm 6 pm 5 pm 5 pm 5 pm 6 pm 1 pm 5 pm 5 pm
Sat. Sun. Tue. Fri. Sat. Tue. Thurs. Fri. Sat. Tue. Fri. Sat. Tue. Fri. Sat. Tue. Tue.	April 1 April 2 April 4 April 7 April 8 April 9 April 11 April 13 April 14 April 15 April 18 April 21 April 22 April 23 April 23	SOUTH CAROLINA* (ESPNU) SOUTH CAROLINA* (SECN+) GEORGIA TECH (SECN+) at Texas A&M* (SECN+) at Texas A&M* (SECN+) at Samford (YouTube) at Tennessee* (SECN) at Tennessee* (SECN+) at Tennessee* at Kennessee * at Kennesse * at Kennesse * source (SECN+) ARKANSAS* (SECN+) ARKANSAS* (SECN+) ARKANSAS* (SECN) Troy (SECN+)	6 pm 5 pm 1 pm 6 pm 2 pm 2 pm 6 pm 6 pm 5 pm 1 pm 5 pm 1 pm 5 pm 1 pm 5 pm 1 pm 5 pm
Sat. Sun. Tue. Fri. Sat. Sun. Tue. Thurs. Fri. Sat. Tue. Fri. Sat. Sun. Tue. Fri. Fri.	April 1 April 2 April 4 April 7 April 8 April 11 April 13 April 14 April 15 April 18 April 21 April 22 April 23 April 23	SOUTH CAROLINA* (ESPNU) SOUTH CAROLINA* (SECN+) GEORGIA TECH (SECN+) at Texas A&M* (SECN+) at Texas A&M* (SECN+) at Texas A&M* (SECN+) at Samford (YouTube) at Tennessee* (SECN) at Tennessee* (SECN+) at Tennessee* at Kennesaw St. (ESPN3) ARKANSAS* (SECN+) ARKANSAS* (SECN+) ARKANSAS* (SECN+) ARKANSAS* (SECN+) ARKANSAS* (SECN) Troy (SECN+) at Mississippi St.* (SECN+)	6 pm 5 pm 1 pm 6 pm 6:30 pm 2 pm 1 pm 6 pm 5 pm 1 pm 5 pm 1 pm 5 pm 1 pm 5 pm 6 pm 1 pm 5 pm 6 pm
Sat. Sun. Tue. Fri. Sat. Sun. Tue. Thurs. Fri. Sat. Tue. Fri. Sat. Sun. Tue. Fri. Sat. Sun. Tue. Fri.	April 1 April 2 April 4 April 7 April 8 April 9 April 11 April 13 April 14 April 15 April 18 April 21 April 23 April 23 April 23 April 23	SOUTH CAROLINA* (ESPNU) SOUTH CAROLINA* (SECN+) GEORGIA TECH (SECN+) at Texas A&M* (SECN+) at Texas A&M* (SECN+) at Texas A&M* (SECN+) at Texas A&M* (SECN+) at Texnessee* (SECN) at Tennessee* (SECN+) at Tennessee* at Kennessee* (SECN+) at Tennessee* at Kennesaw St. (ESPN3) ARKANSAS* (SECN+) ARKANSAS* (SECN+) ARKANSAS* (SECN+) ARKANSAS* (SECN+) at Mississippi St.* (SECN+) at Mississippi St.* (SECN)	6 pm 5 pm 1 pm 6 pm 6:30 pm 2 pm 1 pm 6 pm 5 pm 1 pm 5 pm 1 pm 5 pm 1 pm 5 pm 1 pm 5 pm 1 pm 5 pm 1 pm 5 pm 7 pm
Sat. Sun. Tue. Fri. Sat. Sun. Tue. Thurs. Fri. Sat. Tue. Sat. Sun. Tue. Fri. Sat. Sun. Tue. Sat. Sun.	April 1 April 2 April 4 April 7 April 8 April 9 April 11 April 13 April 14 April 15 April 18 April 21 April 22 April 23 April 28 April 29 April 30	SOUTH CAROLINA* (ESPNU) SOUTH CAROLINA* (SECN+) GEORGIA TECH (SECN+) at Texas A6M* (SECN+) at Texas A6M* (SECN+) at Texas A6M* (SECN+) at Texas A6M* (SECN+) at Texnessee* (SECN) at Tennessee* (SECN) at Tennessee* at Kennesaw St. (ESPN3) ARKANSAS* (SECN+) ARKANSAS* (SECN+) ARKANSAS* (SECN) Troy (SECN+) at Mississippi St.* (SECN) at Mississippi St.* (SECN) at Mississippi St.* (SECN)	6 pm 5 pm 1 pm 6 pm 6:30 pm 2 pm 6 pm 6 pm 5 pm 1 pm 5 pm 1 pm 3 pm 1 pm 3 pm 1 pm 3 pm 1 pm 3 pm 1 pm 3 pm
Sat. Sun. Tue. Fri. Sat. Sun. Tue. Thurs. Fri. Sat. Tue. Fri. Sat. Sun. Tue. Fri. Sat. Sun. Fri. Sat. Sun. Fri.	April 1 April 2 April 4 April 7 April 8 April 9 April 11 April 13 April 15 April 18 April 21 April 22 April 23 April 28 April 29 April 30 May 5	SOUTH CAROLINA* (ESPNU) SOUTH CAROLINA* (SECN+) GEORGIA TECH (SECN+) at Texas A&M* (SECN+) at Texas A&M* (SECN+) at Texas A&M* (SECN+) at Samford (YouTube) at Tennessee* (SECN) at Tennessee* (SECN+) at Tennessee* at Kennesaw St. (ESPN3) ARKANSAS* (SECN+) ARKANSAS* (SECN+) ARKANSAS* (SECN) Troy (SECN+) at Mississippi St.* (SECN+) at Mississippi St.* (SECN) at Mississippi St.* (SECN) ALABAMA* (SECN+)	6 pm 5 pm 1 pm 6 pm 6:30 pm 2 pm 6 pm 6 pm 5 pm 1 pm 5 pm 1 pm 3 pm 6:30 pm 7 pm 12 pm 6 pm
Sat. Sun. Tue. Fri. Sat. Tue. Fri. Sat. Tue. Fri. Sat. Sun. Tue. Fri. Sat. Sun. Tue. Fri. Sat. Sun. Fri. Sat.	April 1 April 2 April 4 April 7 April 8 April 9 April 11 April 13 April 14 April 15 April 18 April 21 April 22 April 23 April 25 April 29 April 30 May 5 May 6	SOUTH CAROLINA* (ESPNU) SOUTH CAROLINA* (SECN+) GEORGIA TECH (SECN+) at Texas A6M* (SECN+) at Texas A6M* (SECN+) at Texas A6M* (SECN+) at Texas A6M* (SECN+) at Tennessee* (SECN) at Tennessee* (SECN) at Tennessee* at Kennesaw St. (ESPN3) ARKANSAS* (SECN+) ARKANSAS* (SECN+) ARKANSAS* (SECN) Troy (SECN+) at Mississippi St.* (SECN+) at Mississippi St.* (SECN) at Mississippi St.* (SECN) ALABAMA* (SECN+) ALABAMA* (SECN+)	6 pm 5 pm 1 pm 6 30 pm 2 pm 1 pm 6 pm 5 pm 1 pm 5 pm 1 pm 5 pm 1 pm 5 pm 1 pm 3 pm 6:30 pm 7 pm 12 pm 6 pm
Sat. Sun. Tue. Fri. Sat. Tue. Thurs. Fri. Sat. Tue. Fri. Sat. Sun. Tue. Fri. Sat. Sun. Tue. Fri. Sat. Sun. Sat. Sun.	April 1 April 2 April 4 April 7 April 8 April 9 April 11 April 13 April 14 April 15 April 21 April 22 April 23 April 25 April 28 April 30 May 5 May 6 May 7	SOUTH CAROLINA* (ESPNU) SOUTH CAROLINA* (SECN+) GEORGIA TECH (SECN+) at Texas AGM* (SECN+) at Texas AGM* (SECN+) at Texas AGM* (SECN+) at Texas AGM* (SECN+) at Tennessee* (SECN) at Tennessee* (SECN) at Tennessee* at Kennesaw St. (ESPN3) ARKANSAS* (SECN+) ARKANSAS* (SECN+) ARKANSAS* (SECN) Troy (SECN+) at Mississippi St.* (SECN+) at Mississippi St.* (SECN) at Mississippi St.* (SECN) ALABAMA* (SECN+)	6 pm 5 pm 1 pm 6 pm 6:30 pm 2 pm 1 pm 6 pm 5 pm 1 pm 5 pm 7 pm 6:30 pm 7 pm 12 pm 6 pm 7 pm 12 pm
Sat. Sun. Tue. Fri. Sat. Tue. Fri. Sat. Tue. Fri. Sat. Sun. Tue. Fri. Sat. Sun. Tue. Fri. Sat. Tue. Fri. Sat. Tue. Fri. Sat. Tue.	April 1 April 2 April 4 April 7 April 8 April 9 April 11 April 15 April 15 April 18 April 21 April 22 April 23 April 28 April 29 April 29 April 30 May 5 May 6 May 7 May 9	SOUTH CAROLINA* (ESPNU) SOUTH CAROLINA* (SECN+) dEORGIA TECH (SECN+) at Texas A&M* (SECN+) at Texas A&M* (SECN+) at Texas A&M* (SECN+) at Samford (YouTube) at Tennessee* (SECN) at Tennessee* (SECN+) at Tennessee* at Kennesawe St. (ESPN3) ARKANSAS* (SECN+) ARKANSAS* (SECN+) ARKANSAS* (SECN+) at Mississippi St.* (SECN+) at Mississippi St.* (SECN+) at Mississippi St.* (SECN) at Mississippi St.* (SECN) ALABAMA* (SECN+) ALABAMA* (SECN+) ALABAMA* (SECN+) ALABAMA* (SECN+) ALABAMA* (SECN+) ALABAMA* (SECN+) at UAB ^	6 pm 5 pm 1 pm 6 pm 2 pm 2 pm 6 pm 6 pm 5 pm 1 pm 5 pm 1 pm 5 pm 1 pm 5 pm 2 pm 7 pm 12 pm 2 pm 4 pm
Sat. Sun. Tue. Fri. Sat. Tue. Fri. Sat. Tue. Fri. Sat. Sun. Tue. Fri. Sat. Sun. Tue. Fri. Sat. Sun. Tue. Thue.	April 1 April 2 April 4 April 7 April 8 April 11 April 13 April 14 April 15 April 18 April 21 April 22 April 23 April 28 April 29 April 30 May 5 May 6 May 7 May 9 May 11	SOUTH CAROLINA* (ESPNU) SOUTH CAROLINA* (SECN+) GEORGIA TECH (SECN+) at Texas A&M* (SECN+) at Tennessee* (SECN) at Tennessee* (SECN+) at Tennessee* at Kennesaw St. (ESPN3) ARKANSAS* (SECN+) ARKANSAS* (SECN+) ARKANSAS* (SECN+) at Mississippi St.* (SECN) at Mississippi St.* (SECN) at Mississippi St.* (SECN) at Mississippi St.* (SECN) ALABAMA* (SECN+) ALBAMA* (SECN+)	6 pm 5 pm 1 pm 6 pm 2 pm 2 pm 6 pm 6 pm 5 pm 1 pm 5 pm 1 pm 6 m 6:30 pm 7 pm 12 pm 6 pm 2 pm 4 pm 6:30 pm 3 pm 6:30 pm
Sat. Sun. Tue. Fri. Sat. Tue. Fri. Sat. Tue. Fri. Sat. Sun. Tue. Fri. Sat. Sun. Tue. Fri. Sat. Sun. Fri. Fri. Fri. Fri. Fri. Fri. Fri. Fri	April 1 April 2 April 4 April 7 April 8 April 9 April 11 April 15 April 18 April 18 April 21 April 23 April 23 April 28 April 29 April 30 May 5 May 5 May 7 May 9 May 11 May 12	SOUTH CAROLINA* (ESPNU) SOUTH CAROLINA* (SECN+) GEORGIA TECH (SECN+) at Texas A&M* (SECN+) at Tennessee* (SECN) at Tennessee* (SECN+) at Tennessee* at Kennesaw St. (ESPN3) ARKANSAS* (SECN+) ARKANSAS* (SECN+) ARKANSAS* (SECN+) at Mississippi St.* (SECN+) at Mississippi St.* (SECN) at Mississippi St.* (SECN) at Mississippi St.* (SECN) at Mississippi St.* (SECN) at Masama* (SECN+) ALABAMA* (SECN+) ALABAMA* (SECN+) ALABAMA* (SECN+) at UAB ^ at LSU* (ESPNU) at LSU* (SECN+)	6 pm 5 pm 6 pm 6 :30 pm 2 pm 6 pm 6 pm 6 pm 5 pm 1 pm 5 pm 6 pm 1 pm 6 pm 1 pm 6 pm 1 pm 6 pm 4 pm 6 :30 pm 7 pm 6 pm 2 pm 6 pm 7 pm 12 pm 6 pm 7 pm 12 pm 6 pm 7 pm 13 pm 6 pm 7 pm 14 pm 6 pm 7 pm 15 pm 6 pm 16 pm 17 pm 18
Sat. Sun. Tue. Fri. Sat. Tue. Fri. Sat. Tue. Fri. Sat. Sun. Tue. Fri. Sat. Sun. Tue. Thurs. Fri. Sat.	April 1 April 2 April 4 April 7 April 8 April 11 April 13 April 14 April 15 April 18 April 21 April 22 April 23 April 28 April 29 April 30 May 5 May 6 May 7 May 9 May 11	SOUTH CAROLINA* (ESPNU) SOUTH CAROLINA* (SECN+) GEORGIA TECH (SECN+) at Texas A&M* (SECN+) at Tennessee* (SECN) at Tennessee* (SECN+) at Tennessee* at Kennesaw St. (ESPN3) ARKANSAS* (SECN+) ARKANSAS* (SECN+) ARKANSAS* (SECN+) at Mississippi St.* (SECN) at Mississippi St.* (SECN) at Mississippi St.* (SECN) at Mississippi St.* (SECN) ALABAMA* (SECN+) ALBAMA* (SECN+)	6 pm 5 pm 1 pm 6 pm 2 pm 2 pm 6 pm 6 pm 5 pm 1 pm 5 pm 1 pm 6 m 6:30 pm 7 pm 12 pm 6 pm 2 pm 4 pm 6:30 pm 3 pm 6:30 pm
Sat. Sun. Tue. Fri. Sat. Tue. Fri. Sat. Tue. Fri. Sat. Sun. Tue. Fri. Sat. Sun. Tue. Thurs. Fri. Sat.	April 1 April 2 April 4 April 7 April 8 April 9 April 11 April 15 April 18 April 16 April 21 April 22 April 28 April 29 April 29 April 30 May 5 May 6 May 7 May 9 May 11 May 12 May 13	SOUTH CAROLINA* (ESPNU) SOUTH CAROLINA* (SECN+) GEORGIA TECH (SECN+) at Texas A&M* (SECN+) at Tennessee* (SECN) at Tennessee* (SECN+) at Tennessee* at Kennesaw St. (ESPN3) ARKANSAS* (SECN+) ARKANSAS* (SECN+) ARKANSAS* (SECN) Troy (SECN+) at Mississippi St.* (SECN) at Mississippi St.* (SECN) at Mississippi St.* (SECN) ALABAMA* (SECN+) ALABAMA* (SECN+) ALABAMA* (SECN+) ALABAMA* (SECN+) at UAB ^ at LSU* (SECN+) at LSU* (SECN+) at LSU* (SECN+)	6 pm 5 pm 6 pm 6:30 pm 2 pm 6 pm 6 pm 6 pm 5 pm 1 pm 5 pm 6 pm 1 pm 3 pm 6 pm 12 pm 6:30 pm 2 pm 4 pm 6:30 pm 7 pm 12 pm

POSTSEASON

Tue.	May 23	SEC Tournament	TBA
Fri.	June 2	NCAA Regionals	TBA
Fri.	June 9	NCAA Super Regionals	TBA
Sat.	lune 17	College World Series	TBA

Home games in BOLD CAPS

All home games at Plainsman Park | All times central - 8th annual MAX Capital City Classic (Montgomery, Ala.)



GAMES 15-17

AUBURN, ALA. (Samford Stadium-Hitchcock Field at Plainsman Park)



AUBURN TIGERS (10-4)

Head Coach: Butch Thompson (Birmingham-Southern, 1992)

Career Record: 72-49 (3rd season) | Record at Auburn: 33-37 (2nd season)



PRESBYTERIAN BLUE HOSE (8-7)

Head Coach: Elton Pollock (Presbyterian, 1995)

Career Record: 250-424-1 (13th season) | Record at PC: 250-424-1 (13th season)

» QUICK HITTERS

- Auburn welcomes Presbyterian to the Plains for the second series since 2014 (AU won 2-of-3).
- Keegan Thompson was named SEC Pitcher of the Week on Monday for the 2nd time in his career.
- Thompson is making his 2nd career start vs. PC; he pitched a 1-hit CG 3-0 W with 5 K on 3/1/14
- Jonah Todd has reached base in all 14 games in 2017 with a hit in 13 games and a RBI in 10 games.
- Daniel Robert has reached base in 29 straight games in which he has a PA since March 13, 2016.
- Josh Anthony is batting .421 (8-for-19) in last five games with three doubles and four RBI.
- Auburn has out-scored its opponents 41-10 in the fourth and fifth innings combined this season, 18-1 in the fourth and 23-9 in the fifth. AU has scored 4+ in the 4th or 5th four times.
- Auburn starters Keegan Thompson and Casey Mize own a combined 0.24 ERA with 39 K & 6 BB.
- Auburn's 8-0 win over Lipscomb gave the Tigers five shutouts in its first 11 games for first time since 1976. Auburn leads the nation with five shutouts after posting only four in all of 2016.
- The Tigers have been the toughest team to strikeout in the SEC so far in 2017 with only 59 total.

PITCHING MATCHUP

AUBURN		PRESBYTERIAN	
FRI JR RHP Keegan Thompson	(3-0, 0.00 ERA) vs.	SR LHP Brian Kehner	(0-1, 5.00 ERA)
SAT SO RHP Casey Mize	(2-0, 0.56 ERA) vs.	JR RHP Tanner Chock	(0-2, 7.63 ERA)
SUN FR RHP Davis Daniel	(0-0, 6.75 ERA) vs.	SR LHP Hayden Deal	(1-1, 5.40 ERA)

SERIES INFO

Date: Friday-Sunday, March 10-12, 2017

Game Time: 2/12/12 pm CT

Site: Auburn, Ala. / Plainsman Park (4,096)

TV: SECN+ (Saturday and Sunday)

• Talent: Radio simulcast

Radio: WTGZ-93.9 FM | AuburnTigers.com | TuneIn

- Talent: Rod Bramblett (pxp), Andy Burcham (color)
- Sunday Talent: Brad Law (pxp), Paul Ellen (color)

Live Stats: Auburn.StatBroadcast.com Twitter Updates: @AuburnBaseball Postgame Recap: AuburnTigers.com Series History: AU leads 3-1

Auburn: AU leads 3-1 Clinton: Never met Neutral Site: Never met **Last Meeting:** W, 12-5 (3/2/14)

Streak: AU, W2

AUBURN 10-4, 0-0 SEC

201/ Leauers	
Batting Average:	JR OF Jonah Todd (.380)
Runs:	Two tied (12)
2B:	Two tied (4)
HR:	Four tied (1)
RBI:	Two tied (12)
Stolen Bases:	JR IF Luke Jarvis (3)

PRESBYTERIAN

Head Coach: Elton Pollock (Presbyterian, 1995) 250-424-1 (13th season) Career:

at PC: 250-424-1 (13th season)

2017 Leaders

JR IF AJ Priaulx (.375) **Batting Average:** SO OF Nick Guimbarda (5) 2B: HR: SR OF Tyler Weyenberg (2) RBI: Two tied (9)

POTENTIAL STARTING LINEUP

Pos.	#	Player	AVG	AB	R	Н	2B	3B	HR	RBI	SB-SBA	ВВ
С	1	Blake Logan	.240	25	2	6	1	0	0	7	0-0	1
1B	20	Daniel Robert	.365	52	12	19	4	1	1	12	1-1	11
2B	25	Jay Estes	.288	52	6	15	1	0	0	6	2-2	3
3B	3	Josh Anthony	.333	51	10	17	4	0	0	7	2-2	10
SS	9	Luke Jarvis	.269	52	11	14	4	0	1	9	3-3	2
LF	31	Sam Gillikin	.267	15	3	4	0	0	0	2	0-0	3
CF	41	Jonah Todd	.380	50	12	19	1	1	0	11	1-1	8
RF	19	Bowen McGuffin	.281	32	8	9	3	0	0	4	1-2	5
DH	27	Dylan Ingram	.308	39	10	12	3	0	1	12	0-0	11



AUBURN'S RECORD WHEN...

AUBURN S RECORD WHEN		
		Under
Overall	2017 10-4	Thompson 33-37
SEC	0-0	8-22
Non-Conference	10-4	25-15
Home	10-4	28-20
Away	0-0	3-14
Neutral	0-0	1-3
Current streak	W1	
Last 5 games	3-2	
Last 10 games	7-3	
Situational:		
AU scores first	6-0	23-10
Opp. scores first	<u>4-4</u> 9-3	10-27
AU scores 4+ runs AU scores 3 runs or less	9-3 1-1	<u>31-20</u> 2-17
AU leads after 7 innings	8-1	28-5
8 innings	10-2	33-3
AU trails after 7 innings	1-1	1-26
8 innings	0-1	0-28
Game tied after 7 innings	1-1	4-5
8 innings	0-0	0-4
Extra Innings	0-1	0-4
1-run games	2-2	3-13
2-run games	2-0	5-6
3-run games	0-0	3-6
Games decided by 5+ runs	4-1	18-8
vs. LH Starter	1-2	12-11
vs. RH Starter	9-2	21-26
More hits than opponent	7-1	26-10
Fewer hits than opponent	3-3	6-25
Hits are tied	0-0	1-2
AU has 10+ hits	6-1	24-24
Opp. has 10+ hits	4-3	12-25
Hit a home run	3-1	19-13
Opp. hits a home run AU quality start	<u>2-1</u> 4-0	8- <u>22</u> 12-9
Opp. quality start	<u>4-0</u> 1-1	1-12
AU commits no errors	4-1	10-6
Opp. commits no errors	2-3	6-21
oppredimines no eners		<u> </u>
By Day:		
Sunday	2-1	4-10
Monday	0-0	0-0
Tuesday	0-2	7-5
Wednesday	2-0	4-1
Thursday	0-0	1-3
Friday	3-0	7-8
Saturday	3-1	9-10
Day Games (first pitch before 6 p.m.)	10-4	21-24
Night Games (first pitch after 6 p.m.)	0-0	10-11
Doubleheaders	1-1	3-5
Du Manth.		
By Month: February	7 2	11-5
March	7-2 3-2	11-12
April	0-0	7-10
May	0-0	3-10
	3 0	<u> </u>
By Jersey:		
White	4-1	13-9
Blue	3-0	5-5
Orange	2-1	6-4
Gray	0-0	3-12
Pinstripes	1-2	3-5
_Blue/Camo Hat	0-0	1-1

UNIVERSITY INFORMATION

Location Auburn, Ala. **Enrollment** 28 29N October 1, 1856 Founded Nickname Tigers Colors Burnt Orange and Navy Blue President Dr. Jay Gogue Athletics Director Jay Jacobs Conference Southeastern (SEC West) Stadium / Capacity Samford Stadium-Hitchcock Field at Plainsman Park / 4,096 **Ticket Office Phone** 855-282-2010

BASEBALL COACHING / SUPPORT STAFF

Head CoachButch Thompson (Birmingham-Southern, 1992)Record at Auburn / Seasons33-37 (.468) / 2ndCareer Coaching Record / Seasons72-49 (.600) / 3rd

Assistant CoachDoug Sisson (Montevallo, 1986)Assistant CoachBrad Bohannon (Berry, 1998)Volunteer AssistantGreg Drye (Southern Miss, 1998)

Athletic Admin. / OperationsRandall Dickey (Ouachita Baptist, 1983)Video CoordinatorBlake Beck (Troy, 2014)Athletic TrainerSean Stryker (Penn State, 2012)Strength & ConditioningBrett Price (Troy, 2013)

PROGRAM HISTORY

Modern Era Program Record (since 1949) 1,982-1,344-6 (.597) College World Series Appearances / Last 4 / 1997 **College World Series Record** 3-8 (.273) NCAA Regional Appearances/ Last 19 / 2015 **NCAA** Regional Record 42-41 (.513) NCAA Super Regional Appearances / Last 1 / 1999 **NCAA Super Regional Record** 0-2 (.000) **Last Postseason Opponent** College of Charleston / 2015 Tallahassee (Fla.) Regional Result Lost, 3-2

POSTSEASON HISTORY

College World Series Appearances: 4 (1967, 1976, 1994, 1997)

Super Regional Appearances: 1 (1999)

NCAA Regional Appearances: 19 (1963, 1967, 1976, 1978, 1987, 1989, 1993-95, 1997-2003, 2005, 2010, 2015)

NCAA Regional Titles: 5 (1967, 1976, 1994, 1997, 1999)

MEDIA RELATIONS

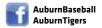
Associate AD: Kirk Sampson

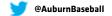
Baseball Contact: Taylor Bryan, Asst. Director - Athletics Comm.

Cell: 334-750-3862

Email: taylor.bryan@auburn.edu

Twitter: @TaBryan







2017 AUBURN BASEBALL ROSTER

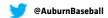
No.	Name	Pos.	CI.	B-T	Ht.	Wt.	Exp.	Hometown (Previous School)
1	Blake Logan	C	Sr.	R-R	6-0	187	3L	Muscle Shoals, Ala. (Muscle Shoals)
2	Jeremy Johnson	OF	R-Fr.	R-R	5-10	170	RS	Suwanee, Ga. (Lambert)
3	Josh Anthony	IF	Jr.	R-R	5-11	203	JC	Columbus, Ga. (Western Oklahoma)
5	Christian Camacho	RHP	Fr.	L-R	6-0	170	HS	Elk Grove, III. (Elk Grove)
6	Damon Haecker	IF	Sr.	S-R	5-11	187	3L	Altamonte Springs, Fla. (Lake Brantley)
7	Keegan Thompson	RHP	R-Jr.	R-R	6-2	209	2L	Cullman, Ala. (Cullman)
9	Luke Jarvis	IF	R-Jr.	R-R	5-10	183	JC	San Diego, Calif. (Saddleback)
10	Kevin Davis	RHP	R-Jr.	R-R	6-1	197	2L	Brewton, Ala. (TR Miller)
12	Andrew Mitchell	LHP	R-Jr.	L-L	6-1	200	1L	New Orleans, La. (Delgado)
13	Davis Daniel	RHP	Fr.	R-R	6-1	179	HS	Montgomery, Ala. (St. James)
15	J.J. Shaffer	OF	Sr.	R-R	5-10	170	3L	Auburn, Ala. (Auburn)
16	Welby Malczewski	LHP	R-So	. L-L	6-6	250	JC	Mt. Prospect, III. (Heartland)
17	Will Holland	IF	Fr.	R-R	5-10	175	HS	Lawrenceville, Ga. (Collins Hill)
18	Corey Herndon	RHP	Jr.	R-R	6-3	212	JC	Marion, Ark. (Columbia State)
19	Bowen McGuffin	OF	Jr.	L-L	6-1	193	JC	Panama City, Fla. (Gulf Coast State)
20	Daniel Robert	UTIL	Sr.	L-R	6-5	236	3L	Hoover, Ala. (Briarwood Christian)
21	Mike Rojas	C	So.	R-R	6-2	209	JC	Naples, Fla. (Chipola)
22	Trevor Hillhouse	LHP	Fr.	L-L	6-6	208	HS	Canton, Ga. (Woodstock)
23	Calvin Coker	RHP	Jr.	R-R	6-3	165	JC	Kyle, Texas (Ranger)
24	Conor Davis	IF	Fr.	R-R	6-3	229	HS	Roswell, Ga. (Blessed Trinity Catholic)
25	Jay Estes	IF	Jr.	R-R	5-10	170	JC	Crawfordville, Fla. (Chipola)
26	Grant Warner	RHP	Jr.	R-R	6-3	220	JC	Decatur, Ala. (Calhoun)
27	Dylan Ingram	IF	R-Jr.	R-R	6-4	215	jс	Pike Road, Ala. (Shelton State)
28	Daniel Sprinkle	RHP	So.	R-R	6-4	230	1L	Pine Bluff, Ark. (White Hall)
31	Sam Gillikin	OF	R-Sr.	L-R	6-2	198	3L	Hoover, Ala. (Hoover)
32	Casey Mize	RHP	So.	R-R	6-3	208	1L	Springville, Ala. (Springville)
34	Joe Gahm	RHP	Fr.	R-R	6-1	214	HS	Richfield, Wisc. (Germantown)
35	Bo Decker	OF	R-Sr.	R-R	6-1	195	1L	Clermont, Fla. (Seminole State)
37	Ryan Watson	RHP	Fr.	R-R	6-5	205	HS	Auburn, Ala. (Auburn)
38	Elliott Anderson	LHP	Fr.	L-L	6-3	212	HS	Cartersville, Ga. (Cartersville)
40	Gabe Klobosits	RHP	Sr.	R-R	6-7	249	1L	Katy, Texas (Galveston)
41	Jonah Todd	OF	Jr.	L-L	6-0	180	JC	Birmingport, Ala. (Marion Military)
49	Cole Lipscomb	RHP	R-Sr.	R-R	6-1	187	3L	Prattville, Ala. (Edgewood Academy)
	•							, , , , , , , , , , , , , , , , , , , ,

COACHES & STAFF

30	Butch Thompson	Head Coach	Second Year
11	Doug Sisson	Assistant Coach	Second Year
14	Brad Bohannon	Assistant Coach	Second Year
42	Greg Drye	Volunteer Assistant Coach	Second Year
	Hunter Morris	Student Assistant Coach	First Year
	Cullen Wacker	Student Assistant Coach	First Year
	Randall Dickey	Athletic Administrator	Third Year
	Sean Stryker	Athletic Trainer	Second Year
	Blake Beck	Video Coordinator	First Year
	Brett Price	Strength & Conditioning Coach	First Year

PRONUNCIATION GUIDE

Christian CAN	иасно	cuh-MACHO
Jay ESTES		ESS-teez
Joe GAHM	(GOM (like MOM)
Sam GILLIKIN	١	GILL-eh-KIN
Damon HAEC	KER	HECK-er
Gabe KLOBOS	SITS	KLOW-BO-SITS
Welby MALC	ZEWSKI	MAL-chez-SKI
Daniel ROBEI	RT	ROB-urt
Mike ROIAS.		ROW-hoss



BUTCH THOMPSON

HEAD COACH

THE AUBURN SKIPPER

- Seven College World Series appearances / 14 postseason appearances
- 2013 National Runner-up (Mississippi State)
- 2001 National Champion (Birmingham-Southern)
- 2014 Baseball America/ABCA National Assistant Coach of the Year
- 2006 FCA Coach of the Year
- · Coached 13 pitchers who went on to pitch in the Major Leagues
- Recruited and coached 24 pitchers who were drafted out of college that weren't drafted out of high school

Butch Thompson was named Auburn's head baseball coach by Auburn Director of Athletics Jay Jacobs on October 22, 2015. Thompson, who spent three seasons as an assistant coach and recruiting coordinator at Auburn from 2006-08, returned to the Plains after seven seasons at Mississippi State as both associate head coach and pitching coach.

Thompson was named the 2014 Baseball America and American Baseball Coaches Association National Assistant Coach of the Year while at Mississippi State.

Widely regarded as one of the premier pitching coaches in the country, he has had six of his former pitchers make Major League debuts since 2014 including Grant Dayton, Kendall Graveman, Jacob Lindgren, Chris Stratton, Jonathan Holder and Chad Girodo.

In 24 years of coaching at the collegiate level, including 14 in the Southeastern Conference, Thompson has coached seven College World Series participants, including one national champion and a national runner-up, won nine conference championships and made 14 postseason appearances. He has also served as an assistant under three National Coach of the Year recipients.

In seven seasons at MSU, Thompson made four NCAA regional trips, two Super Regionals, won the SEC Tournament and advanced to the College World Series finishing as NCAA runner-up in 2013. In three of the last four seasons, the Bulldogs' staff ERA finished no higher than 3.06. Thompson's 2013 pitching staff was one of two nationally to finish in the top 15 in ERA, strikeouts per nine innings and hits allowed per nine innings.

Thompson is considered one of the top recruiters in the country. Since 2003, he has secured nine recruiting classes that were ranked in the top 10 by either Baseball America or Perfect Game. His classes signed from 2006-08 at Auburn each ranked in the top 18 nationally including the No. 5 class nationally in 2008 which included All-American and SEC Player of the Year Hunter Morris.

Player development has been equally important for Thompson, who has turned 24 student-athletes who went undrafted out of high school into Major League

A native of Amory, Miss., Thompson has coached 24 Division I All-Americans and 30 all-conference honors. Twelve pitchers tutored by Thompson have gone on to pitch in the big leagues.

Thompson had three pitchers drafted in the first 11 rounds of the 2014 MLB Draft, and in 2013 five of his pitchers were drafted including three in the top 10 rounds. He added a first round selection in the 2016 draft.

In addition to his experience at Auburn and Mississippi State, Thompson also spent five seasons at Georgia from 2002-05, including a trip to the College World Series in 2004. While there he guided the development of future Major Leaguers Josh Fields, Mitchell Boggs and Brooks Brown.

Thompson launched his coaching career as pitching coach and top assistant at Huntingdon College (Ala.) in 1993, before returning to his alma mater in Birmingham, where he helped lead the Panthers to back-to-back Southern States Conference championships and in 1995 coached BSC to its first NAIA World Series



Thompson left BSC briefly to serve as head coach at lefferson State Community College in Birmingham in 1997. While at JSCC, he was honored as the Regional Tournament Coach of the Year, the ABCA Alabama Junior College Coach of the Year and the Southeast Region Coach of the Year after guiding JSCC to a 39-21 mark, the AJCAA Region 22 State Championship and a third-place finish in the NJCAA Division II World Series.

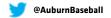
He returned to Birmingham-Southern as top assistant the following season, beginning a four-year run during the most successful span in BSC baseball history. The Panthers won 196 games and four TranSouth Conference championships and made three-consecutive appearances in the NAIA World Series. BSC's 2001 team posted a school-best 55-11 mark and captured the NAIA National Championship.

In 2002, Thompson joined the SEC baseball coaching fraternity, beginning a four-year term as pitching coach and recruiting coordinator in Athens. Georgia's 2003 recruiting class was ranked 10th nationally, while capturing the SEC title in 2004 en route to advancing to the NCAA College World Series.

Thompson, honored as the 2006 Fellowship of Christian Athletes SEC Coach of the Year, has shared his expertise as a featured speaker at numerous baseball coaching clinics throughout the United States.

Thompson prepped at Amory (Miss.) High School and later starred as a pitcher at Itawamba (Miss.) Community College from 1989-90. On Oct. 25, 2014, Thompson was inducted into the ICC Athletic Hall of Fame.

He earned a bachelor's degree in history at BSC in 1992 and completed a master's degree in sports administration at UAB in 1996. He is married to the former Robin Ashe of Birmingham, Ala., and they are the parents of three daughters --- Anna, Olivia and Madelyn Gail.



NATIONAL POLLS

BASEBALL AMERICA

March 6

- 1. TCU
- 2. Florida State
- 3. Florida
- 4. Louisville
- 5. Oregon State
- 6. LSU
- 7. Cal State Fullerton
- 8. East Carolina
- 9 Clemson
- 10. South Carolina
- 11. Arizona
- 12. Washington
- 13. Virginia
- 14. Texas Tech
- 15. Louisiana-Lafayette
- 16. Stanford
- 17. North Carolina
- 18. Coastal Carolina
- 19. Georgia Tech
- 20. NC State
- 21 Ole Miss
- 22. St. John's
- 23. Oklahoma State
- 24. Baylor
- 25. Texas A&M

D1 BASEBALL

March 6

- 1. TCU
- 2. Florida
- 3. Florida State 4. Oregon State
- 5. Louisville
- 6. Texas Tech
- 7. LSU
- 8. South Carolina
- 9 Arizona
- 10. Virginia
- 11. Cal State Fullerton
- 12. Stanford
- 13. North Carolina
- 14. Clemson
- 15. Louisiana-Lafayette
- 16. Ole Miss
- 17. Texas A&M
- 18. East Carolina
- 19. St. John's
- 20. NC State
- 21. Coastal Carolina
- 22. Baylor
- 23. Houston 24. Michigan
- 25. Vanderbilt

USA TODAY COACHES'

March 6

- 2. Florida

- 13. South Carolina

- 16. St. John's

- 19. Oklahoma
- 20. Ole MIss
- 21. Louisiana-Lafayette
- 24. Louisiana Tech
- 24. Vanderbilt

NCBWA

March 6

- 1. TCU
- 2. Florida
- 3. Florida State
- 4. Louisville
- 5. Oregon State
- 6. Arizona
- 7. LSU
- 8. South Carolina
- 9. Texas Tech
- 10 Clemson
- 11. Virginia
- 12. Texas A&M 13. Stanford
- 14. Cal State Fullerton
- 15. North Carolina
- 16. Georgia Tech
- 17. Louisiana-Lafayette
- 18. Ole Miss 19. East Carolina
- 20. St. John's
- 21. Coastal Carolina 22. NC State
- 23. Baylor
- 24. Houston
- 25. Louisiana Tech 26. Vanderbilt
- 27. Dallas Baptist
- 28. Washington 29. Oklahoma
- 30. Arkansas

COLLEGIATE BASEBALL

March 6

- 1. TCU
- 2. Florida
- 3. Oregon St.
- 4. Arizona
- 5. Louisville 6. LSU
- 7. Virginia
- 8. Florida State 9. St. John's

- 13. Oklahoma
- 14. North Carolina
- 17. Stanford
- 18. South Carolina
- 21. Vanderbilt
- 23. Coastal Carolina
- 26. Missouri
- 28. Louisiana-Lafavette

- 10. Baylor 11. Texas A&M
- 12. Texas Tech
- 15. Clemson
- 16. Dallas Baptist
- 19. Michigan
- 20. East Carolina
- 22. Cal State Fullerton
- 24. Florida Gulf Coast
- 25. Tennessee
- 27. Missouri St.
- 29. Washington 30. Ole Miss

- 1. TCU
- 3. Florida State
- 4. Oregon State
- 5. Louisville
- 6. Arizona
- 7. LSU
- 8. Virginia
- 9. Texas Tech 10. North Carolina
- 11. Clemson
- 12. Texas A&M
- 14. Stanford
- 15. Baylor
- 17. Cal State Fullerton
- 17. East Carolina

- 22. Coastal Carolina
- 23. Georgia Tech

AUBURN IN THE POLLS

BA D1 NC CB USA Pre. -- -- RV RV RV 2/20 -- -- RV --2/27 -- -- RV ---- -- RV --3/6

NEWS & NOTES

- Auburn hosts UAB on Tuesday and lacksonville State on Wednesday at Plainsman Park. Both games will begin at 3 pm CT and will be broadcast by SECN+.
- UAB holds an 8-5 record before a three-game weekend set with ULM. Brewer Hicklenis the top hitter with a .286 BA, three triples and five RBI. The Blazers have a staff ERA of 2.35, which is 12th nationally.
- The Gamecocks are 7-4 on the year entering a weekend series at Austin Peay. Taylor Hawthorne has been hot at the plate in the early going with a .378 AVG, 1 HR & 11 RBI.

- **SCOUTING THE OPPOSITION** • Presbyterian enters the week with a 8-7 record. The Blue
- Hose are coming off a pair of midweek wins. • Junior first baseman AJ Priaulx is the top hitter thus far with a .375 average, one homer and nine RBI. Senior second baseman Cletis Avery has eight stolen bases so far
- in 15 games. • Junior RHP Will Smith has been the ace out of the bullpen with a 2-0 record and one run allowed in five appearances and 11.2 IP.

- THOMPSON DOMINATION LEADS TO SEC HONOR Keegan Thompson impressed for the third straight start with his 7-inning, 1-hit shutout of Lipscomb. Thompson struck out five and retired 12 straight before exiting
- following the seventh with 90 pitches thrown. For his success, Thompson was honored as the SEC

Pitcher of the Week for the second time in his career.

SCORELESS STREAK ENTERS RECORD BOOK Keegan Thompson cruised through seven scoreless innings vs. Lipscomb extending his scoreless innings streak to open the season out to 21.0 - the best by a Tiger since 2007 and the longest with no runs allowed since

CONCECUTIVE COOREI ECC INNUNCO

1976.

LU	LONSELUTIVE SCURELESS INNINGS							
	Name	Dates	IP					
1.	John Powell	May 19-29, 1994	26.0 #					
2.	Bryan Woodall	Feb. 9-23, 2007	21.2 # ^					
	Chris Morrison	Mar. 18-April 2, 1995	21.2 #					
4.	Keegan Thompson	Feb. 17-current	21.0 ^					
	Joe Beckwith	Feb. 26-Mar. 17, 1976	21.0 ^					
6.	Michael Nix	Mar. 23-April 15, 2003	20.1					
7.	Cory Dueitt	Feb. 16-Mar. 15, 2003	20.0 #					
8.	Sean Ray	April 21-May 15, 2009	18.2					
9.	Connor Kendrick	Feb. 15-Mar. 5, 2013	16.1 ^					

Will Kendall Feb. 21-Mar. 10, 2012 # includes unearned runs | ^ to begin a season

two weekends.

5

- **EARLY PITCHING SUPERLATIVES** • Auburn recorded a NCAA best five shutouts in its first
- nine games, surpassing the team's 2016 total. • The trio of weekend starters: Keegan Thompson, Casev Mize and Davis Daniel had a combined 1.12 ERA, 4-0 record with 34 strikeouts and only three walks through
- games, the second lowest total in the SEC. • Tiger pitchers Casey Mize and Cole Lipscomb combined

• Auburn pitchers allowed only 18 walks in the first eight

for 16 strikeouts in the Saturday win over Holy Cross - the most for Auburn since the trio of Cole Nelson, Bradley

16.1 # ^



Hendrix and Garrett Bush combined for 16 strikeouts against Florida Atlantic in 2010.

RECORD COMEBACK IN MIDWEEK OPENER

• Auburn got behind early on 2/22 vs. Florida A&M trailing 7-0 after four innings, but the Tigers didn't lost heart. Auburn ralled to win 12-8 posting the biggest come-from-behind win for the program since tackling Jacksonville State 12-8 after falling behind 8-0 on 5/7/2013.
• It was the largest deficit overcome by the Tigers at Plainsman Park since they outslugged Mississippi State 16-14 after trailing 9-0 on May 8, 2010.

ON THE HOME FRONT

- Auburn opens the 2017 season with 22 games at home, the most for the Tigers in program history. Auburn plays 36 total games at home in 2017.
- Twenty-two games at home breaks the previous mark of 15 straight to open a season from 2003 (12-3) and 2004 (14-1).

OPENING WEEKEND NOTABLES

- Senior Daniel Robert was a key cog at the plate and on the mound in the series with GW. Robert batted a team-high .500 (8-for-16) with one RBI and three runs scored. Robert also pitched Auburn out of a jam on Sunday with 1.2 scoreless and a couple of strikeouts.
- The Auburn pitching staff posted consecutive shutouts to open a season for the first time since 1928. The Tigers issued only five walks in 27 innings with a 2.50 ERA.
- Damon Haecker made his first career start behind the plate in the season opener. It was Haecker's fourth consecutive Opening Day start and at his third different position (2B, 2014-15 and 3B, 2016). Haecker is the first Tiger since Justin Hargett (2008-2011) to start four consecutive opening day games.

NEWCOMERS SHINE ON OPENING WEEKEND

 A trio of newcomers shined at the plate on opening weekend as IF Dylan Ingram (.444, 5 RBI), OF Jonah Todd (.417, 5 R, 2 RBI) and IF Jay Estes (.353) all had strong offensive debuts.

• IF Josh Anthony had a RBI in his first Auburn plate appearance and IF Luke Jarvis drove in four on the weekend.

ERA LEADERS RETURN

• Auburn owns a statistical irregularity in that it returns three different pitchers that have led the team in ERA over the last three seasons. Sophomore Casey Mize led the team with a 3.52 ERA in 2016, redshirt senior Cole Lipscomb posted a team-best 2.53 mark in 2015 and redshirt junior Keegan Thompson burst on the scene with a program-leading 2.01 as a freshman in 2014. Thompson won 12 games over his first two seasons with a 2.49 ERA before missing the 2016 season due to injury.

DEGREE IN HAND

• Four members of the Auburn roster already hold their college degrees. Outfielders Bo Decker and Sam Gillikin and pitchers Cole Lipscomb and Kevin Davis have all earned their degrees. Decker, Lipscomb and Davis are each currently pursuing a second undergraduate degree and Gillikin is working towards an MBA in the Harbert College of Business.

OUCH WATCH

 Senior utility man Damon Haecker has been hit by a pitch 30 times in his career – a new Auburn record. The Altamonte Springs, Fla. native ranks 16th among active NCAA players and second in the SEC.

BIG LEAGUE TIGERS

- In 2016, former Auburn left-hander Grant Dayton became the 49th player in Auburn history to appear in the Major Leagues. He made his debut for the Los Angeles Dodgers on July 22. Dayton joined Toronto's Josh Donaldson and Chicago's David Ross as former Tigers in the big leagues last season.
- Auburn had six players drafted in 2016 led by outfielder Anfernee Grier at No. 39 overall by

the Arizona Diamondbacks. The Tigers have had multiple players drafted every year since 2006 and at least one player selected for 42 straight years, the second longest streak in the SEC

TIGERS IN THE DRAFT

 Auburn has 10 players on its team that chose to attend Auburn rather than signing a professional contract, including six from the 2016 draft in June.

Player	Year	Round	Team
Josh Anthony	2016	16th	Atlanta
Davis Daniel	2016	34th	Chicago (NL)
Bo Decker	2012	39th	NY (AL)
Trevor Hillhouse	2016	38th	Philadelphia
Gabe Klobosits	2014	25th	Boston
Welby Malczewski	2016	37th	Arizona
Mike Rojas	2015	40th	Seattle
Daniel Sprinkle	2015	15th	Cleveland
Keegan Thompson	2016	33rd	Detroit
Ryan Watson	2016	39th	LA(NL)

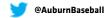
PLAINSMAN PARK UPDATES FOR 2017

- Auburn's Samford Stadium-Hitchcock Field at Plainsman Park undertook several renovations prior to the 2017 season. Most notably was the addition of a new 24x62'4 foot video board replacing the previous board in left field. In addition, a second scoreboard was added outside the visiting to aide in fan experience for fans in left field.
- More than 3,800 chairback seats in the ballpark were replaced with plans to replace all chairbacks prior to 2018.
- Auburn also added state-of-the-art sound and lighting systems. The MUSCO LED lighting system is used in the top facilities in the world.
- Lastly, Auburn partnered with TrackMan to implement a data analytic system that brings the Tigers to the forefront nationally in next-level player development. TrackMan incorporates video and uses 3D Doppler radar to measure extension, spin rate, speed, exit velocity and more.

GAMEDAY EXPERIENCE: SAMFORD STADIUM-HITCHCOCK FIELD AT PLAINSMAN PARK

» Auburn's baseball home for the past 65 seasons, Samford Stadium-Hitchcock Field at Plainsman Park seats 4,096, including 3,227 chairback seats. Auburn's baseball field has been called a renaissance of Camden Yard proportions and received a new 24x64 foot video board, sound system and lighting prior to 2017.







THE LAST TIME..

IIIL LASI IIMLIII	
BATTING SUPERLATIVES	PITCHING SUPERLATIVES
5 Hits in a game Anfernee Grier at Kennesaw St. [5-for-6] (4/12/16) 6 Hits in a game Tyler Johnstone vs. Elon [6-for-7, 2B, 3B] (2/25/05)	INDIVIDITAL
Reached base 6 times N. Buentello at #22 Ga. Tech [3-3, 2 BB, HBP] (3/15/16)	Nine-inning No-hitter Eric Brandon vs. Murray State (3/2/02) Nine-inning No-hitter (combined) Mike Mueller [2.0], Lee Carter [1.0], Brandon Channell [1.0], Reid Price [1.0], Andrew Skinner [1.0], Arnold Hughey [1.0], Ken Clayton [1.0], Cory Dueitt [0.2], Sean Jones [0.1]
4 Runs in a game Joshua Palacios vs. Alabama State (3/22/16) 5 Runs in a game Casey McElroy vs. Troy (4/28/09)	VS. UAB (3/19/UZ)
6 Runs in a game never	Seven-inning No-hitter Jason Johnson vs. LaGrange College (4/30/91)
10-game hitting streak 15-game hitting streak 20-game hitting streak 25-game hitting streak 30-game hitting streak 30-game hitting streak 30-game hitting streak 30-game hitting streak	Nine-Inning Perfect Game Seven-Inning Perfect Game Jason Johnson vs. LaGrange College (4/30/91)
25-game hitting streak Justin Fradejas, 27 games (March 23-May 7, 2010) 30-game hitting streak Casey Dunn, 31 games (Feb. 22 [G1]-April 15, 1997)	Nine-inning One-hitter (individual) Keegan Thompson vs. Presbyterian (3/1/14) Nine-inning One-hitter (combined) Justin Camp [6.2], Terrance Dedrick [1.1], Jay Wade [0.2], Rocky McCord [0.1], at Kennesaw St. (3/11/14) Five-inning 1-hitter Kevin Davis [3.2], Jacob Milliman [1.1], vs. Radford
3 doubles in a game Jordan Ebert vs. Southern (2/26/16) 4 doubles in a game Ken Dempsey vs. Georgia (1971)	Five-inning 1-hitter Kevin Davis [3.2], Jacob Milliman [1.1], vs. Radford (2/22/15)
2 triples in a game Jay Gonzalez vs. Alabama State (2/28/12) 3 triples in a game never	Nine-inning 2-Hitter Justin Camp [9.0] vs. Tennessee (4/15/16)
2 home runs in one game Anfernee Grier at #12 Vanderbilt (5/21/16) 3 home runs in one game Tony Caldwell at Kentucky (4/9/11)	Complete Game Cole Lipscomb vs. Kentucky (4/29/16) Complete Game Shutout Justin Camp vs. Tennessee (4/15/16) Consecutive Complete Games K. Thompson vs. Arkansas & LSU (4/4 & 4/11/15)
8 RBI in a game Justin Bryant at Georgia (3/19/10) 9 RBI in a game Hunter Morris at Georgia (3/21/10) 10 RBI in a game Bob Berry vs. Huntington (4/15/82)	Struck Out 9 Batters Struck Out 10 Batters Struck Out 11 Batters Struck Out 11 Batters Struck Out 12 Batters Struck Out 13 Batters Struck Out 13 Batters Struck Out 14 Batters Struck Out 15 Batters Struck Out 15 Batters Struck Out 15 Batters Struck Out 15 Batters Struck Out 16 Batters Struck Out 17 Batters Struck Out 18 Batters Struck Out 18 Batters Struck Out 19 Batters
Grand Slam home run Inside-the-park home run HR to begin game Two HR in one inning Two HR in one inning Anfernee Grier vs. Alabama State (4/19/16) Dan Glevenyak at Jacksonville State (8th) (5/7/13)	Struck Out 13 Batters Struck Out 14 Batters Struck Out 15 Batters Struck Out 15 Batters 13 by Jon Luke Jacobs vs. Alabama St. (2/28/12) 15 by Chris Bootcheck vs. West Virginia (3/6/99) 15 by Chris Bootcheck vs. West Virginia (3/6/99)
HR IN CONSECUTIVE AT DATS ANTERNEE WHEN AT #12 VANGERDIIT (5/21/16) HD in three consecutive at bats Prian Flotcher vs. South Alabama (4/15/09)	TEAM Struck Out 15 Batters Cole Lipscomb [3], Gordon Cardenas [1], Ben Braymer [11] at Missouri (4/7/16)
HR in consecutive games HR in three consecutive games HR in three consecutive SEC games HR in four consecutive SEC games HR in five consecutive games HR in four consecuti	at Missouri (4/7/16) Struck Out 16 Batters Casey Mize [12], Cole Lipscomb [4] vs. Holy Cross (2/25/17) Struck Out 15 Batters Consecutive Games Shut out an opponent Consecutive shutouts 7-0 and 4-0 vs. Holy Cross (2/24-25/17) Shut out an SEC Opponent on the Road Shut out an SEC Opponent on the Road Consecutive SEC shutouts Consecutive SEC shutouts Shutouts Shutout out an SEC Opponent on the Road Shutout out an SEC Opponent on the Road Shutout out an SEC Opponent on the Road Shutout out on SEC Shutouts Shutout SEC shutouts Shutout SEC shutouts on the Road Shutout Out on th
Hit for the cycle Clete Thomas [3B, 1B, 1B, HR, 2B] vs. Arkansas (4/3/05)	Was held to one hit 4-0 vs. #4 Miss. State (5/13/16) 4-0 vs. #4 Miss. State (5/13/16) 4-0 vs. #4 Miss. State (5/13/16)
Stole Home Stole Two Bases in a Game Stole Three Bases in a Game	FIELDING SUPERLATIVES 2 Errors in a game 3 Errors in a game 4 Errors in a game 4 Errors in a game Brett Burnham at Alabama (4/5/00)
Hit by a Pitch 2+ times in a game Hit by a Pitch 3+ times in a game Dan Glevenyak at Alabama (4) (4/11/14)	3 Double Plays turned in a game vs. Alabama State (4/19/16)
Scored 20 or more runs 22 vs. Alcorn State (2/21/12) Scored 25 or more runs 26 vs. Troy (4/28/09) Scored 30 or more runs 32 vs. Troy (3/2/94)	4 Double Plays turned in a game vs. Bethune-Cookman (5/6/14) 5 Double Plays turned in a game rever Triple Play (Auburn) vs. Memphis (5/22/78) Triple Play (Opponent) at Florida [4th] (3/15/08)
Scored 5+ Runs in an Inning 6, vs. Lipscomb (4th) (3/5/17) Scored 6+ Runs in an Inning 6, vs. Lipscomb (4th) (3/5/17)	
Scored 7+ Runs in an Inning 8, vs. Holy Cross (5th) (2/26/17) Scored 8+ Runs in an Inning 8, vs. Holy Cross (5th) (2/26/17) Scored 9+ Runs in an Inning 9, at #22 Georgia Tech (4th) (3/15/16) 10+ Runs in an Inning 10, vs. Alabama A&M (5th) (3/1/16)	Threw A Runner Out At Plate Jackson Burgreen vs. #4 MSU (3rd) (5/13/16) Threw A Runner Out At HP To End Game Creede Simpson vs. Florida (5/19/12) MISC. SUPERLATIVES
10+ Hits in an Inning 11 vs. Furman [5th] (2/12/00) Scored in every inning vs. Coppin State (3/18/14)	Won 10 or more consecutive games 13 (2/2-24/01) Won 15 or more consecutive games 17 (2/7-3/5/97) Won 8 or more consecutive SEC games 9 (4/1-21/95)
Recorded 15 or more hits Recorded 20 or more hits 22, vs. Alabama State (3/22/16)	Lost 5 or more consecutive games 5 (3/4-11/16)
Hit 3 or more Home Runs in an Inning Hit 3 or more Home Runs in a Game 3, at Jacksonville State (8th) (5/7/13) 3, vs. #2 Texas AFM (3/20/16)	Home Winning Streak 12 (3/30-5/4/01) Road Winning Streak 10 (3/4-29/03) Season-Onening Winning Streak 13 (7/7-24/01)

Hit 3 or more Home Runs in an Inning
Hit 3 or more Home Runs in a Game
Hit 5 or more Home Runs in a Game
Hit more Han 5 Home Runs in a Game
Hit Back-to-Back Home Runs
B. Fletcher, H. Morris & K. Patterson vs. Mississippi State (5/8/10)

3, vs. #2 Texas A&M (3/20/16)
3, vs. #2 Texas A&M (3/20/16)
4, vs. #2 Texas A&M (3/20/16)
5, at Kentucky (4/10/11)
7, vs. Mississippi State (5/8/10)
4, Tackett vs. Ala. St. (4th) (2/18/15)
5, Hit Back-to-Back Home Runs
B. Fletcher, H. Morris & K. Patterson vs. Mississippi State (5th) (5/8/10)

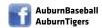
Had 5+ Doubles	vs. Kennesaw State (5) (3/8/17)
Had 6+ Doubles	vs. Alabama A&M (7) (3/1/16)
Had 7+ Doubles	vs. Alabama A&M (7) (3/1/16)
Had 8+ Doubles	vs. Tennessee (10) (5/15/10)
Stole 5+ Bases in a Game	6, vs. Alabama A&M (3/2/16)
Stole 6+ Bases in a Game	6, vs. Alabama A&M (3/2/16)
Stole 7+ Bases in a Game	7, vs. Presbyterian (5/8/12)
Stole 8+ Bases in a Game	8, vs. Alcorn State (2/22/12)
Walked 10+ Times	11, vs. Lipscomb (3/5/17)
Did Not Strike Out in a Game	vs. Belmont (3/11/12)

12 (3/30-5/4/01) 10 (3/4-29/03) 13 (2/2-24/01) Season-Opening Winning Streak 3-2, 11 innings vs. Xavier (3/7/15) 8-7, 10 innings vs. Lipscomb (3/5/17) **Extra-Innings Victory** Extra-Innings Loss Swept a 3-game Series Swept a Road Series Swept a Road SEC Series Holy Cross (2/24-26/17) at Kentucky (4/8-10/11) at Kentucky (4/8-10/11) Georgia (4/23-25/15) Maine (2/15-17/13) vs. Alabama A&M (4/15/15)

Swept an SEC Series Swept a 4-game Series Swept a Double Header 3 vs. Radford (2/21-22/15) 3 vs. Miss. State (3/27-29/15) 4 vs. Holy Cross (2/24-26/17) 4 vs. Georgia (4/23-25/15) 3 vs. Miss. State (3/27-29/15) 3 vs. Miss. State (3/27-29/15) Allowed 3 runs or fewer in a series Allowed 3 runs or fewer in a SEC series Allowed 4 runs or fewer in a series Allowed 4 runs or fewer in a SEC series Allowed 3 runs or fewer in a road series Allowed 3 runs or fewer in a SEC road series

Overcome a deficit of 7+ runs 7 runs, [7-0, 12-8] vs. Florida A&M (2/22/17)

vs. Mercer (5/30/15) [NCAA Regional] vs. Ohio State (2/15/14) Won a 1-0 Game Lost a 1-0 Game vs. Xavier (11 inn.) (3/7/15) at Alabama 4-3 (11 inn.) (5/7/16) Walk-off win





Walk-off loss

2016 AUBURN BASEBALL HITTER PROFILES

3 • JOSH ANTHONY

ΙF

5-11 • 203 • JR • Columbus, Ga. • W. Okla. State

- · Hitting .421 last 5 games with 3 2B, 4 RBI
- · Three multi-hit games in last five
- Drafted in 16th round of 2016 draft by Atlanta

CAREER STATISTICS

YEAR AVG GP-GS AB R H 2B 3B HR RBI SB-A 2017 .333 14-14 51 10 17 4 0 0 7

CAREER HIGHS

Walks: 2, three times

At Bats: 5. two times Runs: 3. vs. Holy Cross (2/26/17) Hits: 2, five times **RBI:** 2, vs. South Alabama (3/7/17)

24 • CONOR DAVIS

ΙF

6-3 • 229 • FR • Roswell, Ga. • Blessed Trinity

- First 2-hit game vs. Kennesaw State (3/8)
- Made Auburn debut as PH on Feb. 17 vs. GW

CAREER STATISTICS

YEAR	AVG	GP-GS	AB	R	н	2B	3B	HR	RBI	SB-A
2017	.308	9-4	13	3	4	1	0	0	1	0-1

CAREER HIGHS

At Bats: 4, vs. Kennesaw St. (3/8/17) Runs: 2. vs. Kennesaw St. (3/8/17) Hits: 2, vs. Kennesaw St. (3/8/17) RBI: 1, vs. Holy Cross (2/25/17) Walks: 3, vs. Holy Cross (2/25/17)

35 • BO DECKER

OF

6-1 • 196 • SR • Clermont, Fla. • Seminole St.

- · Injured ankle 3/3 vs. Lipscomb
- Redshirted the 2016 season
- Drafted in 39th round of 2012 draft by NY Yankees

CAREER STATISTICS

YEAR	AVG	GP-GS	AB	R	н	2B	3B	HR	RBI	SB-A
2015	.243	20-9	37	6	9	4	0	0	8	0-1
2016		F	REDSH	IIRTE	D					
2017	.321	9-9	28	3	9	2	0	0	6	2-3
TOTAL	.277	29-18	65	9	18	6	0	0	14	2-4

CAREER HIGHS

At Bats: 5, vs. FAMU (2/22/17) Runs: 2. vs. Binghamton (2/15/15) Hits: 3, three times

Walks: 2, vs. GW (2/17/17)

25 • JAY ESTES

5-10 • 170 • JR • Crawfordville, Fla. • Chipola Hit .353 (6-for-17) against GW to open season

CAREER STATISTICS

YEAR	AVG	GP-GS	AB	R	н	2B	3B	HR	RBI	SB-A
2017	.288	12-12	52	6	15	1	0	0	6	2-2

CAREER HIGHS

Walks: 1. three times

At Bats: 5, three times Runs: 2. vs. Samford (2/28/17) Hits: 3, two times RBI: 2. two times

11 • SAM GILLIKIN

6-2 • 198 • SR • Hoover, Ala. • Hoover

- · Reached base in career-best 5 straight games
- Redshirted the 2016 season
- Drafted in 33rd rd. by Atlanta in 2012

CAREER STATISTICS

YEAR	AVG	GP-GS	AB	R	н	2B	3B	HR	RBI	SB-A
2013	.159	30-14	44	8	7	1	0	0	3	1-4
2014	.214	24-15	56	5	12	5	0	0	4	0-1
2015	.271	54-30	96	8	26	4	1	1	10	5-5
2016		R	EDSH	HIRT	ED					
2017	.267	6-3	15	3	4	0	0	0	2	0-0
TOTAL	.232	114-62	211	24	49	10	1	1	19	6-10

CAREER HIGHS

At Bats: 5, two times

Runs: 3, vs. Kennesaw State, 3/25/14 HRs: 1, vs. Texas A&M, 3/15/15 Hits: 3, vs. Kennesaw State, 3/25/14 RBI: 3. vs. Georgia, 4/24/15

6 • DAMON HAECKER

IF/C

0F

5-11 • 187 • SR • Altamonte Springs, Fla. • Lake Brantley

- 1st career start at C and 4th straight OD start on 2/17
- Has started games at C, 2B, SS, 3B, LF, RF in career

CAREER STATISTICS

١	/EAR	AVG	GP-GS	AB	R	н	2B	3B	HR	RBI	SB-A	
2	2014	.259	56-56	189	24	49	4	0	0	17	11-18	
2	2015	.271	62-61	214	35	58	8	2	1	22	1-8	
2	2016	.248	45-40	145	17	36	4	1	1	21	6-8	
2	2017	.167	6-3	12	3	2	2	0	0	3	0-0	
1	OTAL	.259	169-160	560	79	145	18	3	2	63	18-34	

CAREER HIGHS

At Bats: 6, vs. Southern (2/26/16) Runs: 3, two times Hits: 3. five times

HR: 1. two times RBI: 3, four times Walks: 3. three times

17 • WILL HOLLAND

IF/OF

5-10 • 175 • FR • Lawrenceville, Ga. • Collins Hill

• First career HR vs. Holy Cross (2/26)

CAREER STATISTICS

YEAR	AVG	GP-GS	AB	R	Н	2B	3B	HR	RBI	SB-A
2017	.188	7-6	16	2	3	1	0	1	4	1-1

2017	.100	7-0	10	2	,	U	7	
CAR	ER HIC	HS						
A+ Da	te. 4 tian	timor						

Runs: 1, two times

Hits: 1, three times 2B: 1, vs. GW (2/18/17) RBI: 3. vs. Holy Cross (2/26/17) Walks: 2, vs. Holy Cross (2/25/17)

27 • DYLAN INGRAM

6-4 • 215 • IR • Pike Road, Ala. • Edgewood Aca.

- Has reached base in 12 straight, leads team with 12 RBI
- Hit .444 against GW with team-best 5 RBI

CAREER STATISTICS

YEAR AVG GP-GS AB R H 2B 3B HR RBI SB-A .308 12-12 39 10 12 3 0

CAREER HIGHS

At Bats: 4. four times Runs: 2, two times Hits: 2, two times HR: 1. vs. Lipscomb (3/5/17) 2B: 1, three times RBI: 3, two times

Walks: 2, three times

9 • LUKE JARVIS

5-10 • 183 • JR • San Diego, Calif. • Saddleback

- Batting .350 over last five games with 4 RBI, 6 R
- First homer of season vs. Kennesaw St. (3/8)

CAREER STATISTICS

YEAR AVG GP-GS AB R H 2B 3B HR RBI SB-A 2017 .269 13-13 52 11 14 4 0 1 9 3-3

CAREER HIGHS

At Bats: 5, two times Runs: 3, Kennesaw St. (3/8/17) Hits: 2. four times

2B: 1, four times HR: 1, vs. Kennesaw St. (3/8/17)

RBI: 3, vs. GW (2/19/17) Walks: 2, vs. Holy Cross (2/25/17)

2 • JEREMY JOHNSON

5-10 • 170 • R-FR • Suwanee, Ga. • Lambert

- Made first career start 2/18 vs. GW
- Redshirted 2016 season

CAREER STATISTICS

YEAR AVG GP-GS AB R H 2B 3B HR RBI SB-A .000 6-2 5 1 0 0 0 0 0

CAREER HIGHS

At Bats: 2, two times

Runs: --Hits: --DRI- --

Walks: 1. three times

1 • BLAKE LOGAN

6-0 • 187 • SR • Muscle Shoals, Ala. • HS

- · Named to Johnny Bench Award watch list on 3/9
- 14 career sac flies ranks 3rd among D1 hitters
- Has increased RBI total each season of career

CAREER STATISTICS

YEAR	AVG	GP-GS	AB	R	Н	2B	3B	HR	RBI	SB-A
2014	.256	42-17	86	9	22	3	0	1	17	0-0
2015	.261	59-50	180	25	47	17	2	0	28	3-6
2016	.274	53-48	190	26	52	15	1	2	36	0-1
2017	.240	10-8	25	2	6	1	0	0	7	0-0
ΤΩΤΔΙ	264	164-173	481	62	127	36	3	3	88	3-7

CAREER HIGHS

At Bats: 6, vs. Oral Roberts (3/13/16) Runs: 4, vs. Southern (2/26/16) HR: 1. three times Hits: 4, vs. Oral Roberts (3/13/16)

RBI: 6, vs. Coppin St. (3/19/14)

19 • **BOWEN MCGUFFIN**

6-1 • 193 • JR • Panama City, Fla. • Gulf Coast

- Hit .318 last 10 games with 2 2B, 3 RBI
- Made three starts in RF opening weekend vs. GW

CAREER STATISTICS

YEAR AVG GP-GS AB R H 2B 3B HR RBI .281 10-10 32 8 9 3 0 0

CAREER HIGHS

At Bats: 4, four times Runs: 3, vs. Lipscomb (3/3/17) Hits: 2, two times

RBI: 1, four times

Walks: 2. vs. Lipscomb (3/3/17)



PLAYER PROFILES

20 • DANIEL ROBERT UTIL

6-5 • 236 • JR • Birmingham, Ala. • Briarwood

- Tied for team lead with 12 RBI
- Reached base in 29 straight dating back to 2016
- Hit first homer of season 2/22 vs. FAMU

CAREER STATISTICS

YEAR	AVG	GP-GS	AB	R	н	2B	3B	HR	RBI	SB-A	
2014	.281	45-39	121	12	34	5	1	1	12	1-2	
2015	.298	57-55	205	28	61	12	3	3	38	1-5	
2016	.245	29-27	110	18	27	5	0	2	12	4-4	
2017	.365	14-14	52	12	19	4	1	1	12	1-1	
TOTAL	289	145-135	488	70	141	26	5	7	74	7-12	

CAREER HIGHS

RBI: 3, four times

At Bats: 6, three times Runs: 3, two times Hits: 4, three times HR: 1. seven times

21 • MIKE ROIAS

6-2 • 209 • SO • Naples, Fla. • Chipola

First two hits of career 2/26 vs. Holy Cross

CAREER STATISTICS

YEAR	AVG	GP-GS	AB	R	Н	2B	3B	HR	RBI	SB-A
2017	.286	5-3	7	3	2	0	0	0	0	0-0

CAREER HIGHS

At Bats: 3, vs. GW (2/18/17) Runs: 1 three times Hits: 2, vs. Holy Cross (2/26)

RBI: --

Walks: 2, vs. Samford (2/28/17)

15 • JJ SHAFFER

0F

5-10 • 175 • JR • Auburn, Ala. • Auburn

- · Pinch runner and defensive outfield replacement
- · Has played in 105 games in four seasons

CAREER STATISTICS

YEAR	AVG	GP-GS	AB	R	н	2B	3B	HR	RBI	SB-A
2014	.160	40-10	50	8	8	0	2	0	2	4-5
2015	.259	42-11	58	7	15	0	0	0	7	5-7
2016	.200	16-7	20	2	4	2	0	0	3	1-3
2017	.000	6-0	1	2	0	0	0	0	0	1-2
TOTAL	.209	105-28	129	19	27	2	2	0	12	11-17

CAREER HIGHS

At Bats: 5, two times Runs: 2, two times

Hits: 3. vs. Oklahoma State (2/28/15)

RBI: 2, two times

 C

41 • IONAH TODD

OF

6-0 • 180 • FR • Birmingport, Ala. • MMI

- Batting .395 over last 10 games
- 8 game RBI streak ended 3/7 vs. USA
- · Recorded a hit in first 12 games of season

CAREER STATISTICS

YEAR	AVG	GP-GS	AB	R	Н	2B	3B	HR	RBI	SB-A
2017	.380	14-13	50	12	19	1	1	0	11	1-1

CAREER HIGHS

Walks: 2, two times

At Bats: 5. two times Runs: 2, three times Hits: 3, vs. Lipscomb (3/3/17) 2B: 1, vs. Kennesaw St. (3/8/17) 3B: 1, vs. Holy Cross (2/24/17) RBI: 2, vs. FAMU (2/22/17)

BIG INNINGS

Innings with four or more runs

AUBURN - 7

Date	Opponent	Inn.	Batters	R	н	Е	Score
2/17	GW	7th	7	4	2	1	W, 9-0
2/22	FAMU	5th	12	6	6	1	W, 12-8
2/24	Holy Cross	1st	7	4	5	0	W, 7-0
2/26	Holy Cross	5th	12	8	6	1	W, 13-4
2/28	Samford	4th	9	5	2	1	L, 7-6
3/4	Lipscomb	8th	7	4	3	2	W, 5-4
3/5	Lipscomb	4th	9	6	3	0	L, 8-7

Record with a big inning: 5-2 Record without a big inning: 5-2

OPPONENTS - 5

Date	Opponent	Inn.	Batters	R	н	Ε	Score
2/18	GW	9th	9	5	6	0	L, 9-5
2/28	Samford	1st	10	6	5	0	L, 7-6
3/7	South Ala.	5th	12	6	5	0	L, 14-3
3/7	South Ala.	6th	10	5	4	0	L, 14-3
3/8	Kennesaw St.	8th	9	4	5	0	W, 6-4

Record when allowing a big inning: 1-3 Record when not allowing a big inning: 9-1

PITCHER PROFILES START-BY-START

7 • KEEGAN THOMPSON **RHP**

DATE	OPP.	W-L	ΙP	Н	R	ER	BB	50	NP
2/17	GW	1-0	6.0	4	0	0	1	0	65
2/24	Holy Cross	2-0	8.0	1	0	0	1	6	90
3/3	Lipscomb	3-0	7.0	1	0	0	2	5	90

32 • CASEY MIZE

RHP

DATE	OPP.	W-L	ΙP	н	R	ER	ВВ	SO	NP
2/18	GW	1-0	5.0	2	0	0	0	7	75
2/25	Holy Cross	2-0	5.0	4	0	0	1	12	86
3/4	Lipscomb	2-0	6.0	5	2	1	1	9	94

13 • DAVIS DANIEL

RHP

DATE 2/19	OPP.	W-L 0-0							NP 75
2/26	Holy Cross	0-0	4.1	5	2	2	Ō	6	72
	Lipscomb Kennesaw St.	0-0 0-0						1	45 19

40 • GABE KLOBOSITS

RHP

DATE OPP.	W-L	ΙP	н	R	ER	ВВ	50	NP
2/18 GW	0-0	4.0	5	2	2	1	3	69
2/22 FAMU	0-0	1.0	4	3	3	0	0	21

28 • DANIEL SPRINKLE

RHP

RHP

DATE	OPP.	W-L	ΙP	Н	R	ER	BB	50	NP
2/28	Samford	0-1	0.1	4	6	6	2	0	29

5 • CHRISTIAN CAMACHO

DATE OPP. W-L IP H R ER BB SO 0-1 4.0 3 2 2 South Ala.

PITCHING STAFF PROFILES



2017 - REDSHIRT IUNIOR YEAR

Has opened 2017 with 21.0 consecutive scoreless innings ... equals program's modern record set by Joe Beckwith in 1976 ... Holds 10-2 career record at Plainsman Park ... 8-1 against non-conference opponents ... has not allowed an earned run in last 24.1 innings dating back to final two outings of 2015 pre-injury ... 2.20 career ERA is 17th among active pitchers ... Pitched six innings and scattered four hits to pick up a win on Opening Day (2/17) ... His 6.0 IP in the opener were the most for an Auburn pitcher on Opening Day since Derek Varnadore completed 7.0 in 2012 ... Made his second career opening day start and first start at Plainsman Park in 671 days ... last home start was vs. Ole Miss on March 18,2015 ... Thompson is 7-2 in his career at Plainsman Park ... first Auburn pitcher to make two Opening Day starts since Levale Speigner started the 2002-03 openers ... Thompson is just the fourth man since 1994 to start multiple openers (Ryan Halla 1995-96, Hayden Gliemmo 1999-00-01) ... Struck out six with 19 straight retired and 8.0 IP in win over Holy Cross (2/24) ... Named SEC Pitcher of the Week after allowing only one hit over 7.0 innings vs. Lipscomb (3/3) ... Struck out five with two walks including a string of 12 straight retired before exiting following seven frames ... Helped Auburn to its fifth shutout in 11 games for the first time since 1976 ... Named SEC Pitcher of the Week for the second time in his career for his effort against Lipscomb

CAREER HIGHS

Innings: 9.0, four times

Hits Allowed: 10, at Texas A&M, 3/13/15 Runs Allowed: 6, three times Earned Runs Allowed: 5, three times Strikeouts: 12, vs. Alabama, 3/3/15

Walks: 4, two times

Pitches: 130, at Texas A&M, 3/13/15

CAREER STATISTICS

	-									
YEAR	ERA	W-L	G/S	ΙP	Н	R	ER	BB	50	B/AVG
2014	2.01	5-3	14/12	89.2	61	23	20	23	73	.192
2015	3.10	7-3	12/11	69.2	61	26	24	16	62	.235
2016		RE	DSHIR	TED						
2017	0.00	3-0	3/3	21.0	6	0	0	4	11	.091
CAREER	2.20	15-6	29/26	180.1	128	49	44	43	146	.199

	THOMPSON AT A GLANCE
CAREER RECORD	
at Plainsman Park	10-2
On Road / Neutral Site	4-4
vs. SEC	7-5
vs. SEC West	5-2
vs. SEC East	2-0
vs. Non-Conference	8-1



2017 - SOPHOMORE YEAR

28 strikeouts and only two walks in 2017 ... Set a new career high for strikeouts in a home start with seven against GW (2/18) ... Allowed two hits with no walks in 5.0 shutout innings to defeat GW ... Struck out a career-best 12 in five innings and a 4-0 win over Holy Cross (2/25) ... Best strikeout total for an Auburn pitcher since 2015 ... Mize and Lipscomb combined for 16 total, the most for Auburn since the trio of Cole Nelson, Bradley Hendrix and Garrett Bush combined for 16 on 2/28/2010 vs. FAU ... No decision after striking out nine in 6.0 innings vs. Lipscomb (3/4)

CAREER HIGHS

Innings: 7.0, three times Hits Allowed: 7, two times Runs Allowed: 6, vs. #2 Texas A&M, 3/19/16 Earned Runs Allowed: 6, vs. #2 Texas A&M, 3/19/16 Strikeouts: 12, vs. Holy Cross, 2/25/17 Walks: 3, two times

Pitches: 110, at #14 Ole Miss, 4/24/16

CAREER STATISTICS

YEAR	ERA	W-L G/S	ΙP	Н	R	ER	BB	50	B/AVG
2016	3.52	2-5 16/7	69.0	69	32	27	18	59	.249
2017	0.56	2-0 3/3	16.0	11	2	1	2	28	.180
CAREER	2.96	4-5 19/10	85.0	80	34	28	20	87	.237

	MIZE AT A GLANCE
CAREER RECORD	
at Plainsman Park	4-1
On Road/Neutral	0-4
vs. SEC	1-4
vs. SEC West	0-3
vs. SEC East	1-1
vs. Non-Conference	3-1





A

PITCHING STAFF PROFILES



2017 - FRESHMAN YEAR

Made college debut on Sunday vs. GW (2/19) ... Pitched 4.1 innings with two runs allowed ... struck out three with no walks ... first freshman to earn opening weekend starting spot since teammate Keegan Thompson in 2014 ... Pitched 4.1 innings with six strikeouts vs. Holy Cross (4/26) ... 2.0 scoreless in designated start vs. Kennesaw State (3/8)

CAREER HIGHS

Innings: 4.1, two times

Hits Allowed: 7, vs. George Washington, 2/19/17 Runs Allowed: 5, vs. Lipscomb, 3/5/17 Earned Runs Allowed: 5, vs. Lipscomb, 3/5/17

Strikeouts: 6, vs. Holy Cross, 2/26/17
Walks: 2, 5, vs. Lipscomb, 3/5/17
Pitches: 75, vs. George Washington, 2/19/17

CAREER STATISTICS

 YEAR
 ERA
 W-L
 G/S
 IP
 H
 R
 ER
 BB
 SO
 B/AVG

 2017
 6.75
 0-0
 4/4
 12.0
 18
 9
 9
 2
 11
 .333

	DANIEL AT A GLANCE
CAREER RECORD	
at Plainsman Park	0-0
On Road / Neutral Site	0-0
vs. SEC	0-0
vs. SEC West	0-0
vs. SEC East	0-0
vs. Non-Conference	0-0



PITCHING CAREERS

ELLIOTT ANDERSON'S CAREER APPEARANCES

*-Starter													
2017 - FRESHMAN YEAR													
Date Opp (Res.)	DEC QS IP	Н	R ER	BB SC	HR ERA	PIT/STK							
2/17 GEORGE WASHINGTON (W, 9-0)	1.0	0	0 0	0	0 0.00	9/6							
2/22 FLORIDA A&M (W, 12-8)	0.0	2	3 3	2 (054.00	14/5							
3/3 LIPSCOMB (W, 8-0)	0.1	1	0 0	1	020.25	20/9							
3/7 SOUTH ALA. (L, 14-3)	0.2	3	4 4	2	0 31.50	22/12							

CHRISTIAN CAMACHO'S CAREER APPEARANCES

*-Star	ter											
2017 -	FRESHMAN YEAR											
Date	Opp (Res.)	DEC	QS	ΙP	Н	R	ER	ВВ	SO	HR	ERA	PIT/STK
2/26	HOLY CROSS (W, 13-4)			1.0	1	0	0	1	0	0	0.00	16/7
3/7	*SOUTH ALA. (L, 14-3)	L		4.0	3	2	2	1	2	1	3.60	46/32
	2017 - Date 2/26	*-Starter <u>2017 - FRESHMAN YEAR</u> <u>Date Opp (Res.)</u> <u>2</u> /26 HOLY CROSS (W, 13-4) <u>8</u> /7 *SOUTH ALA. (L, 14-3)	2017 - FRESHMAN YEAR Date	2017 - FRESHMAN YEAR Date Opp (Res.) DEC QS IP H R ER BB 2/26 HOLY CROSS (W, 13-4) 1.0 1 0 0 1	2017 - FRESHMAN YEAR Date Opp (Res.) DEC QS IP H R ER BB SO 2/26 HOLY CROSS (W, 13-4) 1.0 1 0 0 1 0	2017 - FRESHMAN YEAR Date	DEC OS IP H R ER BB SO HR ERA					

CALVIN COKER'S CAREER APPEARANCES

"-Stal	rter								
<u> 2017 - </u>	JUNIOR YEAR								
Date	Opp (Res.)	DEC QS IP	Н	R E	ER	BB S	50	HR ERA	A PIT/STK
2/18	GEORGE WASHINGTON (L, 5-9)	2.2	3	2	1	0	2	0 3.38	36/25
2/22	FLORIDA A&M (W, 12-8)	0.2	1	0	0	0	0	0 2.70	17/11
2/26	HOLY CROSS (W, 13-4)	1.0	2	1	1	0	1	0 4.1	9/8
2/28	SAMFORD (L, 6-7)	2.1	0	0	0	2	2	0 2.70	37/19
3/3	LIPSCOMB (W, 8-0)	0.2	0	0	0	0	1	0 2.2!	6/5
3/5	LIPSCOMB (L, 7-8)	1.2	0	0	0	1	2	0 2.00	21/15

DAVIS DANIEL'S CAREER APPEARANCES

*-Sta	rter								
2017 -	FRESHMAN YEAR								
Date	Opp (Res.)	DEC QS IP	Н	R E	R BB	50	HR	ERA	PIT/STK
2/19	*GEORGE WASHINGTON (W,	4-3) ND 4.1	7	2	2 0	3	0	4.15	75/55
2/26	*HOLY CROSS (W, 13-4)	ND 4.1	5	2	2 0	6	1	4.15	72/51
3/5	*LIPSCOMB (L, 7-8)	ND 1.1	5	5	5 2	1	0	8.10	45/26
3/8	*KENNESAW STATE (W, 6-4)	ND 2.0	1	0	0 0	1	0	6.75	19/13

JOE GAHM'S CAREER APPEARANCES

*-Sta	rter											
2017 -	FRESHMAN YEAR											
Date	Opp (Res.)	DEC	QS	ΙP	Н	R	ER	BB S	50	HR	ERA	PIT/STK
3/7	SOUTH ALA. (L, 14-3)			1.0	3	4	4	1	0	03	6.00	23/14

COREY HERNDON'S CAREER APPEARANCES

*-Sta	rter												
2017 - JUNIOR YEAR													
Date	Opp (Res.)	DEC (QS IP	Н	R	ER	BB S	0	HR ERA	PIT/STK			
2/17	GEORGE WASHINGTON (W, 9-0)		0.2	0	0	0	0	0	0 0.00	6/5			
2/19	GEORGE WASHINGTON (W, 4-3)	S	1.0	1	0	0	0	0	0 0.00	16/10			
2/22	FLORIDA A&M (W, 12-8)		1.2	1	1	0	3	2	0 0.00	34/18			
2/24	HOLY CROSS (W, 7-0)		1.0	0	0	0	1	1	0 0.00	11/6			
2/28	SAMFORD (L, 6-7)		3.2	3	0	0	2	2	0 0.00	53/28			
3/5	LIPSCOMB (L, 7-8)		3.2	3	1	1	0	3	0 0.77	52/36			
3/8	KENNESAW STATE (W, 6-4)		5.1	5	3	3	1	2	0 2.12	64/43			

TREVOR HILLHOUSE'S CAREER APPEARANCES

*-Starter										
2017 - FRESHMAN YEAR										
Date Opp (Res.)	DEC QS	ΙP	Н	R	ER	BB	50	HR	ERA	PIT/STK
2/26 HOLY CROSS (W, 13-4)		0.1	1	0	0	1	1	0	0.00	13/8

GABE KLOBOSITS' CAREER APPEARANCES

*-Star	ter											
<u> 2016 - </u>	JUNIOR YEAR											
Date	Opp (Res.)	DEC	QS	ΙP	Н	R	ER	BB	<u>S0</u>	HR ERA	PIT/STK	
2/21	*SAC STATE (L, 6-7)	ND		3.0	4	4	4	4	2	012.00	57/30	
2/28	*SOUTHERN (L, 5-6)	L		3.1	7	5	5	2	2	113.03	73/46	
3/2	ALABAMA A&M (W, 5-0)			1.0	0	0	0	0	2	0 9.72	15/10	
3/4	vs. Troy (L, 3-4)			0.1	1	0	0	0	0	0 10.57	5/4	
3/8	#9 GEORGIA TECH (L, 1-4)			1.2	0	0	0	0	3	0 8.68	26/16	
3/13	ORAL ROBERTS (W, 18-11)			1.1	2	1	0	1	1	0 7.59	23/13	
3/19	#2 TEXAS A&M (W, 9-7)	W		7.0	5	1	1	2	8	0 5.09	100/64	
3/25	at #18 Arkansas (L, 2-3)	L		2.2	3	1	1	0	1	0 4.87	34/25	
3/27	at #18 Arkansas (L, 1-2)			0.1	1	0	0	0	0	0 4.79	2/2	
4/2	#14 LSU (W, 8-5)			1.1	1	0	0	2	0	0 4.50	25/13	
4/5	GEORGIA STATE (W, 7-4)	Н		1.0	3	1	1	0	3	0 4.70	31/20	
4/12	at Kennesaw St. (L, 5-6)			1.0	1	0	0	0	1	0 4.50	13/10	
4/16	TENNESSEE (W, 7-6)	W		2.0	2	1	1	2	2	0 4.50	45/28	
4/19	ALABAMA STATE (W, 11-2)			2.0	0	0	0	0	5	0 4.18	27/21	
4/22	at #14 Ole Miss (L, 4-6)	L		0.2	5	4	3	1	0	0 5.83	20/11	
4/24	at #14 Ole Miss (L, 5-6)	L		0.1	2	1	0	0	0	0 4.97	15/10	
4/30	#22 KENTUCKY (W, 10-6)			1.1	2	1	1	0	2	0 5.04	22/14	
5/7	at Alabama (L, 2-6)			0.0	3	3	3	1	0	0 5.93	19/11	
5/10	*TROY (W, 7-2)	W	Χ	8.0	7	1	1	0	7	0 4.93	102/71	

2017 -	SENIOR YEAR											
Date	Opp (Res.)	DEC	QS	ΙP	Н	R	ER	ВВ	SO	HR	ERA	PIT/STK
2/18	*GEORGE WASHINGTON (L, 5-9)	ND		4.0	5	2	2	1	3	0	4.50	69/43
2/22	*FLORIDA A&M (W, 12-8)	ND		1.0	4	3	3	0	0	1	9.00	21/15
2/28	SAMFORD (L, 6-7)			2.2	5	1	1	3	3	0	7.04	60/36
3/5	LIPSCOMB (L, 7-8)			0.0	0	0	0	0	0	0	7.04	2/0

I	3/5	LIPSCOMB (L, 7-8)	0	.0	0	0	0	0	0	0	7.04	2/0
I		COLE LIPSCO	MB'S CAREE	R A	٩PP	ΕA	RAN	ICES	5			
I	*-Stai								_			
I		RS FRESHMAN YEAR										
I		Opp (Res.)	DEC QS	ΙP	Н	R	ER	ВВ	SO	HR	ERA	PIT/STK
I	3/19	COPPIN STATE (W, 13-2)	1	.0	0	0	0	0	1	0	0.00	13/7
I	4/1	SAMFORD (L, 1-8)	0	.0	0	0	0	1	0	0	0.00	15/9
I												
I	2015 -	RS SOPHOMORE YEAR										
I	Date	Opp (Res.)	DEC QS	ΙP	Н	R	ER	ВВ	SO	HR	ERA	PIT/STK
I	2/13	BINGHAMTON (W, 2-0)	4	.0	1	0	0	2	8	0	0.00	67/42
I	2/18	*ALABAMA ST. (W, 7-5)	W 6	.0	8	4	4	1	6	0	3.60	89/66
I	2/28	OKLAHOMA ST. (W, 9-2)	W 4	.2	1	0	0	1	8	0	2.45	69/46
I	3/6	*XAVIER (W, 7-2)	W X 6		4	1	1	0	5		2.15	103/65
I	3/15	at Texas A&M (L, 1-6)	1	1.2	3	0	0	1	3	0	2.01	35/21
I	3/20	VANDERBILT (W, 6-4)	S 2		2	1	1	2			2.19	40/24
I	3/27	*at Mississippi St. (W, 5-0)	W X 7		4	0	0	4	7		1.71	117/71
I	4/3	*ARKANSAS (L, 7-10)	5		7	5	5	0	3		2.65	94/65
I	4/10	*at LSU (L, 2-3)	X 7		7	3	1	3	5	0	2.44	103/68
I	4/17	*OLE MISS (W, 3-1)	W X 9		7	1	1	2	10		2.19	125/91
I	4/23	*GEORGIA (W, 4-2)	W X 7		6	2	2	1	2		2.24	106/65
I	5/1	*at South Carolina (L, 1-10)	L X 6		5	3	3	3	5		2.44	110/65
I	5/8	*ALABAMA (L, 2-4)	X 6		6	2	2	1			2.47	
I	5/14	*at Florida (W, 4-1)	W X E		5	1	1	3	3		2.38	107/61
I	5/19	*vs. Kentucky (W, 6-3)	W X 7		4	2	2	0	9		2.38	107/79
I	5/29	*vs. Charleston (L, 6-7)	5	.2	5	6	3	0	7	3	2.53	94/66
I	2016 -	RS JUNIOR YEAR										
I	Date	Opp (Res.)	DEC QS	ΙP	Н	R	ER	ВВ	SO	HR	ERA	PIT/STK
I	2/19	*SAC STATE (W, 10-5)	W 5	.0	4	3	1	3	3	0	1.80	72/46
I	3/1	ALABAMA A&M (W, 15-1)	2	.0	2	1	1	0	1	0	3.00	26/19
I	3/6	*vs. Southern Miss (L, 1-3)	L X 6	.2	2	2	2	5	8	0	2.66	117/71
I	3/13	*ORAL ROBERTS (W, 18-11)	ND 4	1.1	5	7	4	2	3	0	4.00	78/52
I	3/20	*#2 TEXAS A&M (L, 10-12)	L 3		7	7	7	0	4		6.33	67/44
I	3/27	*at #18 Arkansas (L, 1-3)	6	.0	3	1	1	1	_	0	5.27	98/67
I	4/2	*#14 LSU (L, 6-8)	L 6		8	7	5	0	5	1	5.61	76/56
I	4/7	*at Missouri (W, 11-9)	3			9	6	0	3	0		65/50
I	4/14	TENNESSEE (L, 4-13)	6		10	7	4	1	6		6.34	103/74
I	4/22	*at #16 Ole Miss (L, 4-6)	X 6		6	2	2	1			5.62	90/57
I	4/29	*#22 KENTUCKY (W, 5-2)	W X 9		5	2	1	0			5.19	108/76
I	5/6	*at Alabama (L, 2-6)	ND 2			0	0	2			5.02	38/22
I	5/13	*#4 MISS STATE (L, 0-4)	L 5			4	1	1	-		4.48	85/60
1	F /10	*a+ #12 \/andarbil+ /I 2 0\	1 0		_	7			0	- 1	F 10	20/0

	5/19	*at #12 Vanderbilt (L, 3-9)	L		0.1	2	3	3	2	0	1	5.10	20/6
	2016 -	RS SENIOR YEAR											
l	Date	Opp (Res.)	DEC	QS	ΙP	Н	R	ER	BB	50	HR	ERA	PIT/STK
l		GEORGE WASHINGTON (W, 2-0)			4.0	0	0	0	1	4	0	0.00	52/32
l	2/22	FLORIDA A&M (W, 12-8)	W		1.1	0	0	0	0	1	0	0.00	22/16
l	2/25	HOLY CROSS (W, 4-0)	S		4.0	2	0	0	0	4	0	0.00	51/33
l	3/4	LIPSCOMB (W, 5-4)	W		3.0	3	2	2	2	4	0	1.46	58/37
	3/8	KENNESAW STATE (W, 6-4)	W		1.2	4	1	1	0	2	0	2.30	35/27

WELBY MALCZEWSKI'S CAREER APPEARANCES

*-Starter						
2017 - FRESHMAN YEAR						
Date Opp (Res.)	DEC QS IP	Н	R ER	BB SO	HR ERA	PIT/STK
2/26 HOLY CROSS (W, 13-4)	0.2	1	1 1	1 0	013.50	16/6
3/5 LIPSCOMB (L, 7-8)	0.1	0	0 0	0 0	0 9.00	8/5
3/7 SOUTH ALA. (L, 14-3)	1.0	3	2 2	1 2	013.50	20/8



*-Starter

2017 AUBURN BASEBALL GAME NOTES

ANDREW MITCHELL'S CAREER APPEARANCES

ANDREW MITCHELL'S CAREER APPEARANCES														
*-Start	*-Starter													
	<u>2016 - RS SOPHOMORE YEAR</u> Date Opp (Res.) DEC QS IP H R ER BB SO HR ERA PIT/STK													
Date	Opp (Res.)	DEC	QS IP	Н	R	ER	BB	50	HR	ERA	PIT/STK			
2/20	SAC STATE (L, 5-6)		1.0	2	3	3	1	0	12	27.00	25/16			
2/24	*FLORIDA A&M (W, 11-2)	W	5.0	2	0	0	4	3	0	4.50	92/58			
3/2	*ALABAMA A&M (W, 5-0)	W	X 6.0	1	0	0	3	8	0	1.50	90/58			
3/8	*#9 GEORGIA TECH (L, 1-4)	ND	5.0	4	1	1	3	5	0	2.12	101/59			
3/15	*at #22 Georgia Tech (W, 14-3)	W	5.0	8	3	3	3	9	1	2.86	103/69			
3/20	#2 TEXAS A&M (L, 10-12)		4.0	7	5	4	0	3	0	3.81	70/49			
3/26	at #18 Arkansas (L, 7-14)		0.2	2	5	1	3	0	1	4.05	34/15			
3/29	*vs. #21 Alabama (W, 10-1)	W	X 6.0	6	1	1	2	5	0	3.58	101/61			
4/3	*#14 LSU (L, 5-10)	L	4.0	5	6	4	1	2	1	4.17	61/37			
4/8	*at Missouri (L, 3-4)	L	4.1	4	3	3	4	4	1	4.39	86/43			
4/16	*TENNESSEE (W, 7-6)		0.2	4	3	3	2	0	0	4.97	43/22			
4/19	ALABAMA STATE (W, 11-2)		1.0	1	0	0	1	0	0	4.85	15/7			
4/23	at #14 Ole Miss (L, 4-7)		0.2	2	1	1	0	0	0	4.98	14/9			
4/26	*#23 SOUTH ALABAMA (L, 5-8)	L	2.1	5	4	3	2	4	0	5.32	54/32			
5/6	at Alabama (L, 2-6)		4.1	5	3	3	0	3	1	5.40	53/38			
5/11	*KENNESAW STATE (L, 3-7)	L	3.0	8	5	5	0	2	0	5.94	55/40			
5/14	#4 MISS STATE (L, 6-16)		1.1	3	1	1	1	0	0	5.96	20/9			
5/17	UAB (W, 4-1)	S	3.2	1	0	0	1	4	0	5.59	64/39			
5/21	at #12 Vanderbilt (L, 3-4)		2.0	0	0	0	0	2	0	5.40	29/19			
2017 - 1	RS JUNIOR YEAR													
Date	Opp (Res.)	DEC	QS IP	Н	R	ER	ВВ	50	HR	ERA	PIT/STK			
2/17	GEORGE WASHINGTON (W, 9-0)		1.1	1	0	0	0	1	0	0.00	14/10			
2/19	GEORGE WASHINGTON (W, 4-3)	W	2.0	2	1	0	2	2	0	0.00	39/21			
	FLORIDA A&M (W, 12-8)		1.1	0	0	0	2	2	0	0.00	29/15			
2/26	HOLY CROSS (W, 13-4)	W	0.2	1	0	0	0	1	0	0.00	14/10			
-														
	CACEV MIZE			ne										

CASEY MIZE'S CAREER APPEARANCES

2016 - FRESHMAN YEAR											
Date Opp (Res.)	DEC QS IP	H R	ER	BB SO	HR ERA	PIT/STK					
2/19 SAC STATE (W, 10-5)	2.0	2 1	1	0 2	0 4.50	42/25					
2/21 SAC STATE (L, 6-7)	3.0	2 0	0	1 1	0 1.80	34/23					
2/28 SOUTHERN (L, 5-6)	5.2	3 1	0	0 3	0 0.55	68/48					
3/5 *vs. Michigan State (L, 0-3)	L X 7.0	7 2	2	1 8	1 1.82	106/73					
3/12 *ORAL ROBERTS (W, 10-1)	W X 7.0	6 1	1	1 4	0 1.46	102/70					
3/19 *#2 TEXAS A&M (W, 9-7)	ND 2.0	6 6	6	2 0	1 3.38	49/27					
3/26 *at #18 Arkansas (L, 7-14)	L 3.2	4 3	2	3 2	1 3.71	56/30					
4/2 #14 LSU (W, 8-5)	2.1	4 3	3	0 2	1 4.13	44/32					
4/5 GEORGIA STATE (W, 7-4)	S 2.0	1 1	1	1 4	1 4.15	33/21					
4/9 at Missouri (L, 3-4)	3.2	2 1	0	0 6	0 3.76	48/35					
4/16 TENNESSEE (W, 7-6)	6.1	4 2	2	1 4	1 3.63	84/54					
4/24 *at #14 Ole Miss (L, 5-6)	X 7.0	4 1	0	2 3	0 3.14	110/68					
4/30 #22 KENTUCKY (W, 10-6)	W 3.0	4 0	0	0 3	0 2.96	47/33					
5/7 at Alabama (L, 3-4)	L 4.1	6 2	1	3 5	1 2.90	82/50					
5/15 *#4 MISS STATE (L, 3-10)	L 4.0	6 4	4	2 5	2 3.29	81/51					
5/21 *at #12 Vanderbilt (L, 3-4)	L 6.0	7 4	4	1 7	0 3.52	90/57					
2017 - SOPHOMORE YEAR											
ZUIT - JUFTIUMURE TEAR											

Date	Opp (Res.)	DEC	QS	ΙP	Н	R	ER	ВВ	50	HR	ERA	PIT/STK
2/17	*GEORGE WASHINGTON (W, 2-0) W		5.0	2	0	0	0	7	0	0.00	75/56
2/25	*HOLY CROSS (W, 4-0)	W		5.0	4	0	0	0	12	0	0.00	86/58
3/4	*LIPSCOMB (W, 5-4)	ND	Χ	6.0	5	2	1	1	9	0	0.56	94/61

DANIEL ROBERT'S CAREER APPEARANCES

	DANIEL ROBERT S CARLER AFF LARANCES											
*-Start	er											
2015 - 9	SOPHOMORE YEAR											
Date	Opp (Res.)	DEC	QS	ΙP	Н	R	ER	ВВ	SO	HR	ERA	PIT/STK
4/15	ALABAMA A&M (W, 10-5)	HD		0.1	0	0	0	1	1	0	0.00	10/4
4/18	OLE MISS (L, 2-7)			0.0	1	0	0	1	0	0	0.00	12/6
5/10	ALABAMA (L, 4-14)			0.1	3	2	0	0	1	0	0.00	17/12
<u> 2016 - J</u>	UNIOR YEAR											
Date	Opp (Res.)	DEC	QS	ΙP	Н	R	ER	ВВ	50	HR	ERA	PIT/STK
4/26	#23 SOUTH ALABAMA (L, 5-8)			0.2	1	0	0	0	1	0	0.00	10/7
5/1	#22 KENTUCKY (L, 6-9)			0.2	1	1	1	0	0	1	9.00	6/6
5/8	at Alabama (W, 8-1)			2.0	2	0	0	0	0	0	2.70	21/13
5/15	#4 MISS STATE (L, 3-10)			2.2	2	3	1	4	1	0	3.00	52/27
5/19	at #12 Vanderbilt (L, 3-9)			0.2	3	3	3	0	0	0	6.75	16/9
<u> 2017 - 9</u>	SENIOR YEAR											
Date	Opp (Res.)	DEC	QS	ΙP	Н	R	ER	BB	SO	HR	ERA	PIT/STK
2/19	GEORGE WASHINGTON (W, 4-3)			1.2	0	0	0	0	2	0	0.00	21/14
3/5	LIPSCOMB (L, 7-8)	BS		1.0	0	1	0	2	2	0	0.00	29/15

DANIEL SPRINKLE'S CAREER APPEARANCES

*-Sta	rter										
2016 -	2016 - FRESHMAN YEAR										
Date	Opp (Res.)	DEC QS IP	Н	R	ER	BB S	0 H	R ERA	PIT/STK		
3/1	*ALABAMA A&M (W, 15-1)	ND 3.0	2	0	0	4	2	0.00	53/31		
3/8	#9 GEORGIA TECH (L, 1-4)	0.1	2	1	1	0	0	0 2.70	9/6		
3/13	ORAL ROBERTS (W, 18-11)	1.0	0	0	0	0	2	0 2.08	16/12		
3/15	at #22 Georgia Tech (W, 14-3)	1.0	1	0	0	0	0	0 1.69	14/10		
3/20	#2 TEXAS A&M (L, 10-12)	1.0	1	0	0	1	0	0 1.42	15/8		
3/26	at #18 Arkansas (L, 7-14)	0.2	4	5	5	1	0	1 7.71	29/18		
4/5	*GEORGIA STATE (W, 7-4)	W X 6.0	3	2	2	2	8	1 5.54	87/54		
4/12	*at Kennesaw St. (L, 5-6)	L 1.2	4	4	4	3	1	1 7.36	59/32		
4/19	ALABAMA STATE (W, 11-2)	1.0	0	0	0	0	1	0 6.89	9/8		
4/24	at #14 Ole Miss (L, 4-7)	2.1	0	0	0	0	1	0 6.00	24/15		
4/26	#23 SOUTH ALABAMA (L, 5-8)	3.0	1	0	0	2	5	0 5.14	78/46		
5/1	#22 KENTUCKY (L, 6-9)	0.1	2	1	1	0	0	0 5.48	8/5		
5/6	at Alabama (L, 2-6)	1.2	1	0	0	0	2	0 5.09	24/16		
5/8	at Alabama (W, 8-1)	1.0	3	0	0	0	0	0 4.88	12/8		
5/11	KENNESAW STATE (L, 3-7)	1.0	2	2	2	0	2	1 5.40	17/12		
5/14	#4 MISS STATE (L, 6-16)	1.2	2	2	2	0	0	0 5.74	28/19		
5/17	*UAB (W, 4-1)	W 5.1	2	1	0	1	1	0 4.78	66/45		
2017 -	SOPHOMORE YEAR										
Date	Opp (Res.)	DEC QS IP	Н	R	ER	BB S	0 H	R ERA	PIT/STK		
2/18	GEORGE WASHINGTON (L, 5-9)	L 1.2	4	4	4	0	1	0 21.60	38/28		
2/22	FLORIDA A&M (W, 12-8)	3.0	5	1	1	0	2	1 9.64	60/47		
2/28	*SAMFORD (L, 6-7)	L 0.1	4	6	6	2	0	019.80	29/14		
3/5	LIPSCOMB (L, 7-8)	L 0.2	0	1	1	4	1	019.06	29/11		

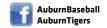
KEEGAN THOMPSON'S CAREER APPEARANCES


	KEEGAN I HUMP	<u>'SUN'S</u>	LAREE	KΑ	PP	<u>EAR</u>	ANU	<u>.ES</u>			
*-Starte	er										
2014 - F	RESHMAN YEAR										
Date	Opp (Res.)	DEC	QS IP	Н	R	ER	ВВ	50	HR	ERA	PIT/STK
2/16	*vs. UConn (W, 7-3)	W	5.2	2	1	0	2	9	0	0.00	96/60
2/23	*E TENNESSEE ST (L, 2-3)		X 8.1	4	2	1	0	5	0	0.64	83/62
3/1	*PRESBYTERIAN (W, 3-0)	W	X 9.0	1	0	0	0	5	0	0.39	90/68
3/8	*MERCER (W, 4-1)	W	X 7.0	2	0	0	3	2	0	0.30	77/46
3/15	*TEXAS A&M (W, 5-2)	W	X 9.0	4	2	2	1	10	0	0.69	121/81
3/22	*at Tennessee (W, 4-2)	W	X 7.1	5	1	1	2	2	0	0.78	108/68
3/28	*MISSOURI (L, 2-4)		X 6.0	7	2	_	4	9	0	1.03	104/71
4/5	*at Ole Miss (L, 0-6)	L	5.2	9	6	5	3	1	0	1.71	97/61
4/11	at Alabama (W, 2-1)	S	2.0	1	0	0	0	5	0	1.65	41/31
4/13	at Alabama (L, 3-4)	L	2.2	3	1	1	0	3	0	1.72	38/26
4/19	*SOUTH CAROLINA (L, 2-3)		X 8.0	8	1	1	1	5	0	1.66	123/78
4/26	*at Arkansas (L, 3-4)		X 7.0	7	2	2	2	6	0	1.74	103/70
5/3	*MISSISSIPPI ST (L, 0-3)	L	X 7.0	5	3	3	2	4	0	1.91	95/65
5/11	*at Kentucky (L, 5-6 [10])		5.0	3	2	2	3	7	0	2.01	80/51
2015 5	OPHOMORE YEAR										
2015 - 3 Date	Opp (Res.)	DEC	QS IP	Н	п	ED	DD	50	μп	EDΛ	PIT/STK
2/13	*BINGHAMTON (W, 2-0)	W	4.0	1	0		0	<u>50</u>		0.00	
2/13	*at South Ala. (L, 4-7)	VV L	5.1	8	6	5	1	0		4.82	81/54
2/1/	*GEORGIA TECH (W, 7-1)	W	X 7.0	6	1		0	9		3.31	95/74
3/3	*ALABAMA (W, 5-3)	W	X 7.0	7	3	-	1	12		3.42	117/88
3/13	*at Texas A&M (L, 2-6)	L	7.0	-	6	5	4	4	1	4.11	130/84
3/13	*VANDERBILT (W, 6-4)	W	X 6.2	7	3		3		-	4.10	113/76
3/28	*at Mississippi St (W, 4-0)	W	X 8.0	4	0	0	1	5		3.38	121/81
4/4	*ARKANSAS (W, 3-2)	W	X 9.0	6	2		2	9	0	3.15	116/84
4/11	*at LSU (W, 6-1)	W	X 9.0	6	1	_	1	3		2.84	113/79
4/18	*OLE MISS (L, 2-7)	L	2.0	3	3		1	3	0	3.17	
5/16	*at Florida (L, 1-3)		2.0	2	1	_	0	2	_	3.21	
5/30	vs. Mercer (W, 1-0)	S	2.1	1	0	0	2	2	0	3.10	31/19
-,	· · · · · · · · · · · · · · · · · ·	_		•	-	-	_	_	_		, .=

Date	Opp (Res.)	DEC	QS IP	Н	R	ER	BB	50	HR ERA	PIT/STK
2/17	*GEORGE WASH. (W, 9-0)	W	X 6.0	4	0	0	1	0	0 0.00	65/47
2/24	*HOLY CROSS (W, 7-0)	W	X 8.0	1	0	0	1	6	0 0.00	90/66
3/3	*LIPSCOMB (W, 8-0)	W	X 7.0	1	0	0	2	5	0 0.00	90/59

GRANT WARNER'S CAREER APPEARANCES

*-Sta	irter						
<u> 2017 -</u>	- JUNIOR YEAR						
Date	Opp (Res.)	DEC QS IP	Н	R ER	BB SO	HR ERA	PIT/STK
3/7	SOUTH ALA. (L, 14-3)	0.1	2	2 2	2 0	054.00	18/8





2017 - RS JUNIOR YEAR





RYAN WATSON'S CAREER APPEARANCES

×	_C	+-	rt	0	,
		τа	ГL	ы	ſ

*-Star	ter									
2017 -	FRESHMAN YEAR									
Date	Opp (Res.)	DEC Q	IP.	Н	R	ER	BB S	50	HR ERA	PIT/STK
2/18	GEORGE WASHINGTON (L, 5-9)		0.2	2	1	1	0	1	013.50	10/6
2/26	HOLY CROSS (W, 13-4)		1.0	0	0	0	0	2	0 5.40	15/9
3/3	LIPSCOMB (W, 8-0)		1.0	0	0	0	0	2	0 2.45	16/10
3/5	LIPSCOMB (L, 7-8)		1.1	1	0	0	1	2	0 2.25	29/16







and DULLDEN BY NU	**PEDC
Total App	<u>MBERS</u> 44
Saves/Opp	3/6
Holds	4
IR/IRS	45/15
BA Against	.261
ERA	4.46
SAVI	S/OPP
Cole Lipscomb	2/3
Corey Herndon Daniel Sprinkle	1/1 0/1
Daniel Robert	0/1
Daniel Sprinkle	HOLDS 1
Ryan Watson	1
Calvin Coker	1
Corey Herndon	1
INHERITED RUNNERS/S	CORED
Elliott Anderson	1/1
Christian Camacho	0/0
Calvin CokerJoe Gahm	9/0 2/2
Corey Herndon	8/3
Trevor Hillhouse	1/0
Cole Lipscomb	5/3
Welby Malczewski	4/1
Andrew Mitchell	5/0
Daniel Robert Daniel Sprinkle	3/1 3/1
Grant Warner	3/1
Ryan Watson	1/1
1ST BATTER FACED/R	ETIRED
Elliott Anderson	4/1
Christian Camacho	1/0
Calvin Coker	6/3
Joe Gahm Corey Herndon	1/1 7/6
Trevor Hillhouse	1/0
Gabe Klobosits	1/1
Cole Lipscomb	5/4
Welby Malczewski	3/2
Andrew Mitchell Daniel Robert	4/3 2/1
Daniel Sprinkle	3/1
Grant Warner	1/0
Ryan Watson	4/3
DFII	EF ERA
Elliott Anderson	31.50
Christian Camacho	0.00
Calvin Coker	2.00
Joe Gahm	36.00
Corey Herndon Trevor Hillhouse	2.12 0.00
Gabe Klobosits	3.38
Cole Lipscomb	1.93
Welby Malczewski	13.50
Andrew Mitchell	0.00
Daniel Robert Daniel Sprinkle	0.00 10.12
Grant Warner	54.00
Ryan Watson	2.25
BP SCORELESS IP (curren	t/long\
Elliott Anderson	2.0
Christian Camacho 1.0	1.0
Calvin Coker5.0	5.0
Joe Gahm	0.1 0.1
Corey Herndon	U. I 11 N

PITCHING NOTES

Date	Opponent	ab	r	h	rbi	2b	3b	hr	tb	bb	ibb	sb	CS	hbp	sac	sf	gdp	k	ро	а	е	lob	avg
Feb 17	GEORGE WASHINGTO	32	9	11	8	4	1	0	17	8	0	0	0	0	0	1	2	3	27	11	0	8	.344
Feb 18	GEORGE WASHINGTO	30	2	6	2	1	0	0	7	2	0	0	0	0	0	0	1	5	27	10	0	6	.274
Feb 18	GEORGE WASHINGTO	34	5	9	5	1	0	0	10	7	1	0	0	2	0	0	1	1	27	12	1	11	.271
Feb 19	GEORGE WASHINGTO	33	4	12	4	2	0	0	14	2	1	0	0	0	1	0	2	1	27	9	3	8	.295
Feb 22	FLORIDA A&M	36	12	15	10	2	0	1	20	4	0	1	1	2	0	2	1	4	27	10	1	8	.321
Feb 24	HOLY CROSS	33	7	12	6	2	1	0	16	1	0	3	1	0	0	2	0	6	27	12	0	5	.328
Feb 25	HOLY CROSS	26	4	5	4	1	0	0	6	9	0	3	1	2	0	0	3	5	27	7	1	9	.312
Feb 26	HOLY CROSS	36	13	12	11	1	0	1	16	7	0	1	0	3	0	2	1	3	27	9	2	11	.315
Feb 28	SAMFORD	31	6	7	6	1	0	0	8	6	0	1	0	3	0	2	2	3	27	13	0	9	.306
Mar 03	LIPSCOMB	35	8	15	8	2	0	0	17	9	0	2	0	0	1	0	1	3	27	7	0	13	.319
Mar 04	LIPSCOMB	31	5	7	4	1	0	0	8	3	0	2	0	0	0	0	0	10	27	5	2	5	.311
Mar 05	LIPSCOMB	35	7	10	7	3	0	1	16	11	0	0	1	0	0	2	2	4	30	12	1	11	.309
Mar 07	SOUTH ALABAMA	25	3	5	3	1	0	0	6	2	0	0	0	0	0	0	1	6	21	9	1	3	.302
Mar 08	KENNESAW ST.	33	6	9	6	5	0	1	17	6	0	1	0	0	0	1	0	5	27	8	1	10	.300
Totals		450	91	135	84	27	2	4	178	77	2	14	4	12	2	12	17	59	375	134	13	117	.300

2017 Auburn Baseball Team Game-by-Game for Auburn (as of Mar 08, 2017) Pitching (All games)

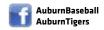
Date	Opponent	ip	h	r	er	bb	SO	2b	3b	hr	wp	bk	hbp	dp	ibb	score	w-l	SV	era
Feb 17	GEORGE WASHINGTO	9.0	5	0	0	1	2	1	0	0	0	0	0	1	0	9-0	1-0	0	0.00
Feb 18	GEORGE WASHINGTO	9.0	2	0	0	1	11	0	0	0	0	0	0	0	0	2-0	2-0	1	0.00
Feb 18	GEORGE WASHINGTO	9.0	14	9	8	1	7	4	0	0	1	0	0	0	0	5-9	2-1	1	2.67
Feb 19	GEORGE WASHINGTO	9.0	10	3	2	2	7	2	0	0	2	0	1	0	0	4-3	3-1	2	2.50
Feb 22	FLORIDA A&M	9.0	13	8	7	7	7	2	0	2	0	0	0	2	0	12-8	4-1	2	3.40
Feb 24	HOLY CROSS	9.0	1	0	0	2	7	1	0	0	0	0	1	1	0	7-0	5-1	2	2.83
Feb 25	HOLY CROSS	9.0	6	0	0	1	16	0	0	0	0	0	0	0	0	4-0	6-1	3	2.43
Feb 26	HOLY CROSS	9.0	11	4	4	3	11	3	0	1	0	0	1	2	0	13-4	7-1	3	2.62
Feb 28	SAMFORD	9.0	12	7	7	9	7	1	0	0	0	0	0	1	0	6-7	7-2	3	3.11
Mar 03	LIPSCOMB	9.0	2	0	0	3	9	1	0	0	0	0	1	0	0	8-0	8-2	3	2.80
Mar 04	LIPSCOMB	9.0	8	4	3	3	13	1	0	0	0	0	0	0	0	5-4	9-2	3	2.82
Mar 05	LIPSCOMB	10.0	9	8	7	10	11	1	0	0	1	0	1	1	0	7-8	9-3	3	3.14
Mar 07	SOUTH ALABAMA	7.0	14	14	14	7	5	1	0	1	3	0	2	1	1	3-14	9-4	3	4.03
Mar 08	KENNESAW ST.	9.0	10	4	4	1	5	0	0	0	0	0	0	1	0	6-4	10-4	3	4.03
Totals		125.0	117	61	56	51	118	18	0	4	7	0	7	10	1	91-61	10-4	3	4.03

AUBURN STARTING PITCHER BREAKDOWN

Starter	GS	Quality Starts	Run Support	RS/ Start	Auburn Record
D. Daniel	4		30	7.5	3-1
K. Thompson	3	3	24	8.0	3-0
C. Mize	3	1	11	3.7	3-0
G. Klobosits	2		17	8.5	1-1
D. Sprinkle	1		6	6.0	0-1
C. Camacho	1		3	3.0	0-1

Auburn 0	verall Ran	kings	Auburn SEC-Only Rankings								
Category	Rank	No.	Category	Rank	No.						
ERA	12th	4.03	ERA								
Орр ВА	11th	.245	Орр ВА								
Strike Outs	11th	118	Strike Outs								
Walks	11th	51	Walks								

AUBURN PITCHING BREAKDOWN																					
STARTERS	5-2	3.55	58.1	51	24	23	12	55	3	.228	HOME	10-4	4.03	125.0	117	61	56	51	118	4	.245
RELIEVERS	5-2	4.46	66.2	66	37	33	39	63	1	.261	ROAD	0-0									
TOTALS	10-4	4.03	125.0	117	61	56	51	118	4	.245	NEUT.	0-0									



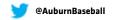
Gabe Klobosits.....--

11.0

2.2

10.1

1.0 5.1 2.0 3.0 0.1 3.0





HITTING NOTES

2017 l	ИUI	TI-	ніт	GAMES
2	3	4	5+	Total
5				5
4	1			5
3	1	1		5
4				4
2	2			4
	3			3
3				3
fin 2				2
1				1
1				1
1				1
	2 5 4 3 4 2 3	2 3 5 4 1 3 1 4 2 2 3 3	2 3 4 5 4 1 3 1 1 4 2 2 3 3	4 1 3 1 1 4 2 2 3 3

CAREER MULTI-HIT GAMES										
	2	3	4	5+	Total					
Damon Haecker	29	6			35					
Daniel Robert	24	7	3		34					
Blake Logan	23	3	1		27					
Sam Gillikin	7	1			8					
Jonah Todd	4	1			5					
Josh Anthony	5				4					
Luke Jarvis	4				4					
J.J. Shaffer	4	1			5					
Bo Decker	1	3			4					
Jay Estes	2	2			4					
Dylan Ingram	3				3					
Bowen McGuffin	2				2					
Mike Rojas	1				1					
Conor Davis	1				1					

	2016 N	4UL	JI-	RBI	GAMES
	2	3	4	5+	Total
Daniel Robert	3	1			4
Dylan Ingram	1	2			3
Blake Logan	2				2
Bo Decker	1	1			2
Jay Estes	2				2
Josh Anthony	1				1
Luke Jarvis	1	1			2
Damon Haeck	er 1				1
Jonah Todd	1				1
Will Holland		1			1

CAREE	RN	1UL	JĿ	RBL	GAMES
	2	3	4	5+	Total
Blake Logan	12	4	2	1	19
Daniel Robert	11	4			15
Damon Haecker	9	4			13
Bo Decker	2	2			4
Dylan Ingram	1	2			3
Luke Jarvis	1	1			2
Jay Estes	2				2
JJ Shaffer	2				2
Josh Anthony	1				1
Jonah Todd	1				1
Will Holland		1			1

	CA	REER START
	Career	Consec
Damon Haecker	159	
Daniel Robert	135	14
Blake Logan	123	2
Sam Gillikin	62	
JJ Shaffer	24	
Bo Decker	18	9
Josh Anthony	14	14
Luke Jarvis	13	13
Jonah Todd	13	11
Jay Estes	12	6
Dylan Ingram	12	10
Bowen McGuffin	10	8
Will Holland	6	5
Conor Davis	4	1
Mike Rojas	3	1
Jeremy Johnson	2	1

TEAM NOTES

Auburn Ove	erall SEC R	ankings	Auburn SEC-Only Rankings								
Category	Rank	No.	Category	Rank	No.						
Avg.	7th	.300	Avg.								
Hits	6th	135	Hits								
Runs	5th	91	Runs								
BB	2nd	77	BB								
K	14th	59	K								

	2017 AUBURN HOME RUNS									
No.	Plaver (#)	Opponent (Date)	0r	ı Out	s Inn.	Pitcher				
1	Daniel Robert	Florida A&M (2/22)	1	1	6th	Russ (L)				
2	Will Holland	Holy Cross (2/26)	1	2	5th	Finan (R)				
3	Dylan Ingram	Lipscomb (3/5)	2	2	4th	Gibson (R)				
4	Luke Jarvis	Kennesaw St. (3/8)	0	1	6th	Bice (R)				

*Leadoff

HOME RUN BREAKDOWN							
at Home4 on the Road0	Solo1 2-Run2	1st Inning0 2nd Inning0					
at Neutral Sites 0 vs. RHP 3	3-Run1 Grand Slams0	3rd Inning0 4th Inning1 5th Inning1					
vs. LHP1	with 0 Outs0 with 1 Out2	6th Inning2 7th Inning0					
vs. SEC0 vs. Non-SEC4	with 2 Outs 2	8th Inning0 9th Inning0 Extra Innings0					

	AUBURN CAREER HOME RUN BREAKDOWN									
	1R	2R	3R	GS	Career	Home	Road	Last		
Anthony										
C. Davis										
Decker										
Estes										
Gillikin	1				1		1	3/15/15		
Haecker	1		1		2	2		4/26/16		
Holland		1			1	1		2/26/17		
Ingram			1		1	1		3/5/17		
Jarvis	1				1	1		3/8/17		
Johnson										
Logan			3		3	2	1	5/14/16		
McGuffin										
Robert	5	1	1		7	6		2/22/17		
Rojas										
Shaffer										
Todd										

	шт	INC C	TDEAUC
			TREAKS
	Current	'17	Career
Josh Anthony	7	7	7
Jay Estes		7	7
Conor Davis	1	2	2
Bo Decker		3	3
Sam Gillikin	1	1	4
Damon Haeckei	r	1	10
Will Holland		3	3
Jeremy Johnson			
Dylan Ingram		5	5
Luke Jarvis	1	6	6
Blake Logan	2	2	8
Bowen McGuffi	n 1	4	4
Daniel Robert	1	6	9
Mike Rojas		1	1
J.J. Shaffer			5
Jonah Todd	2	11	11

REA	<u>CHED B</u>	<u>ASE S</u>	<u>TREAKS</u>
	urrent	'17	Career
Josh Anthony	7	7	7
Jay Estes		7	7
Conor Davis	1	5	5
Bo Decker		6	7
Sam Gillikin	5	5	5
Damon Haecker		2	14
Jeremy Johnson	3	3	3
Will Holland		4	4
Dylan Ingram	12	12	12
Luke Jarvis	1	7	7
Blake Logan	2	2	11
Bowen McGuffin	1	4	4
Daniel Robert	29	14	29
Mike Rojas	3	3	3
J.J. Shaffer	1	1	5
Jonah Todd	14	14	14

	BUNT HITS
Player	No.
Jay Estes	1
TOTAL	1

	SAC BUNTS
Player	No.
Bo Decker	1
Blake Logan	1
TOTAL	2

	SAC FLIES
Player	No.
Blake Logan	3
Dylan Ingram	2
Will Holland	2
Jay Estes	1
Bo Decker	1
Josh Anthony	1
Jonah Todd	1
Luke Jarvis	1
TOTAL	12

OUTFIEL	
Player	No.
Bowen McGuffin	
Jonah Todd	1
TOTAL	3

	PINCH HITS
Player	No
Mike Rojas	1
Jonah Todd	1
Sam Gillikin	
TOTAL	3





AUBURN 2017 GAME-BY-GAME STARTING LINEUPS

DATE	OPP	1	2	3	4	5	6	7	8	9	SP
2/17	G. Washington	Jarvis-SS	Estes-2B	Anthony-3B	Robert-1B	Decker-LF	Todd-CF	Ingram-DH	McGuffin-RF	Haecker-C	Thompson
2/18	G. Washington [DH-1]	Jarvis-SS	Estes-DH	Anthony-3B	Robert-1B	Decker-LF	Todd-CF	McGuffin-RF	Logan-C	Holland-2B	Mize
2/18	G. Washington [DH-2]	Jarvis-SS	Estes-2B	Anthony-3B	Robert-RF	Ingram-DH	Decker-CF	Johnson-LF	Davis-1B	Rojas-C	Klobosits
2/19	G. Washington	Jarvis-SS	Estes-2B	Anthony-3B	Robert-1B	Ingram-DH	Todd-CF	Decker-LF	McGuffin-RF	Logan-C	Daniel
2/23	FAMU	Jarvis-SS	Estes-2B	Robert-DH	Anthony-3B	Ingram-DH	Todd-CF	Decker-LF	McGuffin-RF	Logan-C	Klobosits
2/24	Holy Cross	Jarvis-SS	Estes-2B	Robert-1B	Anthony-3B	Ingram-DH	Todd-CF	Decker-LF	Logan-C	Gillikin-RF	Thompson
2/25	Holy Cross	Todd-CF	Jarvis-SS	Robert-RF	Anthony-3B	Ingram-DH	Decker-LF	Davis-1B	Haecker-C	Holland-2B	Mize
2/26	Holy Cross	Estes-2B	Todd-CF	Robert-1B	Anthony-3B	Logan-C	Davis-DH	Holland-SS	McGuffin-RF	Gillikin-LF	Daniel
2/28	Samford	Todd-CF	Estes-2B	Robert-1B	Anthony-3B	Ingram-DH	Decker-LF	Jarvis-SS	Rojas-C	Holland-RF	Sprinkle
3/3	Lipscomb	Todd-CF	Estes-2B	Robert-1B	Anthony-3B	Ingram-DH	Jarvis-SS	McGuffin-RF	Decker-LF	Logan-C	Thompson
3/4	Lipscomb	Todd-CF	Estes-2B	Robert-1B	Anthony-3B	Ingram-DH	Jarvis-SS	McGuffin-RF	Haecker-C	Gillikin-LF	Mize
3/5	Lipscomb	Todd-CF	Estes-2B	Robert-1B	Ingram-DH	Anthony-3B	Jarvis-SS	McGuffin-LF	Holland-RF	Rojas-C	Daniel
3/7	South Alabama	Todd-CF	Estes-2B	Robert-1B	Ingram-DH	Anthony-3B	Jarvis-SS	Logan-C	McGuffin-LF	Johnson-RF	Camacho
3/8	Kennesaw St.	Todd-CF	Anthony-3B	Robert-RF	Ingram-DH	Davis-1B	Jarvis-SS	Logan-C	McGuffin-LF	Holland-2B	Daniel
3/10	Presbyterian										
3/11	Presbyterian										
3/12	Presbyterian										
3/14	UAB										
3/15	Jacksonville State										
3/17	Florida*										
3/18	Florida*										
3/19	Florida*										

3/21 at Georgia Tech 3/24 at Georgia* 3/25 at Georgia* 3/26 at Georgia* 3/28 vs. Alabama %



^{3/31} South Carolina* South Carolina* 4/1

^{4/2} South Carolina*

^{4/4} Georgia Tech

^{4/7} at Texas A&M*

^{4/8} at Texas A&M*

^{4/9} at Texas A&M*

^{4/11} at Samford 4/13 at Tennessee*

^{4/14} at Tennessee*

^{4/15} at Tennessee*

^{4/18} at Kennesaw St.

^{4/21} Arkansas* 4/22 Arkansas*

^{4/23} Arkansas*

^{4/25} Troy

^{4/28} at Mississippi St.*

^{4/29} at Mississippi St.*

^{4/30} at Mississippi St.*

^{5/5} Alabama*

^{5/6} Alabama*

^{5/7} Alabama* 5/9 at UAB ^

^{5/11} at LSU*

^{5/12} at LSU*

^{5/13} at LSU*

^{5/18} Ole Miss* 5/19 Ole Miss*

^{5/20} Ole Miss*

^{* -} SEC Game

^{% -} MAX Capital City Classic (Montgomery, Ala.)



									@AU	BURNBASEB	BALL 🗲
			AU	BURN 201	7 GAME-B	Y-GAME ST	ARTERS				
DATE	NPP	SP	С	1B	2B	3B	SS	LF	CF	RF	DH
2/17	G. Washington	Thompson	Haecker	Robert	Estes	Anthony	Jarvis	Decker	Todd	McGuffin	Ingram
2/18	G. Washington [DH-1]	Mize	Logan	Robert	Holland	Anthony	Jarvis	Decker	Todd	McGuffin	Estes
2/18	G. Washington [DH-2]	Klobosits	Rojas	Davis	Estes	Anthony	Jarvis	Johnson	Decker	Robert	Ingram
2/19	G. Washington	Daniel	Logan	Robert	Estes	Anthony	Jarvis	Decker	Todd	McGuffin	Ingram
2/22	FAMU	Klobosits	Logan	Ingram	Estes	Anthony	Jarvis	Decker	Todd	McGuffin	Robert
2/24	Holy Cross	Thompson	Logan	Robert	Estes	Anthony	Jarvis	Decker	Todd	Gillikin	Ingram
2/25	Holy Cross	Mize	Haecker	Davis	Holland	Anthony	Jarvis	Decker	Todd	Robert	Ingram
2/26	Holy Cross	Daniel	Logan	Robert	Estes	Anthony	Holland	Gillikin	Todd	McGuffin	Davis
2/28	Samford	Sprinkle	Rojas	Robert	Estes	Anthony	Jarvis	Decker	Todd	Holland	Ingram
3/3	Lipscomb	Thompson	Logan	Robert	Estes	Anthony	Jarvis	Decker	Todd	McGuffin	Ingram
3/4	Lipscomb	Mize	Haecker	Robert	Estes	Anthony	Jarvis	Gillikin	Todd	McGuffin	Ingram
3/5	Lipscomb	Daniel	Rojas	Robert	Estes	Anthony	Jarvis	McGuffin	Todd	Holland	Ingram
3/7	South Alabama	Camacho	Logan	Robert	Estes	Anthony	Jarvis	McGuffin	Todd	Johnson	Ingram
3/8	Kennesaw St.	Daniel	Logan	Davis	Holland	Anthony	Jarvis	McGuffin	Todd	Robert	Ingram
3/10	Presbyterian										
3/11	Presbyterian										
3/12	Presbyterian										
3/14	UAB Jacksonville State										
3/15 3/17	Florida*										
3/18	Florida*										
3/19	Florida*										
3/13	at Georgia Tech										
3/24	at Georgia*										
3/25	at Georgia*										
3/26	at Georgia*										
3/28	vs. Alabama %										
3/31	South Carolina*										
4/1	South Carolina*										
4/2	South Carolina*										
4/4	Georgia Tech										
4/7	at Texas A&M*										
4/8	at Texas A&M*										
4/9	at Texas A&M*										
4/11	at Samford										
4/13	at Tennessee*										
4/14	at Tennessee*										
4/15 4/18	at Tennessee* at Kennesaw St.										
4/21	Arkansas*										
4/22	Arkansas*										
4/23	Arkansas*										
4/25											
4/28	at Mississippi St.*										
4/29	at Mississippi St.*										
4/30	at Mississippi St.*										
5/5	Alabama*										
5/6	Alabama*										
5/7	Alabama*										
5/9	at UAB ^										
5/11	at LSU*										
5/12	at LSU*										
5/13 E/10	at LSU*										
5/18 5/19	Ole Miss* Ole Miss*										
5/19	Ole Miss*										
3,20	OIC MISS										



^{^ -} MAX Capital City Classic (Montgomery, Ala.)



SUPERLATIVES AND MISCELLANEOUS NOTES

STARTS BY F	OSITI	ON
STARTING PITCHE		
Davis Daniel Keegan Thompson Casey Mize Gabe Klobosits Daniel Sprinkle Christian Camacho	4 3 3 2 1 1	3-1 3-0 3-0 1-1 0-1 0-1
CATCHER		7.4
Blake Logan Damon Haecker Mike Rojas	8 3 3	7-1 3-0 0-3
FIRST BASE Daniel Robert Conor Davis Dylan Ingram	10 3 1	7-3 2-1 1-0
SECOND BASE		
Jay Estes Will Holland	11 3	7-4 3-0
THIRD BASE Josh Anthony	14	10-4
SHORTSTOP Luke Jarvis Will Holland	13 1	9-4 1-0
Bo Decker Bowen McGuffin Sam Gillikin Jeremy Johnson	8 3 2 1	7-1 1-2 2-0 0-1
Jonah Todd Bo Decker	13 1	10-3 0-1
RIGHT FIELD Bowen McGuffin Daniel Robert Will Holland Sam Gillikin Jeremy Johnson	7 3 2 1 1	7-0 2-1 0-2 1-0 0-1
DESIGNATED HITT Dylan Ingram Conor Davis Jay Estes Daniel Robert	ER 11 1 1	7-4 1-0 1-0 1-0

Largest crowd, Home

Largest crowd, Neutral

Largest crowd, Road

	2017 AUBURN & OPPONENT H	HIGHS
TEAM BATTING	AUBURN	OPPONENT
Runs in a game	13, vs. Holy Cross (2/26)	14, South Ala. (3/7)
Runs in a game	8 [5th], vs. Holy Cross (2/26)	6 [5th], South Ala. (3/7)
Most Hits in a game	15, two times	14, two times
Fewest Hits in a game	5, vs. Holy Cross (2/25)	2, GW (2/18)
Hits in an inning	6, two times	6 [9th], GW (2/18)
2B in a game	5, vs. Kennesaw St. (3/8)	4, GW (2/18)
3B in a game	1, two times	
HR in a game	1. four times	2, FAMU (2/22)
SB in a game	3, two times	2, Lipscomb (3/5)
LOB in a game	13, vs. Lipscomb (3/3)	13, FAMU (2/22)
K in a game	10, vs. Lipscomb (3/4)	11, GW (2/18)
BB in a game	11, vs. Lipscomb (3/5)	10, Lipscomb (3/5)
DD III a gaine	11, 13. Ειρσεσίπο (5/5/	10, 2.193001110 (37.3)
TEAM PITCHING	AUBURN	OPPONENT (2 (2)
K in a game	16, vs. Holy Cross (2/25)	10, Lipscomb (3/4)
BB in a game	10, vs. Lipscomb (3/5)	11, Lipscomb (3/5)
Pitchers used	8, vs. Lipscomb (3/5)	6, three times
Total Quality Starts	4	1
TEAM FIELDING	AUBURN	OPPONENT
Errors in a game	3, vs. GW (2/19)	3, two times
DP turned in a game	2, two times	3, Holy Cross (2/25)
IND. BATTING	AUBURN	OPPONENT
Hits in a game	4, Robert vs. GW (2/17)	4, Swaggerty [USA] (3/7)
Runs in a game	3, five times	3, Swaggerty [USA] (3/7)
2B in a game	1, 27 times	2, Osis [GW] (2/18)
3B in a game	1, two times	
HR in a game	1, four times	1, four times
RBI in a game	3, six times	5, Paparella [USA] (3/7)
XBH in a game	2, three times	2, two times
SB in a game	2, Estes vs. Lipscomb (3/3)	1, four times
BB in a game	3, C. Davis vs. Holy Cross (2/25)	3, three times
HBP in a game	2, Decker vs. Samford (2/28)	1, seven times
K in a game	3, Ingram vs. Lipscomb (3/4)	4, Schlich [Holy Cross] (2/25)
Hitting Streak	11 g, Jonah Todd (2/17-3/4)	
Consec. G w/HR	1, four times	
IND. PITCHING	AUBURN	
K by a starter	12, Mize vs. Holy Cross (2/25)	8, Passatino [Lipscomb] (3/4)
K by a reliever	4, three times	2, seven times
BB by a starter	2, three times	7, King [Holy Cross] (2/25)
BB by a reliever	4, Sprinkle vs. Lipscomb (3/5)	4, two times
IP by a starter	8.0, Thompson vs. HC (2/24)	6.0, two times
IP by a reliever	5.1, Herndon vs. KSU (3/8)	3.0, three times
MISCELLANEOUS	AUBURN	
Biggest comeback win	Seven runs, vs. FAMU (2/22	!) [trailed 7-0]
Biggest blown lead loss	The state of the s	
Largest margin of victor		
Largest martin of defea		[L, 14-3]
Longest game, Time	4:12 [10 inn.], vs. Lipscomb	
Longest game, Time (9 i		
Shortest game, Time (9		/18)
Longest game, Innings	10, vs. Lipscomb (3/5)	
Largest crowd Home	3 478: vs. George Washingt	on (2/19)

STARTS B	Y ORDE	R
LEADOEE		
LEADOFF Jonah Todd	7	4-3
Luke Jarvis	6	5-1
Jay Estes	1	1-0
-ND CDOT		
2ND SPOT Jay Estes	11	7-4
Luke Jarvis	1	1-0
Jonah Todd	1	1-0
Josh Anthon	1	1-0
3RD SPOT		
Daniel Robert	10	7-3
Josh Anthony	4	3-1
CLEANUP		
Josh Anthony	7	6-1
Daniel Robert	4	3-1
Dylan Ingram	3	1-2
5TH SPOT		
Dylan Ingram	8	6-2
Josh Anthony	2	0-2
Bo Decker Blake Logan	2 1	2-0 1-0
Conor Davis	1	1-0
6TH SPOT Jonah Todd		5-0
Luke Jarvis	5 5 3	3-2
Bo Decker	3	1-2
Conor Davis	1	1-0
7TH SPOT		
Bowen McGuffin	4	3-1
Bo Decker	3	3-0
Blake Logan Conor Davis	2 1	1-1 1-0
Will Holland	1	1-0
Dylan Ingram	1	1-0
Jeremy Johnson	1	0-1
Luke Jarvis	1	0-1
8TH SPOT		
Bowen McGuffin	6	5-1
Blake Logan	2 2	2-0
Damon Haecker Conor Davis	1	2-0 0-1
Mike Rojas	1	0-1
Bo Decker	1	1-0
Will Holland	1	0-1
9TH SPOT		
Will Holland	4	3-1
Blake Logan Sam Gillikin	3 3	3-0
Mike Rojas	2	3-0 0-2
Damon Haecker	1	1-0
Jeremy Johnson	1	0-1



3,478; vs. George Washington (2/19)





2017 Auburn Baseball Overall Statistics for Auburn (as of Mar 08, 2017) (All games Sorted by Batting avg)



Record: 10-4 Home: 10-4 Away: 0-0 SEC: 0-0

Player	avg	gp-gs	ab	r	h	2b	3b	hr	rbi	tb	slg%	bb	hp	so	gdp	ob%	sf	sh	sb-att	ро	а	е	fld%
41 Todd, Jonah	.380	14-13	50	12	19	1	1	0	11	22	.440	8	1	1	4	.467	1	0	1-1	41	1	1	.977
20 Robert, Daniel	.365	14-14	52	12	19	4	1	1	12	28	.538	11	1	10	2	.484	0	0	1-1	80	5	1	.988
3 Anthony, Josh	.333	14-14	51	10	17	4	0	0	7	21	.412	10	1	4	2	.444	1	0	2-2	10	30	2	.952
35 Decker, Bo	.321	9-9	28	3	9	2	0	0	6	11	.393	4	2	5	0	.429	1	1	2-3	20	0	0	1.000
27 Ingram, Dylan	.308	12-12	39	10	12	3	0	1	12	18	.462	11	0	4	0	.442	2	0	0-0	10	0	0	1.000
25 Estes, Jay	.288	12-12	52	6	15	1	0	0	6	16	.308	3	0	7	0	.321	1	0	2-2	25	29	2	.964
19 McGuffin, Bowen	.281	10-10	32	8	9	3	0	0	4	12	.375	5	2	5	2	.410	0	0	1-2	15	2	0	1.000
9 Jarvis, Luke	.269	13-13	52	11	14	4	0	1	9	21	.404	2	0	11	2	.291	1	0	3-3	16	36	4	.929
1 Logan, Blake	.240	10-8	25	2	6	1	0	0	7	7	.280	1	1	1	1	.267	3	1	0-0	64	5	0	1.000
24 Davis, Conor	.308	9-4	13	3	4	1	0	0	1	5	.385	7	1	3	0	.571	0	0	0-1	21	0	0	1.000
21 Rojas, Mike	.286	5-3	7	3	2	0	0	0	0	2	.286	3	0	1	1	.500	0	0	0-0	17	1	0	1.000
31 Gillikin, Sam	.267	6-3	15	3	4	0	0	0	2	4	.267	3	0	2	0	.389	0	0	0-0	2	0	0	1.000
17 Holland, Will	.188	7-6	16	2	3	1	0	1	4	7	.438	4	1	3	0	.348	2	0	1-1	9	9	0	1.000
6 Haecker, Damon	.167	6-3	12	3	2	2	0	0	3	4	.333	2	1	1	1	.333	0	0	0-0	34	2	1	.973
2 Johnson, Jeremy	.000	6-2	5	1	0	0	0	0	0	0	.000	3	0	1	1	.375	0	0	0-0	3	0	0	1.000
15 Shaffer, J.J.	.000	7-0	1	2	0	0	0	0	0	0	.000	0	1	0	1	.500	0	0	1-2	3	0	0	1.000
Totals	.300	14	450	91	135	27	2	4	84	178	.396	77	12	59	17	.407	12	2	14-18	375	134	13	.975
Opponents	.245	14	477	61	117	18	0	4	59	147	.308	51	7	118	9	.325	4	7	4-8	345	143	17	.966


LOB - Team (117), Opp (111). DPs turned - Team (10), Opp (18). CI - Team (1), Haecker, D. 1. IBB - Team (2), McGuffin, B. 1, Ingram, D. 1, Opp (1). Picked off - Decker, B. 1.

(All games Sorted by Earned run avg)

Player	era	w-l	арр	gs	cg	sho	sv	ip	h	r	er	bb	so	2b	3b	hr	b/avg	wp	hp	bk	sfa	sha
7 Thompson, Keegan	0.00	3-0	3	3	0	0/3	0	21.0	6	0	0	4	11	2	0	0	.091	0	1	0	0	0
32 Mize, Casey	0.56	2-0	3	3	0	0/2	0	16.0	11	2	1	2	28	1	0	0	.180	0	0	0	0	0
49 Lipscomb, Cole	1.93	3-0	5	0	0	0/2	2	14.0	9	3	3	3	15	0	0	0	.173	0	0	0	0	1
18 Herndon, Corey	2.12	0-0	7	0	0	0/2	1	17.0	13	5	4	7	10	0	0	0	.220	1	0	0	2	0
13 Daniel, Davis	6.75	0-0	4	4	0	0/0	0	12.0	18	9	9	2	11	4	0	1	.333	2	2	0	0	1
12 Mitchell, Andrew	0.00	2-0	4	0	0	0/1	0	5.1	4	1	0	4	6	0	0	0	.211	0	0	0	0	1
20 Robert, Daniel	0.00	0-0	2	0	0	0/0	0	2.2	0	1	0	2	4	0	0	0	.000	0	1	0	2	1
22 Hillhouse, Trevor	0.00	0-0	1	0	0	0/0	0	0.1	1	0	0	1	1	0	0	0	.500	0	0	0	0	0
23 Coker, Calvin	2.00	0-0	6	0	0	0/1	0	9.0	6	3	2	3	8	1	0	0	.194	0	0	0	0	1
37 Watson, Ryan	2.25	0-0	4	0	0	0/1	0	4.0	3	1	1	1	7	1	0	0	.200	0	0	0	0	0
5 Camacho, Christian	3.60	0-1	2	1	0	0/0	0	5.0	4	2	2	2	2	0	0	1	.235	0	0	0	0	0
40 Klobosits, Gabe	7.04	0-0	4	2	0	0/0	0	7.2	14	6	6	4	6	3	0	1	.389	0	0	0	0	0
16 Malczewski, Welby	13.50	0-0	3	0	0	0/0	0	2.0	4	3	3	2	2	1	0	0	.400	3	0	0	0	0
28 Sprinkle, Daniel	19.06	0-3	4	1	0	0/0	0	5.2	13	12	12	6	4	2	0	1	.448	1	0	0	0	1
38 Anderson, Elliott	31.50	0-0	4	0	0	0/2	0	2.0	6	7	7	5	3	2	0	0	.500	0	1	0	0	0
34 Gahm, Joe	36.00	0-0	1	0	0	0/0	0	1.0	3	4	4	1	0	1	0	0	.600	0	2	0	0	1
26 Warner, Grant	54.00	0-0	1	0	0	0/0	0	0.1	2	2	2	2	0	0	0	0	.667	0	0	0	0	0
Totals	4.03	10-4	14	14	0	5/5	3	125.0	117	61	56	51	118	18	0	4	.245	7	7	0	4	7
Opponents	5.48	4-10	14	14	0	0/0	1	115.0	135	91	70	77	59	27	2	4	.300	15	12	2	12	2

PB - Team (4), Logan, B. 3, Rojas, M. 1, Opp (1). Pickoffs - Team (1), Herndon, C. 1, Opp (1). SBA/ATT - Herndon, C. (1-3), Logan, B. (1-3), Haecker, D. (2-3), Coker, C. (0-1), Watson, R. (1-1), Thompson, K. (0-1), Mize, C. (1-1), Lipscomb, C. (1-1), Rojas, M. (1-1).










2017 Auburn Baseball Games Summary for Auburn (as of Mar 08, 2017) (All games)



Score by innings Auburn Opponents	1 6 16	2 6 6	3 5 2	4 18 1	5 23 9	12	7 8 6 14 6 6	9 E 1 7	X 0 1	Total 91 61
C Non-C Hor Aw N D Nic vs L	d when Oversonference onference me game ray game eutral si ay game ght game	all ce ce es es te es es es	10-4 0-0 10-4 10-4 0-0 0-0 10-4				Afte Afte	er 6 lead tra er 7 lead tra er 8 lead tra	iling tied ding iling tied ding iling	8-2 1-2 1-0 8-1 1-1 1-1 10-2 0-1 0-0
1-R 2-R 5+R	ght start un game un game un game ra inning Shutou	es es es gs	9-2 2-2 2-0 4-1 0-1 5-0	!		Oni		home i home i	run runs	7-3 3-1 0-0 8-3
	g 0-2 rui 3-5 rui 6-9 rui	ns ns	1-0 3-2 4-2) !		Орі		home 2+ I	run HRs	1-1 1-0 4-1
 Opponer	. 10+ rui nt 0-2 rui		2-0 5-0					1 e 2+ er		3-3 3-0
	3-5 rui 6-9 rui . 10+ rui	ns ns	4-0 1-3 0-1) }				de 0 er 1 e 2+ er	error	2-3 2-1 6-0
		st st	2-0 3-3 6-0 4-4	;)			Out-hit by	t oppoi y oppoi lits are	nent	7-1 3-3 0-0
Record when team scor Runs 0 1 W-L 0-0 0-0	r es: 2 1-0	3 0-1	4 2-0)	5 1-1	6 1-1	7 1-1	8 1-0	9 1-0	10+ 2-0
Record when opponent Runs 0 1 W-L 5-0 0-0	scores 2 0-0	: 3 1-0	4 3-0)	5 0-0	6 0-0	7 0-1	8 1-1	9 0-1	10+ 0-1
Record when leading af Inn. 1 2 W-L 2-0 5-0	ter: 3 5-0	4 5-1	5 7-2	2	6 8-2	7 8-1	8 10-2			
Record when trailing aff Inn. 1 2 W-L 3-3 3-3	ter: 3 4-2	4 4-1	5 3-2	2	6 1-2	7 1-1	8 0-1			
Record when tied after: Inn. 1 2 W-L 5-1 2-1	3 1-2	4 1-2	5 0-0)	6 1-0	7 1-1	8 0-0			
Current winning streak: 1 Longest winning streak: 5 Longest losing streak: 2	į									

Home attendance : 37707 (14 dates avg = 2693) Away attendance : 0 (0 dates avg = 0) Total attendance: 37707 (14 dates avg = 2693)







LAST 10 GAMES



2017 Auburn Baseball Overall Statistics for Auburn (as of Mar 08, 2017) (Last 10 Games Sorted by Batting avg)



Record: 7-3 Home: 7-3 Away: 0-0 SEC: 0-0


Player	avg	gp-gs	ab	r	h	2b	3b	hr	rbi	tb	slg%	bb	hp	so	gdp	ob%	sf	sh	sb-att	ро	а	е	fld%
3 Anthony, Josh	.368	10-10	38	6	14	4	0	0	6	18	.474	6	0	4	2	.444	1	0	2-2	9	20	2	.935
41 Todd, Jonah	.368	10-10	38	7	14	1	1	0	9	17	.447	6	1	1	3	.457	1	0	1-1	30	0	0	1.000
19 McGuffin, Bowen	.318	7-7	22	7	7	2	0	0	3	9	.409	4	2	3	1	.464	0	0	1-2	11	2	0	1.000
20 Robert, Daniel	.306	10-10	36	9	11	3	0	1	11	17	.472	10	1	8	2	.468	0	0	1-1	54	5	1	.983
9 Jarvis, Luke	.286	9-9	35	10	10	2	0	1	5	15	.429	2	0	11	0	.316	1	0	3-3	9	24	2	.943
27 Ingram, Dylan	.267	9-9	30	8	8	2	0	1	7	13	.433	8	0	4	0	.410	1	0	0-0	10	0	0	1.000
25 Estes, Jay	.257	8-8	35	5	9	1	0	0	5	10	.286	2	0	5	0	.289	1	0	2-2	14	19	2	.943
1 Logan, Blake	.250	8-6	20	1	5	1	0	0	6	6	.300	1	1	1	1	.280	3	1	0-0	49	4	0	1.000
											·					•							
21 Rojas, Mike	.500	4-2	4	3	2	0	0	0	0	2	.500	3	0	1	1	.714	0	0	0-0	11	1	0	1.000
24 Davis, Conor	.400	7-3	10	3	4	1	0	0	1	5	.500	7	0	2	0	.647	0	0	0-1	11	0	0	1.000
35 Decker, Bo	.375	5-5	16	2	6	1	0	0	5	7	.438	0	2	3	0	.421	1	0	2-3	11	0	0	1.000
31 Gillikin, Sam	.286	5-3	14	3	4	0	0	0	2	4	.286	3	0	2	0	.412	0	0	0-0	2	0	0	1.000
17 Holland, Will	.154	5-5	13	2	2	0	0	1	4	5	.385	3	1	3	0	.316	2	0	1-1	7	6	0	1.000
6 Haecker, Damon	.143	3-2	7	2	1	1	0	0	1	2	.286	0	1	0	0	.250	0	0	0-0	28	1	0	1.000
2 Johnson, Jeremy	.000	4-1	2	1	0	0	0	0	0	0	.000	3	0	1	0	.600	0	0	0-0	3	0	0	1.000
15 Shaffer, J.J.	.000	7-0	1	2	0	0	0	0	0	0	.000	0	1	0	1	.500	0	0	1-2	3	0	0	1.000
Totals	.302	10	321	71	97	19	1	4	65	130	.405	58	10	49	11	.413	11	1	14-18	267	92	9	.976
Opponents	.251	10	343	49	86	11	0	4	48	109	.318	46	6	91	8	.347	3	4	4-7	246	104	14	.962

LOB - Team (84), Opp (86). DPs turned - Team (9), Opp (12). IBB - Team (0), Opp (1). Picked off - Decker, B. 1.

(Last 10 Games Sorted by Earned run avg)

Player	era	w-l	арр	gs	cg	sho	sv	ip	h	r	er	bb	so	2b	3b	hr	b/avg	wp	hp	bk	sfa	sha
7 Thompson, Keegan	0.00	2-0	2	2	0	0/2	0	15.0	2	0	0	3	11	1	0	0	.043	0	1	0	0	0
32 Mize, Casey	0.82	1-0	2	2	0	0/1	0	11.0	9	2	1	2	21	1	0	0	.205	0	0	0	0	0
18 Herndon, Corey	2.35	0-0	5	0	0	0/1	0	15.1	12	5	4	7	10	0	0	0	.231	1	0	0	2	0
49 Lipscomb, Cole	2.70	3-0	4	0	0	0/1	1	10.0	9	3	3	2	11	0	0	0	.225	0	0	0	0	1
13 Daniel, Davis	8.22	0-0	3	3	0	0/0	0	7.2	11	7	7	2	8	2	0	1	.314	0	2	0	0	0
37 Watson, Ryan	0.00	0-0	3	0	0	0/1	0	3.1	1	0	0	1	6	0	0	0	.091	0	0	0	0	0
12 Mitchell, Andrew	0.00	1-0	2	0	0	0/0	0	2.0	1	0	0	2	3	0	0	0	.143	0	0	0	0	0
20 Robert, Daniel	0.00	0-0	1	0	0	0/0	0	1.0	0	1	0	2	2	0	0	0	.000	0	0	0	1	1
22 Hillhouse, Trevor	0.00	0-0	1	0	0	0/0	0	0.1	1	0	0	1	1	0	0	0	.500	0	0	0	0	0
23 Coker, Calvin	1.42	0-0	5	0	0	0/1	0	6.1	3	1	1	3	6	1	0	0	.150	0	0	0	0	0
5 Camacho, Christian	3.60	0-1	2	1	0	0/0	0	5.0	4	2	2	2	2	0	0	1	.235	0	0	0	0	0
40 Klobosits, Gabe	9.82	0-0	3	1	0	0/0	0	3.2	9	4	4	3	3	1	0	1	.474	0	0	0	0	0
16 Malczewski, Welby	13.50	0-0	3	0	0	0/0	0	2.0	4	3	3	2	2	1	0	0	.400	3	0	0	0	0
28 Sprinkle, Daniel	18.00	0-2	3	1	0	0/0	0	4.0	9	8	8	6	3	1	0	1	.450	0	0	0	0	1
34 Gahm, Joe	36.00	0-0	1	0	0	0/0	0	1.0	3	4	4	1	0	1	0	0	.600	0	2	0	0	1
26 Warner, Grant	54.00	0-0	1	0	0	0/0	0	0.1	2	2	2	2	0	0	0	0	.667	0	0	0	0	0
38 Anderson, Elliott	63.00	0-0	3	0	0	0/1	0	1.0	6	7	7	5	2	2	0	0	.667	0	1	0	0	0
Totals	4.65	7-3	10	10	0	3/3	1	89.0	86	49	46	46	91	11	0	4	.251	4	6	0	3	4
Opponents	5.93	3-7	10	10	0	0/0	1	82.0	97	71	54	58	49	19	1	4	.302	11	10	2	11	1

PB - Team (4), Logan, B. 3, Rojas, M. 1, Opp (1). Pickoffs - Team (1), Herndon, C. 1, Opp (1). SBA/ATT - Herndon, C. (1-3), Logan, B. (1-3), Haecker, D. (2-2), Coker, C. (0-1), Watson, R. (1-1), Lipscomb, C. (1-1), Mize, C. (1-1), Rojas, M. (1-1).





LAST 5 GAMES



2017 Auburn Baseball Overall Statistics for Auburn (as of Mar 08, 2017) (Last 5 Games Sorted by Batting avg)



Record: 3-2 Home: 3-2 Away: 0-0 SEC: 0-0

Player	avg	gp-gs	ab	r	h	2b	3b	hr	rbi	tb	slg%	bb	hp	so	gdp	ob%	sf	sh	sb-att	ро	а	е	fld%
3 Anthony, Josh	.421	5-5	19	0	8	3	0	0	4	11	.579	3	0	2	1	.500	0	0	1-1	6	10	0	1.000
41 Todd, Jonah	.412	5-5	17	2	7	1	0	0	3	8	.471	5	0	0	0	.522	1	0	0-0	19	0	0	1.000
9 Jarvis, Luke	.350	5-5	20	6	7	1	0	1	4	11	.550	0	0	5	0	.333	1	0	2-2	7	10	1	.944
19 McGuffin, Bowen	.333	5-5	15	5	5	2	0	0	2	7	.467	4	0	2	1	.474	0	0	0-1	7	0	0	1.000
1 Logan, Blake	.300	4-3	10	1	3	1	0	0	4	4	.400	1	0	1	0	.333	1	1	0-0	26	2	0	1.000
27 Ingram, Dylan	.235	5-5	17	3	4	1	0	1	5	8	.471	4	0	3	0	.381	0	0	0-0	0	0	0	.000
20 Robert, Daniel	.235	5-5	17	3	4	2	0	0	3	6	.353	6	0	4	1	.435	0	0	0-0	29	3	1	.970
25 Estes, Jay	.176	4-4	17	1	3	0	0	0	2	3	.176	1	0	4	0	.222	0	0	2-2	2	8	2	.833
31 Gillikin, Sam	.429	3-1	7	1	3	0	0	0	1	3	.429	1	0	2	0	.500	0	0	0-0	0	0	0	.000
24 Davis, Conor	.333	5-1	6	2	2	1	0	0	0	3	.500	2	0	2	0	.500	0	0	0-0	7	0	0	1.000
17 Holland, Will	.000	2-2	5	1	0	0	0	0	0	0	.000	1	0	1	0	.167	0	0	0-0	3	2	0	1.000
6 Haecker, Damon	.000	2-1	4	1	0	0	0	0	0	0	.000	0	0	0	0	.000	0	0	0-0	13	0	0	1.000
21 Rojas, Mike	.000	1-1	2	1	0	0	0	0	0	0	.000	1	0	1	1	.333	0	0	0-0	4	0	0	1.000
2 Johnson, Jeremy	.000	3-1	2	1	0	0	0	0	0	0	.000	2	0	1	0	.500	0	0	0-0	2	0	0	1.000
35 Decker, Bo	.000	1-1	1	0	0	0	0	0	0	0	.000	0	0	0	0	.000	0	0	0-0	2	0	0	1.000
15 Shaffer, J.J.	.000	4-0	0	1	0	0	0	0	0	0	.000	0	0	0	0	.000	0	0	0-0	1	0	0	1.000
Totals	.289	5	159	29	46	12	0	2	28	64	.403	31	0	28	4	.399	3	1	5-6	132	41	5	.972
Opponents	.254	5	169	30	43	4	0	1	30	50	.296	24	4	43	3	.357	2	4	3-4	123	51	6	.967

LOB - Team (42), Opp (41). DPs turned - Team (3), Opp (5). IBB - Team (0), Opp (1).

(Last 5 Games Sorted by Earned run avg)

Player	era	w-l	app g	s	cg	sho	sv	ip	h	r	er	bb	so	2b	3b	hr	b/avg	wp	hp	bk	sfa	sha_
7 Thompson, Keegan	0.00	1-0	1	1	0	0/1	0	7.0	1	0	0	2	5	0	0	0	.045	0	0	0	0	0
32 Mize, Casey	1.50	0-0	1	1	0	0/0	0	6.0	5	2	1	1	9	1	0	0	.208	0	0	0	0	0
18 Herndon, Corey	4.00	0-0	2	0	0	0/0	0	9.0	8	4	4	1	5	0	0	0	.250	1	0	0	1	0
5 Camacho, Christian	4.50	0-1	1	1	0	0/0	0	4.0	3	2	2	1	2	0	0	1	.214	0	0	0	0	0
49 Lipscomb, Cole	5.79	2-0	2	0	0	0/0	0	4.2	7	3	3	2	6	0	0	0	.333	0	0	0	0	1
	-																					
37 Watson, Ryan	0.00	0-0	2	0	0	0/1	0	2.1	1	0	0	1	4	0	0	0	.125	0	0	0	0	0
23 Coker, Calvin	0.00	0-0	2	0	0	0/1	0	2.1	0	0	0	1	3	0	0	0	.000	0	0	0	0	0
20 Robert, Daniel	0.00	0-0	1	0	0	0/0	0	1.0	0	1	0	2	2	0	0	0	.000	0	0	0	1	1
13 Daniel, Davis	13.50	0-0	2	2	0	0/0	0	3.1	6	5	5	2	2	1	0	0	.375	0	1	0	0	0
16 Malczewski, Welby	13.50	0-0	2	0	0	0/0	0	1.1	3	2	2	1	2	0	0	0	.429	3	0	0	0	0
28 Sprinkle, Daniel	13.50	0-1	1	0	0	0/0	0	0.2	0	1	1	4	1	0	0	0	.000	0	0	0	0	1
38 Anderson, Elliott	36.00	0-0	2	0	0	0/1	0	1.0	4	4	4	3	2	1	0	0	.571	0	1	0	0	0
34 Gahm, Joe	36.00	0-0	1	0	0	0/0	0	1.0	3	4	4	1	0	1	0	0	.600	0	2	0	0	1
26 Warner, Grant	54.00	0-0	1	0	0	0/0	0	0.1	2	2	2	2	0	0	0	0	.667	0	0	0	0	0
Totals	5.73	3-2	5	5	0	1/1	0	44.0	43	30	28	24	43	4	0	1	.254	4	4	0	2	4
Opponents	5.71	2-3	5	5	0	0/0	0	41.0	46	29	26	31	28	12	0	2	.289	4	0	1	3	1

PB - Team (1), Logan, B. 1, Opp (1). SBA/ATT - Logan, B. (1-2), Herndon, C. (1-2), Rojas, M. (1-1), Lipscomb, C. (1-1), Watson, R. (1-1), Haecker, D. (1-1).







TV/RADIO ROSTER



1 BLAKE LOGAN



2 JEREMY JOHNSON



3 JOSH ANTHONY



5 CHRISTIAN CAMACHO



6 DAMON HAECKER



7 KEEGAN THOMPSON



8 KIRK MADDOX



g LUKE JARVIS



10 KEVIN DAVIS



12 ANDREW MITCHELL



13 DAVIS DANIEL



15 J.J. SHAFFER



16 WELBY MALCZEWSKI



17 WILL HOLLAND



18 COREY HERNDON



19 BOWEN MCGUFFIN



20 DANIEL ROBERT



21 MIKE ROJAS



22 TREVOR HILLHOUSE



23 CALVIN COKER




24 CONOR DAVIS



25 JAY ESTES



26 GRANT WARNER



27 DYLAN INGRAM



28 DANIEL SPRINKLE



31 SAM GILLIKIN



32 CASEY MIZE



34 JOE GAHM



35 BO DECKER



37 RYAN WATSON



38 ELLIOTT ANDERSON



40 GABE KLOBOSITS



41 JONAH TODD



49 COLE LIPSCOMB



30 BUTCH THOMPSON



14 BRAD BOHANNON



11 DOUG SISSON



42 GREG DRYE

26