# WORTH ALABAMA

14 NCAA TOURNAMENTS // 6 CONFERENCE CHAMPIONSHIPS // 2 NATIONAL CHAMPIONSHIPS

NO	/EMBER	
10		L • 49-75
13	at Virgin Islands	W • 99-47
19	vs Manhattan	L • 51-55
20	vs Iona	L • 65-81
23	OAKWOOD	W • 105-50
28	at Alabama State	W • 81-69
	EMBER	
1	MISSISSIPPI VALLEY ST	W • 72-58
5	CARVER	W • 103-40
8	ALABAMA A&M	W • 56-45
14	at Auburn	8 PM
18	SOUTHEASTERN BAPTIST	2 PM
22	at Central Florida	6 PM
28	at Gonzaga	TBA
	IUARY	
4	at Lipscomb*	7 PM
8	JACKSONVILLE STATE*	8 PM
11	EASTERN KENTUCKY*	6 PM
15		3:30 PM
18	at Bellarmine*	6 PM
22		3:30 PM
27	at Liberty*	6 PM
29		4 PM
	RUARY JACKSONVILLE*	8 PM
3 5	NORTH FLORIDA*	3:30 PM
9	at FGCU*	6:30 PM
12		3:30 PM
16		6:30 PM
19		3:30 PM
23		6 PM
26		1 PM
MAF		
AS	SUN Tournament (Higher Se	ed Hosts)
1	First Round	TBA
3	Quarter-Finals	TBA

#### **MEDIA RELATIONS CONTACTS:**

\* ASUN game | All Times Central

#### NORTH ALABAMA

Semi-Finals

Championship Game

Shane Herrmann (msherrmann@una.edu) (256) 765-4895 (office) • (256) 483-2604 (cell)

#### **AUBURN**

5

8

Marlene Navor (mnavor@auburn.edu)
(334) 844-9800 (office) • (334) 750-2381 (cell)

Tuesday, December 14 • Auburn, Ala. • Auburn Arena • 8 PM

**NORTH ALABAMA** 

LIONS 6-3 Overall 0-0 ASUN



- 7

AUBURN TIGERS

8-1 Overall 0-0 SEC

#### **OPENING TIP**

The men's game tonight between North Alabama and Auburn will represent the fourth regular-season meeting between the two basketball programs. UNA is 0-3

• in the all-time series that was first played in 1959. The Tigers also posted an 82-61 home win during the 2015-16 season in a game that was an exhibition contest for the Lions and an official game for Auburn.

The No. 18 Tigers will represent the second ranked opponent UNA has faced since making the jump to Division I in the 2018-19 season. The Lions lost a 96-51 decision at seventh-ranked Gonzaga during their first year of Division I play.

At 80.6 percent on the year, the UNA men are leading the ASUN Conference in free throw shooting percentage. The Lions have connected on 104-of-129 shots from the foul line. Jamari Blackmon leads all players in the league at 92.9 percent

(26-of-28). That average would be 13th-best nationally.

North Alabama is a fourth-year member of the ASUN Conference. Following the transition to the NCAA Division I level, the Lions hired Tony Pujol to lead the men's basketball program, who posted a 10-22 record in his debut season before going 13-17 the following year. Last season, the Lions went 13-11 for their first winning

#### PROBABLE STARTERS



**TBA** 

**TBA** 









Jamari	Payton	Damian	Isaac	C.J.	
Blackmon	Youngblood	Forrest	Chatman	Brim	
6-1 • Jr. • G	6-5 • Sr. • F	6-10 • So. • F	6-6 • Jr. • F	5-9 • Sr. • G	
RPG2.6 FG%33.8 FT%92.9 AST27 BLK3	PPG9.0 RPG3.7 FG%49.2 FT%66.7 AST4 BLK1 MIN19.3	RPG 5.9 FG% 38.1 FT% 91.7 AST 3 BLK 7	RPG	RPG	

#### **INSIDE THE NUMBERS:**





75.7	POINTS Per game	84.2
41.4	FG%	45.4
34.9	3P FG%	34.6
80.6	FT%	72.8
38.8	REBOUNDS Per game	39.0
13.9	ASSISTS Per game	16.7
9.1	STEALS Per game	10.8
4.8	BLOCKS Per game	7.1
13.3	TURNOVERS Per game	10.4

#### **GAME COVERAGE:**

LIVE STATS SOCIAL MEDIA

http://statb.us/b/371344

Twitter:

@UNA\_Basketball

@UNAAthletics

@UNA\_Athletics



**VIDEO** 

https://www.espn.com/watch/player/\_/id/31bbf044-6151-4845-bfb1-26a4c2cf1f-ca#bucketId=1

25711 **+** 



EJF

**RADIO** WLX 98.3/103.5



Facebook



@NorthAlabamaMBB @UNAathletics

#### NORTH ALABAMA MEN'S BASKETBALL QUICK FACTS

#### **GENERAL**

School	University of North Alabama
Location	Florence, Alabama
Founded	1830
Enrollment	8,827
Nickname	Lions
School Colors	Purple and Gold
Facility (Capacity)	Flowers Hall (2,229)
Affiliation	NCAA Division I
Conference	ASUN
President	Dr. Kenneth Kitts
alma mater	Appalachian State (1985)
Athletic Director	Josh Looney
alma mater	Washburn (1995)
Ticket Manager	Janae Lyde
	(256) 765-5466

#### **HISTORY**

First Year of Basketball	1932
All-Time Record	1,129-934
Years in NCAA Tournament	14
1977, 1979, 1980, 1981, 1984,	1988, 1991
1994, 1995, 1996, 2006, 2008,	2013, 2014
NCAA Division II National Titles	2
	1979, 1991
Conference Titles	6

### 1977, 1981, 1984, 1994, 1996, 2014

#### **TEAM INFORMATION**

Record in 2020-21	13-11
Conference Record/Finish	7-8
	5th in ASUN
Lettermen Returning	9
Lettermen Lost	6
Starters Returning	3
Starters Lost	2
Newcomers	5

### **2021-22 University of North Alabama**

#### **Men's Basketball Roster**

No.	Name	Pos.	Ht.	Wt.	Cl.	Hometown (Previous School)
0	Will Soucie	G	6-5	200	Fr.	Califon, New Jersey (Gill St. Bernard's)
1	Detalian Brown	G	6-3	195	Fr.	Chicago, Illinois (Combine Academy Prep)
2	Daniel Ortiz	G	6-0	180	Fr.	Shreveport, Louisiana (Calvary Baptist)
3	Jamari Blackmon	G	6-1	205	Jr.	Hoover, Alabama (Hoover HS)
4	Omar Figueroa	G	6-0	165	Fr.	Carolina, Puerto Rico (Orlando Christian Prep)
10	Sawyer Wright	C	6-8	210	Fr.	Tuscumbia, Alabama (Deshler HS)
11	C.J. Brim	G	5-9	170	Sr.	Tupelo, Mississippi (Pearl River CC)
12	Isaac Chatman	F	6-6	200	Jr.	Cordova, Alabama (NE Mississippi CC)
14	Payton Youngblood	F	6-5	200	Gr.	Birmingham, Alabama (Snead State CC)
23	Deraje Agbaosi	F	6-8	205	Fr.	Union, New Jersey (PHH Prep)
24	Aleksa Matic	G	6-4	210	Jr.	Belgrade, Serbia (Sportksa Gimnazija)
33	Damian Forrest	F	6-10	220	So.	Fort Collins, Colorado (Cleveland State CC)
34	Dallas Howell	F	6-7	210	Fr.	Coffee Springs, Alabama (Enterprise HS)
35	Pape Cisse	F	6-10	195	Fr.	Dakar, Senegal (Central Pointe Christian Academy)

#### Coaches/Staff

Head Coach: Tony Pujol (4th Season)

Assistant Coach: Willie Watson Assistant Coach: Tom Berryman Assistant Coach: Ahmad Smith

Director of Basketball Operations: Brandt Danals

Video Coordinator: Ben Singletary

Director of Player Development: Carter Heston

Men's Basketball Director of Sports Performance: Ryan McTavish

Athletic Trainer: Cody Partin

#### **Pronunciation Guide**

Will Soucie - Soo-See

Omar Figueroa - Fig-er-oh-a

Deraje Agbaosi - Der-Rah-je Ag-Bow-See

Aleksa Matic - Alexa Mah-titch

Pape Cissee - Pop See-Say

Tony Pujol - Poo Hole

#### **Managers**

Ty Bragwell
Chase Hawkins
Pierce Miles
Cainon Moore
Jay Olivis
Jalen Patton

#### **QUICK HITS:**

#### **AUBURN LEADS ALL-TIME SERIES**

The game tonight against Auburn will represent only the fourth regular-serason meeting between the two men's basketball programs. The two teams played three straight seasons from 1959-61 with the Tigers posting three wins by an average score of 92-66. UNA and Auburn did play in 2015 in a game that was an official game for the Tigers and an exhibition for the Lions. Auburn recorded an 82-61 victory.

Previous regular-season games vs. Auburn:

1958-59	L • 78-104
1959-60	L•69-95
1960-61	L • 50-76

### LAST TIME VS. AUBURN (1-3-15 in exhibition play)

A deeper lineup and taller roster proved to the difference as Auburn pulled away in the second half for an 82-61 win over UNA. The Tigers extended a 32-30 lead at the half by outscoring UNA 50-31 over the final 20 minutes. The Lions led the majority of the opening 20 minutes, holding a nine-point edge on two different occasions. A basket by Brandon Herman gave UNA a 19-10 advantage with 10:18 left in the half. After Auburn tied the game at 20-20, the Lions regained the lead on a dunk by Marcus Landry at the 6:36 mark. The Tigers responded with a 3-point basket on the next possession to take the lead for the first time. A tip-in by Landry and a free throw by Auburn's Cinmeon Bowers tied the game at 24-24 and the Tigers outscored UNA 8-6 down the stretch. Auburn scored the first four points of the second half before a 3-point basket by Nathan Spehr made the score 36-33 with 18:07 left. UNA would get no closer. The Tigers shot 58.3 percent from the floor in the second half to pull away. UNA was led by Spehr, who connected on a trio of 3-pointers and finished with 17 points. Landry also reached double figures with 12 points.

#### LIONS GOOD ON THE GLASS

Aside from free throw shooting, the UNA men's basketball team is also leading the ASUN in rebounding. The Lions are averaging a league-high 38.8 rebounds per game. The team's 13.1 offensive boards per contest is also tops in the conference. UNA is getting the opportunity to grab rebounds in part because it also leads the ASUN in opponents field goal percentage at 36.1 percent.

### **Auburn University**

0 - K.D. Johnson	G	6-0	204	So.	Atlanta, Ga.
1 - Wendell Green Jr.	G	5-11	175	So.	Detroit, Mich.
2 - Jaylin Williams	F	6-8	230	Jr.	Nahunta, Ga.
5 - Chris Moore	F	6-6	240	So.	West Memphis, Ark.
10 - Jabari Smith	F	6-10	220	Fr.	Fayetteville, Ga.
12 - Zep Jasper	G	6-1	185	Sr.	Augusta, Ga.
13 - Walker Kessler	F/C	7-1	245	So.	Newnan, Ga.
14 - Preston Cook	G	6-4	205	Sr.	Auburn, Ala.
20 - Carter Sobera	G	6-5	187	So.	Birmingham, Ala.
21 - Ty Cressman	F	6-7	244	Jr.	Greensboro, N.C.
22 - Allen Flanigan	G	6-6	215	Jr.	Little Rock, Ark.
23 - Babatunde Akingbola	C	6-10	245	Jr.	Ogun, Nigeria
24 - Lior Berman	G	6-4	215	Jr.	Birmingham, Ala.
25 - Chandler Leopard	G	6-3	195	Jr.	Athens, Ala.
31 - Michael Whitmore	G	5-10	160	So.	Dunwoody, Ga.
33 - Chase Maasdorp	G	6-0	175	Sr.	Lakewood Ranch, Fla.
35 - Devan Cambridge	G	6-6	215	Jr.	Nashville, Tenn.
44 - Dylan Cardwell	C	6-11	250	So.	Augusta, Ga.

Head Coach: Bruce Pearl

Assistant Coaches: Ira Bowman • Wes Flanigan • Steven Pearl
Director of Operations: Chad Prewett
Director of Player Development: Marquis Daniels
Video Coordinator: Ian Borders
Strength & Conditioning Coach: Damon Davis
Graduate Assistants: KT Harrell • Maddux Jeffreys

#### UNA VS. THE SOUTHEASTERN CONFERENCE

Of the 14 current teams in the Southeastern Conference, the North Alabama men's basketball team has faced seven members. The Lions are 0-17 all-time against the league, with 16 matchups coming when UNA was an NCAA Division II member. The last time North Alabama played an SEC team was during the 2019-20 campaign when South Carolina posted a 77-55 home win. Prior to that, the Lions lost a 98-58 decision at Missouri in the 2010-11 campaign.

	UNA vs. the SEC	l
Opponent	UNA record	Last meeting
Alabama	0-3	1952
Auburn	0-3	1961
Vanderbilt	0-2	1982
Ole Miss	0-4	1962
Mississippi State	0-3	2009
Missouri	0-1	2011
South Carolina	0-1	2019

#### **QUICK HITS:**

#### LAST TIME OUT

UNA forced 18 turnovers and held Alabama A&M to 30.8 percent shooting in a 56-45 home victory. Neither team found much offensive consistency for the game as UNA connected on just 16-of-59 shots from the floor. The Lions opened the game on an 11-4 run and led by as many as 10 points late in the first half. A 3-point basket by Daniel Ortiz gave the home team a 25-15 lead with 2:57 left in the opening period. The Bulldogs responded with four straight points before a jumper by Ortiz in the final minute gave UNA a 27-19 lead at the break. Baskets by Isaac Chatman and Damian Forrest early in the second half extended the lead to 31-19. The Lions, however, could never pull away. The Bulldogs used an 11-2 run to close the gap to 33-30 midway through the second half. After the two teams traded jumpers, the Lions hit four straight free throws before a 3-pointer by Omar Figueroa pushed the lead to 42-32 at the 8:23 mark. A&M would get no closer than six the rest of the way. Ortiz finished with 12 points to lead UNA. Forrest and C.J. Brim added eight points each. Jamari Blackmon added seven points and also recorded two steals to move into the program's Top-10 in the category.

#### TRANSFER PORTAL TAKES TOLL

The transfer portal took a toll on the UNA men's roster from last season. Fresh off a 13-11 campaign and an appearance in the 2021 ASUN Championship game, the Lions lost leading scorer Mervin James and leading rebounder Manny Littles to other schools. Also transferring away from UNA were James Anderson and Jonathan Breeland. Head coach Tony Pujol responded with the addition of five newcomers to the 2021-22 roster.

#### **CENTURY MARK**

North Alabama's 103-40 win over Carver on Dec. 5 marked the 121st time since 1931 the Lions have eclipsed the century mark and third time since making the jump to NCAA Division I play. In five different seasons, (1961-62, 1970-71, 1986-87, 1989-90 & 1990-91) the Lions have reached the century mark six times in the same year. During the 1990-91 national championship season the team reached 100 points eight times, including a stretch of three straight games. The UNA record for most 100-point games is the 1970-71 campaign when the Lions reached the century mark nine times. North Alabama has two 100-point games this season.



#### YES, WE HAVE A LIVE LION

One of the biggest attractions to the UNA campus is the school's live mascot lions. Leo III lives in the 12,764-square-foot George H. Carroll secure lion habitat on campus beside the President's Home. A lion has been UNA's mascot for nearly 40 years, since the original Leo was adopted by the UNA family in 1974. UNA remains the only campus in the country to house a live lion. Leo II was introduced to the nation in 1997 when voted second best mascot by Sports Illustrated. In 2002, newborn siblings Leo III and Una were brought to campus. Una passed away in June of 2020 after a brief illness. Throughout the years, the Lions have seen hundreds of visitors weekly and made appearances on the sidelines of home football games, the annual Homecoming parade and other special events.

Take a real-time look at UNA's live lion mascot 'Leo' on the university's Lion Cam feed:

#### www.LeoAndUna.com

#### ASUN...NOT 'ATLANTIC SUN'

When referring to our athletic conference, please use "ASUN Conference" or "ASUN" and refrain from using "Atlantic Sun Conference". The conference underwent a rebranding campaign in April of 2016 which dropped the usage of "Atlantic Sun." in all references.

**YRS** 

### JAMARI BLACKMON MOVING UP IN UNA RECORD BOOKS



Jamari Blackmon passed 1,000 career points. The junior from Hoover, Ala., became the 27th UNA player in program history to reach the milestone, including the first to do it at the Division I level. He enters tonight's game at Auburn in 15th place with 1,169 career points. He trails No. 14 Tommy Ledbetter (1969-71) by 10 points. He is also in fifth place all-time at UNA with 188 career made three-pointers and 10th place with 118 career steals.

#### **UNA Men 1,000 Point Club**

FG

FT

G

PTS

Career Made 3-Point B	gekete	1 2 3 4 5	Otis Boddie Dabbs Earnest Steve Martin Buck Williams Larry Smith	1,963 1,840 1,571 1,480 1,477	760 672 596 542 572	442 496 295 137 333	107 104 104 109 89	1977-80 1959-62 1986-90 1986-89 1968-71
1 - Wes Long 2 - Buck Williams 3 - Quinn Beckwith 4 - Nathan Spehr 5 - Jamari Blackmon 6 - Milton Nance 7 - Jeff Hodge 8 - DD Smith 9 - Casey Holt 10 - Allen Williams	247 238 205 203 <b>188</b> 170 168 140 133 128	6 7 8 9 10 11 12 13 14 <b>15</b>	Sam Hardy Doug Key Nathan Spehr Ricky Johnson Casey Holt Don Faint Greg Tyon Don Shotts Tommy Ledbetter Jamari Blackmon	1,326 1,254 1,243 1,237 1,220 1,212 1,203 1,185 1,179 1,169	545 498 384 500 445 455 488 456 459 <b>353</b>	236 258 272 235 185 302 227 273 261 <b>275</b>	90 82 118 112 123 91 117 87 69 <b>95</b>	1950-53 1962-65 2012-15 1989-92 2003-08 1968-71 1981-84 1953-56 1969-71 <b>2018-22</b>
Career Steals  1 - Albert Owens 2 - Tamp Harris 3 - Casey Willis 4 - Sherra Whetstone 5 - Steve Martin 6 - Allen Williams 7 - Mitch Gholston 8 - Casey Holt 9 - Kenny Johnson	182 177 165 151 130 130 119 119	16 17 18 19 20 21 22 23 24 25	Tamp Harris Gerald Lavender Kenny Johnson Richard Hartry Wimp Sanderson Albert Owens Jeff Hodge Don Heidorn Thomas Fraise Joe Edwards	1,147 1,140 1,135 1,083 1,065 1,047 1,042 1,040 1,038 1,034	427 471 400 469 419 408 322 431 392 367	274 198 248 144 227 231 222 178 173 300	114 118 93 88 72 116 114 72 63 84	1984-87 1977-80 2007-09 1974-77 1957-59 1979-82 2015-18 1958-60 2007-09 1960-63
<ul><li>10 - Jamari Blackmon</li><li>11 - Rashaun Claiborne</li></ul>	<b>118</b> 116	26 27	Milton Nance Wes Long	1,020 1,002	317 319	216 117	56 117	2006-07 2011-14

**Player** 

#### **QUICK HITS:**

### LIONS NINTH IN ASUN COACHES, MEDIA PRESEASON POLLS

The North Alabama men were picked to finish ninth in both the ASUN coaches and media preseason polls. As a team, UNA received 49 points in the preseason coaches poll and 174 points in the media poll. Defending champion Liberty and ASUN newcomer Eastern Kentucky were 1-2 in both polls. In the coaches poll, Jacksonville State, Bellarmine and Lipscomb rounded out the Top 5, followed by FGCU, North Florida and Stetson in sports 6-8. After the Lions, Jacksonville, Kennesaw State and Central Arkansas rounded out the predicted order of finish. In the media poll, Bellarmine and Lipscomb tied for third with 284 points each. JSU, North Florida, FGCU and Stetson occupied spots 5-8 while Jacksonville, UCA and Kennesaw State were 10-12

#### **ASUN ADDS NEW MEMBERS FOR 2021-22**

On Friday, January 29, The ASUN Conference announced the additions of the University of Central Arkansas, Eastern Kentucky University and Jacksonville State University into the league after a unanimous vote by the ASUN Presidents' Council. With the introduction of the three universities, FCS Scholarship Football becomes the 20th sport sponsored by the ASUN Conference. The addition gives the conference 12 full-time members. The league has also announced the addition of Austin Peay, beginning in the 2022-23 season.

### LIONS WEAR 'THE SHOALS' JERSEYS FOR SELECT GAMES

The UNA men's basketball team will be wearing alternate jerseys featuring 'The Shoals' across the front during selected home games this season. The name represents the quad-cities area in Northwest Alabama and is intended to be a tribute to the supporting cities of Florence, Muscle Shoals, Tuscumbia and Sheffield. The Adidas uniforms are light gray with a purple script and jersey number. The ASUN and Adidas logos are also found in the top corners. The Lions debuted the jerseys this year on Dec. 1 against Mississippi Valley State, and will also sport the jerseys on December 18 against Southeastern Baptist and on January 8 against Jacksonville State.



#### CONFERENCE

ATLANTA, Ga. - Liberty is favored to capture the 2021-22 ASUN title after being selected to the top spot in both the Coaches & Media Polls. The Flames secured a total of 39 first-place votes combined between the two polls while Bellarmine, Eastern Kentucky and North Florida also received first-place nods.

Liberty's Darius McGhee was named the unanimous Preseason Player of the Year after being tabbed the 2021 ASUN Player of the Year and Tournament MVP following his junior season. The Roxboro, N.C., native averaged 15.5 points, 4.4 rebounds and 2.1 assists last season as he helped lead the Flames to their third league title. Kevin Samuel, the Preseason Defensive Player of the Year, is an FGCU transfer from TCU where he led the Big 12 with 1.7 blocks per game last season. His 7.7 rebounds per contest were third-best in the conference and he led the Horned Frogs with a 62.5 field goal percentage.

#### **PRESEASON COACHES POLL**

<u>Place</u>	Team (1st-Place Votes)	Points
1.	Liberty (9)	141
2.	Eastern Kentucky (1)	126
3.	Jacksonville State	103
4.	Bellarmine (1)	97
5.	Lipscomb	89
6.	FGCU	88
7.	North Florida (1)	82
8.	Stetson	67
9.	North Alabama	49
10.	Jacksonville	40
11.	Kennesaw State	37
12.	Central Arkansas	17

#### PRESEASON MEDIA POLL

	I KESEKSON MEDIK	
<u>Place</u>	Team (1st-Place Votes)	<u>Points</u>
1.	Liberty (30)	376
2.	Eastern Kentucky (2)	288
3.	Bellarmine	284
3.	Lipscomb	284
5.	Jacksonville State	240
6.	North Florida	230
7.	FGCU	200
8.	Stetson	176
9.	North Alabama	174
10.	Jacksonville	94
11.	Central Arkansas	80
12.	Kennesaw State	70

#### PRESEASON ALL-CONFERENCE TEAM

\*Darius McGhee, Liberty, Sr., G

\*Ahsan Asadullah, Lipscomb, Jr., C

Dylan Penn, Bellarmine, Sr., G

Braxton Beverly, Eastern Kentucky, Sr., G

Jomaru Brown, Eastern Kentucky, Jr., G

Kevin Samuel, FGCU, Sr., C

Kevion Nolan, Jacksonville, Jr., G

Darian Adams, Jacksonville State, Sr., G

Carter Hendricksen, North Florida, Jr., F

Rob Perry, Stetson, Jr., G

\* - denotes unanimous selection to the preseason team

#### **QUICK HITS:**

#### ASUN TEAMS IN MID-MAJOR RANKINGS

The ASUN Conference is represented in the CollegeInsider. com Mid-Major Top 25 Preseason Poll. Liberty is No. 22, while FGCU is also receiving votes. Other UNA opponents can also be found among the list, including No. 1 Gonzaga and No. 5 Iona. Manhattan is also receiving votes in the poll. The Mid-Major Poll is in its 12th year of existence and is made up of teams from the following conferences: America East, ASUN, Big Sky, Big South, Big West, Colonial, Horizon, Independents, Ivy, Metro Atlantic, Mid-American, Mid-Eastern, Missouri Valley, Northeast, OVC, Patriot, Southern, Southland, Southwestern, Summit, Sun Belt, West Coast and Western Athletic.

#### UNA HAS WON SEVEN NATIONAL TITLES

North Alabama has won seven total NCAA Division II National Championships. UNA won men's basketball national titles in 1979 and 1991, football in 1993, 1994 and 1995, women's volleyball in 2003 and women's softball in 2016. UNA is one of just four schools in NCAA history on all levels to have won at least two National Championships in football and men's basketball. The others are Florida, Michigan State and Wisconsin-Whitewater. UNA was the first school to do it and is still the only Division II school to accomplish it.

#### LIONS ON THE RADIO/TV

University of North Alabama men's and women's home and selected road basketball games will feature a local radio broadcast on 98.3 and 103.5 WLX. Pre-game starts on-air 20 minutes before tip-off with full coverage immediately following for double-headers. Play-by-play action is called by Bryan Neece of the UNA Lion Sports Network. All UNA home games this season will also be streamed on the ESPN networks. Games will be broadcast on either the ESPN3 or ESPN+ platforms. Play-by-play is called by Benjamin Ray with color commentary by Matthew Daniels.

#### **UP NEXT**

Following the game tonight at Auburn, UNA will return home to host Southeastern Baptist on Dec. 18. Tip-off is set for 2 p.m. at Flowers Hall. The Lions will then close out the non-conference portion of their schedule with road trips to face Central Florida (Dec. 22) and Gonzaga (Dec. 28).





#### **COLLEGEINSIDER**

#### Men's Mid-Major Top 25 Poll

Rank	Team (First-place vote	s)	record	points	Conference	
1	Gonzaga (29)	7-2	773	West Coast		
2	San Francisco (2)	9-0	731	West Coa	ıst	
3	BYU	7-1	688	West Coa	ıst	
4	Loyola Chicago	7-2	647	Missouri	Valley	
5	Iona	8-2	587	Metro Atl	antic	
6	Weber State	8-0	570	Big Sky		
7	Belmont	7-3	567	Ohio Vall	еу	
8	Saint Mary's	8-2	548	West Coa	ıst	
9	South Dakota State	8-2	474	Summit		
10	Oakland	7-2	446	Horizon		
11	Chattanooga	7-1	428	Southern		
12	Ohio	6-2	421	Mid-Ame	rican	
13	Drake	5-3	352	Missouri	Valley	
14	Utah Valley	7-1	298	Western.	Athletic	
15	New Mexico State	6-2	280	Western.	Athletic	
16	Toledo	6-2	275	Mid-Ame	rican	
17	Furman	6-2	231	Southern		
18	UC Irvine	5-1	227	Big West		
19	UCSB	5-2	201	Big West		
20	Murray State	7-1	168	Ohio Vall	еу	
21	Monnouth	7-1	167	Metro Atl	antic	
22	Liberty	4-3	152	ASUN		
23	Norfolk State	9-2	106	MEAC		
24	Buffalo	4-3	101	Mid-Ame	rican	
25	Grand Canyon	8-1	68	Western.	Athletic	

OTHERS RECEIVING VOTES: Santa Clara 64, Navy 62, Georgia State 53, Vermont 42, Cleveland State 31, Missouri State 29, Texas A&M Corpus Christi 29, Campbell 25, Cornell 22, James Madison 22, Loyola Marymount 18, Yale 18, Western Illinois 16, Oral Roberts 14, Wofford 14, Wagner 13, South Alabama 12, Kent State 11, Delaware 10, FGCU 9, Southern Utah 8, Coastal Carolina 7, UC San Diego 7, Winthrop 7, Miami OH 6, UNCG 5, Colgate 4, ETSU 3, Stephen F. Austin 3, Princeton 2, Boston University 1, Manhattan 1, Umass Lowell 1.

### UNA MEN BY THE NUMBERS...

<b>UNA MEN'S TEAM 2021</b>	-22	UNA'S RECORD THIS YEAR WHEN				
OVERALL RECORD:	6-3	<b>SCORING:</b>				
ASUN RECORD	0-0	100 OR MORE POINTS	2-0			
NON-CONFERENCE	6-3	90-99 POINTS	1-0			
AT FLOWERS HALL	4-0	80-89 POINTS	1-0			
ROAD GAMES	2-1	70-79 POINTS	1-0			
NEUTRAL	0-2	LESS THAN 70 POINTS	1-3			
ACTIVE WINNING STRE	AKS	GIVING UP				
OVERALL	5	100 OR MORE POINTS	0-0			
ASUN GAMES	0	90-100 POINTS	0-0			
AT FLOWERS HALL	5	80-90 POINTS	0-1			
ROAD GAMES	2	70-80 POINTS	0-1			
NEUTRAL	0	60-70 POINTS	1-0			
		LESS THAN 60 POINTS	5-1			
LIONS RECORD BY MO	NTH					
NOVEMBER	3-3	SHOOTING FROM THE FL	OOR			
DECEMBER	3-0	50% OR BETTER	3-0			
		40% - 49%	2-0			
WINNING AT THE HALF	6-1	30% - 39%	0-3			
TRAILING AT THE HALF	0-2	29% OR LOWER	1-0			
TIED AT THE HALF	0-0					
		SHOOTING FROM 3-PT RA	NGE			
		50% OR BETTER	1-0			
		40% - 49%	3-0			
		30% - 39%	1_1			

NUMBER OF TIMES A CURRENTUNAPLAYER HAS							
SCORED 20+ POINTS	2						
Daniel Ortiz	2						
SCORED 10+ POINTS	27						
Daniel Ortiz	6						
Jamari Blackmon	5						
Payton Youngblood	4						
C.J. Brim	4						
Dallas Howell	2						
Will Soucie	2						
Detalian Brown	1						
Isaac Chatman	1						
Omar Figueroa	1						
Pape Cisse	1						
HAD 5+ ASSISTS	4						
Jamari Blackmon	1						
C.J. Brim	1						
Daniel Ortiz	1						
Will Soucie	1						





1-2

29% OR LOWER



### **UNA HEAD COACH Tony Pujol**

Overall Record: 42-53 Record at UNA: 42-53

Tony Pujol in in his fourth season as men's basketball head coach at North Alabama. The former assistant coach at the University of Wyoming was hired at UNA on April 2, 2018, and has more than 16 years of collegiate coaching experience.

Pujol has led North Alabama through its transition to NCAA Division I basketball. Since making the move, which included membership in the ASUN Conference at the start of the 2018-19 season, UNA has improved its record each year. The Lions posted a 10-22 record during their first Division I season, earning a No. 6 seed in the ASUN Tournament with a 7-9 league record after being picked to finish last in the preseason coaches' poll. Pujol followed with a three-win improvement in the second year and a No. 5 seed in the conference tourney.

In the 2020-21 campaign, North Alabama secured its first winning record at the Division I level, posting a 13-10 mark that included a postseason run. After earning a No. 5 seed, UNA won consecutive ASUN tournament games, knocking off North Florida 68-60 and FGCU 96-81 to earn a spot in the championship against top-seeded Liberty. The Lions held a late lead before falling 79-75.

UNA secured the program's first-ever Division I victory in 2018 with a 72-59 home win over Blue Mountain on Nov. 10.. On Jan. 8, FGCU became the first Division I opponent to fall. The 61-56 home victory also represented the Lions' first-ever win in ASUN play.

Pujol also served as an assistant coach at Appalachian State, Virginia Commonwealth and Alabama before taking a position at Wyoming in 2016. He became just the seventh head coach in the 88-year history of the UNA's men's basketball program.

He helped lead Wyoming to a 20-13 record in 2017-18. In 2016-17, Pujol helped lead the Cowboys to the College Basketball Invitational Championship. The Cowboys finished the season 23-15 overall with a 19-3 home record and set a school and MW record with 369 3-pointers.

Pujol coached collegiately at Alabama for 5 seasons from 2010-2014 under head coach Anthony Grant. He helped the Crimson Tide compile a 99-71 record, including three straight 20-win seasons for the first time since 1990-92. Alabama earned two NIT bids and one NCAA bid from 2011-13 and finished runner-up in the NIT in 2011. That team featured one of the toughest defenses in the nation, as Alabama surrendered only 59.4 points per game, the eighth-best average in the nation.

On the recruiting trail, he helped the Tide land a 2011 recruiting class that ranked as the fifth best in the nation with four prospects ranked in the top 100 nationally.

Previously, Pujol served under Grant at VCU from 2006-09. The staff guided the Rams to a 76-25 record, including 45-9 in the CAA. The Rams won 3 conference regular-season titles and two tournament titles to play in the NCAA tournament twice and NIT once.

Pujol joined Grant's staff after two seasons at Appalachian State from 2004-06, where he helped the Mountaineers win the SoCon North Division in 2005. The team also earned the NCAA's Public Recognition Award based on the program's APR.

Prior to his collegiate career, Pujol was a high school coach in south Florida for 13 seasons, including nine at Northwest Christian Academy in Miami, where he posted a 250-46 record with state titles in 1999, 2003 and 2004.

He graduated from Sterling College in 1989 with a degree in business administration and was a standout in both basketball and baseball, earning all-conference honors on the diamond in his final three seasons.

Tony and his wife, Mayle, have three daughters, Kasey, Kristen and Mia.

#### 2021-22 MEN'S BASKETBALL STAFF

Assistant Coach **Ahmad Smith** 



Assistant Coach Willie Watson



Assistant Coach **Tom Berryman** 



Director of Basketball
Operations
Brandt Danals



Video Coordinator Ben Singletary



Director of Player Development Carter Heston



Director of Sports Performance Ryan McTavish



Athletic Trainer Cody Partin





#### 2021-22 North Ala. Men's Basketball Combined Team Statistics All games

Page 1/1 as of Dec 13, 2021

Game Records												
Record	Overall	Home	Away	Neutral								
ALL GAMES	6-3	4-0	2-1	0-2								
CONFERENCE	0-0	0-0	0-0	0-0								
NON-CONFERENCE	6-3	4-0	2-1	0-2								

Score by Periods											
Team	1st	2nd	ОТ	тот							
North Ala.	339	342	0	681							
Opponents	253	267	0	520							

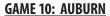
Tea	eam Box Score																					
Na	Player			Tota	Total 3-Point		F-Throw Rebounds															
NO.	riayei	GP-GS	MIN	AVG	FG-FGA	FG%	3FG-3FGA	3FG%	FT-FTA	FT%	OFF	DEF	TOT	AVG	PF	DQ	Α	то	BLK	STL	PTS	AVG
2	ORTIZ, Daniel	9-0	167:08	18.6	36-77	.468	18-32	.563	15-18	.833	6	21	27	3.0	9	0	16	10	3	12	105	11.7
3	BLACKMON, Jamari	9-9	225:50	25.1	24-71	.338	14-46	.304	26-28	.929	4	19	23	2.6	13	0	27	18	3	12	88	9.8
14	YOUNGBLOOD, Payton	9-9	173:56	19.3	29-59	.492	21-46	.457	2-3	.667	10	23	33	3.7	16	0	4	8	1	6	81	9.0
11	BRIM, C.J.	9-9	233:39	26.0	30-63	.476	7-19	.368	12-14	.857	4	25	29	3.2	15	0	25	14	0	12	79	8.8
12	CHATMAN, Isaac	9-9	194:45	21.6	23-43	.535	4-9	.444	6-8	.750	15	26	41	4.6	29	3	5	12	9	6	56	6.2
4	FIGUEROA, Omar	9-0	95:32	10.6	19-48	.396	6-20	.300	6-8	.750	6	10	16	1.8	8	0	7	7	1	4	50	5.6
34	HOWELL, Dallas	9-0	121:28	13.5	15-43	.349	13-38	.342	3-4	.750	10	22	32	3.6	13	0	8	10	10	1	46	5.1
1	BROWN, Detalian	8-0	161:24	20.2	12-59	.203	3-31	.097	12-14	.857	5	13	18	2.3	10	0	9	10	2	10	39	4.9
33	FORREST, Damian	9-9	149:35	16.6	16-42	.381	0-0	.000	11-12	.917	23	30	53	5.9	23	0	3	10	7	5	43	4.8
0	SOUCIE, Will	9-0	91:53	10.2	18-33	.545	2-7	.286	5-8	.625	14	9	23	2.6	14	0	11	4	1	6	43	4.8
35	MOMAR CISSE, Pape	9-0	105:33	11.7	17-30	.567	0-0	.000	3-6	.500	7	6	13	1.4	12	0	5	4	4	1	37	4.1
24	MATIC, Aleksa	4-0	28:20	7.1	2-7	.286	1-5	.200	0-0	.000	4	7	11	2.8	0	0	4	2	0	2	5	1.3
10	WRIGHT, Sawyer	5-0	21:11	4.2	2-5	.400	0-0	.000	1-2	.500	3	3	6	1.2	4	0	0	1	1	1	5	1.0
23	AGBAOSI, Deraje	4-0	29:47	7.4	1-9	.111	0-2	.000	2-4	.500	0	6	6	1.5	4	0	1	5	1	4	4	1.0
Tea	am										7	11	18					7				
Tot	tal	9	1800		244-589	.414	89-255	.349	104-129	.806	118	231	349	38.8	170	3	125	122	43	82	681	75.7
Op	ponents	9	1800		174-482	.361	41-137	.299	131-192	.682	103	226	329	36.6	128	2	70	183	35	65	520	57.8

#### **Team Statistics**

	UNA	OPF
Scoring	681	520
Points per game	75.7	57.8
Scoring margin	+17.9	-
Field goals-att	244-589	174-482
Field goal pct	.414	.361
3 point fg-att	89-255	41-137
3-point FG pct	.349	.299
3-pt FG made per game	9.9	4.6
Free throws-att	104-129	131-192
Free throw pct	.806	.682
F-Throws made per game	11.6	14.6
Rebounds	349	329
Rebounds per game	38.8	36.6
Rebounding margin	+2.2	-
Assists	125	70
Assists per game	13.9	7.8
Turnovers	122	183
Turnovers per game	13.6	20.3
Turnover margin	+6.8	-
Assist/turnover ratio	1.0	0.4
Steals	82	65
Steals per game	9.1	7.2
Blocks	43	35
Blocks per game	4.8	3.9
Winning streak	5	-
Home win streak	4	-
Attendance	1893	7121
Home games-Avg/Game	4-473	3-2374
Neutral site-Avg/Game		2-343

#### **Team Results**

Date	Opponent	Score	Att.	
11/10/2021	at Mississippi St.	L	49-75	6671
11/13/2021	at Virgin Islands	W	99-47	0
11/19/2021	vs Manhattan	L	51-55	287
11/20/2021	vs Iona	L	65-81	398
11/23/2021	Oakwood	W	105-50	488
11/28/2021	at Alabama St.	W	81-69	450
12/01/2021	Mississippi Val.	W	72-58	543
12/05/2021	Carver W		103-40	229
12/08/2021	Alabama A&M	W	56-45	633





#### 2021-22 North Ala. Men's Basketball Season Schedule/Results & Leaders All games

Page 1/1 as of Dec 13, 2021

#### **Game Records**

Record	Overall	Home	Away	Neutral
ALL GAMES	6-3	4-0	2-1	0-2
CONFERENCE	0-0	0-0	0-0	0-0
NON-CONFERENCE	6-3	4-0	2-1	0-2

#### **Team Results**

reum resures										
Date	Opponent			Att.	High Points	High Rebounds				
11/10/2021	at Mississippi St.	L	49-75	6671	(14) BLACKMON, Jamari	(6) CHATMAN, Isaac				
11/13/2021	at Virgin Islands	W	99-47	0	(20) ORTIZ, Daniel	(8) HOWELL, Dallas				
11/19/2021	vs Manhattan	L	51-55	287	(13) BLACKMON, Jamari	(9) YOUNGBLOOD, Payton				
11/20/2021	vs Iona	L	65-81	398	(11) BLACKMON, Jamari	(8) FORREST, Damian				
					(11) ORTIZ, Daniel					
11/23/2021	Oakwood	W	105-50	488	(15) YOUNGBLOOD, Payton	(8) FORREST, Damian				
11/28/2021	at Alabama St.	W	81-69	450	(15) HOWELL, Dallas	(9) CHATMAN, Isaac				
					(15) ORTIZ, Daniel					
12/01/2021	Mississippi Val.	W	72-58	543	(13) YOUNGBLOOD, Payton	(7) ORTIZ, Daniel				
12/05/2021	Carver	W	103-40	229	(22) ORTIZ, Daniel	(7) ORTIZ, Daniel				
12/08/2021	Alabama A&M	W	56-45	633	(12) ORTIZ, Daniel	(8) FORREST, Damian				

#### **Attendance Summary**

	Games	Attend	Avg/Game
Home	4	1893	473
Away	3	7121	2374
Neutral	2	685	343
Total	9	9699	1078



#### 2021-22 North Ala. Men's Basketball Team Game-by-Game All games

Page 1/1 as of Dec 13, 2021

				Tota	I	3-Pointe	ers	Free th	rows		Rebo	unds								
Opponent	Date	Score		FG-FGA	PCT	3FG-3FGA	PCT	FT-FTA	PCT	OFF	DEF	TOT	AVG	PF	Α	TO	BLK	STL	PTS	AVG
at Mississippi St.	11/10/2021	49-75	L	19-61	.311	8-32	.250	3-4	.750	12	21	33	33.0	20	11	17	3	7	49	49.0
at Virgin Islands	11/13/2021	99-47	W	39-77	.506	13-37	.351	8-9	.889	14	25	39	36.0	30	27	9	4	12	99	74.0
vs Manhattan	11/19/2021	51-55	L	18-57	.316	5-16	.313	10-10	1.000	10	24	34	35.3	16	5	17	2	8	51	66.3
vs Iona	11/20/2021	65-81	L	21-67	.313	2-16	.125	21-25	.840	13	21	34	35.0	20	7	10	6	5	65	66.0
Oakwood	11/23/2021	105-50	W	36-76	.474	15-37	.405	18-20	.900	17	27	44	36.8	23	20	14	8	20	105	73.8
at Alabama St.	11/28/2021	81-69	W	28-63	.444	14-28	.500	11-14	.786	10	20	30	35.7	20	16	13	5	2	81	75.0
Mississippi Val.	12/01/2021	72-58	W	27-49	.551	9-21	.429	9-14	.643	6	28	34	35.4	14	12	21	3	6	72	74.6
Carver	12/05/2021	103-40	W	40-80	.500	18-42	.429	5-10	.500	18	38	56	38.0	8	19	9	7	14	103	78.1
Alabama A&M	12/08/2021	56-45	W	16-59	.271	5-26	.192	19-23	.826	18	27	45	38.8	19	8	12	5	8	56	75.7
Total		681		244-589	.414	89-255	.349	104-129	.806	118	231	349	38.8	170	125	122	43	82	681	75.7
Opponents		520		174-482	.361	41-137	.299	131-192	.682	103	226	329	36.6	128	70	183	35	65	520	57.8

#### North Ala. Averages

Games Played	Points/ game	FG Pct	3FG Pct	FT Pct	Rebounds/ game	Assists/ game	Turnovers/ game	Assist/Turnover ratio	Steals/ game	Blocks/ game
9	75.7	41.4	34.9	80.6	38.8	13.9	13.6	1.0	9.1	4.8



Official Basketball Box Score - Final North Ala. at Mississippi St.

Game 1

Officials: Doug Shows, Will Howard, Keith Patterson

North	Ala 49		Rec	ord: 0-1														
				FG	3P	FT	Re	bou	ınds	Fo	uls	TP	۸.	то	ет	Blo	cks	+/-
NO.	Name		Min	M-A	M-A	M-A	OR	DR	TOT	PF	FD	15	AS	10	"	BS	BA	+/-
12	Isaac Chatman	F	25:59	4-4	1-1	0-0	0	6	6	4	2	9	0	1	1	1	0	-18
14	Payton Youngblood	F	19:17	1-6	1-5	0-0	3	1	4	0	1	3	0	3	1	0	1	-24
33	Damian Forrest	F	18:09	1-5	0-0	0-0	2	3	5	4	1	2	1	0	0	0	1	-6
3	Jamari Blackmon	G	27:28	6-10	2-6	0-0	0	2	2	1	4	14	3	2	1	0	0	-17
11	C.J. Brim	G	22:24	1-5	0-0	0-0	0	1	1	0	0	2	4	3	2	0	2	-21
1	Detalian Brown		21:33	2-10	2-8	0-0	1	2	3	1	0	6	0	3	1	1	1	4
35	Pape Momar Cisse		06:09	0-2	0-0	0-0	0	0	0	0	0	0	0	0	0	0	0	-14
34	Dallas Howell		16:09	1-4	1-4	0-0	1	4	5	3	0	3	0	1	0	1	0	3
0	Will Soucie		07:51	0-2	0-0	1-2	1	0	1	1	1	1	1	0	0	0	1	-2
2	Daniel Ortiz		12:32	1-4	0-3	0-0	1	0	1	1	1	2	2	1	0	0	0	-7
24	Aleksa Matic		05:22	0-2	0-2	0-0	0	2	2	0	0	0	0	0	0	0	0	-1
5	Omar Figueroa		11:44	2-5	1-3	2-2	1	0	1	2	1	7	0	1	0	0	0	-16
23	Deraje Agbaosi		04:08	0-2	0-0	0-0	0	0	0	3	0	0	0	0	1	0	1	-9
10	Sawyer Wright		01:15	0-0	0-0	0-0	0	0	0	0	0	0	0	0	0	0	0	-2
Tean	n						2	0	2			0		2				
Tota	ls			19-61	8-32	3-4	12	21	33	20	11	49	11	17	7	3	7	-26

Shooti	ng By Pe	eriod
1st FG%	10-25	40.0%
3PT%	6-14	42.9%
FT%	0-0	0%
2 <sup>nd</sup> FG%	9-36	25.0%
3PT%	2-18	11.1%
FT%	3-4	75%
GM FG%	19-61	31.1%
3PT%	8-32	25.0%
FT%	3-4	75.0%

													Te	echn	ical	Foul	s::N	ON
Missi	ssippi St 75		Re	cord: 1-	0													
				FG	3P	FT	Re	bou	ınds	Fo	uls	ТР		то	СТ	Blo	cks	+/-
NO.	Name		Min	M-A	M-A	M-A	OR	DR	TOT	PF	FD	IP	AS	110	וסו	BS	BA	+/-
4	Cameron Matthews	F	25:52	3-5	0-0	1-2	6	8	14	3	2	7	4	2	2	2	1	20
10	Garrison Brooks	F	27:31	8-15	0-1	2-4	2	3	5	2	5	18	1	2	0	1	0	20
13	D.J. Jeffries	F	29:49	1-4	1-4	4-6	0	4	4	0	3	7	1	1	2	2	0	20
1	Iverson Molinar	G	30:21	5-13	1-5	2-2	0	2	2	0	2	13	3	2	1	0	0	20
3	Shakeel Moore	G	28:47	3-7	2-5	0-0	0	3	3	3	1	8	1	2	3	0	0	11
5	Cam Carter		18:53	4-4	1-1	2-2	0	1	1	1	1	11	2	1	2	1	0	16
20	Derek Fountain		19:51	2-6	0-1	0-0	1	4	5	1	1	4	1	1	2	0	2	9
2	Javian Davis		12:28	0-1	0-0	2-8	4	3	7	0	4	2	1	2	0	1	0	2
24	Tyler Brumfield		01:59	0-0	0-0	0-0	0	0	0	0	0	0	0	0	0	0	0	5
44	Alden Applewhite		01:59	0-0	0-0	2-2	0	1	-1	0	1	2	0	0	0	0	0	5
21	Justin Rumph		01:15	1-1	1-1	0-0	0	0	0	0	0	3	0	0	0	0	0	1
25	Isaac Stansbury		01:15	0-0	0-0	0-0	0	0	0	1	0	0	0	0	0	0	0	1
Tear	n						1	0	1			0		2				
Tota	ls			27-56	6-18	15-26	14	29	43	11	20	75	14	15	12	7	3	26

./-	Shootii	ng By Pe	eriod
.,-	1 <sup>st</sup> FG%	14-30	46.7%
20	3PT%	4-11	36.4%
20	FT%	5-11	45.5%
20	2 <sup>nd</sup> FG%	13-26	50.0%
20	3PT%	2-7	28.6%
1	FT%	10-15	66.7%
6	GM FG%	27-56	48.2%
9	3PT%	6-18	33.3%
2	FT%	15-26	57.7%
5	Dead	Ball Rebo	unds: 5, 1
5			

	UNA	MSU
Biggest lead	3 (1 <sup>st</sup> 18:46)	28 (2 <sup>nd</sup> 0:27)
Best Scoring Run	9(1st 2:42)	17(1 <sup>st</sup> 14:16)
Lead Changes		1
Times Tied		0
Time with Lead	01:11	37:35

oints from	UNA	MSU	Period	by Pe	eriod S	coring
urnovers	4	24		1st	2nd	TOT
aint	18	38				
econd Chance	4	9	UNA	26	23	49
ast Breaks	4	23	MSU	37	38	75
ench	19	22	MSU	3/	30	/5

Game 3

Official Basketball Box Score - Final North Ala. at Manhattan

lorth	Ala 51		Re	cord: 1-	_		_			_		_	_	_	_	_		_
				FG	3P	FT	Re	bou	nds	Fo	uls	Ιть	AS	ΤΛ.	ГОТ	Blo	cks	+/-
NO.	Name		Min	M-A	M-A	M-A	OR	DR	TOT	PF	FD	'"	AS	10	31	BS	BA	+/-
12	Isaac Chatman	F	24:46	2-4	0-0	2-2	2	2	4	5	2	6	1	1	2	1	0	4
14	Payton Youngblood	F	30:42	4-8	3-5	0-0	1	8	9	2	2	11	0	1	2	0	0	1
33	Damian Forrest	F	18:40	2-6	0-0	0-0	2	4	6	1	0	4	0	1	0	0	1	-2
3	Jamari Blackmon	G	30:58	4-10	2-4	3-3	0	0	0	2	3	13	2	4	0	0	1	6
11	C.J. Brim	G	23:43	2-7	0-2	0-0	0	3	3	3	0	4	1	0	1	0	0	-9
1	Detalian Brown		22:25	1-5	0-1	2-2	0	2	2	1	2	4	1	2	1	0	0	-9
35	Pape Momar Cisse		02:03	0-1	0-0	0-0	0	0	0	0	0	0	0	0	0	0	0	1
34	Dallas Howell		12:59	0-4	0-3	2-2	1	2	3	2	1	2	0	2	0	1	0	-2
2	Daniel Ortiz		05:17	1-4	0-0	0-0	1	0	1	0	0	2	0	0	1	0	0	-5
0	Will Soucie		11:08	0-2	0-0	0-0	2	0	2	0	0	0	0	0	1	0	1	-3
5	Omar Figueroa		11:20	2-5	0-0	1-1	0	1	1	0	1	5	0	0	0	0	1	1
24	Aleksa Matic		01:45	0-1	0-1	0-0	1	0	1	0	0	0	0	1	0	0	0	3
23	Deraje Agbaosi		04:14	0-0	0-0	0-0	0	2	2	0	0	0	0	2	0	0	0	-6
Tear	n						0	0	0			0		3				
Tota	ls			18-57	5-16	10-10	10	24	34	16	11	51	5	17	8	2	4	-4

т	Blo	cks	.,	П		Shooti	ng By Pe	eriod
'	BS	BA	+/-	П	1 <sup>st</sup>	FG%	12-38	31.6%
	1	0	4	П		3PT%	4-10	40.0%
	0	0	1	П		FT%	5-5	100%
	0	1	-2	П	2 <sup>nd</sup>	FG%	6-19	31.6%
	0	1	6	П		3PT%	1-6	16.7%
	0	0	-9	П		FT%	5-5	100%
	0	0	-9	П	GM	FG%	18-57	31.6%
	0	0	1	П		3PT%	5-16	31.3%
	1	0	-2	П		FT%	10-10	100.0%
	0	0	-5	١.		Dead	Ball Rebo	ounds: 1, 1
	0	1	-3					
	0	1	1					
	0	0	3					
	0	0	-6					
	2	4	-4					

				FG	3P	FT	Re	bou	nds	Fo	uls	тп	AS	ΤΩ.	ет	Blo	cks	. 1
NO.	Name		Min	M-A	M-A	M-A	OR	DR	тот	PF	FD	IP	AS	10	51	BS	ВА	+/-
00	Warren Williams	F	24:03	1-4	0-0	6-6	2	1	3	3	3	8	0	0	1	0	0	16
23	Josh Roberts	F	16:42	2-3	0-0	2-2	1	1	2	1	2	6	0	0	0	2	1	-13
3	Ant Nelson	G	31:15	3-8	2-5	2-4	0	6	6	1	3	10	2	8	2	0	0	4
15	Jose Perez	G	33:02	4-10	0-0	0-3	0	3	3	0	3	8	5	2	1	1	1	3
30	Elijah Buchanan	G	31:24	1-6	0-2	2-2	2	9	11	2	2	4	2	1	3	1	0	-3
4	Samir Stewart		24:38	3-9	0-6	2-2	0	4	4	1	3	8	0	1	1	0	0	5
5	Samba Diallo		24:50	3-4	2-3	0-0	0	1	1	0	0	8	0	3	1	0	0	2
2	Romar Reid		00:41	0-0	0-0	0-0	0	0	0	1	0	0	0	0	0	0	0	-3
55	Nick Brennen		12:33	1-3	1-3	0-0	2	0	2	1	0	3	0	1	2	0	0	7
24	Marques Watson		00:52	0-0	0-0	0-0	0	0	0	1	0	0	0	0	0	0	0	1
Tear	n						0	0	0			0		2				
Tota	ıls			18-47	5-19	14-19	7	25	32	11	16	55	9	18	11	4	2	4

4 Samir Stewart		24:38	3-9	U-0	2-2	U		4		3					U	U	9
5 Samba Diallo		24:50	3-4	2-3	0-0	0	1	1	0	0	8	0	3	1	0	0	2
2 Romar Reid		00:41	0-0	0-0	0-0	0	0	0	1	0	0	0	0	0	0	0	-3
55 Nick Brennen		12:33	1-3	1-3	0-0	2	0	2	1	0	3	0	1	2	0	0	7
24 Marques Wats	son	00:52	0-0	0-0	0-0	0	0	0	1	0	0	0	0	0	0	0	1
Team						0	0	0			0		2				
								32	11	10	55	9	40		-	0	4
Totals			18-47	5-19	14-19	7	25	32	111	10	33	_	18	11	4 Equi	2	
Totals	UNA	MAN		5-19 Points		İ			_			Te	chn		Foul		ONE
	UNA 5 (2 <sup>nd</sup> 16:13)		1 F		from	İ	25 UNA 17		N [			Te by Pe	echn	l Sc	Foul		
	5 (2 <sup>nd</sup> 16:13)		:02)	Points	from	İ	UNA	МА	N	Peri	iod t	Te by Pe 1st	echn erioc	l Sc	Foul oring		
Biggest lead	5 (2 <sup>nd</sup> 16:13)	6 (1 <sup>st</sup> 9: 9(2 <sup>nd</sup> 9:	(02) (15)	Points Furnov Paint	from		UNA 17	MA 12	N		iod t	Te by Pe	echn	l Sc	Foul		
Biggest lead Best Scoring Run	5 (2 <sup>nd</sup> 16:13) 7(1 <sup>st</sup> 5:34)	6 (1 <sup>st</sup> 9: 9(2 <sup>nd</sup> 9:	(02) (15)	Points Furnov Paint	from /ers		UNA 17 16	MA 12	N	Peri	od t	Te by Pe 1st	echn erioc	l Sc	Foul oring		

Shooting By Period

1st FG% 11-24 45.8%

3PT% 3-10 30.0%

FT% 6-8 75%

2nd FG% 7-23 30.4%

ADT% 2-0 20-2%

FFW 8-11 72.7%

GM FG% 18-47 38.3%

3PT% 5-19 28.3%

FFW 14-19 73.7%

Dead Ball Rebounds: 2, 3

Game 2

#### North Alabama (0-0) -vs- Virgin Islands (0-5) 11/13/21 at Sports & Fitness Center

	Score By Period	1	2	Total
Time: 4:00 PM Site: Sports & Fitness Center	North Alabama	40	59	99
Site: Sports & Fittless Center	Virgin Islands	21	26	47

#	Player	GS	MIN	FG	3PT	FT	ORB-DRB	REB	PF	Α	то	BLK	STL	PTS
11	C.J. Brim	*	24	5-9	0-2	0-0	1-1	2	2	4	0	0	2	10
14	Payton Youngblood	*	20	3-10	2-9	0-0	1-3	4	3	1	1	0	0	8
12	Isaac Chatman	*	24	3-6	1-2	0-0	1-3	4	2	1	1	1	1	7
3	Jamari Blackmon	*	17	1-2	1-2	4-4	0-2	2	4	3	1	0	0	7
33	Damian Forrest	*	18	2-4	0-0	0-0	1-2	3	3	0	1	0	1	4
2	Daniel Ortiz		23	6-8	4-4	4-4	0-2	2	0	6	1	0	4	20
34	Dallas Howell		17	5-10	4-9	0-0	3-5	8	1	4	2	2	1	14
5	Omar Figueroa		20	5-14	1-7	0-1	0-0	0	4	1	0	0	2	11
0	Will Soucie		17	5-10	0-2	0-0	3-3	6	4	5	1	0	1	10
35	Pape Cisse		13	4-4	0-0	0-0	3-0	3	4	2	0	1	0	8
10	Sawyer Wright		7	0-0	0-0	0-0	0-0	0	3	0	0	0	0	0
TM	Team		0	0-0	0-0	0-0	1-4	5	0	0	1	0	0	0
	Totals	-	200	39-77	13-37	8-9	14-25	39	30	27	9	4	12	99

Team Summary	FG	3PT	FT
First Half	16-39 41.03 %	6-20 30.00 %	2-2 100.00 %
Second Half	23-38 60.53 %	7-17 41.18 %	6-7 85.71 %
Total	39-77 50.6 %	13-37 35.1 %	8-9 88.9 %

Total	39-77 50	.0 70	13-3/ 35.1 70	8-9 88.9 76
Technical Fouls: none	Second Chance Points: 21	Scores Tled: 0 times(s)	Points in the Paint: 44	Fast Break Points: 18
Lead Changed; 0 times(s)	Points off Turnovers: 33	Bench Points: 63	Largest Lead: 55 2nd- 02:34	

#### Virgin Islands 47

_														
#	Player	GS	MIN	FG	ЗРТ	FT	ORB-DRB	REB	PF	Α	то	BLK	STL	PTS
13	Jamal Norris		34	4-15	2-8	4-6	0-1	1	2	1	2	0	0	14
32	LiWayne Richardson	*	35	3-6	0-0	2-4	2-5	7	1	0	3	2	1	8
24	Will Boyd		30	3-10	0-0	2-3	4-4	8	3	0	3	0	0	8
4	Jamari Williams	*	15	0-6	0-1	5-6	5-1	6	2	0	5	0	1	5
5	Jaren Johnson	*	32	0-0	0-0	2-2	0-4	4	1	2	3	0	0	2
3	Chris Williams		10	0-6	0-0	8-8	2-2	4	0	1	5	0	1	8
11	Denny Gonzalez		22	0-2	0-1	1-2	0-0	0	0	0	3	1	2	1
21	Eliyah Stevens		17	0-0	0-0	1-4	1-3	4	1	0	2	0	0	1
2	Shirmoy O'Garro		4	0-0	0-0	0-0	0-0	0	0	1	0	0	0	0
22	Ali Palmer		1	0-0	0-0	0-0	0-0	0	0	0	0	0	0	0
TM	Team		. 0	0-0	0-0	0-0	1-5	6	0	0	1	0	0	0
	Totale		200	10-45	2-10	2E-3E	1E-2E	40	10	E	27	- 2	E	47

Totals	- 200 10-43	2-10 25-33 15-23	40 10 3 27 3 3 47
Team Summary	FG	3РТ	FT
First Half	6-20 30.00 %	2-5 40.00 %	7-9 77.78 %
Second Half	4-25 16.00 %	0-5 0.00 %	18-26 69.23 %
Total	10-45 22.2 %	2-10 20.0 %	25-35 71.4 %

Technical Fouls: none	Second Chance Points: 8	Scores Tled: 0 times(s)	Points in the Paint: 16	Fast Break Points: 8
Lead Changed: 0 times(s)	Points off Turnovers: 12	Bench Points: 10	Largest Lead: 0 -	

NC44

Totals

Iona at North Ala.

Game 4

Iona -	81	Re	cord: 5-	0														,,		-
			FG	3P	FT	FT Rebounds		Fo	uls	тр	۸.	то	от	Blo	cks	+/-	Shooti	ng By Pe	riod	
NO.	Name	Min	M-A	M-A	M-A	OR	DR	TOT	PF	FD	II.	АЗ	10	31	BS	BA	+/-	1 <sup>st</sup> FG%	13-31	41.9%
0	Berrick JeanLouis F	26:32	3-6	1-2	0-0	1	8	9	3	0	7	2	3	1	0	0	18	3PT%	4-7	57.1%
11	Quinn Slazinski F	32:10	4-9	2-3	8-10	2	2	4	0	7	18	4	1	1	0	0	12	FT%	8-8	100%
23	Nelly Joseph F	25:59	6-11	1-1	4-5	3	6	9	4	4	17	2	1	0	3	3	13	2 <sup>nd</sup> FG%	13-29	44.8%
1	Colton Cashaw G	18:30	0-3	0-0	0-0	2	2	4	0	1	0	3	2	1	0	2	12	3PT%	5-7	71.4%
25	Tyson Jolly G	36:04	5-11	2-2	6-7	3	2	5	4	4	18	2	2	0	1	0	15	FT%	12-19	63.2%
13	Walter Clayton Jr.	19:43	2-5	1-3	0-0	1	3	4	4	0	5	1	1	1	2	0	3	GM FG%	26-60	43.3%
24	Dylan van Eyck	19:28	5-10	2-2	2-5	1	6	7	2	4	14	0	2	0	2	1	11	3PT%	9-14	64.3%
3	Ryan Myers	18:52	1-5	0-1	0-0	0	0	0	0	0	2	2	1	0	0	0	-1	FT%	20-27	74.1%
22	Jordan Wildy	01:37	0-0	0-0	0-0	0	0	0	1	0	0	0	0	0	0	0	-2	Dead	Ball Rebo	unds: 5, 2
5	Joshua Duach	00:45	0-0	0-0	0-0	0	0	0	0	0	0	0	0	0	0	0	0			
44	James Carey	00:20	0-0	0-0	0-0	0	1	1	0	0	0	0	1	0	0	0	-1			
Tear	II .					0	0	0			0		0							
Tota	ls		26-60	9-14	20-27	13	30	43	18	20	81	16	14	4	8	6	16			

					Technical Fouls::NONE																
North	Ala 65		Re	cord: 1-	3																
				FG	3P	FT			Fo	uls	тп	AS	τ0	СТ	Blo	cks	.,	Shoot	ng By Pe	riod	
NO.	Name		Min	M-A	M-A	M-A	OR	DR	TOT	PF	FD	115	АЗ	10	31	BS	BA	+/-	1st FG%	14-33	42.4%
12	Isaac Chatman	F	21:22	1-4	0-1	0-0	1	1	2	5	0	2	2	2	1	1	0	2	3PT%	2-9	22.2%
14	Payton Youngblood	F	22:18	4-8	1-5	0-0	1	2	3	2	1	9	1	0	2	1	0	-21	FT%	5-6	83.3%
33	Damian Forrest	F	17:06	3-9	0-0	0-0	4	4	8	3	1	6	0	0	0	3	1	-16	2 <sup>nd</sup> FG%	7-34	20.6%
3	Jamari Blackmon	G	28:43	1-7	1-5	8-8	1	2	3	1	5	11	0	3	1	0	0	-10	3PT%	0-7	0.0%
11	C.J. Brim	G	31:24	4-12	0-1	1-2	1	3	4	1	2	9	1	2	1	0	3	-16	FT%	16-19	84.2%
35	Pape Momar Cisse		17:04	3-4	0-0	0-0	1	1	2	4	0	6	1	0	0	0	0	5	GM FG%	21-67	31.3%
1	Detalian Brown		17:41	0-6	0-2	5-6	0	3	3	0	4	5	0	1	0	0	2	7	3PT%	2-10	12.5%
2	Daniel Ortiz		21:56	3-11	0-1	5-7	2	0	2	2	4	11	0	0	0	0	1	-5	FT%	21-25	84.0%
34	Dallas Howell		03:15	0-1	0-1	0-0	0	0	0	0	0	0	0	0	0	0	0	-3	Dead	Ball Rebo	unds: 5, 2
4	Omar Figueroa		08:52	1-3	0-0	0-0	0	2	2	1	0	2	1	0	0	0	0	-4			
0	Will Soucie		09:34	1-2	0-0	2-2	2	3	5	1	1	4	1	2	0	1	1	-5			
10	Sawyer Wright		00:45	0-0	0-0	0-0	0	0	0	0	0	0	0	0	0	0	0	0			

								Te	chnica	l Fouls:	:NC
	Iona	UNA	Points from	Iona	UNA	1	Period	hy D	riod C	corina	
Biggest lead	26 (2 <sup>nd</sup> 6:03)	5 (1st 15:25)	Turnovers	18	18	11	renou	1st	2nd	TOT	
Best Scoring Run	9(1 <sup>st</sup> 13:34)	8(2 <sup>nd</sup> 3:17)	Paint	26	30	11					
Lead Changes	1	Î	Second Chance	16	14	]	Iona	38	43	81	
Times Tied	2	2	Fast Breaks	8	10	]	UNA	35	30	65	
Time with Lead	33:46	04:02	Bench	21	28	Ш	UNA	33	30	65	



Official Basketball Box Score - Fina Oakwood at North Ala. 11/23/21 Flowers Hall, Florence 2021-22 Men's Basketball

#### Game 5



Official Basketball Box Score - Final North Ala. at Alabama St. 11/28/21 Dunn-Oliver Acadome, Montgome 2021-22 Men's Basketball

Game 6

Officials: First Last

0.0% 72.7% 50.0% 25.0% 66.7% 41.7% 12.5% 69.2%

Oakw	ood - 50		Re	cord: 0-	4													
				FG	3P	FT	Re	bou	nds	Fo	uls	ТР	۸.	то	от	Blo	cks	+/-
NO.	Name		Min	M-A	M-A	M-A	OR	DR	TOT	PF	FD	'"	АЗ	10	31	BS	BA	+/-
2	Milton Brown	G	11:28	0-3	0-2	0-0	0	4	4	1	0	0	0	1	0	0	1	-13
12	Robert Booker II	G	19:21	2-3	0-0	0-0	1	3	4	0	1	4	0	1	0	2	0	-23
13	Edmen Stewart	G	27:40	2-8	1-4	3-4	0	3	3	4	7	8	2	3	1	0	0	-35
14	Xa'Zavier Jones	G	17:43	4-6	1-3	0-1	1	0	1	1	5	9	0	4	2	0	0	-23
30	Judelin Prophete	G	23:10	3-7	0-0	0-0	2	0	2	3	1	6	0	0	1	0	1	-38
3	Amyr Dickerson		18:50	1-8	0-2	1-2	0	2	2	0	1	3	1	6	1	0	4	-20
11	Marquise Hudson		13:37	0-2	0-0	4-5	2	1	3	1	2	4	0	5	0	0	0	-8
54	Christopher Dorsey		16:50	2-4	0-0	4-5	2	6	8	2	3	8	0	4	1	0	1	-17
55	Felix McGhee		08:58	0-0	0-0	3-4	0	1	1	0	2	3	0	1	0	0	0	-16
4	Brian Williams		10:07	0-0	0-0	0-0	0	0	0	1	0	0	0	0	1	0	0	-28
24	Justin Perry		09:52	0-3	0-2	0-0	0	0	0	0	1	0	0	3	0	0	0	-13
1	Ta'Kari Rodgers-Olive		06:26	0-2	0-2	0-0	0	1	1	0	0	0	0	2	0	0	0	-21
0	Victor Fuller		10:22	1-3	1-2	0-0	0	0	0	2	0	3	0	1	0	0	0	-13
32	Brandon Hampton		00:07	0-0	0-0	0-0	0	0	0	0	0	0	0	1	0	0	0	-1
5	Jaquavious Horton		05:29	1-2	0-0	0-0	1	0	1	0	0	2	0	0	0	0	1	-6
Tean	eam							4	7			0		0				
Tota	ls   16-51   3-17   15-							25	37	15	23	50	3	32	7	2	8	-55

Shooting By Period 1st FG% 7-21 33.3 3PT% 2-7 28.6 FT% 10-14 71.4 33.3% 28.6% 71.4% 30.0% 10.0% 71.4% 31.4% 17.6% 71.4% 2nd FG% 9-30 3PT% 1-10 FT% 5-7 GM FG% 16-51 3PT% 3-17 FT% 15-21

North	Ala 81		He	cora: 3-	3													
				FG	3P	FT	Re	bou	ınds	Fo	uls	TP	AS	то	ет	Blo	cks	+/-
NO.	Name		Min	M-A	M-A	M-A	OR	DR	TOT	PF	FD	"	AS	10	31	BS	BA	+/-
12	Isaac Chatman	F	22:18	3-6	1-1	0-0	5	4	9	5	3	7	0	2	0	3	2	6
14	Payton Youngblood	F	27:57	4-6	4-5	2-3	0	1	1	3	5	14	0	1	1	0	0	10
33	Damian Forrest	F	14:21	2-4	0-0	2-2	1	6	7	4	1	6	0	2	0	0	0	5
3	Jamari Blackmon	G	29:57	3-13	1-6	0-1	1	2	3	1	2	7	6	2	0	0	1	0
11	C.J. Brim	G	32:50	4-8	0-1	5-6	1	2	3	2	4	13	5	2	1	0	0	4
35	Pape Momar Cisse		14:02	1-3	0-0	0-0	0	1	1	0	1	2	0	0	0	1	0	4
1	Detalian Brown		17:42	1-6	0-3	0-0	1	0	1	3	0	2	3	1	0	0	1	9
2	Daniel Ortiz		15:48	5-8	3-4	2-2	0	2	2	1	1	15	1	2	0	0	1	15
34	Dallas Howell		21:10	5-7	5-7	0-0	0	1	1	1	0	15	1	1	0	1	0	9
5	Omar Figueroa		02:28	0-2	0-1	0-0	0	1	1	0	0	0	0	0	0	0	0	0
0	Will Soucie		01:27	0-0	0-0	0-0	0	0	0	0	0	0	0	0	0	0	0	-2
Tear	eam								1			0		0				
Tota	ls	11-14	10	20	30	20	17	81	16	13	2	5	5	12				
										Tec	hnie	cal F	ouls	:Yo	unab	lood	2 <sup>nd</sup> 1	8:20
			_		_													

s	+/-		Shooti	ng By Pe	eriod
4	+/-	1 <sup>st</sup>	FG%	16-37	43.2%
•	6	Ш	3РТ%	10-19	52.6%
)	10	Ш	FT%	2-3	66.7%
)	5	2 <sup>nd</sup>	FG%	12-26	46.2%
	0		3PT%	4-9	44.4%
)	4	Ш	FT%	9-11	81.8%
)	4	GM	FG%	28-63	44.4%
	9	Ш	3PT%	14-28	50.0%
	15	Ш	FT%	11-14	78.6%
)	9	'	Dead	Ball Rebo	unds:3,
)	0				
)	-2				
_		1			

		ing By Pe	
FT% 14-16 87.5% 2 <sup>nd</sup> FG% 23-41 56.1% 3PT% 9-16 56.3% FT% 4-4 100% GM FG% 36-76 47.4% 3PT% 15-37 40.5% FT% 18-20 90.0%	1st FG%	13-35	37.1%
2 <sup>nd</sup> FG% 23-41 56.1% 3PT% 9-16 56.3% FT% 4-4 100% GM FG% 36-76 47.4% 3PT% 15-37 40.5% FT% 18-20 90.0%	3PT%	6-21	28.6%
3PT% 9-16 56.3% FT% 4-4 100% GM FG% 36-76 47.4% 3PT% 15-37 40.5% FT% 18-20 90.0%	FT%	14-16	87.5%
FT% 4-4 100% GM FG% 36-76 47.4% 3PT% 15-37 40.5% FT% 18-20 90.0%	2 <sup>nd</sup> FG%	23-41	56.1%
GM FG% 36-76 47.4% 3PT% 15-37 40.5% FT% 18-20 90.0%	3PT%	9-16	56.3%
3PT% 15-37 40.5% FT% 18-20 90.0%	FT%	4-4	100%
FT% 18-20 90.0%	GM FG%	36-76	47.4%
	3PT%	15-37	40.5%
Dead Ball Rebounds: 0,	FT%	18-20	90.0%
	Dead	Ball Rebo	unds: 0,

													noui		3.10	ung	DIOC	, _	10.23				
Alaba	ma St 69			Rec	cord: 1	-6														_			
					FG	3P	FT	Re	ebou	nds	Fo	uls	ТР	40	то	СТ	Blo	cks	+/-		Shooti	ng By Po	eriod
NO.	Name		M	lin	M-A	M-A	M-A	OR	DR	тот	PF	FD	115	AS	10	31	BS	BA	+/-	1 <sup>st</sup>	FG%	10-30	33.3
2	Jordan O'Nea	ı	F 27	:30	3-6	0-0	3-5	3	5	8	4	6	9	0	4	1	0	1	-6	1	3PT%	0-4	0.0
3	Gerald Liddell		F 33	:40	4-9	0-1	7-8	3	3	6	4	5	15	3	3	1	2	0	-8	1	FT%	8-11	72.7
5	Juan Reyna		G 25	:09	2-7	1-3	3-3	0	1	1	2	2	8	0	3	0	0	0	-4	2 <sup>nd</sup>	FG%	15-30	50.0
20	Kenny Strawb	ridge	G 34	:36	8-12	0-0	0-1	2	4	6	4	1	16	0	1	2	0	0	-7	-	3PT%	1-4	25.0
24	Isaiah Range		G 32	:27	4-12	0-2	1-3	1	3	4	0	2	9	2	1	1	1	2	-11		FT%	10-15	66.7
4	E.J. Clark		08	:20	0-2	0-1	3-4	0	1	1	0	2	3	0	0	0	0	2	-10	GM	IFG%	25-60	41.7
10	Michael Barbe	er	11	:07	1-2	0-0	0-0	2	1	3	0	0	2	0	2	1	1	0	-3	1	3PT%	1-8	12.5
14	Christian McC	Cray	13	:18	3-8	0-0	1-2	2	3	5	0	1	7	0	1	0	0	0	-6	1	FT%	18-26	69.2
15	Kevion Stewa	rt	07	:20	0-2	0-1	0-0	0	1	1	2	0	0	0	1	0	0	0	-8	_	Dead	Ball Rebo	ounds: 7
11	Jayme Mitche	ell	06	:33	0-0	0-0	0-0	0	1	1	1	0	0	0	1	0	1	0	3				
Tear	n							2	0	2	П		0		1								
Tota	ls				25-60	1-8	18-26	15	23	38	17	19	69	5	18	6	5	5	-12				
													_		echr	nical	Fou	ls::N	ONE				
		UNA		SU							_												
D:	est lead		-			Point	s from		UNA	A AS	SU	Pe	riod	by F	erio	d S	corin	g					
		17 (1 <sup>st</sup> 6:41)	-		— 4 L	Turno	vers		18	1	4	г		1st	2r	ıd	TOT	7					
Best	Scoring Run	9(1 <sup>st</sup> 10:18)	6(2 <sup>nc</sup>	<sup>d</sup> 15:	:09)	Paint			22	4	2	Ι			١.			_					
Leac	Changes		0		7	Seco	nd Cha	nce	12	1	3	ļ۷	NA	44	3	7	81						
Time	es Tied		0			Fast I	Breaks		11	1	4	Ι.	~		١.	. 1		Π.					
Ti	with Lead	39:56	0	0:00		Benc	h		34	1	2	A	SU	28	4	1	69						

15	23 .	50	17	19	69	э	10	ь	5	0	-
						To	chn	ical	Fouls	:::1	O
	UNA	AS	U	Pe	riod	by P	erio	i Sc	oring		
	18	1-		Г		1st	2n	d	TOT	1	
	22	4		Ι	NA	44	37	, 1	81	1	
nce	12	1	3	١٣	NA	44	3/		01		
	11	1-	4	_	su	28	41	П	69		
	34	1:	2	L	50	28	41	Ш	69		

NO.																		
				FG	3P	FT	Re	bou	nds	Fo	uls	TP	ΛC	то	ST	Blo	cks	+/-
12	Name		Min	M-A	M-A	M-A	OR	DR	TOT	PF	FD		~5	١.٠	٥.	BS	BA	T/-
	Isaac Chatman	F	13:33	2-6	0-2	0-0	2	3	5	3	0	4	1	0	0	1	0	20
14	Payton Youngblood	F	12:56	5-7	5-6	0-0	0	0	0	2	0	15	2	0	0	0	0	20
33	Damian Forrest	F	17:52	2-3	0-0	2-2	5	3	8	2	1	6	1	2	2	3	0	27
3	Jamari Blackmon	G	19:20	1-5	1-5	6-6	0	2	2	3	5	9	3	0	2	0	0	21
11	C.J. Brim	G	18:11	3-4	3-4	2-2	0	3	3	2	2	11	2	3	2	0	0	14
1	Detalian Brown		18:15	4-9	0-4	4-4	1	2	3	2	2	12	3	0	4	0	0	32
34	Dallas Howell		10:09	1-5	1-4	1-2	1	3	4	2	1	4	0	1	0	0	0	-1
2	Daniel Ortiz		25:10	5-13	4-7	0-0	0	2	2	3	0	14	3	2	2	2	1	28
4	Omar Figueroa		13:33	4-8	1-3	0-0	2	2	4	1	0	9	2	2	1	0	0	18
35	Pape Momar Cisse		12:10	3-4	0-0	0-0	0	3	3	2	0	6	0	1	0	1	1	15
0	Will Soucie		13:38	3-6	0-1	1-2	3	0	3	1	2	7	1	1	3	0	0	30
24	Aleksa Matic		09:27	1-1	0-0	0-0	1	2	3	0	1	2	1	0	2	0	0	17
23	Deraje Agbaosi		10:21	1-3	0-1	2-2	0	2	2	0	1	4	1	1	1	1	0	19
10	Sawyer Wright		05:25	1-2	0-0	0-0	2	0	2	0	0	2	0	1	1	0	0	15
Tean	n						0	0	0			0		0				
Tota	ls			36-76	15-37	18-20	17	27	44	23	15	105	20	14	20	8	2	55
													Te	chn	ical	Foul	s::N	ONE

							Te	chnica	I Fouls:	::
	OAK	UNA	Points from	OAK	UNA	Period	b D.			1
Biggest lead	0 (1 <sup>st</sup> 20:00)	58 (2 <sup>nd</sup> 1:07)	Turnovers	14	58	Period	1st	2nd	TOT	1
Best Scoring Run	8(1 <sup>st</sup> 1:57)	18(2 <sup>nd</sup> 3:38)		26	42					l
Lead Changes		0	Second Chance	13	9	OAK	26	24	50	l
Times Tied		0	Fast Breaks	6	29	UNA	46	59	105	l
Time with Lead	00:00	30-30	Rench	23	60	UNA	46	39	105	ı



### Official Basketball Box Score - Final **Mississippi Val. at North Ala.** 12/01/21 Flowers Hall, Florence 2021-22 Men's Basketball

Game 7

Attendance: 543	NC
Davis, Troy Mathis	
	Carver
By Period	

Carver at North Ala. 12/05/21 Flowers Hall, Florence 2021-22 Men's Basketball

Game 8 Game Time: 2:00 PM Game Duration: 1:31 Attendance: 229

Officials: Mark Fieldbinder, R.B. Clyburn, Hunter Aller

				FG	3P	FT	Re	bou	nds	Fo	uls		AS		СТ	Blo	cks	+/-
NO.	Name		Min	M-A	M-A	M-A	OR	DR	TOT	PF	FD	"	AS	10	31	BS	BA	+/-
21	Robert Carpenter	F	36:31	4-17	3-8	3-4	3	3	6	3	3	14	1	4	0	1	0	-12
32	Lee'Andre Howard	С	11:53	1-2	0-0	0-0	3	1	4	2	1	2	0	1	0	1	0	-3
2	Elijah Davis	G	33:43	1-6	0-0	1-2	0	4	4	0	3	3	4	2	1	0	1	-11
11	Caleb Hunter	G	38:11	6-15	3-9	0-2	1	1	2	2	2	15	1	3	1	0	0	-6
31	David McCoy	G	37:33	3-7	1-3	0-0	1	4	5	2	0	7	2	2	5	0	0	-13
14	John Aguer		09:59	1-1	0-0	0-0	1	2	3	0	0	2	0	0	0	0	0	-2
3	Kadar Waller		19:15	3-7	1-1	6-6	0	2	2	4	5	13	0	5	1	0	1	-11
1	Gary Grant		03:29	0-1	0-0	0-0	1	0	1	0	0	0	1	2	0	0	1	-2
25	Daniel Umoh		08:29	1-2	0-0	0-0	0	1	1	2	0	2	0	1	0	0	0	-10
15	Jordan Johnson		00:57	0-0	0-0	0-0	0	0	0	0	0	0	0	0	0	0	0	0
Tear	n						2	0	2			0		0	Г			
Tota	IS			20-58	8-21	10-14	12	18	30	15	14	58	9	20	8	2	3	-14

,	+/-		Shooti	ng By Pe	eriod
	+/-	1 <sup>St</sup>	FG%	12-29	41.4%
Ī	-12	Ш	3PT%	4-10	40.0%
	-3	Ш	FT%	3-4	75%
	-11	2 <sup>nd</sup>	FG%	8-29	27.6%
	-6		зрт%	4-11	36.4%
	-13		FT%	7-10	70%
	-2	GM	FG%	20-58	34.5%
	-11	Ш	3PT%	8-21	38.1%
	-2	Ш	FT%	10-14	71.4%
	-10	_	Dead	Ball Rebo	unds: 2, I
	0				

/-	Shootii	ng By Po	eriod
	1 <sup>st</sup> FG%	12-29	41.4%
2	3PT%	4-10	40.0%
3	FT%	3-4	75%
11	2 <sup>nd</sup> FG%	8-29	27.6%
6	3PT%	4-11	36.4%
3	FT%	7-10	70%
2	GM FG%	20-58	34.5%
1	3PT%	8-21	38.1%

Carve	r - 40	Re	cord: 0-1	0													
			FG	3P	FT	Re	bou	ınds	Fo	uls	ТР		то	СТ	Blo	cks	+/-
NO.	Name	Min	M-A	M-A	M-A	OR	DR	TOT	PF	FD	11	AS	10	31	BS	BA	+/-
4	Stephon Auguste C	27:02	5-11	0-3	0-0	0	1	1	0	1	10	0	2	1	1	2	-34
5	Bryson Scott C	27:14	3-7	0-0	0-0	0	4	4	0	0	6	0	3	0	0	0	-42
10	Keyshawn Coley C	30:40	2-10	0-2	1-2	0	4	4	1	1	5	0	1	2	0	2	-40
30	Sims Glenn C	32:01	1-4	0-2	0-2	0	5	5	2	3	2	4	2	0	0	0	-43
34	Dyllon Scott C	19:29	2-6	2-3	1-2	0	1	1	2	1	7	1	5	2	0	1	-36
1	Antwon Ferrell	29:06	2-12	2-5	1-2	0	3	3	1	1	7	0	6	0	0	2	-49
33	Cerino Williams	13:02	0-0	0-0	0-0	0	1	1	1	0	0	0	0	1	0	0	-32
22	Cameron Knight	09:36	0-1	0-1	0-0	0	1	1	0	1	0	0	1	1	0	0	-12
0	Sincere Jacobs-Hollomon	09:03	1-2	1-1	0-0	0	0	0	0	0	3	0	0	0	0	0	-18
3	Ka'jhun Gary	02:47	0-0	0-0	0-0	0	0	0	0	0	0	0	1	0	0	0	-9
Tear	n					2	4	6			0		0				
Tota	IS		16-53	5-17	3-8	2	24	26	7	8	40	5	21	7	1	7	-63
												1	ech	nica	Fοι	ıls::N	ONE

Blo	cks	+/-		Shooti	ng By Pe	riod
BS	BA	+/-	1 <sup>st</sup>	FG%	9-24	37.5%
1	2	-34		3PT%	2-7	28.6%
0	0	-42		FT%	2-4	50%
0	2	-40	2 <sup>nd</sup>	FG%	7-29	24.1%
0	0	-43		3PT%	3-10	30.0%
0	1	-36		FT%	1-4	25%
0	2	-49	GM	FG%	16-53	30.2%
0	0	-32	Ш	3PT%	5-17	29.4%
0	0	-12		FT%	3-8	37.5%
0	0	-18	_	Dead	Ball Rebo	unds: 2, 0
0	0	-9				
1	7	-63				

lorth	Ala 72		Re	ord: 4-0	3													
				FG	3P	FT	Re	bou	nds	Fo	uls	TP	AS	τ0	СТ	Blo	cks	,
NO.	Name		Min	M-A	M-A	M-A	OR	DR	TOT	PF	FD	IP	AS	10	31	BS	ВА	+/-
12	Isaac Chatman	F	20:33	2-4	0-1	0-0	0	1	1	2	2	4	0	0	0	1	0	-5
14	Payton Youngblood	F	24:22	5-6	3-4	0-0	2	3	5	2	0	13	0	2	0	0	0	9
33	Damian Forrest	F	08:51	0-2	0-0	3-4	1	1	2	2	2	3	0	2	0	1	1	5
3	Jamari Blackmon	G	24:24	3-7	3-7	1-2	0	5	5	0	2	10	3	5	1	0	0	11
11	C.J. Brim	G	31:54	4-5	1-1	0-0	0	6	6	1	3	9	3	2	1	0	0	-2
35	Pape Momar Cisse		19:59	5-8	0-0	2-4	0	1	1	0	3	12	2	2	0	0	0	14
1	Detalian Brown		19:38	2-7	0-2	1-2	0	1	1	1	1	5	1	2	3	0	1	19
34	Dallas Howell		17:53	2-4	1-3	0-0	3	1	4	1	0	5	0	0	0	1	0	17
2	Daniel Ortiz		20:44	2-4	1-3	2-2	0	7	7	1	1	7	3	3	1	0	0	6
0	Will Soucie		05:51	1-1	0-0	0-0	0	0	0	4	0	2	0	0	0	0	0	-2
4	Omar Figueroa		05:51	1-1	0-0	0-0	0	0	0	0	1	2	0	3	0	0	0	-2
Tear	n						0	2	2			0		0				
Tota	ls			27-49	9-21	9-14	6	28	34	14	15	72	12	21	6	3	2	14

/-	Shooti	ng By Pe	eriod
′-	1st FG%	14-25	56.0%
5	3PT%	6-12	50.0%
9	FT%	7-10	70%
5	2 <sup>nd</sup> FG%	13-24	54.2%
1	3PT%	3-9	33.3%
2	FT%	2-4	50%
4	GM FG%	27-49	55.1%
9	3PT%	9-21	42.9%
7	FT%	0-14	64.0%
1	Dead	Ball Rebo	unds: 3, 0
2			
o l			

orth	Ala 103		Re	cord: 5-	_		_			_	_		_	_	_	_	_	
				FG	3P	FT	Re	bou	nds	Fo	uls	ТР	ΔS	то	ST	Blo	cks	+/-
NO.	Name		Min	M-A	M-A	M-A	OR	DR	TOT	PF	FD				١,٠١	BS	BA	+/-
12	Isaac Chatman	F	13:44	5-6	1-1	1-2	3	1	4	1	2	12	0	1	1	0	0	22
14	Payton Youngblood	F	09:03	2-4	1-3	0-0	1	2	3	1	0	5	0	0	0	0	0	13
33	Damian Forrest	F	14:10	2-4	0-0	0-0	3	3	6	0	0	4	1	0	1	0	0	26
3	Jamari Blackmon	G	16:16	3-6	2-4	2-2	1	0	1	0	1	10	3	1	3	1	0	19
11	C.J. Brim	G	17:32	5-7	3-5	0-0	1	5	6	1	0	13	3	1	2	0	0	27
1	Detalian Brown		24:26	1-10	1-7	0-0	0	2	2	0	0	3	1	0	1	0	0	39
2	Daniel Ortiz		17:03	9-13	4-7	0-0	1	6	7	0	0	22	1	0	2	0	0	34
34	Dallas Howell		11:34	1-3	1-3	0-0	0	3	3	2	0	3	1	2	0	4	0	16
4	Omar Figueroa		17:51	3-7	2-5	1-2	2	3	5	0	2	9	3	1	1	1	0	25
35	Pape Momar Cisse		12:01	1-2	0-0	0-0	1	0	1	0	0	2	0	0	1	0	0	13
0	Will Soucie		16:44	6-8	2-4	0-0	2	3	5	1	0	14	3	0	0	0	0	28
24	Aleksa Matic		11:46	1-3	1-2	0-0	2	3	5	0	0	3	3	1	0	0	0	23
23	Deraje Agbaosi		11:04	0-4	0-1	0-2	0	2	2	1	1	0	0	2	2	0	1	21
10	Sawyer Wright		06:46	1-3	0-0	1-2	1	3	4	1	1	3	0	0	0	1	0	9
Tear	n						0	2	2			0		0				
Tota	ls			40-80	18-42	5-10	18	38	56	8	7	103	19	9	14	7	1	63

o	alı	ТР	ΔS	то	СТ	Blo	cks	+/-			Shooti	ng By Pe	riod
	FD				٥.	BS	BA	+/-	ı	1 <sup>st</sup>	FG%	19-43	44.2%
	2	12	0	1	1	0	0	22	ı		3PT%	7-25	28.0%
	0	5	0	0	0	0	0	13	ı		FT%	2-2	100%
	0	4	1	0	1	0	0	26	ı	2 <sup>nd</sup>	FG%	21-37	56.8%
	1	10	3	1	3	1	0	19	ı		3PT%	11-17	64.7%
	0	13	3	1	2	0	0	27	ı		FT%	3-8	37.5%
	0	3	1	0	1	0	0	39	ı	GM	FG%	40-80	50.0%
	0	22	1	0	2	0	0	34	ı		3PT%	18-42	42.9%
	0	3	1	2	0	4	0	16	ı		FT%	5-10	50.0%
	2	9	3	1	1	1	0	25	Г		Dead	Ball Rebo	unds: 3, 0
	0	2	0	0	1	0	0	13	ı				
	0	14	3	0	0	0	0	28	ı				
	0	3	3	1	0	0	0	23	ı				
	1	0	0	2	2	0	1	21	ı				
	1	3	0	0	0	1	0	9	ı				
		0		0					ı				
	7	103	19	9	14	7	1	63	ı				
			Te	chn	ical	Foul	s::N	ONE					
ı	Pe	riod	bv P	erio	d Sc	orin	a						
١	-		1st			TOT							
	_				-		_						

	MVS	UNA
Biggest lead	4 (1 <sup>st</sup> 16:11)	17 (2 <sup>nd</sup> 14:35)
Best Scoring Run	8(2 <sup>nd</sup> 8:09)	8(1 <sup>st</sup> 6:02)
Lead Changes		5
Times Tied		3
Time with Lead	04:42	33:16

Points from	MVS	UNA	Period by Period Scoring									
Turnovers	10	14		1st	2nd	TOT						
Paint	22	32										
Second Chance	11	6	MVS	31	27	58						
Fast Breaks	6	11	UNA	41	31	72						
Bench	17	33	UNA	41	31	/2						



#### Official Basketball Box Score - Final Alabama A&M at North Ala. 12/08/21 Flowars Hall, Florence 2021-22 Men's Basketball

#### Game 9

Game Time: 6:00 PM Game Duration: 2:01

Offidals: Arthur Vaulk, Freddie Williams, Troy Mathis

|                  | Alabama A&M - 45 Record: 1-5  |  |   |  |  |   |  
   |   
   |   
  |  
   |   |   
   |  |  |  |  |
|------------------|---|--|---|--|--|---
--
--
--
---
--
--|---
---|--|--
--|--|
|                  |   | FG   | 3P  | FT   | Re   | bou   | nds  
   | Fo  
   | uls   
  | тв   
   | ۸.  | τ0  
   | от   | Blo  | cks  | +/-  |
| Name             | Min   | M-A  | M-A   | M-A  | OR   | DR  | TOT  
   | PF  
   | FD  
  | '"   
   | АЗ  | 10  
   | 31   | BS   | BA   | +/-  |
| Jalen Johnson F  | 32:56   | 4-9  | 0-0   | 3-4  | 4  | 3   | 7  
   | 1   
   | 3   
  | 11   
   | 1   | 3   
   | 0  | 0  | 0  | -14  |
| EJ Williams C    | 17:46   | 2-5  | 0-0   | 0-2  | 0  | 2   | 2  
   | 3   
   | 5   
  | 4  
   | 0   | 1   
   | 1  | 0  | 1  | -8   |
| Cameron Tucker G | 26:33   | 1-8  | 0-2   | 0-0  | 4  | 2   | 6  
   | 0   
   | 1   
  | 2  
   | 3   | 3   
   | 1  | 0  | 2  | -14  |
| Garrett Hicks G  | 37:05   | 6-16   | 2-7   | 2-2  | 0  | 3   | 3  
   | 4   
   | 3   
  | 16   
   | 0   | 6   
   | 1  | 0  | 2  | -13  |
| Eric Lee G       | 24:35   | 2-6  | 0-2   | 1-2  | 2  | 1   | 3  
   | 4   
   | 2   
  | 5  
   | 0   | 1   
   | 0  | 1  | 0  | -2   |
| Dailin Smith     | 17:22   | 0-3  | 0-2   | 2-2  | 0  | 3   | 3  
   | 5   
   | 1   
  | 2  
   | 0   | 1   
   | 1  | 0  | 0  | -5   |
| Brandon Powell   | 23:13   | 1-1  | 0-0   | 3-4  | 0  | 4   | 4  
   | 5   
   | 2   
  | 5  
   | 0   | 3   
   | 0  | 1  | 0  | -4   |
| Anjay Cortez     | 16:04   | 0-3  | 0-0   | 0-0  | 0  | 4   | 4  
   | 2   
   | 2   
  | 0  
   | 0   | 0   
   | 1  | 1  | 0  | 4  |
| DJ Fairley       | 04:26   | 0-1  | 0-0   | 0-0  | 0  | 0   | 0  
   | 0   
   | 0   
  | 0  
   | 0   | 0   
   | 0  | 0  | 0  | 1  |
| 1                |   |  |   |  | 3  | 5   | 8  
   |   
   |   
  | 0  
   |   | 0   
   |  |  |  |  |
| ls               |   | 16-52  | 2-13  | 11-16  | 13   | 27  | 40   
   | 24  
   | 19  
  | 45   
   | 4   | 18  
   | 5  | 3  | 5  | -11  |
|                  | Jalien Johnson  EJ Williams  C Cameron Tucker  G Garrett Hicks  G Firic Lee  G Dailin Smith  Brandon Powell  Anjay Cortez  D J Fairley  1 | Jalen Johnson   F   32:56   EJ Williams   C   17:46   Cameron Tucker   G   26:33   Garrett Hicks   G   37:05   Eric Lee   G   42:55   Dallin Smith   17:22   Brandon Powell   23:13   Anjay Cortez   16:04   DJ Pairley   04:26   S   18:05   S   18 | Name         Min         Ms.           Jalen Johnson         F         32:56         4-9           Li Williams         C         17:46         2:5           Cameron Tucker         G         26:33         1-8           Eric Le         G         24:35         2-6           Dalin Smith         17:22         0-3           Brandon Powell         23:13         1-1           Anjay Cortez         16:04         0-3           DJ Fairley         04:26         10-1 | Name         Min         MA         M-A           Jalen Johnson         F         32:56         4-9         0-0           EU Williams         C         17:46         2-5         0-0           Cameron Tucker         G         26:33         1-8         0-2           Garrett Hicks         G         37:05         6-16         2-7           Eric Lee         G         24:35         2-6         0-2           Dalin Smith         17:22         0-3         0-2           Brandon Powell         23:13         1-1         0-0           Anjay Cortez         16:04         0-3         0-0           DJ Fairley         04:26         10-1         0-0 | Name         Min         text         text         MA           Jatien Johnson         F         32:56         4-9         0-0         0-2         0-0         0-2         0-0         0-2         0-0         0-2         0-0         0-2         0-0         0-2         0-0         0-2         0-0         0-2         0-0         0-2         0-0         0-2         0-0         0-2         0-2         0-0         0-2         0-2         0-2         1-2         0-0         0-2         1-2         0-2         1-2         0-2         1-2         0-2         0-2         2-2         0-2         0-2         2-2         0-2 | Name         Min         th-A         th-A         th-A         o-A         o-A | Name         Min         MA         IIA         MA         OR         DR           Jalen Johnson         F         32:56         4-9         0-0         3:4         4         3         2         0         2         0         2         2         0         2         2         0         2         2         0         2         2         0         2         2         0         2         2         0         2         2         0         3         6         0-2         0.2         2         0         3         6         0-2         1:2         2         1         2         1         0         0         0         0         4         0 <td>Name         Min         Ms.         MeA         Ms.         Ms.         os.         os.         os.         os.         to total         total         total         os.         os.         total         d.         3         7         Education         control         d.         d.<td>Name         Min         M-A         M-A         M-A         M-A         OR JR         TOT         PF           Jalen Johnson         FT         32:56         40         3         7         17         PF           LE Williams         C1 7:46         2-5         00         0.2         0         2         2         2         3           Cameron Tucker         G         26:33         1-8         0.2         0.0         4         2         6         0         2         0.2         0.2         3         3         4           Eric Lee         G         24:35         2-6         0-2         1-2         2         1         3         3         3         4         4         3         7         1         4         4         3         7         1         4         4         3         7         3         3         4         4         4         3         7         4         4         2         4         0         4         4         2         4         0         4         4         2         4         0         4         4         2         2         0         0         0         <td< td=""><td>Name         Min         LMA         MsA         MsA         OR         DR         TOT         PF         FD           Jalen Johnson         F         32:56         9         0.0         3.4         3         7         13         5           EW Milliams         C1 7:46         2.5         0.0         0.2         0         2         2         2         3         3         5           Cameron Tucker         G         26:33         1.8         0.2         0.0         0.4         2         2         0         3         4         3         7         3         4         3         7         3         4         3         7         3         4         2         2         2         2         2         2         3         3         4         3         4         3         7         3         4         3         7         3         4         3         7         3         4         3         7         2         2         2         2         2         3         3         4         4         2         2         2         2         3         3         5         5         2</td><td>Name         Min         Ms.         lika         Ms.         or.         No.         or.         of.         of.<!--</td--><td>Name         Min         Ms.         Min         Ms.         Ns.         Ns.<td>Name         Min         Ms.A         Ms.B         Ms.D         Ms.D         Ms.D         Ms.D         Ms.D         Ms.D</td><td>Name         Min         Id-A         Id-A</td><td>Name         Min         Lea         MsA         MsA         OR         DR         TOF         FP         FO         TP         AS         TO         ST         Iss           Jatien Johnson         F         3:256         4-9         0-0         0-2         0         2         2         2         3         5         1         1         3         0         0           Cameron Tucker         G         26:33         1-8         0-2         0-0         4         2         6         0         1         1         0         0         1         1         0         1         1         0         0         0         0         0         2         1         3         5         1         1         1         1         0         &lt;</td><td>Name         Min         Ms.4         Ms.4         Ms.0         Rope of the part o</td></td></td></td<></td></td> | Name         Min         Ms.         MeA         Ms.         Ms.         os.         os.         os.         os.         to total         total         total         os.         os.         total         d.         3         7         Education         control         d.         d. <td>Name         Min         M-A         M-A         M-A         M-A         OR JR         TOT         PF           Jalen Johnson         FT         32:56         40         3         7         17         PF           LE Williams         C1 7:46         2-5         00         0.2         0         2         2         2         3           Cameron Tucker         G         26:33         1-8         0.2         0.0         4         2         6         0         2         0.2         0.2         3         3         4           Eric Lee         G         24:35         2-6         0-2         1-2         2         1         3         3         3         4         4         3         7         1         4         4         3         7         1         4         4         3         7         3         3         4         4         4         3         7         4         4         2         4         0         4         4         2         4         0         4         4         2         4         0         4         4         2         2         0         0         0         <td< td=""><td>Name         Min         LMA         MsA         MsA         OR         DR         TOT         PF         FD           Jalen Johnson         F         32:56         9         0.0         3.4         3         7         13         5           EW Milliams         C1 7:46         2.5         0.0         0.2         0         2         2         2         3         3         5           Cameron Tucker         G         26:33         1.8         0.2         0.0         0.4         2         2         0         3         4         3         7         3         4         3         7         3         4         3         7         3         4         2         2         2         2         2         2         3         3         4         3         4         3         7         3         4         3         7         3         4         3         7         3         4         3         7         2         2         2         2         2         3         3         4         4         2         2         2         2         3         3         5         5         2</td><td>Name         Min         Ms.         lika         Ms.         or.         No.         or.         of.         of.<!--</td--><td>Name         Min         Ms.         Min         Ms.         Ns.         Ns.<td>Name         Min         Ms.A         Ms.B         Ms.D         Ms.D         Ms.D         Ms.D         Ms.D         Ms.D</td><td>Name         Min         Id-A         Id-A</td><td>Name         Min         Lea         MsA         MsA         OR         DR         TOF         FP         FO         TP         AS         TO         ST         Iss           Jatien Johnson         F         3:256         4-9         0-0         0-2         0         2         2         2         3         5         1         1         3         0         0           Cameron Tucker         G         26:33         1-8         0-2         0-0         4         2         6         0         1         1         0         0         1         1         0         1         1         0         0         0         0         0         2         1         3         5         1         1         1         1         0         &lt;</td><td>Name         Min         Ms.4         Ms.4         Ms.0         Rope of the part o</td></td></td></td<></td> | Name         Min         M-A         M-A         M-A         M-A         OR JR         TOT         PF           Jalen Johnson         FT         32:56         40         3         7         17         PF           LE Williams         C1 7:46         2-5         00         0.2         0         2         2         2         3           Cameron Tucker         G         26:33         1-8         0.2         0.0         4         2         6         0         2         0.2         0.2         3         3         4           Eric Lee         G         24:35         2-6         0-2         1-2         2         1         3         3         3         4         4         3         7         1         4         4         3         7         1         4         4         3         7         3         3         4         4         4         3         7         4         4         2         4         0         4         4         2         4         0         4         4         2         4         0         4         4         2         2         0         0         0 <td< td=""><td>Name         Min         LMA         MsA         MsA         OR         DR         TOT         PF         FD           Jalen Johnson         F         32:56         9         0.0         3.4         3         7         13         5           EW Milliams         C1 7:46         2.5         0.0         0.2         0         2         2         2         3         3         5           Cameron Tucker         G         26:33         1.8         0.2         0.0         0.4         2         2         0         3         4         3         7         3         4         3         7         3         4         3         7         3         4         2         2         2         2         2         2         3         3         4         3         4         3         7         3         4         3         7         3         4         3         7         3         4         3         7         2         2         2         2         2         3         3         4         4         2         2         2         2         3         3         5         5         2</td><td>Name         Min         Ms.         lika         Ms.         or.         No.         or.         of.         of.<!--</td--><td>Name         Min         Ms.         Min         Ms.         Ns.         Ns.<td>Name         Min         Ms.A         Ms.B         Ms.D         Ms.D         Ms.D         Ms.D         Ms.D         Ms.D</td><td>Name         Min         Id-A         Id-A</td><td>Name         Min         Lea         MsA         MsA         OR         DR         TOF         FP         FO         TP         AS         TO         ST         Iss           Jatien Johnson         F         3:256         4-9         0-0         0-2         0         2         2         2         3         5         1         1         3         0         0           Cameron Tucker         G         26:33         1-8         0-2         0-0         4         2         6         0         1         1         0         0         1         1         0         1         1         0         0         0         0         0         2         1         3         5         1         1         1         1         0         &lt;</td><td>Name         Min         Ms.4         Ms.4         Ms.0         Rope of the part o</td></td></td></td<> | Name         Min         LMA         MsA         MsA         OR         DR         TOT         PF         FD           Jalen Johnson         F         32:56         9         0.0         3.4         3         7         13         5           EW Milliams         C1 7:46         2.5         0.0         0.2         0         2         2         2         3         3         5           Cameron Tucker         G         26:33         1.8         0.2         0.0         0.4         2         2         0         3         4         3         7         3         4         3         7         3         4         3         7         3         4         2         2         2         2         2         2         3         3         4         3         4         3         7         3         4         3         7         3         4         3         7         3         4         3         7         2         2         2         2         2         3         3         4         4         2         2         2         2         3         3         5         5         2 | Name         Min         Ms.         lika         Ms.         or.         No.         or.         of.         of. </td <td>Name         Min         Ms.         Min         Ms.         Ns.         Ns.<td>Name         Min         Ms.A         Ms.B         Ms.D         Ms.D         Ms.D         Ms.D         Ms.D         Ms.D</td><td>Name         Min         Id-A         Id-A</td><td>Name         Min         Lea         MsA         MsA         OR         DR         TOF         FP         FO         TP         AS         TO         ST         Iss           Jatien Johnson         F         3:256         4-9         0-0         0-2         0         2         2         2         3         5         1         1         3         0         0           Cameron Tucker         G         26:33         1-8         0-2         0-0         4         2         6         0         1         1         0         0         1         1         0         1         1         0         0         0         0         0         2         1         3         5         1         1         1         1         0         &lt;</td><td>Name         Min         Ms.4         Ms.4         Ms.0         Rope of the part o</td></td> | Name         Min         Ms.         Min         Ms.         Ns.         Ns. <td>Name         Min         Ms.A         Ms.B         Ms.D         Ms.D         Ms.D         Ms.D         Ms.D         Ms.D</td> <td>Name         Min         Id-A         Id-A</td> <td>Name         Min         Lea         MsA         MsA         OR         DR         TOF         FP         FO         TP         AS         TO         ST         Iss           Jatien Johnson         F         3:256         4-9         0-0         0-2         0         2         2         2         3         5         1         1         3         0         0           Cameron Tucker         G         26:33         1-8         0-2         0-0         4         2         6         0         1         1         0         0         1         1         0         1         1         0         0         0         0         0         2         1         3         5         1         1         1         1         0         &lt;</td> <td>Name         Min         Ms.4         Ms.4         Ms.0         Rope of the part o</td> | Name         Min         Ms.A         Ms.B         Ms.D         Ms.D         Ms.D         Ms.D         Ms.D         Ms.D | Name         Min         Id-A         Id-A | Name         Min         Lea         MsA         MsA         OR         DR         TOF         FP         FO         TP         AS         TO         ST         Iss           Jatien Johnson         F         3:256         4-9         0-0         0-2         0         2         2         2         3         5         1         1         3         0         0           Cameron Tucker         G         26:33         1-8         0-2         0-0         4         2         6         0         1         1         0         0         1         1         0         1         1         0         0         0         0         0         2         1         3         5         1         1         1         1         0         < | Name         Min         Ms.4         Ms.4         Ms.0         Rope of the part o |

Shootii	ng By Pe	riod
1 <sup>st</sup> FG%	7-22	31.8%
3PT%	2-6	33.3%
FT%	3-4	75%
2 <sup>nd</sup> FG%	9-30	30.0%
3PT%	0-7	0.0%
FT%	8-12	66.7%
GM FG%	16-52	30.8%
3PT%	2-13	15.4%
FT%	11-16	68.8%

orth	Ala 56		Re	cord: 6-			_		_	_		_		_	_	-	_	_
				FG	3P	FT			nds		uls	ТР	AS	то	ST	Blo		+/-
NO.	Name		Min	M-A	M-A	M-A	OR	DR	TOT	PF	FD		~0		٠.	BS	BA	
12	Isaac Chatman	F	28:30	1-3	0-0	3-4	1	5	6	2	3	5	0	4	0	0	0	17
14	Payton Youngblood	F	07:21	1-4	1-4	0-0	1	3	4	1	1	3	0	0	0	0	0	5
33	Damian Forrest	F	22:26	2-5	0-0	4-4	4	4	8	4	3	8	0	2	1	0	0	11
3	Jamari Blackmon	G	31:44	2-11	1-7	2-2	1	4	5	1	3	7	4	0	4	2	1	9
11	C.J. Brim	G	31:40	2-6	0-3	4-4	0	1	1	3	3	8	2	1	0	0	0	12
1	Detalian Brown		19:44	1-6	0-4	0-0	2	1	3	2	1	2	0	1	0	1	0	2
2	Daniel Ortiz		25:38	4-12	2-3	2-3	1	2	3	1	4	12	0	1	2	1	2	2
34	Dallas Howell		11:20	0-5	0-4	0-0	1	3	4	1	1	0	2	1	0	0	0	-7
35	Pape Momar Cisse		09:04	0-2	0-0	1-2	2	0	2	2	2	1	0	1	0	1	0	-6
0	Will Soucie		08:40	2-2	0-0	1-2	1	0	1	2	2	5	0	0	1	0	0	7
4	Omar Figueroa		03:53	1-3	1-1	2-2	1	1	2	0	1	5	0	0	0	0	0	3
Tear	n						3	3	6			0		1				
Tota	ls			16-59	5-26	19-23	18	27	45	19	24	56	8	12	8	5	3	11

Shooting By Period												
1 <sup>st</sup> FG%	9-34	26.5%										
3PT9	6 4-18	22.2%										
FT%	5-7	71.4%										
2 <sup>nd</sup> FG%	7-25	28.0%										
3PT9	6 1-8	12.5%										
FT%	14-16	87.5%										
GM FG%	16-59	27.1%										
3PT	6 5-26	19.2%										
FT%	19-23	82.6%										

	AAMU	UNA				
Biggest lead	0 (1st 20:00)	12 (2 <sup>nd</sup> 18:44)				
Best Scoring Run	8(2 <sup>nd</sup> 10:50)	7(2 <sup>nd</sup> 8:23)				
Lead Changes		0				
Times Tied		1				
Time with Lead	00:00	36:48				

Points from	AAMU	UNA	Period b	Feriou by Feriou Scori							
Turnovers	9	17		1st	2nd	TOT					
Paint	26	18									
Second Chance	8	12	AAMU	19	26	45					
Fast Breaks	10	13	UNA	27	29	56					
Berch	7	25	UNA	2/	29	56					

## WILL SOUCIE

6-5 | Freshman | Guard Califon, New Jersey | Gil St. Bernard's

#### **CAREER HIGHS**

Points	16 at Indiana (12-13-20)
Rebounds	7 vs Oakwood (11-25-20)
Assists	7 vs Crowley's Ridge (12-17-20)
Steals	3 vs Oakwood (11-23-21)
Blocks	2 at Kennesaw State (1-16-21)

FG made	7 at Indiana (12-13-20)
FG attempts1	0 at Virgin Islands (11-13-21)
3FG made	2 vs Carver (12-5-21)
3FG attempts	4 vs Carver (12-5-21)
FT made	4 vs Carver (12-6-20)
FT attempts	5 vs Carver (12-6-20)



Minutes ......33 at Indiana (12-13-20)



#### 2021-22 North Ala. Men's Basketball Individual Game-by-Game All games

Page 1/14 as of Dec 13, 2021

#### #0 SOUCIE, Will

				Tot	al	3-Pointe	ers	Free t	hrows		Rebo	unds	5							
Opponent	Date	GS	MIN	FG-FGA	PCT	3FG-3FGA	PCT	FT-FTA	PCT	OFF	DEF	тот	AVG	PF	Α	то	BLK	STL	PTS	AVG
at Mississippi St.	11/10/2021		07:51	0-2	.000	0-0	.000	1-2	.500	1	0	1	1.0	1	1	0	0	0	1	1.0
at Virgin Islands	11/13/2021		17:00	5-10	.500	0-2	.000	0-0	.000	3	3	6	3.5	4	5	1	0	1	10	5.5
vs Manhattan	11/19/2021		11:08	0-2	.000	0-0	.000	0-0	.000	2	0	2	3.0	0	0	0	0	1	0	3.7
vs Iona	11/20/2021		09:34	1-2	.500	0-0	.000	2-2	1.000	2	3	5	3.5	1	1	2	1	0	4	3.8
Oakwood	11/23/2021		13:38	3-6	.500	0-1	.000	1-2	.500	3	0	3	3.4	1	1	1	0	3	7	4.4
at Alabama St.	11/28/2021		01:27	0-0	.000	0-0	.000	0-0	.000	0	0	0	2.8	0	0	0	0	0	0	3.7
Mississippi Val.	12/01/2021		05:51	1-1	1.000	0-0	.000	0-0	.000	0	0	0	2.4	4	0	0	0	0	2	3.4
Carver	12/05/2021		16:44	6-8	.750	2-4	.500	0-0	.000	2	3	5	2.8	1	3	0	0	0	14	4.8
Alabama A&M	12/08/2021		08:40	2-2	1.000	0-0	.000	1-2	.500	1	0	1	2.6	2	0	0	0	1	5	4.8
Totals		0	91:53	18-33	.545	2-7	.286	5-8	.625	14	9	23	2.6	14	11	4	1	6	43	4.8

Games Played	Minutes/ game	Points/ game	FG Pct	3FG Pct	FT Pct	Rebounds/ game	Assists/ game	Turnovers/ game	Assist/Turnover ratio	Steals/ game	Blocks/ game
9	10.2	4.8	54.5	28.6	62.5	2.6	1.2	0.4	2.8	0.7	0.1

## **DETALIAN BROWN**

6-3 | Freshman | Guard Chicago, Illinois | Uplift HS

#### **CAREER HIGHS**

Points	22 vs Bellarmine (2-13-21)
Rebounds	4 at Indiana (12-13-20)
	4 vs Stetson (1-9-21)
	4 at North Florida (1-29-21)
Assists	5 vs Carver (12-6-20)
	5 at Indiana (12-13-20)
Steals	4 vs Oakwood (11-23-21)

FG made	7 vs Bellarmine (2-13-21)
FG attempts	13 at Indiana (12-13-20)
3FG made	6 vs Bellarmine (2-13-21)
3FG attempts	9 vs Bellarmine (2-13-21)
FT made	5 vs lona (11-20-21)
FT attempts	6 vs lona (11-20-21)
Blocks	1 (5 times)



Minutes ......29 (4 times)



2021-22 North Ala. Men's Basketball Individual Game-by-Game All games

Page 2/14 as of Dec 13, 2021

#### **#1 BROWN, Detalian**

			Tota	al	3-Point	ers	Free throws			Rebo	unds	5								
Opponent	Date	GS	MIN	FG-FGA	PCT	3FG-3FGA	PCT	FT-FTA	PCT	OFF	DEF	тот	AVG	PF	Α	то	BLK	STL	PTS	AVG
at Mississippi St.	11/10/2021		21:33	2-10	.200	2-8	.250	0-0	.000	1	2	3	3.0	1	0	3	1	1	6	6.0
vs Manhattan	11/19/2021		22:25	1-5	.200	0-1	.000	2-2	1.000	0	2	2	2.5	1	1	2	0	1	4	5.0
vs Iona	11/20/2021		17:41	0-6	.000	0-2	.000	5-6	.833	0	3	3	2.7	0	0	1	0	0	5	5.0
Oakwood	11/23/2021		18:15	4-9	.444	0-4	.000	4-4	1.000	1	2	3	2.8	2	3	0	0	4	12	6.8
at Alabama St.	11/28/2021		17:42	1-6	.167	0-3	.000	0-0	.000	1	0	1	2.4	3	3	1	0	0	2	5.8
Mississippi Val.	12/01/2021		19:38	2-7	.286	0-2	.000	1-2	.500	0	1	1	2.2	1	1	2	0	3	5	5.7
Carver	12/05/2021		24:26	1-10	.100	1-7	.143	0-0	.000	0	2	2	2.1	0	1	0	0	1	3	5.3
Alabama A&M	12/08/2021		19:44	1-6	.167	0-4	.000	0-0	.000	2	1	3	2.3	2	0	1	1	0	2	4.9
Totals		0	161:24	12-59	.203	3-31	.097	12-14	.857	5	13	18	2.3	10	9	10	2	10	39	4.9

Games Played	Minutes/ game	Points/ game	FG Pct	3FG Pct	FT Pct	Rebounds/ game	Assists/ game	Turnovers/ game	Assist/Turnover ratio	Steals/ game	Blocks/ game
8	20.2	4.9	20.3	9.7	85.7	2.3	1.1	1.3	0.9	1.3	0.3

## **DANIEL ORTIZ**

6-0 | Freshman | Guard Shreveport, Louisiana | Calvary Baptist

#### **CAREER HIGHS**

Points	22 vs Carver (12-5-21)
Rebounds7	vs Mississippi Valley St. (12-1-21)
Assists	3 vs Oakwood (11-23-21)
Steals	4 at Virgin Islands (11-13-21)
FG made	6 at Virgin Islands (11-13-21)
FG attempts .	13 vs Oakwood (11-23-21)
	13 vs Carver (12-5-21)

3FG made4 at Virgin Islands (11-13-21)
4 vs Oakwood (11-23-21)
4 vs Carver (12-5-21)
3FG attempts7 vs Oakwood (11-23-21)
7 vs Carver (12-5-21)
FT made5 vs lona (11-20-21)
FT attempts 7 vs lona (11-20-21)



Blocks ......2 vs Oakwood (11-23-21) Minutes ................ 25:10 vs Oakwood (11-23-21)



2021-22 North Ala. Men's Basketball Individual Game-by-Game All games

Page 3/14 as of Dec 13, 2021

#### #2 ORTIZ, Daniel

				Tota	al	3-Point	ers	Free tl	nrows		Rebo	unds	5							
Opponent	Date	GS	MIN	FG-FGA	PCT	3FG-3FGA	PCT	FT-FTA	PCT	OFF	DEF	тот	AVG	PF	Α	TO	BLK	STL	PTS	AVG
at Mississippi St.	11/10/2021		12:32	1-4	.250	0-3	.000	0-0	.000	1	0	1	1.0	1	2	1	0	0	2	2.0
at Virgin Islands	11/13/2021		23:00	6-8	.750	4-4	1.000	4-4	1.000	0	2	2	1.5	0	6	1	0	4	20	11.0
vs Manhattan	11/19/2021		05:17	1-4	.250	0-0	.000	0-0	.000	1	0	1	1.3	0	0	0	0	1	2	8.0
vs Iona	11/20/2021		21:56	3-11	.273	0-1	.000	5-7	.714	2	0	2	1.5	2	0	0	0	0	11	8.8
Oakwood	11/23/2021		25:10	5-13	.385	4-7	.571	0-0	.000	0	2	2	1.6	3	3	2	2	2	14	9.8
at Alabama St.	11/28/2021		15:48	5-8	.625	3-4	.750	2-2	1.000	0	2	2	1.7	1	1	2	0	0	15	10.7
Mississippi Val.	12/01/2021		20:44	2-4	.500	1-3	.333	2-2	1.000	0	7	7	2.4	1	3	3	0	1	7	10.1
Carver	12/05/2021		17:03	9-13	.692	4-7	.571	0-0	.000	1	6	7	3.0	0	1	0	0	2	22	11.6
Alabama A&M	12/08/2021		25:38	4-12	.333	2-3	.667	2-3	.667	1	2	3	3.0	1	0	1	1	2	12	11.7
Totals		0	167:08	36-77	.468	18-32	.563	15-18	.833	6	21	27	3.0	9	16	10	3	12	105	11.7

Games Played	Minutes/ game	Points/ game	FG Pct	3FG Pct	FT Pct	Rebounds/ game	Assists/ game	Turnovers/ game	Assist/Turnover ratio	Steals/ game	Blocks/ game
9	18.6	11.7	46.8	56.3	83.3	3.0	1.8	1.1	1.6	1.3	0.3

## **JAMARI BLACKMON**

6-1 | Junior | Guard Hoover, Alabama | Hoover HS

#### **CAREER HIGHS**

Points	27 at Jacksonville (2-1-20)
Rebounds	. 9 vs. Jacksonville State (12-1-18)
Assists	9 vs. Carver (11-10-19)
Steals	5 at Stetson (2-23-19)
Blocks	1 vs. (11 times)



FT attempts ...15 vs. Jacksonville State (12-1-18) Minutes .......42 at NJIT (1-27-19)



2021-22 North Ala. Men's Basketball Individual Game-by-Game All games

Page 4/14 as of Dec 13, 2021

#### #3 BLACKMON, Jamari

				Tota	al	3-Pointe	ers	Free tl	hrows		Rebo	und	5							
Opponent	Date	GS	MIN	FG-FGA	PCT	3FG-3FGA	PCT	FT-FTA	PCT	OFF	DEF	тот	AVG	PF	Α	то	BLK	STL	PTS	AVG
at Mississippi St.	11/10/2021	*	27:28	6-10	.600	2-6	.333	0-0	.000	0	2	2	2.0	1	3	2	0	1	14	14.0
at Virgin Islands	11/13/2021	*	17:00	1-2	.500	1-2	.500	4-4	1.000	0	2	2	2.0	4	3	1	0	0	7	10.5
vs Manhattan	11/19/2021	*	30:58	4-10	.400	2-4	.500	3-3	1.000	0	0	0	1.3	2	2	4	0	0	13	11.3
vs Iona	11/20/2021	*	28:43	1-7	.143	1-5	.200	8-8	1.000	1	2	3	1.8	1	0	3	0	1	11	11.3
Oakwood	11/23/2021	*	19:20	1-5	.200	1-5	.200	6-6	1.000	0	2	2	1.8	3	3	0	0	2	9	10.8
at Alabama St.	11/28/2021	*	29:57	3-13	.231	1-6	.167	0-1	.000	1	2	3	2.0	1	6	2	0	0	7	10.2
Mississippi Val.	12/01/2021	*	24:24	3-7	.429	3-7	.429	1-2	.500	0	5	5	2.4	0	3	5	0	1	10	10.1
Carver	12/05/2021	*	16:16	3-6	.500	2-4	.500	2-2	1.000	1	0	1	2.3	0	3	1	1	3	10	10.1
Alabama A&M	12/08/2021	*	31:44	2-11	.182	1-7	.143	2-2	1.000	1	4	5	2.6	1	4	0	2	4	7	9.8
Totals		9	225:50	24-71	.338	14-46	.304	26-28	.929	4	19	23	2.6	13	27	18	3	12	88	9.8

Games Played	Minutes/ game	Points/ game	FG Pct	3FG Pct	FT Pct	Rebounds/ game	Assists/ game	Turnovers/ game	Assist/Turnover ratio	Steals/ game	Blocks/ game
9	25.1	9.8	33.8	30.4	92.9	2.6	3.0	2.0	1.5	1.3	0.3

## **OMAR FIGUEROA**

6-0 | Freshman | Guard Carolina, Puerto Rico | Orlando Christian Prep

#### **CAREER HIGHS**

Points	
Rebound	s5 vs Carver (12-5-21)
Assists	3 vs Carver (12-5-21)
Steals	2 at Virgin Islands (11-13-21)
Blocks	1 vs Carver (12-5-21)
Minutes .	20:00 at Virgin Islands (11-13-21)



FT attempts ....2 at Mississippi State (11-10-21) 2 vs Carver (12-5-21)

2 vs Alabama A&M (12-8-21)



2021-22 North Ala. Men's Basketball Individual Game-by-Game All games

Page 5/14 as of Dec 13, 2021

#### #4 FIGUEROA, Omar

				Tot	al	3-Point	ers	Free th	nrows	F	Rebo	unds	5							
Opponent	Date	GS	MIN	FG-FGA	PCT	3FG-3FGA	PCT	FT-FTA	PCT	OFF	DEF	тот	AVG	PF	Α	то	BLK	STL	PTS	AVG
at Mississippi St.	11/10/2021		11:44	2-5	.400	1-3	.333	2-2	1.000	1	0	1	1.0	2	0	1	0	0	7	7.0
at Virgin Islands	11/13/2021		20:00	5-14	.357	1-7	.143	0-1	.000	0	0	0	0.5	4	1	0	0	2	11	9.0
vs Manhattan	11/19/2021		11:20	2-5	.400	0-0	.000	1-1	1.000	0	1	1	0.7	0	0	0	0	0	5	7.7
vs Iona	11/20/2021		08:52	1-3	.333	0-0	.000	0-0	.000	0	2	2	1.0	1	1	0	0	0	2	6.3
Oakwood	11/23/2021		13:33	4-8	.500	1-3	.333	0-0	.000	2	2	4	1.6	1	2	2	0	1	9	6.8
at Alabama St.	11/28/2021		02:28	0-2	.000	0-1	.000	0-0	.000	0	1	1	1.5	0	0	0	0	0	0	5.7
Mississippi Val.	12/01/2021		05:51	1-1	1.000	0-0	.000	0-0	.000	0	0	0	1.3	0	0	3	0	0	2	5.1
Carver	12/05/2021		17:51	3-7	.429	2-5	.400	1-2	.500	2	3	5	1.8	0	3	1	1	1	9	5.6
Alabama A&M	12/08/2021		03:53	1-3	.333	1-1	1.000	2-2	1.000	1	1	2	1.8	0	0	0	0	0	5	5.6
Totals		0	95:32	19-48	.396	6-20	.300	6-8	.750	6	10	16	1.8	8	7	7	1	4	50	5.6

Games Played	Minutes/ game	Points/ game	FG Pct	3FG Pct	FT Pct	Rebounds/ game	Assists/ game	Turnovers/ game	Assist/Turnover ratio	Steals/ game	Blocks/ game
9	10.6	5.6	39.6	30.0	75.0	1.8	0.8	0.8	1.0	0.4	0.1

# SAWYER WRIGHT 6-8 | Freshman | Center Tuscumbia, Alabama | Deshler HS

#### **CAREER HIGHS**

Points	3 vs Carver (12-5-21)
Rebounds	4 vs Carver (12-5-21)
Assists	N/A
Steals	1 vs Oakwood (11-23-21)
Blocks	1 vs. Oakwood (11-25-20)
	1 vs Carver (12-5-21)

FG made	1 vs Oakwood (11-23-21)
	1 vs Carver (12-5-21)
FG attempts	3 vs Carver (12-5-21)
3FG made	N/A
3FG attempts	N/A
FT made	1 vs Carver (12-5-21)
FT attempts	2 vs Carver (12-5-21)



Minutes ...... 10 vs. Carver (12-6-20)



2021-22 North Ala. Men's Basketball Individual Game-by-Game All games

Page 6/14 as of Dec 13, 2021

#### **#10 WRIGHT, Sawyer**

Total						3-Point	Free th	Rebounds												
Opponent	Date	GS	MIN	FG-FGA	PCT	3FG-3FGA	PCT	FT-FTA	PCT	OFF	DEF	тот	AVG	PF	A	то	BLK	STL	PTS	AVG
at Mississippi St.	11/10/2021		01:15	0-0	.000	0-0	.000	0-0	.000	0	0	0	0.0	0	0	0	0	0	0	0.0
at Virgin Islands	11/13/2021		07:00	0-0	.000	0-0	.000	0-0	.000	0	0	0	0.0	3	0	0	0	0	0	0.0
vs Iona	11/20/2021		00:45	0-0	.000	0-0	.000	0-0	.000	0	0	0	0.0	0	0	0	0	0	0	0.0
Oakwood	11/23/2021		05:25	1-2	.500	0-0	.000	0-0	.000	2	0	2	0.5	0	0	1	0	1	2	0.5
Carver	12/05/2021		06:46	1-3	.333	0-0	.000	1-2	.500	1	3	4	1.2	1	0	0	1	0	3	1.0
Totals		0	21:11	2-5	.400	0-0	.000	1-2	.500	3	3	6	1.2	4	0	1	1	1	5	1.0

	,	9										
	Games Played	Minutes/ game	Points/ game	FG Pct	3FG Pct	FT Pct	Rebounds/ game	Assists/ game	Turnovers/ game	Assist/Turnover ratio	Steals/ game	Blocks/ game
ĺ	5	4.2	1.0	40.0	0.0	50.0	1.2	0.0	0.2	0.0	0.2	0.2

# C.J. BRIM 5-9 | Senior | Guard Tupelo, Mississippi | Shannon HS

#### **CAREER HIGHS**

Points	22 at Alabama A&M (12-20-19)
Rebounds	8 at Kennesaw State (1-23-20)
Assists	8 at Kennesaw State (1-23-20)
Steals	3 at Lipscomb (1-11-20)
FG made	9 at Kennesaw State (1-15-21)
FG attempts .	13 at Jacksonville (2-1-20)
	13 at Kennesaw State (1-15-21)

3FG made	6 at Alabama A&M (12-20-19)
3FG attempts.	5 (6 times)
FT made	7 at South Carolina (11-6-19)
	7 at Alabama A&M (12-20-19)
	7 vs. FGCU (1-18-20)
FT attempts	9 at South Carolina (11-6-19)
Blocks	1 at Kennesaw State (1-15-21)







#### 2021-22 North Ala. Men's Basketball Individual Game-by-Game All games

Page 7/14 as of Dec 13, 2021

#### #11 BRIM, C.J.

				Tota	al	3-Point	ers	Free t	hrows		Rebo	unds	5							
Opponent	Date	GS	MIN	FG-FGA	PCT	3FG-3FGA	PCT	FT-FTA	PCT	OFF	DEF	тот	AVG	PF	Α	то	BLK	STL	PTS	AVG
at Mississippi St.	11/10/2021	*	22:24	1-5	.200	0-0	.000	0-0	.000	0	1	1	1.0	0	4	3	0	2	2	2.0
at Virgin Islands	11/13/2021	*	24:00	5-9	.556	0-2	.000	0-0	.000	1	1	2	1.5	2	4	0	0	2	10	6.0
vs Manhattan	11/19/2021	*	23:44	2-7	.286	0-2	.000	0-0	.000	0	3	3	2.0	3	1	0	0	1	4	5.3
vs Iona	11/20/2021	*	31:24	4-12	.333	0-1	.000	1-2	.500	1	3	4	2.5	1	1	2	0	1	9	6.3
Oakwood	11/23/2021	*	18:11	3-4	.750	3-4	.750	2-2	1.000	0	3	3	2.6	2	2	3	0	2	11	7.2
at Alabama St.	11/28/2021	*	32:50	4-8	.500	0-1	.000	5-6	.833	1	2	3	2.7	2	5	2	0	1	13	8.2
Mississippi Val.	12/01/2021	*	31:54	4-5	.800	1-1	1.000	0-0	.000	0	6	6	3.1	1	3	2	0	1	9	8.3
Carver	12/05/2021	*	17:32	5-7	.714	3-5	.600	0-0	.000	1	5	6	3.5	1	3	1	0	2	13	8.9
Alabama A&M	12/08/2021	*	31:40	2-6	.333	0-3	.000	4-4	1.000	0	1	1	3.2	3	2	1	0	0	8	8.8
Totals		9	233:39	30-63	.476	7-19	.368	12-14	.857	4	25	29	3.2	15	25	14	0	12	79	8.8

Games Played	Minutes/ game	Points/ game	FG Pct	3FG Pct	FT Pct	Rebounds/ game	Assists/ game	Turnovers/ game	Assist/Turnover ratio	Steals/ game	Blocks/ game
9	26.0	8.8	47.6	36.8	85.7	3.2	2.8	1.6	1.8	1.3	0.0

# 2 ISAAC CHATMAN 6-6 | Junior | Forward Cordova, Alabama | Cordova HS

#### **CAREER HIGHS**

Points	19 vs Jacksonville (1-22-21)
Rebounds	9 at Indiana (12-13-20)
Assists	2 vs Carver (12-6-20)
	2 vs Crowley's Ridge (12-17-20)
	2 vs Iona (11-20-21)
Steals	2 vs Troy (12-10-20)
	2 vs Manhattan (11-19-21)
Blocks	3 at Alabama State (11-28-21)

FG made	5 vs Carver (12-5-21)
FG attempts .	9 vs Jacksonville (1-22-21)
Steals	.5 vs Freed-Hardeman (12-20-20)
3FG made	2 vs Manhattan (11-19-21)
3FG attempts	2 (4 times)
FT made	11 vs Jacksonville (1-22-21)
FT attempts	12 vs Jacksonville (1-22-21)



Minutes ......29 vs Carver (12-6-20) 29 vs Jacksonville (1-22-21)



2021-22 North Ala. Men's Basketball Individual Game-by-Game All games

Page 8/14 as of Dec 13, 2021

#### **#12 CHATMAN, Isaac**

				Tot	al	3-Point	ers	Free tl	hrows		Rebo	unds	5							
Opponent	Date	GS	MIN	FG-FGA	PCT	3FG-3FGA	PCT	FT-FTA	PCT	OFF	DEF	тот	AVG	PF	Α	то	BLK	STL	PTS	AVG
at Mississippi St.	11/10/2021	*	25:59	4-4	1.000	1-1	1.000	0-0	.000	0	6	6	6.0	4	0	1	1	1	9	9.0
at Virgin Islands	11/13/2021	*	24:00	3-6	.500	1-2	.500	0-0	.000	1	3	4	5.0	2	1	1	1	1	7	8.0
vs Manhattan	11/19/2021	*	24:46	2-4	.500	0-0	.000	2-2	1.000	2	2	4	4.7	5	1	1	1	2	6	7.3
vs Iona	11/20/2021	*	21:22	1-4	.250	0-1	.000	0-0	.000	1	1	2	4.0	5	2	2	1	1	2	6.0
Oakwood	11/23/2021	*	13:33	2-6	.333	0-2	.000	0-0	.000	2	3	5	4.2	3	1	0	1	0	4	5.6
at Alabama St.	11/28/2021	*	22:18	3-6	.500	1-1	1.000	0-0	.000	5	4	9	5.0	5	0	2	3	0	7	5.8
Mississippi Val.	12/01/2021	*	20:33	2-4	.500	0-1	.000	0-0	.000	0	1	1	4.4	2	0	0	1	0	4	5.6
Carver	12/05/2021	*	13:44	5-6	.833	1-1	1.000	1-2	.500	3	1	4	4.4	1	0	1	0	1	12	6.4
Alabama A&M	12/08/2021	*	28:30	1-3	.333	0-0	.000	3-4	.750	1	5	6	4.6	2	0	4	0	0	5	6.2
Totals		9	194:45	23-43	.535	4-9	.444	6-8	.750	15	26	41	4.6	29	5	12	9	6	56	6.2

Games Played	Minutes/ game	Points/ game	FG Pct	3FG Pct	FT Pct	Rebounds/ game	Assists/ game	Turnovers/ game	Assist/Turnover ratio	Steals/ game	Blocks/ game
9	21.6	6.2	53.5	44.4	75.0	4.6	0.6	1.3	0.4	0.7	1.0

# PAYTON YOUNGBLOOD 6-5 | Graduate | Forward Birmingham, Alabama | Oak Mountain HS

#### **CAREER HIGHS**

Points	26 vs. FGCU (3-5-21)
Rebounds	9 vs Manhattan (11-19-21)
Assists	4 vs. Blue Mountain (11-10-18)
4	at South Dakota State (11-19-19)
	4 vs. Jacksonville (1-22-21)
Steals	3 vs. Blue Mountain (11-10-18)
	3 vs. North Florida (1-4-20)

Blocks	3 at Troy (12-4-19)
	3 vs. Troy (12-10-20)
	3 vs. FGCU (3-5-21)
FG made	8 vs. FGCU (3-5-21)
FG attempts	12 vs. Samford (11-16-19)
3FG made	5 vs. Carver (12-6-19)
	5 vs. FGCU (3-5-21)
	5 vs Oakwood (11-23-21)
3FGA	9 vs Virgin Islands (11-13-21)



Minutes ......35 (4 times)



2021-22 North Ala. Men's Basketball Individual Game-by-Game All games

Page 9/14 as of Dec 13, 2021

#### #14 YOUNGBLOOD, Payton

				Tota	al	3-Point	ers	Free th	rows	ı	Rebo	unds	5							
Opponent	Date	GS	MIN	FG-FGA	PCT	3FG-3FGA	PCT	FT-FTA	PCT	OFF	DEF	тот	AVG	PF	Α	то	BLK	STL	PTS	AVG
at Mississippi St.	11/10/2021	*	19:17	1-6	.167	1-5	.200	0-0	.000	3	1	4	4.0	0	0	3	0	1	3	3.0
at Virgin Islands	11/13/2021	*	20:00	3-10	.300	2-9	.222	0-0	.000	1	3	4	4.0	3	1	1	0	0	8	5.5
vs Manhattan	11/19/2021	*	30:42	4-8	.500	3-5	.600	0-0	.000	1	8	9	5.7	2	0	1	0	2	11	7.3
vs Iona	11/20/2021	*	22:18	4-8	.500	1-5	.200	0-0	.000	1	2	3	5.0	2	1	0	1	2	9	7.8
Oakwood	11/23/2021	*	12:56	5-7	.714	5-6	.833	0-0	.000	0	0	0	4.0	2	2	0	0	0	15	9.2
at Alabama St.	11/28/2021	*	27:57	4-6	.667	4-5	.800	2-3	.667	0	1	1	3.5	3	0	1	0	1	14	10.0
Mississippi Val.	12/01/2021	*	24:22	5-6	.833	3-4	.750	0-0	.000	2	3	5	3.7	2	0	2	0	0	13	10.4
Carver	12/05/2021	*	09:03	2-4	.500	1-3	.333	0-0	.000	1	2	3	3.6	1	0	0	0	0	5	9.8
Alabama A&M	12/08/2021	*	07:21	1-4	.250	1-4	.250	0-0	.000	1	3	4	3.7	1	0	0	0	0	3	9.0
Totals		9	173:56	29-59	.492	21-46	.457	2-3	.667	10	23	33	3.7	16	4	8	1	6	81	9.0

Games Played	Minutes/ game	Points/ game	FG Pct	3FG Pct	FT Pct	Rebounds/ game	Assists/ game	Turnovers/ game	Assist/Turnover ratio	Steals/ game	Blocks/ game
9	19.3	9.0	49.2	45.7	66.7	3.7	0.4	0.9	0.5	0.7	0.1

# 23 DERAJE AGBAOSI 6-8 | Freshman | Forward Union, New Jersey | PHH Prep

#### **CAREER HIGHS**

Points	4 vs Oakwood (11-23-21)
Rebounds	2 (4 times)
Assists	1 vs Oakwood (11-23-21)
Blocks	1 vs Oakwood (11-23-21)
Steals	2 vs Carver (12-5-21)
FG made	1 vs Oakwood (11-23-21)

FG attempts	4 vs Carver (12-5-21)
3FG made	N/A
3FG attempts	1 vs Carver (12-5-21)
FT made	2 vs Oakwood (11-23-21)
FT attempts	2 vs Oakwood (11-23-21)
	2 vs Carver (12-5-21)
Minutes	11:04 vs Carver (12-5-21)





2021-22 North Ala. Men's Basketball Individual Game-by-Game All games

Page 10/14 **as of Dec 13, 2021** 

#### #23 AGBAOSI, Deraje

			Tota	al	3-Point	ers	Free tl	irows	I	Rebo	und	5								
Opponent	Date	GS	MIN	FG-FGA	PCT	3FG-3FGA	PCT	FT-FTA	PCT	OFF	DEF	тот	AVG	PF	Α	TO I	BLK	STL	PTS	AVG
at Mississippi St.	11/10/2021		04:08	0-2	.000	0-0	.000	0-0	.000	0	0	0	0.0	3	0	0	0	1	0	0.0
vs Manhattan	11/19/2021		04:14	0-0	.000	0-0	.000	0-0	.000	0	2	2	1.0	0	0	2	0	0	0	0.0
Oakwood	11/23/2021		10:21	1-3	.333	0-1	.000	2-2	1.000	0	2	2	1.3	0	1	1	1	1	4	1.3
Carver	12/05/2021		11:04	0-4	.000	0-1	.000	0-2	.000	0	2	2	1.5	1	0	2	0	2	0	1.0
Totals		0	29:47	1-9	.111	0-2	.000	2-4	.500	0	6	6	1.5	4	1	5	1	4	4	1.0


•											
Games Played	Minutes/ game	Points/ game	FG Pct	3FG Pct	FT Pct	Rebounds/ game	Assists/ game	Turnovers/ game	Assist/Turnover ratio	Steals/ game	Blocks/ game
4	7.4	1.0	11.1	0.0	50.0	1.5	0.3	1.3	0.2	1.0	0.3

# 24 ALEKSA MATIC 6-4 | Junior | Guard Belgrade, Serbia | Sportksa Gimnazija

#### **CAREER HIGHS**

Points	15 vs. Huntingdon (12-13-18)
Rebounds.	3 (5 times)
Assists	3 vs. Bellarmine (2-13-21)
Steals	2 vs. Huntingdon (12-13-18)
	2 vs Oakwood (11-23-21)
Blocks	2 vs. Crowley's Ridge (12-17-20)

FG made	4 vs. Huntingdon (12-13-18)
	4 vs. Oakwood (11-25-20)
	4 vs. Carver (12-6-20)
FG attempts	7 vs. Oakwood (11-25-20)
3FG made	3 at Florida State (12-28-29)
3FGA	6 vs. Bellarmine (2-13-21)
FT made	4 vs. Huntingdon (12-13-18)



FT attempts ......4 vs. Huntingdon (12-13-18) Minutes ......25 at UNC-Greensboro (12-15-18)



2021-22 North Ala. Men's Basketball Individual Game-by-Game All games

Page 11/14 **as of Dec 13, 2021** 

#### #24 MATIC, Aleksa

				Tot	al	3-Point	ers	Free th	rows	I	Rebo	und	5							
Opponent	Date	GS	MIN	FG-FGA	PCT	3FG-3FGA	PCT	FT-FTA	PCT	OFF	DEF	тот	AVG	PF	Α	TO I	BLK	STL	PTS	AVG
at Mississippi St.	11/10/2021		05:22	0-2	.000	0-2	.000	0-0	.000	0	2	2	2.0	0	0	0	0	0	0	0.0
vs Manhattan	11/19/2021		01:45	0-1	.000	0-1	.000	0-0	.000	1	0	1	1.5	0	0	1	0	0	0	0.0
Oakwood	11/23/2021		09:27	1-1	1.000	0-0	.000	0-0	.000	1	2	3	2.0	0	1	0	0	2	2	0.7
Carver	12/05/2021		11:46	1-3	.333	1-2	.500	0-0	.000	2	3	5	2.8	0	3	1	0	0	3	1.3
Totals		0	28:20	2-7	.286	1-5	.200	0-0	.000	4	7	11	2.8	0	4	2	0	2	5	1.3

•											
Games Played	Minutes/ game	Points/ game	FG Pct	3FG Pct	FT Pct	Rebounds/ game	Assists/ game	Turnovers/ game	Assist/Turnover ratio	Steals/ game	Blocks/ game
4	7.1	1.3	28.6	20.0	0.0	2.8	1.0	0.5	2.0	0.5	0.0

# 3 DAMIAN FORREST 6-10 | Sophomore | Forward Fort Collins, Colorado | Poudre HS

#### **CAREER HIGHS (at UNA)**

Points	8 vs Alabama A&M (12-8-21)
Rebounds	8 vs lona (11-20-21)
	8 vs Oakwood (11-23-21)
	8 vs Alabama A&M (12-8-21)
Assists	1 at Mississippi State (11-10-21)
	1 vs Oakwood (11-23-21)
	1 vs Carver (12-5-21)
Steals	2 vs Oakwood (11-23-21)

Blocks	3 vs Iona (11-20-21)
	3 vs Oakwood (11-23-21)
FG made	3 vs lona (11-20-21)
FG attempts	9 vs Iona (11-20-21)
3FG made	N/A
3FGA	N/A
FT made4	4 vs Alabama A&M (12-8-21)



FT attempts ....... 5 vs Alabama A&M (12-8-21) Minutes ......22:26 vs Alabama A&M (12-8-21)



2021-22 North Ala. Men's Basketball Individual Game-by-Game All games

Page 12/14 as of Dec 13, 2021

#### **#33 FORREST, Damian**

				Tota	al	3-Point	ers	Free th	irows	ı	Rebo	unds	5							
Opponent	Date	GS	MIN	FG-FGA	PCT	3FG-3FGA	PCT	FT-FTA	PCT	OFF	DEF	тот	AVG	PF	Α	то	BLK	STL	PTS	AVG
at Mississippi St.	11/10/2021	*	18:09	1-5	.200	0-0	.000	0-0	.000	2	3	5	5.0	4	1	0	0	0	2	2.0
at Virgin Islands	11/13/2021	*	18:00	2-4	.500	0-0	.000	0-0	.000	1	2	3	4.0	3	0	1	0	1	4	3.0
vs Manhattan	11/19/2021	*	18:39	2-6	.333	0-0	.000	0-0	.000	2	4	6	4.7	1	0	1	0	0	4	3.3
vs Iona	11/20/2021	*	17:06	3-9	.333	0-0	.000	0-0	.000	4	4	8	5.5	3	0	0	3	0	6	4.0
Oakwood	11/23/2021	*	17:52	2-3	.667	0-0	.000	2-2	1.000	5	3	8	6.0	2	1	2	3	2	6	4.4
at Alabama St.	11/28/2021	*	14:21	2-4	.500	0-0	.000	2-2	1.000	1	6	7	6.2	4	0	2	0	0	6	4.7
Mississippi Val.	12/01/2021	*	08:51	0-2	.000	0-0	.000	3-4	.750	1	1	2	5.6	2	0	2	1	0	3	4.4
Carver	12/05/2021	*	14:10	2-4	.500	0-0	.000	0-0	.000	3	3	6	5.6	0	1	0	0	1	4	4.4
Alabama A&M	12/08/2021	*	22:26	2-5	.400	0-0	.000	4-4	1.000	4	4	8	5.9	4	0	2	0	1	8	4.8
Totals		9	149:35	16-42	.381	0-0	.000	11-12	.917	23	30	53	5.9	23	3	10	7	5	43	4.8

Games Played	Minutes/ game	Points/ game	FG Pct	3FG Pct	FT Pct	Rebounds/ game	Assists/ game	Turnovers/ game	Assist/Turnover ratio	Steals/ game	Blocks/ game
9	16.6	4.8	38.1	0.0	91.7	5.9	0.3	1.1	0.3	0.6	0.8

# 34 DALLAS HOWELL 6-7 | Freshman | Forward Coffee Springs, Alabama | Enterprise HS

#### **CAREER HIGHS**

Points	15 at Alabama State (11-28-21)
Rebounds	8 at Virgin Islands (11-13-21)
Assists	4 at Virgin Islands (11-13-21)
Steals	1 at Virgin Islands (11-13-21)
Blocks	4 vs Carver (12-5-21)
FG made	5 at Virgin Islands (11-13-21)
	5 at Alabama State (11-28-21)

FG attempts	10 at Virgin Islands (11-13-21)
3FG made	5 at Alabama State (11-28-21)
3FGA	9 at Virgin Islands (11-13-21)
FT made	2 vs Manhattan (11-19-21)
FT attempts	2 vs Manhattan (11-19-21)
	2 vs Oakwood (11-23-21)



Minutes ......21:10 at Alabama State (11-28-21)



2021-22 North Ala. Men's Basketball Individual Game-by-Game All games

Page 13/14 **as of Dec 13, 2021** 

#### **#34 HOWELL, Dallas**

				Total		3-Pointers		Free throws		Rebounds										
Opponent	Date	GS	MIN	FG-FGA	PCT	3FG-3FGA	PCT	FT-FTA	PCT	OFF	DEF	тот	AVG	PF	Α	то	BLK	STL	PTS	AVG
at Mississippi St.	11/10/2021		16:09	1-4	.250	1-4	.250	0-0	.000	1	4	5	5.0	3	0	1	1	0	3	3.0
at Virgin Islands	11/13/2021		17:00	5-10	.500	4-9	.444	0-0	.000	3	5	8	6.5	1	4	2	2	1	14	8.5
vs Manhattan	11/19/2021		12:58	0-4	.000	0-3	.000	2-2	1.000	1	2	3	5.3	2	0	2	1	0	2	6.3
vs Iona	11/20/2021		03:15	0-1	.000	0-1	.000	0-0	.000	0	0	0	4.0	0	0	0	0	0	0	4.8
Oakwood	11/23/2021		10:09	1-5	.200	1-4	.250	1-2	.500	1	3	4	4.0	2	0	1	0	0	4	4.6
at Alabama St.	11/28/2021		21:10	5-7	.714	5-7	.714	0-0	.000	0	1	1	3.5	1	1	1	1	0	15	6.3
Mississippi Val.	12/01/2021		17:53	2-4	.500	1-3	.333	0-0	.000	3	1	4	3.6	1	0	0	1	0	5	6.1
Carver	12/05/2021		11:34	1-3	.333	1-3	.333	0-0	.000	0	3	3	3.5	2	1	2	4	0	3	5.8
Alabama A&M	12/08/2021		11:20	0-5	.000	0-4	.000	0-0	.000	1	3	4	3.6	1	2	1	0	0	0	5.1
Totals		0	121:28	15-43	.349	13-38	.342	3-4	.750	10	22	32	3.6	13	8	10	10	1	46	5.1

Games Played	Minutes/ game	Points/ game	FG Pct	3FG Pct	FT Pct	Rebounds/ game	Assists/ game	Turnovers/ game	Assist/Turnover ratio	Steals/ game	Blocks/ game
9	13.5	5.1	34.9	34.2	75.0	3.6	0.9	1.1	0.8	0.1	1.1

# PAPE CISSE 6-10 | Freshman | Forward Dakar, Senegal | Central Pointe Christian Academy

#### **CAREER HIGHS**

Points12 vs Mississippi Valley St. (12-1-21)
Rebounds3 at Virgin Islands (11-13-21)
3 vs Oakwood (11-23-21)
Assists2 at Virgin Islands (11-13-21)
2 vs Mississippi Valley St. (12-1-21)
Steals 1 vs Carver (12-5-21)
Blocks 1 at Virgin Islands (11-13-21)
1 vs Oakwood (11-23-21)
1 at Alabama State (11-28-21)

FG made	. 5 vs Mississippi Valley St. (12-1-21)
FG attempts .	. 8 vs Mississippi Valley St. (12-1-21)
3FG made	N/A
3FGA	N/A
FT made	. 2 vs Mississippi Valley St. (12-1-21)
FT attemnts	4 vs Mississinni Valley St (12-1-21)



FT attempts .. 4 vs Mississippi Valley St. (12-1-21) Minutes .. 19:52 vs Mississippi Valley St. (12-1-21)



2021-22 North Ala. Men's Basketball Individual Game-by-Game All games

Page 14/14 **as of Dec 13, 2021** 

#### **#35 MOMAR CISSE, Pape**

				Tot	al	3-Pointe	ers	Free th	rows	R	ebo	unds	5							
Opponent	Date	GS	MIN	FG-FGA	PCT	3FG-3FGA	PCT	FT-FTA	PCT	OFF [	DEF	тот	AVG	PF	Α	то	BLK	STL	PTS	AVG
at Mississippi St.	11/10/2021		06:09	0-2	.000	0-0	.000	0-0	.000	0	0	0	0.0	0	0	0	0	0	0	0.0
at Virgin Islands	11/13/2021		13:00	4-4	1.000	0-0	.000	0-0	.000	3	0	3	1.5	4	2	0	1	0	8	4.0
vs Manhattan	11/19/2021		02:03	0-1	.000	0-0	.000	0-0	.000	0	0	0	1.0	0	0	0	0	0	0	2.7
vs Iona	11/20/2021		17:04	3-4	.750	0-0	.000	0-0	.000	1	1	2	1.3	4	1	0	0	0	6	3.5
Oakwood	11/23/2021		12:10	3-4	.750	0-0	.000	0-0	.000	0	3	3	1.6	2	0	1	1	0	6	4.0
at Alabama St.	11/28/2021		14:02	1-3	.333	0-0	.000	0-0	.000	0	1	1	1.5	0	0	0	1	0	2	3.7
Mississippi Val.	12/01/2021		19:59	5-8	.625	0-0	.000	2-4	.500	0	1	1	1.4	0	2	2	0	0	12	4.9
Carver	12/05/2021		12:01	1-2	.500	0-0	.000	0-0	.000	1	0	1	1.4	0	0	0	0	1	2	4.5
Alabama A&M	12/08/2021		09:04	0-2	.000	0-0	.000	1-2	.500	2	0	2	1.4	2	0	1	1	0	1	4.1
Totals		0	105:33	17-30	.567	0-0	.000	3-6	.500	7	6	13	1.4	12	5	4	4	1	37	4.1

Games Played	Minutes/ game	Points/ game	FG Pct	3FG Pct	FT Pct	Rebounds/ game	Assists/ game	Turnovers/ game	Assist/Turnover ratio	Steals/ game	Blocks/ game
9	11.7	4.1	56.7	0.0	50.0	1.4	0.6	0.4	1.3	0.1	0.4


### UNIVERSITY OF NORTH ALABAMA 2021-22 LION BASKETBALL



0 - Will Soucie 6-5 • FR • 200 • Guard Califon, N.J.



1 - Detalian Brown6-3 • FR • 195 • Guard Chicago, Ill.



2 - Daniel Ortiz 6-0 • FR • 180 • Guard Hoover, Ala.



3 - Jamari Blackmon 6-1 • JR • 205 • Guard Hoover, Ala.



4 - Omar Figueroa 6-0 • FR • 165 • Guard Carolina, Puerto Rico



10 - Sawyer Wright 6-8 • FR • 210 • Center Tuscumbia, Ala.



11 - C.J. Brim 5-9 • SR • 170 • Guard Tupelo, Miss.



12 - Isaac Chatman 6-6 • JR • 200 • Forward Cordova, Ala.



14 - Payton Youngblood 6-5 • GR • 200 • Forward Birmingham, Ala.



23 - Deraje Agbaosi 6-8 • FR • 205 • Forward Union, N.J.



24 - Aleksa Matic 6-4 • JR • 210 • Guard Belgrade, Serbia



33 - Damian Forrest 6-10 • SO • 220 • Forward Fort Collins, Colorado



34 - Dallas Howell 6-7 • FR • 210 • Forward Coffee Springs, Ala.



35 - Pape Cisse 6-10 • FR • 195 • Forward Dakar, Senegal