

# **2022 AUBURN BASEBALL**

AUBURN ATHLETICS COMMUNICATIONS: 392 SOUTH DONAHUE DRIVE || AUBURN, AL 36849 || AUBURNTIGERS.COM || @AUBURN\_BASEBALL

20	عه دريا	EDIII E	
	22 SCH		
Day		Opponent	Time/Result
Fri	Feb. 18	vs. Oklahoma	L, 0-3
Sat	Feb. 19	vs. #12 Texas Tech	W, 2-1
Sun <b>WED</b>	Feb. 20 <b>FEB. 23</b>	vs. Kansas State <b>TROY</b>	W, 12-1 <b>W, 13-1</b>
FRI	FEB. 25	YALE	w, 13-1 W, 9-0
SAT	FEB. 26	YALE	W, 4-3
SAT	FEB. 26	YALE	L, 4-5 (10)
TUE	MAR. 1	ALABAMA STATE	W, 13-7
WED	MAR. 2	UAB	W, 16-1
FRI	MAR. 4	RHODE ISLAND	6 PM
SAT	MAR. 5	RHODE ISLAND (DH)	2 PM
SUN	MAR. 6	RHODE ISLAND	1 PM
Tue	Mar. 8	vs. Tennessee Tech	6 pm
FRI	MAR. 11	MIDDLE TENNESSEE	6 PM
SAT	MAR. 12	MIDDLE TENNESSEE	2 PM
SUN	MAR. 13	MIDDLE TENNESSEE	1 PM
TUE	MAR. 15	KENNESAW STATE	6 PM
THU	MAR. 17	#6 OLE MISS	6 PM
FRI	MAR. 18	#6 OLE MISS	6 PM
<b>SAT</b> Tue	MAR. 19 Mar. 22	#6 OLE MISS vs. South Alabama	<b>2 PM</b> 6 pm
Fri	Mar. 22 Mar. 25	at Texas A&M	6:30 pm
Sat	Mar. 26	at Texas A&M	2 pm
Sun	Mar. 27	at Texas A&M	1 pm
TUE	MAR. 29	IACKSONVILLE STATE	6 PM
Thu	Mar. 31	at #7 LSU	6 pm
Fri	Apr. 1	at #7 LSU	6:30 pm
Sat	Apr. 2	at #7 LSU	1 pm
Tue	Apr. 5	at UAB	6 pm
FRI	APR. 8	#2 VANDERBILT	6 PM
SAT	APR. 9	#2 VANDERBILT	4 PM
SUN	APR. 10	#2 VANDERBILT SAMFORD	1 PM
Thu	APR. 12 Apr. 14	at #3 Miss. State	<b>6 PM</b> 7 pm
Fri	Apr. 15	at #3 Miss. State	6 pm
Sat	Apr. 16	at #3 Miss. State	1 pm
TUE	APR. 19	ALABAMA STATE	6 PM
FRI	APR. 22	SOUTH CAROLINA	6 PM
SAT	APR. 23	SOUTH CAROLINA	2 PM
SUN	APR. 24	SOUTH CAROLINE	1 PM
Tue	Apr. 26	at Jacksonville State	6 pm
Fri	Apr. 29	at #16 Tennessee	6 pm
Sat Sun	Apr. 30	at #16 Tennessee at #16 Tennessee	6 pm
FRI	Apr. 31 <b>MAY 6</b>	#4 ARKANSAS	1 pm <b>6 PM</b>
SAT	MAY 7	#4 ARKANSAS	4:30 PM
SUN	MAY 8	#4 ARKANSAS	1 PM
Tue	May 10	at Troy	6 pm
FRI	MAY 13	ALABAMA	7:30 PM
SAT	MAY 14	ALABAMA	2 PM
SUN	MAY 15	ALABAMA	3 PM
Tue	May 17	at Samford	6 pm
Thu	May 19	at Kentucky	5:30 pm
Fri	May 20	at Kentucky	5:30 pm
Sat	May 21	at Kentucky	1 pm
POST:	SEASON		
May 2		SEC Tournament	TBA
June 3		NCAA Regionals	TBA
June 1		NCAA Super Regionals	TBA
June 1	/-27	College World Series	TBA

Home games in **BOLD CAPS** 

All home games at Plainsman Park | All times central



#### GAMES 10-13 AUBURN

#### AUBURN, ALA. (Samford Stadium-Hitchock Field at Plainsman Park)



### AUBURN TIGERS (7-2, 0-0 SEC)

Head Coach: Butch Thompson (Birmingham-Southern, 1992)

Career Record: 225-165 (8th season) | Record at Auburn: 186-144 (7th season)



### RHODE ISLAND RAMS (0-6, 0-0 A10)

Head Coach: Raphael Cerrato (Rhode Island, 1993)

Career Record: 146-142-1 (7th season) | Record at URI: 146-142-1 (7th season)

#### » QUICK HITTERS

- Auburn is 5-1 at home and is outscoring opponents 59-17 in six games at Plainsman Park.
- The Tigers turned in a season high in runs (16) and hits (17) Wednesday vs. UAB and have scored 29 runs on 29 hits in two games this week.
- The 16 runs on 17 hits were the most since setting program records in the categories against Alabama A&M a year ago.
- Auburn's pitching staff has allowed 22 runs in the first nine games, marking the fewest since also allowing 22 runs in the first nine games of the 2001 season.
- The Tigers are 74-23 (.763) against non-conference opponents in the regular season since the start of the 2018 season, including 39-12 (.765) on the weekend.
- Bryson Ware has driven in six runs on two occasions in the last six games. He is the first Auburn player to drive in six or more runs twice in a season since Tony Caldwell in 2011.
- · The weekend marks the first time Auburn and Rhode Island have played.

#### 

#### **GAME INFO**

Date: Friday-Sunday, Mar. 4-6, 2022

**Game Time:** 6 p.m. / 2 p.m. (DH) / 1 p.m.

Site: Auburn, Ala. / Plainsman Park (4,096)

TV: SEC Network+ (Sunday)

Talent: Radio Passthrough

Radio: 95.9 FM | AuburnTigers.com

Talent: Andy Burcham, Brad Law, Gregg Olson

Live Stats: StatBroadcast.com
Twitter Updates: @AuburnBaseball

Postgame Recap: AuburnTigers.com

Series History: Never met

Auburn: Never met Kingston: Never met

Neutral: Never met

Last Meeting: N/A

Streak: N/A

### **AUBURN**

7-2, 0-0 SEC

**Team Leaders** 

Batting Average: SR IF Sonny DiChiara (.500)
Runs: SR IF Sonny DiChiara (14)
2B: SR IF Sonny DiChiara (7)

HR: SR IF Sonny Dichiara (4)
RBI: Two tied (13)

Stolen Bases: JR OF **Bryson Ware** (3-3)

# RHODE ISLAND

0-6, 0-0 A10

Team Leaders
Batting Average: 5th Year IF Xavier Vargas (.316)
Runs: Three tied (3)
2B: GR OF Jack Cucinotta (2)
HR: Two tied (1)
RBI: FR C Eric Genther (5)
Stolen Bases: Two tied (1-2)

POT	POTENTIAL STARTING LINEUP											
Pos.	#	Player	AVG	AB	R	Н	2B	3B	HR	RBI	SB-SBA	BB
С	50	Jake Wyandt	.125	16	3	2	0	0	0	4	1-1	2
1B	17	Sonny DiChiara	.500	28	14	14	7	0	4	8	0-0	9
2B	7	Cole Foster	.250	28	3	7	1	0	1	13	0-1	7
3B	11	Blake Rambusch	.351	37	9	13	0	0	1	5	3-4	2
SS	4	Brody Moore	.250	32	7	8	1	0	0	0	0-0	2
LF	6	Ryan Dyal	.214	28	9	6	1	0	0	6	0-0	6
CF	5	Kason Howell	.355	31	7	11	2	0	1	10	2-2	5
RF	8	Bryson Ware	.231	26	8	6	3	1	1	13	3-3	3
DH	16	Cam Hill	.364	11	5	4	1	0	0	2	0-0	3



### **AUBURN'S RECORD WHEN...**

AOBORN 5 RECORD WILLIAM		Under
	2022	Thompson
Overall	7-2	186-144
SEC	0-0	63-86
Non-Conference	7-2	111-47
Postseason	0-0	15-14
Home	5-1	126-64
Away	<u>0-0</u> 2-1	42-61
Neutral Current streak	<u>Z-1</u> W2	16-17 W2
Last 5 games	4-1	4-1
Last 10 games		
Situational:	2.0	425.40
AU scores first	3-0	126-48
Opp. scores first	4-2	60-96
AU scores 4+ runs AU scores 3 runs or less	6-1 1-1	<u>168-64</u> 18-80
AU leads after 7 innings	6-1	151-15
8 innings	6-1	171-13
AU trails after 7 innings	0-1	12-104
8 innings	0-1	4-113
Game tied after 7 innings	1-0	19-22
8 innings	1-0	6-13
Extra Innings	0-1	9-16
1-run games	2-1	38-40
2-run games	0-0	21-14
3-run games	0-1	20-19
Games decided by 5+ runs	5-0	89-43
vs. LH Starter	1-1	56-47
vs. RH Starter	6-1	131-96
More hits than opponent	4-0	138-25
Fewer hits than opponent	2-2	31-109
Hits are tied	1-0	15-11
AU has 10+ hits	5-0	113-56
Opp. has 10+ hits	1-0	44-90
Hit a home run	4-1	121-58
Opp. hits a home run AU quality start	0-2 0-1	75-91 61-21
Opp. quality start	0-1	25-56
AU commits no errors	4-1	81-37
Opp. commits no error	3-1	48-73
By Day:	1.0	20.26
Sunday	1-0	29-26
	<u>0-0</u> 1-0	<u>1-2</u> 38-16
Wednesday	2-0	16-6
Thursday	0-0	7-14
Friday	1-1	45-33
Saturday	2-1	47-45
Day Games (first pitch before 6 p.m.)	4-2	110-77
Night Games (first pitch after 6 p.m.)	3-0	76-67
Doubleheaders	0-0	21-13
By Month:		45.44
February	5-2	45-14
March	2-0	63-35
April May	<u>0-0</u> 0-0	38-46 28-41
lune	0-0	10-7
june	0-0	10-7
By Jersey:		
White	2-0	52-30
Blue	0-2	33-31
Orange	2-0	41-29
Gray	1-0	21-35
Pinstripes Croom Throwback	2-0	29-17
Cream Throwback	0-0	8-2

## **UNIVERSITY INFORMATION**

Location	Auburn, Ala.
Enrollment	31,526
Founded	October 1, 1856
Nickname	Tigers
Colors	Burnt Orange and Navy Blue
President	Dr. Jay Gogue
Athletics Director	Allen Greene
Conference	Southeastern (SEC West)
Stadium / Capacity	Samford Stadium-Hitchcock Field
	at Plainsman Park / 4,096
Ticket Office Phone	855-282-2010

## **BASEBALL COACHING / SUPPORT STAFF**

Head Coach	Butch Thomp	son (Birmingham-Southern, 1992)
Record at Auburn /	Seasons	186-144 (.561) / 7th
Career Coaching Rec	ord / Seasons	225-165 (.575) / 8th
Assistant Coach	K	arl Nonemaker (Vanderbilt, 2002)
Assistant Coach		Gabe Gross (Auburn, 2012)
Volunteer Assistant		Tim Hudson (Auburn, 2021)
Director of Player Deve	elopment	Aaron Everett (UT Martin, 2012)
Director of Operations		Greg Drye (Southern Miss, 1998)
Athletic Trainer	Anthony Sand	ersen (South Dakota State, 2004)
Strength & Conditionia	ng Chris Joyner	(Minnesota State - Mankato, 2001)

## **PROGRAM HISTORY**

Modern Era Program Record (sin	rce 1949)	1,995-1,377-4 (.591)
College World Series Appearanc	es / Last	5 / 2019
College World Series Record		3-10 (.231)
NCAA Regional Appearances/ La	ast	22 / 2019
NCAA Regional Record		51-45 (.531)
NCAA Super Regional Appearan	ces / Last	3 / 2019
NCAA Super Regional Record		3-5 (.375)
Last Postseason Opponent	Louisville /	2019 College World Series
Result		Lost, 5-3

## **POSTSEASON HISTORY**

**College World Series Appearances: 5** (1967, 1976, 1994, 1997, 2019)

**Super Regional Appearances: 3** (1999, 2018, 2019)

**NCAA Regional Appearances: 22** (1963, 1967, 1976, 1978, 1987, 1989, 1993-95, 1997-2003, 2005, 2010, 2015, 2017, 2018, 2019)

NCAA Regional Titles: 7 (1967, 1976, 1994, 1997, 1999, 2018, 2019)

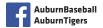
### **MEDIA RELATIONS**

Baseball Contact: George Nunnelley, Asst. Director - Athletics Comm.

Cell: 502-609-9982

Email: gnunnelley@auburn.edu

Twitter: @gnunnelley
Associate AD: Kirk Sampson







#### **2022 AUBURN BASEBALL ROSTER** Wt. Exp. Ht. No. Name Pos. CI. B/T Hometown (Previous School) Blake Rambusch IF/OF R-Jr. R/R 5-9 JC Austin, Texas (Grayson College) 1 175 2 Iosh Hall 0F R-Jr. L/R 5-9 192 1L Birmingham, Ala. (Ole Miss) 3 OF 5-9 2L Brayton Brown 180 Selma, Ala. (Morgan Academy) Jr. R/R 4 **Brody Moore** IF Sr. R/R 5-11 183 3L Oneonta, Ala. (Oneonta) 5 Kason Howell OF 3L Argyle, Texas (Liberty Christian) Sr. R/R 6-0 180 6 R-So. L/R Senoia, Ga. (East Coweta) Ryan Dyal C 5-10 197 1L 7 Cole Foster IF So. 190 1L Plano, Texas (Plano Senior) S/R 6-1 8 Bryson Ware 0F Jr. R/R 6-2 193 1L Madison, Miss. (Pearl River CC) 9 RHP 6-3 220 HS Franklin, Tenn. (Brentwood) Cade Granzow Fr. R/R 11 Garrett Farguhar IF 5th R/R 5-11 187 2L Hoover, Ala. (Shelton State CC) 13 Ben Schorr C R-Fr. R/R 6-0 185 RS Columbus, Ga. (Columbus) Auburn, Ala. (Auburn) 14 Brooks Fuller LHP Sr. L/L 6-3 210 3L 16 Cam Hill IF/LHP So. L/L 6-5 214 1L Madison, Ala. (Bob Jones) 17 Sonny DiChiara IF 263 TR Hoover, Ala. (Samford) Sr. R/R 6-1 18 Mason Barnett RHP lr. R/R 6-0 218 2L Cartersville, Ga. (Cartersville) 19 IF 5-11 192 TR Mobile, Ala. (Samford) **Brooks Carlson** Gr. R/R 20 Hayden Mullins LHP Jr. L/L 6-0 194 2L Gallatin, Tenn. (Hendersonville) 21 RHP 6-4 199 2L Montgomery, Ala. (Trinity Presbyterian) Trace Bright lr. R/R 22 Garrett Wade LHP R-Jr. L/L 6-3 199 2L Hartselle, Ala. (Hartselle) 23 Parker Carlson 170 HS Mobile, Ala. (Faith Academy) RHP Fr. R/R 6-1 27 **Bobby Peirce** OF R-Jr. R/R 6-2 181 1L Scottsdale, Ariz. (South Mountain CC) 28 Nate LaRue C/RHP lr. R/R 6-3 217 2L Mobile, Ala. (McGill-Toolen) 29 6-2 3L Trussville, Ala. (Trussville) Carson Skipper LHP Sr. L/L 211 31 Mike Bello ΩF Fr. L/L 6-1 190 HS Oak Ridge, N.J. (Pope John XXIII) 32 Smiths Station, Ala. (Smiths Station) Carson Swilling RHP So. 196 1L R/R 5-11 34 Ben Bosse RHP Fr. R/R 6-1 194 HS Brenham, Texas (Brenham) 37 Mason Land IF L/R 5-10 173 JC Cantonment, Fla. (Chattahoochee Valley CC) Jr. 40 204 2L Dothan, Ala. (Northview) Blake Burkhalter RHP R/R 6-0 Jr. 41 RHP 5-11 200 HS Marietta, Ga. (Harrison) Iohn Armstrong Fr. R/R 43 Chase Isbell RHP R/R 6-2 198 TR Springville, Ala. (Samford) Jr. 44 Grant Newton RHP R-Jr. R/R 6-4 236 TR Orange County, Calif. (Santa Ana College) 45 Joseph Gonzalez RHP So. R/R 6-4 230 1L Humacao, P.R. (Leadership Christian Academy) 46 Chase Allsup RHP Fr. R/R 6-1 220 HS Dothan, Ala. (Dothan) 47 Tommy Sheehan LHP 209 TR Brielle, N.J. (Notre Dame) Gr. L/L 6-0 50 Jake Wyandt CR/R 5-11 195 TR Laurel, Md. (Presbyterian) Gr. JC 51 Luke Burk IF R/R 6-0 219 Galena, Mo. (Neosho County CC) Jr. 52 Jordan Armstrong RHP Sr. R/R 6-2 184 JC McDonough, Ga. (Chattahoochee Valley CC) 54 6-2 178 JC Mobile, Ala. (Pensacola State CC) Konner Copeland LHP So. L/L 57 Tyler Drabick TR Canton, Ohio (Lipscomb) RHP Gr. R/R 6-2 193 72 IF HS Helena, Ala. (Helena) Brody Moss Fr. L/R 5-11 173

### **COACHES & STAFF**

30	Butch Thompson	Head Coach
35	Karl Nonemaker	Assistant Coach
39	Gabe Gross	Assistant Coach
15	Tim Hudson	Volunteer Assistant Coach
	Aaron Everett	Director of Player Development
	Greg Drye	Director of Operations
	Chris Joyner	Strength & Conditioning
	Anthony Sandersen	Athletic Trainer
	Jeremy Page	Athletic Trainer Intern

PRONUNCIATION GUIDE	
Ben BOSSE	
Sonny DICHIARA	. De-SHARE-uh
Ryan DYAL	DIAL
Garrett FARQUHAR	
Cade GRANZOW	Gran-ZO
KASON Howell	KAY-son
Chase ISBELL	IZ-bull
Ben SCHORR	SHORE
Jake WYANDT	Why-ANDT





### **BUTCH THOMPSON**

## **HEAD COACH**

#### THE AUBURN SKIPPER

- Eight College World Series appearances / 17 postseason appearances
- 2013 National Runner-up (Mississippi State)
- · 2001 National Champion (Birmingham-Southern)
- 2014 Baseball America/ABCA National Assistant Coach of the Year
- · 2006 FCA Coach of the Year
- Coached 18 pitchers who went on to pitch in the Major Leagues
- Recruited and coached 33 pitchers who were drafted out of college that weren't drafted out of high school

Butch Thompson enters his seventh season at the helm of the program in 2021, posting a record of 179-142 in his first six seasons. He led the program to the first College World Series appearance in 22 years in 2019 and took the Tigers to three straight regionals for the first time since 2001-03.

Butch Thompson was named Auburn's head baseball coach on October 22, 2015 and enters his seventh season with the Tigers in 2021.

Thompson, who spent three seasons as an assistant coach and recruiting coordinator at Auburn from 2006-08, returned to The Plains after seven seasons at Mississippi State as both associate head coach and pitching coach.

A native of Amory, Miss., Thompson has coached 31 Division I All-Americans and 40 all-conference performers. He has seen 18 of his former pitchers make their Major League Baseball debuts, including 12 since 2014, Thompson has also turned 33 pitchers who went undrafted out of high school into MLB draft picks.

Thompson had three pitchers drafted in the first 11 rounds in 2014 and five pitchers drafted, including three in the top 10 rounds, in 2013. He added a first-round selection in the 2016 draft, a third-round pick in Keegan Thompson in 2017 and the first No. 1 overall pick in program history in Casey Mize in 2018. With Tanner Burns also going as a supplemental first round pick in 2020, Auburn became one of four programs with a pair of pitchers drafted in the first round from 2018-20.

Along with his pitching pedigree, Thompson is also considered one of the top recruiters in the country. Since 2003, he has secured 14 recruiting classes that were ranked in the top 10 by either Baseball America or Perfect Game, including the No. 5 signing class in 2017 and a program record No. 4 class in 2018. His classes signed from 2006-08 at Auburn each ranked in the top 18 nationally, including the No. 5 class in 2008, which included All-American and SEC Player of the Year Hunter Morris.


In 29 years of coaching at the collegiate level, including 20 in the Southeastern Conference, Thompson has coached eight College World Series participants, including leading the Tigers to the program's first trip to the College World Series in 22 years in 2019. Thompson has also coached one national champion and a national runner-up, won nine conference championships and made 17 postseason appearances. He has also served as an assistant under three National Coach of the Year recipients.

Thompson was named the 2006 Fellowship of Christian Athletes SEC Coach of the Year while at Auburn and the 2014 Baseball America and American Baseball Coaches Association (ABCA) National Assistant Coach of the Year while at Mississippi State.

Thompson has returned the Tigers to prominence in five seasons on The Plains as he has guided the team to a 179-142 overall record and took the team to three straight NCAA Tournament appearances for the first time since 2001-03, including back-to-back super regionals for the first time in program history. After advancing to the College World Series in 2019 and a winner-take-all game three in the Gainesville Super Regional in 2018, the Tigers finished those respective seasons ranked as high as No. 8 and No. 9. It marked the third time in program history the team has finished back-to-back seasons in the top 10.

Entering the 2019 postseason as the No. 2 seed in the Atlanta Regional, Auburn became the only program to sweep a regional on the road in each of the last two potseasons before also becoming the first team to defeat North Carolina in a Chapel Hill Super Regional in 2019, punching its ticket to Omaha for the first time since 1997.

In seven seasons at MSU, Thompson made four NCAA regional trips, two Super Regionals, won the SEC Tournament and advanced to the College World Series finishing as NCAA runner-up in 2013. In three of his last four seasons in Starkville, the Bulldogs' staff ERA finished no higher than 3.06. Thompson's 2013 pitching staff was one of two nationally to finish in the top 15 in ERA, strikeouts per nine innings and hits allowed per nine innings.



In addition to his experience at Auburn and Mississippi State. Thompson also spent four seasons at Georgia from 2002-05, including a trip to the College World Series in 2004. While there, he guided the development of future Major Leaguers Josh Fields, Mitchell Boggs and Brooks Brown.

Thompson launched his coaching career as pitching coach and top assistant at Huntingdon College (Ala.) in 1993, before returning to his alma mater in Birmingham, where he helped lead the Panthers to back-to-back Southern States Conference Championships and in 1995 coached BSC to its first NAIA World Series berth.

Thompson left BSC briefly to serve as head coach at Jefferson State Community College in Birmingham in 1997. While at JSCC, he was honored as the Regional Tournament Coach of the Year, the ABCA Alabama Junior College Coach of the Year and the Southeast Region Coach of the Year after guiding ISCC to a 39-21 mark, the AJCAA Region 22 State Championship and a thirdplace finish in the NJCAA Division II World Series.

He returned to Birmingham-Southern as top assistant the following season, beginning a four-year run during the most successful span in BSC baseball history. The Panthers won 196 games and four TranSouth Conference Championships and made three-consecutive appearances in the NAIA World Series. BSC's 2001 team posted a school-best 55-11 mark and captured the NAIA National Championship.

In 2002, Thompson joined the SEC baseball coaching fraternity as a pitching coach and recruiting coordinator at Georgia and has been a part of the league for the past 17 seasons.

Thompson currently serves as the large-school representative for the Alabama Baseball Coaches Association and is an All-American committee member representing the South region for the ABCA.

Thompson prepped at Amory (Miss.) High School and later starred as a pitcher at Itawamba (Miss.) Community College from 1989-90. He is a member of both the ICC Athletic Hall of Fame (Class of 2014) and MACCC Hall of Fame (Class of 2021).

Thompson earned a Bachelor's Degree in History at BSC in 1992 and completed a Master's Degree in Sports Administration at UAB in 1996. He is married to the former Robin Ashe of Birmingham, Ala., and they are the parents of three daughters --- Anna, Olivia and Madelyn Gail.



### **NATIONAL POLLS**

#### **BASEBALL AMERICA**

Feb. 28

- 1. Texas
- 2. Stanford
- 3. Notre Dame
- 4. Oklahoma State
- 5. Virginia
- 6. Ole Miss\*
- 7. Vanderbilt\*
- 8. LSU\*
- 9. Oregon State
- 10. Arkansas\*
- 11. Mississippi State\*
- 12. Florida State
- 13. Arizona
- 14. Georgia
- 15. N.C. State
- 16. Tennessee\*
- 17. Liberty
- 18. Florida
- 19. Georgia Tech
- 20. Sacramento State
- 21. Maryland
- 22. Long Beach State
- 23. UCLA
- 24. Old Dominion
- 25. Miami

#### D<sub>1</sub> BASEBALL

Feb. 28

- 1. Texas
- 2. Ole Miss\*
- 3. Arkansas\*
- 4. Oklahoma State 5. Vanderbilt\*
- 6. Stanford
- 7. LSU\*
- 8. N.C. State
- 9. Mississippi State\*
- 10. Florida State
- 11. Arizona
- 12. Notre Dame
- 13. Oregon State
- 14. Florida
- 15. Georgia
- 16. TCU
- 17. Tennessee\*
- 18. Georgia Tech
- 19. Texas Tech\*
- 20. Liberty
- 21. Maryland
- 22. Miami
- 23. Sacramento State
- 24. North Carolina
- 25. Long Beach State

#### **USA TODAY**

Feb. 28

- 1. Texas
- 2. Ole Miss
- 3. Stanford
- 4. N.C. State
- 5. Vanderhilt\* 6. Arkansas\*
- 7. LSU\*
- 8. Oklahoma State
- 9. Oregon State
- 10. Arizona
- 11. Tennessee\*
- 12. Notre Dame
- 13. Georgia
- 14. TCU
- 15. Mississippi State\*
- 16. Florida
- 17. Florida State
- 18. Texas Tech\*
- 19. Liberty
- 20. Georgia Tech
- 21. Maryland
- 22. Virginia 23. Miami
- 24. North Carolina
- 25. Sacramento State

# (six four-year, six JUCO).

**LEGACY LEADERS** 

**NEWS & NOTES** 

**SCOUTING THE RAMS** 

Alabama to begin the season.

with a home run and five RBI.

**ROSTER AT A GLANCE** 

· Seniors Garrett Farquhar, Kason Howell, Brody Moore and Carson Skipper have been voted by their coaches and teammates as the Legacy Group for the 2022 season.

· Rhode Island enters the weekend with a 0-6 overall

record after road series at Williams & Mary and South

• Offensively, Javier Vargas leads the way with a .316

average while Eric Genther is the Rams top run producer

· On the mound, five pitchers who have made an

• Auburn's 2022 roster consists of 21 returners and 19

newcomers, including seven freshmen and 12 transfers

appearance have vet to allow an earned run.

#### **PITCHING ON POINT**

- The Auburn pitching staff has allowed 22 runs (20 earned) through the first nine games of the season.
- The 22 runs through nine games are the fewest since also allowing 22 runs through nine games in 2001.
- · The four earned runs allowed in the State Farm Showdown to begin the season were the fewest in three games against Power 5 competition since 2019 (UT).

#### STRIKING 'EM OUT

- Auburn struck out a season high 19 batters in the series opener against Yale.
- The 19 strikeouts were the most in a game since striking out 20 in a 15-inning contest against Arkansas in 2019 and tied for the most in a nine-inning game in the Stat Crew era (since at least 1994).
- The Tigers have struck out 10 or more batters in three straight and four of the last five games.

### **SOLID STARTS**

- Auburn starting pitchers are 4-0 with a 1.26 ERA and 40 strikeouts to go along with 14 walks in 35.2 innings.
- Jordan Armstrong and Trace Bright started and finished the Yale series with a combined 17 strikeouts and three walks in 11.1 scoreless innings.
- Bright turned in the first quality start of the season in game two of last Saturday's doubleheader.
- · Mason Barnett allowed one run on two hits with no walks and eight strikeouts in his first start of the season Wednesday against UAB.

### THE ARMSTRONGS

- John and Jordan Armstrong (unrelated) have yet to allow a run in a combined seven appearances and 13.0 innings to begin their Auburn careers.
- Jordan made his first career start in the series opener against Yale last Firday and pitched 5.1 scoreless innings with a career best 11 strikeouts and no walks.

#### **NCBWA** Feb. 28 Feb. 28

- 1. Texas
- 2. Ole Miss\*
- 3. Stanford
- 4. N.C. State 5. LSU\*
- 6. Vanderbilt\*
- 7. Arkansas\*
- 8. Oklahoma State
- 9. Oregon State
- 10. Georgia
- 11. Arizona
- 12. Mississippi State\*
- 13. Notre Dame
- 14. Tennessee\*
- 15. Florida State 16. Florida
- 17. TCU
- 18. Miami
- 19. Georgia Tech 20. Maryland
- 21. Texas Tech\* 22. Liberty
- 23. Virginia
- 24. Sacramento State
- 25. UCLA

### **PERFECT GAME**

- 1. Texas
- 2. Stanford
- 3. LSU\* 4. Oklahoma State
- 5. Vanderbilt\*
- 6. Notre Dame
- 7. N.C. State
- 8. TCU
- 9. Ole Miss\*
- 10. Georgia Tech
- 11. Arkansas
- 12. Arizona
- 13. Liberty
- 14. Tennessee\*
- 15. Florida State
- 16. Oregon State
- 17. Mississippi State\*
- 18. Miami
- 19. Texas Tech\*
- 20. UCLA 21. Maryland
- 22. UC Irvine
- 23. Long Beach State 24. Georgia 25. West Virginia

**COLLEGIATE BASEBALL** Feb. 28

- 1. Texas
- 2. Stanford
- 3. LSU\* 4. Vanderbilt\*
- 5. Georgia
- 6. Tennessee\*
- 7. Oregon State 8. Oklahoma State
- 9. Notre Dame
- 10. Georgia Tech
- 11 Ole Miss
- 12. Virginia
- 13. N.C. State
- 14. Arizona 15. Liberty
- 16. Florida
- 17. Florida State
- 18. TCU
- 19. Maryland 20. Arkansas\*
- 21. North Carolina
- 22. Miami 23. Texas Tech\*

24. Mississippi State\*

25. Louisiana Tech

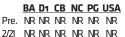
# **AUBURN IN THE POLLS**

Pre. NR NR NR NR NR NR 2/28 NR NR NR NR NR NR







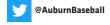














#### **SONNY STARTS SLUGGING**

- Senior transfer Sonny DiChiara leads the SEC and NCAA in doubles (7) and ranks in the top five in the league in average (.500), slugging (1.179), on-base percentage (.634), runs (14), home runs (4) and total bases (33) through two weeks.
- Eleven of DiChiara's first 14 hits are for extra bases and he has an extra-base hit in seven of nine games this season, including multiple extra-base hits on four occasions.
- DiChiara has reached multiple times in all nine games. He reached safely in 11 of 12 plate appearances from Feb. 20-25 with the lone time he was put out coming on a sac fly.
- The senior slugger homered in each of his first three and four of his first five home games at Plainsman Park.

#### **RAMBUSCH RAKES**

- Junior college transfer Blake Rambusch, who ranked 11th in the NJCAA with a .444 average a season ago, has collected three hits on three occasions in his first nine games.
- The redshirt junior has reached base in 66 of the last 67 games dating back to the final 13 games of his freshman season at Grayson College in 2019.
- Rambusch hit his first Auburn home run in the series finale against Yale, a go-ahead solo homer in the 8th inning.

#### **HOWELL'S HEATING UP**

- After going hitless in the first three games of the season, senior outfielder Kason Howell is hitting a team best .478 in the last six games.
- Howell has matched a career best with three hits in three of the last five games and is 10-for-19 with six runs and seven RBI in the span.
- He hit a walk-off homer to clinch the series against Yale last weekend. The walk-off homer was the first of Howell's career and the first by an Auburn player since Steven Williams in the 2019 Atlanta Regional.

#### **WARE-ING 'EM OUT**

- Junior outfielder Bryson Ware hit his first career grand slam in the first inning of last Wednesday's 13-1 win against Troy.
- Ware ultimately drove in a career high six runs in the contest and matched the RBI total in Wednesday's 16-1 win against UAB, going 3-for-4 with two doubles and a triple.
- Ware is the first Auburn player with six or more RBI in two games in a season since 2011.

#### **SPEED KILLS**

- Redshirt junior outfielder Josh Hall executed a straight steal of home in last Sunday's win vs. Kansas State.
- It marked the first time an Auburn player stole home since Justin Hargett pulled it off against Davidson on Mar. 3, 2010.

#### LIKE FATHER, LIKE SON

- Senior infielder Brody Moore is the son of former Auburn and All-SEC shortstop Brandon Moore (1991-94).
- After wearing No. 19 and playing second base/utility in his first three seasons on the Plains, Brody has a new number and position in 2022 No. 4 and shortstop just like his dad.
- Brody is 3-for-7 and has scored five runs in the last two games.
- Brandon hit .332 in four years and 242 games in an Auburn uniform. Brody is a .300 career hitter in parts of three seasons and 87 games.

#### **BURKY AND SKIP IN THE BULLPEN**

- Junior Blake Burkhalter and senior Carson Skipper were two of nine SEC relievers named to the NCBWA Stopper of the Year Watch List.
- Auburn is one of two SEC programs with multiple honorees.
- It marks the fifth straight season an Auburn pitcher has been recognized on the list, including the second straight for Skipper.
- The duo has allowed one run one three hits in a combined five appearances and 9.1 innings.
- Burkhalter earned a two-inning save in his season debut vs. Texas Tech and the win last Saturday vs. Yale.

#### **ONE-RUN AFFAIRS**

- After going 6-11 one-run games last year, Auburn is 2-1 in one-run games this season.
- A year ago, thirteen of Auburn's 30 SEC games, including seven of its first 10, were decided by one run and seven more were decided by two runs.
- The Tigers went 4-9 in one-run games and 6-14 in games decided by two runs or less in league play.

#### **BIG SHOES TO FILL**

- Auburn is forced to replace its top three hitters and five everyday starters from a year ago in shortstop Ryan Bliss, third baseman Rankin Woley, first baseman Tyler Miller and outfielders Steven Williams and Judd Ward.
- The quintet combined to hit .296 with 192 runs, 50 doubles, 58 home runs and 191 RBI.

### TWENTY-SIX YEARS IN THE MAKING

• Volunteer assistant and pitching coach Tim Hudson, who began his time on the Plains as a player in the fall of 1995, recently earned his degree in interdisciplinary studies with emphases on health promotion and philanthropy studies on Dec. 11, 2021.

#### **MLB SUCCESS ON STAFF**

- Auburn's coaching staff has 54 years of experience in professional baseball, including 32 years in the MLB between pitching coach Tim Hudson (17 years), hitting coach Gabe Gross (seven years), strength coach Chris Joyner (eight years).
- Other members of the coaching and support staff with professional experience include assistant coach Karl Nonemaker, director of player development Aaron Everett and athletic trainer Anthony Sandersen.

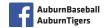
#### **AUBURN IN THE MLB DRAFT**

- The 2021 MLB Draft marked the 47th consecutive year Auburn had at least one player selected, tied for the longest active streak in the SEC.
- Ryan Bliss was drafted by the Arizona Diamondbacks in the second round with the 42nd overall pick in last year's draft, becoming the fifth-highest position player and ninth-highest draft pick overall in Auburn history.
- It marked the sixth straight season Auburn had a top-five-round pick, marking the first time in program history to accomplish the feat.

# AUBURN IN THE NATIONAL AND SEC RANKINGS

(as of Feb. 28)

TEAM  Hits/9.0 IP Fielding percentage ERA Hit by pitches Shutouts Sacrifice flies	<b>TOTAL</b> 5.14 0.988 1.86 16 1 5	<b>NCAA</b> 7 12 14 18 21 25	<b>SEC</b> 2 4 3 2 5 6
<b>41 JOHN ARMSTRONG</b> Appearances	<b>TOTAL</b> 4	<b>NCAA</b> 18	SEC 2
<b>52 JOR. ARMSTRONG</b> ERA	<b>TOTAL</b> 0.00	<b>NCAA</b> 1	SEC 1
21TRACE BRIGHT ERA Starts	<b>TOTAL</b> 0.00 2	<b>NCAA</b> 1 4	<b>SEC</b> 1 2
17 SONNY DICHIARA Doubles Sluggin percentage Total bases Average On-base percentage Home runs	<b>TOTAL</b> 6 1.227 27 .545 .645 3	NCAA 2 5 11 17 18 23	<b>SEC</b> 1 2 3 3 2 3
<b>6 RYAN DYAL</b> Hit by pitch	<b>TOTAL</b> 4	NCAA 22	SEC 3
<b>45 J. GONZALEZ</b> Starts	<b>TOTAL</b> 2	NCAA 4	SEC 2
<b>28 NATE LARUE</b> Sacrifice flies	<b>TOTAL</b> 2	NCAA 8	<b>SEC</b> 3
<b>47 TOMMY SHEEHAN</b> Starts	<b>TOTAL</b> 2	NCAA 4	SEC 2







### THE LAST TIME...

**BATTING SUPERLATIVES** 

5 hits in a game 6 hits in a game

Reached base 6 times

4 runs in a game 5 runs in a game 6 runs in a game

10-game hitting streak 15-game hitting streak 20-game hitting streak 25-game hitting streak 30-game hitting streak

3 doubles in a game 4 doubles in a game

2 triples in a game 3 triples in a game 2 home runs in one game

3 home runs in one game 7 RBI in a game

8 RBI in a game 9 RBI in a game 10 RBI in a game

Grand slam home run

Inside-the-park home run HR to begin game Two HR in one inning HR in consecutive at-bats HR in three consecutive at-bats

HR in consecutive games
HR in three consecutive games
HR in three consecutive SEC games HR in four consecutive games
HR in four consecutive SEC games

HR in five consecutive games Walk-off HR Pinch-hit HR

Pinch-hit grand slam HR in first at-bat of season HR in both games of DH

Hit for the cycle

Hit from both sides of plate in same inning Two hits in same inning

Stole home Stole two bases in a game Stole three bases in a game

Hit by a pitch 2 times in a game Hit by a pitch 3+ times in a game

Scored 20 or more runs Scored 25 or more runs Scored 30 or more runs

Scored 5 runs in an Inning Scored 6 runs in an Inning Scored 7 runs in an Inning Scored 8 runs in an Inning Scored 9 runs in an Inning Scored 10+ runs in an Inning Recorded 10+ hits in an Inning Scored in every inning

Recorded 15-19 hits Recorded 20 or more hits

Hit 3 or more home runs in an inning Hit 3 or more home runs in a game

Hit 5 or more home runs in a game Hit 7 or more home runs in a game Hit back-to-back home runs Hit back-to-back-to-back home runs

Had 5 doubles Had 6 doubles Had 7 doubles Had 8 doubles

Had 9+ doubles Stole 5 bases in a game Stole 6 bases in a game Stole 7 bases in a game Stole 8 bases in a game

Walked 10+ times Did not strike out in a game Anfernee Grier at Kennesaw St. [5-for-6] (4/12/16) Tyler Johnstone vs. Elon [6-for-7, 2B, 3B] (2/25/05)

Bryson Ware vs. Alabama A&M [3-5, 3 BB] (2/24/21)

Blake Rambusch vs. Kansas State (2/20/22) Rankin Woley vs. #18 Boston College (3/6/21) Bryson Ware vs. Alabama A&M (2/24/21)

Rankin Woley, 12 games (2/28-3/21/21) Jonah Todd, 16 games, (4/8-5/7/17) A. Grier, 22 games, (5/31/15-3/22/16) Justin Fradejas, 27 games (3/23-5/7/10) Casey Dunn, 31 games (2/22 [G1]-4/15/97)

Ryan Bliss vs. LSU (5/6/21) Ken Dempsey vs. Georgia (1971)

Kason Howell at Missouri (5/20/21) Tony Caldwell at Kentucky (4/9/11)

Jay Gonzalez vs. Alabama State (2/28/12)

Brody Moore vs. Alabama A&M (2/24/21) Justin Bryant at Georgia (3/19/10) Hunter Morris at Georgia (3/21/10) Bob Berry vs. Huntington (4/15/82)

Bryson Ware vs. Troy (2/23/22)
Kason Howell at Alabama (4/15/21)
Ryan Bliss vs. #11 Ole Miss (5/25/21)
Dan Glevenyak at Jacksonville State (8th) (5/7/13)
Steven Williams vs. Texas A&M (5/15/21)
Edouard Julien vs. Alabama A&M/at UCF (2/20-22/19)
Sonny DiChiara vs. Yale (2/25-26/22)
Sonny DiChiara vs. Troy & Yale (2/23-26/22)
Trent Mummey (4/17-23/10)
Joseph Sanders (5/10-15/08)
Mike Bianucci (5/2-9/08)

Mike Bianucci (5/2-9/08 Tim Lemons (4/6-10/85)
Kason Howell vs. Yale (G1 - 2/26/22)

Cam Hill vs. Kentucky (3/26/21) Edouard Julien vs. BYU (G1 - 3/3/18) Steven Williams vs. Longwood (2/17/18) Dylan Ingram at #7 Mississippi St. (4/29/17)

Judd Ward [3B, 1B, HR, 2B] vs. Illinois-Chicago (G1 - 2/15/20)

Damon Haecker [5th inn.] vs. Jacksonvile St. (3/15/17) Bliss [1B, 1B] & Woley [2B, 1B] at #4 Ole Miss [8th] (3/21/21)

> Josh Hall vs. Kansas State (2/20/22) Blake Rambusch vs. Troy (2/23/22) Anfernee Grier vs. Southern (2/26/16)

Ryan Dyal vs. UAB (3/2/22) Dan Glevenyak at Alabama (4) (4/11/14)

20 vs. Wright State (2/29/20) 25 vs. Longwood (2/17/18) 33 vs. Alabama A&M (2/24/21)

5, vs. Kansas State (5th) (2/20/22) 6, at Missouri (8th) (5/20/21 7, vs. Alabama State (2nd) (3/1/22) 8, at UAB (5th) (3/19/19) 9, at #4 Ole Miss (8th) (3/21/21 14, vs. Alabama A&M (4th) (2/24/21) 11, vs. Furman (5th) (2/12/00)

vs. Coppin State (3/18/14) 17, vs. UAB (3/2/22) 27, vs. Alabama A&M (2/24/21)

3, vs. Northeastern (6th) (G1 - 3/10/18) 3, at Missouri (5/20/21) 6, vs. Texas A&M (5/15/21) 7, vs. Mississippi State (5/8/10) R. Woley & S. Williams vs. Samford (3rd) (4/20/21) R. Bliss, T. Miller & R. Woley vs. Texas A&M (1st) (5/15/21)

> **5, vs. Yale (2/25/22)** 6, vs. Jacksonville State (4/21/21) 7, vs. Chicago State (3/8/20) 8, vs. BYU (G1 - 3/3/18) 11, vs. Alabama A&M (2/24/21)

5, vs. Bethune-Cookman (5/6/14) 6, vs. #21 Tennessee (3/17/19) 7, vs. Presbyterian (5/8/12) 8, vs. Alcorn State (2/22/12)

> 10, vs. Yale (G2 - 2/26/22) vs. Belmont (3/11/12)

PITCHING SUPERLATIVES

INDIVIDUAL

Nine-inning no-hitter Casev Mize vs. Northeasterm (3/9/18) (combined)

Mike Mueller [2.0], Lee Carter [1.0],
Brandon Channell [1.0], Reid Price [1.0], Andrew Skinner [1.0], Arnold
Hughey [1.0], Ken Clayton [1.0], Cory Dueitt [0.2], Sean Jones [0.1] Nine-inning no-hitter (combined) vs. UAB (3/19/02)

Seven-inning no-hitter Jason Johnson vs. LaGrange College (4/30/91)

Nine-inning perfect game Seven-inning perfect game Eric Brandon vs. Murray State (3/2/02) Jason Johnson vs. LaGrange College (4/30/91)

Nine-inning one-hitter (individual) Nine-inning one-hitter (combined) Keegan Thompson vs. Presbyterian (3/1/14) Tanner Burns [7.0], Cody Greenhill [2.0] vs. Chicago State (3/6/20) Kevin Davis [3.2], Jacob Milliman [1.1], vs. Radford (2/22/15) Five-inning one-hitter

Nine-inning two-hitter Tanner Burns [9.0] vs. Cincinnati (3/1/19)

Jack Owen vs. UTSA (3/9/19) Jack Owen vs. UTSA (3/9/19) K. Thompson vs. Arkansas & LSU (4/4 & 4/11/15) Complete game Complete game shutout Consecutive complete games

10 by Tanner Burns vs. Chicago State (3/6/20) 11 by Jordan Armstrong vs. Yale (2/25/22) Struck out 10 batters Struck out 11 batters Struck out 12 batters 12 by Casey Mize at Kentucky (3/23/18) 13 by Casey Mize vs. Texas A&M (3/16/18) Struck out 13 batters Struck out 15 batters 15 by Tanner Burns vs. Cincinnati (3/1/19)

**TEAM** Struck out 15+ batters

Jor. Armstrong [11], Joh. Armstrong [2], Allsup [2], Struck out 20+ batters

Swilling [1], Bosse [3] vs. Yale (2/25/22)
Fuller [4], Watson [4], Anderson [3], Greenhill [4],
Skipper [3], Wade [2] vs. #9 Arkansas (4/5/19)
vs. Ga State, at Missouri (4/5-7/16) Struck out 15 batters consecutive games Shut out an opponent

9-0 vs. Little Rock / 6-0 vs. Little Rock (3/12-13/21) 2-0 vs. UT Martin / 6-0 vs. UTSA / 5-0 vs. UTSA (3/6-9/19) Consecutive shutouts
Three straight shutouts 3-0 at Missouri (5/21/21) 3-0 at Missouri (5/21/21) 3-0 at Missouri (5/21/21) 5-0 and 4-0 at Miss. State (3/27-28/15) 5-0 and 4-0 at Miss. State (3/27-28/15) 3-0 vs. 0klahoma (2/18/22) vs. #24 Missouri (4/11/18) Shut out an SEC opponent
Shut out an SEC opponent on the road
Consecutive SEC shutouts Consecutive SEC shutouts on the road

Was shut out Was held to one hit vs. #13 Arkansas (5/25/17) Was no hit

FIELDING SUPERLATIVES

Rankin Woley vs. Texas A&M (5/16/21) Luke Jarvis vs. Presbyterian (3/11/17) 2 errors in a game 3 errors in a game Brett Burnham at Alabama (4/5/00) 4 errors in a game

3 double plays turned in a game 4 double plays turned in a game vs. Baylor (2/27/21) at #1 Arkansas (4/3/21) 5 double plays turned in a game

Triple play (Auburn) vs. Memphis (5/22/78) Triple play (Opponent) at Florida [4th] (3/15/08)

Threw a runner out at HP to end game Will Holland vs. Presbyterian (3/12/17)

MISC. SUPERLATIVES

Won 10 or more consecutive games 15 (2/24-3/22/19) Won 15 or more consecutive games Won 8 or more consecutive SEC games 15 (2/24-3/22/19) 9 (4/1-21/95) Lost 5 or more consecutive games 5 (4/2-11/21)

Home winning streak 21 (1964-66) Road winning streak 14 (1967/1995) Season-opening winning streak

Extra-innings victory 10-6, at #20 Georgia [14 inn] (4/30/21) **Extra-innings loss** 4-5, vs. Yale [10 inn] (G2 - 5/26/22)

Swept a 3-game series Swept a road series Swept a road SEC series Swept a SEC series Swept a 4-game series Swept a doubleheader

Allowed 3 runs or fewer in a series Allowed 3 runs or fewer in a SEC series Allowed 4 runs or fewer in a series Allowed 4 runs or fewer in a SEC series Allowed 3 runs or fewer in a road series Allowed 3 runs or fewer in a SEC road series

Overcome a deficit of 7+ runs

Won a 1-0 game Lost a 1-0 game

Walk-off win Walk-off loss 17 (2/7-3/5/97)

vs. Presbyterian (2/19-21/21) at Alabama (4/20-21/18) at Alabama (4/20-21/18) vs. #21 Tennessee (3/15-17/19) Illinois-Chicago (2/14-16/20) Illinois-Chicago (2/15/20)

2, vs. Chicago State (3/6-8/20) 3 vs. Miss. State (3/27-29/15) 3 vs. UTSA (3/8-9/19) 4, vs. Georgia (4/23-25/15) 3 vs. Miss. State (3/27-29/15) 3 vs. Miss. State (3/27-29/15)

7 runs, [7-0, 12-8] vs. Florida A&M (2/22/17)

vs. Mercer (5/30/15) [NCAA Regional] vs. Ohio State (2/15/14)

vs. Yale [9 inn.] (G1 - 2/26/22) at Alabama [9 inn.] (4/17 /21)





# HITTER PROFILES

#### 31 • MIKE BELLO

6-1 • 190 • FR • Oak Ridge, N.J. • Pope John XXIII CAREER STATISTICS H 2B 3B HR RBI

**YEAR AVG GP-GS AB** 2022 .333 3-0 3 0 SEASON HIGHS **CAREER HIGHS** AB: 1, three times 1, three times

H: 1, vs. Kansas State (2/20) 1, vs. Kansas State (2/20/22) 2B: --RBI: --

#### 3 • BRAYTON BROWN **OF**

5-9 • 180 • JR • Selma, Ala. • Morgan Academy

CAREER STATISTICS 3B YEAR AVG GP-GS AB Н 2B SB-A .267 14-7 6 7 8 วกวก 30 2 Π 0-0 .200 18-4 0 2021 25 5 8 0-0 .091 4-3 0 0-0 TOTAL .212 36-14 66 13 14 3 Π 3 15 0-0

**CAREER HIGHS SEASON HIGHS** AB: 4, vs. Kansas State (2/20) 5, vs. AAMU (2/26/20) 3, vs. Oakland (2/19/20) H: 1. vs. Kansas State (2/20) 2. vs. AAMU (2/24/21) 1, three times 2B: --HR: --1 three times RBI: 3. vs. Kansas State (2/20) 3. two times

### 51 • LUKE BURK

6-0 • 219 • JR • Galena, Mo. • Neosho County CC

· Registered his first Auburn hit vs. UAB (3/2)

**CAREER STATISTICS YEAR AVG GP-GS AB** 2020\* .460 17-/ 50 3B HR RBI R H 2B SR-A 50 14 23 4 0 3 13 3-4 .270 39-/ 126 31 34 22 2022 250 3-N Π Π Λ n-n TOTAL .322 59-0 180 46 58 0 35 10 8 3-5

**SEASON HIGHS CAREER HIGHS AB:** 2, vs. UAB (3/2) 6, at Allen County (3/7/20) R: 1. vs. UAB (3/2) 3. four times 4, vs. Allen County (3/5/20) H: 1, vs. UAB (3/2) 2R: --2. vs. Ottawa (3/1/20) HR: --1. eight times 3, five times

#### 19 • BROOKS CARLSON ΙF

5-11 • 192 • GR • Mobile, Ala. • Samford

Rated by Baseball America as the No. 21 impact transfer

Two-time All-SoCon, 2020 All-America

CAREER STATISTICS 2018\* .343 62-61 230 48 79 16 10 1-3 47 2019\* .345 59-59 226 47 78 17 41 0-1 6 15-15 50 18 0 19 0-1 2021\* .301 50-49 186 38 56 13 6 37 2-2 3-7 TOTAL .344 186-184 692 151 238 50 25

**SEASON HIGHS CAREER HIGHS** AB: --6, three times R: --3. eight times 4, four times 2B: --2. five times HR: --1. 25 times 7, at VMI (5/7/21)

### 17 • SONNY DICHIARA

6-1 • 263 • SR • Hoover, Ala. • Samford

- Leads the SEC and NCAA in doubles and ranks top five in the league in AVG, OBP, SLG, R, HR and TB
- Reaches base multiple times in all nine games
- Ranks 4th among active players in career HR Rated by Baseball America as the No. 14 impact transfer
- Rated by D1 Baseball as the No. 15 first baseman
- Two-time All-SoCon, 2019 Freshman All-America

CAREER STATISTICS YEAR AVG GP-GS AB H 2B 3B HR RBI

2019\* .293 55-55 198 40 58 0 21 55 0-0 2020\* .328 15-15 61 9 20 Ω 21 0-0 44 53 18 46 2021\* .273 56-56 194 0 0-0 28 14 14 .500 9-9 0-0 TOTAL .301 135-135 481 107 145 26 45 130 Ω 0-0

#### SEASON HIGHS

AB: 5, vs. Yale (2/25) R: 3, three times H: 3 vs Vale (2/25) 2B: 2, vs. Oklahoma (2/18) HR: 1, four times RBI: 4. vs. Trov (2/23)

#### 6, two times 3, five times 4. at Austin Peav (2/21/21) 2, vs. Oklahoma (2/18/22) 2, eight times 6. at Wofford (4/26/21)

CAREER HIGHS

### 6 • RYAN DYAL

5-10 • 197 • R-SO • Senoia, Ga. • East Coweta

Became the first AU player with multiple outfield assists in same inning since 1996

CAREER STATISTICS

YEAR	AVG	GP-GS	AB	R	Н	2B	3B	HR	RBI	SB-A
2021	.200	31-22	70	18	14	2	0	3	7	1-1
2022	.214	9-9	28	9	6	1	0	0	6	0-0
TOTAL	.204	40-31	98	27	20	3	0	3	13	1-1

SEASON HIGHS **CAREER HIGHS** AB: 5, vs. Alabama State (3/1) 5, three times R: 3. vs. Trov (2/23) 3 two times H: 2, two times 2, two times 1, two times HR: --1. three times RBI: 3, vs. Kansas State (2/20) 3, vs. Kansas State (2/20/22)

#### 11 • GARRETT FAROUHAR ΙF

5-11 • 187 • 5th • Hoover, Ala. • Shelton State

• Collected multiple hits with a 2B and RBI vs UAB (3/2)

**CAREER STATISTICS** 

YEAR	AVG	GP-GS	AB	R	Н	2B	3B	HR	RBI	SB-A
2018*	.331	52-/	175	39	58	8	2	1	32	10-13
2019*	.363	55-/	168	54	61	11	2	2	31	14-16
2020	.263	13-10	38	15	10	2	0	0	10	1-1
2021	.375	20-5	32	8	12	4	0	0	7	1-1
2022	.118	9-4	17	2	2	1	0	0	1	0-0
AU	.276	42-19	87	25	24	7	0	0	18	2-2
TOTAL	.333	149-19	430	118	143	26	4	3	81	26-31

SEASON HIGHS **CAREER HIGHS** AB: 6. vs. UAB (3/2) 6. vs. UAB (3/2/22) R: 2, vs. UAB (3/2) 4, two times **H:** 2, vs. UAB (3/2) 3, seven times 2B: 1. vs. UAB (3/2) 2. two times 1. three times RBI: 1. vs. UAB (3/2) 4, two times

### 7 • COLE FOSTER

6-1 • 190 • SO • Plano, Texas • Plano Senior

- · Hit his first career HR and drove in a career best four runs vs. Alabama State (3/1)
- Rated by D1 Baseball as the No. 32 second baseman and No. 19 SEC prospect for the 2023 MLB Draft Rated by Perfect Game as the No. 58 sophomore

### **CAREER STATISTICS**

YEAR	AVG	GP-GS	AB	R	Н	2B	3B	HR	RBI	SB-A
2021	.292	15-4	24	5	7	3	0	0	1	0-0
2022	.250	9-9	28	3	7	1	0	1	13	0-1
TOTAL	.269	24-13	52	8	14	4	0	1	14	0-1

**CAREER HIGHS SEASON HIGHS** AB: 4, three times 4, five times R: 2, vs. UAB (3/2) 3. vs. AAMU (2/24/21) H: 2. vs. Trov (2/23) 2. two times 2B: 1, vs. Troy (2/23) 1, four times 1, vs. Alabama State (3/1/22) HR: 1. vs. Alabama State (3/1) RBI: 4. vs. Alabama State (3/1) 4. vs. Alabama State (3/1/22)

### 2 · JOSH HALL

OF

5-9 • 192 • R-IR • Homewood, Ala • Ole Miss Became the first AU player since 2010 to steal home vs. K-State (2/20)

#### **CAREER STATISTICS**

RBI: --

ΙF

YEAR	AVG	GP-GS	AB	R	Н	2B	3B	HR	RBI	SB-A
2019*	.171	54-9	35	12	6	0	1	1	7	10-11
2021	.326	20-10	43	10	14	2	2	0	9	5-6
2022	.333	5-3	12	2	4	1	0	0	0	1-1
TOTAL	.327	25-13	55	12	18	3	2	0	9	6-7
TOTAL	.267	79-22	90	24	24	3	3	1	16	16-18

**SEASON HIGHS CAREER HIGHS** AB: 5, vs. Kansas State (2/20) 5, two times R: 1. two times 3. vs. AAMU (2/23/21) H: 2, vs. Kansas State (2/20) 3, vs. AAMU (2/23/21) **2B:** 1, vs. Yale (2/25) 1, three times 1, vs. Ark-Pine Bluff (3/20/19)

### 16 • CAM HILL

6-5 • 214 • SO • Madison, Ala • Bob Jones

- Is 4-for-6 with five runs and two RBI in last two
- Rated by Perfect Game as the No. 88 sophomore

#### CAREER STATISTICS

YEAR	AVG	GP-GS	AB	R	Н	2B	3B	HR	RBI	SB-A
2021	.270	35-30	111	19	30	6	1	5	22	0-0
2022	.364	5-3	11	5	4	1	0	0	2	0-0
TOTAL	.279	40-33	122	24	34	7	1	5	24	0-0

SEASON HIGHS AB: 4, vs. Alabama State (3/1) R: 3, vs. Alabama State (3/1) 4, at Missouri (5/20/21) H: 3. vs. Alabama State (3/1) 2B: 1, vs. Alabama State (3/1) 2, vs. Texas A&M (5/16/21) HR: 4, vs. Boston College (3/6/21) RBI: 1. two times

### 5 • KASON HOWELL

OF

**CAREER HIGHS** 

5. two times

3. four times

1, five times

6-0 • 180 • SR • Argyle, Texas • Liberty Christian

- Has three hits in three of the last five games
- Is 10-for-19 with six runs and seven RBI during span
- Rated by D1 Baseball as the No. 116 outfielder

### CAREER STATISTICS

YEAR	AVG	GP-GS	AB	R	Н	2B	3B	HR	RBI	SB-A
2019	.262	63-63	225	31	59	10	0	0	28	14-16
2020	.359	11-10	39	8	14	7	0	0	6	0-0
2021	.260	52-51	177	29	46	12	0	8	30	8-13
2022	.355	9-9	31	7	11	2	0	1	10	2-2
TOTAL	275	135-133	472	75	130	31	Π	9	74	24-31

#### **SEASON HIGHS CAREER HIGHS** AB: 5. vs. Yale (2/25) 6. three times R: 2, two times 3. three times H: 3, three times

#### 3, eight times 2B: 2, vs. Alabama State (3/1) 2, two times HR: 1. vs. Yale (2/26) 2. two times RBI: 2, four times 5, at Missouri (5/20/21)

### 37 • MASON LAND

5-10 • 173 • IR • Cantonment, Fla. • Chatt Valley

· Registered his first Auburn hit vs. UAB (3/2)

#### CAREER STATISTICS

ΙF

YEAR	AVG	GP-GS	AB	R	Н	2B	3B	HR	RBI	SB-A
2020*	.250	3-1	4	2	1	0	0	0	0	0-0
2021*	.367	51-/	166	58	61	10	1	7	43	4-4
2022	.500	4-0	2	0	1	0	0	0	0	0-0
TOTAL	366	50_1	177	EU.	63	10	1	7	13	1-1

SEASON HIGHS **CAREER HIGHS** AB: 1. two times 5. four times 4, two times H: 1, vs. UAB (3/2) 4. two times 2. vs. Snead State (5/9/21) 2B: --

2, vs. Wallace-Dothan (4/29/21) HR: --RBI: --5, at Lurleen B. Wallace (4/7/21)

### 28 • NATE LARUE

 $\mathsf{C}$ 

6-3 • 217 • IR • Mobile, Ala. • McGill-Toolen

Rated by D1 Baseball as the No. 66 SEC prospect

### **CAREER STATISTICS**

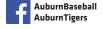
YEAR	AVG	GP-GS	AB	R	н	2B	3B	HR	RBI	SB-A
2020	.294	8-3	17	6	5	1	0	0	2	0-0
2021	.219	16-10	32	8	7	2	0	2	5	0-0
2022	.231	5-3	13	3	3	0	0	0	3	0-0
TOTAL	.242	29-16	62	17	15	3	0	2	10	0-0

#### SEASON HIGHS **CAREER HIGHS**

AB: 4, three times 5, vs. UIC (2/15/20) R: 1 three times 2. three times H: 1. three times 2. two times 2B: --1, three times HR: --1 two times 2, two times

RBI: 2, vs. Kansas State (2/20)





3, vs. AAMU (2/23/21)

RHP

### 4 • BRODY MOORE

ΙF

IF

OF

С

LAREE	LAREER STATISTICS													
YEAR	AVG	GP-GS	AB	R	Н	2B	3B	HR	RBI	SB-A				
2019	.333	13-4	27	6	9	1	1	0	4	0-1				
2020	.339	17-14	56	11	19	1	1	0	9	5-5				
2021	.292	49-49	192	25	56	11	0	2	32	1-4				
2022	.250	8-8	32	7	8	1	0	0	0	0-0				
TOTAL	.300	87-75	307	49	92	14	2	2	45	6-10				

5-11 • 183 • SR • Oneonta, Ala. • Oneonta

**SEASON HIGHS** CAREER HIGHS AB: 6, vs. Alabama State (3/1) 6, three times R: 3, vs. Troy (2/23) 3. two times H: 2, two times 4, two times 2B: 1, vs. Yale (2/25) 2, vs. AAMU (2/24/21) HR: --1. two times 7, vs. AAMU (2/24/21)

### 1 • BLAKE RAMBUSCH

5-9 • 175 • R-JR • Austin, Texas • Grayson

- · Hit his first career AU homer in the finale vs. Yale Has reached base in 66 of the last 67 games dating
- back to the final 13 games of 2019 Rated by D1 Baseball as the No. 28 third baseman and No. 60 SEC prospect for the 2022 MLB Draft Ranked 11th in NJCAA with .444 average in 2021

CAREER STATISTICS

YEAR	AVG	GP-GS	AB	R	Н	2B	3B	HR	RBI	SB-A
2019*	.333	55-/	174	52	58	14	2	4	46	4-4
2021*	.444	45-/	160	60	71	16	3	3	40	33-34
2022	.351	9-9	37	9	13	0	0	1	5	3-4
TOTAL	.381	109-9	371	121	142	30	5	8	91	40-42

**SEASON HIGHS** CAREER HIGHS AB: 5, two times 7, at McLennan (3/18/21) R: 4. vs. Kansas State (2/20) 4. four times H: 3. three times 4, four times 3, vs. W. OK State (3/6/21) HR: 1. vs. Yale (2/26) 1, eight times RBI: 2. two times 4. two times

### 8 • BRYSON WARE

6-2 • 193 • IR • Madison, Miss. • Pearl River

- Went 3-for-4 with two 2B, a 3B and 6 RBI vs. UAB (3/2) Hit his first career grand slam and drove in a career high 6 runs vs. Troy (2/23)
- Is the first AU player with multiple 6+ RBI games in the same season since Tony Caldwell in 2011

CAREER STATISTICS

YEAR	AVG	GP-GS	AB	R	н	2B	3B	HR	RBI	SB-A	
2020*	.321	16-/	53	14	17	3	3	5	17	4-5	
2021	.254	43-37	138	36	35	6	1	6	26	4-5	
2022	.231	9-7	26	8	6	3	1	1	13	3-3	
AU	.250	52-44	164	44	41	9	2	7	39	7-8	
TOTAL	.267	68-44	217	58	58	12	5	12	56	11-13	

**SEASON HIGHS** CAREER HIGHS AB: 5, two times 5, six times 6, vs. AAMU (2/24/21) R: 3, vs. UAB (3/2) H: 3, vs. UAB (3/2) 3, five times **2B:** 2, vs. UAB (3/2) 2, vs. UAB (3/2/22) **HR:** 1, vs. Troy (2/23) 1, 12 times 6, two times

### 50 • JAKE WYANDT

5-11 • 185 • GR • Laurel, Md. • Presbyterian Registered his hits and drove in a career high three runs vs. UAB (3/2)

CAREER STATISTICS

YEAR	AVG	GP-GS	AB	R	н	2B	3B	HR	RBI	SB-A
2018*	.208	30-/	53	22	11	2	0	2	14	11-14
2019*	.253	40-/	91	29	23	4	1	1	12	17-18
2020*	.133	10-7	15	0	2	0	0	0	0	0-0
2021*	.228	41-39	123	21	28	6	1	3	16	3-8
2022	.125	6-5	16	3	2	0	0	0	4	1-1
ΔII*	221	127-51	298	75	66	17	2	6	46	32-41

CAREER HIGHS SEASON HIGHS 5, three times AB: 4, two times R: 3, vs. UAB (3/2) 3, vs. UAB (3/2/22) H: 2. vs. UAB (3/2) 3 at Auhurn (2/20/21) 2, at EKU (2/27/21 - G2) 2B: --HR: --1, six times 3. vs. UAB (3/2/22) RBI: 3. vs. UAB (3/2)

## PITCHER PROFILES

### 46 • CHASE ALLSUP

6-1 • 220 • FR • Dothan, Ala. • Dothan

- Struck out the side in his AU debut vs. K-State (2/20)
- Hasn't allowed a hit in his first three appearances

CAREER STATISTICS

YEAR ERA W-L G/S R FR RR 2022 0.00 0-0 3/0 3.0 0 0 0 7 .000 3

SEASON HIGHS **CAREER HIGHS** IP: 1.0. three times 1.0. three times H: --FR: --3, vs. K-State (2/20/22)

K: -- 3, vs. K-State (2/20) BB: 2, vs. Yale (2/25) 2, vs. Yale (2/25/22) PC: 25 vs Vale (2/25) 25. vs. Yale (2/25/22)

### 41 • J. ARMSTRONG

5-11 • 200 • FR • Marietta, Ga. • Harrison

• Leads the team and ranks top 25 in NCAA in apps

CAREER STATISTICS IP H R ER BB YEAR ERA W-L G/S 2022 0.00 0-0 5/0 3.2 2 0 0 SEASON HIGHS **CAREER HIGHS** 

IP: 1.0. vs. OU (2/18) 1.0. vs. OU (2/18/22) H: 1, two times R: --ER: --K: 2, two times 2, two times BB: 1, vs. Texas Tech (2/19) 1. vs. Texas Tech (2/19/22)

### 52 • J. ARMSTRONG

PC: 16. vs. Alabama State (3/1)

6-2 • 184 • SR • McDonough, Ga. • Chatt Valley

- Pitched 5.1 scoreless and struck out a career high 11 in his first career AU start vs. Yale (2/25) 2021 NJCAA Second Team All-America and Alabama
- Community College Conference Pitcher of the Year

Ranked second in NJCAA in ERA in 2021

CAREE	CAREER STATISTICS													
YEAR	ERA	W-L	G/S	ΙP	Н	R	ER	BB	K	BAA				
2019*	3.19	8-4 17	7/13	79.0	70	38	28	29	77	.222				
2020*	2.57	2-2	6/6	35.0	34	15	10	4	41	.245				
2021*	1.65	11-0 13	3/13	71.0	48	23	13	15	79	.179				
2022	0.00	1-0	2/1	9.1	5	0	0	2	16	.156				
TOTAL	2 36	22-6 38	2/33	1941	157	76	51	50	213					

SEASON HIGHS CAREER HIGHS IP: 5.1, vs. Yale (2/25) 8.0, at Coastal Ala-Monroeville (5/8/21) H: 4, vs. Yale (2/25) 11, at Coastal Ala-Bay Minette (3/30/19) 6, three times FR: --5, vs. Gordon State (2/2/19) K: 11. vs. Yale (2/25) 11, vs. Yale (2/25/22) **BB:** 2, vs. OU (2/18) 4, two times PC: 73. vs. Yale (2/25) 73. vs. Yale (2/25/22)

#### 18 • MASON BARNETT RHP

6-0 • 218 • JR • Cartersville, Ga. • Cartersville

- Earned the win vs. UAB, allowing one run on two hits with no walks and eight strikeouts (3/2)
- Rated by D1 Baseball as the No. 89 starting pitcher and No. 23 SEC prospect for the 2022 MLB Draft
- Rated by Perfect Game as the No. 48 junior

#### CAREER STATISTICS

YEAR	ERA	W-L	G/S	ΙP	Н	R	ER	BB	K	BAA
2020	3.52	0-0	6/0	7.2	5	4	3	3	16	.192
2021	5.40	2-4	16/6	40.0	39	28	24	21	43	.265
2022	1.12	1-0	4/1	8.0	3	1	1	2	8	.115
TOTAL	4.53	3-4	26/7	55.2	47	33	28	26	67	.236

SEASON HIGHS **CAREER HIGHS** IP: 5.0, vs. UAB (3/2) 7.0. vs. Little Rock (3/13/21) H: 2. vs. UAB (3/2) 6. vs. Kentucky (3/27/21) R: 1, vs. UAB (3/2) 6, at Ole Miss (3/20/21) ER: 1, vs. UAB (3/2) 5, vs. Kentucky (3/27/21) K: 8, vs. UAB (3/2) 9, vs. Little Rock (3/13/21) BB: 1, vs. K-State (2/20) 5, at Arkansas (4/3/21) PC: 66. vs. UAB (3/2) 91, vs. Little Rock (3/13/21)

### 34 • BEN BOSSE

6-1 • 194 • FR • Brenham, Texas • Brenham

- Struck out the side in his AU debut vs. Yale (2/25)
  - Hasn't allowed a hit in his first three appearances

CAREER STATISTICS **YEAR ERA W-L G/S IP H R ER**2022 4.50 0-0 3/0 2.0 0 1 1 BB BAA 3 .000 2

CAREER HIGHS IP: 1.0, two times 1.0, two times H: --R: 1, vs. Yale (2/26) 1, vs. Yale (2/26/22) ER: 1, vs. Yale (2/26) K: 3, vs. Yale (2/25) 1, vs. Yale (2/26/22) 3. vs. Yale (2/25/22) BB: 1, two times 1, two times PC: 18, vs. Yale (2/25) 18, vs. Yale (2/25/22)

#### 21 • TRACE BRIGHT

6-4 • 199 • JR • Montgomery, Ala. • Trinity

- Hasn't allowed an earned run in two starts and 11.0 IP
- Matched a career best with 6.0 IP vs. Yale (2/26)

C	Α	R	ŁΕ	Ε	R	S	T/	١Τ	15	īΤ	IC	S		
	_	-	_		-	_						-	_	ĺ

RHP

16. vs. Alabama State (3/1/22)

YEAR	ERA	W-L	G/S	ΙP	н	R	ER	ВВ	K	BAA
2020	8.38	1-1	3/3	9.2	10	9	9	7	12	.278
2021	6.98	4-4	19/11	49.0	53	42	38	18	43	.276
2022	0.00	1-0	2/2	11.0	5	1	0	5	11	.139
TOTAL	6.07	6-5	24/16	69.2	68	52	47	30	66	.258

SEASON HIGHS **CAREER HIGHS** IP: 6.0, vs. Yale (2/26) 6.0. two times 6, vs. Texas A&M (5/16/21) H: 3. vs. Yale (2/26) 7, at Ole Miss (3/21/21) R: 1, vs. Kansas State (2/20) ER: --7. at Ole Miss (3/21/21) K: 6. vs. Yale (2/26) 7, vs. AAMU (2/23/21) BB: 3, vs. Yale (2/26) 3, three times PC: 83, vs. Yale (2/26) 86, vs. Texas A&M (2/28/21)

#### 40 • B. BURKHALTER RHP

6-0 • 204 • JR • Dothan, Ala. • Northview

- Earned a save and win in his first two appearances
- Named to the NCBWA Stopper of the Year watch list
- Rated by D1 Baseball as the No. 23 relief pitcher

CAREE	R STA	TISTIC	S
VEAD		147 1	-

YEAR	ERA	W-L	G/S	IP	Н	R	ER	BB	K	BAA
2020	2.08	0-0	4/0	4.1	6	1	1	3	3	.462
2021	1.71	1-0	17/0	21.0	14	5	4	16	30	.182
2022	1.69	1-0	3/0	5.1	2	1	1	0	5	.111
TOTAL	1.76	2-0	24/0	30.2	22	7	6	19	38	.204

SEASON HIGHS **CAREER HIGHS** IP: 2.0. two times 2.1. two times

H: 2, vs. Alabama State (3/1) 3, two times R: 1, vs. Alabama State (3/1) 2, at Lipscomb (3/16/21) ER: 1, vs. Alabama State (3/1) 1. five times K: 2, two times 4, three times BB: --2. four times

PC: 21, two times 48, vs. North Alabama (5/18/21)

#### 23 • P. CARLSON RHP

6-1 • 170 • FR • Mobile, Ala. • Faith Academy

CAREER STATISTICS

YEAR	ERA	W-L	G/S	IP	Н	R	ER	ВВ	К	BAA
2022	4.50	0-0	2/0	2.0	2	1	1	0	2	.250

**SEASON HIGHS CAREER HIGHS** IP: 1.0, two times 1.0, two times

H: 2, vs. Yale (2/26) 2, vs. Yale (2/26/22) R: 1. vs. Yale (2/26) 1. vs. Yale (2/26/22) ER: 1, vs. Yale (2/26) 1, vs. Yale (2/26/22) K: 1, two times 1, two times BR: --PC: 17, vs. Yale (2/26) 17, vs. Yale (2/26/22)







#### 54 • K. COPELAND

6-2 • 178 • SO • Mobile, Ala. • Pensacola State

- Made his first Auburn start vs. Alabama State (3/1)
- 2021 NICAA Third Team All-America and Florida Panhandle Conference Pitcher of the Year
- Ranked fourth in NJCAA in ERA in 2021

#### CAREER STATISTICS

YEAR	ERA	W-L	G/S	ΙP	н	R	ER	BB	K	BAA
2021*	1.74	7-1	12/8	57.0	43	14	11	16	81	.211
2022	0.00	0-0	1/1	2.1	5	1	0	2	1	.455
TOTAL	1.67	7-1	13/9	59.1	48	15	11	18	82	

### **SEASON HIGHS**

IP: 2.1. vs. Alabama State (3/1) H: 5, vs. Alabama State (3/1) R: 1, vs. Alabama State (3/1) ER: --

K: 1, vs. Alabama State (3/1) BB: 2, vs. Alabama State (3/1) PC: 52, vs. Alabama State (3/1)

#### CAREER HIGHS

CAREER HIGHS

LHP

7.0. two times 11, at Chipola (3/20/21) 4. two times 4. vs. Miami-Dade (5/6/21) 12, at NW FL State (4/30/21) 2. seven times 52. vs. Alabama State (3/1/22)

#### 57 • TYLER DRABICK RHP

6-2 • 193 • GR • Canton, Ohio • Lipscomb

- Earned the win and matched a career best with five strikeouts in his Auburn debut vs. Alabama State (3/1)
- Rated by Baseball America as the No. 94 impact transfer

### CAREER STATISTICS

YEAR	ERA	W-L	G/S	IΡ	н	R	ER	BB	K	BAA	
2018*	3.52	0-0	11/1	15.1	12	7	6	6	14	.203	
2019*	3.73	1-0	14/0	31.1	20	20	13	15	29	.163	
2020*	11.57	0-1	5/0	4.2	10	6	6	2	3	.435	
2021*	2.81	1-0	23/0	32.0	20	11	10	13	46	.180	
2022	3.86	1-0	1/0	2.1	1	1	1	2	5	.125	
TOTAL	3.78	3-1	54/1	85.2	63	45	36	38	97		

#### **SEASON HIGHS**

IP: 2.1. vs. Alabama State (3/1) 3.2. vs. Toledo (5/3/19) H: 1, vs. Alabama State (3/1) 5, two times R: 1, vs. Alabama State (3/1) 5 at Northern Illinois (4/19/19) ER: 1, vs. Alabama State (3/1) 5, at Northern Illinois (4/19/19) K: 5, vs. Alabama State (3/1) 5, four times BB: 2. vs. Alabama State (3/1) 2, eight times PC: 46. vs. Alabama State (3/1) 46, vs. Alabama State (3/1/22)

#### 14 • BROOKS FULLER LHP

6-3 • 210 • SR • Auburn, Ala. • Auburn

#### CAREER STATISTICS

YEAR	ERA	W-L	G/S	ΙP	н	R	ER	BB	K	BAA
2019	4.50	2-2	20/8	44.0	39	30	22	35	36	.239
2020	2.25	1-1	3/2	8.0	11	3	2	1	7	.333
2021	8.50	0-0	16/0	18.0	24	18	17	17	20	.316
2022	27.00	0-0	2/0	1.1	4	4	4	3	2	.500
TOTAL	5.68	3-3	41/10	71.1	78	55	45	56	65	.279

#### **SEASON HIGHS**

IP: 1.0, vs. Troy (2/23) 6.0. at Texas A&M (4/13/19) H: 3, vs. Alabama State (3/1) 5, three times 5, vs. Baylor (2/27/21) R: 4, vs. Alabama State (3/1) 5. vs. Baylor (2/27/21) ER: 4. vs. Alabama State (3/1) 6, vs. Ole Miss (4/20/19) K: 2, vs. Troy (2/23) BB: 2, vs. Alabama State (3/1) 4, at South Carolina (3/30/19) PC: 27. vs. Alabama State (3/1) 93. at Texas A&M (4/13/19)

### 45 • J. GONZALEZ

RHP

**CAREER HIGHS** 

**CAREER HIGHS** 

6-4 • 230 • SO • Humacao, PR • Leadership CA

- Earned the win in 5.0 scoreless vs. Texas Tech (2/19), matching a career high in IP
- Rated by Baseball America as the No. 41 college prospect for the 2023 MLB Draft

#### **CAREER STATISTICS**

YEAR	ERA	W-L	G/S	ΙP	Н	R	ER	BB	K	BAA
2021	6.17	2-3	21/5	42.1	51	30	29	10	30	.293
2022	3.38	1-0	2/2	8.0	10	3	3	3	7	.345
TOTAL	E 72	2.2	22/7	En 1	C1	22	22	10	27	วกก

### SEASON HIGHS

IP: 5.0, vs. Texas Tech (2/19) 5.0, three times H: 7, vs. Yale (2/26) 8, vs. Kentucky (3/27/21) R: 3. vs. Yale (2/26) 9. vs. Miss. State (4/11/21) ER: 2, vs. Yale (2/26) 9, vs. Miss. State (4/11/21) K: 5, vs. Texas Tech (2/19) 7, at UAB (3/9/21) BB: 3. vs. Texas Tech (2/19) 5. at Arkansas (4/3/21) PC: 81, vs. Texas Tech (2/19) 86, at Arkansas (4/3/21)

### 9 • CADE GRANZOW

6-3 • 220 • FR • Franklin, Tenn. • Brentwood **CAREER STATISTICS** 

YEAR ERA W-L G/S IP H R ER BAA BB 2022 0.00 0-0 3/0 2.2 3 0 0 SEASON HIGHS CAREER HIGHS IP: 1.0. two times 1.0. two times

H: 1, three times 1, three times ER: --1, two times K: 1, two times BB: 1, vs. Yale (2/26) 1. vs. Yale (2/26/22)

### 16 • CAM HILL

6-5 • 214 • SO • Madison, Ala. • Bob Jones

#### CAREER STATISTICS

PC: 18, vs. Yale (2/26)

IP H YEAR ERA W-L G/S R ER BAA 2021 19 29 2-0 10/0 7 0 14 16 15 11 8 438

**CAREER HIGHS SEASON HIGHS** 1.0, five times H: --4, vs. Boston College (3/7/21) 5, vs. Boston College (3/7/21) R: --ER: --5, vs. Boston College (3/7/21) K: --2 two times BB: --3, two times 35, vs. North Alabama (5/18/21)

### 28 • NATE LARUE

6-3 • 217 • JR • Mobile, Ala. • McGill-Toolen

· Pitched a career best 2.0 scoreless vs. Alabama State

#### **CAREER STATISTICS**

YEAR	ERA	W-L	G/S	IP	н	R	ER	BB	K	BAA
2021	9.00	0-0	1/0	1.0	2	1	1	0	1	.500
2022	0.00	0-0	2/0	3.0	3	0	0	2	3	.273
TOTAL	2.25	0-0	3/0	4.0	5	1	1	2	4	.333

#### CAREER HIGHS SEASON HIGHS IP: 2.0. vs. Alabama State (3/1) 2 ft vs. Alahama State (3/1/22) 2. vs. Trov (2/23)

R:	1, vs. JSU (4/21/21)
ER:	1, vs. JSU (4/21/21)
K: 2, vs. Alabama State (3/1)	2, vs. Alabama State (3/1/22)
BB: 2, vs. Alabama State (3/1)	2, vs. Alabama State (3/1/22)
PC: 37, vs. Alabama State (3/1)	37. vs. Alabama State (3/1/22)

#### 20 • HAYDEN MULLINS LHP

6-0 • 194 • IR • Gallatin, Tenn. • Hendersonville

Rated by D1 Baseball as the No. 72 SEC prospect

#### CAREER STATISTICS

YEAR	ERA	W-L	G/S	ΙP	Н	R	ER	BB	K	BAA
2020	3.68	1-0	5/0	7.1	4	3	3	6	10	.174
2021	2.38	2-0	7/0	11.1	10	4	3	4	19	.222
2022	8.31	1-1	3/0	4.1	4	4	4	3	3	.267
TOTAL	3.91	4-1	15/0	23.0	18	11	10	13	32	.217

#### SEASON HIGHS **CAREER HIGHS** 4.0. at UAB (3/9/21) IP: 2.0. two times 3, vs. Little Rock (3/14/21) H: 2, vs. OU (2/18)

R: 3, vs. OU (2/18) 3, two times ER: 3. vs. OU (2/18) 3. two times K: 2, vs. Troy (2/23) 8, at UAB (3/9/21) BB: 2, vs. OU (2/18) 3, vs. Wofford (3/11/20) 55. at UAB (3/9/21) PC: 36. vs. OU (2/18)

#### LHP 47 • TOMMY SHEEHAN

6-0 • 209 • GR • Brielle, N.J. • Notre Dame

- Made his fourth straight Opening Day start vs. OU Pitched 3.0 scoreless innings in his 2nd start vs. Troy
- Rated by D1 Baseball as the No. 34 impact transfer

#### **CAREER STATISTICS**

YEAR	ERA	W-L	G/S	IΡ	н	R	ER	BB	K	BAA	
2018*	5.74	2-4	14/14	62.2	62	43	40	41	27	.264	
2019*	4.58	5-6	15/15	92.1	100	62	47	23	62	.268	
2020*	2.70	3-0	4/4	23.1	18	7	7	5	22	.202	
2021*	6.75	0-1	2/2	8.0	10	6	6	5	10	.303	
2022	2.25	0-0	2/2	4.0	2	1	1	4	2	.143	
TOTAL	4.78	10-11	37/37	190.1	192	119	101	78	123	.258	

### **SEASON HIGHS**

IP: 3.0, vs. Troy (2/23)
H: 1, two times
R: 1, vs. Troy (2/23)
ER: 1, vs. Troy (2/23)
K: 1, two times
BB: 3, vs. Troy (2/23)
PC: 43, vs. Troy (2/23)

#### **CAREER HIGHS**

9.0. two times 13, vs. North Carolina (4/13/19) 11. vs. North Carolina (4/13/19) 8, vs. North Carolina (4/13/19) 9, at UAB (2/14/20) 6. vs. Purdue (2/24/18) 112, vs. North Carolina (4/13/19)

#### 29 • CARSON SKIPPER

6-2 • 211 • SR • Trussville, Ala. • Hewitt-Trussville

Named to the NCBWA Stopper of the Year watch list for the second straight season

#### CARFER STATISTICS

RHP

18, vs. Yale (2/26/22)

LHP

RHP

CHILL	-11 3	7113								
YEAR	ERA	W-L	G/S	IP	Н	R	ER	BB	K	BAA
2019	7.46	3-3	17/8	35.0	45	33	29	23	38	.306
2020	1.00	0-0	7/0	9.0	5	1	1	3	12	.167
2021	4.25	2-2	19/0	29.2	29	16	14	9	37	.248
2022	0.00	0-0	2/0	4.0	1	0	0	3	5	.077
TOTAL	. 5.10	5-5	45/8	77.2	80	50	44	38	92	.261

#### **SEASON HIGHS**

**CAREER HIGHS** IP: 3.0, vs. Yale (2/26) 4.2, vs. UTSA (3/9/19) H: 1, vs. Yale (2/26) 5, four times R: --5. two times ER: --5. vs. Arkansas (4/5/19) 8, vs. AAMU (2/19/19) K: 4, vs. Yale (2/26) BB: 2, vs. Yale (2/26) 4, at Georgia Tech (4/16/19) PC: 57. vs. Yale (2/26) 78. vs. Arkansas (4/5/19)

### 32 • CARSON SWILLING

 $\mathsf{RHP}$ 

5-11 • 196 • SO • Smiths Station, Ala. • Smiths

#### **CAREER STATISTICS**

YEAR	ERA	W-L	G/S	ΙP	н	R	ER	BB	K	BAA
2021	3.34	1-2	21/0	29.2	28	15	11	14	33	.248
2022	3.00	0-1	3/0	3.0	0	1	1	3	3	.000
TOTAL	3.31	1-3	24/0	32.2	28	16	12	17	36	.231

#### SEASON HIGHS

SEASON HIGHS	CAREER HIGHS
IP: 1.0, three times	3.2, at Lipscomb (3/16/21)
H:	5, at Georgia (5/1/21)
R: 1, vs. Yale (2/26)	3, three times
ER: 1, vs. Yale (2/26)	3, two times
K: 1, three times	5, at Georgia (5/1/21)
<b>BB:</b> 2, vs. Yale (2/26)	3, two times
<b>PC</b> : 24, vs. Yale (2/26)	67, at Georgia (5/1/21)

### 22 • GARRETT WADE

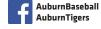
LHP

6-3 • 199 • R-JR • Hartselle, Ala. • Hartselle · Made his first appearance since March 2020 vs. TTU

LARE	EK SI	AIIS	IILS							
YEAR	ERA	W-L	G/S	ΙP	Н	R	ER	BB	K	BAA
2019	4.86	3-0	15/7	33.1	33	23	18	27	41	.260
2020	0.00	0-0	4/0	4.0	1	0	0	4	5	.100
2022	10.80	0-0	3/0	1.2	0	2	2	3	3	.000
TOTAL	4.62	3-0	22/7	39.0	34	25	20	34	49	.239

#### CEACON INCINC

SEASON HIGHS	CAREER HIGHS
IP: 1.0, vs. UAB (3/2)	5.0, two times
H:	6, vs. JSU (4/9/19)
R: 1, two times	5, vs. JSU (4/9/19)
ER: 1, two times	5, vs. JSU (4/9/19)
K: 1, three times	8, two times
BB: 2, vs. Texas Tech (2/19)	5, vs. Alabama (3/26/19)
PC: 15, vs. Texas Tech (2/19)	91, at South Alabama (3/12/19)



_	_	_							_
-1	-	-1		LA				_	. T -
-4		•	- 1	1		^ T	-		

	CHASE ALLSUF	'S C#	REE	R AI	PPE	AR	AN	ŒS				
	FRESHMAN YEAR											
<u>Date</u> 2/20	Opp (Res.) vs. Kansas State (W, 12-1)	DEC	QS	1.0	<u>H</u>	R 0	ER O	BB 0	<u>50</u> 3	HR 0	0.00	<u>NP</u> 14
2/25	YALE (W, 9-0)	_	-	1.0	0	0	0	2	2	0	0.00	25
3/2	UAB (W, 16-1)	-	-	1.0	0	0	0	1	2	Ō	0.00	20
	JOHN ARMSTROI	וכיכ	CAD	EED	۸DI	DE/	\ D A	NCE	_			
2022 -	FRESHMAN YEAR	NU 3	LAK	LEK	API		4KA	IVCE	3			
Date	Opp (Res.)	DEC						ВВ			ERA	NP
2/18	vs. Oklahoma (L, 0-3)	-	-	1.0	0	0	0	0	1	0	0.00	8
2/19 2/25	vs. #12 Texas Tech (W, 2-1) YALE (W, 9-0)	-	-	0.2	0	0	0	1 0	0	0	0.00	13 9
2/25	YALE-G2 (L, 4-5 [10])	_	_	0.2	1	0	0	0	1	0	0.00	12
3/1	ALABAMA STATE (W, 13-7)	-	-	0.2	1	0	0	0	2	Ō	0.00	16
	IODDAN ADMETD	NIC!	^	DEEL	٠	חחו	- 4 D	ANIC	EC			
*-Sta						PPE	EAR	ANL	<u>E5</u>			
<u>2019 -</u> Date	FRESHMAN YEAR AT CHATTAHO Opp (Res.)	DEC DEC			<u> </u>	D	ER	ВВ	sn	ΗВ	ERA	NP
2/2	*vs. Gordon State (L, 2-6)	L	-	4.0	3	6	5	4	2	1	11.25	
2/9	*at Pensacola State (W, 9-3)	W	-	5.2	7	3	2	1	9	0	6.52	
2/15	ABRAHAM BALDWIN (W, 11-7)	-	-	2.0	2	2	2	1	2	0	6.94	
2/22	at Tallahassee (W, 6-4)	W	-	4.1	5 1	1	1	2	4	0	5.63	
3/5 3/5	GORDON STATE (L, 2-12) *at Wallace-Selma (W, 7-4)	W	- X	1.0 7.0	4	0	0	0 2	5	0	5.29 4.88	
3/16	*ENTERPRISE STATE (W, 10-2)	W	-	5.0	2	1	0	1	6	0	4.03	
3/23	at Lawson State (L, 1-6)	-	-	3.0	2	1	1	0	2	0	3.94	
3/30	*at Coastal Alabama-BM (W, 9-8		-	5.0	11	3	1	2	2	0	3.65	
4/7	*at Coastal Alabama-BR (L, 2-3)	L	X	6.1	8	3	3	2	9	2	3.74	
4/12 4/20	*at Coastal Alabama-MO (L, 1-2) *BISHOP STATE (W, 3-2)	L W	X	6.0	2	2	1	2	7 7	0	3.47 3.42	
4/27	*WALLACE-DOTHAN (W, 4-0)	W	X	7.0	3	0	0	3	3	0	3.03	
5/4	*LURLEEN B. WALLACE (W, 12-2		-	3.0	2	0	0	3	3	Ō	2.89	
5/10	*at Wallace State (W, 7-2)	W	Χ	6.0	5	2	2	2	7	0	2.90	
5/15	*vs. Lurleen B. Wallace (W, 9-8)	-	-	3.0	4 7	3	3	1	5	1	3.15	
5/27	*vs. Central Arizona (L, 2-10)	L	-	4.2	/	6	2	'	2	0	3.19	
2020	- SOPHOMORE YEAR AT CHATTAI	1000	HE \	/ALL	ΕY							
Date	Opp (Res.)	DEC	QS		Н		ER		50	HR	ERA	NP
2/1	*at LaGrange (W, 11-5)	-	-	4.0	8	3	2	0	6	0	4.50	
2/8 2/15	*vs. St. Johns River State (L, 1-2)	L	-	5.0 6.0	6 7	2	2	1 0	8	0 1	4.00 4.80	
2/15	*SNEAD STATE (L, 1-4) *at Tallahassee (W, 7-1)	W	X	7.0	4	1	0	0	9	0	3.27	
2/29	*at Gordon State (L, 5-6)	-	-	6.0	6	5	2	3	3	Ö	3.21	
3/8	*COASTAL ALABAMA-BM (W, 1-0)	W	Χ	7.0	3	0	0	0	6	0	2.57	
2021 -	JUNIOR YEAR AT CHATTAHOOCH	E \/ \	ΙΙΕΊ	,								
Date	Opp (Res.)	DEC			Н	R	ER	ВВ	SO	HR	ERA	NP
2/2	*GORDON STATE (W, 7-2)	-	-	1.0	0	0	0	1	2	0	0.00	
2/4	*CALHOUN (W, 10-0)	W	-	4.0	1	0	0	1	4	0	0.00	
2/19	*vs. John A. Logan (W, 8-2)	W	-	5.0	3	2	1	0 4	7	0 1	0.90	
2/25 3/6	*at Snead State (W, 13-5)  *at Coastal Alabama-Mo (W, 1-0		X	4.0 7.0	3	0	0	1	6 6	0	3.21 2.14	
3/13	*at Wallace-Selma (W, 14-1)	w	-	5.0	2	1	0	2	4	Ö	1.73	
3/20	*COASTAL ALABAMA-BR (W, 4-1)		Χ	7.0	5	1	1	1	10	0	1.64	
3/27	*at Coastal Alabama-BM (L, 3-4)		-	5.0	6	3	2	3	3	0	1.89	
4/3	*ENTERPRISE STATE (W, 5-0) *LURLEEN B. WALLACE (W, 4-3)	W	X	7.0 6.0	4	0	0 2	0	8	0	1.60 1.76	
4/11 4/18	*vs. Bishop State (W, 10-0)	W	-	5.0	2		0	0	5	0	1.61	
4/29	*WALLACE-DOTHAN (W, 8-3)	W	Χ	7.0	4	3	1	1	7	Ō	1.57	
5/8	*at Coastal Alabama-Mo (W, 14-6)	W	-	8.0	10	6	2	1	9	0	1.65	
2022 -	SENIOR YEAR											
Date	Opp (Res.)	DEC	QS	ΙP	Н	R	ER	ВВ	50	HR	ERA	NP
2/18	vs. Oklahoma (L, 0-3)	-	-	4.0	1	0	0	2	5	0	0.00	64
2/25	*YALE (W, 9-0)	W	-	5.1	4	0	0	0	11	0	0.00	73
	MASON BARNET	T'S C	ARE	ER /	٩PP	EΑ	RAN	NCES	;			
*-Sta	ter								-			
	- FRESHMAN YEAR	DEC	0.5	ın		_		-			ED 4	ND
<u>Date</u> 2/15	Opp (Res.) ILLINOIS-CHICAGO (W, 7-3)	DEC -	- -	1.0	<u>н</u> 4	<u>-R</u>	<u>ER</u> 3	<u></u>	2	HR 0	ERA 27.00	<u>NP</u> 32
2/13	OAKLAND (W, 17-1)	_	_	1.0	0	0	0	0	2	0	13.50	10
2/25	ALABAMA A&M (W, 10-0)	-	-	1.0	0	0	0	1	2	Ō	9.00	17
3/1	WRIGHT STATE (W, 6-0)	-	-	1.0	0	0	0	1	2	0	6.75	21
3/8	CHICAGO STATE (W, 9-0)	-	-	1.0	1	0	0	0	3	0	5.40	19
3/10	GEORGIA TECH (L, 2-6)	-	-	2.2	0	1	0	0	5	0	3.52	35
<u>20</u> 21 -	SOPHOMORE YEAR											
Date	Opp (Res.)	DEC	QS	ΙP				ВВ			ERA	NP
2/21	*PRESBYTERIAN (W, 2-1 [10])	-	-	4.0	3	0	0	2	4	0	0.00	65
2/26	vs. #25 Oklahoma (L, 3-4 [10])	-	-	1.1	2	1	1	3	1	0	1.69	42 75
3/6 3/13	*#18 BOSTON COLLEGE (W, 16-1 *LITTLE ROCK (W, 6-0)	) W W	- X	5.1 7.0	2	1	0	2 1	3 9	0	0.84 0.51	75 91
3/13	*at #4 Ole Miss (L, 5-6)	L	-	3.0	5	6	4	2	4	0	2.18	72
3/27	*KENTUCKY (L, 6-7)	-	-	5.1	6	5	5	0	8	2	3.46	84
4/1	at #1 Arkansas (W, 2-1)	S	-	1.0	0	0	0	1	0	0	3.33	15
4/3	at #1 Arkanass (L, 5-6 [10])	-	-	1.2	2	1	1	5	0	0	3.45	45
4/11	#4 MISSISSIPPI STATE (L, 10-19) at Alabama (L, 9-10)	) - L	-	2.0	4	2	2	0 2	1 1	0	3.82 4.22	33 34
						_		_	- 1	U		
4/17 4/21	*JAX STATE (W, 8-7 [10])	-	-	1.0	0	0	0	0	1	0	4.09	14

					@ <i>[</i>	٩U	BU	RNI	BAS	SEB	ALL	A
4/25	#10 FLORIDA (L, 4-6)	L	_	3.0	2	1	0	0	4	0	3.75	42
4/29	at #20 Georgia (L, 0-4)	-	-	1.0	2	2	2	1	2	1	4.14	24
5/6 5/15	LSU (L, 3-8) TEXAS A&M (L, 9-11)	-	-	1.0 2.0	2	1 3	1 3	0 1	2 3	0	4.26 4.72	18 36
5/22	at Missouri (L, 6-7)	L	-	0.0	2	3	3	1	0	0	5.40	14
	- JUNIOR YEAR											
<u>Date</u> 2/20	Opp (Res.) vs. Kansas State (W, 12-1)	DEC -	QS -	1.0	<u>Н</u>	R 0	ER 0	<u>BB</u>	<u>50</u>	HR 0	0.00	<u>NP</u> 13
2/23	TROY (W, 13-1)	-	-	1.0	0	0	0	0	0	0	0.00	6
2/26 3/2	YALE-G1 (W, 4-3) *UAB (W, 16-1)	- W	-	1.0 5.0	1 2	0	0	1 0	0	0	0.00 1.12	20 66
-,-	, , ,							_	_			
2022 -	<u>BEN BOSSE'S</u> - FRESHMAN YEAR	LAR	EEK		EA	KA	NLE	5				
<u>Date</u> 2/25	Opp (Res.) YALE (W, 9-0)	DEC_	QS -	1.0	H O	R O	ER 0	BB 0	<u>50</u>	HR 0	0.00	<u>NP</u> 18
2/26	YALE-G2 (L, 4-5 [10])	-	-	0.0	0	1	1	1	0	0	9.00	5
3/2	UAB (W, 16-1)	-	-	1.0	0	0	0	1	0	0	4.50	9
* C+	TRACE BRIGHT	'S CA	REE	R A	PE	AR	ANG	ES				
*-Stai 2020 ·	- FRESHMAN YEAR											
<u>Date</u> 2/19	Opp (Res.) *OAKLAND (W, 17-1)	DEC W	QS	1P 3.0	<u>Н</u>	<u>R</u>	ER 1	<u>BB</u>	50 6	HR 1	3.00	NP 59
2/13	*ALABAMA A&M (W, 12-6)	-	-	4.2	3	4	4	3	6	0	5.87	80
3/11	*WOFFORD (L, 3-4)	L	-	2.0	5	4	4	3	0	0	8.38	50
	SOPHOMORE YEAR					_						
<u>Date</u> 2/19	Opp (Res.) PRESBYTERIAN (W, 14-3)	DEC -	<u>QS</u>	1.0	<u>H</u> 2		ER 0	0 BB	<u>50</u> 2	HR 0	0.00	<u>NP</u> 28
2/23	*ALABAMA A&M (W, 18-2 [7])	W	-	4.0	2	2	1	0	7	0	1.80	55
2/28 3/7	*vs. Texas A&M (W, 6-1) *#18 BOSTON COLLEGE (L, 9-11 [10	W ]) -	X -	6.0 5.0	3	0 1	0 1	2 1	1 3	0	0.82 1.12	86 69
3/14 3/21	*LITTLE ROCK (L, 6-12) *at #4 Ole Miss (L, 11-19)	L L	-	4.1 1.1	5 4	6 7	6 7	0	5 2	2	3.54 6.23	74 53
3/26	KENTUCKY (L, 6-8 [10])	-	-	3.0	5	4	4	2	2	2	6.93	58
4/2 4/3	at #1 Arkansas (L, 5-6) at #1 Arkansas (L, 5-6 [10])	- L	-	1.0 0.2	3	3 1	3 1	0	2	0	7.71 7.86	24 11
4/10	#4 MISSISSIPPI STATE (L, 2-7)	-	-	3.1	1	1	1	1	3	1	7.28	38
4/13 4/17	*at #20 Georgia Tech (W, 7-3) at Alabama (L, 9-10)	W	-	4.0 1.2	3	2	2	1	1	1 1	6.95 7.13	39 38
4/20	*SAMFORD (W, 6-4)	-	-	1.0	1	2	2	1	2	1	7.43	19
4/23 5/1	#10 FLORIDA (L, 2-4) *at #20 Georgia (W, 9-7)	L W	-	1.1	1 2	2	2	2	2	0	7.65 7.71	32 42
5/7	*LSU (L, 6-9)	-	-	1.1	2	2	1	0	0	0	7.68	20
5/12 5/16	at Samford (L, 1-6) *TEXAS A&M (W, 5-4)	-	-	0.2 4.0	1 6	2	2 1	1 0	1	1 1	7.99 7.49	22 74
5/22	*at Missouri (L, 6-7)	-	-	3.1	5	0	0	0	2	0	6.98	40
	- JUNIOR YEAR											
<u>Date</u> 2/20	Opp (Res.) *vs. Kansas State (W, 12-1)	DEC W	QS -	1P 5.0	<u>Н</u>	<u>R</u>	ER 0	<u>BB</u>	<u>50</u>	HR 0	0.00	<u>NP</u> 75
2/26	*YALE-G2 (L, 4-5 [10])	-	Χ	6.0	3	0	0	3	6	0	0.00	83
	BLAKE BURKHALT	ER'S	CAI	REER	AF	PPE	AR	ANCI	ES			
2020 · Date	- FRESHMAN YEAR Opp (Res.)	DEC	ns	ΙP	Н	R	FR	ВВ	so	HR	ERA	NP
2/15	ILLINOIS-CHICAGO (W, 7-3)	-	-	1.0	1	0	0	1	1	0	0.00	14
2/23 2/26	UCF (L, 2-12) ALABAMA A&M (W, 12-6)	-	-	1.0 1.1	3 1	1 0	1 0	1 1	0 2	0	4.50 2.70	20 23
3/8	CHICAGO STATE (W, 9-0)	-	-	1.0	1	0	0	0	0	0	2.08	8
2021 -	SOPHOMORE YEAR											
<u>Date</u> 2/20	Opp (Res.) PRESBYTERIAN (W, 6-1)	DEC -		1.0	<u>Н</u>	R 0	ER 0	<u>BB</u>	<u>50</u>	HR 0	0.00	NP 25
2/24	ALABAMA A&M (W, 33-0)	-	-	1.0	0	0	0	0	2	0	0.00	19
2/28 3/7	vs. Texas A&M (W, 6-1) #18 BOSTON COLLEGE (L,9-11 [10]	- ) -	-	1.0 2.1	0	0	0	1 1	0	0	0.00	11 35
3/13	LITTLE ROCK (W, 6-0)	-	-	2.0	2	0	0	1	4	0	0.00	34
3/16 3/20	at Lipscomb (W, 9-7) at #4 Ole Miss (L, 5-6)	-	-	0.2 1.0	2	2	1 0	2	2	1 0	1.12 1.00	25 18
3/27	KENTUCKY (L, 6-7)	-	-	1.2	1	1	1	1	3	1	1.69	22
4/2 4/11	at #1 Arkansas (L, 5-6) #4 MISSISSIPPI STATE (L, 10-19)	-	-	0.2	0	0	0	1 2	0 1	0	1.59 1.54	19 14
4/21	JAX STATE (W, 8-7 [10])	-	-	2.0	1	1	1	0	2	1	1.98	31
5/1 5/7	at #20 Georgia (W, 9-7) LSU (L, 6-9)	-	-	1.0 0.2	1 0	0	0	1 0	1 1	0	1.84 1.76	21 8
5/12	at Samford ()	-	-	1.0	1	1	1	2	1	0	2.20	27
5/15 5/18	TEXAS A&M (L, 9-11) NORTH ALABAMA (W, 14-6)	W	-	0.2 2.1	0 3	0	0	0 1	1 4	0	2.12 1.86	8 48
5/22	at Missouri (L, 6-7)	-	-	1.2	1	0	0	0	4	0	1.71	31
	- JUNIOR YEAR	_					_					
<u>Date</u> 2/19	Opp (Res.) vs. #12 Texas Tech (W, 2-1)	DEC S	QS -	<u>IP</u> 2.0		R 0	ER 0	BB 0	50 1	HR 0	0.00	<u>NP</u> 16
2/26	YALE-G1 (W, 4-3)	W	-	2.0	0	0	0	0	2	0	0.00	21
3/1	ALABAMA STATE (W, 13-7)	-	-	1.1	2	1	1	0	2	0	1.69	21
ררחק	PARKER CARLSO	N'S (	CAR	EER	API	PE <i>P</i>	RA	NCE:	<u> </u>			
	- <u>FRESHMAN YEAR</u> Opp (Res.)	DEC	QS	ΙP	Н	R	ER	BB	50	HR	ERA	NP
2/23 2/26	TROY (W, 13-1) YALE-G2 (L, 4-5 [10])	-	-	1.0 1.0		0	0	0	1	0	0.00 4.50	8 17
2/20	E 02 (E, 4-3 [10])	-	-	1.0	2	'	'	U	- 1	'	→.50	1/



### **2022 AUBURN BASEBALL GAME NOTES**

2022 AUBURN BASEBALL GAME NOTES	
KONNER COPELAND'S CAREER APPEARANCES	4/17 *at Alabama (L, 9-10) 1.1 4 3 3 0 0 0 9.27 29
*-Starter	4/21 JAX STATE (W, 8-7 [10]) 3.1 3 0 0 0 3 0 8.06 55
2021 - FRESHMAN YEAR AT PENSACOLA STATE  Date Opp (Res.) DEC QS IP H R ER BB SO HR ERA NP	4/25 #10 FLORIDA (W, 10-8 [7]) W - 2.2 3 2 2 1 0 0 7.94 43 4/30 at #20 Georgia (W, 10-6 [14]) - 1.0 2 0 0 0 0 7.67 16
1/22 vs. Seminole State (L, 6-7) 3.0 2 0 0 1 2 0 0.00	5/1 at #20 Georgia (W, 9-7) - 2.2 3 2 2 0 3 1 7.59 29
1/30 vs. Coastal Alabama - Br (W, 4-0) S - 1.0 0 0 0 0 0 0 0.00	5/7 LSU (L, 6-9) - 3.1 3 1 1 0 4 0 7.13 51
2/8 LURLEEN B. WALLACE (L, 2-3) 2.0 0 0 0 2 5 0 0.00 2/21 at Delgado (L, 1-2) 4.2 1 0 0 1 8 0 0.00	5/12 at Samford (L, 1-6) - 1.0 0 0 0 1 1 0 6.94 12 5/14 TEXAS A&M (W, 5-4) - 1.0 0 0 0 0 0 0 6.75 9
2/27 *COASTAL ALABAMA - BM (W, 11-0) W X 6.0 2 0 0 2 7 0 0.00	5/16 TEXAS AGM (W, 8-5) W - 3.2 3 2 1 0 3 0 6.37 40
3/6 *DELGADO (W, 2-1) W X 6.0 4 1 1 1 8 1 0.40	5/22 at Missouri (L, 6-7) 1.0 2 0 0 0 0 6.21 14
3/20 *at Chipola (W, 15-5) W - 3.1 11 4 3 0 6 0 1.38	5/25 vs. #11 Ole Miss (L, 4-7) 0.1 0 0 0 0 0 6.17 3
4/3 *TALLAHASSEE (W, 9-0) W X 7.0 1 0 0 1 8 0 1.09 4/11 *GULF COAST STATE (W, 5-3) W X 6.0 4 3 2 2 9 0 1.38	2022 - SOPHOMORE YEAR
4/23 *at Gulf Coast State (W, 10-2) W X 6.0 9 2 1 2 9 0 1.40	Date Opp (Res.)  DEC QS IP H R ER BB SO HR ERA NP
4/30 *at NW Florida State (W, 4-0) W X 7.0 3 0 0 2 12 0 1.21	2/19 *vs. #12 Texas Tech (W, 2-1) W - 5.0 3 0 0 3 5 0 0.00 81
5/6 *vs. Miami Dade (L, 5-9) L - 5.0 6 4 4 2 7 0 1.74	2/26 *YALE (W, 4-3) 3.0 7 3 3 0 2 0 3.38 47
2022 - SOPHOMORE YEAR	CADE GRANZOW'S CAREER APPEARANCES
Date Opp (Res.) DEC QS IP H R ER BB SO HR ERA NP	2022 - FRESHMAN YEAR
3/1 *ALABAMA STATE (W, 13-7) 2.1 5 1 0 2 1 0 0.00 52	Date Opp (Res.)  DEC QS IP H R ER BB SO HR ERA NP
TYLER DRABICK'S CAREER APPEARANCES	2/20 vs. Kansas State (W, 12-1)
TEER SKABLER & CAREER ALL EARCHTEES	3/2 UAB (W, 16-1) 1.0 1 0 0 0 0 0 0.00 9
2022 - GRADUATE YEAR	
Date Opp (Res.) DEC QS IP H R ER BB SO HR ERA NP 3/1 ALABAMA STATE (W. 13-7) W - 2.1 1 1 1 2 5 0 3.86 46	CAM HILL'S CAREER APPEARANCES 2021 - FRESHMAN YEAR
3/1 ALADAMA STATE (W, 13-7) W - 2.1 1 1 2 3 0 3.00 40	Date Opp (Res.) DEC OS IP H R ER BB SO HR ERA NP
BROOKS FULLER'S CAREER APPEARANCES	2/21 PRESBYTERIAN (W, 2-1 [10]) W - 1.0 0 0 0 0 2 0 0.00 12
*-Starter 2019 - FRESHMAN YEAR	2/28 vs. Texas A&M (W, 6-1) 1.0 1 1 1 1 2 0 4.50 29 3/7 #18 BOSTON COLLEGE (L. 9-11 [10]) 0.2 4 5 5 0 0 0 20.25 30
Date Opp (Res.) DEC QS IP H R ER BB SO HR ERA NP	3/7 #18 BOSTON COLLEGE (L, 9-11 [10]) 0.2 4 5 5 0 0 0 20.25 30 3/14 LITTLE ROCK (L, 6-12) 0.1 3 4 4 1 0 0 30.00 20
2/16 GEORGIA SOUTHERN (L, 5-7) 1.0 1 1 1 1 0 1 9.00 21	3/21 at #4 Ole Miss (L, 11-19) 0.0 2 3 2 3 0 0 36.00 22
2/20 *ALABAMA A&M (W, 10-2) 3.0 2 2 0 2 3 0 2.25 46	3/27 KENTUCKY (L, 4-6) 1.0 0 0 0 0 1 0 27.00 10
3/2 CINCINNATI (W, 9-5) 1.2 0 0 0 0 1 0 1.59 14 3/5 UT MARTIN (W, 15-9) 2.2 2 3 0 3 0 0 1.08 42	4/13 at #20 Georgia Tech (W, 7-3) 0.1 1 1 1 2 1 0 27.00 15 4/21 IAX STATE (W. 8-7 [10]) W - 1.0 0 0 0 1 0 0 21.94 9
3/9 UTSA (W, 8-3) 1.0 0 0 0 1 0 0 0.96 17	5/12 at Samford (L, 1-6) - 1.0 2 1 1 0 1 0 19.89 23
3/16 #21 TENNESSEE (W, 5-2) W - 3.2 2 1 1 2 3 0 1.38 63	5/18 NORTH ALABAMA (W, 14-6) 0.2 1 1 1 3 1 0 19.29 35
3/23 at #4 Mississippi State (L, 2-15) 3.2 4 1 1 3 3 0 1.62 67 3/30 *at South Carolina (L, 0-4) L - 5.0 3 2 2 4 4 1 2.08 88	NATE LARUE'S CAREER APPEARANCES
4/5 *#9 ARKANSAS (L, 6-9) 3.1 3 3 2 4 4 0 2.52 76	2021 - SOPHOMORE YEAR
4/9 JACKSONVILLE STATE (L, 6-11) 0.0 0 1 1 2 0 0 2.88 15	Date Opp (Res.)  DEC QS IP H R ER BB SO HR ERA NP
4/13 *at #12 Texas A6M (W, 7-0) W X 6.0 4 0 0 3 4 0 2.32 93	4/21 JAX STATE (W, 8-7 [10]) 1.0 1 1 1 0 1 1 9.00 17
4/20 *#17 OLE MISS (W, 6-5) - 4.2 5 3 3 2 6 2 2.78 79 4/26 *at #4 Vanderbilt (L, 5-9) L - 1.2 4 4 2 2 1 1 3.13 37	2022 - JUNIOR YEAR
5/4 *ALABAMA (L, 6-7) 3.0 3 2 2 2 3 0 3.35 61	Date Opp (Res.)  DEC QS IP H R ER BB SO HR ERA NP
5/11 #7 GEORGIA (L, 8-10) 0.2 0 0 0 1 0 3.29 4	2/23 TROY (W, 13-1) 1.0 2 0 0 0 1 0 0.00 17
5/14 *NORTH ALABAMA (W, 8-7) 1.1 3 4 4 3 1 0 4.04 36	3/1 ALABAMA STATE (W, 13-7) 2.0 1 0 0 2 2 0 0.00 37
	3/1 ALABAMA STATE (W, 13 /) 2.0 1 0 0 2 2 0 0.00 3/
5/17 at #20 LSU (L, 1-5) - 1.0 1 1 1 1 0 4.15 16 5/18 at #20 LSU (W, 5-4) - 0.1 0 0 0 0 0 4.12 3	HAYDEN MULLINS' CAREER APPEARANCES
5/17 at #20 LSU (L, 1-5) 1.0 1 1 1 1 0 4.15 16 5/18 at #20 LSU (W, 5-4) 0.1 0 0 0 0 0 4.12 3 5/22 vs. #2 Vanderbilt (L, 1-11) - 0.1 2 2 2 0 1 0 4.50 17	HAYDEN MULLINS' CAREER APPEARANCES 2020 - FRESHMAN YEAR
5/17 at #20 LSU (L, 1-5) - 1.0 1 1 1 1 0 4.15 16 5/18 at #20 LSU (W, 5-4) - 0.1 0 0 0 0 0 4.12 3	HAYDEN MULLINS' CAREER APPEARANCES  2020 - FRESHMAN YEAR  Date Opp (Res.) DEC QS IP H R ER BB SO HR ERA NP
5/17 at #20 LSU (L, 1-5) 1.0 1 1 1 1 0 4.15 16 5/18 at #20 LSU (W, 5-4) 0.1 0 0 0 0 0 4.12 3 5/22 vs. #2 Vanderbilt (L, 1-11) - 0.1 2 2 2 0 1 0 4.50 17	HAYDEN MULLINS' CAREER APPEARANCES 2020 - FRESHMAN YEAR
5/17 at #20 LSU (L, 1-5) 1.0 1 1 1 1 1 0 4.15 16 5/18 at #20 LSU (W, 5-4) 0.1 0 0 0 0 0 0 4.12 3 5/22 vs. #2 Vanderbilt (L, 1-11) 0.1 2 2 2 0 1 0 4.50 17 5/23 vs. #17 LSU (L, 3-4) 0.0 0 0 0 0 0 0 4.50 2  2020 - SOPHOMORE YEAR Date Opp (Res.) DEC QS IP H R ER BBSO HR ERA NP	HAYDEN MULLINS' CAREER APPEARANCES     2020 - FRESHMAN YEAR   Date   Opp (Res.)   DEC   OS   IP   H   R   ER   BB   SO   HR   ERA   NP     2/16   ILLINOIS-CHICAGO (W, 14-0)   -   -   1.0   1   0   0   0   1   0   0.00   13     2/23   UCF (L, 2-12)   -   -   1.2   2   3   3   1   4   1   10.12   38     2/26   ALABAMA AGM (W, 12-6)   W   -   1.1   0   0   0   0   2   0   6.75   14
5/17 at #20 LSU (L, 1-5) 1.0 1 1 1 1 1 0 4.15 16 5/18 at #20 LSU (W, 5-4) 0.1 0 0 0 0 0 0 4.12 3 5/22 vs. #2 Vanderbilt (L, 1-11) - 0.1 2 2 2 0 1 0 4.50 17 5/23 vs. #17 LSU (L, 3-4) - 0.0 0 0 0 0 0 0 4.50 2  2020 - SOPHOMORE YEAR Date Opp (Res.) DEC QS IP H RER BBSO HR ERA NP 2/16 ILLINOIS-CHICAGO (W, 14-0) - 2.0 2 0 0 0 3 0 0.00 34	HAYDEN MULLINS' CAREER APPEARANCES     2020 - FRESHMAN YEAR     Date   Opp (Res.)   DEC   QS   IP   H   R   ER   BB   SO   HR   ERA   NP     2/16   ILLINOIS-CHICAGO (W, 14-0)   -   -   1.0   1   0   0   0   1   0   0.00   13   2/23   UCF (L, 2-12)   -   -   1.2   2   3   3   1   4   1   10.12   38   2/26   ALABAMA AGM (W, 12-6)   W   -   1.1   0   0   0   0   2   0   6.75   14   3/1   WRIGHT STATE (W, 6-0)   -   -   0.2   0   0   0   2   1   0   5.79   18
5/17 at #20 LSU (L, 1-5)	HAYDEN MULLINS' CAREER APPEARANCES   2020 - FRESHMAN YEAR   Date   Opp (Res.)   DEC   OS   IP   H   R   ER   BB   SO   HR   ERA   NP   2/16   ILLINOIS-CHICAGO (W, 14-0)   -   -   1.0   1   0   0   0   1   0   0.00   13   2/23   UCF (L, 2-12)   -   -   1.2   2   3   3   1   4   1   10.12   38   2/26   ALABAMA AGM (W, 12-6)   W   -   1.1   0   0   0   0   2   0   6.75   14
5/17 at #20 LSU (L, 1-5)	HAYDEN MULLINS' CAREER APPEARANCES     2020 - FRESHMAN YEAR     Date   Opp (Res.)   DEC   QS   IP   H   R   ER   BB   SO   HR   ERA   NP     2/16   ILLINOIS-CHICAGO (W, 14-0)   -   -   1.0   1   0   0   0   1   0   0.00   13     2/23   UCF (L, 2-12)   -   -   1.2   2   3   3   1   4   1   10.12   38     2/26   ALABAMA AGM (W, 12-6)   W   -   1.1   0   0   0   0   2   0   0.75   14   3/1   WRIGHT STATE (W, 6-0)   -   -   0.2   0   0   0   2   1   0   5.79   18   3/11   WOFFORD (L, 3-4)   -   -   2.2   1   0   0   3   2   0   3.68   52   2021 - SOPHOMORE YEAR
5/17 at #20 LSU (L, 1-5)	HAYDEN MULLINS' CAREER APPEARANCES     2020 - FRESHMAN YEAR   Date   Opp (Res.)   DEC   OS   IP   H   R   ER   BB   SO   HR   ERA   NP     2/16   ILLINOIS-CHICAGO (W, 14-0)   -   -   1.0   1   0   0   0   1   0   0.00   13     2/23   UCF (L, 2-12)   -   -   1.2   2   3   3   1   4   1   10.12   38     2/26   ALABAMA AGM (W, 12-6)   W   -   1.1   0   0   0   0   2   0   0   6.75   14   3/1   WRIGHT STATE (W, 6-0)   -   -   0.2   0   0   0   2   1   0   5.79   18   3/11   WOFFORD (L, 3-4)   -   -   2.2   1   0   0   3   2   0   3.68   52     2021 - SOPHOMORE YEAR   Date   Opp (Res.)   DEC   OS   IP   H   R   ER   BB   SO   HR   ERA   NP     DATE   DATE   CAREER   APPEAR   DATE   DATE   DATE   CAREER   APPEAR   DATE   DATE   CAREER   APPEAR   A
5/17 at #20 LSU (L, 1-5)	HAYDEN MULLINS' CAREER APPEARANCES
5/17 at #20 LSU (L, 1-5)	HAYDEN MULLINS' CAREER APPEARANCES
5/17 at #20 LSU (L, 1-5)	HAYDEN MULLINS' CAREER APPEARANCES   2020 - FRESHMAN YEAR
5/17 at #20 LSU (L, 1-5)	HAYDEN MULLINS' CAREER APPEARANCES
5/17 at #20 LSU (L, 1-5)	HAYDEN MULLINS' CAREER APPEARANCES   2020 - FRESHMAN YEAR
5/17 at #20 LSU (L, 1-5)	HAYDEN MULLINS' CAREER APPEARANCES   2020 - FRESHMAN YEAR
5/17 at #20 LSU (L, 1-5)	### HAYDEN MULLINS' CAREER APPEARANCES    Date   Opp (Res.)   DEC   OS   IP   H   R   R   BB   SO   HR   ERA   NP
5/17 at #20 LSU (L, 1-5)	HAYDEN MULLINS' CAREER APPEARANCES   2020 - FRESHMAN YEAR
5/17 at #20 LSU (L, 1-5)	### BBS OF HREID HAVE FRENCES    Composition   Composition
5/17 at #20 LSU (L, 1-5)	### HAYDEN MULLINS' CAREER APPEARANCES    2020 - FRESHMAN YEAR   Date   Opp (Res.)   DEC   OS   IP   H   R   ER   BB   SO   HR   ERA   NP
5/17 at #20 LSU (L, 1-5)	### HAYDEN MULLINS' CAREER APPEARANCES    2020 - FRESHMAN YEAR   Date   Opp (Res.)   DEC   QS   IP   H   R   ER   BB   SO   HR   ERA   NP
5/17 at #20 LSU (L, 1-5)	### BBS OF HRESHMAN (W, 6-1)  2021 - SOPHOMORE YEAR  Date Opp (Res.)  DEC OS IP H RER BBS OF HR ERA NP  2/16 ILLINOIS-CHICAGO (W, 14-0) 1.0 1 0 0 0 1 0 0.00 13  2/23 UCF (L, 2-12) 1.2 2 3 3 1 4 1 10.12 38  2/26 ALABAMA AGM (W, 12-6) W - 1.1 0 0 0 0 2 0 6.75 14  3/1 WRIGHT STATE (W, 6-0) 0.2 0 0 0 2 1 0 5.79 18  3/11 WOFFORD (L, 3-4) 2.2 1 0 0 3 2 0 3.68 52   2021 - SOPHOMORE YEAR  Date Opp (Res.)  DEC OS IP H RER BBS OF HR ERA NP  2/20 PRESBYTERIAN (W, 6-1) W - 1.0 2 0 0 1 2 0 0.00 29  2/24 ALABAMA AGM (W, 13-6) W - 1.0 0 0 0 0 2 0 0.00 17  2/26 vs. #25 Oklahoma (L, 3-4 [10]) 0.0 1 0 0 1 0 0 0.00 10  3/6 #18 BOSTON COLLEGE (W, 16-1) 2.0 0 0 0 1 4 0 0.00 31  3/9 at UAB (W, 6-5) W - 4.0 2 1 0 0 8 0 0.00 56  3/14 LITTLE ROCK (L, 6-12) 3.0 3 1 1 0 3 0 0.82 34  4/11 #4 MISSISSIPPI STATE (L, 10-19) 0.1 2 2 2 1 0 0 2 2 3 5.75 29  2/28 VS. Oklahoms (L, 0-3) L - 2.0 1 0 0 0 2 0 5.75 29  2/28 VS. Oklahoms (L, 0-3) L - 2.0 1 0 0 0 2 0 5.75 29  2/26 VALE-G2 (L, 4-5) 0.1 1 1 1 1 1 1 0 8.31 20
5/17 at #20 LSU (L, 1-5)	### HAYDEN MULLINS' CAREER APPEARANCES    2020 - FRESHMAN YEAR   Date   Opp (Res.)   DEC   OS   IP   H   R   ER   BB   SO   HR   ERA   NP
5/17 at #20 LSU (L, 1-5)	### HAYDEN MULLINS' CAREER APPEARANCES    Date   Opp (Res.)   DEC   OS   IP   H   R   ER   BB   SO   HR   ERA   NP
5/17 at #20 LSU (L, 1-5)	### HAYDEN MULLINS' CAREER APPEARANCES    2020 - FRESHMAN YEAR   Date   Opp (Res.)   DEC   OS   IP   H   R   ER   BB   SO   HR   ERA   NP
5/17 at #20 LSU (L, 1-5)	### HAYDEN MULLINS' CAREER APPEARANCES    2020 - FRESHMAN YEAR   Date   Opp (Res.)   DEC   OS   IP   H   R   ER   BB   SO   HR   ERA   NP
5/17 at #20 LSU (L, 1-5)	### HAYDEN MULLINS' CAREER APPEARANCES    2020 - FRESHMAN YEAR   Date   Opp (Res.)   DEC   OS   IP   H   R   ER   BB   SO   HR   ERA   NP
5/17 at #20 LSU (L, 1-5)	### HAYDEN MULLINS' CAREER APPEARANCES    Date   Opp (Res.)   DEC   OS   IP   H   R   ER   BB   SO   HR   ERA   NP
5/17 at #20 LSU (L,1-5)	### HAYDEN MULLINS' CAREER APPEARANCES    2020 - FRESHMAN YEAR   Date   Opp (Res.)   DEC   QS   IP   H   R   ER   BB   SO   HR   ERA   NP
5/17 at #20 LSU (L, 1-5)	### HAYDEN MULLINS' CAREER APPEARANCES    2020 - FRESHMAN YEAR   Date   Opp (Res.)   DEC   OS   IP   H   R   ER   BB   SO   HR   ERA   NP
5/17 at #20 LSU (L, 1-5)	## HAYDEN MULLINS' CAREER APPEARANCES    Date   Opp (Res.)   DEC   OS   IP   H   RER   BB   SO   HR   ERA   NP
5/17 at #20 LSU (L, 1-5)	HAYDEN MULLINS' CAREER APPEARANCES   2020 - FRESHMAN YEAR   Date   Opp (Res.)   DEC   OS   IP   H   RER   BB   SO   HR   ERA   NP   2/16   ILLINOIS-CHICAGO (W, 14-0)   1.0   1   0   0   0   1   0   0.00   13   2/23   UCF (L, 2-12)   1.2   2   3   3   1   4   1   10.12   38   2/26   ALABAMA A6M (W, 12-6)   W   - 1.1   0   0   0   0   2   0   6.75   14   3/1   WRIGHT STATE (W, 6-0)   0.2   0   0   0   2   1   0   5.79   18   3/11   WOFFORD (L, 3-4)   2.2   1   0   0   3   2   0   3.68   52   2021 - SOPHOMORE YEAR   Date   Opp (Res.)   DEC   OS   IP   H   RER   BB   SO   HR   ERA   NP   2/20   PRESBYTERIAN (W, 6-1)   W   - 1.0   2   0   0   0   2   0   0.00   29   2/24   ALABAMA A6M (W, 33-0)   1.0   0   0   0   0   2   0   0.00   13   3/6   #18 BOSTON COLLEGE (W, 16-1)   2.0   0   0   1   0   0   0.00   10   3/6   #18 BOSTON COLLEGE (W, 16-1)   2.0   0   0   1   0   0   0.00   10   3/9   at UAB (W, 6-5)   W   - 4.0   2   1   0   0   8   0   0.00   56   3/14   LITTLE ROCK (L, 6-12)   3.0   3   1   1   0   3   0   0.82   34   4/11   #4 MISSISSIPPI STATE (L, 10-19)   0.1   2   2   2   1   0   0   2.38   18   2022 -  UNIIOR YEAR   Date   Opp (Res.)   DEC   OS   IP   H   RER   BB   SO   HR   ERA   NP   2/23   TROY (W. 13-1)   W   - 2.0   1   0   0   0   2   0   5.75   29   2/26   YALE-G2 (L, 4-5)   0.1   1   1   1   1   1   1   0   8.31   20   20   2/24   *vs. Purdue (W, 4-2)   5.0   6   4   4   3   2   1   7.20   75   2/24   *vs. Purdue (W, 4-2)   5.0   6   4   4   3   2   1   7.20   75   2/24   *vs. Purdue (W, 4-2)   0.1   1   1   1   1   1   1   0   8.31   20   2/274   *vs. Purdue (W, 4-2)   0.0   0   0   0   0   0   0   0   0   0
5/17 at #20 LSU (L, 1-5)	HAYDEN MULLINS' CAREER APPEARANCES   2020 - FRESHMAN YEAR   Date   Opp (Res.)   DEC   OS   IP   H   R   R   BB   SO   HR   ERA   NP   2/16   ILLINOIS-CHICAGO (W, 14-0)   -   -   1.0   1   0   0   0   1   0   0.00   13   38   2/23   UCF (I., 2-12)   -   -   1.2   2   3   3   1   4   1   10.12   38   2/26   ALABAMA AGM (W, 12-6)   W   -   1.1   0   0   0   0   2   0   6.75   14   3/1   WRIGHT STATE (W, 6-0)   -     -     0.2   0   0   0   2   1   0   5.79   18   3/11   WOFFORD (L, 3-4)   -     -       0.2   0   0   0   2   1   0   5.79   18   3/11   WOFFORD (L, 3-4)   -       -
STITE   STIT	HAYDEN MULLINS' CAREER APPEARANCES   2020 - FRESHMAN YEAR   Date   Opp (Res.)   DEC   OS   IP   H   R   R   BB   SO   HR   ERA   NP   2/16   ILLINOIS-CHICAGO (W, 14-0)   1.0   1   0   0   0   1   0   0.00   13   38   2/23   CF (I., 2-12)   1.2   2   3   3   1   4   1   10.12   38   2/26   ALABAMA AGM (W, 12-6)   W   - 1.1   0   0   0   0   2   0   6.75   14   3/1   WRICHT STATE (W, 6-0)   0.2   0   0   0   2   1   0   5.79   18   3/11   WOFFORD (L, 3-4)   2   2   2   1   0   0   3   2   0   3.68   52   20   20   2   2   2   3   3   4   1   10.12   38   2/26   ALABAMA AGM (W, 12-6)   W   - 1.1   0   0   0   0   2   0   0   6.75   14   3/1   WOFFORD (L, 3-4)   W   - 1.0   2   0   0   0   2   0   0   3.68   52   20   20   2   2   2   2   3   3   2   0   3   2   0   3.68   52   20   20   2   2   2   2   2   2   3   3   2   0   3   2   2   3   3   4   1   10.12   38   2   2   2   2   2   3   3   4   1   10.12   38   2   2   2   2   2   3   3   4   1   10.12   38   2   2   2   2   3   3   4   1   10.12   38   2   2   2   2   3   3   2   3   3   6   5.79   18   3/14   LITOR (W, 6-1)   W   - 1.0   2   0   0   0   2   0   0   0   0
5/17 at #20 LSU (L, 1-5)	HAYDEN MULLINS' CAREER APPEARANCES   2020 - FRESHMAN YEAR   Date   Opp (Res.)   DEC   OS   IP   H   R   R   BB   SO   HR   ERA   NP   2/16   ILLINOIS-CHICAGO (W, 14-0)   -   -   1.0   1   0   0   0   1   0   0.00   13   38   2/23   UCF (I., 2-12)   -   -   1.2   2   3   3   1   4   1   10.12   38   2/26   ALABAMA AGM (W, 12-6)   W   -   1.1   0   0   0   0   2   0   6.75   14   3/1   WRIGHT STATE (W, 6-0)   -     -     0.2   0   0   0   2   1   0   5.79   18   3/11   WOFFORD (L, 3-4)   -     -       0.2   0   0   0   2   1   0   5.79   18   3/11   WOFFORD (L, 3-4)   -       -
S/17   at #20 LSU (L, 1-5)	HAYDEN MULLINS' CAREER APPEARANCES
S/17   at #20 LSU (L, 1-5)	HAYDEN MULLINS' CAREER APPEARANCES   2020 - FRESHMAN YEAR   Date   Opp (Res.)   DEC   OS   IP   H   R   ER   BB   SO   HR   ERA   NP   NP   NP   NP   NP   NP   NP   N
S/17   at #20 LSU (L, 1-5)	HAYDEN MULLINS' CAREER APPEARANCES





3/1 *vs. Charleston Souther 3/9 *at Wake Forest (W, 7- 3/15 *at Clemson (W, 9-2) 3/23 *ELORIDA STATE (L, 1- 3/29 *at Georgia Tech (W, 9- 4/5 *VIRGINIA (W, 5-2) 4/13 *NORTH CAROLINA (L 4/20 *at Piitsburgh (L, 2-4) 4/26 *NC STATE (W, 5-4) 5/3 *LOUISVILLE (L, 0-2) 5/11 *CANISIUS (W, 5-4) 5/17 *at Boston College (L, 8- 5/22 *vs. Georgia Tech (L, 6-	.4) V V V V V V V V V V V V V V V V V V V	V L V V L L L	- 8.0 - 5.2 X 9.0 - 6.0 X 9.0 - 6.0 X 7.0 - 6.0 - 5.1 X 7.2 - 5.0	8 7 7 9 1 9 1 13 1 5 1 7 4 4 1 9	5 6 2 11 3	4 3 2 5 5 1 8 2 3 2 0 5 4	1 2 3 2 0 1 2 0 1 3 1 0 3	6 4 4 6 2 3 3 4 2 4 6	0 3 0 1 2 0 5 0 2 0 0	3.57 3.86 3.34 3.99 4.57 3.96 4.78 4.55 4.46 4.06 4.33 4.58	103 101 - 105 99 100 112 90 100 107 100 97 85	3/12 3/16 3/20 3/27 4/2 4/11 4/13 4/16 4/20 4/20 4/20 4/30 5/1
2020 - JUNIOR YEAR AT NOTE Date Opp (Res.) 2/14 *at UAB (W, 4-2) 2/21 *vs. Incarnate Word (W 2/28 *at Presbyterian (W, 13 3/6 *at North Carolina (W,	V, 12-1) V 3-5) V	N N N	QS IF X 7.0 X 6.0 - 6.1 - 4.0	1 1 5 1 7	0 1	ER 0 1 4 2	BB 1 0 1 3	<u>50</u> 9 5 6 2	HR 0 0 0 0	ERA 0.00 0.69 2.33 2.70	NP 89 100 84 75	5/8 5/15 5/20 5/22 2022
2021 - SENIOR YEAR AT NOTE Date Opp (Res.) 2/27 **at Wake Forest (L, 8-' 3/5 **at Clemson (L, 7-13)	10) DI	<u>EC (</u> - L	QS IF - 4.0 - 4.0	4	R 1 5	ER 1 5	BB 3 2	<u>50</u> 7 3	HR 0 1	ERA 2.25 6.75	NP 88 -	Date 2/20 2/29 2/29
2022 - FIFTH YEAR Date Opp (Res.) 2/18 *vs. Oklahoma (L, 0-3) 2/23 *TROY (W, 13-1)		<u>EC (</u> - -	QS IF - 1.0 - 3.0	1	R 0 1	ER 0 1	BB 1 3	<u>50</u> 1 1	HR 0 0	ERA 0.00 2.25	NP 33 43	*-St 2019 Date 2/16
*-Starter	N SKIPPER'	S CA	REER	APF	PEA	RAI	ICES					2/20 3/6
*-Starter  2019 - FRESHMAN YEAR  Date Opp (Res.)  2/15 GEORGIA SOUTHERN (			<u>)S IP</u> - 3.0		R 0	ER 0	<u>BB</u>	<u>50</u>	HR 0	ERA 0.00	<u>NP</u>	3/12 3/19 3/24
2/19 *ALABAMA AGM (W, 1 2/24 at UCF (W, 13-9) 3/2 *CINCINNATI (W, 9-5) 3/6 UT MARTIN (W, 2-0) 3/9 *UTSA (W, 8-3) 3/17 *#21 TENNESSEE (W, 3/23 3/24 at #4 Mississippi Stata 3/24 at #4 Mississippi Stata 3/30 *at #4 Mississippi Stata 3/30 *at #4 Mississippi Stata 3/40 #9 ARKANSAS (W, 6-2 4/5 #9 ARKANSAS (L, 6-9) 4/5 #9 ARKANSAS (L, 6-9) 4/6 *at #16 Georgia Tech (I 4/23 at #4 Vanderbilt (L, 6-5) 5/7 *UAB (L, 4-6)	0-1) V V V V V V V V V V V V V V V V V V V	N N - - N - L - - - -	- 4.0 - 2.0 - 3.0 - 2.1 - 4.2 - 3.0 - 0.2 - 0.2 - 3.0 - 0.2 - 3.0 - 1.0 - 1.1 - 1.1 - 2.1	2 2 3 3 5 5 1 0 5 1 5 5 1 2 5 1 3 3 1 0 0 1 1 1 1 0 3 3	1 3 4 0 0 2 5 3 0 5 0 1 0 2 4	0 3 3 0 0 1 4 3 3 0 5 0 1 0 2 4	0 3 0 0 0 1 2 1 2 0 3 2 4 1 3 0	8 1 4 5 5 1 1 0 1 1 3 0 1 3	0 1 1 0 0 0 0 0 1 0 0 2 0 0 0 0 0	0.00 3.00 4.50 3.77 2.84 2.86 4.37 5.48 6.20 7.16 7.16 6.82 6.61 6.89 7.46	67 58 59 31 70 46 35 9 43 8 78 10 53 17 43 48	3/26 4/2 4/5 4/9 4/18 4/20 4/2: 5/4 5/7 202i Date 2/19 2/2: 2/25 2/25
2020 - SOPHOMORE YEAR	7-3) -0) 2) -0)		- 1.0 - 2.0 - 1.1 - 1.0 - 1.0 - 1.0	H 0 2 1 0 0	R 0 0 0 0 0	ER 0 0 0 0 0	0	0 F 2 2 2 2 1 2 1	IR 0 0 0 0 0	ERA 0.00 0.00 0.00 0.00 0.00 0.00 1.00	NP 16 28 20 11 14 16 37	2022 Date 2/19 2/26 3/2
2021 - JUNIOR YEAR Date	DI 3-0) 3-4 [10]) (L, 9-11 [10]) (D) (E (L, 5-6) I (D) (D) (D)	EC (	95 IP 1.0 - 1.0 - 1.0 - 1.0 - 2.0 - 1.0 - 2.0 - 1.0 - 2.0 - 1.0 - 2.0 - 1.0 - 2.0 - 1.0 - 2.1 - 3.0 - 0.1 - 3.0 - 3.0 - 3.2	H H 1 1 1 1 1 1 1 1 1 1 1 1 1 1 1 1 1 1	R 0 0 0 0 0 2 1 1 3 0 2 1 0 0		BB 0 0 0 1 0 0 0 0 0 0 0 0 1 1 1 1 0 0 0 0 1 1 1 1 0 0 0 0 1 1 1 1 0			ERA 0.00 0.00 0.00 0.00 0.00 2.08 2.53 3.09 5.11 4.72 4.20 4.72 4.20 4.74 4.75 4.75 4.75 4.75 4.75 4.75	NP 9 8 39 15 13 15 43 8 26 18 18 41 32 25 38 50 17 26 68	
2022 - SENIOR YEAR Date Opp (Res.) 2/19 vs. #12 Texas Tech (W, 2/26 YALE-G1 (W, 4-3)	2-1)	-	QS IF - 1.0 - 3.0	0	0	ER 0 0	BB 1 2	<u>50</u> 1 4	HR 0 0	ERA 0.00 0.00	NP 17 57	
CARSOI           2021 - FRESHMAN YEAR           Date         Opp (Res.)           2/19         PRESBYTERIAN (W, 14           2/23         ALABAMA A&M (W, 18           3/6         #18 BOSTON COLLEGE	i-3) i-2 [7])	EC ( - -	OS IF - 1.0 - 1.0 - 1.2	) H				_	HR 0 0 0	ERA 0.00 0.00 0.00	NP 11 15 40	

					@ <i>[</i>	٩U	BU	RN	BA!	SEB	ALL	
3/12	LITTLE ROCK (W, 7-0)	_	-	1.0	0	0	0	0	1	0	0.00	10
3/16	at Lipscomb (W, 9-7)	W	-	3.2	3	1	1	0	2	1	1.08	42
3/20	at #4 Ole Miss (L, 5-6)	-	-	1.2	2	0	0	1	3	0	0.90	45
3/27	KENTUCKY (L, 4-6)	-	-	1.0	2	1	1	1	0	0	1.64	16
4/2	at #1 Arkansas (L, 5-6)	L \ -	-	0.2	0	1	1	2	0	0	2.31 3.95	14 40
4/11 4/13	#4 MISSISSIPPI STATE (L, 10-19) at #20 Georgia Tech (W, 7-3)	, - -	-	1.0	0	0	0	0	3	0	3.68	16
4/16	at Alabama (W, 5-4)	S	_	2.0	1	1	0	0	3	0	3.24	38
4/20	SAMFORD (W, 6-4)	-	-	2.0	0	0	0	Ö	2	0	2.89	27
4/23	#10 FLORIDA (L, 2-4)	-	-	0.2	2	0	0	0	0	0	2.79	10
4/25	#10 FLORIDA (L, 4-6)	-	-	0.2	0	0	0	0	1	0	2.70	14
4/30	at #20 Georgia (W, 10-6 [14])	-	-	1.0	1	0	0	0	0	0	2.57	10
5/1	at #20 Georgia (W, 9-7)	S	-	3.1	5	3	3	1	5	0	3.33	67
5/6	LSU (L, 3-8) LSU (W, 2-1)	_	-	0.2	1	0	0	0 2	1	0	3.24 3.16	15 22
5/8 5/15	TEXAS A&M (L, 9-11)	L	-	1.2	2	3	0	3	4	0	2.96	22 51
5/20	at Missouri (W, 15-6)	-	_	1.1	4	2	2	0	1	1	3.45	23
5/22	at Missouri (L, 6-7)	_	_	1.0	1	0	0	0	1	0	3.34	16
-,	201 11000211 (2, 0 1 )				-	_	-	-		_		
2022 - Date	- <u>SOPHOMORE YEAR</u> Opp (Res.)	DEC	QS	ΙP	Н	R	ER	RR	SO	HR	ERA	NP
2/20	vs. Kansas State (W, 12-1)	-	-	1.0	0	0	0	0	1	0	0.00	15
2/25	YALE (W, 9-0)	-	-	1.0	0	0	0	1	1	0	0.00	13
2/26	YALE-G2 (L, 4-5 [10])	L	-	1.0	0	1	1	2	1	0	3.00	24
	GARRETT WAD	F'S C	ΔDF	FD A	DDI	FΔI	DΔN	CES				
*-Sta				EIV A			MI	CLJ				
2019 -	FRESHMAN YEAR											
Date	Opp (Res.)	DEC	QS	ΙP			ER	ВВ	SO	HR	ERA	NP
2/16	GEORGIA SOUTHERN (L, 5-7)	-	-	0.0	0	0	0	0	1	0	0.00	4
2/16 2/20	GEORGIA SOUTHERN (L, 5-7) ALABAMA A&M (W, 10-2)	- W	-	0.0 4.0	0	0	0	0 1	1 4	0	0.00 0.00	4 61
2/16 2/20 3/6	GEORGIA SOUTHERN (L, 5-7) ALABAMA A&M (W, 10-2) *UT MARTIN (W, 2-0)	- W W	- - -	0.0 4.0 5.0	0 3 1	0	0 0 0	0 1 2	1 4 8	0 0 0	0.00 0.00 0.00	4 61 72
2/16 2/20 3/6 3/12	GEORGIA SOUTHERN (L, 5-7) ALABAMA A&M (W, 10-2) *UT MARTIN (W, 2-0) *at South Alabama (W, 6-3)	W W W	-	0.0 4.0 5.0 5.0	0 3 1 2	0 0 0 1	0 0 0 1	0 1 2 4	1 4 8 8	0 0 0 1	0.00 0.00 0.00 0.95	4 61 72 91
2/16 2/20 3/6 3/12 3/19	GEORGIA SOUTHERN (L, 5-7) ALABAMA A&M (W, 10-2) *UT MARTIN (W, 2-0) *at South Alabama (W, 6-3) *at UAB (W, 13-5)	W W W	- - -	0.0 4.0 5.0 5.0 1.2	0 3 1 2 3	0 0 0 1 4	0 0 0 1 3	0 1 2 4 4	1 4 8 8 2	0 0 0 1	0.00 0.00 0.00 0.95 2.30	4 61 72 91 40
2/16 2/20 3/6 3/12 3/19 3/24	GEORGIA SOUTHERN (L, 5-7) ALABAMA A&M (W, 10-2) *UT MARTIN (W, 2-0) *at South Alabama (W, 6-3) *at UAB (W, 13-5) at #4 Mississippi State (L, 15-20	- W W W -	-	0.0 4.0 5.0 5.0 1.2 0.0	0 3 1 2 3	0 0 0 1 4	0 0 0 1 3 2	0 1 2 4 4	1 4 8 8 2 0	0 0 0 1 0	0.00 0.00 0.00 0.95 2.30 3.45	4 61 72 91 40 8
2/16 2/20 3/6 3/12 3/19 3/24 3/26	GEORGIA SOUTHERN (L, 5-7) ALABAMA A&M (W, 10-2) *UT MARTIN (W, 2-0) *at South Alabama (W, 6-3) *at UAB (W, 13-5) at #4 Mississippi State (L, 15-20 *vs. Alabama (L, 3-6)	W W W		0.0 4.0 5.0 5.0 1.2 0.0 3.2	0 3 1 2 3 1 4	0 0 1 4 2 3	0 0 0 1 3 2	0 1 2 4 4 1 5	1 4 8 8 2 0 4	0 0 0 1 0 0	0.00 0.00 0.00 0.95 2.30 3.45 3.72	4 61 72 91 40 8 69
2/16 2/20 3/6 3/12 3/19 3/24 3/26 4/2	GEORGIA SOUTHERN (L, 5-7) ALABAMA A&M (W, 10-2) *UT MARTIN (W, 2-0) *at South Alabama (W, 6-3) *at UAB (W, 13-5) at #4 Mississippi State (L, 15-20 *vs. Alabama (L, 3-6) *GEORGIA TECH (L, 3-9)	- W W - -		0.0 4.0 5.0 5.0 1.2 0.0 3.2 3.0	0 3 1 2 3 1 4 5	0 0 1 4 2 3	0 0 0 1 3 2 2	0 1 2 4 4 1 5	1 4 8 8 2 0 4 3	0 0 0 1 0 0	0.00 0.00 0.00 0.95 2.30 3.45 3.72 4.43	4 61 72 91 40 8 69
2/16 2/20 3/6 3/12 3/19 3/24 3/26 4/2 4/5	GEORGIA SOUTHERN (L, 5-7) ALABAMA A&M (W, 10-2) *UT MARTIN (W, 2-0) *at South Alabama (W, 6-3) *at UAB (W, 13-5) at #4 Mississippi State (L, 15-20 *vs. Alabama (L, 3-6) *GEORGIA TECH (L, 3-9) #9 ARKANSAS (L, 6-9)	- W W - ) - -		0.0 4.0 5.0 5.0 1.2 0.0 3.2 3.0 1.0	0 3 1 2 3 1 4 5	0 0 1 4 2 3	0 0 1 3 2 2 3 0	0 1 2 4 4 1 5 3	1 4 8 8 2 0 4 3 2	0 0 0 1 0 0 0	0.00 0.00 0.00 0.95 2.30 3.45 3.72 4.43 4.24	4 61 72 91 40 8 69 60
2/16 2/20 3/6 3/12 3/19 3/24 3/26 4/2 4/5 4/9	GEORGIA SOUTHERN (L, 5-7) ALABAMA A&M (W, 10-2) *UT MARTIN (W, 2-0) *at South Alabama (W, 6-3) *at UAB (W, 13-5) at #4 Mississippi State (L, 15-20 *vs. Alabama (L, 3-6) *GEORGIA TECH (L, 3-9) #9 ARKANSAS (L, 6-9) *JACKSONVILLE STATE (L, 6-11)	- W W - ) - - -		0.0 4.0 5.0 5.0 1.2 0.0 3.2 3.0	0 3 1 2 3 1 4 5	0 0 1 4 2 3	0 0 0 1 3 2 2	0 1 2 4 4 1 5	1 4 8 8 2 0 4 3	0 0 0 1 0 0	0.00 0.00 0.00 0.95 2.30 3.45 3.72 4.43 4.24 5.47	4 61 72 91 40 8 69 60 17
2/16 2/20 3/6 3/12 3/19 3/24 3/26 4/2 4/5	GEORGIA SOUTHERN (L, 5-7) ALABAMA A&M (W, 10-2) *UT MARTIN (W, 2-0) *at South Alabama (W, 6-3) *at UAB (W, 13-5) at #4 Mississippi State (L, 15-20 *vs. Alabama (L, 3-6) *GEORGIA TECH (L, 3-9) #9 ARKANSAS (L, 6-9)	- W W - ) - - -		0.0 4.0 5.0 5.0 1.2 0.0 3.2 3.0 1.0 3.0	0 3 1 2 3 1 4 5 1 6	0 0 0 1 4 2 3 3 0 5	0 0 1 3 2 2 3 0 5	0 1 2 4 1 5 3 1 3	1 4 8 8 2 0 4 3 2	0 0 0 1 0 0 0	0.00 0.00 0.00 0.95 2.30 3.45 3.72 4.43 4.24	4 61 72 91 40 8 69 60
2/16 2/20 3/6 3/12 3/19 3/24 3/26 4/2 4/5 4/9 4/18	GEORGIA SOUTHERN (L, 5-7) ALABAMA A&M (W, 10-2) *UT MARTIN (W, 2-0) *at South Alabama (W, 6-3) *at UAB (W, 13-5) at #4 Mississippi State (L, 15-20 *vs. Alabama (L, 3-6) *GEORGIA TECH (L, 3-9) #9 ARKANSAS (L, 6-9) *JACKSONVILLE STATE (L, 6-11) *#17 OLE MISS (W, 7-4)	W W W - ) - - - -		0.0 4.0 5.0 5.0 1.2 0.0 3.2 3.0 1.0 3.0 2.2	0 3 1 2 3 1 4 5 1 6 5	0 0 1 4 2 3 3 0 5 4	0 0 1 3 2 2 3 0 5	0 1 2 4 1 5 3 1 3	1 4 8 8 2 0 4 3 2 2 2	0 0 0 1 0 0 0 0	0.00 0.00 0.00 0.95 2.30 3.45 3.72 4.43 4.24 5.47 5.28	4 61 72 91 40 8 69 60 17 66 63
2/16 2/20 3/6 3/12 3/19 3/24 3/26 4/2 4/5 4/9 4/18 4/26	GEORGIA SOUTHERN (L, 5-7) ALABAMA A&M (W, 10-2) *UT MARTIN (W, 2-0) *at South Alabama (W, 6-3) *at UAB (W, 13-5) at #4 Mississippi State (L, 15-20 *vs. Alabama (L, 3-6) *GEORGIA TECH (L, 3-9) #9 ARKANSAS (L, 6-9) *JACKSONVILLE STATE (L, 6-11) *#17 OLE MISS (W, 7-4) at #4 Vanderbilt (L, 2-5)	W W W - ) - - - -		0.0 4.0 5.0 5.0 1.2 0.0 3.2 3.0 1.0 3.0 2.2	0 3 1 2 3 1 4 5 1 6 5 0	0 0 0 1 4 2 3 3 0 5 4 0	0 0 1 3 2 2 3 0 5 1	0 1 2 4 4 1 5 3 1 3	1 4 8 8 2 0 4 3 2 2 2	0 0 0 1 0 0 0 0	0.00 0.00 0.00 0.95 2.30 3.45 3.72 4.43 4.24 5.47 5.28 5.22	4 61 72 91 40 8 69 60 17 66 63 1
2/16 2/20 3/6 3/12 3/19 3/24 3/26 4/2 4/5 4/9 4/18 4/26 4/27	GEORGIA SOUTHERN (L, 5-7) ALABAMA A&M (W, 10-2) *UT MARTIN (W, 2-0) *at South Alabama (W, 6-3) *at UAB (W, 13-5) at #4 Mississippi State (L, 15-20 *vs. Alabama (L, 3-6) *GEORGIA TECH (L, 3-9) #9 ARKANSAS (L, 6-9) *JACKSONVILLE STATE (L, 6-11) *#17 OLE MISS (W, 7-4) at #4 Vanderbilt (L, 2-5) at #4 Vanderbilt (L, 5-9)	W W W - ) - - - -		0.0 4.0 5.0 5.0 1.2 0.0 3.2 3.0 1.0 3.0 2.2 0.1 1.1	0 3 1 2 3 1 4 5 1 6 5 0 2	0 0 1 4 2 3 3 0 5 4 0 1 0	0 0 1 3 2 2 3 0 5 1 0	0 1 2 4 4 1 5 3 1 0	1 4 8 8 2 0 4 3 2 2 2 0 1	0 0 0 1 0 0 0 0 0	0.00 0.00 0.00 0.95 2.30 3.45 3.72 4.43 4.24 5.47 5.28 5.22 5.28	4 61 72 91 40 8 69 60 17 66 63 1
2/16 2/20 3/6 3/12 3/19 3/24 3/26 4/2 4/5 4/9 4/18 4/26 4/27 5/4 5/7	GEORGIA SOUTHERN (L, 5-7) ALABAMA A&M (W, 10-2) *UT MARTIN (W, 2-0) *at South Alabama (W, 6-3) *at UAB (W, 13-5) at #4 Mississippi State (L, 15-20 *vs. Alabama (L, 3-6) *GEORGIA TECH (L, 3-9) #9 ARKANSAS (L, 6-9) *JACKSONVILLE STATE (L, 6-11) *#17 OLE MISS (W, 7-4) at #4 Vanderbilt (L, 2-5) at #4 Vanderbilt (L, 5-9) ALABAMA (L, 6-7) UAB (L, 4-6)	W W W - ) - - - -		0.0 4.0 5.0 5.0 1.2 0.0 3.2 3.0 1.0 3.0 2.2 0.1 1.1	0 3 1 2 3 1 4 5 1 6 5 0 2	0 0 1 4 2 3 3 0 5 4 0 1 0	0 0 0 1 3 2 2 3 0 5 1 0	0 1 2 4 4 1 5 3 1 3 1 0 0	1 4 8 8 2 0 4 3 2 2 2 0 1 3	0 0 0 1 0 0 0 0 0	0.00 0.00 0.00 0.95 2.30 3.45 3.72 4.43 4.24 5.47 5.28 5.22 5.28 5.01	4 61 72 91 40 8 69 60 17 66 63 1 19 31
2/16 2/20 3/6 3/12 3/19 3/24 4/2 4/5 4/9 4/18 4/26 4/27 5/4 5/7	GEORGIA SOUTHERN (L, 5-7) ALABAMA A&M (W, 10-2) *UT MARTIN (W, 2-0) *at South Alabama (W, 6-3) *at UAB (W, 13-5) at #4 Mississippi State (L, 15-20 *vs. Alabama (L, 3-6) *GEORGIA TECH (L, 3-9) #9 ARKANSAS (L, 6-9) *JACKSONVILLE STATE (L, 6-11) *#17 OLE MISS (W, 7-4) at #4 Vanderbilt (L, 2-5) at #4 Vanderbilt (L, 5-9) ALABAMA (L, 6-7) UAB (L, 4-6) -SOPHOMORE YEAR	- W W W - - - - - - - -		0.0 4.0 5.0 5.0 1.2 0.0 3.2 3.0 1.0 3.0 2.2 0.1 1.1 1.2	0 3 1 2 3 1 4 5 1 6 5 0 2 0	0 0 0 1 4 2 3 0 5 4 0 1 0	0 0 1 3 2 2 3 0 5 1 0 1 0	0 1 2 4 4 1 5 3 1 0 0 2	1 4 8 8 2 0 4 3 2 2 2 2 0 1 3 1	0 0 0 1 0 0 0 0 0 0	0.00 0.00 0.00 0.95 2.30 3.45 3.72 4.43 4.24 5.47 5.28 5.22 5.28 5.01 4.86	4 61 72 91 40 8 69 60 17 66 63 1 19 31
2/16 2/20 3/6 3/12 3/19 3/24 3/26 4/2 4/5 4/9 4/18 4/26 4/27 5/4 5/7	GEORGIA SOUTHERN (L, 5-7) ALABAMA A&M (W, 10-2) *UT MARTIN (W, 2-0) *at South Alabama (W, 6-3) *at UAB (W, 13-5) at #4 Mississippi State (L, 15-20 *vs. Alabama (L, 3-6) *GEORGIA TECH (L, 3-9) #9 ARKANSAS (L, 6-9) *JACKSONVILLE STATE (L, 6-11) *#17 OLE MISS (W, 7-4) at #4 Vanderbilt (L, 2-5) at #4 Vanderbilt (L, 5-9) ALABAMA (L, 6-7) UAB (L, 4-6)  -SOPHOMORE YEAR Opp (Res.)	W W W - ) - - - -	- - - - - - - - - - - - - - -	0.0 4.0 5.0 5.0 1.2 0.0 3.2 3.0 1.0 3.0 2.2 0.1 1.1 1.2 1.0	0 3 1 2 3 1 4 5 0 2 0 0	0 0 0 1 4 2 3 3 0 5 4 0 1 0 0 R	0 0 1 3 2 2 3 0 5 1 0 0 0 0	0 1 2 4 4 1 5 3 1 0 0 2 0	1 4 8 8 2 0 4 3 2 2 2 2 0 1 3 1	0 0 0 1 0 0 0 0 0 0 0 0 0 0 0 0 0 0 0 0	0.00 0.00 0.95 2.30 3.45 3.72 4.43 4.24 5.47 5.28 5.22 5.28 5.01 4.86	4 61 72 91 40 8 69 60 17 66 63 1 19 31 15
2/16 2/20 3/6 3/12 3/19 3/24 3/26 4/2 4/5 4/9 4/18 4/26 4/27 5/4 5/7	GEORGIA SOUTHERN (L, 5-7) ALABAMA A&M (W, 10-2) *UT MARTIN (W, 2-0) *at South Alabama (W, 6-3) *at UAB (W, 13-5) at #4 Mississippi State (L, 15-20 *vs. Alabama (L, 3-6) *GEORGIA TECH (L, 3-9) #9 ARKANSAS (L, 6-9) *JACKSONVILLE STATE (L, 6-11) *#17 OLE MISS (W, 7-4) at #4 Vanderbilt (L, 2-5) at #4 Vanderbilt (L, 5-9) ALABAMA (L, 6-7) UAB (L, 4-6) -SOPHOMORE YEAR Opp (Res.) OAKLAND (W, 17-1)	- W W W - - - - - - - -		0.0 4.0 5.0 5.0 1.2 0.0 3.2 3.0 1.0 2.2 0.1 1.1 1.2 1.0	0 3 1 2 3 1 4 5 1 6 5 0 2 0 0	0 0 0 1 4 2 3 3 0 5 4 0 0 0 0 R	0 0 1 3 2 2 3 0 5 1 0 0 0 0 0 0	0 1 2 4 4 1 5 3 1 0 0 2 0	1 4 8 8 2 0 4 3 2 2 2 2 0 1 3 1	0 0 0 1 0 0 0 0 0 0 0 0 0 0 0 0 0 0 0 0	0.00 0.00 0.95 2.30 3.45 3.72 4.43 4.24 5.47 5.28 5.22 5.28 5.01 4.86	4 61 72 91 40 8 69 60 17 66 63 1 19 31 15
2/16 2/20 3/6 3/12 3/19 3/24 3/26 4/2 4/5 4/9 4/18 4/26 4/27 5/4 5/7 2020 Date 2/19 2/23	GEORGIA SOUTHERN (L, 5-7) ALABAMA A&M (W, 10-2) *UT MARTIN (W, 2-0) *at South Alabama (W, 6-3) *at UAB (W, 13-5) at #4 Mississippi State (L, 15-20 *vs. Alabama (L, 3-6) *GEORGIA TECH (L, 3-9) #9 ARKANSAS (L, 6-9) *JACKSONVILLE STATE (L, 6-11) *#17 OLE MISS (W, 7-4) at #4 Vanderbilt (L, 2-5) at #4 Vanderbilt (L, 5-9) ALABAMA (L, 6-7) UAB (L, 4-6)  -SOPHOMORE YEAR Opp (Res.) OAKLAND (W, 17-1) UCF (L, 2-12)	- W W W - - - - - - - -	- - - - - - - - - - - - - - -	0.0 4.0 5.0 5.0 1.2 0.0 3.2 3.0 1.0 2.2 0.1 1.1 1.2 1.0	0 3 1 2 3 1 4 5 1 6 5 0 2 0 0 H	0 0 0 1 4 2 3 3 0 5 4 0 0 1 0 0 0 R	0 0 1 3 2 2 3 0 5 1 0 0 0 0 0 0 0 0 0	0 1 2 4 4 1 5 3 1 0 0 2 0	1 4 8 8 2 0 4 3 2 2 2 0 1 3 1	0 0 0 0 1 0 0 0 0 0 0 0 0 0 0 0 0 0 0	0.00 0.00 0.00 0.95 2.30 3.45 3.72 4.43 4.24 5.47 5.22 5.28 5.01 4.86	4 61 72 91 40 8 69 60 17 66 63 1 19 31 15
2/16 2/20 3/6 3/12 3/19 3/24 3/26 4/2 4/5 4/9 4/18 4/26 4/27 5/4 5/7 2020 Date 2/19 2/23 2/25	GEORGIA SOUTHERN (L, 5-7) ALABAMA A&M (W, 10-2) *UT MARTIN (W, 2-0) *at South Alabama (W, 6-3) *at UAB (W, 13-5) at #4 Mississippi State (L, 15-20 *vs. Alabama (L, 3-6) *GEORGIA TECH (L, 3-9) #9 ARKANSAS (L, 6-9) *JACKSONVILLE STATE (L, 6-11) *#17 OLE MISS (W, 7-4) at #4 Vanderbilt (L, 2-5) at #4 Vanderbilt (L, 5-9) ALABAMA (L, 6-7) UAB (L, 4-6) -SOPHOMORE YEAR Opp (Res.) OAKLAND (W, 17-1) UCF (L, 2-12) ALABAMA A&M (W, 10-0)	- W W W - - - - - - - -	- - - - - - - - - - - - - - -	0.0 4.0 5.0 5.0 1.2 0.0 3.2 3.0 1.0 2.2 0.1 1.1 1.2 1.0	0 3 1 2 3 1 4 5 1 6 5 0 2 0 0	0 0 0 1 4 2 3 3 0 5 4 0 0 0 0 R	0 0 1 3 2 2 3 0 5 1 0 0 0 0 0 0	0 1 2 4 4 1 5 3 1 0 0 2 0	1 4 8 8 2 0 4 3 2 2 2 2 0 1 3 1	0 0 0 1 0 0 0 0 0 0 0 0 0 0 0 0 0 0 0 0	0.00 0.00 0.95 2.30 3.45 3.72 4.43 4.24 5.47 5.28 5.22 5.28 5.01 4.86	4 61 72 91 40 8 69 60 17 66 63 1 19 31 15
2/16 2/20 3/6 3/12 3/19 3/24 3/26 4/2 4/5 4/9 4/18 4/26 4/27 5/4 5/7 2020 Date 2/19 2/23 2/25 2/29	GEORGIA SOUTHERN (L, 5-7) ALABAMA A&M (W, 10-2) *UT MARTIN (W, 2-0) *at South Alabama (W, 6-3) *at UAB (W, 13-5) at #4 Mississippi State (L, 15-20 *vs. Alabama (L, 3-6) *GEORGIA TECH (L, 3-9) #9 ARKANSAS (L, 6-9) *JACKSONVILLE STATE (L, 6-11) *#17 OLE MISS (W, 7-4) at #4 Vanderbilt (L, 2-5) at #4 Vanderbilt (L, 5-9) ALABAMA (L, 6-7) UAB (L, 4-6) -SOPHOMORE YEAR Opp (Res.) OAKLAND (W, 17-1) UCF (L, 2-12) ALABAMA A&M (W, 10-0) WRIGHT STATE (W, 20-6)	- W W W - - - - - - - -	- - - - - - - - - - - - - - -	0.0 4.0 5.0 5.0 1.2 0.0 3.2 3.0 1.0 2.2 0.1 1.1 1.2 1.0 IP 1.0 1.0	0 3 1 2 3 1 4 5 1 6 5 0 2 0 0 H	0 0 1 4 2 3 3 0 5 4 0 0 0 R 0 0	0 0 0 1 3 2 2 3 0 5 1 0 0 0 0 0 0 0 0	0 1 2 4 4 1 5 3 1 0 0 2 0	1 4 8 8 2 0 4 3 2 2 2 0 1 3 1	0 0 0 0 0 0 0 0 0 0 0 0 0 0 0 0 0 0	0.00 0.00 0.00 0.95 2.30 3.45 3.72 4.43 4.24 5.47 5.28 5.22 5.28 5.01 4.86	4 61 72 91 40 8 69 60 17 66 63 1 19 31 15 NP 19 14 15
2/16 2/20 3/6 3/12 3/19 3/24 3/26 4/2 4/5 4/9 4/18 4/26 4/27 5/4 5/7 2020 2/19 2/23 2/25 2/29	GEORGIA SOUTHERN (L, 5-7) ALABAMA A&M (W, 10-2) *UT MARTIN (W, 2-0) *at South Alabama (W, 6-3) *at UAB (W, 13-5) at #4 Mississippi State (L, 15-20 *vs. Alabama (L, 3-6) *GEORGIA TECH (L, 3-9) #9 ARKANSAS (L, 6-9) *JACKSONVILLE STATE (L, 6-11) *#17 OLE MISS (W, 7-4) at #4 Vanderbilt (L, 2-5) at #4 Vanderbilt (L, 5-9) ALABAMA (L, 6-7) UAB (L, 4-6)  -SOPHOMORE YEAR Opp (Res.) OAKLAND (W, 17-1) UCF (L, 2-12) ALABAMA A&M (W, 10-0) WRIGHT STATE (W, 20-6) -REDSHIRT JUNIOR YEAR	- W W W		0.0 4.0 5.0 5.0 1.2 0.0 3.2 3.0 1.0 3.0 2.2 0.1 1.1 1.2 1.0	0 3 1 2 3 1 4 5 0 2 0 0 H	0 0 1 4 2 3 3 0 5 4 0 1 0 0 0 R 0 0	0 0 0 1 3 2 2 3 0 5 1 0 0 0 0 0 0 0 0 0 0 0 0 0 0 0 0 0	0 1 2 4 4 1 5 3 1 0 0 2 0 0 BB 2 1 0 1	1 4 8 8 2 0 4 3 2 2 2 0 1 3 1	0 0 0 1 0 0 0 0 0 0 0 0 0 0 0 0 0 0	0.00 0.00 0.00 0.95 2.30 3.45 3.72 4.43 5.47 5.28 5.22 5.28 5.01 4.86	4 61 72 91 40 8 69 60 17 66 63 1 19 31 15 NP 19 14 15 20
2/16 2/20 3/6 3/12 3/19 3/24 3/26 4/2 4/5 4/9 4/18 4/26 4/27 5/4 5/7 2020 Date 2/19 2/23 2/25 2/29	GEORGIA SOUTHERN (L, 5-7) ALABAMA A&M (W, 10-2) *UT MARTIN (W, 2-0) *at South Alabama (W, 6-3) *at UAB (W, 13-5) at #4 Mississippi State (L, 15-20 *vs. Alabama (L, 3-6) *GEORGIA TECH (L, 3-9) #9 ARKANSAS (L, 6-9) *JACKSONVILLE STATE (L, 6-11) *#17 OLE MISS (W, 7-4) at #4 Vanderbilt (L, 2-5) at #4 Vanderbilt (L, 5-9) ALABAMA (L, 6-7) UAB (L, 4-6) -SOPHOMORE YEAR Opp (Res.) OAKLAND (W, 17-1) UCF (L, 2-12) ALABAMA A&M (W, 10-0) WRIGHT STATE (W, 20-6) -REDSHIRT JUNIOR YEAR Opp (Res.)	- W W W		0.0 4.0 5.0 5.0 1.2 0.0 3.2 3.0 1.0 3.0 2.2 0.1 1.1 1.2 1.0	0 3 1 2 3 1 4 5 1 6 5 0 0 0 H	0 0 1 4 2 3 3 0 5 4 0 0 0 0 R	0 0 1 3 2 2 3 0 5 1 0 0 0 0 0 0 ER	0 1 2 4 4 1 5 3 1 0 0 2 0 0 BB 1 0 1 1 0 1 1 1 1 1 1 1 1 1 1 1	1 4 8 8 2 0 4 3 2 2 2 0 1 3 1 1 2 1 1 2	0 0 0 1 0 0 0 0 0 0 0 0 0 0 0 0 0 0 0 0	0.00 0.00 0.00 0.95 2.30 3.45 3.72 4.43 4.24 5.28 5.22 5.28 5.01 4.86	4 61 72 91 40 8 69 60 17 66 63 1 19 31 15 NP 19 14 15 20
2/16 2/20 3/6 3/12 3/19 3/24 3/26 4/2 4/5 4/9 4/18 4/26 4/27 5/4 5/7 2020 Date 2/19 2/23 2/25 2/29	GEORGIA SOUTHERN (L, 5-7) ALABAMA A&M (W, 10-2) *UT MARTIN (W, 2-0) *at South Alabama (W, 6-3) *at UAB (W, 13-5) at #4 Mississippi State (L, 15-20 *vs. Alabama (L, 3-6) *GEORGIA TECH (L, 3-9) #9 ARKANSAS (L, 6-9) #1ACKSONVILLE STATE (L, 6-11) *#17 OLE MISS (W, 7-4) at #4 Vanderbilt (L, 2-5) at #4 Vanderbilt (L, 2-5) ALABAMA (L, 6-7) UAB (L, 4-6) -SOPHOMORE YEAR Opp (Res.) OAKLAND (W, 17-1) UCF (L, 2-12) ALABAMA A&M (W, 10-0) WRIGHT STATE (W, 20-6) -REDSHIRT JUNIOR YEAR Opp (Res.) vs. #12 Texas Tech (W, 2-1)	- W W W		0.0 4.0 5.0 5.0 0.0 3.2 3.0 1.0 2.2 1.0 1.1 1.2 1.0 1.0 1.0 1.0 1.0	0 3 1 2 3 1 4 5 1 6 5 0 2 0 0 0 H 0 H	0 0 1 4 2 3 3 0 5 4 0 1 0 0 0 R 0 0 0 0 0 0 0 0 0 0 0 0 0 0	0 0 0 1 3 2 2 3 0 5 1 0 0 0 0 0 0 0 0 0 0 0 0 0 0 0 0 0	0 1 2 4 4 1 5 3 1 0 0 2 0 0 8 BB 2 1 0 1 1 8 1 8 1 8 1 8 1 8 1 8 1 8 1 8 1	1 4 8 8 2 0 4 3 2 2 2 2 0 1 3 1 1 2 1 1	0 0 0 1 0 0 0 0 0 0 0 0 0 0 0 0 0 0 0 0	0.00 0.00 0.00 0.95 2.30 3.45 3.72 4.43 4.24 5.47 5.28 5.22 5.28 5.01 4.86 ERA 0.00 0.00 0.00	4 61 72 91 40 8 69 60 17 66 63 1 19 31 15 NP 19 14 15 20 NP
2/16 2/20 3/6 3/12 3/19 3/24 3/26 4/2 4/5 4/9 4/18 4/26 4/27 5/4 5/7 2020 Date 2/19 2/23 2/25 2/29	GEORGIA SOUTHERN (L, 5-7) ALABAMA A&M (W, 10-2) *UT MARTIN (W, 2-0) *at South Alabama (W, 6-3) *at UAB (W, 13-5) at #4 Mississippi State (L, 15-20 *vs. Alabama (L, 3-6) *GEORGIA TECH (L, 3-9) #9 ARKANSAS (L, 6-9) *JACKSONVILLE STATE (L, 6-11) *#17 OLE MISS (W, 7-4) at #4 Vanderbilt (L, 2-5) at #4 Vanderbilt (L, 5-9) ALABAMA (L, 6-7) UAB (L, 4-6) -SOPHOMORE YEAR Opp (Res.) OAKLAND (W, 17-1) UCF (L, 2-12) ALABAMA A&M (W, 10-0) WRIGHT STATE (W, 20-6) -REDSHIRT JUNIOR YEAR Opp (Res.)	- W W W		0.0 4.0 5.0 5.0 1.2 0.0 3.2 3.0 1.0 3.0 2.2 0.1 1.1 1.2 1.0	0 3 1 2 3 1 4 5 1 6 5 0 0 0 H	0 0 1 4 2 3 3 0 5 4 0 0 0 0 R	0 0 1 3 2 2 3 0 5 1 0 0 0 0 0 0 ER	0 1 2 4 4 1 5 3 1 0 0 2 0 0 BB 1 0 1 1 0 1 1 1 1 1 1 1 1 1 1 1	1 4 8 8 2 0 4 3 2 2 2 0 1 3 1 1 2 1 1 2	0 0 0 1 0 0 0 0 0 0 0 0 0 0 0 0 0 0 0 0	0.00 0.00 0.00 0.95 2.30 3.45 3.72 4.43 4.24 5.28 5.22 5.28 5.01 4.86	4 61 72 91 40 8 69 60 17 66 63 1 19 31 15 NP 19 14 15 20





### **SUPERLATIVES AND MISCELLANEOUS NOTES**

STARTS BY POSITION													
STARTING PITCHER													
Tommy Sheehan Trace Bright Joseph Gonzalez Jordan Armstrong Mason Barnett Konner Copeland	2 2 2 1 1	1-1 1-1 2-0 1-0 1-0											
CATCHER													
Jake Wyandt Ryan Dyal	5 4	5-0 2-2											
FIRST BASE													
Sonny DiChiara	9	7-2											
SECOND BASE													
Cole Foster	9	7-2											
THIRD BASE													
Blake Rambusch Garrett Farguhar	6 3	5-1 2-1											
·	5	2-1											
SHORTSTOP Brody Moore	8	6-2											
Garrett Farquhar	1	1-0											
LEFT FIELD													
Brayton Brown	3	2-1											
Bryson Ware	3 2	2-1											
Ryan Dyal Josh Hall	2 1	2-0 1-0											
,	•												
CENTER FIELD Kason Howell	9	7-2											
	_	. –											
RIGHT FIELD	4	4-0											
Bryson Ware Blake Rambusch	3	4-u 2-1											
Josh Hall	2	1-1											
DESIGNATED HITT	ER												
Ryan Dyal	3	3-0											
Cam Hill	3	2-1											

Nate LaRue

2-1

3

	2022 AUBURN & OPPONENT I	HIGHS
TEAM BATTING	AUBURN	OPPONENT
Runs in a game	16, vs. UAB (3/2)	7, Alabama State (3/1)
Runs in an inning	7, vs. Alabama State [2nd] (3/1)	4, Alabama State [6th] (3/1)
Most Hits in a game	17, UAB (3/2)	13, Alabama State (3/1)
Fewest Hits in a game	3, two times	3, three times
Hits in an inning	5, vs. Alabama State (3/1)	5, Alabama State (3/1)
2B in a game	5, vs. Yale (2/25)	3, Alabama State (3/1)
3B in a game	1, UAB (3/2)	1, Yale (G1 - 2/26)
HR in a game	2, three times	1, two times
SB in a game	2, three times	6, Yale (G1 - 2/26)
LOB in a game	17, vs. K-State (2/20)	13, Alabama State (3/1)
K in a game	17, vs. K-State (2/20)	19, Yale (2/25)
BB in a game	10, vs. Yale (G2 - 2/26)	9, Yale (G2 - 2/26)
- <b>3</b> -	, , , ,	
TEAM PITCHING	AUBURN	OPPONENT
K in a game	19, vs. Yale (2/25)	17, K-State (2/20)
BB in a game	9, vs. Yale (G2 - 2/26)	10, Yale (G2 - 2/26)
Pitchers used	8, vs. Yale (G2 - 2/26)	10, UAB (3/2)
Total Quality Starts	1	1
TEAM FIELDING	AUBURN	OPPONENT
Errors in a game	1, four times	5, Alabama State (3/1)
DP turned in a game	2, vs. Oklahoma (2/18)	2, two times
		000015115
IND. BATTING	AUBURN 3. nine times	OPPONENT  3. two times
Hits in a game	-,	3, Blohowiak [Yale] (G2 - 2/26)
Runs in a game	4, Rambusch vs. KSU (2/20)	
2B in a game	2, three times	2, three times 1, Swank [Yale] (G1 - 2/26)
3B in a game	1, Ware vs. UAB (3/2) 1, eight times	1, Swallk [Yale] (G1 - 2/26)  1. two times
HR in a game	6. Ware two times	2. three times
RBI in a game	.,	2, three times 2. three times
XBH in a game	3, Ware vs. UAB (3/2)	,
SB in a game	2, Rambusch vs. Troy (2/23)	3, Swank [Yale] (G1 - 2/26)
BB in a game	3, Foster Alabama State (3/1)	2, six times
HBP in a game	2, three times	2, Crooks [OU] (2/18)
K in a game	3, three times	4, three times
Hitting Streak	8, DiChiara (2/18-3/1)	3, Chatfield [Yale]
Consec. G w/HR	3, DiChiara vs. Troy/Yale (2/23-25)	
IND. PITCHING	AUBURN	
K by a starter	11, Armstrong vs. Yale (2/25)	4, two times
K by a reliever	5, two times	6, two times
BB by a starter	3, three times	4, Birdsell [TTU] (2/19)
BB by a reliever	2, nine times	6, Capell [Yale] (G2 - 2/26)
IP by a starter	6,0, Bright vs. Yale (G2 - 2/26)	6.0, Shaw [Yale] (G2 - 2/26)
IP by a reliever	4.0, Armstrong vs. OU (2/18)	4.0, three times
,	, 3 (-1 -3)	, <del></del>

STARTS B\	ORDE	R
LEADOFF		
Blake Rambusch	9	7-2
2ND SPOT		
Brody Moore Kason Howell	6 3	5-1 2-1
3RD SPOT		
Sonny DiChiara Ryan Dyal	8 1	7-1 0-1
, ,		0 1
CLEANUP Ryan Dyal	7	6-1
Sonny DiChiara	1	0-1
Cam Hill	1	1-0
5TH SPOT		
Nate LaRue	3	2-1
Kason Howell	2	2-0
Brody Moore Cole Foster	1	1-1 1-0
Bryson Ware	1	1-0
6TH SPOT		
Bryson Ware	5	4-1
Kason Howell	2 1	1-1 1-0
Garrett Farquhar Cole Foster	1	1-0
7TH SPOT		
Cole Foster	4	4-0
Cam Hill	2	1-1
Brayton Brown	1 1	0-1
Kason Howell Bryson Ware	1 1	1-0 1-0
,	'	10
8TH SPOT Cole Foster		1-2
Brayton Brown	э 2	1-2 2-0
Garrett Farguhar	3 2 2 1	2-0
Ryan Dyal	1	1-0
Kason Howell	1	1-0
9TH SPOT Jake Wyandt	5	5-0
Josh Hall	5 3	2-1
Garrett Farquhar	1	0-1

#### MISCELLANEOUS AUBURN Biggest comeback win

3, vs. Yale (2/25) 1, vs. Yale (G2 - 2/26) Biggest blown lead loss Largest margin of victory 15, vs. UAB (3/2) Largest martin of defeat 3, vs. Oklahoma (2/18) Longest game, Time 3:52, vs. Alabama State (3/1) Longest game, Time (9 inn) 3:52, vs. Alabama State (3/1) Shortest game, Time (9 inn) 2:43, vs. Texas Tech (2/19) Longest game, Innings 10, vs. Yale (G2 - 2/26) Largest crowd, Home 3,759, vs. Troy (2/23) Largest crowd, Road Largest crowd, Neutral 10.515, vs. Texas Tech (2/19)







## **PITCHING NOTES**

2022 BULLPEN BY NU	<b>MBERS</b>
Total App	39
Saves/Opp	1/3
IR/IRS	18/8
BA Against	.159
ERA	2.98
Saves/OppIR/IRSBA Against	18/8 .159

SAV	ES/OPP
Blake Burkhalter	1/1
Parker Carlson	0/1
Hayden Mullins	0/1

INHERITED RUNNERS/S	CORED
John Armstrong	9/6
Ben Bosse	1/0
Blake Burkhalter	1/0
Tyler Drabick	1/0
Brooks Fuller	2/0
Cade Granzow	2/2
Carson Swilling	2/0

1ST BATTER FACED/RET	<u> </u>
Chase Allsup	3/2
John Armstrong	5/5
Jordan Armstrong	1/1
Mason Barnett	3/2
Ben Bosse	3/2
Blake Burkhalter	3/3
Parker Carlson	2/2
Tyler Drabick	0/1
Brooks Fuller	2/1
Cade Granzow	3/2
Nate LaRue	2/1
Hayden Mullins	3/1
Carson Skipper	2/2
Carson Swilling	3/2
Garrett Wade	3/2

REL	JEF ERA
Chase Allsup	0.00
John Armstrong	0.00
Jordan Armstrong	0.00
Mason Barnett	0.00
Cade Granzow	0.00
Nate LaRue	0.00
Carson Skipper	0.00
Blake Burkhalter	1.69
Carson Swilling	3.00
Tyler Drabick	3.86
Ben Bosse	4.50
Parker Carlson	4.50
Hayden Mullins	8.31
Garrett Wade	10.80
Brooks Fuller	27.00

# 2022 Auburn Baseball Team Game-by-Game for Auburn (as of Mar 03, 2022) Pitching (All games)

Data	Onnonent	l m	lo.			la la		26	26	la c		la la	la la n	ol o	l la la		1		
Date	Opponent	ip	- 11	- 1	er	bb	S0	2b	3b	hr	wp	bk	hbp	dp	ibb	score	W -	SV	era
Feb 18	vs Oklahoma	8.0	4	3	3	5	7	1	0	1	1	0	3	2	0	0-3	0-1	0	3.38
Feb 19	vs Texas Tech	9.0	3	1	1	7	8	0	0	0	1	0	1	1	0	2-1	1-1	1	2.12
Feb 20	vs Kansas State	9.0	3	1	0	3	10	0	0	0	0	0	0	1	0	12-1	2-1	1	1.38
Feb 23	TROY	9.0	5	1	1	4	7	0	0	0	1	0	0	0	0	13-1	3-1	1	1.29
Feb 25	YALE	9.0	4	0	0	3	19	0	0	0	2	0	1	1	0	9-0	4-1	1	1.02
Feb 26	YALE	9.0	9	3	3	3	8	2	1	0	1	0	0	0	0	4-3	5-1	1	1.36
Feb 26	YALE	10.0	8	5	5	9	12	2	0	1	4	0	0	0	0	4-5	5-2	1	1.86
Mar 01	ALABAMA STATE	9.0	13	7	6	8	12	3	0	0	3	0	1	1	0	13-7	6-2	1	2.38
Mar 02	UAB	9.0	3	1	1	2	11	1	0	0	0	0	1	1	0	16-1	7-2	1	2.22
Totals		81.0	52	22	20	44	94	9	1	2	13	0	7	7	0	73-22	7-2	1	2.22

### **AUBURN STARTING PITCHER BREAKDOWN**

Starter	GS	Quality Starts	Run Support	RS/ Start	Auburn Record
Bright	2	1	11	5.5	1-1
Gonzalez	2	0	2	1.0	2-0
Sheehan	2	0	4	2.0	1-1
Armstrong	1	0	6	6.0	1-0
Barnett	1	0	11	11.0	1-0
Copeland	1	0	7	7.0	1-0

Auburn Ov	erall Ran	kings	Auburn SE	C-Only Ra	nkings
Category	Rank	No.	Category	Rank	No.
ERA	2.22	5th	ERA		
Орр ВА	.188	5th	Орр ВА		
Hits Allowed	52	8th	Hits Allowed		
Walks	44	14th	Walks		
Strikeouts	94	5th	Strikeouts		

	AUBURN PITCHING BREAKDOWN																				
	W-L	ERA	IP	Н	R	ER	ВВ	K	HR	AVG	I	W-L	ERA	IP	Н	R	ER	ВВ	K	HR	AVG
STARTERS	4-0	1.26	35.2	28	7	5	14	40	0	.222	HOME	5-1	2.62	55.0	42	17	16	29	69	1	.212
RELIEVERS	3-2	2.98	45.1	24	15	15	30	54	2	.159	ROAD										
TOTALS	7-2	2.22	81.0	52	22	20	44	94	2	.188	NEUT.	2-1	1.38	26.0	10	5	4	15	25	1	.127





TEAM NOTES



## **HITTING NOTES**

202	2 1	4UL	JI-	ніт	GAMES
	2	3	4	5+	Total
Sonny DiChiara	4	1	-	-	5
Kason Howell	-	3	-	-	3
Blake Rambusch	-	3	-	-	3
Ryan Dyal	2	-	-	-	2
Brody Moore	2	-	-	-	2
Bryson Ware	1	1	-	-	2
Garrett Farquhar	1	-	-	-	1
Cole Foster	1	-	-	-	1
Josh Hall	1	-	-	-	1
Cam Hill	-	1	-	-	1
Jake Wyandt	1	-	-	-	1

CAREER AUBUR	N M	1UL	JI-	ніт	GAME
	2	3	4	5+	Total
Kason Howell	27	8	-	-	35
Brody Moore	18	5	2	-	25
Cam Hill	7	4	-	-	11
Bryson Ware	8	3	-	-	11
Garrett Farquhar	7	1	-	-	8
Josh Hall	5	1	-	-	6
Sonny DiChiara	4	1	-	-	5
Ryan Dyal	3	-	-	-	3
Blake Rambusch	-	3	-	-	3
Cole Foster	2	-	-	-	2
Nate LaRue	2	-	-	-	2
Brayton Brown	1	-	-	-	1
Jake Wyandt	1	-	-	-	1

202	2 N	1UL	<u>JI-</u>	RBI	GAMES
	2	3	4	5+	Total
Kason Howell	4	-	-	-	4
Cole Foster	1	1	1	-	3
Sonny DiChiara	1	-	1	-	2
Ryan Dyal	1	1	-	-	2
Blake Rambusch	2	-	-	-	2
Bryson Ware	-	-	-	2	2
Brayton Brown	-	1	-	-	1
Nate LaRue	1	-	-	-	1
Jake Wyandt	-	1	-	-	1

<u>N M</u>	<u>IUL</u>	<u>JI-</u>	<u>rbi</u>	<u>GAMES</u>
2	3	4	5+	Total
7	6	-	1	14
10	-	-	1	11
4	-	2	2	8
2	3	1	-	6
2	2	-	-	4
3	1	-	-	4
1	1	1	-	3
1	1	1	-	3
1	-	1	-	2
1	1	-	-	2
2	-	-	-	2
2	-	-	-	2
1	-	-	-	1
-	1	-	-	1
	7 10 4 2 3 1 1 1 1 2 2	2 3 7 6 10 - 4 - 2 3 2 2 3 1 1 1 1 1 1 - 1 1 2 - 2 -	2     3     4       7     6     -       10     -     -       4     -     2       2     3     1       3     1     -       1     1     1       1     1     1       1     1     -       2     -     -       2     -     -	7 6 - 1 10 1 4 - 2 2 2 3 1 - 2 2 3 1 1 1 1 1 - 1 - 1 1 2 2

CARI	ER AUB	JRN STARTS
	Career	Consec.
Kason Howell	133	57
Brody Moore	75	-
Bryson Ware	44	2
Cam Hill	33	2
Ryan Dyal	31	9
Garrett Farquhar	19	1
Nate LaRue	16	-
Brayton Brown	14	-
Josh Hall	13	-
Cole Foster	13	9
Sonny DiChiara	9	9
Blake Rambusch	9	9
Jake Wyandt	5	2

Ware

Auburn Ove	erall SEC I	Rankings	Auburn SEC-Only Rankings				
Category	Rank	No.	Category	Rank	No.		
Avg.	.282	10th	Avg.				
Hits	85	7th	Hits				
2B	18	8th	2B				
HR	8	10th	HR				
BB	47	T-5th	BB				

2022 AUBURN HOME RUNS							
No.	Plaver (#)	Opponent (Date)	Or	ı Ou	ts Inn.	Pitcher	
1	Ware (1)	Troy (2/23)	3	2	1	Fletcher (R)	
2	DiChiara (1)	Troy (2/23)	2	1	2	Pettys (L)	
3	DiChiara (2)	Yale (2/25)	1	1	1	Kipp (R)	
4	DiChiara (3)	Yale (G1 - 2/26)	0	2	5	Walsh (R)	
5	Howell (1)	Yale (G1 - 2/26)	0	0	9	Easterly (L)	
6	Rambusch (1)	Yale (G2 - 2/26)	0	0	8	Capell (R)	
7	Foster (1)	Alabama State (3/1)	2	1	2 A	. Melendez (L)	
8	DiChiara (4)	Alabama State (3/1)	0	0	7 0	. Melendez (L)	

									l
									L
									l
_									L
		AUBURI	N CAREER	HOME RU	IN BREAKD	OWN			Г
	1R	2R	3R	GS	Career	Home	Road	Last	Г
Brown	2		1		3	2	1	3/21/21	L
DiChiara	2	1	1		4	4	0	3/1/22	Н
Dyal	2	1			3	2	1	5/7/21	L
Foster			1		1	1		3/1/22	ı
Hill	2	2		1	5	5		4/25/21	Г
Howell	4	3	1		8	2	6	2/26/22	Г
LaRue	2				2	2		5/18/21	ı
Moore	1	1			2	1	1	4/1/21	ŀ
Rambusch	1				1	1		2/26/22	ı

AUBURN HITTING STREAKS					
C	urrent	'22	Career		
Mike Bello	-	1	1		
Brayton Brown	-	1	3		
Luke Burk	1	1	1		
Sonny DiChiara	-	8	8		
Ryan Dyal	-	3	4		
Garrett Farquhar	1	1	3		
Cole Foster	3	3	3		
Josh Hall	-	3	4		
Cam Hill	2	2	4		
Kason Howell	2	3	6		
Mason Land	1	1	1		
Nate LaRue	1	2	2		
Brody Moore	1	5	8		
Bobby Peirce	1	1	1		
Blake Rambusch	3	3	3		
Bryson Ware	1	2	6		
Jake Wyandt	1	1	1		

AUBURN REA	ACHED B	ASE S	TREAKS
	Current	'22	Career
Mike Bello	-	1	1
Luke Burk	1	1	1
Brayton Brown	-	2	4
Ryan Dyal	8	8	12
Sonny DiChiara	9	9	9
Garrett Farquha	ar 1	1	4
Cole Foster	3	4	5
Josh Hall	-	3	5
Cam Hill	2	2	8
Kason Howell	7	7	17
Mason Land	1	1	1
Nate LaRue	8	4	7
Brody Moore	1	6	11
Bobby Peirce	1	1	1
Blake Rambuso	h 7	7	7
Bryson Ware	1	4	6
Jake Wyandt	1	1	1

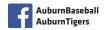
	BUNT HITS
Player	
osh Hall	
Blake Rambusch	1
TOTAL	2
	SAC BIINTS

SP	IC BON 12
Player	No.
Brayton Brown	
Brody Moore	1
Kason Howell	1
TOTAL	3

Player	No.
Nate LaRue	
Blake Rambusch	2
Sonny DiChiara	1
Kason Howell	1
ΤΠΤΔΙ	6

OUTFIELD A	<u> 1551515</u>
Plaver	No.
Ryan Dyal	2
Bryson Ware	1
TOTAL	3

	PINCH HITS
Player	No.
Luke Burk	1
Mason Land	1
TOTAL	2





2/23/22

**9** Farquhar

Wyandt

Hall

Wyandt

Hall

Wyandt

Hall

Wyandt

Wyandt



**SP** Sheehan

Gonzalez

Sheehan

Armstrong

Gonzalez

Bright Copeland Barnett

Bright

									@AUI
			AUBUR	N 2022 GA	ME-BY-GA	ME STARTI	ING LINEUI	PS	
DATE		1	2	3	4	5	6	7	8
2/18	vs. Oklahoma	Rambusch	Howell	Dyal	DiChiara	Moore	Ware	Hill	Foster
2/19 2/20	vs. Texas Tech	Rambusch Rambusch	Moore	DiChiara	Dyal	Howell	Ware	Foster	Farquhar Brown
2/20 2/23	vs. Kansas State Troy	Rambusch	Moore Howell	DiChiara DiChiara	Dyal Dyal	LaRue Moore	Howell Ware	Foster Foster	Brown
2/25 2/25	Yale	Rambusch	Moore	DiChiara	Dyal	LaRue	Ware	Foster	Howell
2/26	Yale	Rambusch	Moore	DiChiara	Dyal	Ware	Foster	Howell	Farquhar
2/27	Yale	Rambusch	Moore	DiChiara	Dyal	LaRue	Howell	Brown	Foster
3/1	Alabama State	Rambusch	Moore	DiChiara	Dyal	Howell	Ware	Hill	Foster
3/2	UAB	Rambusch	Howell	DiChiara	Hill	Foster	Farquhar	Ware	Dyal
3/4	Rhode Island								
3/5	Rhode Island - Gm 1								
3/5	Rhode Island - Gm 2								
3/6	Rhode Island								
3/8 3/11	vs. Tennessee Tech Middle Tennessee								
3/11 3/12	Middle Tennessee								
3/13	Middle Tennessee								
3/15	Kennesaw State								
3/17	Ole Miss*								
3/18	Ole Miss*								
3/19	Ole Miss*								
3/22	vs. South Alabama								
3/25	at Texas A&M*								
3/26	at Texas A&M*								
3/27 3/29	at Texas A&M* Jacksonville State								
3/23	at LSU*								
4/1	at LSU*								
4/2	at LSU*								
4/5	at UAB								
4/8	Vanderbilt*								
4/9	Vanderbilt*								
4/10	Vanderbilt*								
4/12	Samford								
4/14 4/15	at Mississippi State* at Mississippi State*								
4/16	at Mississippi State*								
4/19	Alabama State								
4/22	South Carolina*								
4/23	South Carolina*								
4/24	South Carolina*								
4/26	at Jacksonville State								
4/29	at Tennessee*								
4/30 r /1	at Tennessee* at Tennessee*								
5/1 5/6	Arkansas*								
5/7	Arkansas*								
5/8	Arkansas*								
5/10	at Troy								
5/13	Alabama*								
5/14	Alabama*								
5/15	Alabama*								
5/17	at Samford								
5/19 5/20	at Kentucky*								
5/20 5/21	at Kentucky* at Kentucky*								
J/ Z I	at Nemtucky								

<sup>\* -</sup> SEC Game





<b>3</b>	2022 AUBURN BASE	BALL GAME	NOTES										
	AUBURN 2021 GAME-BY-GAME STARTERS												
DATE	OPP	SP	С	1B	2B	3B	SS	LF	CF	RF	DH		
2/18	vs. Oklahoma	Sheehan	Dyal	DiChiara	Foster	Farquhar	Moore	Ware	Howell	Rambusch	Hill		
2/19	vs. Texas Tech	Gonzalez	Wyandt	DiChiara	Foster	Farquhar	Moore	Ware	Howell	Rambusch	Dyal		
2/20	vs. Kansas State	Bright	Dyal	DiChiara	Foster	Rambusch	Moore	Brown	Howell	Hall	LaRue		
2/23	Troy	Sheehan	Wyandt	DiChiara	Foster	Rambusch	Moore	Brown	Howell	Ware	Dyal		
2/25	Yale	Armstrong	Dyal	DiChiara	Foster	Rambusch	Moore	Hall	Howell	Ware	LaRue		
2/26	Yale	Gonzalez	Wyandt	DiChiara	Foster	Farquhar	Moore	Ware	Howell	Rambusch	Dyal		
2/27	Yale	Bright	Dyal	DiChiara	Foster	Rambusch	Moore	Brown	Howell	Hall	LaRue		
3/1	Alabama State	Copeland	Wyandt	DiChiara	Foster	Rambusch	Moore	Dyal	Howell	Ware	Hill		
3/2	UAB	Barnett	Wyandt	DiChiara	Foster	Rambusch	Farquhar	Dyal	Howell	Ware	Hill		
3/4	Rhode Island												
3/5 3/5	Rhode Island - Gm 1 Rhode Island - Gm 2												
3/6	Rhode Island												
3/8	vs. Tennessee Tech												
3/11	Middle Tennessee												
3/12	Middle Tennessee												
3/13	Middle Tennessee												
3/15	Kennesaw State												
3/17	Ole Miss*												
3/18	Ole Miss*												
3/19	Ole Miss*												
3/22	vs. South Alabama												
3/25	at Texas A&M*												
3/26	at Texas A&M*												
3/27	at Texas A&M*												
3/29	Jacksonville State												
3/31 4/1	at LSU* at LSU*												
4/1	at LSU*												
4/5	at UAB												
4/8	Vanderbilt*												
4/9	Vanderbilt*												
4/10	Vanderbilt*												
4/12	Samford												
4/14	at Mississippi State*												
4/15	at Mississippi State*												
4/16	at Mississippi State*												
4/19	Alabama State												
4/22	South Carolina*												
4/23	South Carolina*												
4/24	South Carolina*												
4/26	at Jacksonville State												
4/29 4/30	at Tennessee* at Tennessee*												
5/1	at Tennessee*												
5/6	Arkansas*												
5/7	Arkansas*												
5/8	Arkansas*												
5/10	at Troy												
5/13	Alabama*												
5/14	Alabama*												
5/15	Alabama*												
5/17	at Samford												
5/19	at Kentucky*												
5/20	at Kentucky*												
5/21	at Kentucky*												

<sup>\* -</sup> SEC Game





### **OVERALL STATS**



### 2022 Auburn Baseball Overall Statistics for Auburn (as of Mar 03, 2022) (All games Sorted by Batting avg)



Record: 7-2 Home: 5-1 Away: 0-0 Neutral: 2-1 SEC: 0-0

Player	avg	gp-gs	ab	r	h	2b	3b	hr	rbi	tb	slg%	bb	hp	so g	gdp	ob%	sf	sh	sb-att	ро	а	e fld%
17 DiChiara, Sonny	.500	9-9	28	14	14	7	0	4	8	33	1.179	9	3	2	0	.634	1	0	0-0	57	2	0 1.000
5 Howell, Kason	.355	9-9	31	7	11	2	0	1	10	16	.516	5	3	7	0	.475	1	1	2-2	20	0	0 1.000
1 Rambusch, Blake	.351	9-9	37	9	13	0	0	1	5	16	.432	2	3	5	0	.409	2	0	3-4	9	13	0 1.000
4 Moore, Brody	.250	8-8	32	7	8	1	0	0	0	9	.281	2	1	7	1	.314	0	1	0-0	8	13	0 1.000
7 Foster, Cole	.250	9-9	28	3	7	1	0	1	13	11	.393	7	1	9	0	.417	0	0	0-1	15	25	1 .976
8 Ware, Bryson	.231	9-7	26	8	6	3	1	1	13	14	.538	3	1	6	0	.333	0	0	3-3	14	1	0 1.000
6 Dyal, Ryan	.214	9-9	28	9	6	1	0	0	6	7	.250	6	6	11	1	.450	0	0	0-0	45	3	2 .960
50 Wyandt, Jake	.125	6-5	16	3	2	0	0	0	4	2	.125	2	1	9	0	.263	0	0	1-1	51	2	0 1.000
11 Farquhar, Garrett	.118	9-4	17	2	2	1	0	0	1	3	.176	1	1	1	1	.211	0	0	0-0	2	10	0 1.000
37 Land, Mason	.500	4-0	2	0	1	0	0	0	0	1	.500	2	0	0	0	.750	0	0	0-0	0	2	0 1.000
27 Peirce, Bobby	.500	2-0	2	0	1	0	0	0	1	1	.500	0	0	1	0	.500	0	0	0-0	0	0	0 .000
16 Hill, Cam	.364	5-3	11	5	4	1	0	0	2	5	.455	3	0	3	0	.500	0	0	0-0	2	0	0 1.000
2 Hall, Josh	.333	5-3	12	2	4	1	0	0	0	5	.417	2	0	5	0	.429	0	0	1-1	1	0	0 1.000
31 Bello, Mike	.333	3-0	3	0	1	0	0	0	0	1	.333	0	0	1	0	.333	0	0	0-0	2	0	0 1.000
51 Burk, Luke	.250	3-0	4	1	1	0	0	0	0	1	.250	0	0	3	0	.250	0	0	0-0	7	0	0 1.000
28 LaRue, Nate	.231	5-3	13	3	3	0	0	0	3	3	.231	2	0	8	0	.294	2	0	0-0	3	0	0 1.000
3 Brown, Brayton	.091	4-3	11	0	1	0	0	0	3	1	.091	1	2	7	0	.286	0	1	0-0	5	0	0 1.000
13 Schorr, Ben	.000	1-0	0	0	0	0	0	0	0	0	.000	0	0	0	0	.000	0	0	0-0	1	0	0 1.000
Totals	.282	9	301	73	85	18	1	8	69	129	.429	47	22	85	3	.410	6	3	10-12	243	81	4 .988
Opponents	.188	9	277	22	52	9	1	2	18	69	.249	44	7	94	3	.311	3	2	9-9	228	83	10 .969

LOB - Team (79), Opp (69). DPs turned - Team (7), Opp (6). CI - Team (1), Dyal, R. 1, Opp (1). IBB - Team (5), DiChiara, S. 3, Hill, C. 1, Dyal, R. 1.

#### (All games Sorted by Earned run avg)

Player	era	w-l	app gs	сg	sho	sv	ip	h	r	er	bb	so	2b	3b	hr	b/avg	wp	hp	bk s	sfa s	sha
21 Bright, Trace	0.00	1-0	2 2	0	0/0	0	11.0	5	1	0	5	11	0	0	0	.139	0	0	0	0	0
52 Armstrong, Jordan	0.00	1-0	2 1	0	0/1	0	9.1	5	0	0	2	16	1	0	0	.156	1	3	0	0	0
18 Barnett, Mason	1.12	1-0	4 1	0	0/0	0	8.0	3	1	1	2	8	1	0	0	.115	0	0	0	1	0
45 Gonzalez, Joseph	3.38	1-0	2 2	0	0/0	0	8.0	10	3	3	3	7	1	1	0	.345	1	1	0	1	1
29 Skipper, Carson	0.00	0-0	2 0	0	0/0	0	4.0	1	0	0	3	5	1	0	0	.077	0	0	0	0	0
41 Armstrong, John	0.00	0-0	5 0	0	0/1	0	3.2	2	0	0	1	6	1	0	0	.182	2	0	0	1	0
46 Allsup, Chase	0.00	0-0	3 0	0	0/1	0	3.0	0	0	0	3	7	0	0	0	.000	1	0	0	0	0
28 LaRue, Nate	0.00	0-0	2 0	0	0/0	0	3.0	3	0	0	2	3	0	0	0	.273	0	0	0	0	0
9 Granzow, Cade	0.00	0-0	3 0	0	0/0	0	2.2	3	0	0	1	2	0	0	0	.333	2	1	0	0	0
54 Copeland, Konner	0.00	0-0	1 1	0	0/0	0	2.1	5	1	0	2	1	0	0	0	.455	0	0	0	0	0
40 Burkhalter, Blake	1.69	1-0	3 0	0	0/0	1	5.1	2	1	1	0	5	1	0	0	.111	0	0	0	0	0
47 Sheehan, Tommy	2.25	0-0	2 2	0	0/0	0	4.0	2	1	1	4	2	0	0	0	.143	2	0	0	0	0
32 Swilling, Carson	3.00	0-1	3 0	0	0/1	0	3.0	0	1	1	3	3	0	0	0	.000	0	0	0	0	0
57 Drabick, Tyler	3.86	1-0	1 0	0	0/0	0	2.1	1	1	1	2	5	1	0	0	.125	2	1	0	0	0
34 Bosse, Ben	4.50	0-0	3 0	0	0/1	0	2.0	0	1	1	2	3	0	0	0	.000	2	0	0	0	0
23 Carlson, Parker	4.50	0-0	2 0	0	0/0	0	2.0	2	1	1	0	2	0	0	1	.250	0	0	0	0	0
20 Mullins, Hayden	8.31	1-1	3 0	0	0/0	0	4.1	4	4	4	3	3	1	0	1	.267	0	1	0	0	1
22 Wade, Garrett	10.80	0-0	3 0	0	0/0	0	1.2	0	2	2	3	3	0	0	0	.000	0	0	0	0	0
14 Fuller, Brooks	27.00	0-0	2 0	0	0/0	0	1.1	4	4	4	3	2	1	0	0	.500	0	0	0	0	0
Totals	2.22	7-2	9 9	0	1/1	1	81.0	52	22	20	44	94	9	1	2	.188	13	7	0	3	2
Opponents	6.51	2-7	9 9	0	1/1	1	76.0	85	73	55	47	85	18	1	8	.282	17	22	1	6	3

PB - Team (1), Dyal, R. 1, Opp (2). Pickoffs - Team (1), Mullins, H. 1. SBA/ATT - Wyandt, J. (6-6), Barnett, M. (3-3), Dyal, R. (3-3), Gonzalez, J. (2-2), Bright, T. (1-1), Armstrong, J (1-1), Skipper, C. (1-1), Sheehan, T. (1-1).







### **GAME SUMMARY**



# 2022 Auburn Baseball Games Summary for Auburn (as of Mar 03, 2022) (All games)



Score by innings Auburn Opponents	<b>1 2</b> 7 15 5 1	<b>3 4</b> 9 11 1 0	10	6 7 10 6 5 4	3	9 E 1 1	1 2	<b>Total</b> 73 22			
Confe Non-Confe Home g Away g Neutra Day g Night g vs Left st	verall rence rence ames ames il site ames ames ames ames	7-2 0-0 7-2 5-1 0-0 2-1 4-2 3-0 1-1			After	6 lead tra 7 lead tra 8 lead tra	iling tied ding iling tied ding iling	6-0 0-0 1-2 6-1 0-1 1-0 6-1 0-1 1-0			
vs Right st 1-Run g 2-Run g 5+Run g Extra in	ames ames ames	6-1 2-1 0-0 5-0 0-1		Hit 0 home runs 3- 1 home run 1- 2+ home runs 3-							
	touts runs	1-1 1-1 1-1			ent 0 h 1		run	7-0 0-2 0-0			
6-9 10+	runs runs	1-0 4-0		Made 0 errors 1 error 2+ errors							
Opponent 0-2 3-5 6-9 10+	runs runs	5-0 1-2 1-0 0-0		Opp. made 0 errors 1 error 2+ errors							
Scored in 1st in Opp. scored i Scores Opp. scores	n 1st s first	3-0 5-0 3-0 4-2		Out-hit opponent Out-hit by opponent Hits are tied							
Record when team scor Runs 0 1 2 W-L 0-1 0-0 1-	3	4 1-1	5 0-0	6 0-0	7 0-0	8 0-0	9 1-0	10+ ) 4-0			
Record when opponent Runs 0 1 2 W-L 1-0 4-0 0-	3	4 0-0	5 0-1	6 0-0	7 1-0	8 0-0	9 0-0	10+ 0 0-0			
Record when leading at Inn. 1 2 3 W-L 2-0 5-0 6-	4	5 6-0	6 6-0	7 6-1	8 6-1						
Record when trailing af Inn. 1 2 3 W-L 3-0 1-0 1-0	4	5 0-0	6 0-0	7 0-1	8 0-1						
Record when tied after and the state of the	4	5 1-2	6 1-2	7 1-0	8 1-0						
Current winning streak: 2 Longest winning streak: 5 Longest losing streak: 1											



Home attendance : 20705 ( 6 dates avg = 3450 ) Away attendance : 0 ( 3 dates avg = 0 ) Total attendance : 20705 ( 9 dates avg = 2300 )



### **TV/RADIO ROSTER**



1 BLAKE RAMBUSCH



2 JOSH HALL



3 BRAYTON BROWN



4 BRODY MOORE




5 KASON HOWELL




6 RYAN DYAL



7 COLE FOSTER



8 BRYSON WARE



9 CADE GRANZOW



11 GARRETT FARQUHAR



13 BEN SCHORR



14 BROOKS FULLER



16 CAM HILL



17 SONNY DICHIARA



18 MASON BARNETT



19 BROOKS CARLSON




20 HAYDEN MULLINS



21 TRACE BRIGHT



22 GARRETT WADE



23 PARKER CARLSON



**27** BOBBY PEIRCE



28 NATE LARUE



**29** CARSON SKIPPER



31 MIKE BELLO



32 CARSON SWILLING



**34** BEN BOSSE



37 MASON LAND



**40** BLAKE BURKHALTER




41 JOHN ARMSTRONG



43 CHASE ISBELL



44 GRANT NEWTON



45 JOSEPH GONZALEZ



46 CHASE ALLSUP



47 TOMMY SHEEHAN



**50** JAKE WYANDT



**51** LUKE BURK



**52** JORDAN ARMSTRONG



**54** KONNER COPELAND



**57** TYLER DRABICK



72 BRODY MOSS



**35** KARL NONEMAKER





AuburnBaseball AuburnTigers

