

45-47 at Auburn May 6-8 • 6:30 p.m. • 7 p.m. • 2 p.m. Plainsman Park



17 Southeastern Conference Championships
25 Seasons as Nation's Attendance Leader
18 College World Series Appearances

LSU (27-17, 7-14) at Auburn (19-21, 5-16)

RADIO

LSU Sports Network; live audio at www.LSUsports.net/live; live stats at www.LSUstats.com
 TV/ONLINE

• Thursday on ESPNU; Friday on SEC Network; all 3 games may be viewed on SEC Network +

SERIES RECORD VS. AUBURN

• LSU has a 106-75 advantage over Auburn in a series that began in 1907. LSU has won 18 of its last 23 games versus Auburn, including three wins in four games when the teams last met in 2019. LSU won two of three games over AU in the final regular-season weekend of 2019 before also posting a 4-3 walk-off win over Auburn in the third round of the 2019 SEC Tournament. LSU has captured six of the last seven and 14 of the last 21 SEC regular-season series between the clubs, dating back to 1999. LSU coach Paul Mainieri has a 28-13 career mark against Auburn.

PITCHING MATCHUPS

Game 1

LSU – Jr. RH Landon Marceaux (4-4, 2.15 ERA, 67.0 IP, 13 BB, 80 SO) AU – Sr. LH Jack Owen (1-3, 5.64 ERA, 30.1 IP, 7 BB, 28 SO) **Game 2** LSU – Jr. RH AJ Labas (3-1, 4.22 ERA, 64.0 IP, 11 BB, 59 SO) AU – So. RH Trace Bright (4-4, 7.71 ERA, 39.2 IP, 17 BB, 37 SO) **Game 3** LSU – TBA AU – TBA

ABOUT LSU

LSU is No. 24 in the most recent official NCAA RPI rankings, and the Tigers are ranked No. 1 in strength of schedule, having played the most difficult schedule in the nation through the first 11 weeks of the season ... LSU has 65 home runs in 44 games this season; the Tigers have already exceeded their total for the entire 2019 season ... LSU hit 64 home runs in 66 games in 2019.
Senior right-hander Ma'Khail Hilliard, making his first start in an SEC game since 2019, defeated top-ranked Arkansas last Saturday ... Hilliard worked five innings and limited the Razorbacks to one run on two hits with three walks and three strikeouts ... he fired 79 pitches, 51 for strikes, and improved his record to 4-0 this season ... Hilliard also earned a win over Grambling State last Tuesday in a starting role, limiting GSU to no runs and one hit in three innings with no walks and five strikeouts ... for the entire week, Hilliard was 2-0 with a 1.12 ERA in eight innings, allowing one run on three hits with three walks and eight strikeouts.

• Freshman right-hander **Garrett Edwards** shut out top-ranked Arkansas in three relief innings last Saturday, helping to boost LSU to a 5-4 victory ... Edwards started the sixth inning in relief of Ma'Khail Hilliard and blanked the Razorbacks through the eighth inning, retiring nine of the 10 batters he faced ... Edwards allowed just one hit with no walks and two strikeouts, throwing 43 pitches – 28 for strikes ... Edwards also fired one scoreless inning last Tuesday versus Grambling State, allowing no hits and no walks with one strikeout.

• Junior centerfielder **Giovanni DiGiacomo** is batting .429 (6-for-14) in his last four games with two doubles, four RBI and four runs scored ... he was 4-for-5 in Game 1 of last Saturday's doubleheader versus No. 1 Arkansas with one double, two RBI and two runs scored.

• Freshman rightfielder **Dylan Crews** is batting .389 (7-for-18) in his last five games with one double, one homer, four RBI and four runs scored ... his clutch two-out, RBI single in the second inning last Saturday versus Arkansas extended LSU's lead to 4-0 in game the Tigers would win by a 5-4 margin.

Sophomore third baseman Cade Doughty is batting .333 (6-for-18) in his last five games with one triple, one homer, three RBI and five runs scored ... Doughty's three-run homer in the first inning last Saturday versus Arkansas gave LSU a lead it would not relinquish in a 5-4 win.
Freshman first baseman Tre' Morgan is hitting .316 (6-for-19) in his last five games with two doubles and four runs scored.

Schedule/Results

Overall: 27-17 • SEC: 7-14 • H: 21-12 • A: 6-5

FEBRUARY

20 (Sat.)	AIR FORCE	W, 6-1	SECN+
21 (Sun.)	AIR FORCE	L, 5-6	SECN+
22 (Mon.)	LOUISIANA TECH	W, 16-7	SECN+
24 (Wed.)	at UL Lafayette	W, 11-2	ESPN+
26 (Fri.)	YOUNGSTOWN STATE	W, 6-2	SECN+
27 (Sat.)	YOUNGSTOWN STATE	W, 5-3	SECN+
27 (Sat.)	NICHOLLS	W, 14-0	SECN+

MARCH

PRANOT			
3 (Wed.)	NICHOLLS	W, 5-4	SECN+
3 (Wed.)	SOUTHERN	W, 16-1	SECN+
5 (Fri.)	ORAL ROBERTS	L, 7-22	SECN+
6 (Sat.)	ORAL ROBERTS	W, 12-0	SECN+
7 (Sun.)	ORAL ROBERTS	L, 1-3	SECN+
9 (Tue.)	TEXAS SOUTHERN	W, 10-4	SECN+
10 (Wed.)	at New Orleans	W, 5-0	CST
12 (Fri.)	UT SAN ANTONIO	W, 3-1	SECN+
13 (Sat.)	UT SAN ANTONIO	W, 10-9 (13)	SECN
14 (Sun.)	UT SAN ANTONIO	W, 13-12 (11)	SECN+
16 (Tue.)	SOUTHEASTERN LA.	W, 10-7	SECN+
19 (Fri.)	MISSISSIPPI STATE	L, 1-6	SECN
20 (Sat.)	MISSISSIPPI STATE	L, 0-3	SECN+
21 (Sun.)	MISSISSIPPI STATE	W, 8-3	SECN+
26 (Fri.)	at Tennessee	L, 1-3	SECN+
27 (Sat.)	at Tennessee	L, 8-9 (11)	SECN+
28 (Sun.)	at Tennessee	L, 2-3 (8)	SECN+
30 (Tue.)	SOUTH ALABAMA	W, 11-1	SECN+

APRIL

1 (Thu.)	VANDERBILT	L, 1-13	SECN+
2 (Fri.)	VANDERBILT	L, 2-11	ESPN2
3 (Sat.)	VANDERBILT	L, 4-5	SECN+
6 (Tue.)	McNEESE STATE	W, 14-1	SECN+
9 (Fri.)	at Kentucky	W, 15-2	SECN+
10 (Sat.)	at Kentucky	W, 8-6	SECN
11 (Sun.)	at Kentucky	L, 4-13	SECN+
15 (Thu.)	SOUTH CAROLINA	W, 5-1	ESPNU
17 (Sat.)	SOUTH CAROLINA	L, 2-4 (7)	SECN+
17 (Sat.)	SOUTH CAROLINA	L, 0-9 (7)	SECN+
20 (Tue.)	UL MONROE	W, 5-0	SECN+
22 (Thu.)	at Ole Miss	W, 5-4	ESPNU
23 (Fri.)	at Ole Miss	W, 7-2	SECN+
24 (Sat.)	at Ole Miss	L, 9-10	SECN+
27 (Tue.)	GRAMBLING STATE	W, 7-0	SECN+
30 (Fri.)	ARKANSAS	L, 0-7	SECN

MAY

1 (Sat.)	ARKANSAS	L, 10-17	SECN+
1 (Sat.)	ARKANSAS	W, 5-4	SECN+
3 (Mon.)	SOUTHERN	W, 10-2	SECN+
6 (Thu.)	at Auburn	6:30 p.m.	ESPNU
7 (Fri.)	at Auburn	7 p.m.	SECN
8 (Sat.)	at Auburn	2 p.m.	SECN+
11 (Tue.)	LOUISIANA TECH	6:30 p.m.	SECN+
14 (Fri.)	ALABAMA	7 p.m.	SECN+
15 (Sat.)	ALABAMA	2 p.m.	SECN
16 (Sun.)	ALABAMA	2 p.m.	SECN+
18 (Tue.)	NORTHWESTERN ST.	6 p.m.	ESPNU
20 (Thu.)	at Texas A&M	6 p.m.	SECN+
21 (Fri.)	at Texas A&M	6:30 p.m.	SECN+
22 (Sat.)	at Texas A&M	2 p.m.	SECN+
25-30	SEC Tournament	Hoover, Ala	SECN

JUNE

4-7	NCAA Regional	Sites TBA
11-13/12-14	NCAA Super Regional	Sites TBA
19-29/30	College World Series	Omaha, Neb.

All dates and times are Central and subject to change Home games are indicated in ALL CAPS LSUsports.net - Latest schedule, radio and TV information LSUstats.com - Live Stats



LSU Baseball History

All-Time Record: 2,668-1,647-31 (.617 – beginning in 1893)

All-Time SEC Record: 992-796-9 (.555 – beginning in 1933)

National Championships: 6 (1991-93-96-97-2000-09)

NCAA Regional Appearances: 32

(1975-85-86-87-89-90-91-92-93-94-95-96-97-98-99-2000-01-02-03-04-05-08-09-10-12-13-14-15-16-17-18-19)

Regional Championships: 24

(1986-87-89-90-91-93-94-96-97-98-99-2000-01-02-03-04-08-09-12-13-15-16-17-19)

Super Regional Appearances: 12

(1999-2000-01-02-03-04-08-09-12-13-15-16-17-19)

Super Regional Championships: 8

(2000-03-04-08-09-13-15-17)

College World Series Appearances: 18

(1986-87-89-90-91-93-94-96-97-98-2000-03-04-08-09-13-15-17)

National Runners-Up Finishes: 1 (2017)

All-Time NCAA Tournament Record: 157-65

(.707); 99-24 in regionals, 18-14 in super regionals, 40-27 in CWS)

SEC Championships: 17

(1939-43-46-61-75-86-90-91-92-93-96-97-2003-09-12-15-17)

SEC Tournament Appearances: 34

(1979-85-86-87-88-89-90-91-92-93-94-95-96-97-98-99-2000-01-02-03-04-05-06-08-09-10-12-13-14-15-16-17-18-19)

SEC Tournament Record: 89-44 (.669)

SEC Tournament Championships: 12 (1986-90-92-93-94-2000-08-09-10-13-14-17)

LSU Quick Facts

School: Louisiana State University (LSU) Location: Baton Rouge, La. Founded: 1860 Enrollment: 34,290 Nickname: Fighting Tigers Colors: Purple and Gold Conference: Southeastern (Western Division) Interim President: Thomas Galligan (Stanford, 1977) Faculty Representative: Dr. Lori Martin (Fordham, 1996) Director of Athletics: Scott Woodward (LSU, 1985) Athletic Department Phone: (225) 578-8001 Athletic Web Site: www.LSUsports.net

Facility Information

Home Stadium: Alex Box Stadium, Skip Bertman Field Capacity: 10,326 Opening: February 20, 2009 Surface: Grass (artificial turf in foul territories) Dimensions: LF-330; LC-365; CF-405; RC-365; RF-330 Press Box Phone: (225) 578-4149

LSU Starting Pitchers

Game 1 - Landon Marceaux, RH

6-0, 179, R-R, Jr., 2L

Destrehan, La. (Destrehan HS) Major: Interdisciplinary Studies

- No. 6 in the SEC in ERA (2.15), No. 2 in innings pitched (67), No. 6 in strikeouts (80) and No. 9 in opponent batting average (.196)
- 7 IP vs. No. 1 Arkansas (April 30) two runs on four hits, no walks, eight strikeouts
- Named a Collegiate Baseball National Player of the Week after defeating South Carolina on April 15 ... fired a career-high 12 Ks and worked seven shutout innings, allowing three hits and one walk
- Defeated Kentucky on April 9, limiting the Wildcats to two runs one earned in 7.1 innings with seven hits, no walks and eight strikeouts ... Marceaux retired 12 of the first 13 batters he faced, and he did not allow a UK player to advance beyond first base until the 6th inning
- Saw his streak of 33.2 straight innings without allowing an earned run end in March 26 game at Tennessee ... pitched five innings vs. UT and gave up two runs – one earned – on three hits with three walks and nine strikeouts
- 7.0 IP vs. Miss. State (March 20), allowing one unearned run on two hits with three walks and three strikeouts, but was charged with the loss
- Pitched six shutout innings on March 13 versus UT San Antonio, and he recorded 11 strikeouts
- Six shutout innings vs. Oral Roberts (March 6) with six hits, no BB, seven Ks
 - 10 Ks in win over Nicholls (Feb. 27); allowed no runs on two hits in six IP with no walks
 - 2019 NCAA Regional All-Tournament Team; SEC Co-Freshman of the Week (May 20, 2019)
- MLB Draft: 37th Round in 2018 (New York Yankees)

Game 2 - AJ Labas, RH

6-3, 223, R-R, R-Jr., 2L

•

•

•

Fleming Island, Fla. (Trinity Christian HS) Major: Sport Administration

- No. 6 in the SEC in innings pitched (64); has recorded a quality start in 7 of his past 9 outings
- Fired the first complete game in three years by an LSU pitcher last Friday when he defeated ninth-ranked Ole Miss ... Labas limited Ole Miss which entered the series No. 2 in the SEC in team batting average (.301) to two runs on 10 hits in nine innings with one walk and six strikeouts ... he threw a career-high 126 pitches in the win
- The complete game at Ole Miss was the first by an LSU pitcher since April 24, 2018, when Labas himself recorded a nine-inning shutout of Lamar in Baton Rouge ... Labas' 126 pitches were the most thrown by an LSU hurler since June 2, 2012, when Kevin Gausman threw 129 pitches in eight innings against Oregon State in the NCAA Baton Rouge Regional
- Quality start on April 17 vs. South Carolina, limiting the Gamecocks to two runs on five hits in 6.1 innings with one walk and four strikeouts
- Defeated Kentucky on April 10, delivering a quality start for the Tigers and clinching a series win ... limited the Wildcats to three runs on six hits in six innings with one walk and six strikeouts, firing 98 pitches.
- 5.1 innings pitched vs. Vanderbilt (April 3), limiting the Commodores to three runs on nine hits with one walk and seven strkeouts ... threw 104 pitches and was not involved in decision.
- Delivered a quality start in March 28 game at Tennessee, working seven innings and allowing just two runs on four hits with two walks and three strikeouts
- Earned first win of the season March 21 vs. Miss. State 6.0 IP, two runs on four hits with one walk and three strikeouts (83 pitches)
- 6 IP vs. UTSA (March 14); allowed 2 runs on 5 hits, no walks, 7 strikeouts
- Fired 11 straight shutout innings in consecutive starts vs. Youngstown St. and Oral Roberts
 - 2018 Collegiate Baseball Freshman All-American; SEC Freshman of the Week (May 7, 2018)
- MLB Draft: 17th Round in 2017 (New York Mets)

MORGAN RECOGNIZED AS SEC FRESHMAN OF THE WEEK

LSU first baseman **Tre' Morgan** was named by the Southeastern Conference April 26 as the SEC Freshman of the Week. Morgan, product of New Orleans, La., helped lead the Tigers to three wins in four games, including an SEC series victory at ninth-ranked Ole Miss. Morgan, the Tigers' lead-off hitter, batted .500 (9-for-18) in four games with one double, three RBI, five runs scored, one steal and a .550 on-base percentage.

In LSU's series win at Ole Miss, Morgan hit .571 (8-for-14) with three RBI, four runs scored, one stolen base and a .625 on-base percentage. In the Tigers' Game 1 win, Morgan delivered a two-out RBI single in the top of the seventh inning, narrowing the Rebels' lead to 4-3. He then scored when the next batter, rightfielder Dylan Crews, homered to give LSU a 5-4 lead it would not relinquish.

CREWS NAMED TO GOLDEN SPIKES AWARD MIDSEASON WATCH LIST

LSU rightfielder **Dylan Crews** has been named by USA Baseball to the 2021 Golden Spikes Award midseason watch list. The award is given each season to the top amateur baseball player in the country, and the winner of the 43rd Golden Spikes Award will be announced in July. The midseason watch list features 45 of the nation's top amateur players from the high school and college ranks. The Golden Spikes Award Advisory Board will continue to maintain a rolling list of athletes, before announcing the semifinalists on June 8.



LSU in SEC Stats Rankings

(through games of May 3)

TEAM

Team Batting Avg. - .276 (10th) Home Runs - 65 (2nd) Total Bases - 642 (7th) RBI - 259 (8th) Runs Scored - 274 (8th) Slugging Pct.- .464 (7th) Hits - 382 (7th) Team ERA - 4.58 (12th) Shutouts Pitched - 5 (3rd)

INDIVIDUAL

ERA - Landon Marceaux, 2.15 ERA (6th)

Strikeouts - Landon Marceaux, 80 Ks (6th)

Opp. Batting Avg. - Landon Marceaux, .196 (9th)

Wins - Will Hellmers, 6 wins (6th)

Innings Pitched - Landon Marceaux, 67 IP (2nd); AJ Labas, 64 IP (6th)

Batting Avg. - Dylan Crews, .361 (4th)

Hits - Dylan Crews, 60 H (1st)

Home Runs - Gavin Dugas, 12 HR (5th)

Doubles - Tre' Morgan, 13 2B (1st)

Triples - Tre' Morgan, 3 3B (3rd)

Runs Scored - Tre' Morgan, 45 R (2nd)

RBI - Gavin Dugas, 46 RBI (4th); Cade Doughty, 42 RBI (8th);

Stolen Bases - Dylan Crews, 11 SB (6th); Tre' Morgan, 11 SB (6th)

Total Bases - Dylan Crews, 104 TB (1st)

Walks - Dylan Crews, 30 BB (6th)

On-Base Pct. - Dylan Crews, .465 (5th); Tre' Morgan, .453 (8th)

Slugging Pct. - Dylan Crews, .627 (5th)

LSU Hitters

Zach Arnold, INF6-2, 207, R-R, So., 1LTemecula, Calif. (Great Oak HS)Launched first career homer in an SEC game, a solo shot on May 1 vs. Arkansas ... career-bestfour hits vs. UTSA on March 14, including a homer and two RBI ... batted .389 (7-for-18) duringthe week of March 3-7 with one double, one homer and four RBI ... blasted first career LSUhomer in season opener vs. Air Force (Feb. 20).

Cade Beloso, OF/DH6-0, 216, L-L, Jr., 2LNew Orleans, La. (John Curtis HS)Compiled an eight-game hitting streak from April 6-20 ... led the Tigers in hitting during the
South Carolina series (April 15-17), batting .444 (4-for-9) with one homer and one RBI ... in LSU's
series victory at Kentucky (April 9-11), he batted .500 (5-for-10) with one double, seven RBI and
two runs scored ... collected four RBI with a pair of two-run singles in April 9 win at UK and
contributed a sacrifice fly and an RBI single the next day at UK in another LSU win ... 2-for-3 at
New Orleans (March 10) with a double and two RBI ... voted 2021 2nd Team Preseason All-SEC by
league coaches ... two-time member of the SEC Academic Honor Roll ... voted to the 2019 NCAA
Baton Rouge Regional All-Tournament Team.

Drew Bianco, INF/OF6-0, 203, R-R, Jr., 2LOxford, Miss. (Oxford HS)Son of Ole Miss coach Mike Bianco ... has homered twice in his last three games - a two-run blastvs. Arkansas (May 1) and a two-run shot vs. Southern (May 3) ... started at second base in all threegames of series at Ole Miss (April 22-24) and contributed three singles, three RBI and one runscored ... 2-for-3 with two HRs,, two RBI, three runs, two walks and one steal vs. Nicholls (Feb. 27).

Dylan Crews, OF 6-0, 203, R-R, Fr., HS Longwood, Fla. (Lake Mary HS) Named to the 45-man Midseason Watch List for the 2021 Golden Spikes Award ... batting .389 (7-for-18) in his last five games with one double, one homer, four RBI and four runs scored ... No. 4 in the SEC in batting average (.361), No. 1 in total bases (104), No. 1 in hits (60), No. 5 in on-base percentage (.465), No. 6 in stolen bases (11), No. 6 in walks (30) and No. 5 in slugging percentage (.627) ... failed to reach base safely for the first time all season in March 21 game versus Mississippi State, breaking a streak of 20 straight games in which he reached safely ... has recorded hitting streaks of 11 games and eight games this season ... Crews has gone hitless in just six of LSU's 44 games this season ... named SEC Freshman of the Week on Feb. 23 after hitting .583 (7-for-12) vs. Air Force and Louisiana Tech with two homers, three RBI and two runs scored.

Giovanni DiGiacomo, OF 6-1, 187, L-L, Jr., 2L Naples, Fla. (Canterbury HS) Injured his hamstring in the second game of the season vs. Air Force on Feb. 21, and missed 23 of the Tigers' first 28 games ... batting .429 (6-for-14) in his last four games with two doubles, four RBI and four runs scored ... 4-for-5 in Game 1 of May 1 doubleheader versus Arkansas with one double, two RBI and two runs scored ... 3-for-4 vs. UL Monroe (April 20) with two runs scored and two steals ... 3-for-5 at Kentucky on April 9 with three runs scored ... played in the starting lineup for the first time since March 21 when the Tigers faced McNeese State on April 6 - DiGiacomo produced an RBI double in his first at-bat and later in the game collected another RBI on a safety squeeze bunt ... a two-year member of the SEC Academic Honor Roll as a microbiology major ... selected in the 29th round of the 2018 MLB Draft by the Pittsburgh Pirates.

Cade Doughty, INF6-1, 195, R-R, So., 1LDenham Springs, La. (Denham Springs HS)No. 8 in the SEC in RBI with 42 ... batting .333 (6-for-18) in his last five games with one triple,
one homer, three RBI and five runs scored ... his three-run homer in the first inning May 1 versus
Arkansas gave LSU a lead it would not relinquish in a 5-4 win ... 4-for-5 vs. McNeese State (April 6)
with two doubles and four RBI ... named National and SEC Player of the Week on March 15, as he
collected five home runs, six runs scored and 12 RBI in leading LSU to five wins in five games vs.
Texas Southern, New Orleans and UTSA ... Doughty was 7-for-21 at the plate with five walks and a
.444 on-base percentage ... he hit a three-run homer in the bottom of the 10th inning on March 12
versus UTSA to erase a 7-4 deficit and extend the game into the 11th inning; LSU went on to post
a 10-9 victory in 13 innings ... launched a two-run, two-out, walk-off home run in the bottom of the
ninth inning against Youngstown State Feb. 26 to lift LSU to a 5-3 victory.

Brody Drost, OF

6-2, 205, L-L, Fr., HS

Sulphur, La. (Barbe HS)

2-for-3 vs. Grambling State (April 27) with his fourth homer of the year, a solo shot ... blasted a two-out, two-run homer in the seventh inning vs. Miss. State (March 21), extending LSU's lead from 4-2 to 6-2 in an eventual 8-3 win ... hit .500 (6-for-12) the week of Feb. 22-27 with one double, one homer, three RBI, four runs scored and one stolen base ... launched first career collegiate homer on Feb. 24, a two-run blast in the Tigers' win at UL-Lafayette ... in LSU's win over Nicholls on Feb. 27, Drost collected three hits in five at-bats with a double, a stolen base and two runs scored.



LSU Hitters, cont.

Gavin Dugas, OF 5-10, 204, R-R, Jr., 2L Houma, La. (Houma Christian HS)

No. 4 in the SEC in RBI (46) and No. 5 in the league in home runs (12) ... launched grand slam at Ole Miss (April 23) in the top of the ninth inning in LSU's 7-2 win; the blast expanded LSU's lead at the time from 2-1 to 6-1... the grand slam was the second of the season for Dugas, who also hit one on Feb. 22 vs. Louisiana Tech ... 2-for-4 with a home run and two RBI in April 15 win over South Carolina ... unloaded a two-run homer in back-to-back games at Kentucky on April 9 and April 10; also collected his first career triple in the April 10 game ... launched two homers and drove in four runs in the Tennessee series (March 26-28) ... launched go-ahead solo homer in sixth inning vs. Miss. State (March 21), breaking a 2-2 tie and sparking LSU to an 8-3 win ... unloaded a two-out, two-run homer in the bottom of the 12th inning on March 13 vs. UTSA to tie the game and 9-9; LSU went on to win the game 10-9 in the 13th inning ... delivered a walk-off single in the bottom of the 11th inning vs. UTSA on March 14, lifting the Tigers to a 13-12 victory ... led the Tigers at the plate the week of March 3-7, batting .467 (7-for-15) in five games with two doubles, six RBI and three runs.

Alex Milazzo, C 5-10, 190, R-R, So., 1L Zachary, La. (Zachary HS)

Collected first career triple on May 3 versus Southern ... doubled and scored a run in April 24 game at Ole Miss ... contributed two RBI in win over UL Monroe (April 20) with a single and a fielders' choice grounder ... also threw out two runners in the ULM game, one attempting to steal and the other attempting to advance on a pitch in the dirt ... collected a double and two RBI in win over Nicholls on Feb. 27.

Tre' Morgan, 1B 6-1, 191, L-L, Fr., HS New Orleans, La. (Brother Martin HS) Hitting .316 (6-for-19) in his last five games with two doubles and four runs scored ... named SEC Freshman of the Week on April 26, as he helped lead the Tigers to an SEC series victory at ninth-ranked Ole Miss ... Morgan, the Tigers' lead-off hitter, hit .571 (8-for-14) in the series with three RBI, four runs scored, one stolen base and a .625 on-base percentage ... has compiled two separate 11-game hit streaks this season (Feb. 24-March 9 and April 9-27) ... he is No. 3 in triples (3), No. 2 in runs scored (45), No. 1 in doubles (13), No. 8 in on-base

percentage (.453) and No. 6 in stolen bases (11) ... reached base safely in 18 straight games before the streak was broken on April 30 vs. Arkansas ... hit 400 (4-for-10) in the South Carolina series (April 15-17) while scoring two runs and recording one stolen base ... 3-for-5 at Kentucky (April 9) with one double, one homer and three RBI ... hit .429 (6-for-14) in the Tennessee series (March 26-28) with three doubles, one homer, two RBI and three runs scored ... Morgan collected a career-best five hits in March 27 game at Tennessee, including three doubles and a homer ... Morgan also tied the LSU single-game record for doubles (3) on March 27 at Tennessee ... clutch two-out, two-strike RBI double in seventh inning vs. Miss. State (March 21), giving Tigers a 4-2 lead ... delivered a walk-off, ninth-inning sacrifice fly to drive in the deciding run in a 5-4 victory over Nicholls on March 3.

Mitchell Sanford, OF 6-2, 192, L-R, So., 1L

Berwick, La. (Berwick HS) 2-for-4 at Kentucky (April 11) with a double and two runs scored ... 2-for-4 with a two-out, first-inning RBI single vs. Southeastern Louisiana (March 16) that gave LSU a 1-0 lead and led to a four-run inning for the Tigers ... launched first career LSU homer on March 14 vs. UTSA, a tworun shot.

Jordan Thompson, INF 6-1, 176, R-R, Fr., HS Chula Vista, Calif. (Helix HS)

Named SEC Co-Freshman of the Week for the second time this season on April 12 after he batted .600 (9-for-15) with one triple, three RBI and six runs scored in four games during the week of April 6-11 ... in the Tigers' series win at Kentucky (April 9-11), Thompson hit .667 (8-for-12) with one triple, two RBI and three runs scored ... Thompson's two-out RBI single in the top of the ninth inning April 10 at Kentucky gave LSU a vital insurance run in the Tigers' 8-6 win ... named SEC Co-Freshman of the Week for the first time on March 15, as he batted .381 (8-for-21) in five games and played a huge role in LSU's extra-innings wins over UT San Antonio on March 13 and 14 ... Thompson launched a walk-off home run in the bottom of the 13th inning on March 13 to lift the Tigers to a 10-9 victory ... the next day, with LSU trailing 12-9 in the bottom of the 10th inning, Thompson unloaded a one-out, two-run blast to narrow the deficit to 12-11 ... LSU went on to tie the game in the 10th and win it in the 11th by a 13-12 score.

Hayden Travinski, C 6-3, 218, R-R, So., 1L Shreveport, La. (Airline HS)

2-for-4 with four RBI and one run scored in LSU win at Kentucky on April 9 ... launched fourth homer of the season - a solo shot - on April 6 in LSU win over McNeese State ... smashed a three-run homer in the first inning vs. Southeastern Louisiana (March 16), giving the Tigers a 4-0 lead on the way to a 10-7 win; also had a double in the March 16 game and finished wtih a career-best five RBI ... blasted a solo homer in the bottom of the 10th inning on March 14 vs. UTSA, tying the game at 12-12 and allowing LSU to go on and win, 13-12, in the 11th inning.

LSU Relief Pitchers

Alex Brady, LHP 5-9, 212, L-L, So., JC

Longview, Wash. (Lower Columbia College)

Richmond, Texas (Home Schooled)

Recorded one scoreless inning vs. South Alabama (March 30), allowing no hits with one walk and one strikeout ... fired shutout relief inning at New Orleans (March 10), allowing one hit with one strikeout ... scoreless relief inning vs. Youngstown St. (Feb. 27) with no hits and two strikeouts.

Javen Coleman, LHP 6-2, 173, L-L, Fr., HS

Earned win in relief role vs. Southern (May 3) - fired 1.1 scoreless and hitless innings with no walks and three strikeouts ... made first career SEC appearance at Ole Miss (April 24); worked three innings and was charged with six runs on six hits with three walks and three strikeouts, firing a seasonhigh 73 pitches ... pitched one scoreless relief inning vs. UL Monroe on April 20, allowing one hit with no walks and two strikeouts; the appearance was his first on the mound since March 14 vs. UT San Antonio ... earned win in his collegiate debut as a reliever vs. Louisiana Tech (Feb. 22), limiting the Bulldogs to one run on one hit in 3.2 innings with one walk and seven strikeouts.

Pitkin, La. (Pitkin HS)

Garrett Edwards, RHP 6-5, 195, R-R, Fr., HS

Shut out top-ranked Arkansas in three relief innings on May 1, helping to boost LSU to a 5-4 victory ... started the sixth inning and blanked the Razorbacks through the eighth inning, retiring nine of the 10 batters he faced ... allowed just one hit with no walks and two strikeouts, throwing 43 pitches - 28 for strikes ... recorded career-best five strikeouts in 3.2 relief innings vs. South Carolina (April 17) ... earned third save of the season April 10 at Kentucky, retiring the side in order in the bottom of the 9th to preserve an 8-6 win ... credited with win as starting pitcher vs. McNeese State (April 6), firing two scoreless innings with two hits, no walks and three strikeouts ... earned save vs. Southeastern Louisiana (March 16), retiring the side in order in the ninth inning to preserve a 10-7 win ... recorded a scoreless ninth vs. UTSA (March 12) with one strikeout to earn save in 3-1 LSU win ... impressive relief outing at UL Lafayette (Feb. 24), as he worked three innings and allowed one run on three hits with one walk and four strikeouts ... the 2019 Louisiana Class B Player of the Year in both baseball and basketball ... finished his high school basketball career as the 29th all-time leading scorer in the nation.

Ty Floyd, RHP 6-2, 194, R-R, Fr., HS Rockmart, Ga. (Rockmart HS)

Pitched 2.1 relief innings in March 27 game at Tennessee, allowing one run on two hits with one walk and three strikeouts ... excellent SEC debut vs. Miss. State (March 21), striking out the first four batters he faced - all three hitters in the 7th inning and the first hitter of the 8th inning ... 1.1 scoreless innings vs. Southeastern Louisiana (March 16) with one hits, one walk and three Ks ... also recorded three strikeouts in one relief inning vs. UTSA (March 13) ... worked two scoreless innings vs. Oral Roberts (March 6), allowing no hits, one walk and four Ks.

6-1, 181, R-R, Sr.. 3L **Devin Fontenot, RHP**

The Woodlands, Texas (The Woodlands HS) Received 2021 Preseason All-America recognition ... earned a three-inning save at Ole Miss (April 22) in LSU's 5-4 win, limiting the Rebels to no runs on two hits with five strikeouts ... recorded four strikeouts in two relief innings vs. South Carolina (April 15) to preserve a 5-1 win ... worked a combined 2.1 innings in back-to-back appearances in Kentucky series (April 9-10), allowing one run on one hit with two walks and three strikeouts ... earned save in LSU victory over Miss. State (March 21), firing a perfect 1.2 innings and needing only eight pitches to close out the game ... scoreless inning on March 16 vs. Southeastern Louisiana with no hits, no walks, two Ks ... also recorded two strikeouts in one-inning outings at New Orleans (March 10), vs. Texas Southern (March 9) and vs. Air Force (Feb. 20).

Michael Fowler, RHP 6-3, 185, R-R, Fr., HS

Trussville, Ala., (Hewitt-Trussville HS)

Fired a scoreless inning on April 6 vs. McNeese State, allowing one hit with no walks and two strikeouts ... worked a career-high four innings vs. Oral Roberts (March 5), allowing no runs on one hit with no walks and two strikeouts.

Jacob Hasty, LHP 6-2, 219, L-L, So., 1L

Keller, Texas (Liberty Christian HS)

Recorded a scoreless relief inning vs. Arkansas (May 1) ... pitched one scoreless relief inning at Kentucky (April 11) ... recorded three strkeouts in twoinning outing vs. Vanderbilt (April 1) ... season-long 1.2 innings vs. Oral Roberts, allowed one earned run with two strikeouts.

Will Hellmers, RHP 6-4, 203, R-R, Fr., HS Metairie, La. (Jesuit HS)

Leads LSU staff with six wins this season, which ranks No. 6 in the SEC ... made first career SEC start on April 24 at Ole Miss, working three innings and allowing one run on two hits with one walk and one strikeout ... earned win in a starting role vs. UL Monroe (April 15), needing just 29 pitches to complete three scoreless innings ... posted win over South Alabama (March 30), working two shutout innings as the starter and allowing no hits with one walk and one strikeout ... defeated Southeastern Louisiana (March 16), working four innings and limiting the Lions to three runs on five hits with no walks and three strikeouts ... earned win at New Orleans (March 10) - 5.0 IP, no runs on four hits, one walk, 7 Ks ... posted win over Southern (March 3) - 5.0 IP, no runs on two hits, no walks, 6 Ks ... relief win at UL Lafayette (Feb. 24) - two scoreless innings, no hits, no walks, 2 Ks.

Ma'Khail Hilliard, RHP 6-0, 150, R-R, Sr., 3L

Defeated top-ranked Arkansas May 1 in first SEC start since 2019 ... worked five innings and limited the Razorbacks to one run on two hits with three walks and three strikeouts, firing 79 pitches, 51 for strikes ... earned win in starting role vs. Grambling State (April 27), recording three scoreless innings with one hit, no walks and five strikeouts ... fired three relief innings in March 27 game at Tennessee, allowing one run on two hits with one walk and three strikeouts ... excellent relief outing to earn a win vs. Texas Southern (March 9), recording 3.1 scoreless innings with no hits, no walks, 5 Ks ... scoreless relief inning vs. Southern (March 3) - one hit, no walks, two strikeouts ... scoreless relief inning vs. Nicholls (Feb. 27) - no hits, no walks, two strikeouts ... a Freshman All-American in 2018.

Central, La. (Central HS)

Theo Millas, RHP 6-4, 201, R-R, Fr., HS

Burnaby, British Columbia (Ecole Alpha HS)

Made first career SEC appearance April 17 vs. South Carolina, recording one scoreless inning ... earned first career collegiate win with a scoreless 11th inning vs. UTSA (March 14), retiring the side in order ... pitched 2.2 innings vs. Oral Roberts (March 5) - one run on three hits with no walks and one K.

Blake Money, RHP 6-7, 261, R-R, Fr., HS

Spring Hill, Tenn. (Summit HS) Made first career collegiate start on April 11 at Kentucky - worked four innings and recorded no walks and six strikeouts while allowing five runs on six hits ... fired a career-high 4.2 innings April 2 versus Vanderbilt, limiting the Commodores to three runs on five hits with one walk and four strikeouts ... recorded two perfect innings vs. South Alabama (March 30) with two strikeouts ... made SEC debut on March 20 vs. Miss. State, allowing one run on one hit in 1.0 IP with one walk and one strikeout ... earned first career collegiate win in relief vs. UTSA (March 13) - 2.0 IP, two runs on two hits with one walk and one strikeout ... fired 4.1 shutout innings vs. Nicholls (March 3), allowing two hits with no walks and four strikeouts.



The Last Time

Individual

• LSU player hit a grand slam – April 23, 2021, by Gavin Dugas at Ole Miss

• LSU player hit an inside-the-park home run – June 5, 2016, by Greg Deichmann vs. Rice

- LSU player hit a walk-off homer March 13, 2021, by Jordan Thompson vs. UTSA
- LSU player hit two HR in a game March 13, 2021, by Cade Doughty vs. UTSA
- LSU player hit three HR in a game May 16, 2009, by Leon Landry at Miss. State

• LSU player hit three doubles in a game - March 27, 2021, by Tre' Morgan at Tennessee

- LSU player hit for the cycle April 6, 2010, by Mikie Mahtook vs. Alcorn State
- LSU player had six hits in a game March 17, 2017, by Antoine Duplantis vs. Georgia
- LSU player had five hits in game March 27, 2021, by Tre' Morgan at Tennessee

• LSU player had five RBI in a game – March 16, 2021, by Hayden Travinski vs. SE Louisiana

• LSU player had six RBI in a game – February 22, 2021, by Gavin Dugas vs. La. Tech and March 13, 2021, by Cade Doughty vs. UTSA

 LSU player had seven RBI in a game – March 17, 2017, by Antoine Duplantis vs. Georgia
 LSU player had eight RBI in a game – May 13, 2014, by Alex Bregman and by Tyler Moore vs. Northwestern State

• LSU player had nine RBI in a game – March 5, 1999, by Eric Hendrickson vs. Ohio

• LSU pitcher threw a 7-inning no-hitter – February 18, 2017, by Jared Poche' vs. Army

• LSU pitcher threw a 9-inning no-hitter – May 4, 1962, by Fred Southerland vs. Tulane

• LSU pitcher threw a 9-inning CG shutout – April 24, 2018, by AJ Labas vs. Lamar

• LSU pitcher threw a 9-inning complete game - April 23, 2021, by AJ Labas at Ole Miss

• LSU pitcher threw a 7-inning CG shutout – May 25, 2017, by Alex Lange vs. Kentucky

• LSU pitcher recorded 10 Ks in a game – February 27, 2021, by Landon Marceaux vs. Nicholls

- LSU pitcher recorded 11 Ks in a game March 13, 2021, by Landon Marceaux vs. UTSA
- LSU pitcher recorded 12 Ks in a game April 15 2021, by Landon Marceaux vs. South Carolina

LSU pitcher recorded 13 Ks in a game – March 2, 2018, by Zack Hess vs. Toledo
LSU pitcher recorded 14 Ks in a game – May 30, 2009, by Anthony Ranaudo vs. Baylor

LSU pitcher recorded 15 Ks in a game – April 24, 2009, by Anthony Ranaudo vs. Auburn

- LSU pitcher recorded 16 Ks in a game April 24, 2009, by Kurt Ainsworth at Tennessee
- LSU pitcher recorded 17 Ks in a game March 10, 1995, by Scott Schultz vs. Maine

Team

• LSU hit eight home runs in a game - May 30, 1998, vs. Southern California @ College World Series (Danny Higgins, Trey McClure, Eddy Furniss, Brad Cresse (2), Clint Earnhart, Wes Davis, Cedrick Harris)

• LSU hit seven home runs in a game - March 7, 2009, vs. Illinois (Leon Landry (2), Nicholas Pontiff, Micah Gibbs, Sean Ochinko, Grant Dozar, Tyler Hanover)

• LSU hit six home runs in a game - March 14, 2021, vs. UTSA (Dylan Crews, Cade Doughty, Mitchell Sanford, Jordan Thompson, Hayden Travinski, Zach Arnold)

• LSU hit five home runs in a game - May 5, 2019, vs. Ole Miss (Antoine Duplantis, Cade Beloso (2), Josh Smith, Saul Garza)

• LSU hit four home runs in a game - March 13, 2021, vs. UTSA (Cade Doughty - 2, Gavin Dugas, Jordan Thompson)

• LSU hit three home runs in a game – April 9, 2021, at Kentucky (Dylan Crews, Gavin Dugas, Tre' Morgan)

• LSU hit multiple home runs in one inning – March 27, 2021, at Tennessee (Dylan Crews and Gavin Dugas in 8th inning)

• LSU hit back-to-back home runs – March 14, 2021, vs. UTSA (Jordan Thompson and Hayden Travinski in 10th inning)

• LSU hit three home runs in three straight at-bats – May 5, 2019, vs. Ole Miss (Antoine Duplantis, Cade Beloso, Josh Smith)

• LSU hit four home runs in one inning – April 29, 2009, vs. Tulane (Blake Dean and Ryan Schimpf hit two each)

• LSU pitching staff combined for 19 strikeouts in a game - March 13, 2021, vs. UTSA

• LSU pitching staff combined for 17 strikeouts in a game - May 22, 2019, vs. Miss. State

• LSU pitching staff combined for 16 strikeouts in a game - April 15, 2021, vs. South Carolina

• LSU pitching staff combined for a shutout - April 27, 2021 vs. Grambling

• LSU recorded a walk-off win – March 14, 2021, vs. UTSA (Gavin Dugas single in bottom of 11th inning)

2021 Player Honors

11 Landon Marceaux • Jr. • RHP

• Collegiate Baseball National Player of the Week (April 19)

28 Devin Fontenot • Sr. • RHP

- Baseball America Preseason All-American
- D1 Baseball Preseason All-American
- Collegiate Baseball Preseason All-American
- Coaches 1st Team Preseason All-SEC

18 Tre' Morgan • Fr. • 1B

•SEC Freshman of the Week (April 26)

3 Dylan Crews • Fr. • OF

- Golden Spikes Award Midseason Watch List
- SEC Freshman of the Week (Feb. 23)

4 Cade Doughty • So. • 3B

• SEC Player of the Week (March 15)

13 Jordan Thompson • Fr. • SS

- SEC Co-Freshman of the Week (April 12)
- SEC Co-Freshman of the Week (March 15)

24 Cade Beloso • Jr. • OF/DH

- Bobby Bragan Award Watch List
- Coaches 2nd Team Preseason All-SEC

0 Jaden Hill • Jr. • RHP

- Golden Spikes Award Watch List
- Baseball America Preseason All-American
- D1 Baseball Preseason All-American
- Collegiate Baseball Preseason All-American
- Perfect Game Preseason All-American

2021 Squad Breakdown

- Lettermen Returning/Lost: 21/13
- Pos. Players w/Starting
 Experience Returning/Lost: 9/7
- Pitchers Recording Innings Returning/Lost: 10/6
- Newcomers: 16 (14 high school players; 2 JUCO transfers)

•

2021 Walk-Off Wins

• Feb. 27 vs. Youngstown St. (W, 5-3) (Cade Doughty two-run HR)

• March 3 vs. Nicholls (W, 5-4) (Tre' Morgan sac fly)

• March 13 vs. UTSA (W, 10-9 - 13 innings) (Jordan Thompson solo HR)

• March 14 vs. UTSA (W, 13-12 - 11 innings) (Gavin Dugas single)

2021 Shutouts

- Feb. 27 vs. Nicholls (W, 14-0)
- March 6 vs. Oral Roberts (W, 12-0)
- March 10 at New Orleans (W, 5-0)
- April 20 vs. UL Monroe (W, 5-0)
- April 27 vs. Grambling (W, 7-0)



PAUL MAINIERI

2008, 2009 & 2015 NATIONAL COACH OF THE YEAR

Spanning 15 seasons, the Paul Mainieri Era at LSU has been distinguished by tremendous success in all facets of the Fighting Tiger baseball program.

Mainieri has guided the Tigers to the 2009 College World Series national championship and five CWS appearances. During Mainieri's tenure, LSU has captured a remarkable 30 team championships, including the 2009 NCAA title, eight NCAA Regional championships, five NCAA Super Regional championships, four Southeastern Conference championships, six SEC Tournament titles and six SEC Western Division crowns.

Mainieri has a 1,494-769-8 (.660) record in 39 seasons of collegiate coaching at St. Thomas University (1984-88), Air Force (1989-94), Notre Dame (1995-2006) and LSU (2007-present). He is No. 1 on the career wins list for active NCAA coaches, No. 9 in all-time NCAA wins, and he is one of only six coaches in NCAA history to have won over 1,400 games and a national championship.

Mainieri is 630-277-3 (.694) at LSU, and he has the third-highest winning percentage in SEC history, trailing only former LSU coach Skip Bertman, who was 870-330-3 (.724) from 1984-2001, and former South Carolina coach Ray Tanner, who posted a 738-316 (.700) mark from 1997-2012.

Under Mainieri, the Tigers earned an NCAA Tournament National Seed in six consecutive seasons (2012-17), making LSU and Stanford (1999-2004) the only schools in NCAA history to capture six straight National Seeds. Since 2008, LSU has earned nine NCAA Tournament National Seeds, the second-best mark in the country over the past 13 seasons.

Mainieri's LSU players have earned First-

Team All-America recognition on 13 occasions, and 20 of his former Tigers have played Major League Baseball. LSU players have been chosen in the MLB Draft on 88 occasions during Mainieri's tenure, including a first-round selection in seven of the past 12 seasons.

He served as the head coach of the United States Collegiate National Team for its 2018 summer tour, and he led Team USA to a 12-3 record that included series victories over Chinese Taipei, Japan and Cuba.

His sincere commitment to everyday excellence was recognized in a substantial way on January 3, 2014, in Dallas when he was inducted into the American Baseball Coaches Association Hall of Fame.

Mainieri, a four-time National Coach of the Year, joined in the Hall of Fame his father, Demie Mainieri, who coached Miami-Dade North Community College to 1,012 wins and a national title in his 30-year career. Demie and Paul Mainieri are the only father-son combination in the ABCA Hall of Fame.

Mainieri's commitment to academic achievement has been illustrated by the Tigers' performance in the classroom, as 98 LSU baseball players have earned their degrees during his tenure. Twenty-five of the graduates were players who signed professional contracts before completing their college eligibility and returned to LSU to finish their degree requirements. In addition, LSU players have received SEC Academic Honor Roll recognition on 141 occasions over the past 14 seasons.

He has established an active community service function within the baseball program, as the Tigers regularly visit hospitals and schools in the Baton Rouge area. The team also participates in the ALS Walk -- promoting



2014 ABCA HALL OF FAME INDUCTEE

The Mainieri File

Pronunciation: Muh-NAIR-ee											
Career Record:	1494-769-8 (.660, 39 seasons)										
at LSU:	630-277-3 (.694, 15 seasons)										
at Notre Dame:	533-213-3 (.714, 12 seasons)										
at Air Force:	152-158 (.490, six seasons)										
at St. Thomas:	179-121-2 (.598, six seasons)										
Birthdate:	August 29, 1957										
Hometown:	Miami, Florida										
Education:	1980 - B.S. in physical education										
	from Florida International										
	1982 - M.S. in sports administration										
	from St. Thomas (Fla.)										
Wife:	Married to the former Karen Fejes of										
	New Orleans, La.										
Children:	Nicholas, Alexandra,										
	Samantha and Thomas										
Grandchildren:	Holden, Jonathan, Wren and Rocco										

Coaching Awards

- 2018 U.S. Collegiate National Team Head Coach
- 2018 USA Baseball Rod Dedeaux Award
- 2015 Skip Bertman Award National Coach of the Year
- 2015 NCBWA National Coach of the Year
- 2015 Southeastern Conference Coach of the Year
- 2015 Louisiana Sportswriters Association Coach of the Year
- 2014 ABCA Hall of Fame Induction Class
- 2013 Louisiana Sportswriters Association Coach of the Year
- 2012 Louisiana Sportswriters Association Coach of the Year
- 2009 National Coach of the Year (ABCA, Baseball America, Collegiate Baseball, Rivals.com)
- 2009 Southeastern Conference Coach of the Year
- 2009Louisiana Sportswriters Association Coach of the Year2008National Coach of the Year (Rivals.com,
- Collegebaseballinsider.com)
 2008 Louisiana Sportswriters Association Coach of
- 2008 Louisiana Sportswriters Association Coach of the Year 2001, 2002 & 2006 ABCA Mideast Region Coach of the Year
- 001 Big East Coach of the Year
- 2000 National Coach of the Year (College Baseball Insider)
- 1984 Sunshine State Conference Coach of the Year

Head Coach Paul Mainieri



Paul and Karen Mainieri with grandchildren Jonathan, Wren, Holden and Rocco

awareness of the treatment of Lou Gehrig's Disease -- and in the Buddy Walk, which is designed to encourage acceptance and inclusion of people with Down Syndrome.

Mainieri is personally involved in several philanthropic causes, including Cancer Services of Baton Rouge, the ALS Association, the Baton Rouge Children's Advocacy Center, the Knock Knock Children's Museum, Prostate Cancer Awareness and the Kelli Leigh Richmond Ovarian Cancer Foundation.

When Mainieri was hired as LSU's coach in June 2006, he expressed a clear vision for the future of the Fighting Tiger program.

Just three years later, LSU occupied the pinnacle position in college baseball as the 2009 NCAA National Champions. Mainieri directed the '09 Tigers to the College World Series title, posting a 56-17 overall record, including a 10-1 mark in NCAA Tournament competition.


It is Mainieri's goal to finish his collegiate baseball career in the same place it began 45 years ago. He earned a letter in 1976 as a freshman outfielder at LSU, where he also met his future wife, Karen, then a Fighting Tiger cheerleader.

A four-year letterwinner in college, Mainieri played one season at LSU, one season for his father - legendary JUCO coach Demie Mainieri - at Miami-Dade North Community College, and two seasons at the University of New Orleans. The second baseman helped the Privateers win two Sun Belt Conference titles and advance to the 1979 NCAA Tournament during his senior season.

After completing his undergraduate degree requirements at Florida International (1980), Mainieri played two minor-league seasons before earning a master's in sports administration from St. Thomas in 1982.

Mainieri's coaching career began at his alma mater, Columbus High School in Miami, where he served as assistant baseball and football coach for three years before taking over at St. Thomas in the fall of 1982. He also spent the final three years at St. Thomas as director of athletics. Mainieri was inducted into the Columbus High School Sports Hall of Fame in October 2009.

Born August 29, 1957, in Morgantown, W.Va., Mainieri and his wife, Karen, have four children – Nicholas, Alexandra, Samantha and Thomas – and four grandchildren - Holden, Jonathan, Wren and Rocco.



Paul Mainieri led the 2018 U.S. Collegiate National Team to series victories over Cuba, Japan and Chinese Taipei.



LSU coach Paul Mainieri (right) receives his American Baseball Coaches Association Hall of Fame plaque from Gene McArtor of the ABCA. Mainieri was inducted into the ABCA Hall of Fame on January 3, 2014, in Dallas.

Mainieri Coaching Record

Mai	nieri Coachi	ina Rec	ord:	
	SCHOOL	RECORD	PCT.	NOTES/HONORS
1983	St. Thomas (Fla.)	19-25-1	.445	
1984	St. Thomas (Fla.)	37-14	.725	Set school record for wins, Sunshine State Conference Coach of Year
1985	St. Thomas (Fla.)	31-21	.596	
1986	St. Thomas (Fla.)	23-24	.489	
1987	St. Thomas (Fla.)	35-21	.625	Led nation with .340 team batting avg.
1988	St. Thomas (Fla.)	33-16-1	.670	Esta hation with 5 to tourn backing ang.
	omas Totals (6 Years)		.596	St. Thomas names baseball field in Mainieri's honor in March 2013
00.110		170 121 2		
1989	Air Force	27-27	.500	Set school records for Western Athletic Conference wins (13)
1990	Air Force	26-34	.433	
1991	Air Force	22-27	.449	
1992	Air Force	23-24	.489	
1993	Air Force	28-22	.560	Team led nation in triples, second-most wins in team history, best AFA record since '82
1994	Air Force	26-24	.520	Team led nation with .360 batting average
Air For	ce Totals (6 Years)	152-158	.490	Second-winningest coach in Air Force history
1995	Notre Dame	40-21	.656	Midwestern Collegiate Conf. Western Div. champs, most wins by first-year ND coach
1996	Notre Dame	44-18	.710	Participated in NCAA South I Regional (Tuscaloosa, Ala.)
1997	Notre Dame	41-19	.683	BIG EAST National Division champions, top winning percentage (15-6) in Big East
1998	Notre Dame	41-17	.707	Notre Dame's 10th straight 40-win season; Irish finish 12th in nation for team ERA
1999	Notre Dame	43-18	.705	National Coach of the Year (CBI); BIG EAST regular-season champ (20-5); NCAA host
2000	Notre Dame	46-18	.719	Reached title game of NCAA Starkville Regional; fourth-most wins in school history
2001	Notre Dame	49-13-1	.786	Big East/Midwest Region Coach of the Year; #1 ranking; Big East champs; NCAA host
2002	Notre Dame	50-18	.735	Mideast Region Coach of the Year; Big East champs; College World Series participant
2003	Notre Dame	45-18	.714	First Big East Tournament repeat champion since 1986; NCAA Regional participant
2004	Notre Dame	51-12	.809	First team to win three straight BIG EAST Tournament titles; NCAA Regional participant; school-
				record win total for 3rd time in 4 years
2005	Notre Dame	38-24-1	.611	Extended unprecedented run of Big East Tournament titles to 4; NCAA Regional finalist
2006	Notre Dame	45-17-1	.722	ABCA Mideast Region Coach of the year; extended unprecedented run of Big East Tournament
				titles to 5; NCAA Regional participant; Big East regular-season champs; set ND record with
				23-game win streak (nation's longest in '06)
ND Tot	als (12 Years)	533-213-3	.714	60 of Mainieri's Irish players were drafted or signed professional free-agent contracts
2007	LSU	29-26-1	.527	LSU wins four SEC series against Top 25 teams
2008	LSU	49-19-1	.717	LSU wins SEC West and SEC Tournament; advances to CWS for first time since '04; No. 6 final
2000	230	43-13-1	./ 1/	national ranking
2009	LSU	56-17	.767	LSU wins College World Series title for first time since 2000; Tigers claim SEC regular season and
2000	200	00 17		tournament crowns
2010	LSU	41-22	.651	LSU wins third consecutive SEC Tournament title and participates in NCAA Los Angeles Regional
2010	LSU	36-20	.643	LSU wins 12 of final 15 games and posts a 23-3 mark in non-conference action
2012	LSU	47-18	.723	LSU wins 2012 SEC championship and earns No. 7 National Seed for NCAA Tournament
2012	LSU	57-11	.838	LSU earns berth to 2013 College World Series; finishes season No. 5 in Baseball America rankings
2013	LSU	46-16-1	.738	LSU earns the NCAA Tournament No. 8 National Seed; Tigers win fifth SEC Tournament title in
2014	130	40-10-1	.750	seven seasons
2015	LSU	54-12	.818	LSU wins SEC Championship and advances to the College World Series; Tigers lead the nation
2010	200	04 12	.010	with 54 wins
2016	LSU	45-21	.692	LSU becomes just the second school in NCAA history to earn five straight NCAA Tournament
2016	L30	45-21	.692	National Seeds
2017	LSU	52-20	.722	LSU advances to the CWS Finals and finishes No. 2 in the nation; Tigers win SEC Regular Season
2017	L30	52-20	./22	
2010		20.27	E 01	and Tournament titles
2018	LSU	39-27	.591	LSU advances to the SEC Tournament championship game and to an NCAA Regional final round
2019	LSU	40-26	.606	LSU wins an NCAA Regional at home and plays host to an NCAA Super Regional
2020	LSU	12-5	.706	LSU finishes the pandemic-shortened season on a five-game win streak
2021	LSU	16-8		
	tals (15 Years)		630-27	
ა9-yea	r Head Coaching Record	a:	1,494-2	769-8 (.660)



2021 LSU BASEBALL Overall Statistics for LSU (as of May 03, 2021) (All games Sorted by Batting avg)

Record: 27-17 Home: 21-12 Away: 6-5 SEC: 7-14

Player	avg	gp-gs	ab	r	h	2b	3b	hr	rbi	tb	slg%	bb	hp	so	gdp	ob%	sf	sh	sb-att	ро	а	е	fld%
3 Dylan Crews	.361	44-44	166	42	60	11	0	11	26	104	.627	30	2	27	2	.465	0	0	11-13	79	4	2	.976
18 Tre' Morgan	.349	44-44	166	45	58	13	3	4	30	89	.536	21	12	30	2	.453	2	0	11-14	350	19	4	.989
4 Cade Doughty	.311	39-39	151	30	47	7	2	10	42	88	.583	14	2	27	4	.366	5	0	1-1	27	69	7	.932
6 Gavin Dugas	.288	43-43	160	37	46	11	1	12	46	95	.594	14	8	42	3	.370	2	0	1-5	68	3	1	.986
13 Jordan Thompson	.269	43-42	145	27	39	2	1	7	21	64	.441	13	4	39	2	.344	1	6	4-4	65	93	6	.963
24 Cade Beloso	.244	41-37	131	15	32	7	1	3	27	50	.382	20	8	17	2	.370	3	0	0-0	5	0	0	1.000
2 Zach Arnold	.243	34-27	107	17	26	1	0	5	17	42	.393	7	1	31	1	.291	2	2	2-3	37	66	5	.954
8 Matthew Beck	1.000	1-0	1	0	1	0	0	0	0	1	1.000	0	0	0	0	1.000	0	0	0-0	0	0	0	.000
14 Maurice Hampton Jr.	.500	5-0	4	3	2	1	0	0	1	3	.750	1	0	1	0	.600	0	0	0-0	2	0	0	1.000
7 Giovanni DiGiacomo	.344	19-18	61	14	21	4	1	0	9	27	.443	3	2	16	1	.394	0	2	5-7	29	0	0	1.000
22 Mitchell Sanford	.288	29-8	52	12	15	2	1	1	6	22	.423	3	0	17	0	.327	0	1	0-0	27	0	0	1.000
25 Hayden Travinski	.271	29-12	48	10	13	1	0	4	13	26	.542	10	0	19	0	.390	1	0	0-0	83	6	1	.989
10 Brody Drost	.235	31-17	68	12	16	3	0	4	11	31	.456	11	1	22	2	.346	1	0	1-1	20	0	0	1.000
45 Braden Doughty	.231	20-0	13	2	3	0	0	0	2	3	.231	3	0	5	0	.375	0	0	0-0	31	1	1	.970
5 Drew Bianco	.228	32-14	57	9	13	0	0	4	14	25	.439	8	2	21	0	.343	0	1	2-4	24	25	1	.980
20 Alex Milazzo	.173	34-29	75	9	13	2	1	0	5	17	.227	5	1	29	0	.235	0	3	0-1	217	19	2	.992
27 Jake Wyeth	.133	22-4	30	1	4	2	0	0	6	6	.200	3	0	13	0	.200	2	0	0-0	75	7	0	1.000
16 Collier Cranford	.128	28-10	39	7	5	1	0	0	4	6	.154	4	1	13	1	.227	0	2	0-0	17	50	2	.971
17 Will Safford	.094	23-6	32	7	3	0	0	0	1	3	.094	7	1	8	0	.275	0	0	2-2	11	2	0	1.000
48 Will Hellmers	.000	2-2	6	0	0	0	0	0	0	0	.000	1	0	2	0	.143	0	0	0-0	5	6	6	.647
Totals	.276	44	1512	299	417	68	11	65	281	702	.464	178	45	379	20	.365	19	17	40-55	1185	397	39	.976
Opponents	.247	44	1511	223	373	64	10	37	205	568	.376	156	46	406	25	.333	12	10	33-46	1139	361	58	.963

LOB - Team (335), Opp (329). DPs turned - Team (29), Opp (25). IBB - Team (5), Crews 2, Beloso 2, Dugas 1, Opp (7). Picked off - Travinski 1.

(All games Sorted by Earned run avg)

Player	era	w-l	app	gs	cg	sho	sv	ip	h	r	er	bb	so	2b	3b	hr	b/avg	wp	hp	bk :	sfa	sha
11 Landon Marceaux	2.15	4-4	11	11	0	0/2	0	67.0	48	22	16	13	80	4	3	4	.196	8	5	0	2	4
26 AJ Labas	4.22	3-1	11	11	1	0/0	0	64.0	72	30	30	11	59	14	2	7	.282	0	8	0	1	2
8 Matthew Beck	0.00	0-0	3	0	0	0/0	0	3.0	1	0	0	4	3	0	0	0	.111	0	1	0	0	0
38 Zachary Murray	0.00	0-0	2	0	0	0/1	0	1.0	1	0	0	2	0	0	0	0	.250	0	0	0	0	0
48 Will Hellmers	2.94	6-1	14	7	0	0/2	0	33.2	26	12	11	12	31	7	0	2	.217	1	5	0	0	0
29 Theo Millas	3.00	1-0	9	0	0	0/2	0	12.0	9	4	4	3	6	4	0	1	.209	0	0	0	1	0
32 Aaron George	3.24	0-0	12	0	0	0/1	0	8.1	8	5	3	9	11	2	0	0	.276	2	1	0	2	0
43 Garrett Edwards	3.65	2-2	18	2	0	0/2	3	24.2	24	12	10	9	25	4	0	4	.250	5	2	1	0	1
47 Jacob Hasty	3.75	0-0	14	0	0	0/1	0	12.0	13	9	5	7	9	1	0	0	.255	7	3	0	0	0
28 Devin Fontenot	4.03	1-2	20	0	0	0/1	3	22.1	16	12	10	16	27	2	0	1	.203	0	4	1	1	1
9 Ty Floyd	4.96	0-2	15	0	0	0/5	0	16.1	12	9	9	12	28	2	0	1	.200	4	1	0	0	1
52 Ma'Khail Hilliard	5.04	4-0	15	2	0	0/3	0	25.0	23	14	14	8	27	2	1	1	.245	1	5	0	2	0
33 Michael Fowler	6.23	0-0	10	0	0	0/3	0	13.0	10	10	9	7	9	1	0	2	.217	3	3	0	1	0
30 Trent Vietmeier	6.30	0-0	13	0	0	0/1	0	10.0	11	8	7	4	8	3	1	1	.275	0	1	0	1	0
0 Jaden Hill	6.67	2-3	7	7	0	0/0	0	29.2	29	23	22	12	25	6	0	3	.248	2	3	0	0	0
46 Alex Brady	6.75	1-0	11	0	0	0/2	0	8.0	7	6	6	4	8	2	0	1	.219	1	0	0	0	0
49 Javen Coleman	8.59	2-0	8	2	0	0/2	0	14.2	17	14	14	10	21	1	0	3	.293	6	3	1	0	0
44 Blake Money	9.00	1-2	13	2	0	0/0	0	26.0	35	26	26	10	27	9	2	6	.318	2	1	1	1	1
37 Brandon Kaminer	10.38	0-0	7	0	0	0/0	0	4.1	11	7	5	3	2	0	1	0	.478	1	0	0	0	0
Totals	4.58	27-17	44	44	1	5/5	6	395.0	373	223	201	156	406	64	10	37	.247	43	46	4	12	10
Opponents	6.19	17-27	44	44	0	3/3	10	379.2	417	299	261	178	379	68	11	65	.276	57	45	3	19	17

PB - Team (6), Travinski 3, Milazzo 2, Wyeth 1, Opp (9). Pickoffs - Team (0), Opp (1). SBA/ATT - Milazzo (16-25), Travinski (8-9), Labas (6-8), Wyeth (4-7), Marceaux (3-6), Edwards (2-5), Doughty, B. (5-5), George (4-5), Hill (4-4), Hilliard (1-3), Hellmers (2-3), Kaminer (2-2), Millas (2-2), Money (2-2), Fontenot (1-1), Floyd (1-1), Coleman, J. (0-1), Brady (1-1), Vietmeier (1-1), Hasty (1-1).

2021 LSU BASEBALL Overall Statistics for LSU (as of May 03, 2021) (All games Sorted by Fielding pct)

Player	c	ро	а	е	fld%	dp	sba	csb	sba%	pb	ci
27 Jake Wyeth	82	75	7	0	1.000	1	4	3	.571	1	0
7 Giovanni DiGiacomo	29	29	0	0	1.000	0	0	0		0	0
22 Mitchell Sanford	27	27	0	0	1.000	0	0	0		0	0
10 Brody Drost	20	20	0	0	1.000	0	0	0		0	0
17 Will Safford	13	11	2	0	1.000	1	0	0		0	0
11 Landon Marceaux	7	1	6	0	1.000	0	3	3	.500	0	0
28 Devin Fontenot	6	2	4	0	1.000	0	1	0	1.000	0	0
43 Garrett Edwards	5	3	2	0	1.000	0	2	3	.400	0	0
24 Cade Beloso	5	5	0	0	1.000	0	0	0		0	0
26 AJ Labas	4	2	2	0	1.000	0	6	2	.750	0	0
29 Theo Millas	4	1	3	0	1.000	0	2	0	1.000	0	0
33 Michael Fowler	2	1	1	0	1.000	0	0	0		0	0
52 Ma'Khail Hilliard	2	1	1	0	1.000	1	1	2	.333	0	0
14 Maurice Hampton Jr.	2	2	0	0	1.000	0	0	0		0	0
0 Jaden Hill	2	0	2	0	1.000	0	4	0	1.000	0	0
9 Ty Floyd	2	1	1	0	1.000	0	1	0	1.000	0	0
32 Aaron George	1	0	1	0	1.000	0	4	1	.800	0	0
46 Alex Brady	1	0	1	0	1.000	0	1	0	1.000	0	0
44 Blake Money	1	0	1	0	1.000	0	2	0	1.000	0	0
38 Zachary Murray	1	0	1	0	1.000	0	0	0		0	0
20 Alex Milazzo	238	217	19	2	.992	0	16	9	.640	2	0
18 Tre' Morgan	373	350	19	4	.989	27	0	0		0	0
25 Hayden Travinski	90	83	6	1	.989	0	8	1	.889	3	0
6 Gavin Dugas	72	68	3	1	.986	0	0	0		0	0
5 Drew Bianco	50	24	25	1	.980	6	0	0		0	0
3 Dylan Crews	85	79	4	2	.976	0	0	0		0	0
16 Collier Cranford	69	17	50	2	.971	7	0	0		0	0
45 Braden Doughty	33	31	1	1	.970	1	5	0	1.000	0	0
13 Jordan Thompson	164	65	93	6	.963	13	0	0		0	0
2 Zach Arnold	108	37	66	5	.954	11	0	0		0	0
4 Cade Doughty	103	27	69	7	.932	8	0	0		0	0
47 Jacob Hasty	3	1	1	1	.667	0	1	0	1.000	0	0
48 Will Hellmers	17	5	6	6	.647	1	2	1	.667	0	0
37 Brandon Kaminer	0	0	0	0	.000	0	2	0	1.000	0	0
8 Matthew Beck	0	0	0	0	.000	0	0	0		0	0
49 Javen Coleman	0	0	0	0	.000	0	0	1	.000	0	0
30 Trent Vietmeier	0	0	0	0	.000	0	1	0	1.000	0	0
Totals	1621	1185	397	39	.976	29	33	13	.717	6	0
	1558	1139	361	58	.963	25	40	15	.727	9	0



2021 LSU BASEBALL Game Results for LSU (as of May 03, 2021) (All games)

Date	Opponent		Score	Inns	Overall	SEC	Pitcher of record	Attend	Time
Feb 20, 2021	AIR FORCE	W	6-1	9	1-0-0	0-0-0	Hill (W 1-0)	2667	3:00
Feb 21, 2021	AIR FORCE	L	5-6	9	1-1-0	0-0-0	Floyd (L 0-1)	2572	3:08
Feb 22, 2021	LOUISIANA TECH	W	16-7	9	2-1-0	0-0-0	Coleman, J. (W 1-0)	2059	3:32
Feb 24, 2021	at UL Lafayette	W	11-2	9	3-1-0	0-0-0	Hellmers (W 1-0)	1183	3:19
Feb 26, 2021	YOUNGSTOWN STATE	W	6-2	9	4-1-0	0-0-0	Hill (W 2-0)	2251	2:17
Feb 27, 2021	YOUNGSTOWN STATE	w	5-3	9	5-1-0	0-0-0	Brady (W 1-0)	2578	3:04
Feb 27, 2021	NICHOLLS	w	14-0	9	6-1-0	0-0-0	Marceaux (W 1-0)	3003	2:42
Mar 03, 2021	NICHOLLS	W	5-4	9	7-1-0	0-0-0	Fontenot (W 1-0)	1902	2:54
Mar 03, 2021	SOUTHERN	W	16-1	9	8-1-0	0-0-0	Hellmers (W 2-0)	1873	2:44
Mar 05, 2021	ORAL ROBERTS	L	7-22	9	8-2-0	0-0-0	Hill (L 2-1)	2013	3:24
Mar 06, 2021	ORAL ROBERTS	W	12-0	9	9-2-0	0-0-0	Marceaux (W 2-0)	3152	3:01
Mar 07, 2021	ORAL ROBERTS	L	1-3	9	9-3-0	0-0-0	Hellmers (L 2-1)	2954	2:56
Mar 09, 2021	TEXAS SOUTHERN	W	10-4	9	10-3-0	0-0-0	Hilliard (W 1-0)	1810	3:26
Mar 10, 2021	at New Orleans	W	5-0	9	11-3-0	0-0-0	Hellmers (W 3-1)	750	3:07
Mar 12, 2021	UT SAN ANTONIO	W	3-1	9	12-3-0	0-0-0	Hilliard (W 2-0)	3164	2:44
Mar 13, 2021	UT SAN ANTONIO	W	10-9	(13)	13-3-0	0-0-0	Money (W 1-0)	3861	4:40
Mar 14, 2021	UT SAN ANTONIO	W	13-12	(11)	14-3-0	0-0-0	Millas (W 1-0)	3186	4:35
Mar 16, 2021	SOUTHEASTERN LA.	W	10-7	9	15-3-0	0-0-0	Hellmers (W 4-1)	3906	3:11
* Mar 19, 2021	#2 MISSISSIPPI STATE	L	1-6	9	15-4-0	0-1-0	Hill (L 2-2)	5013	2:32
* Mar 20, 2021	#2 MISSISSIPPI STATE	L	0-3	9	15-5-0	0-2-0	Marceaux (L 2-1)	5031	2:42
* Mar 21, 2021	#2 MISSISSIPPI STATE	W	8-3	9	16-5-0	1-2-0	Labas (W 1-0)	4603	2:58
* Mar 26, 2021	at #9 Tennessee	L	1-3	9	16-6-0	1-3-0	Marceaux (L 2-2)	1384	2:40
* Mar 27, 2021	at #9 Tennessee	L	8-9	(11)	16-7-0	1-4-0	Fontenot (L 1-1)	1067	4:14
* Mar 28, 2021	at #9 Tennessee	L	2-3	(8)	16-8-0	1-5-0	Edwards (L 0-1)	1238	2:26
Mar 30, 2021	SOUTH ALABAMA	W	11-1	9	17-8-0	1-5-0	Hellmers (W 5-1)	3431	3:10
* Apr 01, 2021	#1 VANDERBILT	L	1-13	9	17-9-0	1-6-0	Marceaux (L 2-3)	4619	2:45
* Apr 02, 2021	#1 VANDERBILT	L	2-11	9	17-10-0	1-7-0	Hill (L 2-3)	4904	3:12
* Apr 03, 2021	#1 VANDERBILT	L	4-5	9	17-11-0	1-8-0	Edwards (L 0-2)	4314	3:23
Apr 06, 2021	MCNEESE STATE	W	14-1	9	18-11-0	1-8-0	Edwards (W 1-2)	3606	3:01
* Apr 09, 2021	at Kentucky	W	15-2	9	19-11-0	2-8-0	Marceaux (W 3-3)	1781	2:54
* Apr 10, 2021	at Kentucky	W	8-6	9	20-11-0	3-8-0	Labas (W 2-0)	1041	3:48
* Apr 11, 2021	at Kentucky	L	4-13	9	20-12-0	3-9-0	Money (L 1-1)	1216	3:05
* Apr 15, 2021	#5 SOUTH CAROLINA	W	5-1	9	21-12-0	4-9-0	Marceaux (W 4-3)	3747	2:52
* Apr 17, 2021	#5 SOUTH CAROLINA-1	L	2-4	7	21-13-0	4-10-0	Fontenot (L 1-2)	4282	2:20
* Apr 17, 2021	#5 SOUTH CAROLINA-2	L	0-9	7	21-14-0	4-11-0	Money (L 1-2)	4438	2:30
Apr 20, 2021	UL-MONROE	W	5-0	9	22-14-0	4-11-0	Hellmers (W 6-1)	3503	3:00
* Apr 22, 2021	at #9 Ole Miss	W	5-4	9	23-14-0	5-11-0	Edwards (W 2-2)	9035	3:40
* Apr 23, 2021	at #9 Ole Miss	W	7-2	9	24-14-0	6-11-0	Labas (W 3-0)	11788	3:13
* Apr 24, 2021	at #9 Ole Miss	L	9-10	9	24-15-0	6-12-0	Floyd (L 0-2)	11653	3:34
Apr 27, 2021	GRAMBLING STATE	W	7-0	9	25-15-0	6-12-0	Hilliard (W 3-0)	1786	2:39
* Apr 30, 2021	#1 ARKANSAS	L	0-7	9	25-16-0	6-13-0	Marceaux (L 4-4)	6331	2:22
* May 01, 2021	#1 ARKANSAS-1	L	10-17	9	25-17-0	6-14-0	Labas (L 3-1)	5308	3:28
* May 01, 2021	#1 ARKANSAS-2	W	5-4	9	26-17-0	7-14-0	Hilliard (W 4-0)	7036	2:37
May 03, 2021	SOUTHERN	W	10-2	9	27-17-0	7-14-0	Coleman, J. (W 2-0)	2088	2:36

() extra inning game

2021 LSU BASEBALL Games Summary for LSU (as of May 03, 2021) (All games)

Score by LSU Opponer	_	2 33 11	3 29 27	4 37 17	5 36 28	6 33 23	7 31 31	8 33 33	9 22 23	EX 10 9	1	fotal 299 223		
		27-17 7-14 20-3 21-12 6-5 0-0 9-10 18-7 11-3	4 3 2 5 0 0 7 3				Aft	er 7 	eadin trailin tie eadin trailin tie eadin trailin tie	g g g g g g g g	26-3 1-11 0-3 27-2 0-12 0-0 26-2 0-11 1-1			
		1-R 2-R 5+R	ght star un gam un gam un gam tra innin	es es es gs	16-14 5-5 3-3 16-8 2-2	5 3 3 2			ne run me ru ne run	n s	3-8 10-6 14-3			
			Shutou g 0-2 ru 3-5 ru	ns	5-3 0-1(8-3)		(Оррс		1 ho	ne run me ru 2+ HR	n	16-8 7-3 4-6
	C		6-9 ru . 10+ ru	ns ns	6-3 13-1 16-0	3 1						error 1 erro error	or	12-6 10-6 5-5
		Dpponer 	ns ns	6-6 4-5 1-6	5	Opp. made 0 errors 1 error 2+ errors							7-8 5-6 15-3	
				st rst	15-4 3-5 23-7 4-10	5 7	Out-hit by opponent 1-						24-4 1-11 2-2	
Record Runs W-L	when tea 0 0-3	am scor 1 0-4	r es: 2 0-3	3 1-0	4 0-1		5 7-1	6 2-		7 2-1	{ 2·	3 -1	9 0-1	10+ 13-1
Record Runs W-L	when op 0 5-0	ponent 1 6-0	2 5-0	: 3 2-4	4 4-		5 0-1	6 1-		7 2-1		3 -0	9 1-2	10+ 1-6
Record Inn. W-L	when lea 1 15-3	ading af 2 20-6	ter: 3 21-3	4 20-3	5 22		6 26-3	7 27	, -2	8 26-2				
Record v Inn. W-L	when tra 1 0-5	ailing af 2 1-6	5 1-1		6 1-11	7 0-1	, 12	8 0-11						
Record Inn. W-L	when tie 1 12-9	ed after: 2 6-5	4 6-6	5 4-		6 0-3	7 0-	, 0	8 1-1					
Longest	Current winning streak: 2 Longest winning streak: 7 Longest losing streak: 3													
Home at Away att														

Away attendance : 42136 (11 dates avg = 3830) Total attendance: 159127 (44 dates avg = 3616)

2021 LSU BASEBALL Conference statistics for LSU (as of May 02, 2021) (SEC games only Sorted by Batting avg)

Record: 7-14 Home: 3-9 Away: 4-5 SEC: 7-14

Player	avg	gp-gs	ab	r	h	2b	3b	hr	rbi	tb	slg%	bb	hp	so	gdp	ob%	sf	sh	sb-att	ро	а	е	fld%
18 Tre' Morgan	.370	21-21	81	17	30	5	0	3	13	44	.543	8	2	17	1	.435	1	0	4-6	183	9	2	.990
3 Dylan Crews	.312	21-21	77	11	24	4	0	3	8	37	.481	11	0	18	2	.398	0	0	6-6	37	0	1	.974
7 Giovanni DiGiacomo	.310	12-12	42	9	13	2	0	0	4	15	.357	2	1	13	1	.356	0	1	2-3	20	0	0	1.000
13 Jordan Thompson	.261	21-21	69	6	18	2	1	1	7	25	.362	6	2	23	2	.338	0	5	0-0	41	49	4	.957
4 Cade Doughty	.260	21-21	77	13	20	2	0	2	9	28	.364	7	1	18	1	.322	2	0	1-1	13	36	4	.925
6 Gavin Dugas	.250	21-21	80	17	20	4	1	9	22	53	.663	5	2	23	2	.303	2	0	0-0	31	2	1	.971
24 Cade Beloso	.224	18-16	58	4	13	1	0	2	9	20	.345	3	5	10	1	.313	1	0	0-0	0	0	0	.000
22 Mitchell Sanford	.316	11-3	19	4	6	2	0	0	0	8	.421	1	0	8	0	.350	0	0	0-0	11	0	0	1.000
5 Drew Bianco	.280	13-5	25	3	7	0	0	1	6	10	.400	3	1	9	0	.379	0	1	1-1	10	9	0	1.000
45 Braden Doughty	.200	7-0	5	1	1	0	0	0	0	1	.200	1	0	2	0	.333	0	0	0-0	8	0	1	.889
2 Zach Arnold	.167	12-9	30	2	5	0	0	1	4	8	.267	2	0	12	0	.212	1	1	0-0	9	22	1	.969
20 Alex Milazzo	.167	15-13	30	3	5	1	0	0	0	6	.200	2	1	15	0	.242	0	2	0-1	74	9	1	.988
10 Brody Drost	.150	12-4	20	2	3	1	0	1	4	7	.350	4	0	6	1	.292	0	0	0-0	2	0	0	1.000
25 Hayden Travinski	.148	11-8	27	1	4	0	0	0	4	4	.148	3	0	14	0	.226	1	0	0-0	67	4	1	.986
16 Collier Cranford	.133	13-10	30	4	4	1	0	0	2	5	.167	3	1	10	1	.235	0	2	0-0	16	46	1	.984
17 Will Safford	.059	8-4	17	0	1	0	0	0	1	1	.059	2	0	3	0	.158	0	0	2-2	5	0	0	1.000
27 Jake Wyeth	.000	6-0	7	0	0	0	0	0	0	0	.000	0	0	4	0	.000	0	0	0-0	12	1	0	1.000
Totals	.251	21	694	97	174	25	2	23	93	272	.392	63	16	205	12	.324	8	12	16-20	546	201	18	.976
Opponents	.279	21	723	135	202	36	8	25	127	329	.455	74	26	162	15	.364	7	7	17-22	549	173	22	.970

LOB - Team (147), Opp (156). DPs turned - Team (16), Opp (16). IBB - Team (2), Beloso 1, Crews 1, Opp (6). Picked off - Travinski 1.

	1																					
Player	era	w-l	app	gs	cg	sho	sv	ip	h	r	er	bb	so	2b	3b	hr	b/avg	wp	hp	bk	sfa	sha
11 Landon Marceaux	3.27	2-4	7	7	0	0/0	0	44.0	36	20	16	10	48	3	3	4	.218	5	5	0	2	3
26 AJ Labas	4.74	3-1	7	7	1	0/0	0	43.2	48	23	23	8	32	10	1	3	.281	0	5	0	1	2
32 Aaron George	0.00	0-0	2	0	0	0/0	0	1.1	1	2	0	3	2	1	0	0	.200	0	1	0	0	0
37 Brandon Kaminer	0.00	0-0	3	0	0	0/0	0	1.1	2	2	0	1	0	0	0	0	.333	0	0	0	0	0
30 Trent Vietmeier	1.80	0-0	5	0	0	0/0	0	5.0	6	1	1	1	1	2	1	0	.286	0	1	0	0	0
52 Ma'Khail Hilliard	2.92	1-0	5	1	0	0/0	0	12.1	11	4	4	5	9	2	1	1	.244	0	2	0	1	0
29 Theo Millas	3.00	0-0	2	0	0	0/0	0	3.0	1	1	1	0	0	1	0	0	.111	0	0	0	1	0
47 Jacob Hasty	3.86	0-0	4	0	0	0/0	0	4.2	8	3	2	2	4	1	0	0	.381	4	1	0	0	0
28 Devin Fontenot	4.97	0-2	9	0	0	0/0	2	12.2	9	8	7	10	16	2	0	1	.205	0	3	0	1	1
43 Garrett Edwards	6.75	1-2	7	0	0	0/0	1	10.2	13	9	8	5	9	1	0	3	.283	4	1	1	0	0
9 Ty Floyd	8.44	0-1	5	0	0	0/0	0	5.1	8	5	5	4	8	1	0	1	.364	1	0	0	0	1
48 Will Hellmers	8.53	0-0	4	1	0	0/0	0	6.1	6	6	6	5	5	4	0	0	.273	1	3	0	0	0
0 Jaden Hill	9.95	0-2	3	3	0	0/0	0	12.2	16	15	14	8	10	3	0	3	.302	0	1	0	0	0
44 Blake Money	13.50	0-2	6	2	0	0/0	0	13.1	25	20	20	6	13	4	2	5	.397	1	0	1	1	0
49 Javen Coleman	18.00	0-0	1	0	0	0/0	0	3.0	6	6	6	3	3	0	0	1	.400	2	2	1	0	0
46 Alex Brady	18.00	0-0	2	0	0	0/0	0	1.0	2	2	2	0	1	1	0	1	.400	0	0	0	0	0
33 Michael Fowler	37.80	0-0	2	0	0	0/0	0	1.2	4	8	7	3	1	0	0	2	.400	0	1	0	0	0
Totals	6.03	7-14	21	21	1	0/0	3	182.0	202	135	122	74	162	36	8	25	.279	18	26	3	7	7
Opponents	4.33	14-7	21	21	0	3/3	8	183.0	174	97	88	63	205	25	2	23	.251	16	16	1	8	12

(SEC games only Sorted by Earned run avg)

PB - Team (3), Travinski 3, Opp (3). Pickoffs - Team (0), Opp (1). SBA/ATT - Milazzo (9-14), Labas (4-5), Travinski (5-5), Marceaux (1-4), Hill (4-4), George (3-3), Doughty, B. (3-3), Money (2-2), Edwards (1-2), Fontenot (1-1), Hasty (1-1).

2021 LSU BASEBALL Overall Statistics for LSU (as of May 04, 2021) (LSU IN LAST FIVE GAMES Sorted by Batting avg)

Record: 3-2 Home: 3-2 Away: 0-0 SEC: 1-2

Player	avg	gp-gs	ab	r	h	2b	3b	hr	rbi	tb	slg%	bb	hp	so	gdp	ob%	sf	sh	sb-att	ро	а	е	fld%
7 Giovanni DiGiacomo	.429	4-4	14	4	6	2	0	0	4	8	.571	0	1	3	0	.467	0	0	0-2	5	0	0	1.000
3 Dylan Crews	.389	5-5	18	4	7	1	0	1	4	11	.611	1	0	3	0	.421	0	0	0-0	6	1	0	1.000
4 Cade Doughty	.333	5-5	18	5	6	0	1	1	3	11	.611	0	0	0	0	.333	0	0	0-0	5	7	2	.857
18 Tre' Morgan	.316	5-5	19	4	6	2	0	0	0	8	.421	0	0	2	0	.316	0	0	1-2	36	6	0	1.000
24 Cade Beloso	.300	4-3	10	0	3	1	0	0	3	4	.400	2	0	2	0	.417	0	0	0-0	0	0	0	.000
6 Gavin Dugas	.286	4-4	14	2	4	2	0	0	2	6	.429	1	1	3	0	.375	0	0	0-0	6	0	0	1.000
2 Zach Arnold	.182	4-3	11	2	2	0	0	1	2	5	.455	0	0	2	0	.167	1	0	1-1	6	10	0	1.000
13 Jordan Thompson	.143	5-5	14	2	2	0	0	1	2	5	.357	2	0	6	1	.235	1	0	0-0	9	10	0	1.000
8 Matthew Beck	1.000	1-0	1	0	1	0	0	0	0	1	1.000	0	0	0	0	1.000	0	0	0-0	0	0	0	.000
5 Drew Bianco	.429	4-2	7	3	3	0	0	2	5	9	1.286	2	1	0	0	.600	0	1	1-1	5	3	0	1.000
45 Braden Doughty	.250	4-0	4	1	1	0	0	0	0	1	.250	2	0	1	0	.500	0	0	0-0	10	0	0	1.000
22 Mitchell Sanford	.250	3-0	4	1	1	0	0	0	0	1	.250	0	0	1	0	.250	0	0	0-0	3	0	0	1.000
20 Alex Milazzo	.222	5-5	9	1	2	0	1	0	1	4	.444	1	0	4	0	.300	0	1	0-0	33	3	0	1.000
10 Brody Drost	.222	4-3	9	1	2	0	0	1	1	5	.556	4	0	3	0	.462	0	0	0-0	1	0	0	1.000
16 Collier Cranford	.167	4-1	6	2	1	1	0	0	2	2	.333	1	0	2	0	.286	0	1	0-0	2	2	0	1.000
27 Jake Wyeth	.000	3-0	3	0	0	0	0	0	0	0	.000	0	0	3	0	.000	0	0	0-0	3	1	0	1.000
17 Will Safford	.000	2-0	2	0	0	0	0	0	0	0	.000	0	0	0	0	.000	0	0	0-0	1	0	0	1.000
Totals	.288	5	163	32	47	9	2	7	29	81	.497	16	3	35	1	.359	2	3	3-6	135	48	2	.989
Opponents	.238	5	168	30	40	7	2	2	30	57	.339	18	2	41	2	.314	3	0	2-6	126	43	5	.971

LOB - Team (29), Opp (26). DPs turned - Team (2), Opp (2). IBB - Team (0), Opp (1).

(LSU IN LAST FIVE GAMES Sorted by Earned run avg)

Diever							.	•	h	-		bb	امم	2b	3b	hr	h/av/a		h	h.	- f -	
Player	era	<u>w-l</u>	app	_	cg	sho	sv	ip	<u>h</u>	<u>r</u>	er		so		30	hr	b/avg		np 0	bk	sia	sha
52 Ma'Khail Hilliard	1.12	2-0	2	2	0	0/1	0	8.0	3	1	1	3	8	0	1	0	.125	0	0	0	1	0
11 Landon Marceaux	2.57	0-1	1	1	0	0/0	0	7.0	4	2	2	0	8	0	0	0	.160	0	0	0	0	0
43 Garrett Edwards	0.00	0-0	2	0	0	0/1	0	4.0	1	0	0	0	3	0	0	0	.083	0	0	0	0	0
9 Ty Floyd	0.00	0-0	2	0	0	0/1	0	2.1	0	0	0	0	2	0	0	0	.000	0	0	0	0	0
46 Alex Brady	0.00	0-0	2	0	0	0/0	0	1.2	0	0	0	0	1	0	0	0	.000	0	0	0	0	0
48 Will Hellmers	0.00	0-0	1	1	0	0/0	0	1.2	2	0	0	2	0	0	0	0	.286	0	0	0	0	0
49 Javen Coleman	0.00	1-0	1	0	0	0/0	0	1.1	0	0	0	0	3	0	0	0	.000	0	0	0	0	0
32 Aaron George	0.00	0-0	2	0	0	0/1	0	1.0	1	0	0	1	0	0	0	0	.250	0	0	0	0	0
38 Zachary Murray	0.00	0-0	1	0	0	0/0	0	0.2	0	0	0	1	0	0	0	0	.000	0	0	0	0	0
29 Theo Millas	3.00	0-0	2	0	0	0/1	0	3.0	2	1	1	1	2	1	0	0	.200	0	0	0	1	0
30 Trent Vietmeier	3.38	0-0	3	0	0	0/1	0	2.2	3	1	1	1	4	1	0	0	.273	0	0	0	0	0
47 Jacob Hasty	3.38	0-0	3	0	0	0/1	0	2.2	2	1	1	1	2	1	0	0	.200	2	0	0	0	0
33 Michael Fowler	18.00	0-0	3	0	0	0/1	0	3.0	4	6	6	3	3	1	0	1	.308	0	1	0	0	0
26 AJ Labas	20.25	0-1	1	1	0	0/0	0	4.0	10	9	9	1	3	3	1	0	.476	0	1	0	0	0
28 Devin Fontenot	27.00	0-0	1	0	0	0/0	0	1.0	3	3	3	1	1	0	0	0	.600	0	0	0	1	0
44 Blake Money	54.00	0-0	1	0	0	0/0	0	1.0	5	6	6	3	1	0	0	1	.625	0	0	1	0	0
Totals	6.00	3-2	5	5	0	1/1	0	45.0	40	30	30	18	41	7	2	2	.238	2	2	1	3	0
Opponents	6.21	2-3	5	5	0	1/1	1	42.0	47	32	29	16	35	9	2	7	.288	7	3	0	2	3

SBA/ATT - Milazzo (0-3), Doughty, B. (2-2), Marceaux (0-1), Labas (0-1), Wyeth (0-1), Edwards (0-1), Millas (1-1), Vietmeier (1-1), Hilliard (0-1).

#2 Zach Arnold - 34 games (All games)

Date Feb 20 Feb 21	Opponent AIR FORCE AIR FORCE	Pos *SS _SS	AB 5 2	R 2 0	н 2 1	RBI 2 2	2B 0	3B 0 0	HR 1 0	BB 0	SB 0	0	нвр 0 0	SAC 0	SF 0	GDP 0	к 0	РО 1 2	A 1	Е 0 0	Avg .400 .429
Feb 22 Feb 24 Feb 26	LOUISIANA TECH at UL Lafayette YOUNGSTOWN STAT	*SS *SS *SS	3 5 4	2 0 1	1	0 1 1	0	0000	0 0 1	1	0	0 0 0	0	0	0000	0	0	0 2 1	2	0	.400 .333 .316
Feb 27 Mar 03 Mar 03	YOUNGSTOWN STAT NICHOLLS SOUTHERN	*ss 2b *2b	4 2 4	0 1 3	1	0 0 2	0 0 0	000000000000000000000000000000000000000	0 0 1	0 0 1	0 0	0	0 0 0	000000000000000000000000000000000000000	0	0 0	0 1 0	2 0 0	1 0 3	1 0 0	.304 .320 .345
Mar 05 Mar 06	ORAL ROBERTS ORAL ROBERTS	*2b *2b/ss	4	021	03	1	0 1	0	0	0	0 0	0	0	0	0 0	0	2	3	5	0	.303 .351
Mar 07 Mar 09 Mar 10	ORAL ROBERTS TEXAS SOUTHERN at New Orleans	*2b/ss *2b *2b	4 4 4	0	0	0	0	0	0	0	0	0	0	0	0	1 0	1	0	4 0 2	0	.341 .311 .286
Mar 12 Mar 13 Mar 14	UT SAN ANTONIO UT SAN ANTONIO UT SAN ANTONIO	*2b *2b *2b	3 6 6	0 0 1	1 1 4	0 0 2	0 0 0	000000000000000000000000000000000000000	0 0 1	0 0 0	0 0 1	1 0 0	0 0 0	0 0 0	0 0 0	0 0 0	2 0 1	1 2 3	2 1 3	0 0 1	.288 .276 .312
Mar 16 Mar 19 Mar 27	SOUTHEASTERN LA. MISSISSIPPI STATE at Tennessee	*2b 2b *2b	305	1	0	0	0	0	0	1	0	0	0	0	0	0	2 0 3	302	4	0	.299 .299 .306
Mar 28 Mar 30	at Tennessee SOUTH ALABAMA	2b *2b	04	000	0	0	0	000	0	0	0	000	0	000	0	0	0	02	1	0	.306 .289
Apr 02 Apr 06 Apr 10	VANDERBILT MCNEESE STATE at Kentucky	ph *2b *2b	0 2 3	000000000000000000000000000000000000000	0	0 0 1	0 0 0	000000000000000000000000000000000000000	0	0	0	0	0 1 0	0 1 0	0	0	0 1 1	0 0 1	0 4 2	0 0 0	.289 .282 .272
Apr 11 Apr 15 Apr 17	at Kentucký SOUTH CAROLINA SOUTH CAROLINA-1	*2b *2b *2b	4 4 1	1 0 0	1 0 0	0 0 1	0 0 0	0 0 0	0 0 0	0 0 0	0 0 0	0 0 0	0 0 0	0 0 0	0 0 1	0 0 0	2 2 1	0 0 1	4 1 0	0 0 0	.271 .258 .256
Apr 17 Apr 20 Apr 23	SOUTH CAROLINA-2 UL-MONROE at Ole Miss	*2b 2b *dh	2 0	0	0 0 1	0	0	0	0	0	0	0 0 0	0	0 0 1	0	0	0	1	1	0 0 0	.250 .250 .250
Apr 27 Apr 30	GRAMBLING STATE ARKANSAS	*2b *2b	3	1	1	1	0	000	0	0	1	0 0	0	0	1	0	0	1	3	0	.253 .245
May 01 <u>May 03</u> Totals	ARKANSAS-1 SOUTHERN	*2b <u>ph/ss</u> 27gs	4 1 107	0 17	0 26	0 17	0 0 1	0	0	0 0 7	0 0 2	0 0 1	0 0 1	0 0 2	0 0 2	0 0 1	0 0 31	3 1 37	0 66	0 0 5	.245 .243 .243

On base pct. .291 • Slugging pct. .393

#24 Cade Beloso - 41 games (All games)

Date Feb 20	O pponent AIR FORCE	Pos *dh	АВ 3	R	H	RBI 0	2B 0	3B 0	HR 0	вв 2	SB 0	cs 0	HBP S/	AC 0	SF 0	GDP ()	K 0	PO 0	A 0	Е 0	Avg .333
Feb 20	AIR FORCE	*dh	2	1	Ó	ŏ	ŏ	ŏ	ŏ	1	ŏ	ŏ	1	ŏ	ŏ	Ő	Ő	Ő	ŏ	ŏ	.200
Feb 22	LOUISIANA TECH	*dh	2	2	1	Ň	ŏ	Ő	ŏ	1	0	ŏ	1	Ň	ŏ	0	0	Ő	ŏ	Ő	.250
Feb 24	at UL Lafayette	*dh	3	1	1	1	ŏ	Ő	ŏ	3	Ő	ŏ	0	ŏ	ŏ	Ő	1	Ő	ŏ	ŏ	.273
Feb 26	YOUNGSTOWN STAT	*dh	1	1	1	2	ŏ	Ő	1	0	Ő	ŏ	ŏ	ŏ	ŏ	Ő	1	Ő	ŏ	Ő	.267
Feb 27	YOUNGSTOWN STAT	*dh	2	6	6	1	ŏ	Ő	6	ŏ	Ő	ŏ	1	Ő	ŏ	Ő	Ó	Ő	ŏ	ŏ	.222
Feb 27	NICHOLLS	*dh	1	ň	1	2	1	Ő	Ő	3	Ő	ŏ	0	0	ŏ	0	ŏ	Ő	ŏ	Ő	.263
Mar 03	NICHOLLS	*dh		1	1	ň	1	ŏ	ň	ň	ŏ	ŏ	ŏ	Ŏ	ň	ň	ŏ	ŏ	ŏ	ŏ	.261
Mar 03	SOUTHERN	ph/1b	2	1	0	Ň	Ó	Ő	Ő	1	Ő	ŏ	ŏ	0	Ő	0	1	4	ŏ	ŏ	.240
Mar 05	ORAL ROBERTS	*dh	2	6	ŏ	1	ŏ	ň	ŏ	Ó	ŏ	ŏ	ŏ	Ŏ	1	1	0	ō	ŏ	ŏ	.214
Mar 06	ORAL ROBERTS	*dh	1	2	2	2	ŏ	ň	ŏ	ň	ň	ŏ	ŏ	ŏ	6	6	1	ŏ	ŏ	ŏ	.250
Mar 07	ORAL ROBERTS	*dh	7	0	Ō	6	ŏ	ň	ŏ	ň	ŏ	ŏ	ŏ	Ŏ	ŏ	ň	Ó	ŏ	ŏ	ŏ	.222
Mar 09	TEXAS SOUTHERN	*dh	4	ň	1	1	ŏ	ŏ	ň	1	ň	ŏ	ŏ	ŏ	ň	ň	1	ŏ	ŏ	ŏ	.231
Mar 10	at New Orleans	*dh	3	ň	2	2	1	ň	ŏ	1	ň	ŏ	ŏ	ŏ	1	ň	Ó	ŏ	ŏ	ŏ	.262
Mar 12	UT SAN ANTONIO	*dh	3	ŏ	0	Ó	Ó	ň	ŏ	1	ň	ŏ	ŏ	ŏ	0	ň	ŏ	ŏ	ŏ	ŏ	.244
Mar 13	UT SAN ANTONIO	*dh	4	ŏ	1	ŏ	ŏ	1	ň	1	ň	ŏ	ŏ	ŏ	ŏ	ŏ	ŏ	ŏ	ŏ	ŏ	.245
Mar 14	UT SAN ANTONIO	*dh	7	ŏ	1	ŏ	ŏ	0	ŏ	ó	ŏ	ŏ	ŏ	ŏ	ŏ	ŏ	ŏ	ŏ	ŏ	ŏ	.232
Mar 16	SOUTHEASTERN LA.	*dh	4	ŏ	1	ĭ	ŏ	ŏ	ŏ	ŏ	ŏ	ŏ	ŏ	ŏ	ŏ	ŏ	ŏ	ŏ	ŏ	ŏ	.233
Mar 19	MISSISSIPPI STATE	*dh	3	ŏ	1	Ó	ŏ	ŏ	ŏ	ŏ	ŏ	ŏ	ŏ	ŏ	ŏ	ŏ	ŏ	ŏ	ŏ	ŏ	.238
Mar 20	MISSISSIPPI STATE	*dh	ŭ	ŏ	Ó	ŏ	ŏ	ŏ	ŏ	ŏ	ŏ	ŏ	ŏ	ŏ	ŏ	ŏ	ŏ	ŏ	ŏ	ŏ	.224
Mar 26	at Tennessee	*dh	Ā	ŏ	1	ŏ	ŏ	ŏ	ŏ	ŏ	ŏ	ŏ	ŏ	ŏ	ŏ	ŏ	ŏ	ŏ	ŏ	ŏ	.225
Mar 27	at Tennessee	*dh	4	ŏ	Ó	ŏ	ŏ	ŏ	ŏ	ĭ	ŏ	ŏ	ĭ	ŏ	ŏ	ŏ	ĭ	ŏ	ŏ	ŏ	.213
Mar 28	at Tennessee	*dh	3	ĭ	ĭ	ĭ	ŏ	ŏ	ĭ	i	ŏ	ŏ	ò	ŏ	ŏ	ŏ	ò	ŏ	ŏ	ŏ	.218
Mar 30	SOUTH ALABAMA	*dh	ŭ	Ó	1	1	ĭ	ŏ	Ó	ò	ŏ	ŏ	ŏ	ŏ	ŏ	ŏ	Ĭ	ŏ	ŏ	ŏ	.220
Apr 01	VANDERBILT	*dh	3	ŏ	ò	Ò	Ò	ŏ	ŏ	ŏ	ŏ	ŏ	ŏ	ŏ	ŏ	ŏ	1	ŏ	ŏ	ŏ	.212
Apr 02	VANDERBILT	*dh	4	ŏ	ŏ	ŏ	ŏ	ŏ	ŏ	ŏ	ŏ	Ŏ	ŏ	ŏ	ŏ	ŏ	Ż	Ŏ	Ŏ	Ŏ	.202
Apr 03	VANDERBILT	ph	Ó	ŏ	ŏ	ŏ	ŏ	ŏ	ŏ	ŏ	ŏ	ŏ	ĭ	ŏ	ŏ	ŏ	ō	ŏ	ŏ	ŏ	.202
Apr 06	MCNEESE STATE	ph/1b	Ĩ	1	1	Ŏ	Õ	Õ	Õ	Ŏ	Õ	Ŏ	Ó	Õ	Õ	Õ	Ŏ	1	Ŏ	Õ	.211
Apr 09	at Kentucky	*dh	4	1	Ż	4	Ŏ	Ŏ	Ŏ	Õ	Ŏ	Ŏ	1	Ŏ	Ŏ	Ŏ	Ŏ	Ò	Ŏ	Ŏ	.223
Apr 10	at Kentucky	*dh	2	1	2	2	1	Ŏ	Ŏ	1	Ŏ	Ŏ	1	Ŏ	1	Ŏ	Ŏ	Ŏ	Ŏ	Ŏ	.240
Apr 11	at Kentucky	*dh	4	Ó	1	1	Ó	Õ	Õ	Ó	Ŏ	Õ	Ó	Õ	Ó	1	Ŏ	Õ	Õ	Õ	.240
Apr 15	SOUTH CÁROLINA	*dh	3	1	2	1	Õ	Ő	1	Õ	Ő	Õ	1	Õ	Õ	Ó	Ō	Õ	Õ	Õ	.252
Apr 17	SOUTH CAROLINA-1	*dh	3	Ó	1	Ó	Õ	Õ	Ó	Õ	Ō	Õ	Ó	Õ	Õ	Ō	1	Õ	Õ	Õ	.255
Apr 17	SOUTH CAROLINA-2	*dh	3	Ó	1	Ó	Ó	Ó	Ó	Ó	Ó	Ó	Ó	Ó	Ó	Ó	0	Ó	Ő	Ó	.257
Apr 20	UL-MONROE	*dh	3	Ó	1	Ó	1	Ó	Ó	Ó	Ó	Ó	Ó	Ó	Ó	Ó	1	Ó	Ó	Ó	.259
Apr 22	at Ole Miss	*dh	5	Ó	0	Ó	0	Ó	Ó	Ó	Ó	Ó	Ó	Ó	Ó	Ó	2	Ó	Ő	Ó	.248
Apr 24	at Ole Miss	*dh	4	0	0	0	0	0	0	0	0	0	0	0	0	0	1	0	0	0	.240
Apr 27	GRAMBLING STATE	*dh	2	0	1	1	1	0	0	2	0	0	0	0	0	0	0	0	0	0	.244
May 01	ARKANSAS-1	ph	1	0	0	0	0	Ó	Ó	0	Ó	Ó	Ó	Ó	Ó	Ó	1	Ó	Ó	Ó	.242
May 01	ARKANSAS-2	*ḋh	4	0	1	0	0	0	0	0	0	0	0	0	0	0	1	0	0	0	.242
<u>May 03</u>	SOUTHERN	*dh	3	0	1	2	0	0	0	0	0	0	0	0	0	0	0	0	0	0	.244
Totals		37gs	131	15	32	27	7	1	3	20	0	0	8	0	3	2	17	5	0	0	.244

On base pct. .370 • Slugging pct. .382

#5 Drew Bianco - 32 games (All games)

Date Feb 21 Feb 22 Feb 24 Feb 26 Feb 27 Mar 03 Mar 03 Mar 05 Mar 05 Mar 06 Mar 07 Mar 10 Mar 12 Mar 10 Mar 12 Mar 13 Mar 21 Mar 30 Apr 02 Apr 03 Apr 06 Apr 09 Apr 11 Apr 17 Apr 17 Apr 20 Apr 22 Apr 23 Apr 24 Apr 27 May 01 May 01 May 01 May 02	Opponent AIR FORCE LOUISIANA TECH at UL Lafayette YOUNGSTOWN STAT NICHOLLS SOUTHERN ORAL ROBERTS ORAL ROBERTS ORAL ROBERTS ORAL ROBERTS ORAL ROBERTS ORAL ROBERTS TEXAS SOUTHERN at New Orleans UT SAN ANTONIO UT SAN ANTONIO UT SAN ANTONIO UT SAN ANTONIO UT SAN ANTONIO MISSISSIPPI STATE at Tennessee SOUTH ALABAMA VANDERBILT VANDERBILT VANDERBILT MCNEESE STATE at Kentucky at Kentucky SOUTH CAROLINA-1 SOUTH CAROLINA-2 UL-MONROE at Ole Miss at Ole Miss at Ole Miss at Ole Miss ARKANSAS-1 ARKANSAS-1 ARKANSAS-1	Pos *ss/of pr/of of *ss *ss *ss *ss *ss *ss pr/of of of pr/of of 3b ph pr of 3b ph pr of 3b ph pr of 3b ph pr stab *2b *2b *2b *2b *2b *2b *2b *2b	AB 4100342433000105111010134440233	R01003000000000000000000000000000000000	H000020001100000200000000011110111	RBI 1 0 0 0 2 0 0 0 0 0 0 0 0 0 0 0 0 0 0 0	2B 0 0 0 0 0 0 0 0 0 0 0 0 0 0 0 0 0 0 0	3B 0 0 0 0 0 0 0 0 0 0 0 0 0 0 0 0 0 0 0	HR 0000200000000000000000000000000000000	BB 0 0 0 2 0 1 0 0 0 0 0 0 0 0 0 0 0 0 0 0	SB 0001100000000000000000000000000000000	CS 000000000000000000000000000000000000	HBP 0 0 0 0 0 0 0 0 0 0 0 0 0 0 0 0 0 0 0	SAC 0 0 0 0 0 0 0 0 0 0 0 0 0 0 0 0 0 0 0	SF 000000000000000000000000000000000000	GDP 000000000000000000000000000000000000	K 21000211210001020101010101210000	PO1011402000111003000000000000000000000000	A 00001111424000100000000000002420102	E 0 0 0 0 0 0 0 0 0 0 0 0 0 0 0 0 0 0 0	Avg 000 000 250 167 143 111 143 167 167 167 167 167 167 167 167 167 167
May 01 May 01 May 03 Totals	ARKANSAS-1 ARKANSAS-2 SOUTHERN		2 3 2 57	0 2 9	1 1 13	2 1 2 14	0	00000	0 1 4	0 0 2 8	0 1 0 2	0 0 2	0 0 2	0 1 0 1	00000	0 0 0	0 0 21	0 3 2 24	0 2 25	0 0 0	.212 .218 .228 .228

On base pct. .343 • Slugging pct. .439

#46 Alex Brady - 11 appearances (All games)

Date	Opponent	GS	IP	Н	R	ER	BB	SO	2B	3B	HR	WP	BK	HBP	IBB	Score	W-L	Sv	ERA	NP
Feb 20	AÍŘ FORCE		1.0	0	1	1	1	1	0	0	0	1	0	0	0	6-1	0-0	0	9.00	23
Feb 24	at UL Lafayette		1.1	2	1	1	2	1	0	0	0	0	0	0	0	11-2	0-0	0	7.71	32
Feb 27	YOUNGSTOWN STAT		1.0	0	0	0	0	2	0	0	0	0	0	0	0	5-3	1-0	0	5.40	15
Mar 10	at New Orleans		1.0	1	0	0	0	1	1	0	0	0	0	0	0	5-0	1-0	0	4.15	13
Mar 13	UT SAN ANTONIO		0.0	2	2	2	0	0	0	0	0	0	0	0	0	10-9	1-0	0	8.31	4
Mar 14	UT SAN ANTONIO		0.1	0	0	0	0	1	0	0	0	0	0	0	0	13-12	1-0	0	7.71	6
Mar 30	SOUTH ALABAMA		1.0	0	0	0	1	1	0	0	0	0	0	0	0	11-1	1-0	0	6.35	18
Apr 02	VANDERBILT		0.0	2	2	2	0	0	1	0	1	0	0	0	0	2-11	1-0	0	9.53	10
Apr 20	UL-MONROE		0.2	0	0	0	0	0	0	0	0	0	0	0	0	5-0	1-0	0	8.53	9
Apr 30	ARKANSAS		1.0	0	0	0	0	1	0	0	0	0	0	0	0	0-7	1-0	0	7.36	12
May 03	SOUTHERN		0.2	0	0	0	0	0	0	0	0	0	0	0	0	10-2	1-0	0	6.75	5
Totals		0	8.0	7	6	6	4	8	2	0	1	1	0	0	0	78-48	1-0	0	6.75	-

#49 Javen Coleman - 8 appearances (All games)

Date Feb 22	Opponent LOUISIANA TECH	GS	IР 3.2	н 1	R 1	er 1	вв 1	so 7	2B 0	3B 0	HR 1	WР 2	вк 0	hbp 0	IBB 0	Score 16-7	w-L 1-0	Sv 0	ERA 2.45	NP 51
Mar 03	NICHOLLS	*	1.2	2	2	2	3	2	1	0	0	0	0	0	0	5-4	1-0	0	5.06	30
Mar 06	ORAL ROBERTS		1.0	0	0	0	0	2	0	0	0	0	0	0	0	12-0	1-0	0	4.26	17
Mar 09	TEXAS SOUTHERN	*	1.0	2	1	1	2	1	0	0	0	0	0	0	0	10-4	1-0	0	4.91	33
Mar 14	UT SAN ANTONIO		2.0	5	4	4	1	1	0	0	1	2	0	1	0	13-12	1-0	0	7.71	48
Apr 20	UL-MONROE		1.0	1	0	0	0	2	0	0	0	0	0	0	0	5-0	1-0	0	6.97	13
Apr 24	at Ole Miss		3.0	6	6	6	3	3	0	0	1	2	1	2	0	9-10	1-0	0	9.45	73
May 03	SOUTHERN		1.1	0	0	0	0	3	0	0	0	0	0	0	0	10-2	2-0	0	8.59	18
Totals		2	14.2	17	14	14	10	21	1	0	3	6	1	3	0	80-39	2-0	0	8.59	-

#16 Collier Cranford - 28 games (All games)

Date Feb 22 Feb 24 Feb 27 Mar 03 Mar 03 Mar 05 Mar 05 Mar 06 Mar 10 Mar 14 Mar 19 Mar 20 Mar 21 Mar 20 Mar 21 Mar 20 Mar 21 Mar 20 Mar 20 Mar 20 Mar 20 Mar 20 Mar 20 Mar 01 Apr 02 Apr 03 Apr 00 Apr 10 Apr 20 Apr 20 May 01 May 01	Opponent LOUISIANA TECH at UL Lafayette NICHOLLS SOUTHERN ORAL ROBERTS ORAL ROBERTS ORAL ROBERTS ORAL ROBERTS at New Orleans UT SAN ANTONIO MISSISSIPPI STATE MISSISSIPPI STATE MISSISSIPPI STATE MISSISSIPPI STATE at Tennessee at Kentucky UL-MONROE GRAMBLING STATE ARKANSAS-1 ARKANSAS-2	Pos ss 3b 3b pr ph/ss ph 2b 3b 2b pr/2b *2b *2b *2b *2b *2b *2b *2b *2b *2b *	AB 002021100022420213330410122	R 0 0 0 0 0 0 0 0 0 0 0 0 0 0 0 0 0 0 0	H0000100000110000100000010	RBI 0 1 0 1 0 0 0 0 0 0 0 0 0 0 0 0 0 0 0	2B 0 0 0 0 0 0 0 0 0 0 0 0 0 0 0 0 0 0 0	3B 0 0 0 0 0 0 0 0 0 0 0 0 0 0 0 0 0 0 0	HR 0000000000000000000000000000000000	BB 00000000000000000000000000000000000	SB 000000000000000000000000000000000000	CS 000000000000000000000000000000000000	HBP 0 0 0 0 0 0 0 0 0 0 0 0 0 0 0 0 0 0 0	SAC 0 0 0 0 0 0 0 0 0 0 0 0 0 0 0 0 0 0 0	SF 000000000000000000000000000000000000	GDP 0 0 0 0 0 0 0 0 0 0 0 0 0 0 0 0 0 0 0	K 001001000011110011100002	PO 0 0 0 0 0 0 0 0 0 0 0 0 0 0 0 0 0 0 0	A 002010000674203054713300002	E 0 0 0 0 0 0 0 0 0 0 0 0 0 0 0 0 0 0 0	Avg .000 .000 .250 .200 .167 .167 .167 .125 .100 .143 .188 .188 .188 .136 .143 .143 .125 .121 .121 .121 .121 .121 .121 .121 .123 .121 .121 .121 .125 .121 .121 .121 .121 .121 .125 .121 .125 .121 .125 .121 .125 .121 .125 .121 .125 .121 .125 .121 .125 .121 .121 .125 .121 .121 .125 .121
May 01	ARKANSAS-1	ph/3b	2 2 1 39	0 1 1 0 7	0 1 0 0 5	0 2 0 0 4	0 1 0 0	0 0 0 0	000000000000000000000000000000000000000	0 1 0 4	0 0 0 0	0 0 0 0	0 0 0 1	0 1 0 2	0 0 0	0 0 0 1	0 2 0 13	0 2 0 17	0 2 0 50	0 0 0 2	.139

On base pct. .227 • Slugging pct. .154

#3 Dylan Crews - 44 games (All games)

Date Feb 20 Feb 21	Opponent AIR FORCE AIR FORCE	Pos *of *of	АВ 4 4	R 0 1	н 2 2	RBI 0	2B 0	3B 0 0	н 0	BB 1	SB 0 0	cs 0 0	HBP SAC 0 0 0 0	SF 0 0	GDP 0	к 0 0	РО 0 3	A 0 0	Е 0 0	Avg .500 .500
Feb 22	LOUISIANA TECH	*of	4	1	3	2	0	0	1	2	0	0	0 0	0	0	0	1	0	0	.583
Feb 24 Feb 26	at UL Lafayette YOUNGSTOWN STAT	*of *of	6	2	1	0	0	0	0	0	0	0	0 0	0	0	2 2	0	0	0	.444 .429
Feb 27	YOUNGSTOWN STAT	*of	4	2	1	Ő	1	ŏ	Ő	Ó	Ő	ŏ	1 0	Ő	Ő	1	3	ŏ	ŏ	.400
Feb 27	NICHOLLS	*of	3	2	ż	Ĭ	ò	ŏ	Ĭ	Ĭ	ŏ	ŏ	οŏ	ŏ	ŏ	1	ŏ	ŏ	ŏ	.429
Mar 03	NICHOLLS	*of	4	1	2	1	Õ	Õ	1	1	Ő	Ő	Õ Õ	Õ	Ő	Ó	Õ	1	Õ	.438
Mar 03	SOUTHERN	*of	3	3	2	1	1	0	1	1	2	0	0 0	0	0	0	2	0	0	.457
Mar 05	ORAL ROBERTS	*of	4	2	1	Q	0	0	0	Q	0	0	0 0	Q	0	1	Q	Q	0	.436
Mar 06	ORAL ROBERTS	*of	3	1	1	0	0	0	0	1	0	0	0 0	0	0	0	1	1	0	.429
Mar 07	ORAL ROBERTS	*of	4	0	0	0	0	0	0	1	1	0	0 0	0	0	1	2 2	0	0	.391
Mar 09 Mar 10	TEXAS SOUTHERN at New Orleans	*of *of	5	2	2	0	0	0	0	2	0	0	0 0	0	0	0	Ő	0	0	.388 .389
Mar 12	UT SAN ANTONIO	*of	3	Ó	2	Ő	ŏ	ŏ	Ő	1	1	ŏ	0 0	Ő	ŏ	ŏ	3	ŏ	ŏ	.404
Mar 12	UT SAN ANTONIO	*of	4	2	1	ĭ	ĭ	ŏ	ŏ	1	Ó	1	1 Ŭ	ŏ	ŏ	ŏ	7	ŏ	ĭ	.393
Mar 14	UT SAN ANTONIO	*of	5	2	ż	ż	Ò	Ŏ	Ĭ	ż	ŏ	Ò	Ó Ő	ŏ	ŏ	ŏ	4	ŏ	Ò	.409
Mar 16	SOUTHEASTERN LA.	*of	3	1	1	0	1	Ó	0	2	Ó	Ó	0 0	0	Ó	1	2	0	0	.406
Mar 19	MISSISSIPPI STATE	*of	4	0	1	0	0	0	0	0	0	0	0 0	0	0	1	2	0	0	.397
Mar 20	MISSISSIPPI STATE	*of	4	0	2	0	0	0	0	0	0	0	0 0	0	0	1	0	0	0	.403
Mar 21	MISSISSIPPI STATE	*of	4	1	0	0	0	0	0	0	0	0	0 0	0	0	1	3	0	0	.383
Mar 26	at Tennessee	*of *of	4	0	2	0	0	0	0	0	0	0	0 0	0	0	3	1	0 0	0	.376 .374
Mar 27 Mar 28	at Tennessee at Tennessee	*of	0	2	2		0	0	0	0	2	0	0 0	0	1	0	2	0	0	.374
Mar 30	SOUTH ALABAMA	*of	5	2	2	4	ŏ	ŏ	1	Ő	0	ŏ	0 0	Ő	Ó	ŏ	2 4	ŏ	Ő	.380
Apr 01	VANDERBILT	*of	3	ō	1	1	ŏ	ŏ	Ó	ŏ	ŏ	ŏ	0 0	ŏ	ŏ	ŏ	2	ŏ	ŏ	.379
Apr 02	VANDERBILT	*of	ž	ŏ	Ò	Ò	ŏ	Ŏ	ŏ	Ĭ	ŏ	ŏ	ŏŏ	ŏ	ŏ	Ž	3	ŏ	ŏ	.371
Apr 03	VANDERBILT	*of	4	0	1	0	1	Ó	Ó	1	Ó	Ó	0 0	0	1	1	1	0	0	.367
Apr 06	MCNEESE STATE	*of	3	0	1	2	0	0	Q	1	Q	1	0 0	0	0	0	1	0	0	.366
Apr 09	at Kentucky	*of	4	2	1	1	0	0	1	1	1	0	0 0	0	0	0	2	0	0	.362
Apr 10	at Kentucky	*of	4	0	0	0	0	0	0	1	1	0	0 0	0	0	2	1	0	0	.350
Apr 11	at Kentucký SOUTH CAROLINA	*of *of	3	1	1	1	0	0	0	1	1	0	0 0	0	0	0	3	0	0	.350 .349
Apr 15 Apr 17	SOUTH CAROLINA	*of	3		Ó		Ö	Ő	Ő	1	0	0	0 0	Ő	0	1	6	Ő	Ő	.349
Apr 17	SOUTH CAROLINA-1	*of	2	Ő	2	Ő	ŏ	ŏ	Ő	1	ŏ	ŏ	0 0	Ő	ŏ	Ó	Ő	ŏ	Ő	.351
Apr 20	UL-MONROE	*of	4	ĭ	1	ŏ	ĭ	ŏ	ŏ	Ó	ŏ	ŏ	Õ Õ	ŏ	ŏ	ŏ	4	ĭ	ŏ	.348
Apr 22	at Ole Miss	*of	4	Ż	Ż	Ž	Ò	Ŏ	Ĭ	1	Ĭ	Ŏ	ÕÕ	Ŏ	Ŏ	Ŏ	1	Ò	Ŏ	.353
Apr 23	at Ole Miss	*of	4	1	2	0	0	Ó	0	1	0	Ó	0 0	0	Ó	0	1	0	0	.357
Apr 24	at Ole Miss	*of	5	1	2	1	1	0	0	0	0	0	0 0	0	0	1	2	0	0	.358
Apr 27	GRAMBLING STATE	*of	4	1	2	1	0	0	0	0	0	0	0 0	0	0	0	1	0	0	.362
Apr 30	ARKANSAS	*of	4	0	0	0	0	0	0	0	0	0	0 0	0	0	2	0	0	0	.353
May 01 May 01	ARKANSAS-1 ARKANSAS-2	*of *of	2		2	0	0	0	0	0	0	0	0 0	0	0	0	2 2	0	0	.354 .358
May 01 May 03	SOUTHERN	*of	4	2	2	2	1	Ő	1	ŏ	0	0	0 0	0	0	0	1	1	0	.361
Totals		44gs	166	42	60	26	11	<u> </u>	11	30	11	2	2 0	0	2	27	79	4	2	.361
101010		1.90		12	00	20	• •	v		00	•••	-	2 0	0	-	21		•	-	.001

On base pct. .465 • Slugging pct. .627

#7 Giovanni DiGiacomo - 19 games (All games)

Mar 16SOUTHEASTERN LA.ofMar 20MISSISSIPPI STATE*ofMar 21MISSISSIPPI STATE*ofApr 06MCNEESE STATE*ofApr 09at Kentucky*ofApr 10at Kentucky*ofApr 10at Kentucky*ofApr 15SOUTH CAROLINA*ofApr 17SOUTH CAROLINA-1*ofApr 17SOUTH CAROLINA-2*ofApr 20UL-MONROE*ofApr 22at Ole Miss*ofApr 23at Ole Miss*ofApr 24at Ole Miss*ofApr 27GRAMBLING STATE*ofApr 30ARKANSAS*ofMay 01ARKANSAS-1*of	035542244354350	003100021111021	0013100032121041	02000000112020		000000000000000000000000000000000000000	000000000000000000000000000000000000000	000001000100000	000000000000000000000000000000000000000			0010000000100000			1000222110211200	4021200112351023			.200 .200 .231 .333 .304 .259 .241 .226 .286 .308 .310 .319 .314 .296 .334
May 01 ARKANSAS-1 *of May 03 SOUTHERN *of Totals 18gs	5 2 61	2 1 14	4 1 21	2 0 9	1 0 4	0 0 1	0000	0 0 3	0 0 5	1 1 2	0 1 2	0 0 2	00000	0 0 1	0 0 16	2 2 29	0000	0000	

On base pct. .394 • Slugging pct. .443

#45 Braden Doughty - 20 games (All games)

Date Feb 20 Feb 22 Feb 24 Feb 27 Mar 03 Mar 05 Mar 05 Mar 06 Mar 07 Mar 09 Mar 30 Apr 01 Apr 01 Apr 06 Apr 09 Apr 11 Apr 22 Apr 27 Apr 27 Apr 30 May 01 <u>May 03</u>	Opponent AIR FORCE LOUISIANA TECH at UL Lafayette NICHOLLS SOUTHERN ORAL ROBERTS ORAL ROBERTS ORAL ROBERTS ORAL ROBERTS TEXAS SOUTHERN SOUTH ALABAMA VANDERBILT MCNEESE STATE at Kentucky at Kentucky at Kentucky SOUTH CAROLINA-2 at Ole Miss GRAMBLING STATE ARKANSAS ARKANSAS-1 SOUTHERN	Pos c c ph/c ph/c c c/1b 2b c c c c/2b c c c/2b c ph/c ph/c ph/c ph/c c ph/c b/c c ph/c b/c c c c/1b c c c c c c c c c c c c c c c c c c c	AB 0 0 2 2 0 1 0 0 0 1 0 0 1 0 1 1 1	R 0 0 0 0 0 0 0 0 0 0 0 0 0 0 0 0 0 0 0	H0000100000100000100000100000000000000	RBI 0 0 0 0 0 0 0 0 0 0 0 0 0 0 0 0 0 0 0	2B 0 0 0 0 0 0 0 0 0 0 0 0 0 0 0 0 0 0 0	3B 0 0 0 0 0 0 0 0 0 0 0 0 0 0 0 0 0 0 0	HR 000000000000000000000000000000000000	BB 0 0 0 0 0 0 0 0 0 0 0 0 0 0 0 0 0 0	SB 000000000000000000000000000000000000	CS 00 00 00 00 00 00 00 00 00 00 00 00 00	HBP 0 0 0 0 0 0 0 0 0 0 0 0 0 0 0 0 0 0 0	SAC 0 0 0 0 0 0 0 0 0 0 0 0 0 0 0 0 0 0 0	SF 0 0 0 0 0 0 0 0 0 0 0 0 0 0 0 0 0 0 0	GDP 0 0 0 0 0 0 0 0 0 0 0 0 0 0 0 0 0 0 0	K0000100110000000111000001	PO20135020011211026121	A 0 0 0 0 0 0 0 0 0 0 0 0 0 0 0 0 0 0 0	E 0 0 0 0 0 0 0 0 0 0 0 0 0 0 0 0 0 0 0	Avg .000 .000 .250 .250 .200 .200 .200 .200
Totals	SOUTHERN	0gs	13	2	3	2	0	0	0	3	0	0	0	0	0	0	5	31	1	1	.231

On base pct. .375 • Slugging pct. .231

#4 Cade Doughty - 39 games (All games)

Date Feb 20 Feb 21	Opponent AIR FORCE AIR FORCE	Pos *2b *2b	AB 2 5	R 1	н 0 0	RBI 1 0	2B 0	3B 0	HR 0	вв 1 0	SB 0	cs 0 0	нвр 1 0	SAC 0	SF 1	GDP 0 0	к 0 0	РО 1 3	A 1 3	Е 0 0	Avg .000 .000
Feb 22	LOUISIANA TECH	*2b	5	0	1	2	0	0	0	0	0	0	0	0	1	1	1	1	3 2	0	.083
Feb 24	at UL Lafayette	*2b	6	1	3	2	1	0	Q	0	0	0	0	0	0	0	2	3	3	0	.222
Feb 26	YOUNGSTOWN STAT	*2b	4	1	1	2	0	Q	1	Q	0	0	0	0	0	0	0	1	4	0	.227
Feb 27	YOUNGSTOWN STAT	*2b	5	1	3	3 0	1	0	1	Ŭ	0	0	0	0	0	2	0	0	3	0	.296
Feb 27		*2b *3b	1	0	1	0	0	1	0	0	0	0	0	0	0	0	0	0	2	0	.321
Mar 09 Mar 10	TEXAS SOUTHERN at New Orleans	*3b	4	0	2	0	0	0	0	2	0	0	0	0	0	0	0	0	0	0	.344 .314
Mar 12	UT SAN ANTONIO	*3b	4	2	1	1	ŏ	Ő	1	0	Ő	ŏ	ŏ	ŏ	Ő	ő	1	1	1	Ő	.308
Mar 13	UT SAN ANTONIO	*3b	6	2	2	6	ŏ	ŏ	2	ŏ	ŏ	ŏ	ŏ	ŏ	ŏ	ŏ	2	1	2	1	.311
Mar 14	UT SAN ANTONIO	*3b	ŭ 4	1	2	ž	ŏ	ŏ	1	3	ŏ	ŏ	ŏ	ŏ	ŏ	ŏ	Ō	Ó	1	1	.327
Mar 16	SOUTHEASTERN LA.	*3Ď	4	1	2	3	Ŏ	ŏ		Ĭ	ŏ	ŏ	Ŏ	ŏ	ŏ	ŏ	Ĭ	ŏ	4	1	.340
Mar 19	MISSISSIPPI STATE	*3b	3	1	1	Õ	Õ	Ő	Ó	1	Ő	Ő	Õ	Ő	Ő	Õ	1	1	2	Ó	.339
Mar 20	MISSISSIPPI STATE	*3b	4	0	1	Ó	Ó	Ó	Ó	0	Ó	Ó	Ó	Ó	Ó	Ó	2	1	2	Ó	.333
Mar 21	MISSISSIPPI STATE	*3b	2	1	0	0	0	0	0	2	0	0	0	0	0	0	2	0	2	0	.323
Mar 26	at Tennessee	*3b	3	0	1	0	0	0	0	0	0	0	1	0	0	0	0	0	2	0	.323
Mar 27	at Tennessee	*3b	5	1	2	1	0	0	0	1	0	0	0	0	0	0	2	0	1	0	.329
Mar 28	at Tennessee	*3b	4	0	1	0	0	0	0	0	0	0	0	0	0	0	2	0	2	0	.324
Mar 30	SOUTH ALABAMA	*3b	4	1	2	3	1	0 0	0	0	0	0	0	0	0	0	0	0	1	0	.333
Apr 01	VANDERBILT	*3b	3	0	0	0	0	0	0	Ŭ	0	0	0	0	0	U U	0	0	1	0	.321
Apr 02	VANDERBILT VANDERBILT	*3b *3b	4	1	0	1	0	0	0	0	0	0	0	0	0	0	2	0	0	0	.318
Apr 03 Apr 06	MCNEESE STATE	*3b	4	1	1	1	2	0	0	0	0	0	0	0	0	0	0	0	0	0	.303 .330
Apr 00 Apr 09	at Kentucky	*3b	5	2	2	0	0	Ő	0	ő	0	Ő	0	0	Ő	ŏ	Ő	0	1	Ő	.333
Apr 10	at Kentucky	*3b	5	2	2	1	ŏ	ŏ	ŏ	ŏ	ŏ	ŏ	ŏ	ŏ	ŏ	ŏ	1	2	1	ŏ	.337
Apr 11	at Kentucky	*3b	3	ō	ō	Ó	ŏ	ŏ	ŏ	ĭ	ŏ	ŏ	ŏ	ŏ	ŏ	ŏ	1	1	2	ŏ	.327
Apr 15	SOUTH CAROLINA	*3b	3	ŏ	Ĭ	Ĭ	ŏ	ŏ	ŏ	Ö	ŏ	ŏ	ŏ	ŏ	Ĭ	ŏ	Ó	1	2	Ĭ	.327
Apr 17	SOUTH CAROLINA-1	*3Ď	Ž	Ŏ	1	1	1	Ŏ	Ŏ	Ĭ.	Ĭ	Ŏ	Ŏ	Ŏ	Ò	Ĭ.	Ŏ	Ò	2	Ó	.330
Apr 17	SOUTH CAROLINA-2	*3b	3	0	0	0	0	Ó	0	0	0	Ó	Ó	0	Ó	0	1	0	4	Ó	.322
Apr 20	UL-MONROE	*3b	4	0	1	1	0	0	0	0	0	0	0	0	0	0	0	0	2	0	.319
Apr 22	at Ole Miss	*3b	5	1	0	0	0	0	0	0	0	0	0	0	0	0	0	0	2	1	.306
Apr 23	at Ole Miss	*3b	5	1	2 2	Q	1	0	0	0	0	0	0	0	Q	0	2	2	4	0	.310
Apr 24	at Ole Miss	*3b	4	1	1	1	0	0	0	0	0	0	0	0	1	0	1	1	0	0	.308
Apr 27	GRAMBLING STATE	*3b	4	1	1	0	0	0	0	0	0	0	0	0	0	0	0	1	1	0	.307
Apr 30	ARKANSAS	*3b	3	0		0	0	0	0	0	0	0	0	0	0	0	0	0		2	.307
May 01	ARKANSAS-1	*3b *3b	3	0	2	3	0	0	1	0	0	0	0	0	0	0	0	2	2	0	.308
May 01 May 03	ARKANSAS-2 SOUTHERN	*3b	4	2	2	0	0	1	0	0	0	0	0	0	0	0	0	2	1	0	.313 . <u>311</u>
Totals	JUUTHERIN	39gs	151	30	47	42	7	2	10	14	1	0	2	0	5	4	27	27	69	7	.311
10(013		0093	101	00	-11	74	1	2	10	14	1	0	2	0	5	-	21	21	03	1	.011

On base pct. .366 • Slugging pct. .583

#10 Brody Drost - 31 games (All games)

Date Feb 22 Feb 24 Feb 26 Feb 27 Feb 27 Mar 03 Mar 05 Mar 05 Mar 05 Mar 07 Mar 09 Mar 10 Mar 12 Mar 12 Mar 12 Mar 12 Mar 12 Mar 21 Mar 26 Mar 27 Mar 28 Mar 30 Apr 01 Apr 02 Apr 03 Apr 06 Apr 09 Apr 24 Apr 27 Apr 30 May 01 May 03	Opponent LOUISIANA TECH at UL Lafayette YOUNGSTOWN STAT YOUNGSTOWN STAT NICHOLLS SOUTHERN ORAL ROBERTS ORAL ROBERTS ORAL ROBERTS ORAL ROBERTS ORAL ROBERTS ORAL ROBERTS TEXAS SOUTHERN at New Orleans UT SAN ANTONIO UT SAN ANTONIO MISSISSIPPI STATE at Tennessee at Tennessee at Tennessee at Tennessee SOUTH ALABAMA VANDERBILT VANDERBILT VANDERBILT VANDERBILT MCNEESE STATE at Kentucky UL-MONROE at Ole Miss GRAMBLING STATE ARKANSAS-1 SOUTHERN	Pos ph ph *of *of *of *of *of *of *of *of *of *of	AB 114533244243313111113331111333300	R11002101100000010000000000000000000000	H111032000110000000000000000120000	RBI 0 2 0 0 1 2 0 0 0 0 0 0 0 0 0 0 0 0 0 0	2B 0 0 1 1 0 0 0 0 0 0 0 0 0 0 0 0 0 0 0	3B 000000000000000000000000000000000000	HR 0 10000000000000000000000000000000000	BB 0 0 0 0 0 0 0 0 0 0 0 0 0 0 0 0 0 0	SB 000000000000000000000000000000000000		нвр 0 0 0 0 0 0 0 0 0 0 0 0 0 0 0 0 0 0 0	SAC 0 0 0 0 0 0 0 0 0 0 0 0 0 0 0 0 0 0 0	SF 000000000000000000000000000000000000	GDP 0 0 0 0 0 0 0 0 0 0 0 0 0 0 0 0 0 0 0	K000210301202220200111000000210	PO 0011010323550000001020000010000010000000000			Avg 1.000 1.000 .500 .533 .429 .500 .533 .444 .400 .375 .357 .333 .294 .270 .275 .268 .273 .267 .261 .255 .250 .245 .240 .245 .232 .228 .224 .237 .258 .246 .235 .258 .246 .235 .246 .235 .246 .235 .246 .235 .246 .235 .246 .235 .246 .235 .246 .245 .246 .235 .246
Totals	OCOTILEIN	17gs	68	12	16	11	3	Ö	4	11	1	Ő	1	Ö	1	2	22	20	Ö	Ő	.235

On base pct. .346 • Slugging pct. .456

#6 Gavin Dugas - 43 games (All games)

Date Feb 20 Feb 21	Opponent AIR FORCE	Pos *Of *Of	АВ 2 3	R 1	н 0	RBI 0	2B 0	3B 0	HR 0 0	вв 2 0	SB 0	0	HBP 3 1 0	sac 0	SF 0	GDP 0 0	к 2 2	РО 4	A 0	Е 0 0	Avg .000
Feb 21	AIR FORCE LOUISIANA TECH	*of	5	3	0 2	0	0	0	1	Ő	Ő	0	Ő	0	Ő	Ő	0	1	Ő	Ő	.000 .200
Feb 24	at UL Lafavette	*of	5	Ž	3	Ŏ	Ŏ	Ŏ	Ó	Ŏ	Ŏ	Õ	Ŏ	Ŏ	Ŏ	Ŏ	Ž	Ó	Õ	Ő	.333
Feb 26	YOUNGSTOWN STAT	*of	4	1	3	1	1	0	1	0	0	0	0	0	0	0	1	3	0	0	.421
Feb 27 Feb 27	YOUNGSTOWN STAT NICHOLLS	*of *of	4	0	0	0	0	0	0	0	0	0	0	0	0	0	1	2	0 0	0 0	.348 .308
Mar 03	NICHOLLS	*of	4	ŏ	1	1	1	ŏ	Ő	Ő	Ő	Ő	Ő	ŏ	ŏ	Ó	1	3	ŏ	Ő	.300
Mar 03	SOUTHERN	*of	Ż	ľ	1	1	Ò	Ŏ	Ŏ	1	Ŏ	Ŏ	Ŏ	Ó	Ŏ	ŏ	1	Ĭ	Ŏ	Ŏ	.312
Mar 05	ORAL ROBERTS	*of	4	0	2	1	Q	0	0	0	1	Q	Q	0	0	0	1	2	0	0	.333
Mar 06	ORAL ROBERTS	*of *of	3	2	2	3	1	0	0	0	0	1	1	0	0	0	0	2	0	0 0	.359 .366
Mar 07 Mar 09	ORAL ROBERTS TEXAS SOUTHERN	*of	25	1	1	1	1	0	0	0	0	0	0	0	0	0	1	1	0	0	.300
Mar 10	at New Orleans	*of	5	Ó	Ó	Ó	Ó	ŏ	ŏ	ŏ	ŏ	ŏ	ŏ	ŏ	ŏ	ŏ	2	1	ŏ	ŏ	.314
Mar 12	UT SAN ANTONIO	*of	4	Õ	Ó	2	Õ	Õ	Ō	Õ	Õ	1	Ō	Ō	Ő	Ō	Ō	2	Õ	Ō	.291
Mar 13	UT SAN ANTONIO	*of	5	1	2	2	0	0	1	1	0	0	0	0	0	0	0	1	0	0	.300
Mar 14 Mar 16	UT SAN ANTONIO SOUTHEASTERN LA.	*of *of	6	3	3	1	2 0	0	0	0	0	0	0	0	0	0	1	1	1	0 0	.318 .324
Mar 19	MISSISSIPPI STATE	*of	4	0	1	1	1	0	0	0	Ő	Ő	Ő	Ő	Ő	Ő	0	0	1	0	.324
Mar 20	MISSISSIPPI STATE	*of	4	ŏ	Ó	Ó	Ó	ŏ	Ŏ	ŏ	ŏ	ŏ	ŏ	ŏ	ŏ	Ĭ	Ĭ	Ž	Ó	ŏ	.303
Mar 21	MISSISSIPPI STATE	*of	4	1	1	2	0	0	1	Q	0	0	0	0	0	0	1	2	0	0	.300
Mar 26	at Tennessee	*of	3	1	1	1	0	0	1	1	0	0	0	0	0	0	1	0	0	0	.301
Mar 27 Mar 28	at Tennessee at Tennessee	*of *of	6	1	2	3 0	0	0	0	0	0	0	0	0	0	0	1	2 0	0	0	.303 .301
Mar 30	SOUTH ALABAMA	*of	2	1	1	2	Ó	Ő	Ő	1	ŏ	ŏ	1	ŏ	Ő	ŏ	Ö	3	ŏ	ŏ	.305
Apr 01	VANDERBILT	*of	3	Ó	Ó	ō	Ŏ	Ŏ	Ŏ	Ó	Ŏ	Ŏ	Ó	Ŏ	Ŏ	Ŏ	1	Ĩ	Ŏ	Ŏ	.296
Apr 02	VANDERBILT	*of	3	0	Q	0	0	0	Q	1	0	0	Q	0	Q	0	1	1	0	0	.287
Apr 03	VANDERBILT MCNEESE STATE	*of *of	3	2	1	2	0	0	1	0	0	0	1	0	1	0	0	1	0	0	.288 .287
Apr 06 Apr 09	at Kentucky	*of	45	2	2	•	0	0	1	0	0	0	0	0	0	1	1	2 0	1	0	.207
Apr 10	at Kentucky	*of	5	2	2	2	ŏ	ĭ	1	ŏ	ŏ	ŏ	ŏ	ŏ	ŏ	ò	2	Š	ò	ĭ	.297
Apr 11	at Kentucký	*of	4	0	0	0	0	0	0	0	Ó	0	Ó	Ó	0	Ó	3	4	0	0	.287
Apr 15	SOUTH CÁROLINA	*of	4	1	2	2	0	0	1	0	0	0	0	0	0	0	0	0	0	0	.294
Apr 17 Apr 17	SOUTH CAROLINA-1 SOUTH CAROLINA-2	*of *of	23	1	0	0	0	0	0	1	0	0	0	0	0	0	2	2	0	0	.289 .282
Apr 17 Apr 20	UL-MONROE	*of	2	0	1	1	0	Ő	Ő	1	Ő	1	1	Ő	Ő	Ő	1	2	Ő	Ő	.286
Apr 22	at Ole Miss	*of	5	ŏ	1	ò	ŏ	ŏ	ŏ	Ò	ŏ	Ò	ò	ŏ	ŏ	ŏ	1	2	ŏ	ŏ	.283
Apr 23	at Ole Miss	*of	5	2	2	4	1	0	1	Q	0	0	0	0	Q	0	1	0	0	0	.287
Apr 24	at Ole Miss	*of	3	1	1	2	0	0	1	1	0	0	0	0	1	0	2	3	0	0	.288
Apr 30 May 01	ARKANSAS ARKANSAS-1	*of *of	3 	1	2	0	0	0	0	0	0	0	0	0	0	0	0	1	0	0	.295 .294
May 01	ARKANSAS-2	*of	3	1	Ó	Ó	Ó	ŏ	Ő	Ó	Ő	ŏ	1	ŏ	ŏ	ŏ	2	3	ŏ	ŏ	.288
<u>May 03</u>	SOUTHERN	*of	4	Ö	1	1	1	Ŏ	Ŏ	Ŏ	Ŏ	Ŏ	Ó	Ŏ	Ŏ	Õ	1	1	Ŏ	Ŏ	.287
Totals		43gs	160	37	46	46	11	1	12	14	1	4	8	0	2	3	42	68	3	1	.287

On base pct. .370 • Slugging pct. .594

#43 Garrett Edwards - 18 appearances (All games)

Mar 03NICHOLLS1.0Mar 07ORAL ROBERTS1.0Mar 10at New Orleans1.0Mar 12UT SAN ANTONIO1.0Mar 13UT SAN ANTONIO1.0Mar 14SOUTHEASTERN LA.1.0Mar 28at Tennessee0.2Mar 30SOUTH ALABAMA1.0Apr 03VANDERBILT1.2Apr 06MCNEESE STATE* 2.0Apr 17SOUTH CAROLINA-23.2Apr 22at Ole Miss0.2	0 1 0 2 0 2 0 7 0 1	0 0 0 1 0 0 1 0 0 1 0 0 2 0 0 4 30 2 2 2 2 2 2 2 2 2 2 2 2 2 2 2	0 1 0 2 0 0 0 0 1 1 1	1 2 0 1 0 1 3 0 5 0 0	0 1 0 0 0 0 0 0 1 0 0		0 0 0 0 1 0 0 1 0	0 1 0 0 1 0 0 2 1			0 2 0 0 0 0 0 0 1	5-0 3-1 10-9 2-3 11-1 4-5 14-1 8-6 0-9 5-4 9-10	0-0 0-0 0-0 0-1 0-1 0-2 1-2 1-2 2-2 2-2	011222223333	2.57 2.25 2.00 1.80 2.53 2.31 3.38 2.93 2.76 3.60 3.48 4.35	21 11 29 10 14 29 29 26 11 66 10 7
Apr 22 at Ole Miss 0.2	ò	0 0	1	ŏ	ò	Ŏ	ò	Ž	Ŏ	Ö	ĭ	5-4	2-2	š	3.48	
Apr 27 GRAMBLING STATE 1.0 May 01 ARKANSAS-2 3.0	1 0 <u>1</u> 24 1	2 2 0 0 0 0	1 0 0	0 1 <u>2</u> 25	0 0 0 4	0	1 0 0	1 0 0 5	0 0 0	0 0 2	0	9-10 7-0 <u>5-4</u> 16-70	2-2 2-2 <u>2-2</u> 2-2	3333	4.35 4.15 <u>3.65</u> 3.65	7 8 43

#9 Ty Floyd - 15 appearances (All games)

Date	Opponent	GS	IP	H	R	ER	BB	SO	2B	3B	HR	WP	BK	HBP	IBB	Score	W-L	Sv	ERA	NP
Feb 21	AIR FORCE		0.1		3	3	2		Ŭ	Ŭ	Ŭ	Ŭ	Ŭ	Ŭ	Ŭ	5-6	0-1	Ŭ	81.00	18
Feb 27	NICHOLLS		1.0	0	0	0	0	2	0	0	0	0	0	0	0	14-0	0-1	0	20.25	12
Mar 03	SOUTHERN		1.0	1	0	0	0	2	0	0	0	0	0	0	0	16-1	0-1	0	11.57	20
Mar 06	ORAL ROBERTS		2.0	0	0	0	1	4	0	0	0	1	0	1	0	12-0	0-1	0	6.23	34
Mar 10	at New Orleans		1.0	1	0	0	1	1	1	0	0	0	0	0	0	5-0	0-1	0	5.06	23
Mar 13	UT SAN ANTONIO		1.0	1	1	1	0	3	0	0	0	0	0	0	0	10-9	0-1	0	5.68	14
Mar 16	SOUTHEASTERN LA.		1.1	0	0	0	1	3	0	0	0	1	0	0	0	10-7	0-1	0	4.70	24
Mar 21	MISSISSIPPI STATE		1.1	2	1	1	1	4	0	0	0	0	0	0	0	8-3	0-1	0	5.00	24
Mar 27	at Tennessee		2.1	2	1	1	1	3	1	0	0	0	0	0	0	8-9	0-1	0	4.76	53
Apr 03	VANDERBILT		1.0	1	0	0	0	0	0	0	0	0	0	0	0	4-5	0-1	0	4.38	15
Apr 10	at Kentucky		0.1	2	2	2	2	0	0	0	0	1	0	0	0	8-6	0-1	0	5.68	25
Apr 20	UL-MONRÒE		1.0	0	0	0	3	2	0	0	0	1	0	0	0	5-0	0-1	0	5.27	29
Apr 24	at Ole Miss		0.1	1	1	1	0	1	0	0	1	0	0	0	0	9-10	0-2	0	5.79	5
Apr 27	GRAMBLING STATE		1.0	0	0	0	0	0	0	0	0	0	0	0	0	7-0	0-2	0	5.40	14
<u>May 03</u>	SOUTHERN		1.1	0	0	0	0	2	0	0	0	0	0	0	0	10-2	0-2	0	4.96	16
Totals		0	16.1	12	9	9	12	28	2	0	1	4	0	1	0	131-58	0-2	0	4.96	-

#28 Devin Fontenot - 20 appearances (All games)

Date	Opponent	GS	IP	Ĥ	R	ER	BB	SO	2B	3B	HR	WP	BK	HBP	IBB	Score	W-L	Sv	ERA	NP
Feb 20	AIR FORCE		1.0	1	0	0	0	2	0	0	0	0	0	0	0	6-1	0-0	0	0.00	23
Feb 24	at UL Lafayette		1.0	0	0	0	0	1	0	0	0	0	0	0	0	11-2	0-0	0	0.00	8
Feb 26	YOUNGSTOWN STAT		0.2	0	0	0	0	0	0	0	0	0	0	0	0	6-2	0-0	1	0.00	2
Feb 27	YOUNGSTOWN STAT		0.1	2	1	1	2	0	0	0	0	0	0	0	0	5-3	0-0	1	3.00	24
Mar 03	NICHOLLS		1.0	2	1	1	0	1	Ó	Ó	Ó	Ó	Ó	Ó	Ó	5-4	1-0	1	4.50	14
Mar 07	ORAL ROBERTS		1.0	1	1	1	Õ	1	Ő	Õ	Õ	Ő	1	1	Õ	1-3	1-0	1	5.40	20
Mar 09	TEXAS SOUTHERN		1.0	Ó	Ó	Ó	2	2	Ŏ	Õ	Õ	Ŏ	Ó	Ó	Õ	10-4	1-0	1	4.50	24
Mar 10	at New Orleans		1.0	Ó	Ó	Ó	1	2	Ó	Ó	Ó	Ó	Ó	Ó	Ó	5-0	1-0	1	3.86	14
Mar 12	UT SAN ANTONIO		0.2	1	1	Ó	1	0	Ó	Ó	Ó	Ó	Ó	Ó	Ó	3-1	1-0	1	3.52	16
Mar 13	UT SAN ANTONIO		1.0	0	0	0	0	0	0	0	0	0	0	0	0	10-9	1-0	1	3.12	19
Mar 16	SOUTHEASTERN LA.		1.0	0	0	0	0	2	0	0	0	0	0	0	0	10-7	1-0	1	2.79	13
Mar 21	MISSISSIPPI STATE		1.2	0	0	0	0	0	0	0	0	0	0	0	0	8-3	1-0	2	2.38	8
Mar 27	at Tennessee		1.0	1	1	1	2	1	0	0	1	0	0	0	0	8-9	1-1	2	2.92	29
Apr 03	VANDERBILT		1.0	0	0	0	1	1	0	0	0	0	0	0	0	4-5	1-1	2	2.70	16
Apr 09	at Kentucky		0.2	0	0	0	1	2	0	0	0	0	0	0	0	15-2	1-1	2	2.57	13
Apr 10	at Kentucký		1.2	1	1	1	1	1	0	0	0	0	0	1	0	8-6	1-1	2	2.87	32
Apr 15	SOUTH CÁROLINA		2.0	0	1	0	1	4	0	0	0	0	0	1	0	5-1	1-1	2	2.55	36
Apr 17	SOUTH CAROLINA-1		0.2	2	2	2	0	1	2	0	0	0	0	1	0	2-4	1-2	2	3.44	16
Apr 22	at Ole Miss		3.0	2	0	0	3	5	0	Ó	Ó	Ó	Ó	0	Ó	5-4	1-2	3	2.95	58
May 01	ARKANSAS-2		1.0	3	3	3	1	1	Ó	Ó	Ó	Ó	Ó	Ó	Ó	5-4	1-2	3	4.03	25
Totals	-	0	22.1	16	12	10	16	27	2	0	1	0	1	4	0	132-74	1-2	3	4.03	-

#33 Michael Fowler - 10 appearances (All games)

Date	Opponent	GS	IP	н	R	ER	BB	SO	2B	3B	HR	WP	BK	HBP	IBB	Score	W-L	Sv	ERA	NP
Feb 27	NİĊHOLLS		1.0	0	0	0	1	0	0	0	0	0	0	0	0	14-0	0-0	0	0.00	7
Mar 05	ORAL ROBERTS		4.0	1	0	0	0	2	0	0	0	1	0	1	0	7-22	0-0	0	0.00	47
Mar 13	UT SAN ANTONIO		1.0	0	0	0	1	0	0	0	0	2	0	0	0	10-9	0-0	0	0.00	19
Mar 30	SOUTH ALABAMA		0.2	1	0	0	0	1	0	0	0	0	0	0	0	11-1	0-0	0	0.00	10
Apr 06	MCNEESE STATE		1.0	1	0	0	0	2	0	0	0	0	0	0	0	14-1	0-0	0	0.00	11
Apr 11	at Kentucky		1.1	2	4	3	1	0	0	0	1	0	0	1	0	4-13	0-0	0	3.00	27
Apr 20	UL-MONRÒE		1.0	1	0	0	1	1	0	0	0	0	0	0	0	5-0	0-0	0	2.70	18
Apr 27	GRAMBLING STATE		1.0	1	0	0	0	1	0	0	0	0	0	0	0	7-0	0-0	0	2.45	22
Apr 30	ARKANSAS		0.1	2	4	4	2	1	0	0	1	0	0	0	1	0-7	0-0	0	5.56	19
May 03	SOUTHERN		1.2	1	2	2	1	1	1	0	0	0	0	1	0	10-2	0-0	0	6.23	28
Totals		0	13.0	10	10	9	7	9	1	0	2	3	0	3	1	82-55	0-0	0	6.23	-

#47 Jacob Hasty - 14 appearances (All games)

Date Feb 22	Opponent LOUISIANA TECH	GS	іР 1.0	H 1	R 1	ER 1	BB 1	so	2B	3B	HR 0	WP 1	вк 0	HBP	IBB 0	Score 16-7	W-L 0-0	Sv 0	ERA 9.00	NP 19
Feb 27	YOUNGSTOWN STAT		0.1	1	Ó	Ó	Ó	ŏ	ŏ	ŏ	ŏ	1	ŏ	ŏ	ŏ	5-3	0-0	ŏ	6.75	8
Mar 03	SOUTHERN		1.0	0	0	0	0	1	0	0	0	0	0	0	0	16-1	0-0	0	3.86	10
Mar 05	ORAL ROBERTS		1.2	3	4	1	1	2	0	0	0	0	0	2	0	7-22	0-0	0	4.50	43
Mar 09	TEXAS SOUTHERN		1.0	0	Q	Q	1	0	0	0	0	0	0	0	0	10-4	0-0	0	3.60	19
Mar 13	UT SAN ANTONIO		0.0	0	1	1	1	Q	0	Q	Q	Q	0	0	0	10-9	0-0	0	5.40	4
Mar 14	UT SAN ANTONIO		0.1	0	0	0	1	Q	0	0	0	1	0	0	0	13-12	0-0	0	5.06	8
Mar 30	SOUTH ALABAMA		0.2	Q	0	Q	Q	1	Q	0	0	0	0	0	0	11-1	0-0	Q	4.50	11
Apr 01	VANDERBILT		2.0	4	2	1	1	3	Q	0	Q	2	0	0	0	1-13	0-0	0	4.50	43
Apr 06	MCNEESE STATE		0.1	0	Q	Q	Q	0 0	Ŭ	0	Ŭ	Û	0 0	Q	0 0	14-1	0-0	0	4.32	3
Apr 11	at Kentucky		1.0	2	Q	0	0	0	0	0 0	Q	0	Q	1	0	4-13	0-0	0 0	3.86	13
Apr 27	GRAMBLING STATE		1.0	0	0	0	Ŭ	1	Ŭ	Ŭ 0	Ŭ	0	Ŭ,	Ŭ	0	7-0	0-0	Ŭ	3.48	14
Apr 30	ARKANSAS		0.2	1	1	1	0	1	0	Ŭ	Ŭ	1	Ŭ	0	Ŭ	0-7	0-0	Ŭ	4.09	6
<u>May 01</u>	ARKANSAS-1		1.0	1	<u> </u>	<u> <u> </u></u>	1	<u> 0 </u>	1	<u> 0</u>	<u> </u>	1	<u> </u>	<u> </u>	0	10-17	0-0	<u> </u>	3.75	11
Totals		0	12.0	13	9	5	1	9	1	0	0	1	0	3	0	124-110	0-0	0	3.75	-

#48 Will Hellmers - 2 games (All games)

Date Feb 20	Opponent AIR FORCE	Pos *3b	AB 5	R 0	н 0	RBI 0	2B 0	3B 0	HR 0	вв 0	SB 0	cs 0	hbp s/ 0	С 0	SF 0	GDP 0	к 2	PO 0	A 1	Е 1	Avg .000
Feb 21	AIR FORCE	*3b	1	Ó	0	Ó	Ó	Ó	Ó	1	Ó	Ó	Ó	0	0	Ó	0	Ó	3	3	.000
Totals		2gs	6	0	0	0	0	0	0	1	0	0	0	0	0	0	2	0	4	4	.000

On base pct. .143 • Slugging pct. .000

#48 Will Hellmers - 14 appearances (All games)

Date	Opponent	GS	IP	н	R	ER	BB	SO	2B	3B	HR	WP	BK	HBP	IBB	Score	W-L	Sv	ERA	NP
Feb 24	at UL Lafayette		2.0	0	0	0	0	2	0	0	0	0	0	0	0	11-2	1-0	0	0.00	25
Feb 27	YOUNGSTOWN STAT		2.0	2	1	1	1	2	0	0	0	0	0	0	0	5-3	1-0	0	2.25	30
Mar 03	SOUTHERN	*	5.0	2	0	0	0	6	0	0	0	0	0	0	0	16-1	2-0	0	1.00	54
Mar 07	ORAL ROBERTS		0.2	2	2	1	0	1	1	0	0	0	0	0	0	1-3	2-1	0	1.86	16
Mar 10	at New Orleans	*	5.0	4	0	0	1	7	1	0	0	0	0	0	0	5-0	3-1	0	1.23	73
Mar 16	SOUTHEASTERN LA.	*	4.0	5	3	3	0	3	0	0	2	0	0	2	0	10-7	4-1	0	2.41	50
Mar 20	MISSISSIPPI STATE		0.2	1	1	1	1	1	0	0	0	1	0	0	0	0-3	4-1	0	2.79	14
Mar 26	at Tennessee		2.0	1	1	1	2	3	1	0	0	0	0	1	1	1-3	4-1	0	2.95	37
Mar 30	SOUTH ALABAMA	*	2.0	0	0	0	1	1	0	0	0	0	0	0	0	11-1	5-1	0	2.70	34
Apr 02	VANDERBILT		0.2	2	3	3	1	0	1	0	0	0	0	0	0	2-11	5-1	0	3.75	22
Apr 06	MCNEESE STATE		2.0	0	0	0	2	3	0	0	0	0	0	0	0	14-1	5-1	0	3.46	39
Apr 20	UL-MONROE	*	3.0	3	0	0	0	1	1	0	0	0	0	0	0	5-0	6-1	0	3.10	29
Apr 24	at Ole Miss	*	3.0	2	1	1	1	1	2	0	0	0	0	2	0	9-10	6-1	0	3.09	41
May 03	SOUTHERN	*	1.2	2	0	0	2	0	0	0	0	0	0	0	0	10-2	6-1	0	2.94	37
Totals		7	33.2	26	12	11	12	31	7	0	2	1	0	5	1	100-47	6-1	0	2.94	-

#52 Ma'Khail Hilliard - 15 appearances (All games)

Date	Opponent	GS	IP	н	R	ER	BB	SO	2B	3B	HR	WP	BK	HBP	IBB	Score	W-L	Sv	ERA	NP
Feb 21	AİR FORCE		1.0	2	1	1	0	0	0	0	0	0	0	0	0	5-6	0-0	0	9.00	22
Feb 27	NICHOLLS		1.0	0	0	0	0	2	0	0	0	0	0	1	0	14-0	0-0	0	4.50	14
Mar 03	SOUTHERN		1.0	1	0	0	0	2	0	0	0	0	0	0	0	16-1	0-0	0	3.00	14
Mar 05	ORAL ROBERTS		0.1	5	6	6	0	1	0	0	0	0	0	1	0	7-22	0-0	0	18.90	24
Mar 09	TEXAS SOUTHERN		3.1	0	0	0	0	5	0	0	0	1	0	0	0	10-4	1-0	0	9.45	40
Mar 12	UT SAN ANTONIO		0.1	0	0	0	0	1	0	0	0	0	0	0	0	3-1	2-0	0	9.00	8
Mar 13	UT SAN ANTONIO		0.2	1	0	0	1	1	0	0	0	0	0	0	0	10-9	2-0	0	8.22	10
Mar 16	SOUTHEASTERN LA.		1.0	2	3	3	1	0	0	0	0	0	0	1	0	10-7	2-0	0	10.38	26
Mar 19	MISSISSIPPI STATE		1.2	2	0	0	0	2	0	0	0	0	0	1	0	1-6	2-0	0	8.71	27
Mar 27	at Tennessee		3.0	2	1	1	1	3	0	0	1	0	0	1	0	8-9	2-0	0	7.43	47
Apr 01	VANDERBILT		1.2	4	2	2	1	1	2	0	0	0	0	0	0	1-13	2-0	0	7.80	37
Apr 17	SOUTH CAROLINA-2		1.0	1	0	0	0	0	0	0	0	0	0	0	0	0-9	2-0	0	7.31	12
Apr 20	UL-MONROE		1.0	0	0	0	1	1	0	0	0	0	0	0	0	5-0	2-0	0	6.88	16
Apr 27	GRAMBLING STATE	*	3.0	1	0	0	0	5	0	0	0	0	0	0	0	7-0	3-0	0	5.85	29
May 01	ARKANSAS-2	*	5.0	2	1	1	3	3	0	1	0	0	0	0	0	5-4	4-0	0	5.04	79
Totals		2	25.0	23	14	14	8	27	2	1	1	1	0	5	0	102-91	4-0	0	5.04	-

#26 AJ Labas - 11 appearances (All games)

Date	Opponent	GS	IP	н	R	ER	BB	SO	2B	3B	HR	WP	BK	HBP	IBB	Score	W-L	Sv	ERA	NP
Feb 22	LÖÜISIANA TECH	*	3.1	11	5	5	1	8	0	1	2	0	0	0	0	16-7	0-0	0	13.50	66
Feb 27	YOUNGSTOWN STAT	*	5.0	3	0	0	2	6	3	0	0	0	0	1	0	5-3	0-0	0	5.40	70
Mar 07	ORAL ROBERTS	*	6.0	5	0	0	0	6	0	0	0	0	0	1	0	1-3	0-0	0	3.14	81
Mar 14	UT SAN ANTONIO	*	6.0	5	2	2	0	7	1	0	2	0	0	1	0	13-12	0-0	0	3.10	85
Mar 21	MISSISSIPPI STATE	*	6.0	4	2	2	1	3	2	0	0	0	0	1	0	8-3	1-0	0	3.08	83
Mar 28	at Tennessee	*	7.0	4	2	2	2	3	1	0	0	0	0	1	0	2-3	1-0	0	2.97	96
Apr 03	VANDERBILT	*	5.1	9	3	3	1	7	2	0	1	0	0	1	0	4-5	1-0	0	3.26	104
Apr 10	at Kentucky	*	6.0	6	3	3	1	6	1	0	1	0	0	0	0	8-6	2-0	0	3.43	98
Apr 17	SOUTH CÁROLINA-1	*	6.1	5	2	2	1	4	0	0	0	0	0	0	0	2-4	2-0	0	3.35	90
Apr 23	at Ole Miss	*	9.0	10	2	2	1	6	1	0	1	0	0	1	0	7-2	3-0	0	3.15	126
May 01	ARKANSAS-1	*	4.0	10	9	9		3	3	1	0	0	0		0	10-17	3-1	0	4.22	75
Totals		11	64.0	72	30	30	11	59	14	2	7	0	0	8	0	76-65	3-1	0	4.22	-

#11 Landon Marceaux - 11 appearances (All games)

Date	Opponent	GS	IP	Н	R	ER	BB	SO	2B	3B	HR	WP	BK	HBP	IBB	Score	W-L	Sv	ERA	NP
Feb 21	AİR FORCE	*	5.0	2	2	0	0	4	0	0	0	0	0	0	0	5-6	0-0	0	0.00	63
Feb 27	NICHOLLS	*	6.0	2	0	0	0	10	1	0	0	1	0	0	0	14-0	1-0	0	0.00	71
Mar 06	ORAL ROBERTS	*	6.0	6	0	0	0	7	0	0	0	1	0	0	0	12-0	2-0	0	0.00	84
Mar 13	UT SAN ANTONIO	*	6.0	2	0	0	3	11	0	0	0	1	0	0	0	10-9	2-0	0	0.00	87
Mar 20	MISSISSIPPI STATE	*	7.0	2	1	0	3	3	0	0	0	0	0	0	0	0-3	2-1	0	0.00	98
Mar 26	at Tennessee	*	5.0	3	2	1	3	9	2	1	0	1	0	1	0	1-3	2-2	0	0.26	96
Apr 01	VANDERBILT	*	5.1	9	9	8	2	3	1	1	0	1	0	1	0	1-13	2-3	0		101
Apr 09	at Kentucky	*	7.1	7	2	1	0	8	0	0	1	0	0	0	0	15-2	3-3	0	1.89	99
Apr 15	SOUTH CÁROLINA	*	7.0	3	0	0	1	12	0	1	0	3	0	1	0	5-1	4-3	0	1.65	107
Apr 22	at Ole Miss	*	5.1	8	4	4	1	5	0	0	3	0	0	2	0	5-4	4-3	0	2.10	99
Apr 30	ARKANSAS	*	7.0	4	2	2	0	8	0	0	0	0	0	0	0	0-7	4-4	0	2.15	100
Totals		11	67.0	48	22	16	13	80	4	3	4	8	0	5	0	68-48	4-4	0	2.15	-

#20 Alex Milazzo - 34 games (All games)

Date Feb 20 Feb 21 Feb 22 Feb 24 Feb 26 Feb 27 Mar 03 Mar 03 Mar 03 Mar 05 Mar 05 Mar 06 Mar 07 Mar 10 Mar 12 Mar 13 Mar 13 Mar 14 Mar 20 Mar 27 Mar 28 Apr 01 Apr 02 Apr 10 Apr 10 Apr 10 Apr 20 Apr 23 Apr 23 Apr 27 Apr	Opponent AIR FORCE AIR FORCE LOUISIANA TECH at UL Lafayette YOUNGSTOWN STAT YOUNGSTOWN STAT NICHOLLS SOUTHERN ORAL ROBERTS ORAL ROBERTS ORAL ROBERTS ORAL ROBERTS ORAL ROBERTS ORAL ROBERTS ORAL ROBERTS at New Orleans UT SAN ANTONIO UT SAN ANTONIO	Pos *c *c *c *c *c *c *c *c *c *c *c *c *c	AB 4315213032324130122323021315422	R0001001101010001000000000000000000000	H1001001100010001100000101100	RBI 0 0 0 0 0 0 0 0 0 0 0 0 0 0 0 0 0 0 0	2B 0 0 0 0 0 0 0 0 0 0 0 0 0 0 0 0 0 0 0	3B 0 0 0 0 0 0 0 0 0 0 0 0 0 0 0 0 0 0 0	HR OOOOOOOOOOOOOOOOOOOOOOOOOOOOOOOOOOOO	BB 100000000000000000000000000000000000	SB 000000000000000000000000000000000000	CS 000000000000000000000000000000000000	HBP 5/ 0 0 0 0 0 0 0 0 0 0 0 0 0 0 0 0 0 0 0		SF 0 0 0 0 0 0 0 0 0 0 0 0 0 0 0 0 0 0 0	GDP 0 0 0 0 0 0 0 0 0 0 0 0 0 0 0 0 0 0 0	K020211110000120000212220000102320	PO 39274391847112870246457162656560	A 1 0 1 1 1 0 2 0 0 0 0 0 0 0 0 0 0 0 0 0	E 0 0 0 0 0 0 0 0 0 0 0 0 0 0 0 0 0 0 0	Avg 250 143 125 154 158 158 158 158 136 167 185 172 152 152 152 152 152 152 152 152 152 15
Apr 23 Apr 24	at Ole Miss at Ole Miss	*c *c	5 4 2 1 1 3 75	0 1 0 1 0 0 9	1 0 0 1 0 1 3	0 0 0 0 0 0 0 1 5	0 1 0 0 0 0 0 2	0 0 0 0 0 1	0 0 0 0 0 0 0	0 0 0 0 1 0 5	0 0 0 0 0 0 0	Ó	0 0 0 0 0 0 0	0 1 0 0 0 1 0 3			3 2 0 1 1	5	0 0 1 1 1 0 0 19	0 0 0 0 0 0 0 2	.161 .167

On base pct. .235 • Slugging pct. .227

#29 Theo Millas - 9 appearances (All games)

Date	Opponent	GS	IP	н	R	ER	BB	SO	2B	3B	HR	WP	BK	HBP	IBB	Score	W-L	Sv	ERA	NP
Feb 24	at UL Lafayette		1.0	0	0	0	0	1	0	0	0	0	0	0	0	11-2	0-0	0	0.00	11
Mar 05	ORAL ROBERTS		2.2	3	1	1	0	1	1	0	0	0	0	0	0	7-22	0-0	0	2.45	35
Mar 14	UT SAN ANTONIO		1.0	0	0	0	0	0	0	0	0	0	0	0	0	13-12	1-0	0	1.93	5
Mar 16	SOUTHEASTERN LA.		0.2	1	1	1	0	0	1	0	0	0	0	0	0	10-7	1-0	0	3.38	13
Apr 06	MCNEESE STATE		1.2	2	1	1	1	2	0	0	1	0	0	0	0	14-1	1-0	0	3.86	32
Apr 17	SOUTH CAROLINA-2		1.0	0	0	0	0	0	0	0	0	0	0	0	0	0-9	1-0	0	3.38	12
Apr 20	UL-MONROE		1.0	1	0	0	1	0	1	0	0	0	0	0	0	5-0	1-0	0	3.00	17
Apr 27	GRAMBLING STATE		1.0	1	0	0	1	2	0	0	0	0	0	0	0	7-0	1-0	0	2.70	19
May 01	ARKANSAS-1		2.0	1	1	1	0	0	1	0	0	0	0	0	0	10-17	1-0	0	3.00	30
Totals		0	12.0	9	4	4	3	6	4	0	1	0	0	0	0	77-70	1-0	0	3.00	-

#44 Blake Money - 13 appearances (All games)

Date Feb 21	Opponent AIR FORCE	GS	IР 1.0	н 1	R 0	er 0	вв 1	so 2	2B 1	3B 0	HR 0	WP 0	вк 0	hbp 0	івв 0	Score 5-6	W-L 0-0	Sv 0	ERA 0.00	NP 22
Feb 26	YOUNGSTOWN STAT		1.1	3	1	1	0	2	1	Ó	1	Ó	Ó	Ó	Ó	6-2	0-0	Ó	3.86	21
Mar 03	NICHOLLS		4.1	2	0	0	0	4	1	0	0	0	0	0	0	5-4	0-0	0	1.35	50
Mar 07	ORAL ROBERTS		0.1	0	0	0	0	1	0	0	0	0	0	0	0	1-3	0-0	0	1.29	5
Mar 09	TEXAS SOUTHERN		1.2	2	3	3	2	2	1	0	0	1	0	1	0	10-4	0-0	0	4.15	45
Mar 13	UT SAN ANTONIO		2.0	2	2	2	1	1	1	0	0	0	0	0	1	10-9	1-0	0	5.06	24
Mar 20	MISSISSIPPI STATE		1.0	1	1	1	1	1	1	0	0	0	0	0	0	0-3	1-0	0	5.40	14
Mar 30	SOUTH ALABAMA		2.0	0	0	0	Q	2	0	Q	Q	0	0	0	0	11-1	1-0	0	4.61	23
Apr 02	VANDERBILT		4.2	5	3	3	1	4	0	1	1	0	0	0	0	2-11	1-0	0	4.91	77
Apr 11	at Kentucky	*	4.0	6	5	5	Q	6	Q	Q	2	Q	0	0	0	4-13	1-1	0	6.04	78
Apr 17	SOUTH CÁROLINA-2	*	1.0	5	5	5	1	1	1	1	1	1	0	0	0	0-9	1-2	0	7.71	40
Apr 24	at Ole Miss		1.2	3	0	0	0	Q	2	Q	Q	0	Q	0	0	9-10	1-2	0	7.20	23
<u>May 01</u>	ARKANSAS-1		1.0		6	6	3	1	0	0	1	0		0	0	<u>10-17</u>	1-2	0	9.00	50
Totals		2	26.0	35	26	26	10	27	9	2	6	2	1	1	1	73-92	1-2	0	9.00	-

#18 Tre' Morgan - 44 games (All games)

Date Feb 20	Opponent AIR FORCE	Pos *1b	АВ 2	R 1	H	RBI	2B 0	3В 0	HR 0	ВВ 3	SB		HBP SAC		GDP	к 0	РО 5	A 0	E 0	Avg .500
Feb 20 Feb 21	AIR FORCE	*1b	23	1	2	2	1	0	Ő	1	1	0	0 0		0	1	7	Ő	Ő	.600
Feb 22	LOUISIANA TECH	*1b	6	Ó	Ó	Ó	Ó	ŏ	ŏ	Ó	Ó	ŏ	0 0		ŏ	1	6	ŏ	ŏ	.273
Feb 24	at UL Lafayette	*1Ď	Š	ŏ	Ĭ	Ĭ	ŏ	ŏ	ŏ	Ĭ	ŏ	ŏ	ÕÕ		ŏ	2	Ž	Ĭ	ŏ	.250
Feb 26	YOUNGSTOWN STAT	*1Ď	4	Ž	Ż	Ó	Ŏ	Ŏ	Ŏ	Ó	1	Ŏ	ŎŎ		Ĭ	ō	12	Ò	Ŏ	.300
Feb 27	YOUNGSTOWN STAT	*1b	4	1	3	1	Õ	Ő	Õ	1	Ó	Õ	Õ Õ	Ő	Ó	Õ	7	Ő	Õ	.375
Feb 27	NICHOLLS	*1b	3	2	1	1	0	0	0	0	0	0	1 0	0	0	0	6	0	1	.370
Mar 03	NICHOLLS	*1b	4	1	1	1	1	0	0	0	0	0	0 0	1	0	0	8	0	0	.355
Mar 03	SOUTHERN	*1b	2	2	1	1	0	0	1	0	1	0	1 0	0	0	0	5	1	0	.364
Mar 05	ORAL ROBERTS	*1b	3	2	2	3	1	0	0	0	0	0	1 0	0	0	Q	12	0	0	.389
Mar 06	ORAL ROBERTS	*1b	3	2	1	0	0	0	0	Q	0	0	1 0		0	1	7	0	0	.385
Mar 07	ORAL ROBERTS	*1b	4	0 2	1	0	0	1	0	1	0	0	0 0		0	0	9	0	0	.372
Mar 09	TEXAS SOUTHERN	*1b	5	2	3	4	1	1	0	0	1	0	0 0	•	0	0	8	0	0	.396
Mar 10	at New Orleans	*1b	4	4	3	2	0		0	0		0	1 0		0		8	0	0	.423
Mar 12 Mar 13	UT SAN ANTONIO UT SAN ANTONIO	*1b *1b	2	2	1	0	0	0	0 0		0	0	1 0	•	0	2	4	2	0	.407 .397
Mar 13 Mar 14	UT SAN ANTONIO	*1b	4	2	0	0	0	0	0	0	0	0	1 0	0	0	2	10	2	0	.3597
Mar 16	SOUTHEASTERN LA.	*1b	4	1	Ő	Ő	Ő	Ő	Ő	1	Ő	ŏ	0 0	•	ŏ	2	8	Ő	ŏ	.338
Mar 19	MISSISSIPPI STATE	*1b	4	Ö	ŏ	ő	ŏ	Ő	ŏ	0	ő	ŏ	0 0		Ő	2	13	Ő	ŏ	.319
Mar 20	MISSISSIPPI STATE	*1b	3	ŏ	Ĭ	ŏ	ŏ	ŏ	ŏ	1	ŏ	ŏ	0 0	•	ŏ	1	8	1	ŏ	.320
Mar 21	MISSISSIPPI STATE	*1Ď	3	ž	1	Ĭ	ĭ	ŏ	ŏ	1	1	ŏ	ŏ ŏ		ĭ	ò	1Ŭ	ò	ŏ	.321
Mar 26	at Tennessee	*1Ď	4	ō	Ó	Ó	Ó	ŏ	Ŏ	Ó	Ó	Ŏ	Ŏ Ŏ	•	Ó	Ž	7	ŏ	ŏ	.305
Mar 27	at Tennessee	*1b	6	3	5	2	3	Õ	1	Ŏ	Õ	Õ	ÕÕ	Ŏ	Ŏ	Ō	9	Ō	Õ	.341
Mar 28	at Tennessee	*1b	4	0	1	0	0	0	0	0	1	0	0 0	0	0	2	12	1	0	.337
Mar 30	SOUTH ALABAMA	*1b	2	2	0	0	0	0	0	3	0	0	0 0		0	1	5	2	0	.330
Apr 01	VANDERBILT	*1b	4	1	1	0	0	0	0	0	0	0	0 0		0	3	12	1	1	.327
Apr 02	VANDERBILT	*1b	4	Q	1	Q	0	0	0	Q	0	0	0 0		0	2	6	Q	1	.324
Apr 03	VANDERBILT	*1b	3	1	1	1	0	0	0	1	0	0	1 0		0	0	12	1	0	.324
Apr 06	MCNEESE STATE	*1b	3	0	0	0	0	0	0	0	0	Q	1 0	0	0	0	(0	0	.315
Apr 09	at Kentucky	*1b	5	1	3	3	1	0	1	0	0	0	1 0		0	0	(0	0	.327
Apr 10	at Kentucký	*1b	3		1	1	0	0	0		0	0		•	0	0	6	0	0	.328
Apr 11	at Kentucký SOUTH CAROLINA	*1b *1b	3	2	2	2	0 0	0	0	1	1	1	0 0		0	0	4	0	0 0	.328 .336
Apr 15 Apr 17	SOUTH CAROLINA-1	*1b	1	Ő	1	Ő	Ő	Ő	Ő	Ó	Ó	Ó	0 0		ŏ	Ő	8	Ő	Ő	.333
Apr 17	SOUTH CAROLINA-1	*1b	4	ŏ	1	ő	ŏ	ŏ	ŏ	ŏ	ŏ	ŏ	0 0		ŏ	ŏ	11	Ő	ŏ	.333
Apr 20	UL-MONROE	*1b	4	1	1	ŏ	1	ŏ	ŏ	ŏ	ŏ	ŏ	0 0		ŏ	1	7	1	ŏ	.331
Apr 22	at Ole Miss	*1b	5	1	3	1	ò	ŏ	ŏ	ŏ	ŏ	ŏ	ŏŏ		ŏ	1	9	1	ŏ	.341
Apr 23	at Ole Miss	*1Ď	Š	1	ž	1	ŏ	ŏ	ŏ	Ĭ	Ĭ	Ĭ	ÕÕ		ŏ	1	11	Ó	ŏ	.350
Apr 24	at Ole Miss	*1Ď	4	Ż	Ž	1	Ŏ	Ŏ	Ŏ	1	Ò	Ó	Ŏ Ŏ		Ŏ	1	5	Ŏ	Ŏ	.354
Apr 27	GRAMBLING STATE	*1b	4	1	2	0	1	Ő	Ó	0	Ó	1	0 0	0	Ó	0	7	Ó	Ó	.358
Apr 30	ARKANSAS	*1b	4	0	0	0	0	0	0	0	0	0	0 0	0	0	1	10	1	0	.348
May 01	ARKANSAS-1	*1b	3	0	1	0	0	0	0	0	0	0	0 0		0	0	4	3	0	.348
May 01	ARKANSAS-2	*1b	4	1	1	0	Q	0	0	0	Q	0	0 0	•	0	1	9	0	0	.346
<u>May 03</u>	SOUTHERN	<u>*1b</u>	4	2	2	0	1	0	0	0	_1	0	0 0	0	0	0	6	2	0	.349
Totals		44gs	166	45	58	30	13	3	4	21	11	3	12 0	2	2	30	350	19	4	.349

On base pct. .453 • Slugging pct. .536

#22 Mitchell Sanford - 29 games (All games)

Date	Opponent	Pos	AB	R	H	RBI	2B	3B	HR	BB	SB	CS	HBP SA	NC		GDP	Ķ	PO	A	E	Avg
Feb 21		_ph	1	0	0	0	0	0	0	0	0	0	Q	0	0	0	1	Q	0	0	.000
Feb 22	LOUISIANA TECH	*of	4	2	2	0	0	0	0	Q	0	0	Q	0	0	0	0	1	0	0	.400
Feb 24	at UL Lafayette	*of	2	1	1	Q	0	0	0	1	0	0	Q	1	0	0	0	3	Q	0	.429
Feb 26	YOUNGSTOWN STAT	*of	2	0	0	0	0	0	0	0	0	0	0	0	0	0	2 2	2	Q	0	.333
Feb 27	NICHOLLS	ot	2	0	0	0	0	0	0	0	0	0	0	0	0	0	1	0	0	0	.273
Mar 03	SOUTHERN	of	2	0	0	0	0	0	0	0	0	0	0	0	0	0	Q	0	0	0	.231
Mar 05	ORAL ROBERTS	ph	1	0	0	0	0	0	0	0	0	0	0	0	0	0	1	0	0	0	.214
Mar 06	ORAL ROBERTS	of	1	0	1	1	0	0	0	0	0	0	0	0	0	0	0	2	0	0	.267
Mar 07	ORAL ROBERTS	ph	1	0	0	0	0	0	0	0	0	0	0	0	0	0	0	0	0	0	.250
Mar 09	TEXAS SOUTHERN	pr/dh	1	0	0	0	0	0	0	0	0	0	0	0	0	0	0	0	0	0	.235
Mar 13	UT SAN ANTONIO	ph/of	2	1	1	0	0	0	0	0	0	0	0	0	0	0	0	0	0	0	.263
Mar 14	UT SAN ANTONIO	*of	5	1	1	2	0	0	1	1	0	0	0	0	0	0	0	3	0	0	.250
Mar 16	SOUTHEASTERN LA.	*of	4	2	2	1	0	0	0	0	0	0	0	0	0	0	1	3	0	0	.286
Mar 19	MISSISSIPPI STATE	*of	3	0	0	0	0	0	0	1	0	0	0	0	0	0	3	4	0	0	.258
Mar 21	MISSISSIPPI STATE	of	2	1	2	0	1	0	0	0	0	0	0	0	0	0	0	0	0	0	.303
Mar 26	at Tennessee	*of	3	0	0	0	0	0	0	0	0	0	0	0	0	0	1	2	0	0	.278
Mar 30	SOUTH ALABAMA	ph	1	0	0	0	0	0	0	0	0	0	0	0	0	0	1	0	0	0	.270
Apr 01	VANDERBILT	of	1	0	0	0	0	0	0	0	0	0	0	0	0	0	0	0	0	0	.263
Apr 02	VANDERBILT	ph	1	0	1	0	0	0	0	0	0	0	0	0	0	0	0	0	0	0	.282
Apr 03	VANDERBILT	ph	1	0	0	0	0	0	0	0	0	0	0	0	0	0	1	0	0	0	.275
Apr 06	MCNEESE STATE	ph/of	1	1	1	2	0	1	0	0	0	0	0	0	0	0	0	1	0	0	.293
Apr 09	at Kentucky	of	0	0	0	0	0	0	0	0	0	0	0	0	0	0	0	1	0	0	.293
Apr 11	at Kentucký	*of	4	2	2	0	1	0	0	0	0	0	0	0	0	0	1	2	0	0	.311
Apr 17	SOUTH CÁROLINA-1	ph	1	0	0	0	0	0	0	0	0	0	0	0	0	0	1	0	0	0	.304
Apr 20	UL-MONROE	ph	1	0	0	0	0	0	0	0	0	0	0	0	0	0	1	0	0	0	.298
Apr 22	at Ole Miss	ph	1	0	0	0	0	0	0	0	0	0	0	0	0	0	1	0	0	0	.292
Apr 27	GRAMBLING STATE	ph/of	1	0	0	0	0	0	0	0	0	0	0	0	0	0	0	0	0	0	.286
May 01	ARKANSAS-1	ph/of	2	1	1	0	0	0	0	0	0	0	0	0	0	0	0	2	0	0	.294
May 03	SOUTHERN	of	1	0	0	0	0	0	0	0	0	0	0	0	0	0	1	1	0	0	.288
Totals		8gs	52	12	15	6	2	1	1	3	0	0	0	1	0	0	17	27	0	0	.288

On base pct. .327 • Slugging pct. .423

#13 Jordan Thompson - 43 games (All games)

Date	Opponent	Pos	AB	R	Н	RBI	2B	3B	HR	BB	SB			SAC		GDP	K	PO	A	E	Avg
Feb 21 Feb 22		ph/3b *3b	2	0	0	0	0	0	0	0	0	0	0	0	0	0	2		1	0	.000
Feb 22 Feb 24	LOUISIANA TECH at UL Lafayette	*3b	2	3 2	1	1	0	0	0	1	1	0	0	0	Ő	0	Ö	1	2	0	.200 .250
Feb 26	YOUNGSTOWN STAT	*3b	1	Ó	Ó	0	ŏ	ŏ	Ő	Ó	Ó	ŏ	Ő	ŏ	ŏ	Ő	1	Ó	4	1	.167
Feb 27	YOUNGSTOWN STAT	*3b	3	ň	ŏ	õ	ŏ	ŏ	ŏ	ŏ	ŏ	ŏ	ŏ	1	ŏ	Ő	1	1	1	Ó	.133
Feb 27	NICHOLLS	*3b	3	1	1	1	ŏ	ŏ	1	ŏ	ŏ	ŏ	ŏ	Ó	ŏ	ŏ	1	Ó	1	ŏ	.167
Mar 03	NICHOLLS	*3b	3	ò	ò	ò	ŏ	ŏ	ö	ŏ	ŏ	ŏ	ŏ	ŏ	ŏ	ŏ	1	ž	1	ŏ	.143
Mar 03	SOUTHERN	*3Ď	4	Ĭ	Ĭ	3	Ŏ	Ŏ	Ĭ	Ŏ	ŏ	Ŏ	Ĭ	Ŏ	Ŏ	ŏ	Ó	Ō	Ż	Ŏ	.160
Mar 05	ORAL ROBERTS	*3Ď	3	1	Ż	Õ	Ŏ	Ŏ	Ò	Ŏ	Ŏ	Ŏ	Ò	Ŏ	Ŏ	Õ	Ŏ	1	1	1	.214
Mar 06	ÓRAL RÓBERTS	*3b	5	0	1	1	Ó	Ó	Ó	Ó	Ó	Ó	Ó	Ó	Ó	Ó	2	1	1	0	.212
Mar 07	ORAL ROBERTS	*3b	3	0	1	1	0	0	0	0	0	0	0	0	0	0	1	0	1	0	.222
Mar 09	TEXAS SOUTHERN	*ss	3	2	2	0	0	0	0	1	0	0	0	0	0	0	1	0	4	0	.256
Mar 10	at New Orleans	*ss	4	0	1	0	0	0	0	0	1	0	0	0	0	0	2	0	0	0	.256
Mar 12	UT SAN ANTONIO	*ss	3	Q	Q	Q	0	0	Q	0	0	0	0	0	0	0	0	2	0	0	.239
Mar 13	UT SAN ANTONIO	*ss	6	1	1	1	0	0	1	Q	0	0	0	0	0	0	Q		3	0	.231
Mar 14	UT SAN ANTONIO	*ss	5	3	4	2	0	0	1	1	2	0	0	0	0	0	1	2	(0	.281
Mar 16	SOUTHEASTERN LA.	*SS	4	0	0	0	0	0	0	0	0	0	0	0	0	0	2	1	0	0	.262
Mar 19	MISSISSIPPI STATE	*SS	4	0	0	0	0	0	Ŭ	0	0	0	0	0	0	0	3	2 5	4	0	.246
Mar 20 Mar 21	MISSISSIPPI STATE MISSISSIPPI STATE	*SS	3	0		0 2	0	0	0		0 0	0	0	0	0	0	0	5 4	0		.250 .257
Mar 26	at Tennessee	*ss *ss	2	0	0	2	0	0	0	0	0	0	0	0	0	0	0	4	0	0	.237
Mar 20 Mar 27	at Tennessee	\$5 *SS	5	0	1	0	0	Ő	0	0	Ő	Ő	0	1	Ő	1	3	1	1	0	.247
Mar 28	at Tennessee	*SS	3	Ő	2	1	ŏ	Ő	Ő	Ő	Ő	ŏ	Ő	Ö	ŏ	Ö	0	2	6	Ő	.259
Mar 30	SOUTH ALABAMA	*SS	3	1	1	Ó	ŏ	ŏ	ŏ	1	ŏ	ŏ	ŏ	ŏ	ŏ	ŏ	ŏ	1	3	ŏ	.262
Apr 01	VANDERBILT	*SS	ă	Ó	1	ŏ	ĭ	ŏ	ŏ	ò	ŏ	ŏ	ŏ	ŏ	ŏ	ŏ	ŏ	1	ž	ŏ	.264
Apr 02	VANDERBILT	*ss	3	Ŏ	Ó	ŏ	Ó	ŏ	ŏ	ŏ	ŏ	Ŏ	ŏ	ŏ	ŏ	ŏ	Ž	1	3	ŏ	.256
Apr 03	VANDERBILT	*ss	Ž	Ŏ	Ŏ	Ŏ	Ŏ	Ŏ	Ŏ	Ŏ	Ŏ	Ŏ	Ĩ	Ĩ	Ŏ	Ŏ	ō	Ò	1	Ŏ	.250
Apr 06	MCNEESE STATE	*ss	3	3	1	1	Õ	Ő	Õ	1	Ő	Ő	Ó	Ó	Õ	Õ	Õ	Ž	2	Ő	.253
Apr 09	at Kentucky	*ss	4	2	2	0	0	0	0	0	0	0	1	0	0	0	1	3	2 2	1	.263
Apr 10	at Kentucký	*ss	4	1	3	1	0	0	0	1	0	0	0	0	0	0	0	3	1	0	.282
Apr 11	at Kentucky	*ss	4	0	3	1	0	1	0	Q	0	0	0	0	0	0	Q	2	3	1	.299
Apr 15	SOUTH CÁROLINA	*ss	3	Q	0	0	0	0	0	1	0	0	0	0	0	0	1	1	2	0	.291
Apr 17	SOUTH CAROLINA-1	*ss	2	1	0	0	0	0	0	1	0	0	Q	0	Q	0	1	1	5	0	.286
Apr 17	SOUTH CAROLINA-2	*SS	3	0	0	0	0	0	0	0	0	0	0	0	0	0	0	1	3	0	.278
Apr 20	UL-MONROE	*SS	4			0	0	0	0	0	0	0	0	0	0	0	0	4	4	0	.277
Apr 22 Apr 23	at Ole Miss at Ole Miss	*SS	4	1	2		0	0	0	0	0	0	0	0	0	0	0 4	2	3 4	0	.285 .276
Apr 23 Apr 24	at Ole Miss	*ss *ss	4	1	2	1	0	0	1	0	0	0	0		0	0	0	2	4	0	.276
Apr 24 Apr 27	GRAMBLING STATE	\$5 *SS	4	1	2	1	0	0	1	0	0	0	0	0	Ő	0	0	3 2	3	0	.282
Apr 30	ARKANSAS	*SS	3	6	Ó	0	ŏ	Ő	0	Ő	Ő	ŏ	Ő	ŏ	ŏ	ň	1	3	2	ŏ	.283
May 01	ARKANSAS-1	*SS	3	õ	ŏ	ŏ	ŏ	Ő	Ő	ŏ	ŏ	Ő	Ő	Ő	ŏ	1	2	4	0	Ő	.203
May 01	ARKANSAS-2	*SS	ă	ŏ	ŏ	ŏ	ŏ	ŏ	ŏ	ĭ	ŏ	ŏ	ŏ	ŏ	ŏ	Ó	3	Ō	2	ŏ	.271
May 03	SOUTHERN	*ss	ĭ	ĭ	ŏ	ĭ	ŏ	ŏ	ŏ	1	ŏ	ŏ	ŏ	ŏ	Ĭ	ŏ	ŏ	ŏ	3	ŏ	.269
Totals		42gs	145	27	39	21	Ž	1	7	13	4	Ŏ	4	6	1	Ž	39	65	93	6	.269
		0																			

On base pct. .344 • Slugging pct. .441

#30 Trent Vietmeier - 13 appearances (All games)

Date Feb 21	Opponent AIR FORCE	GS	IР 1.0	Н ()	R ()	ER 0	BB ()	so 2	2B ()	3B 0	HR 0	WP 0	вк 0	НВР ()	IBB ()	Score 5-6	W-L 0-0	Sv 0	ERA 0.00	NР 13
Feb 27	YOUNGSTOWN STAT		0.1	Ŏ	Ĭ	Ĩ	Ĭ	Ō	Ŏ	Ŏ	Ŏ	Ŏ	Ŏ	Ŏ	Ŏ	5-3	Ŏ-Ŏ	Ŏ	6.75	9
Mar 13	UT SAN ANTONIO		0.0	1	2	2	1	0	0	0	1	0	0	0	0	10-9	0-0	0	20.25	9
Mar 14	UT SAN ANTONIO		0.1	2	3	2	0	0	1	0	0	0	0	0	0	13-12	0-0	0	27.00	12
Mar 30	SOUTH ALABAMA		0.2	1	1	1	0	0	0	Q	0	0	0	0	0	11-1	0-0	0	23.14	10
Apr 02	VANDERBILT		1.1	1	0	0	0	Q	0	1	Q	0	0	0	0	2-11	0-0	0	14.73	25
Apr 06	MCNEESE STATE		1.0	Q	0	0	0	1	Q	0	0	0	0	0	0	14-1	0-0	0	11.57	14
Apr 09	at Kentucky		1.0	1	0	0	Q	1	1	0	0	0	0	Q	0	15-2	0-0	0	9.53	10
Apr 11	at Kentucký		1.1	1	0	Q	1	0	Q	Q	Q	0	0	1	0	4-13	0-0	0	7.71	20
Apr 17	SOUTH CAROLINA-2		0.1	1	Q	0	0	0	0	0	0 0	Ŭ	0	0	0	0-9	0-0	0	7.36	19
Apr 27	GRAMBLING STATE		1.0	1	0	0	1	2	0	0	Ŭ	Ŭ	0	0	Ŭ	7-0	0-0	Ŭ	6.48	19
May 01 May 03	ARKANSAS-1		1.0	2	1		0	0	1	0	0	Ŭ	0	0	0	10-17 10-2	0-0	0	6.75	20
Totals	SOUTHERN	Δ	<u>0.2</u> 10.0	11	8	- 4	- 1	<u></u>	2	1	1	0	0	1		106-86	<u>0-0</u> 0-0	0	6.30 6.30	
TOLAIS		0	10.0	11	0	1	4	0	3	1	1	0	0	1	0	100-00	0-0	0	0.50	-

#27 Jake Wyeth - 22 games (All games)

Date Feb 22 Feb 26 Feb 27 Feb 27 Mar 03 Mar 05 Mar 06 Mar 07 Mar 09 Mar 13 Mar 14 Mar 16 Mar 20 Mar 27 Apr 01 Apr 06 Apr 17 Apr 20 Apr 22 Apr 27 May 01	Opponent LOUISIANA TECH YOUNGSTOWN STAT YOUNGSTOWN STAT NICHOLLS NICHOLLS ORAL ROBERTS ORAL ROBERTS ORAL ROBERTS ORAL ROBERTS TEXAS SOUTHERN UT SAN ANTONIO UT SAN ANTONIO UT SAN ANTONIO UT SAN ANTONIO SOUTHEASTERN LA. MISSISSIPPI STATE at Tennessee VANDERBILT MCNEESE STATE SOUTH CAROLINA-2 UL-MONROE at Ole Miss GRAMBLING STATE ARKANSAS-1	Pos c *c ph/c *c c ph/c ph *c c c c c c c c c c c c c c c c c c c	AB 20324111313102101021	R 1 0 0 0 0 0 0 0 0 0 0 0 0 0 0 0 0 0 0	H10201000000000000000000000000000000000	RBI 4 0 0 0 0 0 0 0 0 0 0 0 0 0 0 0 0 0 0	2B 1 0 0 0 0 0 0 0 0 0 0 0 0 0 0 0 0 0 0	3B 0 0 0 0 0 0 0 0 0 0 0 0 0 0 0 0 0 0 0	H 000000000000000000000000000000000000	BB 100000000000000000000000000000000000	SB 000000000000000000000000000000000000	CS 000000000000000000000000000000000000	HBP 0 0 0 0 0 0 0 0 0 0 0 0 0 0 0 0 0 0 0	SAC 0 0 0 0 0 0 0 0 0 0 0 0 0 0 0 0 0 0 0	SF 000000000000000000000000000000000000	GDP 0 0 0 0 0 0 0 0 0 0 0 0 0 0 0 0 0 0 0	K00011110011000100021	PO 4 3 8 2 7 2 4 0 13 1 9 4 1 6 2 1 0 2 3 1 0 2 3 1 0 2	A 0 1 0 2 0 0 0 0 0 0 0 0 1 1 0 0 0 0 0 0	E 0 0 0 0 0 0 0 0 0 0 0 0 0 0 0 0 0 0 0	Avg .500 .500 .429 .364 .338 .286 .235 .222 .190 .182 .182 .182 .167 .160 .154 .154 .148 .148 .138
Apr 27 May 01 <u>May 03</u> Totals			0 2 1 30	0 0 0 1	0 0 0 4	0 0 0 6	0 0 0 2	000000000000000000000000000000000000000	000000000000000000000000000000000000000	0 0 0 3	000000000000000000000000000000000000000	0 0 0	0 0 0	000000000000000000000000000000000000000	0 0 0 2	0 0 0	0 2 1 13	0 2 75	0 0 7	0 0 0	

On base pct. .200 • Slugging pct. .200





Zach Arnold

Year	avg	gp-gs	ab	r	h	2b	3b	hr	rbi	tb	slg%	bb	hbp	S 0	gdp	ob%	ef	ch	sb-att	ро	а	е	fld%
2020	.000	<u>99-93</u> 2-0	2	0	0	0	0	0	0	0	.000	0	0	0	<u>90p</u> 0	.000	0	0	0-0	<u>po</u>	 1	1	.500
2021	.243	34-27	107	17	26	1	Ő	5	17	42	.393	7	1	31	1	.291	2	2	2-3	37	66	5	.954
TOTAL	.239	36-27	109	17	26	1	0	5	17	42	.385	7	1	31	1	.286	2	2	2-3	37	67	6	.945
SINGLE-GAME HIGHS [all- Hits: 4, UT San Antonio, Mai Doubles: 1, Oral Roberts, Ma Home runs: 1, 5 times Total bases: 7, UT San Anto RBI: 2, 4 times Runs scored: 3, Southern, M Walks: 1, 7 times Hit by pitch: 1, McNeese Stat Struck out: 3, Youngstown S Sac flies: 1, South Carolina, Sac bunts: 1, McNeese Stat At bats: 6, UT San Antonio, 1 Stolen bases: 1, Grambling S Caught stealing: 1, UT San A Field chances: 8, Oral Rober Putouts: 3, 4 times Assists: 6, Arkansas, Apr 30	 14, 202 ar 06, 20 nio, Mar lar 03, 2 te, Apr 0 tate, Fei Apr 17, e, Apr 06 Mar 13, State, Ap Antonio, ts, Mar 	14, 2021 14, 2021 021 06, 2021 2021; Gra 5, 2021; at 2021; UT 2021; UT 2021; UT 2021; UT 2021; UT	mbling S Ole Mis San Ant I; UT Sa	State, Api ss, Api onio, N	Apr 27 r 23, 2 Var 14	, 2021 021 , 2021	,		nnesse	ee, Ma	ır 27, 20	21											
								C	ade	Belo	S0												
Year	avg	gp-gs	ab	r	h	2b	3b	hr	rbi	tb	slg%	bb	hbp	so	gdp	ob%	sf	sh	sb-att	po	а	е	fld%
2019	.279	62-58	219	30	61	3	0	10	52	94	.429	19	5	41	<u><u> </u></u>	.339	8	0	1-2	338	23	4	.989
2020	.313	17-17	64	6	20	4	1	1	12	29	.453	4	0	6	2	.353	0	0	0-0	135	4	0	1.000

			-									-	-	_		-	-				-	
2021	.244 41-37	131	15	32	7	1	3	27	50	.382	20	8	17	2	.370	3	0	0-0	5	0	0	1.000
TOTAL	.273 120-112	414	51	113	14	2	14	91	173	.418	43	13	64	10	.351	11	0	1-2	478	27	4	.992

SINGLE-GAME HIGHS [all-time ranking]: Hits: 3, 10 times Doubles: 2 [t-4th], Indiana, Feb 15, 2020 Triples: 1 [t-5th], Southern, Feb 18, 2020; UT San Antonio, Mar 13, 2021 Home runs: 2 [t-2nd], California, Mar 09, 2019; Ole Miss, May 05, 2019 Total bases: 9, Ole Miss, May 05, 2019 RBI: 4, at Kentucky, Apr 09, 2021; vs UL Lafayette, Apr 16, 2019; Southern, Feb 27, 2019 Runs scored: 3, Ole Miss, May 05, 2019 Walks: 3, at UL Lafayette, Feb 24, 2021; Nicholls, Feb 27, 2021 Hit by pitch: 1, 13 times Struck out: 3, at Texas, Mar 03, 2019 Sac flies: 1, 11 times At bats: 7 [t-3rd], UT San Antonio, Mar 14, 2021 Stolen bases: 1, Bryant, Feb 22, 2019 Caught stealing: 1, at Missouri, Apr 12, 2019; at Mizzou, Apr 12, 2019 Field chances: 14, 4 times Putouts: 14, at Missouri, Apr 12, 2019; at Mizzou, Apr 12, 2019; Eastern Kentucky, Feb 22, 2020 Assists: 2, Kentucky, Mar 17, 2019





Drew Bianco

¥			- 1-	_		01-	21	h.,		41-	- 1 0/		b b a			0/		- 1-	-1 -44		_		£110/
Year	avg	gp-gs	ab	<u>r</u>	<u>h</u>	2b	<u>3b</u>	hr	rbi	tb	slg%	bb 	hbp	<u>so</u>	gdp	<u>ob%</u>			sb-att	po	<u>a</u>	<u>e</u>	fld%
2019	.176	39-16	68	16	12	3	0	3	14	24	.353	7	12	23	0	.348	2	2	1-1	51	15	4	.943
2020 2021	.074 .228	13-8 32-14	27	9	2	1	0	0	2	3	.111 .439	7	1	10 21	0	.286	0	1	2-2 2-4	11	1 25	0	1.000 .980
			57 150	9	13	0	0	4	14 30	25 52	.439 .342	8	2	21 54	0 0	.343	0	1	2-4 5-7	24	25 41	1	
TOTAL	.178	84-38	152	34	27	4	0	7	30	52	.342	22	15	54	0	.335	2	4	0- <i>1</i>	86	41	5	.962
SINGLE-GAME HIGHS [al Hits: 2, Lamar, Apr 23, 201 Doubles: 1, 4 times Home runs: 2 [t-2nd], Nich Total bases: 8, Nicholls, Fe RBI: 3, Lamar, Apr 23, 2019 Runs scored: 3, Nicholls, F Walks: 3, UMass Lowell, M Hit by pitch: 1, 14 times Struck out: 3, Air Force, Fe Sac flies: 1, Florida, Apr 20 Sac bunts: 1, 4 times At bats: 6, Air Force, Feb 1 Stolen bases: 1, 5 times Caught stealing: 1, Oral Ro Field chances: 9, Southeastern Li Assists: 4, 5 times	9; Nicholl olls, Feb : b 27, 202 9 eb 27, 20 ar 06, 202 b 17, 201 , 2019; vs 7, 2019 berts, Ma tern La.,	s, Feb 27, 27, 2021 1 21 20 9 5 Mississip r 07, 2021 Feb 19, 20	pi State ; UT Sa	, May	24, 20	19		21															
								Co	lier (Cran	ford												
																			•				
Year	avg	gp-gs	ab	<u>r</u>	<u>h</u>	2b	<u>3b</u>	hr	rbi	tb	slg%	bb	hbp	<u>so</u>	gdp	ob%		sh	sb-att	po	<u>a</u>	<u>e</u>	fld%
2020	.286	15-11	28	5	8	2	0	0	6	10	.357	2	3	7	1	.394	0	5	0-1	13	27	0	
2021	.128	28-10	39	7	5	1	0	0	4	6	.154	4	1	13	1	.227	0	2	0-0	17	50	2	.971
TOTAL	.194	43-21	67	12	13	3	0	0	10	16	.239	6	4	20	2	.299	0	7	0-1	30	77	2	.982
SINGLE-GAME HIGHS [al Hits: 3, UMass Lowell, Mar Doubles: 1, Southeastern L Total bases: 3, UMass Low PBI: 2, UMass Lowell, Mar	07, 2020 .a., Mar 0 rell, Mar 0	3, 2020; A 7, 2020					sas M	1ov 01	2021														

Total bases: 3, UMass Lowell, Mar 07, 2020 RBI: 2, UMass Lowell, Mar 06, 2020; UMass Lowell, Mar 07, 2020; Arkansas, May 01, 2021 Runs scored: 3, UMass Lowell, Mar 07, 2020 Walks: 1, 6 times Hit by pitch: 1, 4 times Struck out: 2, Eastern Kentucky, Feb 23, 2020; Arkansas, May 01, 2021 Sac bunts: 1, 7 times At bats: 4, 4 times Caught stealing: 1, vs Oklahoma, Mar 01, 2020 Field chances: 10, Vanderbilt, Apr 03, 2021 Putouts: 4, Vanderbilt, Apr 03, 2021; Mississippi State, Mar 20, 2021





Giovanni DiGiacomo

Year	avg	gp-gs	ab	r	h	2b	3b	hr	rbi	tb	slg%	bb	hbp	so	gdp	ob%	sf	sh	sb-att	ро	а	е	fld%
2019	.275	53-33	138	31	38	3	1	1	15	46	.333	22	2	46	1	.376	3	1	6-8	40	0	0	1.000
2020	.351	13-12	37	9	13	2	1	0	4	17	.459	5	0	12	0	.429	0	1	5-6	33	0	0	1.000
2021	.344	19-18	61	14	21	4	1	0	9	27	.443	3	2	16	1	.394	0	2	5-7	29	0	0	1.000
TOTAL	.305	85-63	236	54	72	9	3	1	28	90	.381	30	4	74	2	.388	3	4	16-21	102	0	0	1.000
SINGLE-GAME HIGHS [a	II-time ran	kinal:																					
Hits: 4, Arkansas, May 01,		51																					
Doubles: 1, 9 times																							
Triples: 1 [t-5th], Texas A&	M, Apr 06	6, 2019; A	ir Force,	Feb 2	21, 202	21; UM	ass Lo	owell, I	Mar 08	3, 2020	0												
Home runs: 1, vs Mississip	pi State, I	May 22, 20	019																				
Total bases: 5, UMass Lov	,		Arkansas	s, May	01, 20	021; vs	Missi	ssippi	State,	May 2	22, 2019)											
RBI: 3, vs Mississippi State																							
Runs scored: 3, at Kentuck	xy, Apr 09	, 2021; Br	yant, Fe	b 22, 2	2019; l	JMass	Lowe	ll, Mar	06, 20	020													
Walks: 2, 4 times																							
Hit by pitch: 1, 5 times																							
Struck out: 3, 6 times	~~ ~~ ~				~~		• •				~~ ~~												
Sac flies: 1, California, Mar	08, 2019	; at Missis	sippi Sta	ate, Ma	ar 30,	2019;	vs Mis	sissipp	pi State	e, May	y 22, 20	19											
Sac bunts: 1, 4 times		00.0040																					
At bats: 6, vs Mississippi S	tate, May	22, 2019																					
Stolen bases: 2, 4 times																							
Caught stealing: 1, 5 times		00101	M:	A 1	4 004	0																	
Field chances: 9, at Misson						9																	
Putouts: 9, at Missouri, Ap	14, 2019	, at Mizzo	u, Apr 1	4, 201	9																		
								Bra	den	Dou	ghty												
Year	avg	ap-as	ab	r	h	2b	3b	hr	rbi	tb	slg%	bb	hbp	so	adp	ob%	sf	sh	sb-att	po	а	e	fld%

Year	avg	gp-gs	ab	r	h	2b	3b	hr	rbi	tb	slg%	bb	hbp	so	gdp	ob%	sf	sh	sb-att	ро	а	е	fld%
2018	.000	15-0	3	2	0	0	0	0	0	0	.000	2	2	2	0	.571	0	0	0-0	16	1	1	.944
2019	.077	16-0	13	2	1	0	0	0	0	1	.077	3	0	8	0	.250	0	0	0-0	42	2	0	1.000
2020	.000	4-0	2	0	0	0	0	0	0	0	.000	0	0	1	0	.000	0	0	0-0	0	2	0	1.000
2021	.231	20-0	13	2	3	0	0	0	2	3	.231	3	0	5	0	.375	0	0	0-0	31	1	1	.970
TOTAL	.129	55-0	31	6	4	0	0	0	2	4	.129	8	2	16	0	.341	0	0	0-0	89	6	2	.979

SINGLE-GAME HIGHS [all-time ranking]:

Hits: 1, McNeese State, Apr 06, 2021; Southern, Mar 03, 2021; Arkansas, May 01, 2021

Total bases: 1, McNeese State, Apr 06, 2021; Southern, Mar 03, 2021; Arkansas, May 01, 2021

RBI: 2, Southern, Mar 03, 2021

Runs scored: 1, McNeese State, Apr 06, 2021; Arkansas, May 01, 2021

Walks: 1, Grambling State, Apr 27, 2021; Oral Roberts, Mar 05, 2021; Arkansas, May 01, 2021 Struck out: 1, 6 times

At bats: 2, at Kentucky, Apr 11, 2021; Nicholls, Feb 27, 2021; Southern, Mar 03, 2021

Field chances: 6, Grambling State, Apr 27, 2021

Putouts: 6, Grambling State, Apr 27, 2021

Assists: 1, McNeese State, Apr 06, 2021; Southern, Feb 18, 2020; UMass Lowell, Mar 07, 2020





Cade Doughty

Year	avg	gp-gs	ab	r	h	2b	3b	hr	rbi	tb	slg%	bb	hbp	so	gdp	ob%	sf	sh	sb-att	ро	а	е	fld%
2020	.278	16-16	54	7	15	1	0	2	12	22	.407	5	3	8	<u>3-r</u> 1	.365	1	0	4-5	19	27	4	.920
2021	.311	39-39	151	30	47	7	2	10	42	88	.583	14	2	27	4	.366	5	Ő	1-1	27	69	7	.932
TOTAL	.302	55-55	205	37	62	8	2	12	54	110	.537	19	5	35	5	.366	6	0	5-6	46	96	11	.928
SINGLE-GAME HIGHS [al Hits: 4, McNeese State, Ap Doubles: 2 [t-4th], McNeese Triples: 1 [t-5th], Nicholls, f Home runs: 2 [t-2nd], UT S Total bases: 8, UT San Ant RBI: 6, UT San Antonio, Ma Runs scored: 2, 7 times Walks: 3, UT San Antonio, Mi tby pitch: 1, 5 times Struck out: 2, 11 times Sac flies: 1, 6 times At bats: 6, at UL Lafayette, Stolen bases: 1, 4 times Caught stealing: 1, Southea Field chances: 7, vs Baylor, Feb 2 Assists: 4, 4 times	-time ran r 06, 202 e State, <i>A</i> Feb 27, 21 an Anton onio, Mar ar 13, 202 Mar 14, 2 Feb 24, 2 stern La. Feb 29,	king]: 2021; South io, Mar 13 13, 2021 1 021; UT S 021; UT S , Mar 03, 2	21 hern, Ma , 2021 San Anto	iy 03, :	2021		_						-		-			-					
								G	avin	Dug	as												
Year	avg	gp-gs	ab	r	h	2b	3b	hr	rbi	tb	slg%	bb	hbp	S0	gdp	ob%	sf	sh	sb-att	ро	а	е	fld%
2010	196	10 10	12	1	0	2	0	0	6	10	222	5	0	12	1	265	1	0	1 1	25	15	0	1 000

Year	avg	gp-gs	ab	r	h	2b	3b	hr	rbi	tb	slg%	bb	hbp	SO	gdp	ob%	sf	sh	sb-att	ро	а	е	fld%
2019	.186	19-10	43	1	8	2	0	0	6	10	.233	5	0	13	1	.265	1	0	1-1	25	15	0	1.000
2020	.286	13-7	28	6	8	0	0	3	5	17	.607	4	2	10	0	.412	0	0	0-1	11	11	0	1.000
2021	.288	43-43	160	37	46	11	1	12	46	95	.594	14	8	42	3	.370	2	0	1-5	68	3	1	.986
TOTAL	.268	75-60	231	44	62	13	1	15	57	122	.528	23	10	65	4	.356	3	0	2-7	104	29	1	.993

SINGLE-GAME HIGHS [all-time ranking]:

Hits: 3, at UL Lafayette, Feb 24, 2021; Youngstown State, Feb 26, 2021; UT San Antonio, Mar 14, 2021

Doubles: 2 [t-4th], UT San Antonio, Mar 14, 2021

Triples: 1 [t-5th], at Kentucky, Apr 10, 2021

Home runs: 2 [t-2nd], UMass Lowell, Mar 08, 2020

Total bases: 8, UMass Lowell, Mar 08, 2020

RBI: 6, Louisiana Tech, Feb 22, 2021

Runs scored: 3, Louisiana Tech, Feb 22, 2021; UT San Antonio, Mar 14, 2021; Southeastern La., Mar 16, 2021

Walks: 2, 4 times

Hit by pitch: 1, 10 times Struck out: 3, at Kentucky, Apr 11, 2021; at Nicholls, Feb 19, 2020

Sac flies: 1, Vanderbilt, Apr 03, 2021; at Ole Miss, Apr 24, 2021; Ole Miss, May 03, 2019

At bats: 6, UT San Antonio, Mar 14, 2021; at Tennessee, Mar 27, 2021; Ole Miss, May 05, 2019

Stolen bases: 1, at Alabama, Apr 28, 2019; Oral Roberts, Mar 05, 2021

Caught stealing: 1, 4 times

Field chances: 8, Bryant, Feb 24, 2019

Putouts: 8, Bryant, Feb 24, 2019

Assists: 4, Indiana, Feb 15, 2020





Devin Fontenot

Year	avg	gp-gs	ab	r	h	2b	3b	hr	rbi	tb	slg%	bb	hbp	so	gdp	ob%	sf	sh	sb-att		ро	а	е	fld%
2018	.000	0-0	0	0	0	0	0	0	0	0	.000	0	0	0	0	.000	0	0	0-0		1	4	1	.833
2019	.000	0-0	0	0	0	0	0	0	0	0	.000	0	0	0	0	.000	0	0	0-0		4	4	0	1.000
2020	.000	0-0	0	0	0	0	0	0	0	0	.000	0	0	0	0	.000	0	0	0-0		0	1	0	1.000
2021	.000	0-0	0	0	0	0	0	0	0	0	.000	0	0	0	0	.000	0	0	0-0		2	4	0	1.000
TOTAL	.000	0-0	0	0	0	0	0	0	0	0	.000	0	0	0	0	.000	0	0	0-0		7	13	1	.952
Year	era	w-l	арр	gs	cg	sho	sv	i	p h	1	r er	bb	SO	2b	3b	hr		bf	bavg	wp	hbp	bk	sfa	sha
<u>Year</u> 2018	era 6.18	w-I 3-1	арр 29	gs 2	cg 0	sho 0/2	sv 0	ij 39.1	r			bb 15		2b 9		<u>hr</u> 5	17	-	bavg .232	wp 1	hbp 7	bk 0	sfa 0	sha 3
				U U	U		-		1 35	2	9 27		44		0			76	Ŭ	wp 1 4	hbp 7 9	bk 0 0	sfa 0 0	
2018	6.18	3-1	29	2	0	0/2	-	39.	1 35 0 33	2 2	9 27	15	44 54	9	0	5	17 21	76	.232	1	7	bk 0 0 0	0	
2018 2019	6.18 3.71	3-1 5-4	29 28	2	0	0/2 0/2	0 7	39. 51.(1 35 0 33 0 5	2 2	9 27 3 21 1 1	15 25	44 54 17	9	0 0 0	5 4	17 21	76 18 39	.232 .180	1	7 9	bk 0 0 0 1	0	3 1

SINGLE-GAME HIGHS [all-time ranking]:

Innings pitched: 5.0, Kentucky, Mar 16, 2019

Walks allowed: 3, 5 times

Strikeouts: 5, 4 times

Batters faced: 18, vs South Carolina, May 21, 2019

Field chances: 2, at UL Lafayette, Feb 24, 2021; Kentucky, Mar 16, 2019; vs UL-Lafayette, Mar 27, 2018

Putouts: 1, 6 times

Assists: 2, Kentucky, Mar 16, 2019

Runners CS: 1, at Auburn, May 19, 2018

								Já	acol	o Ha	sty														
Year	avg	gp-gs	ab	r	h	2b	3b	hr	rbi	tb	s	lg%	bb	hbp	so	gdp	ob%	sf	sh	sb-att		ро	а	e	fld%
2020	.000	0-0	0	0	0	0	0	0	0	0	.(000	0	0	0	0	.000	0	0	0-0		0	1	0	1.000
2021	.000	0-0	0	0	0	0	0	0	0	0	.(000	0	0	0	0	.000	0	0	0-0		1	1	1	.667
TOTAL	.000	0-0	0	0	0	0	0	0	0	0	.(000	0	0	0	0	.000	0	0	0-0		1	2	1	.750
Year	era	w-l	арр	gs	cg	sho	sv	i	р	h	r	er	bb	S 0	2b) 3b	hr		bf	bavg	wp	hbp	bk	sfa	<u>sha</u>
2020	0.00	0-0	7	0	0	0/0	0	4.	2	1	0	0	7	4	0	0 0	0		24	.071	1	1	0	1	1
2021	3.75	0-0	14	0	0	0/1	0	12.	0	13	9	5	7	9	1	0	0		61	.255	7	3	0	0	0
TOTAL	2.70	0-0	21	0	0	0/1	0	16.	2	14	9	5	14	13	1	0	0		85	.215	8	4	0	1	1

SINGLE-GAME HIGHS [all-time ranking]:

Innings pitched: 2.0, Vanderbilt, Apr 01, 2021

Walks allowed: 2, Indiana, Feb 15, 2020; UMass Lowell, Mar 08, 2020

Strikeouts: 3, Vanderbilt, Apr 01, 2021

Batters faced: 13, Oral Roberts, Mar 05, 2021

Field chances: 2, Vanderbilt, Apr 01, 2021

Putouts: 1, Vanderbilt, Apr 01, 2021

Assists: 1, Oral Roberts, Mar 05, 2021; UMass Lowell, Mar 08, 2020



2021 LSU Baseball Individual Career History



Ma'Khail Hilliard

Year	avg	gp-gs	ab	r	h	2b	3b	hr	rbi	tb	slg%	bb	hbp	so	gdp	ob%	sf	sh	sb-att		ро	а	е	fld%
2018	.000	0-0	0	0	0	0	0	0	0	0	.000	0	0	0	0	.000	0	0	0-0		5	8	2	.867
2019	.000	0-0	0	0	0	0	0	0	0	0	.000	0	0	0	0	.000	0	0	0-0		3	4	0	1.000
2020	.000	0-0	0	0	0	0	0	0	0	0	.000	0	0	0	0	.000	0	0	0-0		1	0	0	1.000
2021	.000	0-0	0	0	0	0	0	0	0	0	.000	0	0	0	0	.000	0	0	0-0		1	1	0	1.000
TOTAL	.000	0-0	0	0	0	0	0	0	0	0	.000	0	0	0	0	.000	0	0	0-0		10	13	2	.920
Year	era	w-l	арр	gs	cg	sho	sv	ip	h		r er	bb	SO	2b	3b	hr		bf	bavg	wp	hbp	bk	sfa	sha
2018	3.79	9-5	17	12	1	0/1	0	76.0	70	32	2 32	31	70	17	0	4	32	29	.247	11	6	0	4	5
2019	5.32	0-4	21	6	0	0/1	0	44.0	43	29	9 26	16	57	5	0	6	19	95	.250	11	4	1	1	2
2020	0.00	1-0	1	0	0	0/0	0	1.0	0	() 0	1	1	0	0	0		4	.000	0	0	0	0	0
2021	5.04	4-0	15	2	0	0/3	0	25.0	23	14	14	8	27	2	1	1	1()9	.245	1	5	0	2	0
TOTAL	4.44	14-9	54	20		0/5		146.0	136	75	5 72	56	155	24			63		.246	23	15			

SINGLE-GAME HIGHS [all-time ranking]:

Innings pitched: 7.1, at Auburn, May 18, 2018

Walks allowed: 5, Alabama, May 12, 2018

Strikeouts: 9, Mississippi State, Mar 31, 2018

Batters faced: 30, at Auburn, May 18, 2018

Field chances: 2, at Texas A&M, Apr 07, 2018; at Ole Miss, Apr 27, 2018; Hawaii, Mar 11, 2018

Putouts: 1, 11 times

Assists: 1, 13 times

Runners CS: 1, 5 times

								Α	J La	bas	6													
Year	avg	gp-gs	ab	r	h	2b	3b	hr	rbi	tb	slg%	bb	hbp	SO	gdp	ob%	sf	sh	sb-att		ро	а	е	fld%
2018	.000	0-0	0	0	0	0	0	0	0	0	.000	0	0	0	0	.000	0	0	0-0		2	7	0	1.000
2020	.000	0-0	0	0	0	0	0	0	0	0	.000	0	0	0	0	.000	0	0	0-0		0	4	0	1.000
2021	.000	0-0	0	0	0	0	0	0	0	0	.000	0	0	0	0	.000	0	0	0-0		2	2	0	1.000
TOTAL	.000	0-0	0	0	0	0	0	0	0	0	.000	0	0	0	0	.000	0	0	0-0		4	13	0	1.000
Year	era	w-l	арр	gs	cg	sho	sv	ip	h		r er	bb) SO	2b) 3b	hr		bf	bavg	wp	hbp	bk	sfa	sha
2018	3.48	6-2	13	10	1	1/1	0	54.1	54	2	21 21	7	32	13	; 1	3	2	23	.256	3	2	0	1	2
2020	3.55	1-2	4	4	0	0/0	0	25.1	16	1	0 10	3	3 20	2	! 1	3	9	96	.178	0	2	0	1	0
2021	4.22	3-1	11	11	1	0/0	0	64.0	72	3	30 30	11	59	14	2	7	2	77	.282	0	8	0	1	2
TOTAL	3.82	10-5	28	25	2	1/1	0	143.2	142	6	61 61	21	111	29	4	13	5	96	.255	3	12	0	3	4

SINGLE-GAME HIGHS [all-time ranking]:

Innings pitched: 9.0 [t-1st], at Ole Miss, Apr 23, 2021; Lamar, Apr 24, 2018

Walks allowed: 2, Youngstown State, Feb 27, 2021; at Tennessee, Mar 28, 2021

Strikeouts: 9, Lamar, Apr 24, 2018

Batters faced: 37 [t-1st], at Ole Miss, Apr 23, 2021

Field chances: 2, at Tulane, Apr 18, 2018; Lamar, Apr 24, 2018; Indiana, Feb 15, 2020

Putouts: 1, 4 times

Assists: 2, at Tulane, Apr 18, 2018; Indiana, Feb 15, 2020

Runners CS: 1, Youngstown State, Feb 27, 2021; Arkansas, May 01, 2021



2021 LSU Baseball Individual Career History



Landon Marceaux

Year	avg	gp-gs	ab	r	h	2b	3b	hr	rbi	tb	slg%	bb	hbp	so	gdp	ob%	sf	sh	sb-att		ро	а	е	fld%
2019	.000	0-0	0	0	0	0	0	0	0	0	.000	0	0	0	0	.000	0	0	0-0		4	7	0	1.000
2020	.000	0-0	0	0	0	0	0	0	0	0	.000	0	0	0	0	.000	0	0	0-0		0	1	0	1.000
2021	.000	0-0	0	0	0	0	0	0	0	0	.000	0	0	0	0	.000	0	0	0-0		1	6	0	1.000
TOTAL	.000	0-0	0	0	0	0	0	0	0	0	.000	0	0	0	0	.000	0	0	0-0		5	14	0	1.000
Year	era	w-l	app	gs	cg	sho	sv	ip	h		r er	bb	so	2b	3b	hr		bf	bavg	wp	hbp	bk	sfa	sha
2019	4.66	5-2	15	14	0	0/0	0	58.0	68	39	30	20	43	12	0	3	25	57	.293	7	3	0	0	2
2020	2.70	2-0	4	4	0	0/0	0	23.1	19	7	7	7	22	6	1	2	g	96	.224	2	1	0	2	1
															~					-	_		-	
2021	2.15	4-4	11	11	0	0/2	0	67.0	48	22	16	13	80	4	3	4	26	59	.196	8	5	0	2	4

SINGLE-GAME HIGHS [all-time ranking]:

Innings pitched: 8.0, Eastern Kentucky, Feb 22, 2020

Walks allowed: 4, at Texas, Mar 02, 2019

Strikeouts: 12, South Carolina, Apr 15, 2021

Batters faced: 29, Vanderbilt, Apr 01, 2021; at Kentucky, Apr 09, 2021

Field chances: 3, Arkansas, Apr 30, 2021; Army, Feb 16, 2019; at Arkansas, May 11, 2019

Putouts: 1, 4 times

Assists: 3, Army, Feb 16, 2019

Runners CS: 2, Mississippi State, Mar 20, 2021

Ale	x Milazzo

Year	avg	gp-gs	ab	r	h	2b	3b	hr	rbi	tb	slg%	bb	hbp	SO	gdp	ob%	sf	sh	sb-att	ро	а	е	fld%
2020	.186	16-13	43	9	8	1	0	1	6	12	.279	9	1	9	0	.340	0	0	3-4	105	14	0	1.000
2021	.173	34-29	75	9	13	2	1	0	5	17	.227	5	1	29	0	.235	0	3	0-1	217	19	2	.992
TOTAL	.178	50-42	118	18	21	3	1	1	11	29	.246	14	2	38	0	.276	0	3	3-5	322	33	2	.994

SINGLE-GAME HIGHS [all-time ranking]:

Hits: 2, vs Texas, Feb 28, 2020

Doubles: 1, at Ole Miss, Apr 24, 2021; Indiana, Feb 15, 2020; Nicholls, Feb 27, 2021

Triples: 1 [t-5th], Southern, May 03, 2021

Home runs: 1, vs Baylor, Feb 29, 2020

Total bases: 4, vs Baylor, Feb 29, 2020

RBI: 3, Indiana, Feb 15, 2020

Runs scored: 3, Eastern Kentucky, Feb 23, 2020 Walks: 3, UMass Lowell, Mar 06, 2020

Hit by pitch: 1, at Ole Miss, Apr 22, 2021; UMass Lowell, Mar 08, 2020

Struck out: 3, at Ole Miss, Apr 24, 2021

Sac bunts: 1, at Ole Miss, Apr 24, 2021; UT San Antonio, Mar 12, 2021; Arkansas, May 01, 2021

At bats: 5, at Ole Miss, Apr 23, 2021; at UL Lafayette, Feb 24, 2021

Stolen bases: 1, Indiana, Feb 15, 2020; Eastern Kentucky, Feb 21, 2020; Louisiana Tech, Feb 26, 2020

Caught stealing: 1, South Carolina, Apr 17, 2021; vs Baylor, Feb 29, 2020

Field chances: 18 [t-5th], UT San Antonio, Mar 13, 2021

Putouts: 17 [t-5th], UT San Antonio, Mar 13, 2021

Assists: 5, Eastern Kentucky, Feb 22, 2020

Runners CS: 2, Mississippi State, Mar 20, 2021



2021 LSU Baseball **Individual Career History**



Mitchell Sanford

Year	avg	gp-gs	ab	r	h	2b	3b	hr	rbi	tb	slg%	bb	hbp	so	gdp	ob%	sf	sh	sb-att	ро	а	е	fld%
2020	.250	9-4	12	5	3	0	0	0	2	3	.250	2	1	3	0	.400	0	1	1-1	2	0	0	1.000
2021	.288	29-8	52	12	15	2	1	1	6	22	.423	3	0	17	0	.327	0	1	0-0	27	0	0	1.000
TOTAL	.281	38-12	64	17	18	2	1	1	8	25	.391	5	1	20	0	.343	0	2	1-1	29	0	0	1.000
SINGLE-GAME HIGHS [all Hits: 2, 4 times Doubles: 1, at Kentucky, Al Triples: 1 [t-5th], McNeese Home runs: 1, UT San Ante Total bases: 4, UT San Ante RBI: 2, McNeese State, Ap Runs scored: 2, 4 times Walks: 1, 5 times Hit by pitch: 1, UMass Low Struck out: 3, Mississippi S Sac bunts: 1, at UL Lafayel	or 11, 202 State, A onio, Mar onio, Ma r 06, 202 ell, Mar 0 tate, Mar te, Feb 2	21; Mississi or 06, 2021 14, 2021 14, 2021 14, 2021 1; UT San 7, 2020 19, 2021 4, 2021; UI	Antonio	Mar 1	14, 202	21)																
At bats: 5, UT San Antonio	'																						
Field chances: 4, Mississip Putouts: 4, Mississippi Stat	,	,	21																				
								Tre	ent V	ietm	eier												
				1																			
Year	avg	gp-gs	ab	r	h	2b	3b	hr	rbi	tb	slg%	bb	hbp	S0	gdp	ob%	sf	sh	sb-att	ро	а	е	fld%
2018	.000	0-0	0	0	0	0	0	0	0	0	.000	0	0	0	0	.000	0	0	0-0	0	2	0	1.000
2019	.000	0-0	0	0	0	0	0	0	0	0	.000	0	0	0	0	.000	0	0	0-0	2	3	1	.833
TOTAL	.000	0-0	0	0	0	0	0	0	0	0	.000	0	0	0	0	.000	0	0	0-0	2	5	1	.875

Year	era	w-l	арр	gs	cg	sho	sv	ip	h	r	er	bb	SO	2b	3b	hr	bf	bavg	wp	hbp	bk	sfa	sha
2018	4.91	1-0	16	0	0	0/0	0	22.0	21	12	12	13	19	3	1	4	100	.263	5	5	2	2	0
2019	5.24	3-1	25	0	0	0/1	1	34.1	36	21	20	11	34	4	0	4	155	.267	2	4	0	1	4
2020	3.38	1-0	4	0	0	0/0	0	5.1	5	3	2	2	3	2	0	2	23	.238	2	0	0	0	0
2021	6.30	0-0	13	0	0	0/1	0	10.0	11	8	7	4	8	3	1	1	46	.275	0	1	0	1	0
TOTAL	5.15	5-1	58	0	0	0/2	1	71.2	73	44	41	30	64	12	2	11	324	.264	9	10	2	4	4

SINGLE-GAME HIGHS [all-time ranking]:

Innings pitched: 4.0, Kentucky, Mar 16, 2019

Walks allowed: 3, at Mississippi State, Mar 28, 2019

Strikeouts: 6, Kentucky, Mar 16, 2019

Batters faced: 18, Kentucky, Mar 16, 2019

Field chances: 2, Kentucky, Mar 16, 2019

Putouts: 1, California, Mar 09, 2019; Kentucky, Mar 16, 2019

Assists: 1, 6 times

Runners CS: 1, New Orleans, Feb 21, 2018; at Mississippi State, Mar 28, 2019; McNeese State, May 09, 2018

2021 LSU BASEBALL Team Game-by-Game for LSU (as of May 03, 2021) Batting (All games)

Date	Opponent	ab	r	h	rbi	2b	3b	hr	tb	bb	ibb	sb	cs	hbp	sac	sf	gdp	k	ро	а	е	lob	avg
Feb 20	AIR FORCE	31	6	8	6	0	0	1	11	11	0	2	0	2	0	1	0	5	27	4	1	15	.258
Feb 21	AIR FORCE	33	5	6	5	1	1	1	12	4	0	1	0	2	0	0	0	12	27	8	3	7	.219
Feb 22	LOUISIANA TECH	39	16	14	15	1	0	3	24	6	0	0	0	2	0	1	1	5	27	5	0	8	.272
Feb 24	at UL Lafayette	42	11	14	8	1	0	1	18	7	0	1	0	0	1	0	0	11	27	9	0	12	.290
Feb 26	YOUNGSTOWN STATE	34	6	11	6	2	0	4	25	1	0	1	0	0	0	0	1	11	27	12	1	5	.296
Feb 27	YOUNGSTOWN STATE	35	5	10	5	3	0	1	16	1	0	0	0	2	1	0	2	7	27	6	2	8	.294
Feb 27	NICHOLLS	37	14	13	13	3	1	4	30	9	0	2	0	1	0	0	1	9	27	10	1	9	.303
Mar 03	NICHOLLS	34	5	9	5	4	0	2	19	2	0	0	0	0	0	2	0	7	27	9	0	7	.298
Mar 03	SOUTHERN	38	16	11	14	2	0	4	25	7	0	3	0	2	0	0	0	9	27	8	0	7	.297
Mar 05	ORAL ROBERTS	34	7	9	6	1	0	0	10	3	0	1	0	1	0	1	2	7	27	13	1	5	.294
Mar 06	ORAL ROBERTS	39	12	15	11	2	0	0	17	3	0	0	1	2	0	0	0	9	27	8	1	8	.303
Mar 07	ORAL ROBERTS	33	1	6	1	0	1	0	8	4	0	1	2	1	0	0	0	9	27	9	3	10	.294
Mar 09	TEXAS SOUTHERN	33	10	10	9	2	1	1	17	7	0	2	0	0	0	1	1	5	27	6	0	7	.294
Mar 10	at New Orleans	37	5	8	4	1	1	0	11	4	0	2	0	1	0	1	0	14	27	4	0	11	.289
Mar 12	UT SAN ANTONIO	26	3	4	3	0	0	1	7	4	1	1	2	1	1	0	0	6	27	5	1	5	.282
Mar 13	UT SAN ANTONIO	47	10	12	10	2	1	4	28	4	1	0	2	2	0	0	0	8	39	10	2	6	.280
Mar 14	UT SAN ANTONIO	48	13	19	13	2	0	6	39	8	1	3	0	2	0	1	0	4	33	13	2	18	.289
Mar 16	SOUTHEASTERN LA.	31	10	9	10	2	0	2	17	8	0	0	0	0	0	0	0	11	27	11	1	5	.289
*Mar 19	MISSISSIPPI STATE	31	1	4	1	1	0	0	5	2	0	0	0	0	0	0	1	12	27	15	1	5	.282
*Mar 20	MISSISSIPPI STATE	31	0	5	0	0	0	0	5	3	0	0	0	0	0	0	1	10	27	12	1	7	.276
*Mar 21	MISSISSIPPI STATE	28	8	7	7	3	0	2	16	6	0	1	0	1	1	0	1	9	27	9	0	4	.275
*Mar 26	at Tennessee	31	1	5	1	0	0	1	8	2	0	0	0	1	0	0	1	12	24	7	1	6	.271
*Mar 27	at Tennessee	47	8	17	8	4	0	3	30	3	0	0	0	1	2	0	1	17	31	10	0	12	.276
*Mar 28	at Tennessee	32	2	9	2	1	0	1	13	1	1	3	0	0	0	0	1	9	23	13	0	7	.276
Mar 30	SOUTH ALABAMA	33	11	9	11	2	0	2	17	8	0	0	0	2	0	0	0	7	27	7	1	8	.276
*Apr 01	VANDERBILT	31	1	4	1	1	0	0	5	0	0	1	0	0	0	0	0	9	27	11	2	3	.271
*Apr 02	VANDERBILT	34	2	4	2	0	0	1	7	4	0	0	0	0	0	0	0	16	27	7	1	9	.266
*Apr 03	VANDERBILT	29	4	4	4	1	0	1	8	6	0	0	0	4	1	1	1	5	27	14	0	10	.262
Apr 06	MCNEESE STATE	32	14	12	13	3	1	1	20	5	0	0	1	3	2	1	0	3	27	9	0	5	.265
*Apr 09	at Kentucky	42	15	17	15	1	0	3	27	1	0	1	0	4	0	1	1	4	27	7	2	6	.203
*Apr 10	at Kentucky	35	8	11	8	1	1	1	17	6	0	1	0	1	0	2	0	11	27	7	1	9	.272
*Apr 11	at Kentucky	34	4	9	4	1	1	1	15	3	0	0	0	0	0	0	1	10	24	9	3	6	.272
*Apr 15	SOUTH CAROLINA	30	- 5	8	5	1	0	2	15	4	0	2	1	1	0	1	1	6	24	6	1	7	.272
*Apr 17	SOUTH CAROLINA	22	2	4	2	1	0	0	5	6	0	2	1	0	0	1	1	9	21	9	1	6	.272
	SOUTH CAROLINA	22	2	4 5	2	0	0	0	5	1	0	2	0	0	0	0	0	9 7	21	9	0	6	.269
*Apr 17 Apr 20		34	5		4	3		0	14	1	-	2	1	1	0	0	0	7	27	11	1	7	.209
	UL-MONROE		-	11			0	•			0	_	0		-	•	-	-				-	-
*Apr 22	at Ole Miss	39	5	11	4	1	0	1	15	1	0	1	0	1	0	0	0	6 15	27	9	2	9	.270
*Apr 23	at Ole Miss	39	7	13	7	2	0		18	4	1	3	1	0	3	0	0	15	27	12	0	12	.272
*Apr 24	at Ole Miss	38	9	13	9	3	0	2	22	2	0	0	0	1	2	2	0	11	24	6	0	9	.274
Apr 27	GRAMBLING STATE	34	7	12	7	3	0	2	21	4	0	1	1	1	0	1	0	3	27	9	0	9	.276
*Apr 30	ARKANSAS	29	0	3	0	0	0	0	3	0	0	0	0	0	0	0	0	10	27	13	2	2	.273
*May 01	ARKANSAS	38	10	14	8	3	0	2	23	5	0	0	1	0	0	0	1	6	27	8	0	6	.275
*May 01	ARKANSAS	28	5	7	5	0	0	1	10	3	0	1	0	1	3	0	0	11	27	8	0	6	.275
May 03	SOUTHERN	34	10	11	9	3	2	2	24	4	0	1	1	1	0	1	0	5	27	10	0	6	.276
Totals		1512	299	417	281	68	11	65	702	178	5	40	15	45	17	19	20	379	1185	397	39	335	.276

2021 LSU BASEBALL Team Game-by-Game for LSU (as of May 03, 2021) Pitching (All games)

Date	Opponent	ір	h	r	er	bb	so	2b	3b	hr	wp	bk	hbp	dp	ibb	score	w-l	sv	era
Feb 20	AIR FORCE	9.0	6	1	1	1	14	0	0	0	3	0	2	1	0	6-1	1-0	0	1.00
Feb 21	AIR FORCE	9.0	6	6	4	5	9	1	0	0	0	0	0	1	0	5-6	1-1	0	2.50
Feb 22	LOUISIANA TECH	9.0	14	7	7	5	16	0	1	3	3	0	0	1	0	16-7	2-1	0	4.00
Feb 24	at UL Lafayette	9.0	5	2	2	5	9	1	0	1	0	0	1	1	0	11-2	3-1	0	3.50
Feb 26	YOUNGSTOWN STATE	9.0	6	2	2	0	6	1	0	1	0	0	0	1	0	6-2	4-1	1	3.20
Feb 27	YOUNGSTOWN STATE	9.0	8	3	3	6	10	3	0	0	1	0	1	1	0	5-3	5-1	1	3.17
Feb 27	NICHOLLS	9.0	2	0	0	1	14	1	0	0	1	0	1	1	0	14-0	6-1	1	2.71
Mar 03	NICHOLLS	9.0	7	4	4	5	9	2	0	0	0	0	0	1	0	5-4	7-1	1	2.88
Mar 03	SOUTHERN	9.0	8	1	1	0	13	0	0	0	0	0	0	1	0	16-1	8-1	1	2.67
Mar 05	ORAL ROBERTS	9.0	18	22	19	5	6	3	0	0	2	0	5	1	0	7-22	8-2	1	4.30
Mar 06	ORAL ROBERTS	9.0	6	0	0	1	13	0	0	0	2	0	1	1	0	12-0	9-2	1	3.91
Mar 07	ORAL ROBERTS	9.0	9	3	2	1	11	2	0	0	0	1	2	0	0	1-3	9-3	1	3.75
Mar 09	TEXAS SOUTHERN	9.0	4	4	4	7	12	1	0	0	2	0	1	0	0	10-4	10-3	1	3.77
Mar 10	at New Orleans	9.0	8	0	0	3	12	3	0	0	0	0	0	0	0	5-0	11-3	1	3.50
Mar 12	UT SAN ANTONIO	9.0	6	1	0	3	8	1	0	0	1	0	0	0	0	3-1	12-3	2	3.27
Mar 13	UT SAN ANTONIO	13.0	11	9	8	10	19	2	0	1	4	0	0	0	1	10-9	13-3	2	3.47
Mar 14	UT SAN ANTONIO	11.0	15	12	11	3	9	3	0	3	4	0	2	0	0	13-12	14-3	2	3.85
Mar 16	SOUTHEASTERN LA.	9.0	8	7	7	2	8	1	0	2	1	0	3	1	0	10-7	15-3	3	4.02
*Mar 19	MISSISSIPPI STATE	9.0	11	6	6	2	4	2	0	1	0	0	2	1	1	1-6	15-4	3	4.12
*Mar 20	MISSISSIPPI STATE	9.0	4	3	2	5	5	1	0	0	1	0	0	0	0	0-3	15-5	3	4.02
*Mar 21	MISSISSIPPI STATE	9.0	6	3	3	2	7	2	0	0	0	0	1	1	0	8-3	16-5	4	3.97
*Mar 26	at Tennessee	8.0	4	3	2	7	13	3	1	0	1	0	2	1	1	1-3	16-6	4	3.90
*Mar 27	at Tennessee	10.1	10	9	9	8	13	2	0	4	0	0	1	1	0	8-9	16-7	4	4.09
*Mar 28	at Tennessee	7.2	6	3	3	4	4	1	0	0	0	1	1	1	2	2-3	16-8	4	4.07
Mar 30	SOUTH ALABAMA	9.0	4	1	1	2	6	0	1	0	0	0	0	0	0	11-1	17-8	4	3.95
*Apr 01	VANDERBILT	9.0	17	13	11	4	7	3	1	0	3	0	1	1	0	1-13	17-9	4	4.22
*Apr 02	VANDERBILT	9.0	13	11	10	4	6	2	2	2	0	0	0	1	0	2-11	17-10	4	4.43
*Apr 03	VANDERBILT	9.0	12	5	5	2	9	2	0	2	1	0	1	0	0	4-5	17-11	4	4.45
Apr 06	MCNEESE STATE	9.0	5	1	1	3	13	0	0	1	0	0	0	0	0	14-1	18-11	4	4.33
*Apr 09	at Kentucky	9.0	8	2	1	1	11	1	0	1	0	0	0	0	0	15-2	19-11	4	4.22
*Apr 10	at Kentucky	9.0	9	6	6	4	7	1	0	1	1	0	1	1	0	8-6	20-11	5	4.28
*Apr 11	at Kentucky	8.0	13	13	8	4	7	1	0	3	0	0	4	1	0	4-13	20-12	5	4.41
*Apr 15	SOUTH CAROLINA	9.0	3	1	0	2	16	0	1	0	3	0	2	1	0	5-1	21-12	5	4.28
*Apr 17	SOUTH CAROLINA	7.0	7	4	4	1	5	2	0	0	0	0	1	0	0	2-4	21-13	5	4.30
*Apr 17	SOUTH CAROLINA	7.0	14	9	8	2	6	2	1	2	1	0	1	0	0	0-9	21-14	5	4.43
Apr 20	UL-MONROE	9.0	7	0	0	7	7	2	0	0	1	0	0	1	0	5-0	22-14	5	4.31
*Apr 22	at Ole Miss	9.0	10	4	4	5	10	0	0	3	2	0	2	0	1	5-4	23-14	6	4.30
*Apr 23	at Ole Miss	9.0	10	2	2	1	6	1	0	1	0	0	1	2	0	7-2	24-14	6	4.24
*Apr 24	at Ole Miss	8.0	13	10	10	5	5	4	0	3	3	1	4	2	0	9-10	24-15	6	4.40
Apr 27	GRAMBLING STATE	9.0	5	0	0	3	12	0	0	0	0	0	0	0	0	7-0	25-15	6	4.29
*Apr 30	ARKANSAS	9.0	7	7	7	2	11	0	0	1	1	0	0	1	1	0-7	25-16	6	4.35
*May 01	ARKANSAS	9.0	19	17	17	5	4	6	1	1	1	1	1	0	0	10-17	25-17	6	4.66
*May 01	ARKANSAS	9.0	6	4	4	4	6	0	1	0	0	0	0	1	0	5-4	26-17	6	4.64
May 03	SOUTHERN	9.0	3	2	2	4	8	1	0	0	0	0	1	0	0	10-2	27-17	6	4.58
Totals		395.0	373	223	201	156	406	64	10	37	43	4	46	29	7	299-223	27-17	6	4.58



2021 LSU BASEBALL Miscellaneous Stats for LSU (as of May 03, 2021) (All games)

Multiple Hit Games	2	3	4	5+	Total
3 Dylan Crews	18	2	-	-	20
18 Tre' Morgan	7	6	-	1	14
6 Gavin Dugas	10	3	-	-	13
4 Cade Doughty	10	2	1	-	13
13 Jordan Thompson	7	2	1	-	10
24 Cade Beloso	5	-	-	-	5
2 Zach Arnold	3	1	1	-	5
7 Giovanni DiGiacomo	2	2	1	-	5
22 Mitchell Sanford	4	-	-	-	4
10 Brody Drost	2	1	-	-	3
5 Drew Bianco	2	-	-	-	2
25 Hayden Travinski	2	-	-	-	2
27 Jake Wyeth	1	-	-	-	1
TEAM	73	19	4	1	97

Multiple RBI Games	2	3	4	5+	Total
6 Gavin Dugas	9	2	1	1	13
4 Cade Doughty	4	5	1	1	11
18 Tre' Morgan	4	2	1	-	7
24 Cade Beloso	5	1	1	-	7
3 Dylan Crews	5	-	1	-	6
5 Drew Bianco	5	-	-	-	5
2 Zach Arnold	4	-	-	-	4
10 Brody Drost	3	-	-	-	3
7 Giovanni DiGiacomo	3	-	-	-	3
13 Jordan Thompson	2	1	-	-	3
25 Hayden Travinski	-	-	1	1	2
20 Alex Milazzo	2	-	-	-	2
22 Mitchell Sanford	2	-	-	-	2
16 Collier Cranford	1	-	-	-	1
27 Jake Wyeth	-	-	1	-	1
45 Braden Doughty	1	-	-	-	1
TEAM	50	11	7	3	71

Hitting Streaks	Longest	Current
3 Dylan Crews	11	3
18 Tre' Morgan	11	3
2 Zach Arnold	8	-
24 Cade Beloso	8	2
4 Cade Doughty	7	7
5 Drew Bianco	7	7
13 Jordan Thompson	6	-
6 Gavin Dugas	6	1
7 Giovanni DiGiacomo	5	2
10 Brody Drost	3	-
25 Hayden Travinski	3	-
22 Mitchell Sanford	3	-
14 Maurice Hampton Jr.	2	2
20 Alex Milazzo	2	1
17 Will Safford	2	-
16 Collier Cranford	2	-
27 Jake Wyeth	2	-
45 Braden Doughty	1	-
8 Matthew Beck	1	1

Reached Base Streaks	Longest	Current
3 Dylan Crews	20	3
18 Tre' Morgan	18	3
4 Cade Doughty	18	7
24 Cade Beloso	9	2
5 Drew Bianco	8	8
2 Zach Arnold	8	-
6 Gavin Dugas	8	8
13 Jordan Thompson	7	2
25 Hayden Travinski	7	-
7 Giovanni DiGiacomo	5	2
10 Brody Drost	5	2
20 Alex Milazzo	5	3
17 Will Safford	5	-
22 Mitchell Sanford	5	-
14 Maurice Hampton Jr.	3	3
16 Collier Cranford	3	-
27 Jake Wyeth	2	-
45 Braden Doughty	2	-
48 Will Hellmers	1	1
8 Matthew Beck	1	1



2021 LSU BASEBALL Miscellaneous Stats for LSU (as of May 03, 2021) (All games)

Starting Lineup By Position (Team W-L record when starter)

Starting Lineup By Lineup Spot (Team W-L record when starter)

PITCHER: 11 Landon Marceaux 26 AJ Labas 48 Will Hellmers 0 Jaden Hill 52 Ma'Khail Hilliard 44 Blake Money 43 Garrett Edwards 49 Javen Coleman CATCHER:	11 11 7 2 2 2 2 2	(6-5) (6-5) (6-1) (3-4) (2-0) (0-2) (2-0) (2-0)
20 Alex Milazzo 25 Hayden Travinski 27 Jake Wyeth FIRST BASE:	29 11 4	(16-13) (7-4) (4-0)
18 Tre' Morgan	44	(27-17)
SECOND BASE: 2 Zach Arnold 16 Collier Cranford 4 Cade Doughty 5 Drew Bianco 17 Will Safford	21 10 7 5 1	(13-8) (3-7) (6-1) (4-1) (1-0)
THIRD BASE: 4 Cade Doughty 13 Jordan Thompson 48 Will Hellmers SHORTSTOP:	32 10 2	(18-14) (8-2) (1-1)
13 Jordan Thompson 5 Drew Bianco 2 Zach Arnold LEFT FIELD:	32 7 5	(18-14) (4-3) (5-0)
6 Gavin Dugas 10 Brody Drost CENTER FIELD:	43 1	(26-17) (1-0)
7 Giovanni DiGiacomo 10 Brody Drost 22 Mitchell Sanford 17 Will Safford 5 Drew Bianco 3 Dylan Crews RIGHT FIELD:	18 11 7 5 2 1	(11-7) (9-2) (5-2) (1-4) (1-1) (0-1)
3 Dylan Crews 22 Mitchell Sanford	43 1	(27-16) (0-1)
DESIGNATED HITTER: 24 Cade Beloso 10 Brody Drost 2 Zach Arnold 25 Hayden Travinski	37 5 1 1	(23-14) (2-3) (1-0) (1-0)

LEADOFF: 3 Dylan Crews 23 (16-7) 18 Tre' Morgan 21 (11-10) 2ND SPOT: 18 Tre' Morgan 3 Dylan Crews 15 (9-6) 4 Cade Doughty 5 (3-2) 17 Will Safford 4 (1-3) 10 Brody Drost 1 (1-0) 3RD SPOT: 6 Gavin Dugas 15 (8-7) 4 Cade Doughty 13 (10-3) 3 Dylan Crews 6 (2-4) 10 Brody Drost 5 (3-2) 18 Tre' Morgan 3 (2-1) 24 Cade Beloso 1 (1-0) 13 Jordan Thompson 1 (1-0) CLEANUP: 24 Cade Beloso 16 (12-4) 4 Cade Doughty 12 (7-5) 6 Gavin Dugas 11 (5-6) 7 Giovanni DiGiacomo 3 (1-2) 25 Hayden Travinski 1 (1-0) 10 Brody Drost 13 Jordan Thompson 4 (4-0) 2 Examin Dugas 13 (9-4) 4 Cade Doughty 8 (3-5) 24 Cade Beloso 6 (2-4) 13 Jordan Thompson 4 (4-0) 7 Giovanni DiGiacomo 4 (3-1) 27 Mith Safford 1 (1-0) 18 Tre' Morgan 1 (1-0) 10 Brody Drost 13 Jordan Thompson 4 (4-0) 7 Giovanni DiGiacomo 4 (3-1) 27 Mith Safford 1 (1-0) 6 Gavin Dugas 13 (9-4) 4 Cade Doughty 8 (3-5) 24 Cade Beloso 6 (2-4) 13 Jordan Thompson 4 (4-0) 7 Giovanni DiGiacomo 4 (3-1) 27 Mith Safford 1 (1-0) 6 TH SPOT: 13 Jordan Thompson 12 (5-7) 10 Brody Drost 7 (6-1) 24 Cade Beloso 6 (3-3) 2 Zach Arnold 5 (2-3) 25 Hayden Travinski 3 (2-1) 77 Giovanni DiGiacomo 3 (1-2) 22 Mitchell Sanford 3 (1-2) 27 Jake Wyeth 1 (1-0) 7 H SPOT: 13 Jordan Thompson 8 (2-6) 7 Giovanni DiGiacomo 8 (6-2) 2 Zach Arnold 8 (7-1) 24 Cade Beloso 7 (4-3) 5 Drew Bianco 8 (5-3) 25 Hayden Travinski 8 (5-3) 25 Lavden Tra	(,		
18 Tre' Morgan 21 (11-10) 2ND SPOT: 15 (9-6) 18 Tre' Morgan 19 (13-6) 3 Dylan Crews 15 (9-6) 4 Cade Doughty 5 (3-2) 17 Will Safford 4 (1-3) 10 Brody Drost 1 (1-0) 3RD SPOT: 6 6avin Dugas 15 (8-7) 4 Cade Doughty 13 (10-3) 3 Dylan Crews 6 (2-4) 10 Brody Drost 5 (3-2) 18 Tre' Morgan 3 (2-1) 24 Cade Beloso 1 (1-0) 13 Jordan Thompson 1 (1-0) 13 Jordan Thompson 1 (1-0) 13 Lordan Travinski 1 (1-0) 10 Brody Drost 1 (1-0) 10 Brody Drost 1 (1-0) 5TH SPOT: 6 Gavin Dugas 13 (9-4) 4 Cade Doughty 8 (3-5) 24 Cade Beloso 6 (2-4) 13 Jordan Thompson 4 (4-0) 7 Giovanni DiGiacomo 4 (3-1) 22 (1-0) 1	LEADOFF:		
18 Tre' Morgan 21 (11-10) 2ND SPOT: 15 (9-6) 18 Tre' Morgan 19 (13-6) 3 Dylan Crews 15 (9-6) 4 Cade Doughty 5 (3-2) 17 Will Safford 4 (1-3) 10 Brody Drost 1 (1-0) 3RD SPOT: 6 6avin Dugas 15 (8-7) 4 Cade Doughty 13 (10-3) 3 Dylan Crews 6 (2-4) 10 Brody Drost 5 (3-2) 18 Tre' Morgan 3 (2-1) 24 Cade Beloso 1 (1-0) 13 Jordan Thompson 1 (1-0) 13 Jordan Thompson 1 (1-0) 13 Lordan Travinski 1 (1-0) 10 Brody Drost 1 (1-0) 10 Brody Drost 1 (1-0) 5TH SPOT: 6 Gavin Dugas 13 (9-4) 4 Cade Doughty 8 (3-5) 24 Cade Beloso 6 (2-4) 13 Jordan Thompson 4 (4-0) 7 Giovanni DiGiacomo 4 (3-1) 22 (1-0) 1		23	(16-7)
2ND SPOT: 18 Tre' Morgan 19 (13-6) 3 Dylan Crews 15 (9-6) 4 Cade Doughty 5 (3-2) 17 Will Safford 4 (1-3) 10 Brody Drost 1 (1-0) 3RD SPOT: 6 6avin Dugas 15 (8-7) 6 Gavin Dugas 15 (8-7) (10-3) 3 Dylan Crews 6 (2-4) 10 Brody Drost 5 (3-2) 18 Tre' Morgan 3 (2-1) 24 Cade Beloso 1 (1-0) 12 (7-5) 6 (3avin Dugas 11 (5-6) 7 Giovanni DiGiacomo 3 (1-2) 25 Hayden Travinski 1 (1-0) 5H SPOT: 6 6 (2-4) 10 00 Brody Drost 1 (1-0) 5H SPOT: 6 6 (3-1) 2 24 Cade Beloso 6 (2-4) 13 Jordan Thompson 4 (4-0) 2 Zach Arnold 4 (4-0) 2 Zach Arnold 4 (2-1) 1		21	(11-10)
3 Dylan Crews 15 (9-6) 4 Cade Doughty 5 (3-2) 17 Will Safford 4 (1-3) 10 Brody Drost 1 (1-0) 3RD SPOT: 6 Gavin Dugas 15 (8-7) 4 Cade Doughty 13 (10-3) 3 Dylan Crews 6 (2-4) 10 Brody Drost 5 (3-2) 18 Tre' Morgan 3 (2-1) 24 Cade Beloso 1 (1-0) 13 Jordan Thompson 1 (1-0) 13 Jordan Thompson 1 (1-0) 13 Jordan Thompson 1 (1-0) 24 Cade Beloso 16 (12-4) 4 Cade Doughty 12 (7-5) 6 Gavin Dugas 11 (5-6) 7 Giovanni DiGiacomo 3 (1-2) 25 Hayden Travinski 1 (1-0) 10 Brody Drost 1 (1-0) 57 Giovanni DiGiacomo 4 (4-0) 2 Zach Arnold 4 (4-0) 2 Zach Arnold 4 (4-0) 2 Zach Arnold 4 (4-0) 2 Zach Arnold 1 (1-1) 18 Tre' Morgan 1 <td< td=""><td>2ND SPOT:</td><td></td><td>· · ·</td></td<>	2ND SPOT:		· · ·
4 Cade Doughty 5 (3-2) 17 Will Safford 4 (1-3) 10 Brody Drost 1 (1-0) 3RD SPOT: 6 6 6 Gavin Dugas 15 (8-7) 4 Cade Doughty 13 (10-3) 3 Dylan Crews 6 (2-4) 10 Brody Drost 5 (3-2) 18 Tre' Morgan 3 (2-1) 24 Cade Beloso 1 (1-0) 13 Jordan Thompson 1 (1-0) CLEANUP: 24 Cade Beloso 16 (12-4) 4 Cade Doughty 12 (7-5) 6 Gavin Dugas 11 (1-0) 13 Jordan Thompson 1 (1-0) 10 Brody Drost 1 (1-0) 5H SPOT: 6 6 (2-4) 13 Jordan Thompson 4 (4-0) 2 Zach Arnold 4 (4-0) 2 Zach Arnold 4 (4-0) 2 Zach Arnold 4 (4-0) 2 Zach Arnold 5 (2-3) 25 24 Cade Beloso 6 (3-3) 2 Zach Arnold 5 (2-3)	18 Tre' Morgan		(13-6)
17 Will Safford 4 (1-3) 10 Brody Drost 1 (1-0) 3RD SPOT: 6 6avin Dugas 15 (8-7) 4 Cade Doughty 13 (10-3) 3 Dylan Crews 6 (2-4) 10 Brody Drost 5 (3-2) 18 Tre' Morgan 3 (2-1) 24 Cade Beloso 1 (1-0) 13 Jordan Thompson 1 (1-0) CLEANUP: 24 Cade Beloso 16 (12-4) 4 Cade Doughty 12 (7-5) 6 Gavin Dugas 11 (5-6) 7 Giovanni DiGiacomo 3 (1-2) 25 Hayden Travinski 1 (1-0) 10 Brody Drost 1 (1-0) 10 Brody Drost 1 (1-0) 5TH SPOT: 6 Gavin Dugas 13 (9-4) 4 Cade Beloso 6 (2-4) 13 Jordan Thompson 4 (4-0) 2 Zach Arnold 4 (4-0) 2 Zach Arnold (1-0) 27 Withell Sanford 1 (0-1) 18 Tre' Morgan 1 (1-0) 6 Gavin Dugas 2 (3 Dylan Crews		
10 Brody Drost 1 (1-0) 3RD SPOT: 6 6 6 Gavin Dugas 15 (8-7) 4 Cade Doughty 13 (10-3) 3 Dylan Crews 6 (2-4) 10 Brody Drost 5 (3-2) 18 Tre' Morgan 3 (2-1) 24 Cade Beloso 1 (1-0) 13 Jordan Thompson 1 (1-0) CLEANUP: 24 Cade Beloso 16 (12-4) 4 Cade Doughty 12 (7-5) 6 Gavin Dugas 11 (5-6) 7 Giovanni DiGiacomo 3 (1-2) 25 Hayden Travinski 1 (1-0) 5TH SPOT: 6 Gavin Dugas 13 (9-4) 4 Cade Doughty 8 (3-5) 24 Cade Beloso 6 (2-4) 13 Jordan Thompson 4 (4-0) 7 Giovanni DiGiacomo 4 (4-0) 7 Giovanni DiGiacomo 4 (3-1) 22 Mitchell Sanford 1 (0-1) 18 Te' Morgan 1 (0-1) 18 Tre' Morgan </td <td>4 Cade Doughty</td> <td></td> <td>(3-2)</td>	4 Cade Doughty		(3-2)
3RD SPOT: 6 Gavin Dugas 15 (8-7) 4 Cade Doughty 13 (10-3) 3 Dylan Crews 6 (2-4) 10 Brody Drost 5 (3-2) 18 Tre' Morgan 3 (2-1) 24 Cade Beloso 1 (1-0) 13 Jordan Thompson 1 (1-0) CLEANUP: 24 Cade Beloso 16 (12-4) 4 Cade Doughty 12 (7-5) 6 Gavin Dugas 11 (5-6) 7 Giovanni DiGiacomo 3 (1-2) 25 Hayden Travinski 1 (1-0) 10 Brody Drost 1 (1-0) 10 Brody Drost 1 (1-0) 5TH SPOT: 6 Gavin Dugas 13 (9-4) 4 Cade Doughty 8 (3-5) 24 Cade Beloso 6 (2-4) 13 Jordan Thompson 4 (4-0) 2 Zach Arnold 4 (3-1) 22 Mitchell Sanford 1 (0-1) 18 Tre' Morgan 1 (1-0) 6 Gavin Dugas 2 (2-0) 7 (6-1) 2	17 Will Safford	4	(1-3)
6 Gavin Dugas 15 (8-7) 4 Cade Doughty 13 (10-3) 3 Dylan Crews 6 (2-4) 10 Brody Drost 5 (3-2) 18 Tre' Morgan 3 (2-1) 24 Cade Beloso 1 (1-0) 13 Jordan Thompson 1 (1-0) CLEANUP: 24 Cade Beloso 16 (12-4) 4 Cade Doughty 12 (7-5) 6 Gavin Dugas 11 (5-6) 7 Giovanni DiGiacomo 3 (1-2) 25 Hayden Travinski 1 (1-0) 10 Brody Drost 1 (1-0) 10 Brody Drost 1 (1-0) 5TH SPOT: 6 Gavin Dugas 13 (9-4) 4 Cade Boloso 6 (2-4) 13 Jordan Thompson 4 (4-0) 2 Zach Arnold 4 (4-0) 2 Zach Arnold 3 (1-2) 17 Will Safford 1 (0-1) 18 Tre' Morgan 1 (1-0) 6 (3-3) 2 2 (A Cade Beloso 6 (3-3) 2 2 <td></td> <td>1</td> <td>(1-0)</td>		1	(1-0)
4 Cade Doughty 13 (10-3) 3 Dylan Crews 6 (2-4) 10 Brody Drost 5 (3-2) 18 Tre' Morgan 3 (2-1) 24 Cade Beloso 1 (1-0) 13 Jordan Thompson 1 (1-0) CLEANUP: 24 Cade Beloso 16 (12-4) 4 Cade Doughty 12 (7-5) 6 Gavin Dugas 11 (5-6) 7 Giovanni DiGiacomo 3 (1-2) 25 Hayden Travinski 1 (1-0) 10 Brody Drost 1 (1-0) 5TH SPOT: 6 Gavin Dugas 13 (9-4) 4 Cade Doughty 8 (3-5) 24 Cade Beloso 6 (2-4) 13 Jordan Thompson 4 (4-0) 7 Giovanni DiGiacomo 4 (3-1) 22 Mitchell Sanford 3 (1-2) 17 Will Safford 1 (1-0) 18 Jordan Thompson 12 (5-7) 10 Brody Drost 7 (6-1) 24 Cade Beloso 6 (3-3) 2 2ach Arnold 5 <t< td=""><td></td><td></td><td></td></t<>			
3 Dylan Crews 6 (2-4) 10 Brody Drost 5 (3-2) 18 Tre' Morgan 3 (2-1) 24 Cade Beloso 1 (1-0) 13 Jordan Thompson 1 (1-0) CLEANUP: 24 Cade Beloso 16 (12-4) 4 Cade Doughty 12 (7-5) 6 Gavin Dugas 11 (5-6) 7 Giovanni DiGiacomo 3 (1-2) 25 Hayden Travinski 1 (1-0) 5TH SPOT: 6 Gavin Dugas 13 (9-4) 4 Cade Doughty 8 (3-5) 24 Cade Beloso 6 (2-4) 13 Jordan Thompson 4 (4-0) 5 Zach Arnold 4 (4-0) 2 Zach Arnold 4 (4-0) 2 Zach Arnold 1 (0-1) 18 Tre' Morgan 1 (1-0) 6 TH SPOT: 13 Jordan Thompson 12 (5-7) 10 Brody Drost 7 (6-1) 2 A Cade Beloso 6 3-32 2ach Arnold 5 (2-3)	6 Gavin Dugas		
10 Brody Drost 5 (3-2) 18 Tre' Morgan 3 (2-1) 24 Cade Beloso 1 (1-0) 13 Jordan Thompson 1 (1-0) CLEANUP: 24 Cade Beloso 16 (12-4) 24 Cade Doughty 12 (7-5) 6 Gavin Dugas 11 (5-6) 7 Giovanni DiGiacomo 3 (1-2) 25 Hayden Travinski 1 (1-0) 10 Brody Drost 1 (1-0) 5TH SPOT: 6 Gavin Dugas 13 (9-4) 4 Cade Doughty 8 (3-5) 24 Cade Beloso 6 (2-4) 13 Jordan Thompson 4 (4-0) 2 Zach Arnold 4 (4-0) 2 Zach Arnold 4 (4-0) 7 Giovanni DiGiacomo 4 (3-1) 17 Will Safford 1 (0-1) 18 Tre' Morgan 1 (1-0) 6 H SPOT: 13 Jordan Thompson 12 (5-7) 10 Brody Drost 7 (6-1) 24 Cade Beloso 6 (3-3) 2-5	4 Cade Doughty		
18 Tre' Morgan 3 (2-1) 24 Cade Beloso 1 (1-0) 13 Jordan Thompson 1 (1-0) CLEANUP: 24 Cade Beloso 16 (12-4) 4 Cade Doughty 12 (7-5) 6 Gavin Dugas 11 (5-6) 7 Giovanni DiGiacomo 3 (1-2) 25 Hayden Travinski 1 (1-0) 10 Brody Drost 1 (1-0) 5TH SPOT: 6 Gavin Dugas 13 6 Gavin Dugas 13 (9-4) 4 Cade Doughty 8 (3-5) 24 Cade Beloso 6 (2-4) 13 Jordan Thompson 4 (4-0) 7 Giovanni DiGiacomo 4 (3-1) 22 Ach Arnold 4 (4-0) 7 Giovanni DiGiacomo 4 (1-0) 8 Tre' Morgan 1 (1-0) 18 Tre' Morgan 1 (1-0) 18 Tre' Morgan 12 (5-7) 10 Brody Drost 7 (6-1) 24 Cade Beloso 6 (3-3) 2 Zach Arnold		6	
24 Cade Beloso 1 (1-0) 13 Jordan Thompson 1 (1-0) CLEANUP: 24 Cade Beloso 16 (12-4) 4 Cade Doughty 12 (7-5) 6 Gavin Dugas 11 (5-6) 7 Giovanni DiGiacomo 3 (1-2) 25 Hayden Travinski 1 (1-0) 10 Brody Drost 1 (1-0) 5TH SPOT: 6 Gavin Dugas 13 (9-4) 4 Cade Doughty 8 (3-5) 24 Cade Beloso 6 (2-4) 13 Jordan Thompson 4 (4-0) 7 Giovanni DiGiacomo 4 (4-0) 2 Zach Arnold 4 (4-0) 7 Giovanni DiGiacomo 4 (3-1) 22 Mitchell Sanford 3 (1-2) 17 Will Safford 1 (0-1) 18 Tre' Morgan 1 (1-0) 6 Gavin Dugas 2 (2-7) 10 Brody Drost 7 (6-1) 2 (5-7) 10 Brody Drost 7 (6-1) 24 Cade Beloso 6 (3-3) 2 (3-2) (3-0) (3-0)	10 Brody Drost	5	
13 Jordan Thompson 1 (1-0) CLEANUP: 24 Cade Beloso 16 (12-4) 4 Cade Doughty 12 (7-5) 6 Gavin Dugas 11 (5-6) 7 Giovanni DiGiacomo 3 (1-2) 25 Hayden Travinski 1 (1-0) 10 Brody Drost 1 (1-0) 5TH SPOT: 6 Gavin Dugas 13 (9-4) 4 Cade Doughty 8 (3-5) 24 Cade Beloso 6 (2-4) 13 Jordan Thompson 4 (4-0) 2 Zach Arnold 4 (4-0) 2 Zach Arnold 4 (4-0) 3 (1-2) 17 Will Safford 1 (0-1) 18 Tre' Morgan 1 (1-0) 6 6 (3-3) 2 2-7) 10 Brody Drost 7 (6-1) 24 Cade Beloso 6 (3-3) 2 Zach Arnold 5 (2-3) 3 (2-1) 2 13 Jordan Thompson 12 (5-7) 10 Brody Drost 7 (6-1) 24 Cade Beloso 6	18 Tre' Morgan	3	
CLEANUP: 24 Cade Beloso 16 (12-4) 4 Cade Doughty 12 (7-5) 6 Gavin Dugas 11 (5-6) 7 Giovanni DiGiacomo 3 (1-2) 25 Hayden Travinski 1 (1-0) 10 Brody Drost 1 (1-0) 5TH SPOT: 6 6 Gavin Dugas 13 (9-4) 4 Cade Doughty 8 (3-5) 24 Cade Beloso 6 (2-4) 13 Jordan Thompson 4 (4-0) 2 Zach Arnold 4 (4-0) 2 Zach Arnold 4 (4-0) 7 Giovanni DiGiacomo 4 (3-1) 22 Mitchell Sanford 1 (0-1) 18 Tre' Morgan 1 (1-0) 6TH SPOT: 13 Jordan Thompson 12 (5-7) 10 Brody Drost 7 (6-1) 24 Cade Beloso 6 (3-3) 2 Zach Arnold 5 (2-3) 25 Hayden Travinski 3 (2-1) 14 Cade Beloso 6 (3-3) 2 Zach Arnold 5 (2-3) 25 Hayden Travinski 3 (2-0)			
24 Cade Beloso 16 (12-4) 4 Cade Doughty 12 (7-5) 6 Gavin Dugas 11 (5-6) 7 Giovanni DiGiacomo 3 (1-2) 25 Hayden Travinski 1 (1-0) 10 Brody Drost 1 (1-0) 5TH SPOT: 6 Gavin Dugas 13 (9-4) 4 Cade Doughty 8 (3-5) 24 Cade Beloso 6 (2-4) 13 Jordan Thompson 4 (4-0) 2 Zach Arnold 4 (4-0) 2 Zach Arnold 4 (4-0) 7 Giovanni DiGiacomo 4 (3-1) 22 Mitchell Sanford 1 (0-1) 18 Tre' Morgan 1 (1-0) 6 H SPOT: 13 Jordan Thompson 12 (5-7) 10 Brody Drost 7 (6-1) 24 Cade Beloso 6 (3-3) 2 2ach Arnold 5 (2-3) 25 Hayden Travinski 3 (2-1) 7 Geovanni DiGiacomo 3 (1-2) 22 Mitchell Sanford 3 (3-0) 6 Gavi		1	(1-0)
4 Cade Doughty 12 (7-5) 6 Gavin Dugas 11 (5-6) 7 Giovanni DiGiacomo 3 (1-2) 25 Hayden Travinski 1 (1-0) 10 Brody Drost 1 (1-0) 5TH SPOT: 6 Gavin Dugas 13 (9-4) 4 Cade Doughty 8 (3-5) 24 Cade Beloso 6 (2-4) 13 Jordan Thompson 4 (4-0) 2 Zach Arnold 4 (4-0) 7 Giovanni DiGiacomo 4 (3-1) 22 Mitchell Sanford 3 (1-2) 17 Will Safford 1 (0-1) 18 Tre' Morgan 1 (1-0) 6 TH SPOT: 13 Jordan Thompson 12 (5-7) 10 Brody Drost 7 (6-1) 24 Cade Beloso 6 (3-3) 2 Zach Arnold 5 (2-3) 25 Hayden Travinski 3 (2-1) 10 Brody Drost 7 (6-1) 24 Cade Beloso 6 (3-3) 2 Zach Arnold 5 (2-3) 25 Hayden Travinski 3 (3-0)		10	(10 1)
6 Gavin Dugas 11 (5-6) 7 Giovanni DiGiacomo 3 (1-2) 25 Hayden Travinski 1 (1-0) 10 Brody Drost 1 (1-0) 5TH SPOT: 6 Gavin Dugas 13 (9-4) 4 Cade Doughty 8 (3-5) 24 Cade Beloso 6 (2-4) 13 Jordan Thompson 4 (4-0) 2 Zach Arnold 4 (4-0) 7 Giovanni DiGiacomo 4 (3-1) 22 Mitchell Sanford 1 (0-1) 18 Tre' Morgan 1 (1-0) 6TH SPOT: 13 Jordan Thompson 12 13 Jordan Thompson 12 (5-7) 10 Brody Drost 7 13 Jordan Thompson 12 (5-7) 10 Brody Drost 7 (6-1) 24 Cade Beloso 6 (3-3) 22-3) 25 Hayden Travinski 3 (2-1) 7 Giovanni DiGiacomo 3 (1-2) 24 Cade Beloso 7 (4-1) 2 Zach Arnold <td< td=""><td></td><td></td><td></td></td<>			
7 Giovanni DiGiacomo 3 (1-2) 25 Hayden Travinski 1 (1-0) 10 Brody Drost 1 (1-0) 5TH SPOT: 6 (3-5) 6 Gavin Dugas 13 (9-4) 4 Cade Doughty 8 (3-5) 24 Cade Beloso 6 (2-4) 13 Jordan Thompson 4 (4-0) 2 Zach Arnold 4 (4-0) 7 Giovanni DiGiacomo 4 (3-1) 22 Mitchell Sanford 3 (1-2) 17 Will Safford 1 (0-1) 18 Tre' Morgan 1 (1-0) 6TH SPOT: 13 Jordan Thompson 12 13 Jordan Thompson 12 (5-7) 10 Brody Drost 7 (6-1) 24 Cade Beloso 6 (3-3) 2 Zach Arnold 5 (2-3) 25 Hayden Travinski 3 (2-1) 7 Giovanni DiGiacomo 3 (1-2) 22 Mitchell Sanford 3 (3-0) 6 Gavin Dugas 2 (2-0) 27 Jake Wyeth 1	4 Cade Doughty	12	
25 Hayden Travinski 1 (1-0) 10 Brody Drost 1 (1-0) 5TH SPOT: 6 Gavin Dugas 13 (9-4) 4 Cade Doughty 8 (3-5) 24 Cade Beloso 6 (2-4) 13 Jordan Thompson 4 (4-0) 2 Zach Arnold 4 (4-0) 7 Giovanni DiGiacomo 4 (3-1) 22 Mitchell Sanford 3 (1-2) 17 Will Safford 1 (0-1) 18 Tre' Morgan 1 (1-0) 6TH SPOT: 13 Jordan Thompson 12 (5-7) 10 Brody Drost 7 (6-1) 24 Cade Beloso 6 (3-3) 2 Zach Arnold 5 (2-3) 25 Hayden Travinski 3 (2-1) 7 Giovanni DiGiacomo 3 (1-2) 22 Mitchell Sanford 3 (3-0) 6 Gavin Dugas 2 (2-0) 27 Jake Wyeth 1 (1-0) 4 Cade Doughty 1 (1-0) 4 Cade Doughty 1 (1-0) 4 Cade Doughty 1 (1-0) 4 Cade Doughty			
10 Brody Drost 1 (1-0) 5TH SPOT: 6 Gavin Dugas 13 (9-4) 4 Cade Doughty 8 (3-5) 24 Cade Beloso 6 (2-4) 13 Jordan Thompson 4 (4-0) 2 Zach Arnold 4 (4-0) 2 Zach Arnold 4 (4-0) 7 Giovanni DiGiacomo 4 (3-1) 22 Mitchell Sanford 3 (1-2) 17 Will Safford 1 (0-1) 18 Tre' Morgan 1 (1-0) 6TH SPOT: 13 Jordan Thompson 12 (5-7) 10 Brody Drost 7 (6-1) 24 Cade Beloso 6 (3-3) 2 Zach Arnold 5 (2-3) 25 Hayden Travinski 3 (2-1) 7 Giovanni DiGiacomo 3 (1-2) 22 Mitchell Sanford 3 (3-0) 6 Gavin Dugas 2 (2-0) 27 Jake Wyeth 1 (1-0) 4 Cade Doughty 1 (1-0) 4 Cade Doughty 1 (1-0) 7 Giovanni DiGiacomo 8 (7-1) 2 Zach Arn			
5TH SPOT: 6 Gavin Dugas 13 (9-4) 4 Cade Doughty 8 (3-5) 24 Cade Beloso 6 (2-4) 13 Jordan Thompson 4 (4-0) 2 Zach Arnold 4 (4-0) 7 Giovanni DiGiacomo 4 (3-1) 22 Mitchell Sanford 3 (1-2) 17 Will Safford 1 (0-1) 18 Tre' Morgan 1 (1-0) 6TH SPOT: 13 Jordan Thompson 12 (5-7) 10 Brody Drost 7 (6-1) 24 Cade Beloso 6 (3-3) 2 Zach Arnold 5 (2-3) 25 Hayden Travinski 3 (2-1) 7 Giovanni DiGiacomo 3 (1-2) 22 Mitchell Sanford 3 (3-0) 6 Gavin Dugas 2 (2-0) 27 Jake Wyeth 1 (1-0) 4 Cade Doughty 1 (1-0) 4 Cade Doughty 1 (1-0) 4 Cade Doughty 1 (1-0) 7 Giovanni DiGiacomo 8 (6-2) 2 Zach Arnold	10 Prody Drost		
6 Gavin Dugas 13 (9-4) 4 Cade Doughty 8 (3-5) 24 Cade Beloso 6 (2-4) 13 Jordan Thompson 4 (4-0) 2 Zach Arnold 4 (4-0) 7 Giovanni DiGiacomo 4 (3-1) 22 Mitchell Sanford 3 (1-2) 17 Will Safford 1 (0-1) 18 Tre' Morgan 1 (1-0) 6TH SPOT: 13 Jordan Thompson 12 (5-7) 10 Brody Drost 7 (6-1) 24 Cade Beloso 6 (3-3) 2 Zach Arnold 5 (2-3) 25 Hayden Travinski 3 (2-1) 7 Giovanni DiGiacomo 3 (1-2) 22 Mitchell Sanford 3 (3-0) 6 Gavin Dugas 2 (2-0) 27 Jake Wyeth 1 (1-0) 4 Cade Doughty 1 (1-0) 4 Cade Doughty 1 (1-0) 4 Cade Beloso 7 (4-3) 5 Drew Bianco 6 (4-2) 6 Gavin Dugas 2 (2-0) <td></td> <td>I</td> <td>(1-0)</td>		I	(1-0)
4 Cade Doughty 8 (3-5) 24 Cade Beloso 6 (2-4) 13 Jordan Thompson 4 (4-0) 2 Zach Arnold 4 (4-0) 7 Giovanni DiGiacomo 4 (3-1) 22 Mitchell Sanford 3 (1-2) 17 Will Safford 1 (0-1) 18 Tre' Morgan 1 (1-0) 6TH SPOT: 13 Jordan Thompson 12 (5-7) 10 Brody Drost 7 (6-1) 24 Cade Beloso 6 (3-3) 2 Zach Arnold 5 (2-3) 25 Hayden Travinski 3 (2-1) 7 Giovanni DiGiacomo 3 (1-2) 22 Mitchell Sanford 3 (3-0) 6 Gavin Dugas 2 (2-0) 27 Jake Wyeth 1 (1-0) 4 Cade Doughty 1 (1-0) 4 Cade Doughty 1 (1-0) 4 Cade Beloso 7 (4-3) 5 Drew Bianco 6 (4-2) 6 Gavin Dugas 2 (2-0) 10 Brody Drost 2 (1-1)		13	(9_4)
24 Cade Beloso 6 (2-4) 13 Jordan Thompson 4 (4-0) 2 Zach Arnold 4 (4-0) 7 Giovanni DiGiacomo 4 (3-1) 22 Mitchell Sanford 3 (1-2) 17 Will Safford 1 (0-1) 18 Tre' Morgan 1 (1-0) 6TH SPOT: 7 (6-1) 24 Cade Beloso 6 (3-3) 2 Zach Arnold 5 (2-3) 25 Hayden Travinski 3 (2-1) 7 Giovanni DiGiacomo 3 (1-2) 22 Mitchell Sanford 3 (3-0) 6 Gavin Dugas 2 (2-0) 27 Jake Wyeth 1 (1-0) 4 Cade Doughty 1 (1-0) 4 Cade Doughty 1 (1-0) 4 Cade Beloso 7 (4-3) 5 Drew Bianco 6 (4-2) 6 Gavin Dugas 2 (2-0) 10 Brody Drost 2 (1-1) 24 Cade Beloso 7 (4-3) 5 Drew Bianco 6 (4-2)			
13 Jordan Thompson 4 (4-0) 2 Zach Arnold 4 (4-0) 7 Giovanni DiGiacomo 4 (3-1) 22 Mitchell Sanford 3 (1-2) 17 Will Safford 1 (0-1) 18 Tre' Morgan 1 (1-0) 6TH SPOT: 13 Jordan Thompson 12 (5-7) 10 Brody Drost 7 (6-1) 24 Cade Beloso 6 (3-3) 2 Zach Arnold 5 (2-3) 25 Hayden Travinski 3 (2-1) 7 Giovanni DiGiacomo 3 (1-2) 22 Mitchell Sanford 3 (3-0) 6 Gavin Dugas 2 (2-0) 27 Jake Wyeth 1 (1-0) 4 Cade Doughty 1 (1-0) 4 Cade Doughty 1 (1-0) 4 Cade Doughty 1 (1-0) 4 Cade Doughty 1 (1-0) 4 Cade Beloso 7 (4-3) 5 Drew Bianco 6 (4-2) 6 Gavin Dugas 2 (2-0) 10 Brody Drost 2 (1-1) <			
2 Zach Arnold 4 (4-0) 7 Giovanni DiGiacomo 4 (3-1) 22 Mitchell Sanford 3 (1-2) 17 Will Safford 1 (0-1) 18 Tre' Morgan 1 (1-0) 6TH SPOT: 1 (1-0) 13 Jordan Thompson 12 (5-7) 10 Brody Drost 7 (6-1) 24 Cade Beloso 6 (3-3) 2 Zach Arnold 5 (2-3) 25 Hayden Travinski 3 (2-1) 7 Giovanni DiGiacomo 3 (1-2) 22 Mitchell Sanford 3 (3-0) 6 Gavin Dugas 2 (2-0) 27 Jake Wyeth 1 (1-0) 4 Cade Doughty 1 (1-0) 4 Cade Doughty 1 (1-0) 4 Cade Beloso 7 (4-3) 5 Drew Bianco 6 (4-2) 6 Gavin Dugas 2 (2-0) 10 Brody Drost 2 (1-1) 24 Cade Beloso 7 (4-3) 5 Drew Bianco 6 (4-2)			
7 Giovanni DiGiacomo 4 (3-1) 22 Mitchell Sanford 3 (1-2) 17 Will Safford 1 (0-1) 18 Tre' Morgan 1 (1-0) 6TH SPOT: 1 (1-0) 13 Jordan Thompson 12 (5-7) 10 Brody Drost 7 (6-1) 24 Cade Beloso 6 (3-3) 2 Zach Arnold 5 (2-3) 25 Hayden Travinski 3 (2-1) 7 Giovanni DiGiacomo 3 (1-2) 22 Mitchell Sanford 3 (3-0) 6 Gavin Dugas 2 (2-0) 27 Jake Wyeth 1 (1-0) 4 Cade Doughty 1 (1-0) 4 Cade Doughty 1 (1-0) 4 Cade Doughty 1 (1-0) 4 Cade Beloso 7 (4-3) 5 Drew Bianco 6 (4-2) 6 Gavin Dugas 2 (2-0) 10 Brody Drost 2 (1-1) 22 Mitchell Sanford 2 (1-1) 24 Cade Beloso 7 (4-3) <t< td=""><td>2 Zach Arnold</td><td>4</td><td></td></t<>	2 Zach Arnold	4	
22 Mitchell Sanford 3 (1-2) 17 Will Safford 1 (0-1) 18 Tre' Morgan 1 (1-0) 6TH SPOT: 1 (1-0) 13 Jordan Thompson 12 (5-7) 10 Brody Drost 7 (6-1) 24 Cade Beloso 6 (3-3) 2 Zach Arnold 5 (2-3) 25 Hayden Travinski 3 (2-1) 7 Giovanni DiGiacomo 3 (1-2) 22 Mitchell Sanford 3 (3-0) 6 Gavin Dugas 2 (2-0) 27 Jake Wyeth 1 (1-0) 4 Cade Doughty 1 (1-0) 4 Cade Doughty 1 (1-0) 4 Cade Doughty 1 (1-0) 4 Cade Beloso 7 (4-3) 5 Drew Bianco 6 (4-2) 6 Gavin Dugas 2 (2-0) 10 Brody Drost 2 (1-1) 24 Cade Beloso 7 (4-3) 5 Drew Bianco 6 (4-2) 6 Gavin Dugas 2 (2-0)		4	
17 Will Safford 1 (0-1) 18 Tre' Morgan 1 (1-0) 6TH SPOT: 1 (1-0) 13 Jordan Thompson 12 (5-7) 10 Brody Drost 7 (6-1) 24 Cade Beloso 6 (3-3) 2 Zach Arnold 5 (2-3) 25 Hayden Travinski 3 (2-1) 7 Giovanni DiGiacomo 3 (1-2) 22 Mitchell Sanford 3 (3-0) 6 Gavin Dugas 2 (2-0) 27 Jake Wyeth 1 (1-0) 4 Cade Doughty 1 (1-0) 4 Cade Doughty 1 (1-0) 4 Cade Doughty 1 (1-0) 4 Cade Boloso 7 (4-3) 5 Drew Bianco 6 (4-2) 6 Gavin Dugas 2 (2-0) 10 Brody Drost 2 (1-1) 22 Mitchell Sanford 2 (1-1) 24 Cade Beloso 7 (4-3) 5 Drew Bianco 6 (4-2) 6 Gavin Dugas 2 (1-1)		3	
18 Tre' Morgan 1 (1-0) 6TH SPOT: 13 Jordan Thompson 12 (5-7) 10 Brody Drost 7 (6-1) 24 Cade Beloso 6 (3-3) 2 Zach Arnold 5 (2-3) 25 Hayden Travinski 3 (2-1) 7 Giovanni DiGiacomo 3 (1-2) 22 Mitchell Sanford 3 (3-0) 6 Gavin Dugas 2 (2-0) 27 Jake Wyeth 1 (1-0) 4 Cade Doughty 1 (1-0) 4 Cade Doughty 1 (1-0) 4 Cade Doughty 1 (1-0) 4 Cade Boloso 7 (4-3) 5 Drew Bianco 6 (4-2) 6 Gavin Dugas 2 (2-0) 10 Brody Drost 2 (1-1) 22 Mitchell Sanford 2 (1-1) 24 Cade Beloso 7 (4-3) 5 Drew Bianco 6 (4-2) 6 Gavin Dugas 2 (2-0) 10 Brody Drost 2 (1-1) 25 Hayden Travinski 8 (5-3)<		1	
6TH SPOT: 13 Jordan Thompson 12 (5-7) 10 Brody Drost 7 (6-1) 24 Cade Beloso 6 (3-3) 2 Zach Arnold 5 (2-3) 25 Hayden Travinski 3 (2-1) 7 Giovanni DiGiacomo 3 (1-2) 22 Mitchell Sanford 3 (3-0) 6 Gavin Dugas 2 (2-0) 27 Jake Wyeth 1 (1-0) 4 Cade Doughty 1 (1-0) 4 Cade Doughty 1 (1-0) 4 Cade Doughty 1 (1-0) 4 Cade Boloso 7 (4-3) 5 Order Arnold 8 (7-1) 24 Cade Beloso 7 (4-3) 5 Drew Bianco 6 (4-2) 6 Gavin Dugas 2 (2-0) 10 Brody Drost 2 (1-1) 22 Mitchell Sanford 2 (1-1) 24 Cade Beloso 7 (4-3) 5 Drew Bianco 6 (4-2) 6 Gavin Dugas 2 (1-1) 24 Cade Thompson 13 (10-3) </td <td>18 Tre' Morgan</td> <td>1</td> <td></td>	18 Tre' Morgan	1	
10 Brody Drost 7 (6-1) 24 Cade Beloso 6 (3-3) 2 Zach Arnold 5 (2-3) 25 Hayden Travinski 3 (2-1) 7 Giovanni DiGiacomo 3 (1-2) 22 Mitchell Sanford 3 (3-0) 6 Gavin Dugas 2 (2-0) 27 Jake Wyeth 1 (1-0) 4 Cade Doughty 1 (1-0) 7 Giovanni DiGiacomo 8 (2-6) 7 Giovanni DiGiacomo 8 (6-2) 2 Zach Arnold 8 (7-1) 24 Cade Beloso 7 (4-3) 5 Drew Bianco 6 (4-2) 6 Gavin Dugas 2 (2-0) 10 Brody Drost 2 (1-1) 22 Mitchell Sanford 2 (1-1) 24 Will Hellmers 1 (0-1) 8TH SPOT: 1 (0-1) 13 Jordan Thompson 13 (10-3)	6TH SPOT:		()
10 Brody Drost 7 (6-1) 24 Cade Beloso 6 (3-3) 2 Zach Arnold 5 (2-3) 25 Hayden Travinski 3 (2-1) 7 Giovanni DiGiacomo 3 (1-2) 22 Mitchell Sanford 3 (3-0) 6 Gavin Dugas 2 (2-0) 27 Jake Wyeth 1 (1-0) 4 Cade Doughty 1 (1-0) 7 Giovanni DiGiacomo 8 (2-6) 7 Giovanni DiGiacomo 8 (6-2) 2 Zach Arnold 8 (7-1) 24 Cade Beloso 7 (4-3) 5 Drew Bianco 6 (4-2) 6 Gavin Dugas 2 (2-0) 10 Brody Drost 2 (1-1) 22 Mitchell Sanford 2 (1-1) 24 Will Hellmers 1 (0-1) 8TH SPOT: 1 (0-1) 13 Jordan Thompson 13 (10-3)	13 Jordan Thompson	12	(5-7)
6 Gavin Dugas 2 (2-0) 27 Jake Wyeth 1 (1-0) 4 Cade Doughty 1 (1-0) 48 Will Hellmers 1 (1-0) 7 Giovanni DiGiacomo 8 (2-6) 7 Giovanni DiGiacomo 8 (6-2) 2 Zach Arnold 8 (7-1) 24 Cade Beloso 7 (4-3) 5 Drew Bianco 6 (4-2) 6 Gavin Dugas 2 (2-0) 10 Brody Drost 2 (1-1) 22 Mitchell Sanford 2 (1-1) 8 Will Hellmers 1 (0-1) 8TH SPOT: 1 (0-1) 13 Jordan Thompson 13 (10-3) 5 Drew Bianco 8 (5-3) 25 Hayden Travinski 8 (5-3) 16 Collier Cranford 6 (1-5) 2 Zach Arnold 3 (1-2) 27 Jake Wyeth 3 (3-0)	10 Brody Drost		
6 Gavin Dugas 2 (2-0) 27 Jake Wyeth 1 (1-0) 4 Cade Doughty 1 (1-0) 48 Will Hellmers 1 (1-0) 7 Giovanni DiGiacomo 8 (2-6) 7 Giovanni DiGiacomo 8 (6-2) 2 Zach Arnold 8 (7-1) 24 Cade Beloso 7 (4-3) 5 Drew Bianco 6 (4-2) 6 Gavin Dugas 2 (2-0) 10 Brody Drost 2 (1-1) 22 Mitchell Sanford 2 (1-1) 8 Will Hellmers 1 (0-1) 8TH SPOT: 1 (0-1) 13 Jordan Thompson 13 (10-3) 5 Drew Bianco 8 (5-3) 15 Drew Bianco 8 (5-3) 25 Hayden Travinski 8 (5-3) 16 Collier Cranford 6 (1-5) 2 Zach Arnold 3 (1-2) 27 Jake Wyeth 3 (3-0)	24 Cade Beloso	6	(3-3)
6 Gavin Dugas 2 (2-0) 27 Jake Wyeth 1 (1-0) 4 Cade Doughty 1 (1-0) 48 Will Hellmers 1 (1-0) 7 Giovanni DiGiacomo 8 (2-6) 7 Giovanni DiGiacomo 8 (6-2) 2 Zach Arnold 8 (7-1) 24 Cade Beloso 7 (4-3) 5 Drew Bianco 6 (4-2) 6 Gavin Dugas 2 (2-0) 10 Brody Drost 2 (1-1) 22 Mitchell Sanford 2 (1-1) 8 Will Hellmers 1 (0-1) 8TH SPOT: 1 (0-1) 13 Jordan Thompson 13 (10-3) 5 Drew Bianco 8 (5-3) 15 Drew Bianco 8 (5-3) 25 Hayden Travinski 8 (5-3) 16 Collier Cranford 6 (1-5) 2 Zach Arnold 3 (1-2) 27 Jake Wyeth 3 (3-0)		5	(2-3)
6 Gavin Dugas 2 (2-0) 27 Jake Wyeth 1 (1-0) 4 Cade Doughty 1 (1-0) 48 Will Hellmers 1 (1-0) 7 Giovanni DiGiacomo 8 (2-6) 7 Giovanni DiGiacomo 8 (6-2) 2 Zach Arnold 8 (7-1) 24 Cade Beloso 7 (4-3) 5 Drew Bianco 6 (4-2) 6 Gavin Dugas 2 (2-0) 10 Brody Drost 2 (1-1) 22 Mitchell Sanford 2 (1-1) 8 Will Hellmers 1 (0-1) 8TH SPOT: 1 (0-1) 13 Jordan Thompson 13 (10-3) 5 Drew Bianco 8 (5-3) 15 Drew Bianco 8 (5-3) 25 Hayden Travinski 8 (5-3) 16 Collier Cranford 6 (1-5) 2 Zach Arnold 3 (1-2) 27 Jake Wyeth 3 (3-0)		3	(2-1)
6 Gavin Dugas 2 (2-0) 27 Jake Wyeth 1 (1-0) 4 Cade Doughty 1 (1-0) 48 Will Hellmers 1 (1-0) 7 Giovanni DiGiacomo 8 (2-6) 7 Giovanni DiGiacomo 8 (6-2) 2 Zach Arnold 8 (7-1) 24 Cade Beloso 7 (4-3) 5 Drew Bianco 6 (4-2) 6 Gavin Dugas 2 (2-0) 10 Brody Drost 2 (1-1) 22 Mitchell Sanford 2 (1-1) 8 Will Hellmers 1 (0-1) 8TH SPOT: 1 (0-1) 13 Jordan Thompson 13 (10-3) 5 Drew Bianco 8 (5-3) 15 Drew Bianco 8 (5-3) 25 Hayden Travinski 8 (5-3) 16 Collier Cranford 6 (1-5) 2 Zach Arnold 3 (1-2) 27 Jake Wyeth 3 (3-0)		3	(1-2)
27 Jake Wyeth 1 (1-0) 4 Cade Doughty 1 (1-0) 48 Will Hellmers 1 (1-0) 7H SPOT: 1 (1-0) 13 Jordan Thompson 8 (2-6) 7 Giovanni DiGiacomo 8 (6-2) 2 Zach Arnold 8 (7-1) 24 Cade Beloso 7 (4-3) 5 Drew Bianco 6 (4-2) 6 Gavin Dugas 2 (2-0) 10 Brody Drost 2 (1-1) 22 Mitchell Sanford 2 (1-1) 48 Will Hellmers 1 (0-1) 8TH SPOT: 1 (0-1) 8TH SPOT: 1 (10-3) 5 Drew Bianco 8 (5-3) 25 Hayden Travinski 8 (5-3) 16 Collier Cranford 6 (1-5) 2 Zach Arnold 3 (1-2) 27 Jake Wyeth 3 (3-0)		3	(3-0)
4 Cade Doughty 1 (1-0) 48 Will Hellmers 1 (1-0) 7TH SPOT: 1 (1-0) 13 Jordan Thompson 8 (2-6) 7 Giovanni DiGiacomo 8 (6-2) 2 Zach Arnold 8 (7-1) 24 Cade Beloso 7 (4-3) 5 Drew Bianco 6 (4-2) 6 Gavin Dugas 2 (2-0) 10 Brody Drost 2 (1-1) 22 Mitchell Sanford 2 (1-1) 48 Will Hellmers 1 (0-1) 8TH SPOT: 1 (0-1) 13 Jordan Thompson 13 (10-3) 5 Drew Bianco 8 (5-3) 25 Hayden Travinski 8 (5-3) 16 Collier Cranford 6 (1-5) 2 Zach Arnold 3 (1-2) 27 Jake Wyeth 3 (3-0)	6 Gavin Dugas		(2-0)
48 Will Hellmers 1 (1-0) 7TH SPOT: 13 Jordan Thompson 8 (2-6) 7 Giovanni DiGiacomo 8 (6-2) 2 Zach Arnold 8 (7-1) 24 Cade Beloso 7 (4-3) 5 Drew Bianco 6 (4-2) 6 Gavin Dugas 2 (2-0) 10 Brody Drost 2 (1-1) 22 Mitchell Sanford 2 (1-1) 48 Will Hellmers 1 (0-1) 8TH SPOT: 13 (10-3) 5 Drew Bianco 8 (5-3) 25 Hayden Travinski 8 (5-3) 16 Collier Cranford 6 (1-5) 2 Zach Arnold 3 (1-2) 27 Jake Wyeth 3 (3-0)	27 Jake Wyeth 4 Cada Daughty		(1-0)
7TH SPOT: 13 Jordan Thompson 8 (2-6) 7 Giovanni DiGiacomo 8 (6-2) 2 Zach Arnold 8 (7-1) 24 Cade Beloso 7 (4-3) 5 Drew Bianco 6 (4-2) 6 Gavin Dugas 2 (2-0) 10 Brody Drost 2 (1-1) 22 Mitchell Sanford 2 (1-1) 48 Will Hellmers 1 (0-1) 8TH SPOT: 13 (10-3) 5 Drew Bianco 8 (5-3) 25 Hayden Travinski 8 (5-3) 16 Collier Cranford 6 (1-5) 2 Zach Arnold 3 (1-2) 27 Jake Wyeth 3 (3-0)			(1-0)
13 Jordan Thompson 8 (2-6) 7 Giovanni DiGiacomo 8 (6-2) 2 Zach Arnold 8 (7-1) 24 Cade Beloso 7 (4-3) 5 Drew Bianco 6 (4-2) 6 Gavin Dugas 2 (2-0) 10 Brody Drost 2 (1-1) 22 Mitchell Sanford 2 (1-1) 48 Will Hellmers 1 (0-1) 8TH SPOT: 13 (10-3) 5 Drew Bianco 8 (5-3) 25 Hayden Travinski 8 (5-3) 16 Collier Cranford 6 (1-5) 2 Zach Arnold 3 (1-2) 27 Jake Wyeth 3 (3-0)		1	(1-0)
7 Giovanni DiGiacomo 8 (6-2) 2 Zach Arnold 8 (7-1) 24 Cade Beloso 7 (4-3) 5 Drew Bianco 6 (4-2) 6 Gavin Dugas 2 (2-0) 10 Brody Drost 2 (1-1) 22 Mitchell Sanford 2 (1-1) 48 Will Hellmers 1 (0-1) 8TH SPOT: 13 (10-3) 5 Drew Bianco 8 (5-3) 25 Hayden Travinski 8 (5-3) 16 Collier Cranford 6 (1-5) 2 Zach Arnold 3 (1-2) 27 Jake Wyeth 3 (3-0)		8	(2-6)
2 Zach Arnold 8 (7-1) 24 Cade Beloso 7 (4-3) 5 Drew Bianco 6 (4-2) 6 Gavin Dugas 2 (2-0) 10 Brody Drost 2 (1-1) 22 Mitchell Sanford 2 (1-1) 48 Will Hellmers 1 (0-1) 8TH SPOT: 13 (10-3) 5 Drew Bianco 8 (5-3) 25 Hayden Travinski 8 (5-3) 16 Collier Cranford 6 (1-5) 2 Zach Arnold 3 (1-2) 27 Jake Wyeth 3 (3-0)	7 Giovanni DiGiacomo	8	
24 Cade Beloso 7 (4-3) 5 Drew Bianco 6 (4-2) 6 Gavin Dugas 2 (2-0) 10 Brody Drost 2 (1-1) 22 Mitchell Sanford 2 (1-1) 48 Will Hellmers 1 (0-1) 8TH SPOT: 13 (10-3) 5 Drew Bianco 8 (5-3) 25 Hayden Travinski 8 (5-3) 16 Collier Cranford 6 (1-5) 2 Zach Arnold 3 (1-2) 27 Jake Wyeth 3 (3-0)			
5 Drew Bianco 6 (4-2) 6 Gavin Dugas 2 (2-0) 10 Brody Drost 2 (1-1) 22 Mitchell Sanford 2 (1-1) 48 Will Hellmers 1 (0-1) 8TH SPOT: 1 (0-1) 13 Jordan Thompson 13 (10-3) 5 Drew Bianco 8 (5-3) 25 Hayden Travinski 8 (5-3) 16 Collier Cranford 6 (1-5) 2 Zach Arnold 3 (1-2) 27 Jake Wyeth 3 (3-0)		7	(4-3)
6 Gavin Dugas 2 (2-0) 10 Brody Drost 2 (1-1) 22 Mitchell Sanford 2 (1-1) 48 Will Hellmers 1 (0-1) 8TH SPOT: 1 (0-1) 13 Jordan Thompson 13 (10-3) 5 Drew Bianco 8 (5-3) 25 Hayden Travinski 8 (5-3) 16 Collier Cranford 6 (1-5) 2 Zach Arnold 3 (1-2) 27 Jake Wyeth 3 (3-0)			(4-2)
8TH SPOT: 13 Jordan Thompson 13 (10-3) 5 Drew Bianco 8 (5-3) 25 Hayden Travinski 8 (5-3) 16 Collier Cranford 6 (1-5) 2 Zach Arnold 3 (1-2) 27 Jake Wyeth 3 (3-0)	6 Gavin Dugas	2	(2-0)
8TH SPOT: 13 Jordan Thompson 13 (10-3) 5 Drew Bianco 8 (5-3) 25 Hayden Travinski 8 (5-3) 16 Collier Cranford 6 (1-5) 2 Zach Arnold 3 (1-2) 27 Jake Wyeth 3 (3-0)	10 Brody Drost	2	(1-1)
8TH SPOT: 13 Jordan Thompson 13 (10-3) 5 Drew Bianco 8 (5-3) 25 Hayden Travinski 8 (5-3) 16 Collier Cranford 6 (1-5) 2 Zach Arnold 3 (1-2) 27 Jake Wyeth 3 (3-0)	22 Mitchell Sanford	2	
13 Jordan Thompson 13 (10-3) 5 Drew Bianco 8 (5-3) 25 Hayden Travinski 8 (5-3) 16 Collier Cranford 6 (1-5) 2 Zach Arnold 3 (1-2) 27 Jake Wyeth 3 (3-0)		1	(0-1)
5 Drew Bianco 8 (5-3) 25 Hayden Travinski 8 (5-3) 16 Collier Cranford 6 (1-5) 2 Zach Arnold 3 (1-2) 27 Jake Wyeth 3 (3-0)			
25 Hayden Travinski 8 (5-3) 16 Collier Cranford 6 (1-5) 2 Zach Arnold 3 (1-2) 27 Jake Wyeth 3 (3-0)		13	(10-3)
16 Collier Cranford 6 (1-5) 2 Zach Arnold 3 (1-2) 27 Jake Wyeth 3 (3-0)		8	(5-3)
16 Collier Cranford 6 (1-5) 2 Zach Arnold 3 (1-2) 27 Jake Wyeth 3 (3-0)		8	
		6	
		3	(1-2)
1 (0-1)		3	(3-0)
		1	(0-1)



2021 LSU BASEBALL Season Game Highs for LSU (as of May 03, 2021) (All games)

TEAM GAME HIGHS

Batting

At bats:	48	-	vs UT San Antonio (Mar 14, 2021)
Runs scored:	16	-	vs Louisiana Tech (Feb 22, 2021)
	16	-	vs Southern (Mar 03, 2021)
Hits:	19	-	vs UT San Antonio (Mar 14, 2021)
RBIs:	15	-	vs Louisiana Tech (Feb 22, 2021)
	15	-	at Kentucky (Apr 09, 2021)
Doubles:	4	-	vs Nicholls (Mar 03, 2021)
	4	-	at Tennessee (Mar 27, 2021)
Triples:	2	-	vs Southern (May 03, 2021)
Home runs:	6	-	vs UT San Antonio (Mar 14, 2021)
Total bases:	39	-	vs UT San Antonio (Mar 14, 2021)
Walks:	11	-	vs Air Force (Feb 20, 2021)
Strikeouts:	17	-	at Tennessee (Mar 27, 2021)
Sac hits:	3	-	at Ole Miss (Apr 23, 2021)
	3	-	vs Arkansas (May 01, 2021)
Sac flies:	2	-	vs Nicholls (Mar 03, 2021)
	2	-	at Kentucky (Apr 10, 2021)
	2	-	at Ole Miss (Apr 24, 2021)
Stolen bases:	3	-	(4 times)
Hit by pitch:	4	-	vs Vanderbilt (Apr 03, 2021)
	4	-	at Kentucky (Apr 09, 2021)
Caught stealing:	2	-	vs Oral Roberts (Mar 07, 2021)
	2	-	vs UT San Antonio (Mar 12, 2021)
	2	-	vs UT San Antonio (Mar 13, 2021)
Runners LOB:	18	-	vs UT San Antonio (Mar 14, 2021)
Hit into DP:	2	-	(6 times)

Fielding

Putouts: Assists:			vs UT San Antonio (Mar 13, 2021) vs Mississippi State (Mar 19, 2021)
Errors:	3	-	vs Air Force (Feb 21, 2021)
	3	-	vs Oral Roberts (Mar 07, 2021)
	3	-	at Kentucky (Apr 11, 2021)
Passed balls:	2	-	at Tennessee (Mar 26, 2021)
DPs turned:	2	-	at Ole Miss (Apr 23, 2021)
	2	-	at Ole Miss (Apr 24, 2021)

Pitching

Innings pitched: Runs allowed: Earned runs: Walks allowed: Strikeouts: Hits allowed: Doubles allowed: Triples allowed: Homers allowed:			vs UT San Antonio (Mar 13, 2021) vs UT San Antonio (Mar 13, 2021) vs Arkansas (May 01, 2021) vs Arkansas (May 01, 2021) vs Vanderbilt (Apr 02, 2021) at Tennessee (Mar 27, 2021)
Wild pitches:	4	-	vs UT San Antonio (Mar 13, 2021)



2021 LSU BASEBALL Season Game Highs for LSU (as of May 03, 2021) (All games)

INDIVIDUAL GAME HIGHS

Batting

At bats: Runs scored: Hits: RBIs:	7 3 5 6	- - -	Cade Beloso vs UT San Antonio (Mar 14, 2021) (13 times) Tre' Morgan at Tennessee (Mar 27, 2021) Gavin Dugas vs Louisiana Tech (Feb 22, 2021)	
Doubles:	6 3	-	Cade Doughty vs UT San Antonio (Mar 13, 2021) Tre' Morgan at Tennessee (Mar 27, 2021)	
Triples:	3 1	-	(11 times)	
Home runs:	2		Drew Bianco vs Nicholls (Feb 27, 2021)	
	2	-	Cade Doughty vs UT San Antonio (Mar 13, 2021)	
Total bases:	11	-	Tre' Morgan at Tennessee (Mar 27, 2021)	
Walks:	3	-	(5 times)	
Strikeouts:	4	-	Jordan Thompson at Ole Miss (Apr 23, 2021)	
Sac hits:	1	-	(17 times)	
Sac flies:	1	-	(19 times)	
Stolen bases:	2	-	(5 times)	
Hit by pitch:	1	-	(45 times)	
Caught stealing:	1	-	(15 times)	
Runners LOB:	8	-	Cade Beloso vs UT San Antonio (Mar 14, 2021)	

Fielding

Putouts:	17	-	Alex Milazzo vs UT San Antonio (Mar 13, 2021)
Assists:	7	-	Jordan Thompson vs UT San Antonio (Mar 14, 2021)
	7		Collier Cranford vs Mississippi State (Mar 20, 2021)
	7	-	Collier Cranford vs Vanderbilt (Apr 03, 2021)
Errors:	3	-	Will Hellmers vs Air Force (Feb 21, 2021)
Passed balls:	2	-	Hayden Travinski at Tennessee (Mar 26, 2021)

Pitching

Innings pitched: Runs allowed: Earned runs: Walks allowed: Strikeouts: Hits allowed: Doubles allowed: Triples allowed:	9 9 12 11 3 3 1	- - - - - -	Jaden Hill at Tennessee (Mar 27, 2021) Landon Marceaux vs South Carolina (Apr 15, 2021) AJ Labas vs Louisiana Tech (Feb 22, 2021) AJ Labas vs Youngstown State (Feb 27, 2021) AJ Labas vs Arkansas (May 01, 2021) (10 times)
Homers allowed:	3	-	Landon Marceaux at Ole Miss (Apr 22, 2021)
Wild pitches: Hit batters:	3 2	-	Landon Marceaux vs South Carolina (Apr 15, 2021) (5 times)
The Datters.	2	-	

2021 Fighting Tigers



JADEN HILL RH Pitcher • Jr. Ashdown, Ark.



ZACH ARNOLD Infield . So. Temecula, Calif.



DYLAN CREWS INF/OF • Fr. Longwood, Fla.



CADE DOUGHTY Infield • So. Denham Springs, La.



DREW BIANCO OF/INF • Jr. Oxford, Miss.




GAVIN DUGAS OF/INF • Jr. Houma, La.



GIOVANNI DIGIACOMO Outfield • Jr. Naples, Fla.



MATTHEW BECK RH Pitcher • Graduate Student Alexandria, La.



TΥ FLOYD RH Pitcher • Fr. Rockmart, Ga.




BRODY DROST Outfield • Fr. Lake Charles, La.



LANDON MARCEAUX RH Pitcher • Jr. Destrehan, La.



JORDAN THOMPSON Infield • Fr. Chula Vista, Calif.



COLLIER CRANFORD Infield . So. Zachary, La.




WILL SAFFORD INF/OF • Fr. Baton Rouge, La.



TRE' MORGAN First Base • Fr. New Orleans, La.



ALEX MILAZZO Catcher • So.




JAKE WYETH Catcher • Ir Lake Travis, Texas




MITCHELL SANFORD Outfield . So. Berwick, La.



DEVIN FONTENOT RH Pitcher • Sr The Woodlands, Texas



CADE BELOSO OF / 1B • Jr.



HAYDEN TRAVINSKI Catcher • So. Shreveport, La.




TRENT VIETMEIER RH Pitcher • Sr Pittsburgh, Pa.



AJ LABAS RH Pitcher • RS-Jr. Fleming Island, Fla.



GEORGE RH Pitcher • Graduate Student Monroe, La.



THEO **MILLAS** RH Pitcher • Fr Burnaby, British Columbia






2021 Fighting Tigers



MICHAEL FOWLER RH Pitcher • Fr. Trussville, Ala.



BRANDON KAMINER LH Pitcher • Sr. Coral Springs, Fla.



ZACHARY MURRAY RH Pitcher • Fr. Buford, Ga



BROOKS RICE RH Pitcher • Fr. Madison, Miss.



GARRETT EDWARDS RH Pitcher • Fr. Pitkin, La



BLAKE MONEY RH Pitcher • Fr. Spring Hil, Tenn.




BRADEN DOUGHTY Catcher/UTIL • Sr. Denham Springs, La.



ALEX BRADY LH Pitcher • So. Longview, Wash.



JACOB HASTY LH Pitcher • So. Keller, Texas.



RH Pitcher • Fr. Metairie, La.



JAVEN COLEMAN LH Pitcher • Fr. Richmond, Texas



MA'KHAIL HILLIARD RH Pitcher • Sr. Central, La.



1

ALAN DUNN Pitching Coach 34



NOLAN CAIN Assistant Coach.



EDDIE SMITH Hitting Coach.



HUNTER KIEL Student Assistant Coach



PAUL MAINIERI

Head Coach

NATE FURY Director of Operations



JAMIE TUTKO Director of Video/Scouting



TRAVIS ROY Strength & Conditioning Coach





CORY COUTURE Athletic Trainer



MATTHEW MONTGOMERY Equipment Manager

2021 LSU Baseball Numerical Roster



No.	Name	Pos.	B-T	Ht.	Wt.	CI.	Hometown (High School/Previous School)
0	Jaden Hill	RHP	R-R	6-4	234	Jr.	Ashdown, Ark. (Ashdown HS)
2	Zach Arnold	INF	R-R	6-2	207	So.	Temecula, Calif. (Great Oak HS)
3	Dylan Crews	INF/OF	R-R	6-0	203	Fr.	Longwood, Fla. (Lake Mary HS)
4	Cade Doughty	INF	R-R	6-1	195	So.	Denham Springs, La. (Denham Springs HS)
5	Drew Bianco	OF/INF	R-R	6-0	203	Jr.	Oxford, Miss. (Oxford HS)
6	Gavin Dugas	OF/INF	R-R	5-10	204	Jr.	Houma, La. (Houma Christian HS)
7	Giovanni DiGiacomo	OF	L-L	6-1	187	Jr.	Naples, Fla. (Canterbury HS)
8	Matthew Beck	RHP	R-R	6-7	236	Gr.	Alexandria, La. (Alexandria HS)
9	Ty Floyd	RHP	R-R	6-2	194	Fr.	Rockmart, Ga. (Rockmart HS)
10	Brody Drost	OF	L-L	6-2	205	Fr.	Lake Charles, La. (Barbe HS)
11	Landon Marceaux	RHP	R-R	6-0	179	Jr.	Destrehan, La. (Destrehan HS)
13	Jordan Thompson	INF	R-R	6-1	176	Fr.	Chula Vista, Calif. (Helix HS)
16	Collier Cranford	INF	R-R	6-0	184	So.	Zachary, La. (Zachary HS)
17	Will Safford	INF/OF	L-R	5-8	163	Fr.	Baton Rouge, La. (University HS)
18	Tre' Morgan	1B	L-L	6-1	191	Fr.	New Orleans, La. (Brother Martin HS)
20	Alex Milazzo	С	R-R	5-10	190	So.	Zachary, La. (Zachary HS)
22	Mitchell Sanford	OF	L-R	6-2	192	So.	Berwick, La. (Berwick HS)
24	Cade Beloso	OF/1B	L-L	6-0	216	Jr.	New Orleans, La. (John Curtis HS)
25	Hayden Travinski	С	R-R	6-3	218	So.	Shreveport, La. (Airline HS)
26	AJ Labas	RHP	R-R	6-3	223	JrRS	Fleming Island, Fla. (Trinity Christian HS)
27	Jake Wyeth	С	R-R	6-2	220	JrJC	Lake Travis, Texas (Lake Travis HS/Cisco College)
28	Devin Fontenot	RHP	R-R	6-1	181	Sr.	The Woodlands, Texas (The Woodlands HS)
29	Theo Millas	RHP	R-R	6-4	201	Fr.	Burnaby, British Columbia (Ecole Alpha HS)
30	Trent Vietmeier	RHP	R-R	6-3	207	Sr.	Pittsburgh, Pa. (Montour HS)
32	Aaron George	RHP	R-R	6-5	226	Gr.	Monroe, La. (Ouachita Christian HS/San Jacinto College)
33	Michael Fowler	RHP	R-R	6-3	185	Fr.	Trussville, Ala. (Hewitt-Trussville HS)
37	Brandon Kaminer	LHP	L-L	6-2	205	Sr.	Coral Springs, Fla. (Stoneman Douglas HS/Wallace CC)
38	Zachary Murray	RHP	R-R	6-0	173	Fr.	Buford, Ga. (Lanier HS)
41	Brooks Rice	RHP	R-R	6-3	197	Fr.	Madison, Miss. (Madison Central HS)
43	Garrett Edwards	RHP	R-R	6-5	195	Fr.	Pitkin, La. (Pitkin HS)
44	Blake Money	RHP	R-R	6-7	261	Fr.	Spring Hill, Tenn. (Summit HS)
45	Braden Doughty	C/UTIL	R-R	6-1	193	Sr.	Denham Springs, La. (Denham Springs HS)
46	Alex Brady	LHP	L-L	5-9	212	SoJC	Longview, Wash. (R.A. Long HS/Lower Columbia College)
47	Jacob Hasty	LHP	L-L	6-2	219	So.	Keller, Texas (Liberty Christian HS)
48	Will Hellmers	RHP	R-R	6-4	203	Fr.	Metairie, La. (Jesuit HS)
49	Javen Coleman	LHP	L-L	6-2	173	Fr.	Richmond, Texas (Home Schooled)
52	Ma'Khail Hilliard	RHP	R-R	6-0	150	Sr.	Central, La. (Central HS)

Baseball Staff

1 Paul Mainieri, Head Coach (Florida International, 1980 – 15th season at LSU)

- 34 Alan Dunn, Associate Head Coach/Pitching Coach (Alabama-Birmingham, 1991 10th season at LSU)
- 39 Nolan Cain, Assistant Coach/Recruiting Coordinator (LSU, 2009 8th season at LSU)
- 55 Eddie Smith, Volunteer Assistant Coach/Hitting Coach (Notre Dame, 2006 2nd season at LSU)
- 40 Hunter Kiel, Student Assistant Coach
 - Nate Fury, Director of Operations (LSU, 2014 5th season at LSU)
 - Travis Roy, Strength & Conditioning Coach (LSU, 2012 6th season at LSU)
 - Jamie Tutko, Director of Video & Scouting (Saint Leo, 2011 5th season at LSU)

Cory Couture, Athletic Trainer (LSU, 2004 – 8th season at LSU)

Pronunciation Guide

Cade Beloso	buh-LO-so	Ma'Khail Hilliard	muh-KAIL
Drew Bianco	BEE-ank-o	Brandon Kaminer	CAM-uh-ner
Javen Coleman	JAY-ven	AJ Labas	LAY-biss
Giovanni DiGiacomo	DEE-JOCK-uh-mo	Paul Mainieri	muh-NAIR-ee
Braden & Cade Doughty	DOTE-ee	Landon Marceaux	MAR-so
Brody Drost	DRAWST	Alex Milazzo	muh-LAH-zo
Gavin Dugas	DOO-gahss	Theo Millas	MILL-us
Devin Fontenot	FONT-uh-know	Trent Vietmeier	VITT-myer
Jacob Hasty	HAY-stee	Jake Wyeth	WHY-eth