



2019 AUBURN FOOTBALL

AUBURN ATHLETICS COMMUNICATIONS: 392 SOUTH DONAHUE DRIVE || AUBURN, AL 36830 || AUBURNTIGERS.COM || @AUBURNTIGERS

2019 SCHEDULE/RESULTS

0-0, 0-0 SEC

DATE OPPONENT

Aug. 31	vs. #11 Oregon	6:30 pm	ABC
Sept. 7	TULANE	6:30 pm	ESPN2
Sept. 14	KENT STATE	6:00 pm	ESPN2
Sept. 21	at #12 Texas A&M*	TBA	TBA
Sept. 28	MISSISSIPPI STATE*	TBA	TBA
Oct. 5	at #8 Florida*	TBA	TBA
Oct. 19	at Arkansas*	TBA	TBA
Oct. 26	at #6 LSU *	TBA	TBA
Nov. 2	OLE MISS*	TBA	TBA
Nov. 16	#3 GEORGIA*	TBA	TBA
Nov. 23	SAMFORD	TBA	TBA
Nov. 30	#2 ALABAMA*	TBA	TBA

All times Central - home games in **CAPS** - *SEC game

TV: ABC

- » **Play-by-Play** Chris Fowler
- » **Analyst** Kirk Herbstreit
- » **Sideline Reporter** Maria Taylor
- » **Online:** Watch ESPN

RADIO: AUBURN SPORTS NETWORK

- » **Play-by-Play** Andy Burcham
- » **Analyst** Stan White
- » **Sideline** Ronnie Brown
- » **Locker Room** Brad Law
- » **Studio Host** Paul Ellen
- » **Local** WTGZ 93.9 FM
- » **Satellite** Sirius 84/XM 84
- » **Online:** AuburnTigers.com | TuneIn App

ESPN RADIO

- » **Play-by-Play** Sean Kelley
- » **Analyst** Barrett Jones
- » **Sideline** Ian Fitzsimmons

SOCIAL: #WAREAGLE

- » Official Twitter @AuburnFootball

AUBURN ATHLETICS COMMUNICATIONS

KIRK SAMPSON Associate AD
 kirk@auburn.edu
 SHELLY POE Assistant AD/Primary Contact
 slp0019@auburn.edu
 CODY VOGA Assistant Director
 cjv0011@auburn.edu
 KENDRA WILLARD Assistant Director
 kal0014@auburn.edu

Web AuburnTigers.com
 Twitter @Auburn Football
 Office Phone (334) 844-9800



OREGON

Aug. 31, 2019 • 6:30 p.m. CT • ABC
Arlington, Texas • AT&T Stadium



VS.



Site AT&T Stadium (64,451)
 TV ABC
 Radio Auburn Sports Network
 Live Stats AuburnTigers.com
 Twitter @AuburnFootball
 Series Record Auburn leads 1-0
 In Texas first meeting
 Last Result Auburn 22, Oregon 19 (2011)

AUBURN
 Rankings 16 AP/16 USA Today
 2018 Record 8-5, 3-5 (SEC)
 Head Coach Gus Malzahn
 Record at AU (Yrs.) 53-27 (7th)

OREGON
 Rankings 11 AP/13 USA Today
 2018 Record 9-4, 5-4 (PAC-12)
 Head Coach Mario Cristobal
 Record at UO (Yrs.) 9-5 (2nd)

FOOTBALL OPENS 2019 CAMPAIGN IN TEXAS

» No. 16 Auburn faces No. 11 Oregon on Saturday, August 31, at AT&T Stadium in Arlington, Texas, in the AdvoCare Classic. ABC will televise the 6:30 p.m. CT non-conference matchup.

SERIES HISTORY

» Auburn and Oregon will be meeting for the second time on the football field. Their first meeting was in the 2011 BCS national championship game in Glendale, Ariz., when Auburn posted a 22-19 win on a 19-yard Wes Byrum field goal as time expired to conclude the 2010 campaign.

Auburn holds a 9-3 all-time mark against current members of the PAC-12 Conference, including matchups with Arizona (2-1), Colorado (1-0), Oregon (1-0), Oregon State (1-0), Southern California (1-2), Washington (1-0) and Washington State (2-0). Auburn is 6-0 against the PAC-12 in neutral-site games and 5-3 in season openers.

In Coach Gus Malzahn's first game as a collegiate head coach, his Arkansas State Red Wolves visited No. 5 Oregon (2012), with the Ducks earning a 57-34 victory.

IN SEASON OPENERS

» Auburn is 97-27-2 (.778) all-time in season openers. The Tigers have won 11 of their past 13 openers dating back to the 2006 season, and have won five of six season openers under Coach Gus Malzahn, losing only to eventual national champion Clemson (19-13) in 2016 at Jordan-Hare Stadium.

Auburn is 52-8-1 (.861) in season openers at home, 16-5-1 (.750) in openers on the road and 29-14 (.674) in openers at neutral-site locations. Auburn's total of 97 season-opening victories is behind only Alabama (99) and Arkansas (98) for the most among current SEC schools.

The Tigers are 2-0 in season openers in the Lone Star State, winning 21-14 at Houston in 1963 and 10-7 at TCU in 1980. Auburn is 9-11-1 all-time in the state of Texas, but the Tigers have won their

KICKOFF COVERAGE

» Auburn's 2019 campaign will be its 127th season of college football

» The Tigers face six of the top 12 teams in the Associated Press preseason rankings, with four of those contests away from home

» Preseason all-SEC Tigers as selected by the media and coaches include DL Derrick Brown, OL Prince Tega Wanogho (first team), DL Marlon Davidson, DL Nick Coe (second team), K Anders Carlson, DB Javaris Davis, OL Marquel Harrell, OL Mike Horton, P Arryn Siposs and WR Seth Williams (third team)

» Five of the six players who scored at least 20 points last season return; the Tigers welcome back 77.9 percent of their scoring and 72.5 percent of touchdowns scored

» With 39 consecutive starts, Marlon Davidson is second nationally in consecutive starts behind Louisiana Tech's Ethan Reed (40)



» Only Auburn, Alabama, Clemson and Washington have finished the season in the top 15 nationally in scoring defense each of the past three seasons

» Bo Nix will be the first true freshman to start an Auburn season opener at quarterback since Travis Tidwell in 1946

» Six players who registered at least 40 tackles, 11 who recorded a sack and eight who recorded 11 combined interceptions return from the 2018 defense that finished 14th nationally in scoring defense (19.2)

» With 13 seniors listed, Auburn ranks second to only Michigan (15) for most players on the 2020 Reese's Senior Bowl watch list

» The Tigers will travel 2,520 miles this regular season, second-most in the SEC, trailing only Texas A&M (2,534 miles)

	vs. #11 Oregon Aug. 31 Arlington, TX 6:30 p.m. ABC	Auburn opens its 127th season of football ... rematch of 2011 BCS championship game ...
	vs. Tulane Sept. 7 Auburn, AL 6:30 p.m. ESPN2	2019 home opener ... wear white ...
	vs. Kent St. Sept. 14 Auburn, AL 6:00 p.m. ESPN2/U	Homecoming 2019 ...
	at #12 Texas A&M Sept. 21 College Station, TX Time TBA TV TBA	2019 SEC opener ...
	vs. Mississippi St. Sept. 28 Auburn, Ala. Time TBA TV TBA	2019 SEC home opener ... wear orange ...
	at #8 Florida Oct. 5 Gainesville, FL Time TBA TV TBA	First trip to Gainesville since 2007 ...
	at Arkansas Oct. 19 Fayetteville, AR Time TBA TV TBA	After the open date ...
	at #6 LSU Oct. 26 Baton Rouge, LA Time TBA TV TBA	Malzahn's 100th career game as a college head coach ...
	vs. Ole Miss Nov. 2 Auburn, AL Time TBA TV TBA	Military Appreciation Day ...
	vs. #3 Georgia Nov. 16 Auburn, AL Time TBA TV TBA	124th meeting in the Deep South's Oldest Rivalry ... wear navy ...
	vs. Samford Nov. 23 Auburn, AL Time TBA TV TBA	Regular season non-conference finale ...
	vs. #2 Alabama Nov. 30 Auburn, AL Time TBA TV TBA	The 84th Iron Bowl ...



STUDENT-ATHLETE EXPERIENCE: ACADEMICS

THE GRADUATES

» Eleven players on the 2019 Auburn roster have already received bachelor's degrees:

- Jack Driscoll (2018/UMass)
- Bailey Sharp (2018)
- Prince Tega Wanogho (2018)
- Jeremiah Dinson (2019)
- Marquel Harrell (2019)
- Will Hastings (2019)
- Gary Walker (2019)
- Jay Jay Wilson (2019/Arizona State)
- Zach Farrar (2019/Youngstown State)
- Javaris Davis (2019)
- Kaleb Kim (2019)

SEC HONOR ROLL

» There were 21 Auburn representatives on the SEC Academic Honor Roll for the 2018 season, including current team members Chris Bobo, Nick Brahms, Anders Carlson, Tanner Dean, Josh French, Phelps Gambill, Marquel Harrell, Alec Jackson, Trent Kelley, Traivon Leonard, Spencer Nigh, Jordyn Peters, Jacob Rogers, Prince Micheal Sammons, Sam Sherrod, Bill Taylor and Barrett Tindall. Team members had a 3.0 GPA for the previous school year or a cumulative 3.0 GPA or higher. These student-athletes will also be recognized as Academic Top Tigers.

AD HONOR ROLL

» Student-athletes earn a spot on the AD Honor Roll with a combined 3.50 GPA or higher for the school year. Football had 12 players honored in 2018-19, including current team members Nick Brahms, Anders Carlson, Tanner Dean, Jack Driscoll, Russ Logan, Jackson McFadden, Erik Piedy, Jacob Rogers, Malcolm Russell, Sam Sherrod and Anthony Schwartz.

SEC FIRST-YEAR ACADEMIC HONOR ROLL

» Auburn football had 13 representatives on the 2018-19 SEC First-Year Academic Honor Roll, recognizing freshmen and transfer student-athletes with a cumulative 3.0 GPA or higher. Current team members honored included Devonte Booker, Jack Driscoll, Jalil Irvin, Jacob Jasinski, Harold Joiner, Russ Logan, Jackson McFadden, Cameron Payne, Erik Piedy, Jacob Quattlebaum, Malcolm Russell, Cord Sandberg and Brooks Walton.

last five games there and are 9-4-1 in their last 14 games in the Lone Star State. The Tigers' season opener against Oregon is their first regular-season nonconference game in Texas since they won 14-10 at Texas in 1991.

Auburn is 54-15 (.783) in 69 season openers against non-conference opponents since the inception of the SEC in 1933.

» ESPN's College Gameday will open the 2019 season at the Advocare Classic. It is the first time College GameDay has been at an Auburn game since the No. 6 Tigers defeated No. 1 Alabama 26-14 in the 2017 Iron Bowl in Auburn.

The show was also at the first meeting between Auburn and the Ducks at the end of the 2010 season, when Auburn won 22-19 to claim the national championship in Glendale, Ariz. The Tigers are 9-9 all-time when Gameday originates from the site of one of its games.

TIGERS IN A DOME

» Auburn is 11-10-1 all-time in games played in domed stadiums; Auburn is 3-3 in games played in a dome under head coach Gus Malzahn.

AT&T Stadium will be the seventh different dome the Tigers have visited. All games in domes: Astrodome (0-1), Carrier Dome (0-1), Georgia Dome (7-4), Mercedes-Benz Stadium (1-2), Superdome (2-2-1), Univ. of Phoenix (1-0).

IN AUGUST

» Auburn is 6-2 all-time in the month of August, including a perfect 4-0 mark on August 31. This is the first time Auburn has opened a season in the month of August since the Tigers defeated Arkansas 45-21 at Jordan-Hare Stadium August 30 to open the 2014 season.

All of the Tigers' games on August 31 have been season openers, including a 31-24 victory over Washington State in 2013 in Gus Malzahn's first game as Auburn's head coach. The Tigers are 2-0 in the month of August under Malzahn.

OPENING DAY SUPERLATIVES INDIVIDUAL

Rushing

290 yards, Bo Jackson vs. SW Louisiana (1985) [SEC opening-game record]

Passing

372 yards, Patrick Nix (28-39, 1 TD) vs. Ole Miss (1995)

Receiving

263 yards, Alexander Wright vs. Pacific (1989) [SEC opening-game and AU record]

Total Offense

369 yards, Patrick Nix vs. Ole Miss (1995)

Long Rush

84 yards, Lionel James vs. Southern Miss (1983)

Long Pass

93 yards, Chris Todd to Terrell Zachery vs. Louisiana Tech (2009)

TEAM

Points

61 vs. Birmingham-Southern (1932)

Margin of Victory

61 vs. Birmingham Southern (61-0) (1932)

Passing

373 yards vs. Ole Miss (1995)

Rushing

565 yards vs. SW Louisiana (58 att.) (1985) [School Record]

Total Offense

695 yards vs. SW Louisiana (1985) (565 rush/130 pass on 76 plays)

TOTAL OFFENSE

» There have been nine 600-yard total offense games and 25 500-yard games during Malzahn's tenure as head coach at Auburn, the latest being the 586-yard output against Purdue in the Music City Bowl, the third 500-yard game last season.

Auburn has gained at least 200 yards total offense in a quarter 17 times under Malzahn, the latest being 255 yards in the first quarter against Purdue, and nine times against SEC teams, including a 228-yard third quarter at Ole Miss last year.

AUBURN BY THE NUMBERS

Category	2018	Under Malzahn
Record	8-5	53-27
SEC	3-5	28-20
West	3-3	21-15
East	0-2	7-5
Non-Conf	5-0	24-6
Home	5-2	35-9
Away	1-3	13-13
Neutral	2-0	5-5
Day	6-3	28-16
Night	2-2	25-11
TV Games	8-5	52-27
ABC	1-0	1-0
CBS	0-2	7-11
ESPN	3-1	15-11
ESPN2	0-1	4-3
ESPNU	0-0	4-0
FSN	0-0	2-0
SEC Network	4-1	19-2

Scoring first	7-2	41-13
Opp scoring first	1-3	12-14
Leading at half	7-2	43-8
Trailing at half	1-3	7-18
Tied at half	0-0	3-1
Leading after 3Q	7-1	46-4
Trailing after 3Q	1-4	5-20
Tied after 3Q	0-0	2-3
Overtime Games	0-0	1-2

Scoring <20 pts	0-2	1-14
Scoring 20+ pts	8-3	52-13
Scoring 30+ pts	5-0	42-5
Scoring 40+ pts	3-0	28-2
Allowing <20 pts	7-0	32-4
Allowing 20+ pts	1-5	21-23
Allowing 30+ pts	0-2	6-14

Rushing for <100 yds	3-1	3-6
Rushing for 100+ yds	5-4	50-21
Rushing for 200+ yds	4-0	41-8
Rushing for 300+ yds	2-0	22-1
Passing for 200+ yds	5-2	31-11
Passing for 300+ yds	1-1	3-4

Totaling <300 yds	2-2	2-11
Totaling 300+ yds	6-3	51-16
Totaling 400+ yds	5-0	40-9
Totaling 500+ yds	3-0	23-2
Allowing <100 yds	0-0	1-0
Allowing <300 yds	5-0	18-2
Allowing 300+ yds	3-5	35-25

Having 100-yd rusher	3-1	40-11
Having 2 100-yd rushers	1-0	12-0
Having 100-yd receiver	3-0	15-5
Opp 100-yd rusher	1-2	12-14
Opp 100-yd receiver	2-1	13-9

No turnovers	6-1	19-5
<3 turnovers	7-3	46-20
3+ turnovers	1-1	7-9
No takeaways	1-3	8-10
<3 takeaways	5-4	38-22
3+ takeaways	3-0	15-3
Win turnover battle	6-1	29-8
Lose turnover battle	0-4	11-15
Turnovers even	2-0	13-4
30:00+ possession	4-1	28-10
<30:00 possession	4-4	25-17

STUDENT-ATHLETE EXPERIENCE: FACILITIES

» An important upgrade in the recent Jordan-Hare Stadium renovation provides a new expanded home locker room for Auburn football student-athletes, more than doubling the previous space, accented with state of the art lighting, speakers and sound system in a customized orange and blue decor in the south end zone.



NATIONAL POLLS

ASSOCIATED PRESS POLL (preseason)

Rk.	School	Record	Points
1.	Clemson	0-0	1,540
2.	Alabama	0-0	1,496
3.	Georgia	0-0	1,403
4.	Oklahoma	0-0	1,331
5.	Ohio State	0-0	1,261
6.	LSU	0-0	1,199
7.	Michigan	0-0	1,164
8.	Florida	0-0	1,054
9.	Notre Dame	0-0	1,044
10.	Texas	0-0	1,005
11.	Oregon	0-0	860
12.	Texas A&M	0-0	852
13.	Washington	0-0	786
14.	Utah	0-0	772
15.	Penn State	0-0	651
16.	Auburn	0-0	578
17.	UCF	0-0	410
18.	Michigan State	0-0	377
19.	Wisconsin	0-0	370
20.	Iowa	0-0	332
21.	Iowa State	0-0	302
22.	Syracuse	0-0	209
23.	Washington State	0-0	200
24.	Nebraska	0-0	154
25.	Stanford	0-0	141

Also receiving votes: Missouri 117, Army 94, **Mississippi State 87**, Miami 70, Northwestern 63, TCU 57, Virginia 44, Boise State 38, Cincinnati 16, South Carolina 15, Virginia Tech 12, Fresno State 8, Utah State 8, Minnesota 7, Memphis 6, Appalachian State 5, West Virginia 3, Oklahoma State 3, UAB 3, Arizona State 3, Arizona 1, Southern Cal 1

USA TODAY COACHES POLL (preseason)

Rk.	School	Record	Points
1.	Clemson	0-0	1,619
2.	Alabama	0-0	1,566
3.	Georgia	0-0	1,447
4.	Oklahoma	0-0	1,415
5.	Ohio State	0-0	1,368
6.	LSU	0-0	1,218
7.	Michigan	0-0	1,155
8.	Florida	0-0	1,103
9.	Notre Dame	0-0	1,100
10.	Texas	0-0	1,038
11.	Texas A&M	0-0	893
12.	Washington	0-0	834
13.	Oregon	0-0	787
14.	Penn State	0-0	699
15.	Utah	0-0	642
16.	Auburn	0-0	606
17.	UCF	0-0	436
	Wisconsin	0-0	436
19.	Iowa	0-0	343
20.	Michigan State	0-0	313
21.	Washington State	0-0	274
22.	Syracuse	0-0	227
23.	Stanford	0-0	200
24.	Iowa State	0-0	169
25.	Northwestern	0-0	161

Also receiving votes: Nebraska 152, Boise State 118, **Mississippi State 111**, Miami 94, Army 91, Kentucky 79, Virginia Tech 64, TCU 63, Southern Cal 47, Fresno State 32, Utah State 32, Virginia 30, Cincinnati 25, West Virginia 24, Memphis 24, Oklahoma State 20, South Carolina 15, NC State 12, Duke 10, Boston College 5, Florida State 4, Baylor 4, Appalachian State 4, Houston 3, North Texas 3, Temple 2, Arizona State 2, UCLA 2, Minnesota 1, **Ole Miss 1**, Tennessee 1, Troy 1

» Auburn has scored in all 80 games of the Malzahn era, the second-longest streak in school history. Auburn was last shut out by No. 2 Alabama 49-0 in Tuscaloosa in 2012, the last game prior to Malzahn taking over at Auburn.

Games **Dates**
149 10/4/1980-11/14/1992
80 **8/31/2013-Current**

» The 63 points scored against both Purdue and Alabama State in 2018 are the most by Auburn during the Malzahn era. Under Malzahn, Auburn has scored 40 points or more 29 times in 80 games, 50 points or more 13 times and 60 points or more three times.

» Auburn has scored first in 25 of its last 31 games, dating back to the final four contests of the 2016 campaign, including nine times this season. The Tigers are 41-13 under Coach Gus Malzahn when scoring first.

» Under Malzahn, the Tigers have gained 20 or more first downs in 55-80 games, with 33 games with 25+ first downs. Auburn averages 21.96 first downs per game under Malzahn.

» Auburn has produced a 100-yard rusher in 51 of 80 games under head coach Gus Malzahn. Twelve different Tigers have rushed for 100 yards in a game under Malzahn (63 100-yd performances).

Auburn's record with a 100-yard rusher during the Malzahn era is 40-11; with two 100-yard rushers in the same game, it's 12-0.

Current players' 100-yard rushing games:
JaTarvious Whitlow (3): Alabama State, 2018 (122); LSU, 2018 (104); Ole Miss, 2018 (170)
Kam Martin (3): Alabama A&M, 2016 (176); Georgia Southern, 2017 (136); Liberty, 2018 (116)
Shaun Shivers (1): Alabama St., 2018 (117)

» Despite having its nine-year run of 1,000-yard rushers end in 2018, Auburn is still tied with Nevada and Wisconsin for the most 1,000-yard rushers among FBS teams since 2009 with 11.

» Auburn's four quarterbacks have combined for only two career passing attempts and only one completion.

The two attempts by the Tigers' returning signal callers are the fewest attempts for any FBS team entering 2019; next are Penn State (5-7) and North Carolina State (7-8). Cord Sandberg completed his only attempt in 2018, a 22-yarder against Alabama State, and Joey Gatewood attempted one pass against Purdue in the Music Bowl.

» As a true freshman, Seth Williams, who led the SEC and ranked 10th nationally in yards per reception (20.54), finished the season ranked third in Auburn freshman receiving yards (534) and fifth in freshman receptions (26).

Williams scored on a pair of 11-yard catches vs. Texas A&M, the second the gamewinner with 1:41 remaining. He added a 45-yard TD

catch against Liberty and finished that contest with 109 yards on five catches, his first career 100-yard game. All but one of his catches went for either a first down or touchdown, including scoring on all three of his red-zone receptions and on two of his three fourth-quarter catches.

» Eli Stove enters his redshirt junior season just 48 yards shy of reaching 1,000 yards from scrimmage in his career (55 receptions for 506 yards and 41 rushing attempts for 446 yards and 3 TDs). Stove also needs 54 rushing yards for 500 receiving yards and 500 rushing yards in his career.

» Auburn's 99 combined career starts from its starting offensive linemen rank 10th among FBS schools entering the season; Oregon is the leader with 153 combined starts.

» As a true freshman, Anthony Schwartz' 76-yard touchdown reception against Tennessee was Auburn's longest offensive play of the season and the longest completion of Jarrett Stidham's Auburn career.

Schwartz scored his first TD against Alabama State, a 57-yard reception, then added a 23-yard rush in the second quarter for his first career TD run. Schwartz added rushing touchdowns against Alabama (9 yards), Southern Miss (6 yards) and scored on a fumble recovery in the endzone at Ole Miss. He added a 6-yard rushing score in the Music City Bowl to give him seven touchdowns for the season.

Schwartz finished ranked sixth in Auburn freshman receiving yards (357) and ninth in freshman receptions (22).

DOMINATING DEFENSE

» Auburn joins Alabama, Clemson and Washington as the only teams that have finished the season ranked in the top 15 nationally in scoring defense in each of the three seasons since Kevin Steele became the Tigers' defensive coordinator in 2016.

Auburn has allowed only 18.25 points per game in Steele's three seasons as coordinator, seventh among FBS teams.

Prior to 2016, Auburn had not held its opponents to under 24.1 ppg (2010) since 2008 (18.0 ppg), the end of seven straight years of holding opponents to under 20 ppg. In the season prior to Steele's arrival on The Plains, Auburn allowed 26.0 ppg, 54th nationally.

» Auburn allowed only nine rushing TD last season, tied for fifth fewest allowed nationally. The Tigers held seven of 13 opponents without a rush TD last year.

» Auburn has held 13 of its 40 opponents (12-1 record) under 300 yards of total offense in Steele's three seasons. That equals the number of times the Tigers held an opponent to under 300 yards in the previous six seasons combined (79 games).

» Auburn's defense has allowed only six touchdowns in the first quarter in the last 31 games, and only five in the opening period since the start of 2017 (four last season).

» Last season, the Auburn defense allowed a TD on just 34.3 percent (12-35) of its opponents' trips into the red zone, second best in the nation.

» Auburn has allowed a touchdown on just 50 of its opponents' 114 red zone chances in Steele's three years as the Tigers' defensive coordinator. The 43.9 red zone touchdown percentage is second in the country, trailing only Wisconsin (43.6%) during the last three seasons.

» In 17 games against ranked opponents under Steele, Auburn has allowed an average of 22.9 ppg and has allowed 17 or fewer points eight times (47.1 percent).

Prior to his arrival, the Tigers allowed 31.5 ppg in 38 games against ranked opponents from 2009-15, and only held seven ranked opponents to 17 or fewer points (18.4 percent).

» Five current players have totaled more than 100 career tackles at Auburn:

- Marlon Davidson (126)
- Daniel Thomas (125)
- Jeremiah Dinson (123)
- Derrick Brown (114)
- Javaris Davis (107)

The number of career games current players have led the team in tackles:

- Jeremiah Dinson, Daniel Thomas (4)
- K.J. Britt, Derrick Brown, Nick Coe, Jordyn Peters (1)

» Auburn is second nationally allowing just 28 rushing TD since the start of the 2016 season; the Tigers are tied for sixth nationally allowing only 80 total TD during that span.

» Under Steele, Auburn has held the opponent under its season rushing average 32 times, including 15 of the last 17 games (not including season openers), the latest being Purdue. In 25 of those games, Auburn has held its opponent to 40-or-more yards below its season average.

» Auburn ranked 20th nationally in TFL per game (7.4) last season, with 96 TFL and 38 sacks for the year. The Tigers had 17 sacks in the last four games after recording 15 in the first six games. For the season, Auburn's 38 sacks (2.92/gm) ranked 16th nationally.

» In a three-season span, Auburn is eighth nationally having allowed only 4.96 yards per play since the start of the 2016 campaign.

» In 40 games under Steele, the Auburn defense has recorded 100 sacks (2.5 per game) and has been held without a sack only five times. Auburn has recorded at least 6.0 TFL in 26 of those games. The Tigers averaged 7.4 TFL per game this season, 20th nationally.

The Tigers have forced 56 turnovers (30 INT, 26 FR) and allowed only 27 rushing touchdowns during that stretch.

» Auburn was one of just 13 teams nationally with at least three interceptions returned for touchdowns last season.

Career interceptions by current players: Javaris Davis (6), Daniel Thomas (5); Jeremiah Dinson (2); Big Kat Bryant, Noah Igbinoghene, Smoke Monday, Jamien Sherwood, Christian Tutt (1).

WINNING THE TURNOVER BATTLE

» Auburn is 28-8 under Gus Malzahn when it wins the turnover battle and 13-4 when turnovers are even, compared to 11-15 when the Tigers lose the turnover battle. In wins, Auburn has a +33 turnover margin, and in losses, the Tigers are -15 in turnovers during Malzahn's head coaching tenure. The Tigers are 19-5 when

SEC STANDINGS

WEST STANDINGS

	SEC	Pct.	Overall	Pct.
Auburn	0-0	.000	0-0	.000
Alabama	0-0	.000	0-0	.000
Arkansas	0-0	.000	0-0	.000
LSU	0-0	.000	0-0	.000
Mississippi State	0-0	.000	0-0	.000
Ole Miss	0-0	.000	0-0	.000
Texas A&M	0-0	.000	0-0	.000

EAST STANDINGS

	SEC	Pct.	Overall	Pct.
Florida	0-0	.000	1-0	1.000
Georgia	0-0	.000	0-0	.000
Kentucky	0-0	.000	0-0	.000
Missouri	0-0	.000	0-0	.000
South Carolina	0-0	.000	0-0	.000
Tennessee	0-0	.000	0-0	.000
Vanderbilt	0-0	.000	0-0	.000

SEC Games/Week One

Saturday, August 24

Florida 24, Miami 20 (Orlando)

Thursday, August 29

Texas State at Texas A&M

Saturday, August 31

Auburn vs. Oregon (Arlington, TX)
 Alabama vs. Duke (Atlanta)
 South Carolina vs. North Carolina (Charlotte)
 Mississippi St. vs. La-Lafayette (New Orleans)
 Georgia at Vanderbilt
 Georgia State at Tennessee
 Missouri at Wyoming
 Ole Miss at Memphis
 Georgia Southern at LSU
 Toledo at Kentucky
 Portland St. at Arkansas

GAMEDAY EXPERIENCE: HARBERT FAMILY RECRUITING CENTER

» Auburn's Harbert Family Recruiting Center provides expanded space at Jordan-Hare Stadium for football and Olympic sport recruiting, the two-story Tiger Walk Club and updated locations for operations and the media



2019 UPCOMING RECOGNITIONS

Tulane
Wear White

Kent State
Homecoming;
Fall Family Weekend; Sustainability Green Game

Mississippi State
Wear Orange; Equestrian National Champions
50th Anniversary of Athletics Integration

Ole Miss
Military Appreciation; Baseball CWS

Georgia
Wear Navy

Alabama
Senior Day

TIGERS IN THE NFL

Name	Pos.	Team
Montravius Adams	DT	Green Bay Packers
Cameron Artis-Payne	RB	Carolina Panthers
Peyton Barber	RB	Tampa Bay Buccaneers
Daren Bates	LB	Tennessee Titans
Angelo Blackson	DL	Houston Texans
Daniel Carlson	PK	Oakland Raiders
Shon Coleman	OL	San Francisco 49ers
Chandler Cox	FB	Miami Dolphins
Carlton Davis	DB	Tampa Bay Buccaneers
Deshaun Davis	LB	Cincinnati Bengals
Ryan Davis	WR	New England Patriots
Jamel Dean	DB	Tampa Bay Buccaneers
Dee Ford	DE	San Francisco 49ers
Rudy Ford	DB	Philadelphia Eagles
Josh Harris	LS	Atlanta Falcons
Jeff Holland	DL	Buffalo Bills
Josh Holsey	DB	Oakland Raiders
Kerryon Johnson	RB	Detroit Lions
Jonathan Jones	DB	New England Patriots
Brandon King	DB	New England Patriots
Devaroe Lawrence	DL	Cleveland Browns
Carl Lawson	DE	Cincinnati Bengals
Ricardo Louis	WR	Miami Dolphins
Tray Matthews	DB	Green Bay Packers
Cassanova McKinzy	LB	Washington Redskins
Jonathon Mincy	DB	Chicago Bears
Cam Newton	QB	Carolina Panthers
Greg Robinson	OL	Cleveland Browns
Dontavius Russell	DL	Jacksonville Jaguars
Chad Slade	OL	New York Giants
Darius Slayton	WR	New York Giants
Braden Smith	OL	Indianapolis Colts
Jarrett Stidham	QB	New England Patriots
Neiko Thorpe	DB	Seattle Seahawks
C.J. Uzomah	TE	Cincinnati Bengals
Jermaine Whitehead	DB	Cleveland Browns
Andrew Williams	DL	Jacksonville Jaguars
Darrell Williams	LB	Washington Redskins
D'haquille Williams	WR	Buffalo Bills
Gabe Wright	DL	Oakland Raiders

» Auburn has 43 former lettermen still with NFL teams during the preseason, representing 21 different NFL teams (as of August 26)

» Former Auburn lettermen in NFL camps who finished their college careers elsewhere: Byron Cowart (New England), John Franklin III (Chicago), Christian Westerman (Cincinnati)

» Auburn has had 29 players taken in the first round and four No. 1 overall draft picks: Cam Newton (Carolina, '11), Aundray Bruce (Atlanta, '88), Bo Jackson (Tampa, '86) and Tucker Frederickson (NY Giants, '65)

» At least one former Tiger has been selected to 17 of the last 19 Pro Bowls, including Dee Ford in 2019. Auburn has had at least one former player in 11 of the last 14 Super Bowls

they play turnover-free football and 38-14 when they have no more than one turnover under Malzahn.

» Auburn is 45-17 when it forces a turnover since the start of the 2013 season and 29-8 when it forces multiple turnovers over that span, compared to just 8-10 when it fails to force a turnover.

» The Tigers are 15-3 in games when they force multiple turnovers under defensive coordinator Kevin Steele.

SPECIAL TEAMS

» Auburn kickers have converted 274 consecutive PAT attempts back to the 2013 Tennessee game, the longest active streak in the FBS and the SEC record.

Cody Parkey (2013) Daniel Carlson (2014-17) and Ian Shannon (2015-18) were Auburn's previous kickers during the streak; Carlson set the SEC individual record for consecutive PAT (198) before graduating. The NCAA record is 302, set by Florida State from 2012-16.

» Marlon Davidson blocked three field goal attempts last season, second-best nationally. Jordyn Peters, also ranked second nationally, blocked three punts, making Auburn the only team nationally with two players with multiple blocked kicks/punts.

Auburn's seven blocked kicks/punts tied for best in the nation with Toledo and Baylor among FBS teams. Seven blocked kicks were the most for a season in Auburn records back through 1996.

» Auburn is three games ahead of Hawai'i for the longest current span of games (129) without having a punt blocked. Auburn last had a punt blocked vs. Mississippi State in 2009.

» In his debut last season, Anders Carlson was 15-25 on field goals (10-11 inside 40 yards), with two 53-yarders made, 44-44 on PAT attempts and 51-70 on touchbacks (11th nationally) on kickoffs.

» With 563 combined career kicking points, the Carlsons are chasing Florida State's Roberto and Ricky Aguayo (672 current points) for the most points scored by an active kicking duo of brothers who kicked for the same college.

» Auburn ranked fifth nationally last year in net punting (41.91), the highest net average at Auburn back through 1996. Punter Arryn Siposs averaged 44.2 yards per kick (18th ranked nationally), with 10 punts of 50+ yards. His career best was a 60-yarder vs. Arkansas.

» Auburn and North Carolina were the only Power 5 schools in the Top 50 in kickoff return average, kickoff return defense, net punt and punt return average last season.

» Auburn was one of 18 teams nationally to return both a kickoff and a punt for a TD last season, along with Alabama, Appalachian State, Boise State, Louisville, Maryland, Memphis, Michigan, New Mexico State, North Texas, Ohio, Pitt, TCU, Temple, Toledo, Troy, Utah State and Washington State.

N.O.T. GOING TO LOSE

» Auburn has won 20 straight games (18-0 mark under Malzahn) when the Tigers score a non-offensive touchdown (NOT). During that string, the Tigers have scored 22 non-offensive touchdowns, including three kickoffs, five punts (2 blocked), four fumbles, nine interceptions and one missed field goal.

The last time the Tigers lost a game in which it scored a non-offensive touchdown was at Mississippi State in 2012, when Auburn lost 28-10 despite a 100-yard Onterio McCalebb kickoff return to start the second half.

RANKINGS

» This is the 39th time the Tigers have been ranked in the preseason AP poll since 1950, the 13th time in the last 17 seasons and the fifth time in seven seasons under head coach Gus Malzahn. It's the 36th time the Tigers have been ranked in the preseason Top 20.

» Auburn has played 35 games against ranked teams in Gus Malzahn's 80 games as the Tigers' head coach (43.8 percent of total games, most of any Auburn coach). Of those, 20 have been against Top 10 opponents. Auburn is 16-19 in games against ranked opponents under Malzahn, including a 7-13 mark against Top 10 teams.

» Auburn is 110-159-6 all-time facing ranked opponents. The Tigers are 51-41-2 at home against ranked teams, 27-68-2 on the road and 32-50-2 on a neutral field.

» Auburn is 15-19 all-time against ranked non-conference opponents in regular-season action, including 10-7 at home, 3-7 on the road and 2-5 at neutral-site locations.

» This is the fifth time in Gus Malzahn's seven seasons as Auburn's head coach that the Tigers have played a regular-season non-conference game against a ranked opponent (2-2 record). Prior to Malzahn's tenure, Auburn had only played four such games in the previous 22 seasons combined.

» The Tigers are 87-128-5 all-time facing ranked SEC opponents (41-32-2 at home, 27-61-2 away, 19-35-1 neutral). Ranked Auburn teams vs. ranked SEC teams are 56-48-3 overall (27-9-1 at home, 18-29-1 at the opponent's home, 11-10-1 on a neutral field).

» Auburn's record as a ranked team all-time is 318-115-6. Ranked Auburn teams at home are 179-32-2; away from Auburn, ranked Tiger squads are 139-83-4 all-time.

» When a ranked Auburn team faces a ranked opponent, the Tigers' all-time record is 77-71-4 (34-12-1 at home, 21-37-1 away and 22-22-2 on a neutral field).

MORE TIGER STRIPES...

» Since 2001, Auburn is 140-26 (.843) when scoring 20 or more points in a game. Dating back to 1993, Auburn is 196-34-1 (.851) when scoring 20 or more points. All-time, Auburn is 535-54-9 (.902) when scoring 20 points.

All-time, Auburn is 336-9 (.974) when scoring 30 points, 168-3 (.982) when scoring 40 points, 77-0 when scoring 50 points and 27-0 when scoring 60 points.

» In non-conference play, Auburn's all-time regular season record since SEC action began in 1933 is 250-69-6. Auburn's non-conference record during the Malzahn era is 23-6.

» Five of Auburn's first eight games are away from Jordan-Hare Stadium, including all three games in the month of October. It is the first time since September, 1978, that the Tigers will play all of its games in a calendar month away from home (min. 3 games).

That year, Auburn opened the season by winning 45-32 at Kansas State on September 16, followed by an 18-7 victory at Virginia Tech on September 23 and a 29-10 triumph over Tennessee in Birmingham September 30 prior to playing its first home game of the season against Miami (Fla.) on October 7.

» In all-time SEC play, Auburn holds a 319-249-18 mark back through 1933. In SEC games played in Auburn, the Tigers are 134-59-6 all-time; away from Auburn, the Tigers are 185-190-12 overall. The Tigers are 28-20 in SEC action under Coach Gus Malzahn.

» Auburn's freshmen accounted for 239 of the Tigers' 402 points last season (59.5 percent), including 25 of 49 TDs (51.0 percent). Freshman scoring: Anders Carlson 89; JaTarvious Whitlow 48; Anthony Schwartz 42; Seth Williams 30; Shaun Shivers 18; Harold Joiner 6; John Samuel Shenker 6.

» On the 2019 squad, 28 players have at least one college start to their credit, 16 on offense and 12 on defense. Seven Tigers have at least 20 college starts: Marlon Davidson 39, Jack Driscoll 32 (20@UMass), Derrick Brown 26, Javaris Davis 24, Jeremiah Dinson 24, Mike Horton 20, Prince Tega Wanogho 20.

» The Tigers have 767 total victories, 13th among the all-time winningest FBS football programs.

2019 PRESEASON HONORS

» **Derrick Brown**

All-America 1st team (Lindy's, Phil Steele, Athlon, Street & Smith, Sporting News, CFN, CBS, PFF, Sports Illustrated, ESPN, AP)
Lott IMPACT Trophy watch list
Bednarik Award watch list
Outland Trophy watch list
Bronko Nagurski Trophy watch list
All-SEC 1st team (Athlon, Lindy's, Phil Steele, Street & Smith, CFN, SEC media, SEC coaches, PFF)
AFCA Good Works Team nominee
Wuerffel Trophy watch list

» **Anders Carlson**

All-SEC 2nd team (SEC media), 3rd (SEC coaches)

» **Nick Coe**

All-America 2nd team (Sporting News, CBS), 3rd (Phil Steele, CFN)
Bronko Nagurski Trophy watch list
All-SEC 1st team (Phil Steele, CFN), 2nd (Athlon, Lindy's, SEC media, SEC coaches)

» **Marlon Davidson**

All-SEC 2nd team (Lindy's, SEC media, SEC coaches, PFF), 4th (Athlon, Phil Steele)

» **Javaris Davis**

All-SEC 3rd team (SEC coaches), 4th (Phil Steele), HM (PFF)

» **Jack Driscoll**

All-SEC 2nd team (PFF)

» **Marquel Harrell**

All-SEC 2nd team (Phil Steele), 3rd (Athlon, SEC coaches), HM (PFF)

» **Mike Horton**

All-SEC 3rd team (SEC coaches)

» **Noah Igbinoghene**

All-SEC 2nd team (Phil Steele), 3rd (Athlon)
Paul Hornung Award watch list

» **Kaleb Kim**

Rimington Trophy watch list

» **Kam Martin**

Doak Walker Award watch list
Earl Campbell Tyler Rose Award watch list

» **Bo Nix**

FWAA Freshman All-America watch list

» **Owen Pappoe**

FWAA Freshman All-America watch list

» **Arryn Siposs**

All-America 2nd team (PFF)
Ray Guy Award watch list
All-SEC 2nd team (Athlon, Phil Steele), 3rd (SEC media)

» **Daniel Thomas**

All-SEC 2nd team (Athlon, PFF), 3rd (Lindy's, Phil Steele, SEC media, SEC coaches)

» **Prince Tega Wanogho**

All-America 2nd team (Lindy's, PFF), 3rd (Athlon), 4th (Phil Steele)
Outland Trophy watch list
All-SEC 1st team (Athlon, Lindy's, SEC media, SEC coaches, PFF), 2nd (Phil Steele)
Bruce Feldman CFB Freaks (#24)

» **JaTarvious Whitlow**

All-SEC 4th team (Athlon)

» **Seth Williams**

All-SEC 3rd team (SEC media), 4th (Athlon)

» **Coach Gus Malzahn**

Bobby Dodd Trophy watch list

CAREER PARTICIPATION

No.	Name	GP/GS
16	Malcolm Askew, DB	2/0
12	Devan Barrett, RB	18/0
52	Nick Brahms, OL	8/5
33	K.J. Britt, LB	27/0
5	Derrick Brown, DL	40/26
1	Big Kat Bryant, DL	26/3
80	Sal Cannella, TE	24/1
26	Anders Carlson, K	13/--
47	Craig Carter, DB	2/0
91	Nick Coe, DL	25/11
3	Marlon Davidson, DL	39/39
13	Javaris Davis, DB	36/24
20	Jeremiah Dinson, DB	36/24
71	Jack Driscoll, OL	33/32* (21/20)
14	Zach Farrar, WR	6/5* (6/5)
41	Josh French, DB	1/0
89	Phelps Gambill, TE	2/0
1	Joey Gatewood, QB	1/0
28	Devin Guice, DB	6/0
59	Brodarious Hamm, OL	2/0
77	Marquel Harrell, OL	30/19
30	Michael Harris, LB	2/0
33	Will Hastings, WR	29/1
19	Matthew Hill, WR	4/0
64	Mike Horton, OL	37/20
4	Noah Igbinoghene, DB/WR	27/9
50	Jalil Irvin, OL	2/0
65	Alec Jackson, OL	11/0
11	Shedrick Jackson, WR	11/1
45	Caleb Johnson, DL	2/0
22	Harold Joiner, RB	2/0
75	Trent Kelley, OL	2/0
54	Kaleb Kim, OL	18/8
25	Sage Ledbetter, K	3/--
14	Traivon Leonard, DB	9/0
56	Tashawn Manning, OL	2/0
36	Josh Marsh, LB	1/0
9	Kam Martin, RB	35/7
17	Marquis McClain, WR	27/0
35	Zakoby McClain, LB	13/0
23	Roger McCreary, DB	8/0
8	Coynis Miller Jr., DL	9/0
32	Malik Miller, RB	25/1
21	Smoke Monday, DB	13/1
35	James Owens Moss, WR	3/0
55	T.D. Moultry, LB	26/0
63	Peyton Nance, DL	2/0
44	Daquan Newkirk, DL	8/0
99	Spencer Nigh, FB	26/0
87	Pace Ozmint, WR	1/0
15	Jordyn Peters, DB	27/1
40	Jacob Rogers, DB	1/0
72	Prince Sammons, OL	3/0
24	Cord Sandberg, QB	1/0
5	Anthony Schwartz, WR	13/4
66	Bailey Sharp, OL	18/0
47	John Samuel Shenker, TE	12/0
32	Sam Sherrod, DB	2/0
9	Jamien Sherwood, DB	13/0
8	Shaun Shivers, RB	13/0
90	Arryn Siposs, P	13/--
53	Clarke Smith, LS	1/0
12	Eli Stove, WR	29/14
62	Kameron Stutts, OL	2/0
60	Bill Taylor, LS	13/--
24	Daniel Thomas, DB	38/15
38	Barrett Tindall, LB	1/0
68	Austin Troxell, OL	12/0
94	Tyrone Truesdell, DL	20/0
6	Christian Tutt, DB	11/2
42	Jacob vonEschenbach, DL	2/0
97	Gary Walker, DL	15/0
76	Prince Tega Wanogho, OL	37/20
28	JaTarvious Whitlow, RB	13/5
18	Seth Williams, WR	13/9
42	Jay Jay Wilson, TE	37/10* (37/10)
31	Chandler Wooten, LB	17/2

*includes previous school (previous school total)

ALPHABETICAL ROSTER

NO.	NAME	POS.	HT.	WT.	YR.	HOMETOWN	NO.	NAME	POS.	HT.	WT.	YR.	HOMETOWN
37	Payton Anderson	RB	5-11	205	Fr.	Fyffe, AL	23	Roger McCreary	DB	6-0	188	So.	Mobile, AL
15	Wil Appleton	QB	5-11	194	Sr.	Albertville, AL	84	Jackson McFadden	WR	6-1	185	RFr.	Nashville, TN
16	Malcolm Askew	DB	5-11	185	So.	McCalla, AL	8	Coynis Miller Jr.	DT	6-2	312	So.	Decatur, AL
12	Devan Barrett	DB	6-0	195	Jr.	Tampa, FL	32	Malik Miller	RB	5-11	235	Jr.	Huntsville, AL
79	Kamaar Bell	OL	6-2	320	Fr.	Moultrie, GA	90	Charles Moore	DL	6-4	255	Fr.	Louisville, MS
39	Chris Bobo	DB	5-11	183	RFr.	Alpharetta, GA	21	Smoke Monday	DB	6-2	186	So.	Atlanta, GA
93	Devonte Booker	DE	5-11	221	RFr.	Orlando, FL	35	James Owens Moss	WR	5-9	182	Jr.	Opelika, AL
52	Nick Brahms	OL	6-3	301	So.	Navarre, FL	55	T.D. Moultry	Buck	6-2	243	Jr.	Birmingham, AL
73	Gabe Brinson	DT	6-5	289	RFr.	Lorton, VA	95	Reece Mullins	DE	6-3	225	Fr.	Marietta, GA
33	K.J. Britt	LB	6-0	236	Jr.	Oxford, AL	63	Peyton Nance	DT	5-11	302	So.	Attalla, AL
48	O.C. Brothers	LB	6-1	231	Fr.	Titusville, FL	30	Tommy Nesmith	WR	6-0	168	Fr.	Auburn, AL
5	Derrick Brown	DT	6-5	318	Sr.	Sugar Hill, GA	44	Daquan Newkirk	DT	6-3	306	Jr.	Orlando, FL
43	Kameron Brown	LB	6-0	255	Fr.	Sugar Hill, GA	99	Spencer Nigh	FB	6-0	267	Sr.	Magnolia, TX
1	Big Kat Bryant	DE	6-5	247	Jr.	Cordele, GA	10	Bo Nix	QB	6-2	207	Fr.	Pinson, AL
80	Sal Cannella	WR	6-5	228	Sr.	Schaumburg, IL	51	Justin Osborne	OL	6-4	280	Fr.	Flower Mound, TX
26	Anders Carlson	K	6-5	213	So.	Colorado Springs, CO	87	Pace Ozmint	WR	6-1	196	Sr.	Glencoe, AL
47	Craig Carter	DB	5-11	196	Sr.	Milton, GA	10	Owen Pappoe	LB	6-1	219	Fr.	Lawrenceville, GA
91	Nick Coe	Buck	6-5	291	Jr.	Asheboro, NC	36	Ben Patton	K	5-9	180	Fr.	Rochester, MI
70	Michael Cone	OL	6-4	325	So.	Dallas, GA	82	Cameron Payne	WR	6-2	211	So.	Oak Ridge, NC
3	Marlon Davidson	DE	6-3	278	Sr.	Greenville, AL	15	Jordyn Peters	DB	6-1	195	Jr.	Muscle Shoals, AL
13	Javaris Davis	DB	5-10	180	Sr.	Jacksonville, FL	22	Erik Piedy	DB	5-10	175	RFr.	New Orleans, LA
86	Luke Deal	TE	6-6	251	Fr.	Greenwood, SC	18	Nehemiah Pritchett	DB	6-1	162	Fr.	Jackson, AL
27	Tanner Dean	LB	6-3	214	So.	Birmingham, AL	11	Zion Puckett	DB	5-11	208	Fr.	Griffin, GA
20	Jeremiah Dinson	DB	6-0	191	Sr.	Miami, FL	67	Jacob Quattlebaum	LS	6-0	235	RFr.	Enterprise, AL
71	Jack Driscoll	OL	6-5	296	Sr.	Madison, CT	21	Mark-Antony Richards	RB	6-1	195	Fr.	Wellington, FL
14	Zach Farrar	WR	6-4	210	Jr.	Keller, TX	40	Jacob Rogers	DB	6-0	209	Sr.	Goodwater, AL
41	Josh French	DB	5-11	203	Jr.	Birmingham, AL	83	Malcolm Russell	WR	5-11	195	RFr.	Pelham, AL
85	Tyler Fromm	TE	6-5	218	Fr.	Warner Robins, GA	72	Prince Micheal Sammons	OL	6-7	307	Jr.	Blanchester, OH
89	Phelps Gambill	TE	6-5	276	Jr.	Nashville, TN	24	Cord Sandberg	QB	6-3	229	RFr.	Bradenton, FL
1	Joey Gatewood	QB	6-5	233	RFr.	Jacksonville, FL	5	Anthony Schwartz	WR	6-0	179	So.	Pembroke Pines, FL
28	Devin Guice	DB	5-8	160	Jr.	Opelika, AL	66	Bailey Sharp	OL	6-5	305	Sr.	Marietta, GA
29	Derick Hall	Buck	6-3	230	Fr.	Gulfport, MS	16	Jashawn Sheffield	WR	6-1	183	Fr.	Brunswick, GA
59	Brodarious Hamm	OL	6-5	312	So.	Griffin, GA	47	John Samuel Shenker	TE	6-3	248	So.	Albany, GA
96	Jaren Handy	DL	6-5	259	Fr.	Hattiesburg, MS	32	Sam Sherrrod	DB	5-11	194	Jr.	Birmingham, AL
77	Marquel Harrell	OL	6-3	309	Sr.	Atlanta, GA	9	Jamien Sherwood	DB	6-2	204	So.	Jensen Beach, FL
30	Michael Harris	LB	6-3	240	RFr.	Tucker, GA	8	Shaun Shivers	RB	5-7	179	So.	Fort Lauderdale, FL
33	Will Hastings	WR	5-10	174	Sr.	Little Rock, AR	26	Jaylin Simpson	DB	6-0	162	Fr.	Brunswick, GA
53	Sawyer Hennis	LB	6-0	204	Fr.	Greenville, AL	90	Arryn Siposs	P	6-3	212	Jr.	Melbourne, Australia
19	Matthew Hill	WR	6-1	190	RFr.	Lawrenceville, GA	53	Clarke Smith	LS	6-3	231	Jr.	Leeds, AL
64	Mike Horton	OL	6-4	325	Sr.	Atlanta, GA	12	Eli Stove	WR	6-0	188	Jr.	Niceville, FL
4	Noah Igbinoehene	DB	5-11	200	Jr.	Trussville, AL	62	Kameron Stutts	OL	6-4	320	RFr.	Killen, AL
50	Jalil Irvin	OL	6-2	299	RFr.	Stone Mountain, GA	60	Bill Taylor	LS	6-3	226	So.	Northport, AL
65	Alec Jackson	OL	6-5	304	So.	Montgomery, AL	24	Daniel Thomas	DB	5-11	209	Sr.	Montgomery, AL
11	Shedrick Jackson	WR	6-0	198	So.	Hoover, AL	38	Barrett Tindall	LB	6-0	219	So.	Birmingham, AL
46	Jacob Jasinski	RB	5-10	192	RFr.	Birmingham, AL	98	Trent Townsend	DL	6-4	269	Fr.	Kennesaw, GA
45	Caleb Johnson	DE	6-2	257	RFr.	Columbus, GA	68	Austin Troxell	OL	6-6	310	So.	Huntsville, AL
6	Ja'Varius Johnson	WR	5-9	163	Fr.	Trussville, AL	94	Tyrone Truesdell	DT	6-2	310	Jr.	Augusta, GA
22	Harold Joiner	RB	6-4	215	RFr.	Birmingham, AL	6	Christian Tutt	DB	5-11	190	So.	Thomson, GA
58	Keiondre Jones	OL	6-3	325	Fr.	LaGrange, GA	42	Jacob vonEschenbach	Buck	6-1	211	Jr.	Enterprise, AL
75	Trent Kelley	OL	6-5	287	So.	Phenix City, AL	97	Gary Walker	DE	6-0	283	Sr.	Toccoa, GA
54	Kaleb Kim	OL	6-4	300	Sr.	Buford, GA	57	Brooks Walton	LB	5-11	197	RFr.	Little Rock, AR
25	Sage Ledbetter	K	6-0	176	Sr.	Auburn, AL	76	Prince Tega Wanogho	OL	6-7	305	Sr.	Delta State, Nigeria
14	Traivon Leonard	DB	6-0	198	Jr.	West Palm Beach, FL	28	Ja'Tarvious Whitlow	RB	6-0	210	So.	LaFayette, AL
49	Barton Lester	LB	6-3	207	So.	Montgomery, AL	3	D.J. Williams	RB	5-10	216	Fr.	Lake Placid, FL
52	Russ Logan	LB	5-11	183	RFr.	Eutaw, AL	18	Seth Williams	WR	6-3	224	So.	Cottondale, AL
56	Tashawn Manning	OL	6-3	326	So.	Apopka, FL	42	Jay Jay Wilson	HB	6-3	249	Sr.	Valencia, CA
39	Patrick Markwalter	K/P	6-0	206	Fr.	Atlanta, GA	25	Colby Wooden	Buck	6-4	243	Fr.	Lawrenceville, GA
36	Josh Marsh	LB	6-2	218	RFr.	Decatur, AL	31	Chandler Wooten	LB	6-2	228	Jr.	Acworth, GA
9	Kam Martin	RB	5-10	189	Sr.	Port Arthur, TX							
17	Marquis McClain	WR	6-2	224	Jr.	Crestview, FL							
35	Zakoby McClain	LB	6-0	210	So.	Valdosta, GA							

NUMERICAL ROSTER

NO.	NAME	POS.	HT.	WT.	YR.	HOMETOWN
1	Big Kat Bryant	DE	6-5	247	Jr.	Cordele, GA
1	Joey Gatewood	QB	6-5	233	RFr.	Jacksonville, FL
3	Marlon Davidson	DE	6-3	278	Sr.	Greenville, AL
3	D.J. Williams	RB	5-10	216	Fr.	Lake Placid, FL
4	Noah Igbingohene	DB	5-11	200	Jr.	Trussville, AL
5	Derrick Brown	DT	6-5	318	Sr.	Sugar Hill, GA
5	Anthony Schwartz	WR	6-0	179	So.	Pembroke Pines, FL
6	Christian Tutt	DB	5-11	190	So.	Thomson, GA
6	Ja'Varius Johnson	WR	5-9	163	Fr.	Trussville, AL
8	Coynis Miller Jr.	DT	6-2	312	So.	Decatur, AL
8	Shaun Shivers	RB	5-7	179	So.	Fort Lauderdale, FL
9	Kam Martin	RB	5-10	189	Sr.	Port Arthur, TX
9	Jamien Sherwood	DB	6-2	204	So.	Jensen Beach, FL
10	Bo Nix	QB	6-2	207	Fr.	Pinson, AL
10	Owen Pappoe	LB	6-1	219	Fr.	Lawrenceville, GA
11	Shedrick Jackson	WR	6-0	198	So.	Hoover, AL
11	Zion Puckett	DB	5-11	208	Fr.	Griffin, GA
12	Devan Barrett	DB	6-0	195	Jr.	Tampa, FL
12	Eli Stove	WR	6-0	188	Jr.	Niceville, FL
13	Javaris Davis	DB	5-10	180	Sr.	Jacksonville, FL
14	Traivon Leonard	DB	6-0	198	Jr.	West Palm Beach, FL
14	Zach Farrar	WR	6-4	210	Jr.	Keller, TX
15	Wil Appleton	QB	5-11	194	Sr.	Albertville, AL
15	Jordyn Peters	DB	6-1	195	Jr.	Muscle Shoals, AL
16	Malcolm Askew	DB	5-11	185	So.	McCalla, AL
16	Jashawn Sheffield	WR	6-1	183	Fr.	Brunswick, GA
17	Marquis McClain	WR	6-2	224	Jr.	Crestview, FL
18	Seth Williams	WR	6-3	224	So.	Cottondale, AL
18	Nehemiah Pritchett	DB	6-1	162	Fr.	Jackson, AL
19	Matthew Hill	WR	6-1	190	RFr.	Lawrenceville, GA
20	Jeremiah Dinson	DB	6-0	191	Sr.	Miami, FL
21	Smoke Monday	DB	6-2	186	So.	Atlanta, GA
21	Mark-Antony Richards	RB	6-1	195	Fr.	Wellington, FL
22	Harold Joiner	RB	6-4	215	RFr.	Birmingham, AL
22	Erik Piedy	DB	5-10	175	RFr.	New Orleans, LA
23	Roger McCreary	DB	6-0	188	So.	Mobile, AL
24	Cord Sandberg	QB	6-3	229	RFr.	Bradenton, FL
24	Daniel Thomas	DB	5-11	209	Sr.	Montgomery, AL
25	Colby Wooden	Buck	6-4	243	Fr.	Lawrenceville, GA
25	Sage Ledbetter	K	6-0	176	Sr.	Auburn, AL
26	Anders Carlson	K	6-5	213	So.	Colorado Springs, CO
26	Jaylin Simpson	DB	6-0	162	Fr.	Brunswick, GA
27	Tanner Dean	LB	6-3	214	So.	Birmingham, AL
28	Devin Guice	DB	5-8	160	Jr.	Opelika, AL
28	Ja'Tarvious Whitlow	RB	6-0	210	So.	LaFayette, AL
29	Derrick Hall	Buck	6-3	230	Fr.	Gulfport, MS
30	Michael Harris	LB	6-3	240	RFr.	Tucker, GA
30	Tommy Nesmith	WR	6-0	168	Fr.	Auburn, AL
31	Chandler Wooten	LB	6-2	228	Jr.	Acworth, GA
32	Malik Miller	RB	5-11	235	Jr.	Huntsville, AL
32	Sam Sherrod	DB	5-11	194	Jr.	Birmingham, AL
33	K.J. Britt	LB	6-0	236	Jr.	Oxford, AL
33	Will Hastings	WR	5-10	174	Sr.	Little Rock, AR
35	Zakoby McClain	LB	6-0	210	So.	Valdosta, GA
35	James Owens Moss	WR	5-9	182	Jr.	Opelika, AL
36	Josh Marsh	LB	6-2	218	RFr.	Decatur, AL
36	Ben Patton	K	5-9	180	Fr.	Rochester, MI
37	Payton Anderson	RB	5-11	205	Fr.	Fyffe, AL
38	Barrett Tindall	LB	6-0	219	So.	Birmingham, AL

NO.	NAME	POS.	HT.	WT.	YR.	HOMETOWN
39	Chris Bobo	DB	5-11	183	RFr.	Alpharetta, GA
39	Patrick Markwalter	K/P	6-0	206	Fr.	Atlanta, GA
40	Jacob Rogers	DB	6-0	209	Sr.	Goodwater, AL
41	Josh French	DB	5-11	203	Jr.	Birmingham, AL
42	Jay Jay Wilson	HB	6-3	249	Sr.	Valencia, CA
42	Jacob vonEschenbach	Buck	6-1	211	Jr.	Enterprise, AL
43	Kameron Brown	LB	6-0	255	Fr.	Sugar Hill, GA
44	Daquan Newkirk	DT	6-3	306	Jr.	Orlando, FL
45	Caleb Johnson	DE	6-2	257	RFr.	Columbus, GA
46	Jacob Jasinski	RB	5-10	192	RFr.	Birmingham, AL
47	Craig Carter	DB	5-11	196	Sr.	Milton, GA
47	John Samuel Shenker	TE	6-3	248	So.	Albany, GA
48	O.C. Brothers	LB	6-1	231	Fr.	Titusville, FL
49	Barton Lester	LB	6-3	207	So.	Montgomery, AL
50	Jalil Irvin	OL	6-2	299	RFr.	Stone Mountain, GA
51	Justin Osborne	OL	6-4	280	Fr.	Flower Mound, TX
52	Nick Brahms	OL	6-3	301	So.	Navarre, FL
52	Russ Logan	LB	5-11	183	RFr.	Eutaw, AL
53	Clarke Smith	LS	6-3	231	Jr.	Leeds, AL
53	Sawyer Hennis	LB	6-0	204	Fr.	Greenville, AL
54	Kaleb Kim	OL	6-4	300	Sr.	Buford, GA
55	T.D. Moultry	Buck	6-2	243	Jr.	Birmingham, AL
56	Tashawn Manning	OL	6-3	326	So.	Apopka, FL
57	Brooks Walton	LB	5-11	197	RFr.	Little Rock, AR
58	Keiondre Jones	OL	6-3	325	Fr.	LaGrange, GA
59	Brodarious Hamm	OL	6-5	312	So.	Griffin, GA
60	Bill Taylor	LS	6-3	226	So.	Northport, AL
62	Kameron Stutts	OL	6-4	320	RFr.	Killen, AL
63	Peyton Nance	DT	5-11	302	So.	Attalla, AL
64	Mike Horton	OL	6-4	325	Sr.	Atlanta, GA
65	Alec Jackson	OL	6-5	304	So.	Montgomery, AL
66	Bailey Sharp	OL	6-5	305	Sr.	Marietta, GA
67	Jacob Quattlebaum	LS	6-0	235	RFr.	Enterprise, AL
68	Austin Troxell	OL	6-6	310	So.	Huntsville, AL
70	Michael Cone	OL	6-4	325	So.	Dallas, GA
71	Jack Driscoll	OL	6-5	296	Sr.	Madison, CT
72	Prince Sammons	OL	6-7	307	Jr.	Blanchester, OH
73	Gabe Brinson	DT	6-5	289	RFr.	Lorton, VA
75	Trent Kelley	OL	6-5	287	So.	Phenix City, AL
76	Prince Tega Wanogho	OL	6-7	305	Sr.	Delta State, Nigeria
77	Marquel Harrell	OL	6-3	309	Sr.	Atlanta, GA
79	Kamaar Bell	OL	6-2	320	Fr.	Moultrie, GA
80	Sal Cannella	WR	6-5	228	Sr.	Schaumburg, IL
82	Cameron Payne	WR	6-2	211	So.	Oak Ridge, NC
83	Malcolm Russell	WR	5-11	195	RFr.	Pelham, AL
84	Jackson McFadden	WR	6-1	185	RFr.	Nashville, TN
85	Tyler Fromm	TE	6-5	218	Fr.	Warner Robins, GA
86	Luke Deal	TE	6-6	251	Fr.	Greenwood, SC
87	Pace Ozmint	WR	6-1	196	Sr.	Glencoe, AL
89	Phelps Gambill	TE	6-5	276	Jr.	Nashville, TN
90	Arryn Siposs	P	6-3	212	Jr.	Melbourne, Australia
90	Charles Moore	DL	6-4	255	Fr.	Louisville, MS
91	Nick Coe	Buck	6-5	291	Jr.	Asheboro, NC
93	Devonte Booker	DE	5-11	221	RFr.	Orlando, FL
94	Tyrone Truesdell	DT	6-2	310	Jr.	Augusta, GA
95	Reece Mullins	DE	6-3	225	Fr.	Marietta, GA
96	Jaren Handy	DL	6-5	259	Fr.	Hattiesburg, MS
97	Gary Walker	DE	6-0	283	Sr.	Toccoa, GA
98	Trent Townsend	DL	6-4	269	Fr.	Kennesaw, GA
99	Spencer Nigh	FB	6-0	267	Sr.	Magnolia, TX

PRONUNCIATION GUIDE

NO.	NAME	PRONUNCIATION
79	KAMAAR Bell	kah-marr
80	Sal CANNELLA	can-NELL-lah
26	ANDERS Carlson	ON-durs
13	JAVARIS Davis	ja-VAR-is
14	Zach FARRAR	fah-rarr
28	Devin GUICE	gice (sounds like ice)
59	BRODARIOUS Hamm	bro-DARE-ree-us
77	Marquel HARRELL	hah-RELL
4	Noah IGBINGOHENE	IG-bin-oh-GEE-nee
6	JA'VARRIUS Johnson	jah-VARE-ree-us
58	KEIONDRE Jones	kee-ON-dray
56	TASHAWN Manning	TAY-shawn

NO.	NAME	PRONUNCIATION
17	MARQUIS McClain	mar-KEESE
35	ZAKOBY McClain	zak-COE-bee
8	COYNIS Miller	conn-is
32	MALIK Miller	muh-LEAK
44	DAQUAN Newkirk	dah-quan
10	Owen PAPPOE	POP-oh
22	Erik PIEDY	PIE-dee
16	JASHAWN Sheffield	JAY-shon
8	Shaun SHIVERS	SHY-vurs
90	ARRYN SIPOSS	air-ren SIPP-oss
76	Prince TEGA WANOGHO	TAY-ga wah-NO-go

OFFENSE

QB	10	BO NIX (6-2, 207, Fr.) 1 Joey Gatewood (6-5, 233, Rr.)
RB	28	JATARVIOUS WHITLOW (6-0, 210, So.) OR
	9	KAM MARTIN (5-10, 189, Sr.) OR
	32	MALIK MILLER (5-11, 235, Jr.) OR
	8	SHAUN SHIVERS (5-7, 179, So.) OR
	3	D.J. WILLIAMS (5-10, 216, Fr.) OR
	22	HAROLD JOINER (6-4, 215, RFr.)
TE/HB	99	SPENCER NIGH (6-0, 267, Sr.) OR
	42	JAY JAY WILSON (6-3, 249, Sr.) 47 John Samuel Shenker (6-3, 248, So.) OR 22 Harold Joiner (6-4, 215, RFr.)
WR	18	SETH WILLIAMS (6-3, 224, So.) OR
	5	ANTHONY SCHWARTZ (6-0, 179, So.)
WR	80	SAL CANNELLA (6-5, 228 Sr.) 11 Shedrick Jackson (6-0, 198, So.)
WR	12	ELI STOVE (6-0, 188, Jr.) 19 Matthew Hill (6-1, 190, RFr.)
WR	33	WILL HASTINGS (5-10, 174, Sr.) 14 Zach Farrar (6-4, 210, Jr.)
LT	76	PRINCE TEGA WANOGHO (6-7, 305, Sr.) 66 Bailey Sharp (6-5, 305, Sr.)
LG	77	MARQUEL HARRELL (6-3, 309, Sr.) 56 Tashawn Manning (6-3, 326, So.)
C	54	KALEB KIM (6-4, 300, Sr.) 52 Nick Brahms (6-3, 301, So.)
RG	64	MIKE HORTON (6-4, 325, Sr.) 50 Jalil Irvin (6-2, 299, RFr.)
RT	71	JACK DRISCOLL (6-5, 296, Sr.) 59 Brodarious Hamm (6-5, 312, So.)

DEFENSE

Buck	1	BIG KAT BRYANT (6-5, 247, Jr.) OR
	55	T.D.MOULTRY (6-2, 243, Jr.)
DT	5	DERRICK BROWN (6-5, 318, Sr.) 91 Nick Coe (6-5, 291, Jr.) 97 Gary Walker (6-0, 283, Sr.)
DT	94	TYRONE TRUESDELL (6-2, 310, Jr.) 91 Nick Coe (6-5, 291, Jr.) 8 Coynis Miller (6-2, 312, So.)
DE	3	MARLON DAVIDSON (6-3, 278, Sr.) 91 Nick Coe (6-5, 291, Jr.) 29 Derick Hall (6-3, 230, Fr.)
OLB	91	NICK COE (6-5, 291, Jr.) 31 Chandler Wooten (6-2, 228, Jr.)
LB	10	OWEN PAPPOE (6-1, 219, Fr.) OR
	35	ZAKOBY MCCLAIN (6-0, 210, So.)
LB	33	K.J. BRITT (6-0, 236, Jr.) OR
	31	CHANDLER WOOTEN (6-2, 228, Jr.)
CB	4	NOAH IGBINOGHENE (5-11, 200, Jr.) 23 Roger McCreary (6-0, 188, So.)
CB	13	JAVARIS DAVIS (5-10, 180, Sr.) 12 Devan Barrett (6-0, 195, Jr.) OR 18 Nehemiah Pritchett (6-1, 162, Fr.)
Star	6	CHRISTIAN TUTT (5-11, 190, So.) 13 Javaris Davis (5-1, 180, Sr.) OR 15 Jordyn Peters (6-1, 195, Jr.)
S	20	JEREMIAH DINSON (6-0, 191, Sr.) 21 Smoke Monday (6-2, 186, So.)
S	24	DANIEL THOMAS (5-11, 209, Sr.) 9 Jamien Sherwood (6-2, 204, So.)

SPECIAL TEAMS

PK	26	ANDERS CARLSON (6-5, 213, So.) 25 Sage Ledbetter (6-0, 176, Sr.)
P	90	ARRYN SIPOSS (6-3, 212, Jr.) 39 Patrick Markwalter (6-0, 206, Fr..)
H	25	SAGE LEDBETTER (6-0, 176, Sr.) 90 Arryn Siposs (6-3, 212, Jr.)
LS	60	BILL TAYLOR (6-3, 226, So.) 53 Clarke Smith (6-3, 231, Jr.)
PR	6	CHRISTIAN TUTT (5-11, 190, So.) OR
	13	JAVARIS DAVIS (5-10, 180, Sr.)
KR	4	NOAH IGBINOGHENE (5-11, 200, Jr.) --AND--
	25	SHAUN SHIVERS (5-7, 179, So.)

QUARTERBACK STARTING DEBUTS

- » Bo Nix will be the first true freshman to start an Auburn season opener at quarterback since Travis Tidwell (pictured right), in 1946, a 13-12 Auburn win vs. Southern Miss in Montgomery.
- » Other Auburn quarterbacks to make their first starts as a true freshman:
 - Chris Vacarella (1973; gm 7 vs. Houston)
 - Ken Hobby (1981; gm 8 vs. Florida)
 - Gabe Gross (1998; gm 5 at Mississippi St.)
 - Kodi Burns (2007; gm 4 vs. New Mexico St.)
 - Jonathan Wallace (2012; gm 9 vs. New Mexico St.)
 - Jeremy Johnson (2013; gm 6 vs. Western Carolina)
- » Record of true freshmen in their first starts at Auburn since 1969: 5-2
- » Auburn redshirt freshmen to start at quarterback:
 - Stan White (1990; gm 1 vs. Cal St. Fullerton)
 - Jeff Klein (1999; gm 5 at Tennessee)
 - Jason Campbell (2001; gm 1 vs. Ball St.)
 - Sean White (2015; gm 4 vs. Mississippi St.)
- » Bo Nix' father Patrick made his starting debut as a junior in the 1994 season opener at Ole Miss, a 22-17 Auburn win. He set Auburn opening game records that still stands for most passing yards (372) and most total offense yards (369).



Travis Tidwell (1946-49)

Year	Quarterback	Class	First Game	Result	Rushing	Passing	Career Record			
							W	L	T	Pct.
1969	Pat Sullivan	So.	*WAKE FOREST	W 57-0	4-52, 2td	9-7-0, 98, 2td	26	7	0	.788
1972	Randy Walls	So.	*Mississippi State	W 14-3	14-54, 0td	9-4-0, 38, 0td	9	3	0	.750
1972	Wade Whatley	So.	Colorado	W 24-3	13- 20, 1td	6-3-0, 42, 0td	4	2	0	.667
1973	Chris Vacarella	Fr.	HOUSTON	W 7-0	18-44, 1td	4-1-0, 10, 0td	2	1	0	.667
1974	Phil Gargis	So.	*Louisville	W 16-3	11-100, 2td	10-4-2, 42, 0td	18	15	1	.544
1977	John Crane	Sr.	*ARIZONA	W 21-10	7-0, 0td	12-4-0, 69, 0td	3	4	0	.429
1977	Charlie Trotman	So.	FLORIDA	W 29-14	8-4, 0td	14-9-0, 177, 1td	17	8	1	.673
1980	Joe Sullivan	So.	at TCU	W 10-7	9-17, 0td	7-5-0, 52, 1td	7	8	0	.467
1980	Charles Thomas	Jr.	TENNESSEE	L 0-42	14-5, 0td	9-6-0, 46, 0td	3	4	0	.429
1981	Ken Hobby	Fr.	FLORIDA	W 14-12	20-50, 0td	5-2-1, 30, 0td	1	1	0	.500
1982	Randy Campbell	Jr.	*WAKE FOREST	W 28-10	5-27, 0td	18-9-0, 95, 0td	20	4	0	.833
1984	Mike Mann	Sr.	*Miami	L 18-20	2-4, 0td	2-0-0, 0, 0td	2	2	0	.500
1984	Pat Washington	Jr.	Texas	L 27-35	0-0, 0td	27-15-1, 226, 0td	14	5	0	.737
1985	Jeff Burger	So.	*SW LOUISIANA	W 49-7	2-3, 0td	2- 1-0, 31, 0td	18	4	2	.760
1987	Reggie Slack	So.	Mississippi State	W 38-7	3-(-5),0td	17-11-0, 185, 3td	22	4	0	.846
1990	Stan White	RFr.	*CAL ST.-FULLERTON	W 38-17	2-(-9),0td	35-21-0, 324, 4td	29	14	2	.667
1994	Patrick Nix	Jr.	*Ole Miss	W 22-17	8-11, 1td	20-7-2, 83, 1td	17	5	1	.761
1996	Dameyune Craig	Jr.	*UAB	W 29-0	12-6, 0td	32-18-2, 183, 0td	18	7	0	.720
1998	Ben Leard	So.	*VIRGINIA	L 0-19	4-(-7), 0td	25-11-1, 146, 0td	13	11	0	.542
1998	Gabe Gross	Fr.	Mississippi State	L 21-38	12-7, 0td	15-4-2, 58, 1td	3	4	0	.429
1999	Jeff Klein	RFr.	Tennessee	L 0-24	3-(-17), 0td	29-15-4, 147, 0td	1	3	0	.250
2001	Jason Campbell	RFr.	*BALL STATE	W 30-0	5-17, 1td	28-16-0, 214, 1td	31	9	0	.775
2001	Daniel Cobb	Sr.	LOUISIANA TECH	W 48-41	1-3, 0td	48-28-4, 381, 5td	6	5	0	.546
2005	Brandon Cox	So.	*GEORGIA TECH	L 14-23	4-(-35),0td	44-22-4, 342, 2td	27	9	0	.750
2005	Blake Field	RFr.	W. KENTUCKY	W 37-14	4-3, 0td	22-13-0, 200, 3td	1	0	0	.000
2007	Kodi Burns	Fr.	NEW MEXICO ST.	W 55-20	7-20, 0td	5-1-0, 58, 1td	3	5	0	.375
2008	Chris Todd	Jr.	SOUTHERN MISS	W 27-13	2-(-11), 0td	31-21-0, 248, 0td	11	7	0	.611
2010	Cam Newton	Jr.	*ARKANSAS ST.	W 52-26	15-171, 2td	14-9-0, 186, 3td	14	0	0	1.000
2011	Barrett Trotter	Jr.	*UTAH STATE	W 42-38	5-(-9), 0td	23-17-0, 261, 3td	5	2	0	.714
2011	Clint Moseley	So.	LSU	L 10-45	9-(-44), 0td	20-12-1, 145, 0td	3	6	0	.333
2012	Kiehl Frazier	So.	*Clemson	L 17-28	9-(-9), 0td	27-11-1, 194, 1td	1	4	0	.200
2012	Jonathan Wallace	Fr.	NEW MEXICO ST.	W 42-7	3-9, 0td	16-9-1, 164, 1td	2	2	0	.500
2013	Nick Marshall	Jr.	*WASHINGTON ST.	W 31-24	9-27, 0td	19-10-0, 99, 0td	18	7	0	.720
2013	Jeremy Johnson	Fr.	WESTERN CAROLINA	W 62-3	3-26, 0td	21-17-1, 201, 4td	7	4	0	.636
2015	Sean White	RFr.	MISSISSIPPI STATE	L 9-17	11-29, 0td	20-28-1, 188, 0td	9	7	0	.563
2016	John Franklin III	Jr.	VANDERBILT	W 23-16	7-59, 0td	2-4-0, 9, 0td	1	0	0	1.000
2017	Jarrett Stidham	So.	*GA SOUTHERN	W 41-7	9-17, 1td	14-24-1, 185, 2td	10	4	0	.714

*Season opener



LAST TIME VS. OREGON

Jan. 10, 2011

OREGON	19
AUBURN	22

Score By Quarters	1	2	3	4	Score
Oregon	0	11	0	8	-- 19
Auburn	0	16	3	3	-- 22

SCORING PLAYS

UO - Beard 26 yd field goal, 14:13, 2nd
 AU - Burns 35 yd pass from Newton (Byrum kick), 12:00, 2nd
 UO - James 8 yd pass from Thomas (Beard rush), 10:58, 2nd
 AU - Blanc safety, 3:26, 2nd
 AU - Blake 30 yd pass from Newton (Byrum kick), 1:47, 2nd
 AU - Byrum 28 yd field goal, 11:30, 3rd
 UO - James 8 yd pass from Thomas (Maehl pass from Thomas), 2:33, 4th
 AU - Byrum 19 yd field goal, 0:00, 4th

	UO	AU
First Downs	23	28
Rushes-Yds (Net)	32-75	50-254
Passing Yds (Net)	374	265
Passes Com-Att-Int	28-41-2	20-35-1
Total Offense Plays-Yds	73-449	85-519
Punts (Num-Avg)	5-36.8	5-40.4
Fumbles-Lost	1-0	2-1
Penalties-Yds	6-37	5-47
3rd Down Conversion	5 of 15	9 of 17
Time of Possession	27:03	32:57

RUSHING: (UO) - James 13-49; Barner 11-32; Thomas 8-(-6). (AU) - Dyer 22-143; Newton 22-64; McCalebb 6-47

PASSING: (UO) - Thomas 27-40-2-363 (2TD); Rice 1-1-0-11. (AU) - Newton 20-34-1-265 (2TD); TEAM 0-1-0-0

RECEIVING: (UO) - Maehl 9-133; Davis 6-60; James 4-39 (2TD); Tuinei 3-75; Paulson 3-48; Barner 2-8; Johnson 1-11. (AU) - Zachery 6-48; Adams 4-54; Blake 4-54 (TD); Lutzenkirchen 2-48; McCalebb 2-10; Burns 1-35 (TD); Fannin 1-16

**THE LAST TIME VS. OREGON
AUBURN 22, OREGON 19**

>> Glendale, Ariz. -- Wes Byrum kicked the sixth and biggest game-winning field goal of his career on the last play of the game from 19 yards to give No. 1 Auburn a 22-19 victory over Oregon in the BCS National Championship Game. It was Auburn's second national title in history and ninth comeback win in 14 games of that season.

After Oregon had tied the score at 19 with a touchdown and two point conversion with 2:33 to go, the biggest drive in Auburn history began at its own 25-yardline. After a 15-yard pass from Cam Newton to Emory Blake, Michael Dyer, who was named the Offensive Player of the Game after rushing for 143 yards on 22 carries, looked to be tackled after a short gain, but was never down while laying on top of an Oregon defender, and he bounced up to complete a 37-yard run to the Oregon 23.

After short gains by Dyer and Newton, Dyer followed with a 16-yard gain up the middle to the 1 with 10 seconds remaining. One play later, Byrum provided the final heroics.

Oregon scored a touchdown on a 2-yard shuffle pass from Darron Thomas to LaMichael James with 2:33 remaining making it 19-17 Auburn. The Ducks tied it with a Thomas to Jeff Maehl pass in the back of the end zone on the two point conversion to set up Auburn's game-winning 7-play, 73-yard drive in the final 2:27.

The Tiger defense held Oregon far below its nation-leading average of 49.3 points per game to spark the victory. Demond Washington and Zac Etheridge both intercepted passes during a scoreless first quarter, but both offenses came alive in the second quarter. After totaling 21 yards in the opening period, Auburn ran 36 plays for 258 yards in the second quarter. The Ducks ran 11 plays for 107 yards, although 81 of them came on one play.

Oregon scored on the second play of the second quarter on a 26-yard field goal by Rob Beard for the first points of the game. On Auburn's next possession, Newton threw a 35-yard touchdown pass to Kodi Burns for a 7-3 Auburn lead. Oregon responded after taking over at the Duck 7 as Thomas threw an 81-yard pass on first down to Maehl, then found James on an 8-yard TD pass. A 2-point conversion run by kicker Rob Beard on a fake gave Oregon an 11-7 lead. The Tigers then drove to the Oregon 1, but Newton's fourth-down pass to Eric Smith fell incomplete. On first down,

Mike Blanc tackled James in the end zone for a safety to draw the Tigers to within 11-9 with 3:26 left in the half.

After Oregon kicked off following the safety, Auburn quickly covered 66 yards in six plays, capped by a Newton to Blake 30-yard touchdown pass to give the Tigers a 16-11 lead at the half. On the opening drive of the second half, Wes Byrum kicked a 28-yard field goal to give Auburn a 19-11 lead.

Oregon then reached a first-and-goal on the Auburn 3, but the Tigers held the Ducks for four plays, capped by a stop on fourth and goal from the 1 as Mike McNeil and Nick Fairley hit Kenjon Barner just shy of the goal line.

Fairley was named the Defensive Player of the Game after recording five tackles, including three for losses and one sack, while also forcing a fumble.

Auburn ran a season-high and BCS Championship Game record 85 plays. The Tigers outgained the Ducks 519 yards to 449 as Newton was 20-of-34 for 265 yards and two touchdowns. He also rushed for 64 yards on 22 carries.

SERIES HISTORY >> OREGON

Series Auburn leads 1-0
At Neutral Sites Auburn leads 1-0
First Meeting 2011
Most AU Points 22 (2011)
Most UO Points 19 (2011)
Current Streak Auburn, W1

Gus Malzahn vs. Oregon 0-1
Mario Cristobal vs. Auburn 0-0

COMPARING AUBURN AND OREGON (2018)

AUBURN TEAM STATISTICS	AU	OPP	OREGON TEAM STATISTICS	ORE	OPP
Points/PPG	30.9	19.1	Points/PPG	34.8	25.3
First Downs	265	247	First Downs	453	330
Rushing/RPG	167.5	135.9	Rushing/RPG	179.4	144.3
Passing/PPG	222.4	219.4	Passing/PPG	247.8	241.6
Total Off./PG	389.9	355.4	Total Off./PG	427.2	385.9
Time of Possession	28:21	31:31	Time of Possession	27:55	32:04

INDIVIDUAL LEADERS

RUSHING Att Net Avg. TD

Whitlow	150	787	5.2	6
Martin	103	458	4.4	1

INDIVIDUAL LEADERS

RUSHING Att Net Avg. TD

Verdell	202	1018	5.0	10
Dye, Travis	140	739	5.3	4

PASSING C-A-I Pct. Yds. TD

Stidham	224-369-5	60.7	2794	18
---------	-----------	------	------	----

PASSING C-A-I Pct. Yds. TD

Herbert	240-404-8	59.4	3151	29
---------	-----------	------	------	----

RECEIVING Rec. Yds. Avg. TD

Slayton	35	670	19.1	5
R. Davis	69	546	7.9	1
S. Williams	26	534	20.5	5

RECEIVING Rec. Yds. Avg. TD

Mitchell	75	1184	15.7	10
Redd	38	433	11.3	5
Breeland	24	377	15.7	2

DEFENSE U-A-TT TFL Int PBU

D. Davis	57-59-116	15.0	0	2
Thomas	48-26-74	2.0	2	3
D. Williams	37-37-74	7.0	1	2

DEFENSE U-A-TT TFL Int PBU

Dye, Troy	66-49-115	8.0	1	7
Apelu	36-29-65	6.0	0	4
Hollins	38-26-64	14.5	1	7

AUBURN - OREGON RESULTS

(1-0-0)

Season	Bowl	Opponent	Score	W-L-T	AU Coach	Date
2010	BCS National Championship	Oregon	22-19	W	Gene Chizik	1/10/2011

GAME-BY-GAME STATISTICS

Last 20 Games

Date	Bowl	Result	Attend	Rank		AU Rushing				Passing				Tot Off		OPP												
				AU	OPP	FD	No	Yds	TD	C-A-I	Yds	TD	No	Yds	FD	No	Yds	TD	C-A-I	Yds	TD	No	Yds					
1-10-11	BCS Champ	W	22-19	78,603	1	2	28	50	254	0	20	35	1	265	2	85	519	23	32	75	0	28	41	2	374	2	73	449

CAREER STATS VS. OREGON

PASSING

Player	C-A-I	TD	Yds.	Yds/Gm
None				

RUSHING

Player	No.	Yds.	Avg/Carry	TD
None				

RECEIVING

Player	No.	Yds.	Avg/Catch	TD
Jay Jay Wilson at Arizona State	1	24	24.0	0

PUNT RETURNS

Player	No.	Yds.	Avg/Return	TD
None				

KICK RETURNS

Player	No.	Yds.	Avg/Return	TD
None				

DEFENSIVE

Player	UA	A	Total	Misc.
Jay Jay Wilson at Arizona State	2	2	4	--

PUNTING

Player	No.	Yds.	Avg/Punt	Long
None				

KICKING

Player	PAT	FGA-FGM	Long FG	Total Points
None				

OREGON (0-0, 0-0 PAC-12)

Aug 31	vs Auburn (Arlington/ABC)	630 p
Sept 7	NEVADA (Pac12)	630 p
Sept 14	MONTANA (Pac12)	945 p
Sept 21	@Stanford	TBA
Oct 5	CALIFORNIA	TBA
Oct 11	COLORADO (FS1)	900 p
Oct 19	@Washington	TBA
Oct 26	WASH ST	TBA
Nov 2	@Southern Cal	TBA
Nov 16	ARIZONA	TBA
Nov 23	@Arizona St	TBA
Nov 30	OREGON ST	TBA

TULANE (0-0, 0-0 AAC)

Aug 29	FIU (ESPN3)	700 pm
Sept 7	@Auburn (ESPN2)	630 p
Sept 14	MISSOURI ST (ESPN3)	700 p
Sept 19	HOUSTON (ESPN)	700 p
Oct 5	@Army (CBSSN)	1100 a
Oct 12	UCONN	TBA
Oct 19	@Memphis	TBA
Oct 26	@Navy (CBSSN)	230 p
Nov 2	TULSA	TBA
Nov 16	@Temple	TBA
Nov 23	UCF	TBA
Nov 30	@SMU	TBA

KENT STATE (0-0, 0-0 MAC)

Aug 29	@Arizona St (Pac12)	900 p
Sept 7	KENNESAW ST (ESPN3)	1100 a
Sept 14	@Auburn (ESPN2/U)	600 p
Sept 21	BOWLING GREEN (ESPN3)	230 p
Oct 5	@Wisconsin	TBA
Oct 12	@Akron	TBA
Oct 19	@Ohio	TBA
Oct 26	MIAMI	TBA
Nov 5	@Toledo (ESPN2)	600 p
Nov 14	BUFFALO (CBSSN)	600 p
Nov 23	BALL STATE	TBA
Nov 29	@Eastern Mich	TBA

TEXAS A&M (0-0, 0-0 SEC)

Aug 29	TEXAS ST (SECN)	730 p
Sept 7	@Clemson (ABC)	230 p
Sept 14	LAMAR (ESPN2/U)	600 p
Sept 21	AUBURN	TBA
Sept 28	vs. Arkansas (Arlington)	TBA
Oct 12	ALABAMA	TBA
Oct 19	@Ole Miss	TBA
Oct 26	MISS ST	TBA
Nov 2	UTSA	TBA
Nov 16	SOUTH CAROLINA	TBA
Nov 23	@Georgia	TBA
Nov 30	@LSU	TBA

MISSISSIPPI STATE (0-0, 0-0 SEC)

Aug 31	vs La-Laf (New Or/ESPN)	1100 a
Sept 7	SOUTHERN MISS (ESPNU)	230 p
Sept 14	KANSAS ST (ESPN/2)	1100 a
Sept 21	KENTUCKY	TBA
Sept 28	@Auburn	TBA
Oct 12	@Tennessee	TBA
Oct 19	LSU	TBA
Oct 26	@Texas A&M	TBA
Nov 2	@Arkansas	TBA
Nov 16	ALABAMA	TBA
Nov 23	ABL CHRISTIAN	TBA
Nov 28	OLE MISS (ESPN)	630 p

FLORIDA (1-0, 0-0 SEC)

Aug 24	vs Miami (Orlando/ESPN)	W, 24-20
Sept 7	UT MARTIN (ESPNU)	630 p
Sept 14	@Kentucky (ESPN)	600 p
Sept 21	TENNESSEE	TBA
Sept 28	TOWSON	TBA
Oct 5	AUBURN	TBA
Oct 12	@LSU	TBA
Oct 19	@South Carolina	TBA
Nov 2	vs Georgia (Jacksonville/CBS)	230 p
Nov 9	VANDERBILT	TBA
Nov 16	@Missouri	TBA
Nov 30	FLORIDA ST	TBA

ARKANSAS (0-0, 0-0 SEC)

Aug 31	PORTLAND ST (SECN)	300 p
Sept 7	@Ole Miss (SECN)	630 p
Sept 14	COLORADO ST (SECN)	300 p
Sept 21	SAN JOSE ST	TBA
Sept 28	vs Texas A&M (Arlington)	TBA
Oct 12	@Kentucky	TBA
Oct 19	AUBURN	TBA
Oct 26	@Alabama	TBA
Nov 2	MISS ST	TBA
Nov 9	WESTERN KY	TBA
Nov 23	@LSU	TBA
Nov 29	MISSOURI (CBS)	130 p

LSU (0-0, 0-0 SEC)

Aug 31	GA SOUTHERN (ESPNU)	630 p
Sept 7	@Texas (ABC)	630 p
Sept 14	NW ST (SECN)	630 p
Sept 21	@Vanderbilt	TBA
Oct 5	UTAH ST	TBA
Oct 12	FLORIDA	TBA
Oct 19	@Miss St	TBA
Oct 26	AUBURN	TBA
Nov 9	@Alabama	TBA
Nov 16	@Ole Miss	TBA
Nov 23	ARKANSAS	TBA
Nov 30	TEXAS A&M	TBA

OLE MISS (0-0, 0-0 SEC)

Aug 31	@Memphis (ABC)	1100 a
Sept 7	ARKANSAS (ESPNU)	230 p
Sept 14	SE LA (SECN)	300 p
Sept 21	CALIFORNIA	TBA
Sept 28	@Alabama	TBA
Oct 5	VANDERBILT	TBA
Oct 12	@Missouri	TBA
Oct 19	TEXAS A&M	TBA
Nov 2	@Auburn	TBA
Nov 9	NM ST	TBA
Nov 16	LSU	TBA
Nov 28	MISS ST (ESPN)	630 p

GEORGIA (0-0, 0-0 SEC)

Aug 31	@Vanderbilt (SECN)	630 p
Sept 7	MURRAY ST (ESPN2)	300 p
Sept 14	ARKANSAS ST (ESPN2/U)	1100 a
Sept 21	NOTRE DAME (CBS)	700 p
Oct 5	@Tennessee	TBA
Oct 12	SOUTH CAROLINA	TBA
Oct 19	KENTUCKY	TBA
Nov 2	vs. Florida (Jacksonville/CBS)	230 p
Nov 9	MISSOURI	TBA
Nov 16	@Auburn	TBA
Nov 23	TEXAS A&M	TBA
Nov 30	@Georgia Tech	TBA

SAMFORD (0-1, 0-0 SEC)

Aug 24	vs Youngstown St (Montgomery/ESPN)	L, 22-45
Aug 31	@Tennessee Tech (TBA)	600 p
Sept 14	@Wofford (ESPN3)	500 p
Sept 21	ALABAMA A&M (ESPN3)	600 p
Sept 28	CITADEL (ESPN3)	200 p
Oct 5	FURMAN (ESPN3)	200 p
Oct 12	@VMI (ESPN3)	1230 p
Oct 26	ETSU (ESPN3)	1200 p
Nov 2	@Mercer (TBA)	600 p
Nov 9	CHATTANOOGA (ESPN3)	200 p
Nov 16	@Western Caro (ESPN3)	100 p
Nov 23	@Auburn (TBA)	TBA

ALABAMA (0-0, 0-0 SEC)

Aug 31	vs Duke (At/ABC)	230 p
Sept 7	NM ST (SECN)	300 p
Sept 14	@South Carolina (CBS)	230 p
Sept 21	SOUTHERN MISS	TBA
Sept 28	OLE MISS	TBA
Oct 12	@Texas A&M	TBA
Oct 19	TENNESSEE	TBA
Oct 26	ARKANSAS	TBA
Nov 9	LSU	TBA
Nov 16	@Miss St	TBA
Nov 23	WESTERN CAROLINA	TBA
Nov 30	@Auburn	TBA



GUS MALZAHN » HEAD COACH

FAST FACTS

» Gus Malzahn has won or played for a conference title in seven of his 13 seasons as a collegiate coach.

» Malzahn had 35 victories in his first four seasons as Auburn head coach, the second-most in Auburn history behind only Terry Bowden.

» His 20-7 record was the second-best start in Auburn history, only behind Terry Bowden, who started 20-1-1 in 1993-94.

» Malzahn's teams have won their conference championships in three of the last eight seasons - with Auburn in 2010 and 2013 and Arkansas State in 2012.

» Now beginning his seventh season, Malzahn is fifth among Auburn football coaches all-time in total wins.

The leaders (and seasons coached): **176**, Ralph "Shug" Jordan (25); **99**, Pat Dye (12) and Mike Donahue (18); **85**, Tommy Tuberville (10); **53 Gus Malzahn (6); 48**, Jack Meagher (9); **47**, Terry Bowden (6); **33**, Gene Chizik (4); **29**, Doug Barfield (5); **22**, Chet Wynne (4).

» Two of the four most productive offenses in SEC history were Malzahn concoctions: Auburn 2013 (7,018) and Auburn 2010 (6,989).

» Since 2000, in the seven seasons Malzahn has been at Auburn, the Tigers have posted 22 50-point games; in the 10 seasons without Malzahn, Auburn recorded just seven 50-point games. The Tigers have recorded three 50-point games in a season three times since Malzahn took over as Auburn head coach (2013, 2016, 2018).

» Just the third coach in SEC history to win an SEC title in his first year at school, joining Bernie Moore (LSU, 1935) and John Vaught (Ole Miss, 1947).

» Malzahn is 40-10 (.800) at home as a collegiate head coach (5-1 in 2012 at Arkansas State; 8-0 in 2013, 6-1 in 2014, 3-4 in 2015, 6-2 in 2016, 7-0 in 2017 and 5-2 in 2018 at Auburn). He started his Auburn tenure with 13 consecutive home victories.

» In eight seasons at Auburn as an assistant or head coach, Malzahn's teams have had at least one first-team all-SEC selection each year.

» Malzahn's Auburn teams scored at least 20 points in his first 23 games as head coach; his Auburn teams have scored 20 points or more in 65 of 80 games.

» Has produced 16 1,000-yard rushers in 12 years as a college head coach/offensive

coordinator, and coached five 1,000-yard receivers and four 3,000-yard passers.

» 2013 national coach of the year awards: Eddie Robinson, Bobby Bowden, Bear Bryant, Home Depot, Associated Press, Liberty Mutual, Sporting News, SB Nation, USSA Amos Alonzo Stagg.

» In 14 seasons as a high school head coach in Arkansas, Malzahn led seven teams to the state championship game and won three titles. In July 2013, he was inducted into the Arkansas High School Sports Hall of Fame.

» Auburn has produced a rusher with 100 or more yards in 51 of 80 games under Malzahn.

ONE-SCORE GAMES

» Malzahn is 19-13 in one-score games as a college head coach (16-13 at Auburn).

2-2 in 2018: W, 21-16 vs. No. 6 Washington; L, 22-21 vs. #12 LSU; L, 30-24 vs. Tennessee; W, 28-24 vs. #25 Texas A&M

0-3 in 2017: L, 14-6 at No. 3 Clemson; L, 27-23 at LSU; L, 34-27 vs. No. 10 UCF

2-1 in 2016: L, 19-13 vs. No. 2 Clemson; W, 18-13 vs. No. 18 LSU; W, 23-16 vs. Vanderbilt; L, 13-7 at Georgia

3-4 in 2015: W, 31-25 vs. Louisville; W, 27-20 (OT) vs. Jacksonville State; L, 17-9 vs. Mississippi State; W, 30-27 at Kentucky; L, 54-46 (4OT) at Arkansas; L 27-19 vs. Ole Miss; L 20-13 vs. Georgia

3-2 in 2014: W, 20-14 at No. 20 Kansas State; W, 42-35 vs. South Carolina; W, 35-31 at No. 7 Ole Miss; L, 38-41 vs. Texas A&M; L, 31-34 (OT) vs. No. 14 Wisconsin

6-1 in 2013: W, 31-24 vs. Washington State; W, 24-20 vs. Mississippi State; W, 30-22 vs. No. 24 Ole Miss; W, 45-41 at No. 7 Texas A&M; W, 43-38 vs. No. 25 Georgia; W, 34-28 vs. No. 1 Alabama; L, 31-34 vs. No. 1 Florida State

3-0 at Arkansas State (2012): W, 33-28 vs. Memphis; W, 36-29 vs. South Alabama; W, 41-34 at Troy

COACHING CAREER

Year	School	Position
2013-19	Auburn	Head Coach
2012	Arkansas State	Head Coach
2009-11	Auburn	Offensive Coordinator/QB
2007-08	Tulsa	Asst. HC/Co-Off. Coordinator
2006	Arkansas	Offensive Coordinator
2001-05	Springdale (Ark.)	Head Coach
1996-00	Shiloh Christian (Ark.)	Head Coach
1992-95	Hughes (Ark.)	Head Coach

CHAMPIONSHIPS

Year	School	Championship
2013	Auburn	SEC
2013	Auburn	SEC West
2012	Arkansas State	Sun Belt
2010	Auburn	BCS
2010	Auburn	SEC
2010	Auburn	SEC West
2008	Tulsa	CUSA West
2007	Tulsa	CUSA West
2006	Arkansas	SEC West

BOWLS COACHED IN

Year	School	Bowl
2018	Auburn	Music City
2018	Auburn	Chick-fil-A Peach
2017	Auburn	Sugar
2015	Auburn	Birmingham
2015	Auburn	Outback
2014	Auburn	BCS National Championship
2011	Auburn	Chick-fil-A
2011	Auburn	BCS National Championship
2010	Auburn	Outback
2009	Tulsa	GMAC
2008	Tulsa	GMAC
2007	Arkansas	Capital One

YEAR	SCHOOL	REC.	CONF.	NOTES
2012	Arkansas State	9-3	7-1	Sun Belt Champion
2013	Auburn	12-2	7-1	SEC Champs/BCS Champ. Game
2014	Auburn	8-5	4-4	Outback Bowl
2015	Auburn	7-6	2-6	Birmingham Bowl Champion
2016	Auburn	8-5	5-3	Sugar Bowl
2017	Auburn	10-4	7-1	SEC West Champion / Peach Bowl
2018	Auburn	8-5	3-5	Music City Bowl Champion
at Auburn	(6 years)	53-27 (.663)	28-20 (.583)	
TOTAL	(7 years)	62-30 (.674)	35-21 (.625)	

2012 **9-3, 7-1 SUN BELT**
ARKANSAS STATE

SUN BELT CHAMPIONS

9/1	at Oregon	Eugene, OR	NR/5	34-57	L	56,144
9/8	MEMPHIS	JONESBORO	NR/NR	33-28	W	28,041
9/15	at Nebraska	Lincoln, NE	NR/24	13-42	L	85,290
9/22	ALCORN STATE	JONESBORO	NR/NR	56-0	W	21,559
9/29	* W. KENTUCKY	JONESBORO	NR/NR	13-26	L	25,160
10/4	* at FIU	Miami, FL	NR/NR	34-20	W	13,612
10/13	* SOUTH ALABAMA	JONESBORO	NR/NR	36-29	W	22,143
10/23	* at La.-Lafayette	Lafayette, LA	NR/NR	50-27	W	19,873
11/3	* at North Texas	Denton, TX	NR/NR	37-19	W	17,534
11/8	* ULM	JONESBORO	NR/NR	45-23	W	30,243
11/17	* at Troy	Troy, AL	NR/NR	41-34	W	20,614
12/1	* MIDDLE TENN.	JONESBORO	NR/NR	45-0	W	31,243

Note: Arkansas State accepted a bid to the GoDaddy.com Bowl, but Malzahn did not coach in the game, having already been named Auburn head coach

2013 **12-2, 7-1 SEC**
AUBURN

2nd AP, 2nd USA Today

SEC CHAMPIONS
BCS NATIONAL CHAMPIONSHIP RUNNER-UP

8/31	WASHINGTON STATE	AUBURN	NR/NR	31-24	W	85,095
9/7	ARKANSAS STATE	AUBURN	NR/NR	38-9	W	83,246
9/14	* MISSISSIPPI STATE	AUBURN	NR/NR	24-20	W	85,817
9/21	* at LSU	Baton Rouge, LA	NR/6	21-35	L	92,638
10/5	* OLE MISS	AUBURN	NR/24	30-22	W	86,504
10/12	WESTERN CAROLINA(HC)	AUBURN	NR/NR	62-3	W	84,171
10/19	* at Texas A&M	College Station, TX	24/7	45-41	W	87,165
10/26	FLORIDA ATLANTIC	AUBURN	11/NR	45-10	W	85,517
11/2	* at Arkansas	Fayetteville, AR	8/NR	35-17	W	66,835
11/9	* at Tennessee	Knoxville, TN	7/NR	55-23	W	102,455
11/16	* GEORGIA	AUBURN	7/25	43-38	W	87,451
11/30	* ALABAMA	AUBURN	4/1	34-28	W	87,451
SEC CHAMPIONSHIP GAME						
12/7	vs. Missouri	Atlanta, GA	3/5	59-42	W	75,632
VIZIO BCS NATIONAL CHAMPIONSHIP GAME						
1/6	vs. Florida State	Pasadena, CA	2/1	31-34	L	92,542

2014 **8-5, 4-4 SEC**
AUBURN

22nd AP, 23rd USA Today

8/30	* ARKANSAS	AUBURN	5/NR	45-21	W	87,451
9/6	SAN JOSE' STATE	AUBURN	5/NR	59-13	W	87,451
9/18	at Kansas State	Manhattan, KS	5/20	20-14	W	53,046
9/27	LOUISIANA TECH	AUBURN	5/NR	45-17	W	87,451
10/4	* LSU	AUBURN	5/14	41-7	W	87,451
10/11	* at Mississippi State	Starkville, MS	2/3	23-38	L	62,945
10/25	* SOUTH CAROLINA	AUBURN	5/NR	42-35	W	87,451
11/1	* at Ole Miss	Oxford, MS	4/7	35-31	W	62,090
11/8	* TEXAS A&M	AUBURN	3/NR	38-41	L	87,451
11/15	* at Georgia	Athens, GA	9/16	7-34	L	92,746
11/22	SAMFORD	AUBURN	16/NR	31-7	W	87,451
11/29	* at Alabama	Tuscaloosa	15/2	44-55	L	101,821
OUTBACK BOWL						
1/1	vs. Wisconsin [OT]	Tampa, FL	19/17	31-34	L	92,542

2015 **7-6, 2-6 SEC**
AUBURN

9/5	vs. Louisville	Atlanta, GA	6/NR	31-24	W	73,927
9/12	JACKSONVILLE ST [OT]	AUBURN	6/NR	27-20	W	87,451
9/19	* at LSU	Baton Rouge, LA	18/13	21-45	L	102,321
9/26	* MISSISSIPPI STATE	AUBURN	NR/NR	9-17	L	87,451
10/3	SAN JOSE' STATE	AUBURN	NR/NR	35-21	W	87,451
10/15	* at Kentucky	Lexington, KY	NR/NR	30-27	W	63,407
10/24	* at Arkansas [4OT]	Fayetteville, AR	NR/NR	46-54	L	72,008
10/31	* OLE MISS	AUBURN	NR/19	19-27	L	87,451
11/7	* at Texas A&M	College Station, TX	NR/25	26-10	W	104,625
11/14	* GEORGIA	AUBURN	NR/NR	13-20	L	87,451
11/21	IDAHO	AUBURN	NR/NR	56-34	W	87,451
11/28	* ALABAMA	AUBURN	NR/2	13-29	L	87,451
BIRMINGHAM BOWL						
12/30	vs. Memphis	Birmingham, AL	NR/NR	31-10	W	59,430

2016 **8-5, 5-3 SEC**
AUBURN

24th AP, 22nd USA Today

9/3	CLEMSON	AUBURN	NR/2	13-19	L	87,451
9/10	ARKANSAS STATE	AUBURN	NR/NR	51-14	W	86,825
9/17	* TEXAS A&M	AUBURN	NR/17	16-29	L	87,175
9/24	* LSU	AUBURN	NR/18	18-13	W	87,451
10/1	ULM	AUBURN	NR/NR	58-7	W	84,243
10/8	* at Mississippi State	Starkville, MS	NR/NR	38-14	W	60,102
10/22	* ARKANSAS	AUBURN	21/17	56-3	W	87,451
10/29	* at Ole Miss	Oxford, MS	15/NR	40-29	W	65,927
11/5	* VANDERBILT	AUBURN	11/NR	23-16	W	87,451
11/12	* at Georgia	Athens, GA	9/NR	7-13	L	92,746
11/19	ALABAMA A&M	AUBURN	15/NR	55-0	W	87,451
11/26	* at Alabama	Tuscaloosa	13/1	12-30	L	101,821
ALLSTATE SUGAR BOWL						
1/2	vs. Oklahoma	New Orleans, LA	14/7	19-35	L	54,077

2017 **10-3, 7-1 SEC**
AUBURN

10th AP, 12th USA Today,

SEC WEST CHAMPIONS

9/2	GA. SOUTHERN	AUBURN	12/NR	41-7	W	87,451
9/9	at Clemson	Clemson, SC	13/3	6-14	L	81,799
9/16	MERCER	AUBURN	15/NR	24-10	W	87,033
9/23	* at Missouri	Columbia, MO	15/NR	51-14	W	54,574
9/30	* MISSISSIPPI STATE	AUBURN	13/24	49-10	W	86,901
10/7	* OLE MISS	AUBURN	12/NR	44-23	W	86,700
10/14	* at LSU	Baton Rouge, LA	10/NR	23-27	L	101,601
10/21	* at Arkansas	Fayetteville, AR	21/NR	52-20	W	71,961
11/4	* at Texas A&M	College Station, TX	16/NR	42-27	W	100,257
11/11	* GEORGIA	AUBURN	10/2	40-17	W	87,451
11/18	ULM	AUBURN	6/NR	42-14	W	82,133
11/25	* ALABAMA	AUBURN	6/1	26-14	W	87,451
12/2	vs. Georgia	Atlanta, GA	4/6	7-28	L	76,534
CHICK-FIL-A PEACH BOWL						
1/1	vs. UCF	Atlanta, GA	7/10	27-34	L	71,109

2018 **8-5, 3-5 SEC**
AUBURN

9/1	vs. Washington	Atlanta, GA	9/6	21-16	W	70,103
9/8	ALABAMA ST.	AUBURN	7/NR	63-9	W	84,806
9/12	* LSU	AUBURN	7/12	21-22	L	86,787
9/22	* ARKANSAS	AUBURN	9/NR	34-3	W	84,188
9/29	SOUTHERN MISS	AUBURN	10/NR	24-13	W	83,792
10/6	* at Mississippi State	Starkville, MS	8/NR	9-23	L	60,635
10/13	* TENNESSEE	AUBURN	21/NR	24-30	L	84,589
10/20	* at Ole Miss	Oxford, MS	NR/NR	31-16	W	56,885
11/3	* TEXAS A&M	AUBURN	NR/25	28-24	W	85,945
11/10	* at Georgia	Athens, GA	NR/5	10-27	L	92,746
11/17	LIBERTY	AUBURN	NR/NR	53-0	W	81,129
11/24	* at Alabama	Tuscaloosa, AL	NR/1	21-52	L	101,821
MUSIC CITY BOWL						
12/28	vs. Purdue	Nashville, TN	NR/NR	63-14	W	59,024

Note: Middle column denotes Auburn/Opponent AP ranking at time of game ... attendance listed in far right column

MALZAHN VS. ALL OPPONENTS

Alabama.....	2-4
Alabama A&M.....	1-0
Alabama State.....	1-0
Alcorn State.....	1-0
Arkansas.....	5-1
Arkansas State.....	2-0
Clemson.....	0-2
Florida Atlantic.....	1-0
Florida International.....	1-0
Florida State.....	0-1
Georgia.....	2-5
Georgia Southern.....	1-0
Idaho.....	1-0
Jacksonville State.....	1-0
Kansas State.....	1-0
Kentucky.....	1-0
Liberty.....	1-0
LSU.....	2-4
Louisiana-Lafayette.....	1-0
ULM.....	3-0
Louisiana Tech.....	1-0
Louisville.....	1-0
Memphis.....	2-0
Mercer.....	1-0
Middle Tennessee State.....	1-0
Ole Miss.....	5-1
Mississippi State.....	3-3
Missouri.....	2-0
Nebraska.....	0-1
North Texas.....	1-0
Oklahoma.....	0-1
Oregon.....	0-1
Purdue.....	1-0
Samford.....	1-0
San Jose' State.....	2-0
South Alabama.....	1-0
South Carolina.....	1-0
Southern Miss.....	1-0
Tennessee.....	1-1
Texas A&M.....	4-2
Troy.....	1-0
UCF.....	0-1
Vanderbilt.....	1-0
Washington.....	1-0
Washington State.....	1-0
Western Carolina.....	1-0
Western Kentucky.....	0-1
Wisconsin.....	0-1
TOTALS.....	62-30

MISC. UNDER MALZAHN

Longest Scoring Drive

BY PLAYS: 16 - vs. Liberty, 11-17-18; at Arkansas, 10-24-15; vs. #25 Georgia, 11-16-13

BY TIME: 8:35 - at Miss. St., 10-8-16

BY YARDS: 99 - vs. Miss. St., 9-30-17; at #3 Miss. St., 10-11-14

Most Plays: 90 at #2 Alabama, 11-29-14

Most Plays Against: 91 by #19 Ole Miss, 10-31-15

TEAM SUPERLATIVES UNDER MALZAHN

Most Points

1.	63 vs. Purdue [MUSIC CITY]	12-28-18
	63 vs. Alabama State	9-8-18
3.	62 vs. Western Carolina	10-12-13
4.	59 vs. #5 Missouri [SECCG]	12-7-13
	59 vs. San Jose State	9-6-14

Fewest Points Allowed

1.	0 vs. Liberty	11-17-18
	0 vs. Alabama A&M	11-19-16
3.	3 vs. #17 Arkansas	10-22-16
	3 vs. Arkansas	9-22-18
	3 vs. Western Carolina	10-12-13
6.	7 vs. #14 LSU	10-4-14
	7 vs. Samford	11-22-14
	7 vs. ULM	10-1-16
	7 vs. Georgia Southern	9-2-17

Most First Downs

1.	36 vs. ULM	10-1-16
2.	32 vs. Arkansas State	9-10-16
3.	31 vs. Texas A&M	11-8-14
4.	30 vs. Western Carolina	10-12-13
	30 vs. #5 Missouri [SECCG]	12-7-13

Fewest First Downs Allowed

1.	6 vs. Western Carolina	10-12-13
2.	7 vs. Liberty	11-17-18
3.	8 vs. Georgia Southern	9-2-17
4.	9 vs. Alabama A&M	11-19-16
5.	10 vs. Alabama State	9-8-18
	10 vs. Florida Atlantic	10-26-13
[SEC]	13 vs. Arkansas	9-22-18
	13 vs. #14 LSU	10-4-14

Most Rushing Attempts

1.	74 vs. #5 Missouri [SECCG]	12-7-13
2.	66 vs. ULM	10-1-16
3.	62 vs. Arkansas State	9-10-16
4.	61 vs. Liberty	11-17-18
5.	60 vs. #7 Texas A&M	10-19-13

Fewest Rushing Attempts, Opponent

1.	21 vs. Southern Miss	9-29-18
	21 vs. Mississippi State	9-26-15
3.	23 vs. Washington State	8-31-13
4.	24 vs. Alabama A&M	11-19-16
5.	25 vs. Florida Atlantic	10-26-13
	25 vs. #25 Georgia	11-16-13

Most Rushing Yards

1.	545 vs. #5 Missouri [SECCG]	12-7-13
2.	543 vs. #17 Arkansas	10-22-16
3.	511 vs. Western Carolina	10-12-13
4.	462 vs. Arkansas State	9-10-16
5.	451 vs. Alabama A&M	11-19-16

Fewest Rushing Yards Allowed

1.	25 vs. #17 Arkansas	10-22-16
2.	27 vs. Alabama A&M	11-19-16
3.	40 at #20 Kansas State	9-18-14
4.	45 vs. Southern Miss	9-29-18
5.	46 vs. #2 Georgia	11-11-17

Most Passes Attempted

1.	46 vs. Tennessee	10-13-18
2.	43 at #2 Alabama	11-29-14
	43 vs. #10 UCF [PEACH]	1-1-18
4.	38 at Mississippi St.	10-6-18
5.	37 at #5 Georgia	11-10-18
	37 vs. Mercer	9-16-17

Most Passes Completed

1.	32 vs. Mercer	9-16-17
2.	28 vs. Tennessee	10-13-18
	28 vs. #10 UCF [PEACH]	1-1-18
4.	27 at #2 Alabama	11-29-14
5.	26 vs. #6 Washington	9-1-18

Fewest Passes Attempted, Opponent

1.	9 vs. Georgia Southern	9-2-17
2.	17 at Mississippi St.	10-6-18
	17 vs. Western Carolina	10-12-13
	17 at #13 LSU	9-19-15
	17 vs. Georgia	11-14-15

Fewest Passes Completed, Opponent

1.	4 vs. Georgia Southern	9-2-17
2.	6 vs. Western Carolina	10-12-13
3.	8 vs. #14 LSU	10-4-14
4.	9 at Mississippi St.	10-6-18
5.	9 vs. Liberty	11-17-18

Most Passing Yards

1.	456 at #2 Alabama	11-29-14
2.	378 vs. Purdue [MUSIC CITY]	12-28-18
2.	364 vs. Mercer	9-16-17
3.	339 vs. Mississippi State	9-14-13
4.	331 vs. #10 UCF [PEACH]	1-1-18
5.	322 vs. Tennessee	10-13-18

Fewest Passing Yards Allowed

1.	8 vs. Georgia Southern	9-2-17
2.	69 at Mississippi St.	10-6-18
3.	74 at #13 LSU	9-19-15
4.	79 vs. Liberty	11-17-18
5.	97 vs. Georgia	11-14-15

Most Total Offense

1.	712 vs. Western Carolina	10-12-13
2.	706 vs. Arkansas State	9-10-16
3.	688 vs. ULM	10-1-16
4.	677 vs. #5 Missouri [SECCG]	12-7-13
5.	632 vs. #17 Arkansas	10-22-16

Fewest Total Yards Allowed

1.	78 vs. Georgia Southern	9-2-17
2.	130 vs. Alabama A&M	11-19-16
3.	134 vs. Liberty	11-17-18
4.	173 vs. Western Carolina	10-12-13
5.	205 vs. Memphis [BHAM]	12-30-15
	205 vs. Alabama State	9-8-18
[SEC]	215 vs. #17 Arkansas	10-22-16

Punting Average (Min. of 4)

1.	50.0 at #13 LSU	9-19-15
2.	49.2 vs. Oklahoma [SUGAR]	1-2-17
3.	48.2 vs. #25 Texas A&M	11-3-18
4.	48.0 vs. Mississippi State	9-14-13
5.	47.4 at Texas A&M	11-4-17

Most Time of Possession

1.	39:13 vs. Liberty	11-17-18
2.	36:10 vs. Mississippi State	9-26-15
3.	36:02 vs. #1 Alabama	11-25-17
4.	35:44 at Texas A&M	11-4-17
5.	35:42 vs. Arkansas State	9-10-16

MALZAHN ERA RECORDS

	2018All-Time	
Jordan-Hare Stadium.....	5-2.....	35-9
Away.....	1-3.....	13-13
Neutral.....	2-0.....	5-5
SEC (reg. season only).....	3-5.....	28-20
West.....	3-3.....	21-15
East.....	0-2.....	7-5
Non-Conference.....	5-0.....	25-7
Overtime Games.....	0-0.....	1-2
Day Games.....	6-3.....	28-16
Night Games.....	2-2.....	25-11
August.....	0-0.....	2-0
September.....	4-1.....	17-7
October.....	1-2.....	15-6
November.....	2-2.....	16-9
December/January.....	1-0.....	3-5
AU scores first.....	7-2.....	41-13
Opponent scores first.....	1-3.....	12-14
Leading at half.....	7-2.....	43-8
Trailing at half.....	1-3.....	7-18
Tied at half.....	0-0.....	3-1
Leading after 3rd.....	7-1.....	46-4
Trailing after 3rd.....	1-4.....	5-21
Tied after 3rd.....	0-0.....	2-2
Scoring less than 20 pts.....	0-2.....	1-14
Scoring 20+ pts.....	8-3.....	52-13
Scoring 30+ pts.....	5-0.....	42-5
Allowing less than 20 pts.....	7-0.....	33-4
Allowing 20+ pts.....	1-5.....	20-23
Allowing 30+ pts.....	0-2.....	6-14
Rushing for <100 yds.....	3-1.....	3-6
Rushing for 100+ yds.....	5-4.....	50-21
Rushing for 200+ yds.....	4-0.....	41-8
Passing for 200+ yds.....	5-2.....	31-11
Passing for 300+ yds.....	1-1.....	3-4
Totalling less than 300 yds.....	2-2.....	2-11
300+ yds of total offense.....	6-3.....	51-16
400+ yds of total offense.....	5-1.....	40-10
500+ yds of total offense.....	3-0.....	23-2
Allowing <100 yds rushing.....	4-1.....	15-3
Allowing <300 yds total offense.....	5-0.....	18-2
Allowing 300+ yds total offense.....	3-5.....	35-25
Have a 100-yd rusher.....	3-1.....	40-11
Opp. have a 100-yd rusher.....	1-2.....	11-14
AU out-rushes opp.....	6-3.....	47-10
AU is out-rushed.....	2-2.....	6-17
AU out-passes opp.....	4-1.....	26-7
AU is out-passed.....	4-4.....	27-20
vs. AP Top 5.....	0-2.....	4-9
vs. AP Top 10.....	1-2.....	7-13
vs. AP Top 25.....	2-3.....	16-19

INDIVIDUAL SUPERLATIVES UNDER MALZAHN

Rushing Attempts			
1.	46	Tre Mason vs. #5 Missouri [SEC]	12-7-13
2.	39	Kamryn Pettway at Miss. St.	10-8-16
3.	37	Peyton Barber at Arkansas	10-24-15
4.	34	Kamryn Pettway vs. Mercer	9-16-17
5.	34	Tre Mason vs. #1 Florida St. [BCS]	1-6-14
Net Rushing Yards			
1.	304	Tre Mason vs. #5 Missouri [SEC]	12-7-13
2.	236	Kamryn Pettway at Ole Miss	10-29-16
3.	221	C. Artis-Payne vs. Texas A&M	11-8-14
4.	214	Nick Marshall at Tennessee	11-9-13
5.	204	Kerryon Johnson vs. Ole Miss	10-7-17
Rushing TDs			
1.	5	Kerryon Johnson at Missouri	9-23-17
	5	Peyton Barber vs. San Jose St.	10-3-15
3.	4	Peyton Barber at Arkansas	10-24-15
	4	Tre Mason vs. #5 Missouri	12-7-13
	4	Tre Mason at Arkansas	11-2-13
Pass Attempts			
1.	45	Jarrett Stidham vs. Tennessee	10-13-18
2.	43	Jarrett Stidham vs. #10 UCF [Peach]	1-1-18
	43	Nick Marshall at #2 Alabama	11-29-14
4.	38	Jarrett Stidham at Mississippi St.	10-6-18
5.	37	Jarrett Stidham vs. Mercer	9-16-17
Pass Completions			
1.	32	Jarrett Stidham vs. Mercer	9-16-17
2.	28	Jarrett Stidham vs. Tennessee	10-13-18
	28	Jarrett Stidham vs. #10 UCF [Peach]	1-1-18
4.	27	Nick Marshall at #2 Alabama	11-29-14
5.	26	Jarrett Stidham vs. #6 Wash.	9-1-18
Net Passing Yards			
1.	456	Nick Marshall at #2 Alabama	11-29-14
2.	373	Jarrett Stidham v Purdue [MusicCity]	12-28-18
3.	364	Jarrett Stidham vs. Mercer	9-16-17
4.	339	Nick Marshall vs. Mississippi St.	9-14-13
5.	331	Jarrett Stidham vs. #10 UCF [Peach]	1-1-18
Passing TDs			
1.	5	Jarrett Stidham v Purdue [MusicCity]	12-28-18
2.	4	Jeremy Johnson vs. W. Caro.	10-12-13
3.	3	Jarrett Stidham vs. #2 Georgia	11-11-17
	3	Jarrett Stidham at Texas A&M	11-4-17
	3	Sean White vs. Arkansas St.	9-10-16
	3	Nick Marshall at #2 Alabama	11-29-14
	3	Nick Marshall vs. La. Tech	9-27-14
Receptions			
1.	13	Ryan Davis at #5 Georgia	11-10-18
2.	11	Ryan Davis vs. #1 Alabama	11-25-17
3.	10	Ricardo Louis vs. Jacksonville St.	9-12-15
4.	9	Ryan Davis vs. Mercer	9-16-17
	9	D'haquille Williams vs. Arkansas	8-30-14
Receiving Yards			
1.	206	Sammie Coates at #2 Alabama	11-29-14
2.	160	Darius Slayton v Purdue [MusicCity]	12-28-18
3.	154	Ricardo Louis at Kentucky	10-15-15
4.	154	D'haquille Williams vs. Arkansas	8-30-14
5.	146	Darius Slayton at Arkansas	10-21-17
Receiving TDs			
1.	3	Darius Slayton v Purdue [MusicCity]	12-28-18
2.	2	Seth Williams vs. #25 Texas A&M	11-3-18
	2	Tony Stevens vs. Arkansas St.	9-10-16
	2	Sammie Coates at #2 Alabama	11-29-14
	2	D'haquille Williams at #3 Miss. St.	10-11-14
	2	Quan Bray vs. La. Tech	9-27-14
	2	Sammie Coates vs. FAU	10-26-13
Punts			
1.	8	Arryn Siposs vs. #25 Texas A&M	11-3-18
	8	Arryn Siposs vs. Southern Miss	9-29-18
	8	Ian Shannon at #3 Clemson	9-9-17
	8	Kevin Phillips at Georgia	11-12-16
5.	7	Arryn Siposs at #1 Alabama	11-24-18
	7	Kevin Phillips vs. #17 Texas A&M	9-17-16

Punts Inside The 20			
1.	5	Steven Clark vs. #1 Florida St. [BCS]	1-6-14
2.	4	Kevin Phillips at Georgia	11-12-16
3.	3	done 8 times	
Punt Returns			
1.	6	Marcus Davis vs. Memphis [B'Ham]	12-30-15
2.	5	Quan Bray at #6 LSU	9-21-13
3.	4	Stephen Roberts vs. Mercer	9-16-17
4.	4	Chris Davis vs. Florida Atlantic	10-26-16
5.	3	done 9 times	
Punt Return Yards			
1.	127	Chris Davis at Tennessee	11-9-13
2.	98	Quan Bray vs. La. Tech	9-27-14
3.	94	Marcus Davis vs. Memphis	12-30-15
4.	84	Ryan Davis vs. Arkansas	9-22-18
5.	71	Chris Davis vs. Florida Atlantic	10-26-13
Kickoff Returns			
1.	6	Noah Igbinoghene vs. #10 UCF [Peach]	1-1-18
2.	4	Kerryon Johnson at Kentucky	10-15-15
3.	3	done 14 times	
Kickoff Return Yards			
1.	174	Noah Igbinoghene vs. #10 UCF [Peach]	1-1-18
2.	141	Tre Mason vs. Washington St.	8-31-13
3.	111	Kerryon Johnson at Kentucky	10-15-15
4.	98	Kerryon Johnson at #13 LSU	9-19-15
5.	96	Noah Igbinoghene vs. Arkansas	9-22-18
	96	Kerryon Johnson vs. Vanderbilt	11-5-16
FG Attempts			
1.	6	Daniel Carlson vs. #18 LSU	9-24-16
2.	5	Anders Carlson vs. #6 Wash.	9-1-18
	5	Daniel Carlson at #1 Alabama	11-26-16
	5	Daniel Carlson at #2 Alabama	11-29-14
5.	4	done 12 times	
FG Made			
1.	6	Daniel Carlson vs. #18 LSU	9-24-16
2.	5	Daniel Carlson at #2 Alabama	11-29-14
3.	4	Daniel Carlson vs. #2 Georgia	11-11-17
	4	Daniel Carlson at #1 Alabama	11-26-16
	4	Daniel Carlson at Ole Miss	10-29-16
	4	Daniel Carlson at #25 Texas AM	11-7-15
	4	Daniel Carlson vs. #19 Ole Miss	10-31-15
Tackles			
1.	15	Jeremiah Dinson at Mississippi St	10-6-18
2.	14	Johnathan Ford vs. #19 Ole Miss	10-31-15
	14	Johnathan Ford at Kentucky	10-15-15
	14	Johnathan Ford vs. San Jose St.	10-3-15
	14	Kris Frost vs. South Carolina	10-25-14
Tackles For Loss			
1.	4.0	Dashaun Davis vs. #12 LSU	9-15-18
	4.0	Dashaun Davis at #1 Alabama	11-26-16
3.	3.5	Dontavious Russell vs. ULM	11-18-17
	3.5	Carl Lawson vs. #24 Ole Miss	10-5-13
5.	3.0	Nick Coe at Ole Miss	10-20-18
	3.0	Javaris Davis at #1 Alabama	11-26-16
	3.0	Cassanova McKinzy vs. J'ville St.	9-12-15
	3.0	Mon. Adams vs. San Jose St.	9-6-14
	3.0	Gabe Wright vs. #24 Ole Miss	10-5-13
Interceptions			
1.	2	Daniel Thomas vs. Alabama St.	9-8-18
	2	Daniel Thomas at #1 Alabama	11-26-16
	2	J. Whitehead vs. #17 Wisconsin [Outback]	1-1-15
	2	Jonathan Jones vs. S. Carolina	10-25-14
	2	Jonathan Jones at #3 Miss. St.	10-11-14
	2	Robenson Therezie vs. Wash. St.	8-31-13
Interception Yards			
1.	78	R. Therezie vs. #24 Ole Miss	10-5-13
2.	57	Javaris Davis vs. Arkansas	9-22-18
3.	48	Johnathan Ford vs. Idaho	11-21-15
4.	47	Joshua Holsey at Ole Miss	10-29-16
5.	45	Nick Ruffin vs. ULM	11-18-17



Pat Dye Field at Jordan-Hare Stadium, the nation's 12th-largest on-campus stadium with a capacity of 87,451, is in its 81st year as home to the Auburn Tigers.

On football Saturdays in Auburn, Jordan-Hare Stadium becomes Alabama's sixth-largest city. More than 75,000 season tickets have been sold to Auburn home games in each of the last 24 years.

The stadium is named for Ralph "Shug" Jordan, Auburn's all-time winningest football coach, and Clifford Leroy Hare, a member of Auburn's first football team, president of the old Southern Conference and long-time chairman of Auburn's Faculty Athletic Committee.

Legendary coach Pat Dye has also had his name forever attached to Jordan-Hare Stadium, as the turf officially became known as Pat Dye Field at Jordan-Hare Stadium prior to the 2005 Iron Bowl. Dye, who served as coach and athletics director at Auburn (1981-92) and was inducted into the College Football Hall of Fame (2005), led Auburn to a 99-39-4 record and four SEC titles in his 12 seasons on the Plains.

What is now Jordan-Hare Stadium was dedicated November 30, 1939, at the Auburn-Florida game. Babe McGehee, who passed away in 2005, scored the first touchdown in what was then called "Auburn Stadium," by catching a pass from Dick McGowen. McGowen, who later coached at Auburn under Jordan, kicked the extra point and Auburn tied Florida, 7-7.

That first stadium held 7,500 seats and consisted of what is now the bottom part of the lower west stands. When the stadium was renamed "Cliff Hare Stadium" in 1949, 14,000 seats—the present lower east stands—had been added, raising capacity to 21,500.

Jordan became head coach in 1951 and the stadium underwent three major expansions in 15 years. More than 40,000 seats, virtually half of the stadium's present capacity, were added while Jordan was the coach.

Cliff Hare Stadium became Jordan-Hare Stadium in 1973. It was the first stadium in the country to be named for an active coach.

Overall, Auburn has played 414 games in Jordan-Hare Stadium, winning 324, losing 83 and tying seven for a winning percentage of .791 against some of the best teams in college football.

JHS QUICK FACTS

ATTENDANCE AVERAGE

1993.....	81,062
1994.....	81,287
1995.....	81,181
1996.....	82,468
1997.....	83,545
1998.....	81,105
1999.....	80,905
2000.....	82,435
2001.....	85,448
2002.....	82,943
2003.....	85,203
2004.....	83,085
2005.....	84,161
2006.....	85,063
2007.....	84,689
2008.....	86,915
2009.....	84,614
2010.....	86,087
2011.....	85,792
2012.....	82,646
2013.....	85,656
2014.....	87,451
2015.....	87,451
2016.....	86,937
2017.....	86,446
2018.....	84,462

ALL-TIME WINNING PERCENTAGE BY STADIUM

Year	Record	Winning Pct.
1. Alabama: Bryant-Denny Stadium (1929)	266-53-3	.831
2. Boise State: Albertsons Stadium (1970)	265-55	.8281
3. Georgia Southern: Paulson Stadium (1984)	192-40	.8276
4. Marshall: Joan C. Edwards Stadium (1991)	159-34	.824
5. Houston: TDECU Stadium (2014)	27-6	.818
6. Oklahoma: Oklahoma Memorial (1923)	397-86-15	.812
7. Penn State: Beaver Stadium (1960)	290-74	.797
8. Auburn: Jordan-Hare Stadium (1939)	324-83-7	.791
9. Ohio State: Ohio Stadium (1922)	443-112-20	.788
10. Tennessee: Neyland Stadium (1921)	467-131-17	.773

LARGEST ON-CAMPUS STADIUMS

1. Michigan Stadium (Michigan).....	107,601
2. Beaver Stadium (Penn State).....	106,572
3. Ohio Stadium (Ohio State).....	104,944
4. Kyle Field (Texas A&M).....	102,733
5. Neyland Stadium (Tennessee).....	102,455
6. Tiger Stadium (LSU).....	102,321
7. Bryant-Denny Stadium (Alabama).....	101,821
8. Darrell K. Royal-Texas Memorial Stadium (Texas).....	100,119
9. Sanford Stadium (Georgia).....	92,746
10. Ben Hill Griffin Stadium (Florida).....	88,548
11. Jordan-Hare Stadium (Auburn).....	87,451
12. Oklahoma Memorial Stadium (Oklahoma).....	86,112
13. Nebraska Memorial Stadium (Nebraska).....	85,458
14. Clemson Memorial Stadium (Clemson).....	81,500
15. Notre Dame Stadium (Notre Dam).....	80,795

2018 STATISTICS

RECORD	OVERALL	HOME	AWAY	NEUTRAL
ALL GAMES	8-5	5-2	1-3	2-0
CONFERENCE	3-5	2-2	1-3	0-0
NON-CONFERENCE	5-0	3-0	0-0	2-0

DATE	OPPONENT	W/L	SCORE	ATTEND
9/1/2018	vs. #6 Washington	W	21-16	70,103
9/8/2018	Alabama State	W	63-9	84,806
9/15/2018	* #12 LSU	L	21-22	86,787
9/22/2018	* Arkansas	W	34-3	84,188
9/29/2018	Southern Miss	W	24-13	83,792
10/6/2018	* at Mississippi State	L	9-23	60,635
10/13/2018	* Tennessee	L	24-30	84,589
10/20/2018	* at Ole Miss	W	31-16	56,885
11/3/2018	* #25 Texas A&M	W	28-24	85,945
11/10/2018	* at #5 Georgia	L	10-27	92,746
11/17/2018	LIBERTY	W	53-0	81,129
11/24/2018	* at #1 Alabama	L	21-52	101,821
12/28/2018	vs. Purdue (Music City)	W	63-14	59024

TEAM STATISTICS	AU	OPP
SCORING	402	249
Points Per Game	30.9	19.2
Points Off Turnovers	75	42
FIRST DOWNS	265	249
Rushing	128	97
Passing	115	122
Penalty	22	30
RUSHING YARDAGE	2177	1809
Yards gained rushing	2496	2183
Yards lost rushing	319	374
Rushing Attempts	512	475
Average Per Rush	4.3	3.8
Average Per Game	167.5	139.2
TDs Rushing	25	9
PASSING YARDAGE	2892	2853
Comp-Att-Int	233-382-5	234-422-14
Average Per Pass	7.6	6.8
Average Per Catch	12.4	12.2
Average Per Game	222.5	219.5
TDs Passing	21	16
TOTAL OFFENSE	5069	4662
Total Plays	894	897
Average Per Play	5.7	5.2
Average Per Game	389.9	358.6
KICK RETURNS: #-Yards	21-452	16-311
PUNT RETURNS: #-Yards	32-344	11-37
INT RETURNS: #-Yards	14-173	5-44
KICK RETURN AVERAGE	21.5	19.4
PUNT RETURN AVERAGE	10.8	3.4
INT RETURN AVERAGE	12.4	8.8
FUMBLES-LOST	26-8	18-8
PENALTIES-Yards	83-737	90-719
Average Per Game	56.7	55.3
PUNTS-Yards	57-2506	73-2859
Average Per Punt	44.0	39.2
Net punt average	41.9	33.6
KICKOFFS-Yards	79-5021	58-3317
Average Per Kick	63.6	57.2
Net kick average	41.9	38.6
TIME OF POSSESSION/Game	28:21	31:39
3RD-DOWN Conversions	66/179	67/195
3rd-Down Pct	37%	34%
4TH-DOWN Conversions	11/22	8/21
4th-Down Pct	50%	38%
SACKS BY-Yards	38-256	23-168
MISC YARDS	55	0
TOUCHDOWNS SCORED	51	26
FIELD GOALS-ATTEMPTS	15-26	22-30
ON-SIDE KICKS	0-1	0-2
RED-ZONE SCORES	(43-53) 81%	(29-35) 83%
RED-ZONE TOUCHDOWNS	(32-53) 60%	(12-35) 34%
PAT-ATTEMPTS	(49-49) 100%	(25-25) 100%
ATTENDANCE	591236	312087
Games/Avg Per Game	7/84462	4/78022
Neutral Site Games		2/64564

SCORE BY QUARTERS	1st	2nd	3rd	4th	Total
Auburn	131	127	87	57	402
Opponents	39	82	71	57	249

RUSHING	GP	Att	Gain	Loss	Net	Avg	TD	Long	Avg/G
J. Whitlow	13	150	827	40	787	5.2	6	54	60.5
Kam Martin	11	103	474	16	458	4.4	1	20	41.6
Shaun Shivers	13	70	390	19	371	5.3	3	30	28.5
A. Schwartz	13	27	236	25	211	7.8	5	23	16.2
Malik Willis	8	12	93	5	88	7.3	1	30	11.0
Malik Miller	10	19	71	3	68	3.6	3	17	6.8
Asa Martin	6	13	57	0	57	4.4	0	8	9.5
C.J. Tolbert	3	15	53	2	51	3.4	0	17	17.0
Cord Sandberg	1	3	35	0	35	11.7	0	15	35.0
Joey Gatewood	1	3	28	0	28	9.3	0	20	28.0
Matthew Hill	4	2	22	1	21	10.5	0	22	5.2
Ryan Davis	13	3	15	3	12	4.0	0	10	0.9
Harold Joiner	2	3	9	0	9	3.0	1	5	4.5
J. Owens Moss	3	1	5	0	5	5.0	0	5	1.7
Chandler Cox	13	3	3	0	3	1.0	2	1	0.2
Jarrett Stidham	13	72	177	176	1	0.0	3	18	0.1
Devin Adams	2	1	1	0	1	1.0	0	1	0.5
Team	8	12	0	29	-29	-2.4	0	0	-3.6
Total	13	512	2496	319	2177	4.3	25	54	167.5
Opponents	13	475	2183	374	1809	3.8	9	77	139.2

PASSING	G	Effic	Cmp-Att-Int	Pct	Yds	TD	Lng	Avg/G
Jarrett Stidham	13	137.70	224-369-5	60.7	2794	18	76	214.9
Malik Willis	8	100.23	5-7-0	71.4	24	0	7	3.0
Ryan Davis	13	610.60	2-2-0	100.0	43	2	23	3.3
Cord Sandberg	1	284.80	1-1-0	100.0	22	0	22	22.0
Joey Gatewood	1	0.00	0-1-0	0.0	0	0	0	0.0
Team	8	0.00	0-1-0	0.0	0	0	0	0.0
J. Whitlow	13	505.60	1-1-0	100.0	9	1	9	0.7
Total	13	140.11	233-382-5	61.0	2892	21	76	222.5
Opponents	13	118.12	234-422-14	55.5	2853	16	71	219.5

RECEIVING	G	No.	Yds	Avg	TD	Long	Avg/G
Ryan Davis	13	69	546	7.9	1	47	42.0
Darius Slayton	12	35	670	19.1	5	74	55.8
Seth Williams	13	26	534	20.5	5	62	41.1
A. Schwartz	13	22	357	16.2	2	76	27.5
J. Whitlow	13	15	173	11.5	2	66	13.3
Malik Miller	10	13	144	11.1	1	30	14.4
Sal Cannella	13	12	111	9.2	3	22	8.5
Chandler Cox	13	11	93	8.5	1	19	7.2
Kam Martin	11	10	64	6.4	0	17	5.8
John Shenker	12	3	40	13.3	1	26	3.3
Eli Stove	3	3	17	5.7	0	8	5.7
N. Craig-Myers	3	2	39	19.5	0	24	13.0
Asa Martin	6	2	36	18.0	0	33	6.0
S. Jackson	11	2	15	7.5	0	9	1.4
Griffin King	4	2	15	7.5	0	8	3.8
Shaun Shivers	13	2	-8	-4.0	0	0	-0.6
Cedric Chambers	2	1	22	22.0	0	22	11.0
Jalen Harris	3	1	12	12.0	0	12	4.0
Tucker Brown	13	1	9	9.0	0	9	0.7
Anders Carlson	13	1	3	3.0	0	3	0.2
Total	13	233	2892	12.4	21	76	222.5
Opponents	13	234	2853	12.2	16	71	219.5

PUNT RETURNS	No.	Yds	Avg	TD	Long
Ryan Davis	22	217	9.9	0	48
Christian Tutt	5	65	13.0	0	32
Jordyn Peters	2	39	19.5	0	0
Smoke Monday	1	2	2.0	0	0
K.J. Britt	1	11	11.0	0	11
Griffin King	1	0	0.0	0	0
Devan Barrett	0	10	0.0	1	10
Total	32	344	10.8	1	48
Opponents	11	37	3.4	0	13

INTERCEPTIONS No.	Yds	Avg	TD	Long	
Javaris Davis.....	2	72	36.0	0	57
Daniel Thomas.....	2	29	14.5	1	29
Jeremiah Dinson.....	2	3	1.5	0	12
Jamel Dean.....	2	0	0.0	0	0
Big Kat Bryant.....	1	20	20.0	1	20
Da. Williams.....	1	26	26.0	1	26
Christian Tutt.....	1	23	23.0	0	23
Jamien Sherwood.....	1	0	0.0	0	0
Smoke Monday.....	1	0	0.0	0	0
N. Igbinoghene.....	1	0	0.0	0	0
Total.....	14	173	12.4	3	57
Opponents.....	5	44	8.8	0	20

KICK RETURNS..... No.	Yds	Avg	TD	Long	
N. Igbinoghene.....	11	311	28.3	1	96
J. Whitlow.....	3	80	26.7	0	36
Spencer Nigh.....	3	29	9.7	0	14
Asa Martin.....	1	18	18.0	0	18
Darius Slayton.....	1	-11	-11.0	0	0
Chandler Cox.....	1	18	18.0	0	18
Shaun Shivers.....	1	7	7.0	0	7
Total.....	21	452	21.5	1	96
Opponents.....	16	311	19.4	0	41

FUMBLE RETURNS .. No.	Yds	Avg	TD	Long	
Daniel Thomas.....	1	40	40.0	0	40
Matthew Hill.....	1	3	3.0	0	3
Total.....	2	43	21.5	0	40
Opponents.....	2	13	6.5	1	8

SCORING..... TD	FGs	PATs						Saf	Points
		Kick	Rush	Rcv	Pass	DXP			
Anders Carlson.....	0	15-25	44-44	0-0	0	0-0	0	0	89
J. Whitlow.....	8	0-0	0-0	0-0	0	0-0	0	0	48
A. Schwartz.....	7	0-0	0-0	0-0	0	0-0	0	0	42
Seth Williams.....	5	0-0	0-0	0-0	0	0-0	0	0	30
Darius Slayton.....	5	0-0	0-0	0-0	0	0-0	0	0	30
Malik Miller.....	4	0-0	0-0	0-0	0	0-0	0	0	24
Sal Cannella.....	3	0-0	0-0	0-0	0	0-0	0	0	18
Shaun Shivers.....	3	0-0	0-0	0-0	0	0-0	0	0	18
Chandler Cox.....	3	0-0	0-0	0-0	0	0-1	0	0	18
Jarrett Stidham.....	3	0-0	0-0	0-0	0	0-0	0	0	18
Daniel Thomas.....	1	0-0	0-0	0-0	0	0-0	0	0	6
Ryan Davis.....	1	0-0	0-0	0-0	0	0-0	0	0	6
N. Igbinoghene.....	1	0-0	0-0	0-0	0	0-0	0	0	6
Big Kat Bryant.....	1	0-0	0-0	0-0	0	0-0	0	0	6
Kam Martin.....	1	0-0	0-0	0-0	0	0-0	0	0	6
John Shenker.....	1	0-0	0-0	0-0	0	0-0	0	0	6
Harold Joiner.....	1	0-0	0-0	0-0	0	0-0	0	0	6
Da. Williams.....	1	0-0	0-0	0-0	0	0-0	0	0	6
Devan Barrett.....	1	0-0	0-0	0-0	0	0-0	0	0	6
Malik Willis.....	1	0-0	0-0	0-1	0	0-0	0	0	6
Ian Shannon.....	0	0-1	5-5	0-0	0	0-0	0	0	5
Jordyn Peters.....	0	0-0	0-0	0-0	0	0-0	0	1	2
Total.....	51	15-26	49-49	0-1	0	0-1	0	1	402
Opponents.....	26	22-30	25-25	0-0	0	0-1	0	1	249

TOTAL OFFENSE	G	Plays	Rush	Pass	Total	Avg/G
Jarrett Stidham.....	13	441	1	2794	2795	215.0
J. Whitlow.....	13	151	787	9	796	61.2
Kam Martin.....	11	103	458	0	458	41.6
Shaun Shivers.....	13	70	371	0	371	28.5
A. Schwartz.....	13	27	211	0	211	16.2
Malik Willis.....	8	19	88	24	112	14.0
Malik Miller.....	10	19	68	0	68	6.8
Asa Martin.....	6	13	57	0	57	9.5
Cord Sandberg.....	1	4	35	22	57	57.0
Ryan Davis.....	13	5	12	43	55	4.2
C.J. Tolbert.....	3	15	51	0	51	17.0
Joey Gatewood.....	1	4	28	0	28	28.0
Matthew Hill.....	4	2	21	0	21	5.2
Harold Joiner.....	2	3	9	0	9	4.5
J. Owens Moss.....	3	1	5	0	5	1.7
Chandler Cox.....	13	3	3	0	3	0.2
Devin Adams.....	2	1	1	0	1	0.5
Team.....	8	13	-29	0	-29	-3.6
Total.....	13	894	2177	2892	5069	389.9
Opponents.....	13	897	1809	2853	4662	358.6

FIELD GOALS..FGM-FGA	Pct	01-19	20-29	30-39	40-49	50-99	Lg	Blk	
Anders Carlson.....	15-25	60.0	1-1	7-7	2-3	3-5	2-9	53	1
Ian Shannon.....	0-1	0.0	0-0	0-0	0-1	0-0	0-0	0	0

FG SEQUENCE (made)	Auburn	Opponents
Washington.....	(32),33,(28),(53),54	(31),(28),40,(30)
Alabama State.....	-	43
LSU.....	52	53,(33),(27),(42)
Arkansas.....	54,(18),50,(43)	40,(29)
Southern Miss.....	53,(23)	(44),(51)
Mississippi State.....	(47),50,(38),(24)	(25),(47),(32),31
Tennessee.....	(20),54	(42),48,(45),(20)
Ole Miss.....	47,(28),45	40,(36),(37),(35)
Texas A&M.....	-	(35),36
Georgia.....	(27)	(25),(20)
Liberty.....	(53),(20),(49),35	-
Alabama.....	-	(30)
Purdue.....	-	-

PUNTING..... No.	Yds	Avg	Long	TB	FC	I20	50+	Blkd	
Arryn Siposs.....	56	2476	44.2	60	4	23	17	10	0
Aidan Marshall.....	1	30	30.0	30	0	0	0	0	0
Total.....	57	2506	44.0	60	4	23	17	10	0
Opponents.....	73	2859	39.2	69	3	19	23	11	4

KICKOFFS..... No.	Yds	Avg	TB	OB	Retn	Net	YdLn	
Anders Carlson.....	70	4450	63.6	51	2			
Ian Shannon.....	9	571	63.4	5	1			
Total.....	79	5021	63.6	56	3	311	41.9	23
Opponents.....	58	3317	57.2	25	1	452	38.6	26

ALL PURPOSE	G	Rush	Rec	PR	KOR	IR	Tot	Avg/G
J. Whitlow.....	13	787	173	0	80	0	1040	80.0
Ryan Davis.....	13	12	546	217	0	0	775	59.6
Darius Slayton.....	12	0	670	0	-11	0	659	54.9
A. Schwartz.....	13	211	357	0	0	0	568	43.7
Seth Williams.....	13	0	534	0	0	0	534	41.1
Kam Martin.....	11	458	64	0	0	0	522	47.5
Shaun Shivers.....	13	371	-8	0	7	0	370	28.5
N. Igbinoghene.....	13	0	0	0	311	0	311	23.9
Malik Miller.....	10	68	144	0	0	0	212	21.2
Chandler Cox.....	13	3	93	0	18	0	114	8.8
Asa Martin.....	6	57	36	0	18	0	111	18.5
Sal Cannella.....	13	0	111	0	0	0	111	8.5
Christian Tutt.....	11	0	0	65	0	23	88	8.0
Malik Willis.....	8	88	0	0	0	0	88	11.0
Javaris Davis.....	12	0	0	0	0	72	72	6.0
C.J. Tolbert.....	3	51	0	0	0	0	51	17.0
John Shenker.....	12	0	40	0	0	0	40	3.3
N. Craig-Myers.....	3	0	39	0	0	0	39	13.0
Jordyn Peters.....	13	0	0	39	0	0	39	3.0
Cord Sandberg.....	1	35	0	0	0	0	35	35.0
Daniel Thomas.....	13	0	0	0	0	29	29	2.2
Spencer Nigh.....	13	0	0	0	29	0	29	2.2
Joey Gatewood.....	1	28	0	0	0	0	28	28.0
Da. Williams.....	13	0	0	0	0	26	26	2.0
Cedric Chambers.....	2	0	22	0	0	0	22	11.0
Matthew Hill.....	4	21	0	0	0	0	21	5.2
Big Kat Bryant.....	13	0	0	0	0	20	20	1.5
Eli Stove.....	3	0	17	0	0	0	17	5.7
S. Jackson.....	11	0	15	0	0	0	15	1.4
Griffin King.....	4	0	15	0	0	0	15	3.8
Jalen Harris.....	3	0	12	0	0	0	12	4.0
K.J. Britt.....	13	0	0	11	0	0	11	0.8
Devan Barrett.....	4	0	0	10	0	0	10	2.5
Tucker Brown.....	13	0	9	0	0	0	9	0.7
Harold Joiner.....	2	9	0	0	0	0	9	4.5
J. Owens Moss.....	3	5	0	0	0	0	5	1.7
Anders Carlson.....	13	0	3	0	0	0	3	0.2
Jeremiah Dinson.....	13	0	0	0	0	3	3	0.2
Smoke Monday.....	13	0	0	2	0	0	2	0.2
Jarrett Stidham.....	13	1	0	0	0	0	1	0.1
Devin Adams.....	2	1	0	0	0	0	1	0.5
Team.....	8	-29	0	0	0	0	-29	-3.6
Total.....	13	2177	2892	344	452	173	6038	464.5
Opponents.....	13	1809	2853	37	311	44	5054	388.8

2018 DEFENSIVE STATISTICS

DEFENSIVE LEADERSGP	-----Tackles-----			TFL/Yds	-Sacks- No-Yards	----Pass Def----		QBH	----Fumbles-----		Blkd Kick	Saf
	Solo	Ast	Total			Int-Yds	BrUp		Rcv-Yds	FF		
57 Deshaun Davis.....13	57	59	116	15.0-43	3.5-20	.	2	4
24 Daniel Thomas.....13	48	26	74	2.0-7	.	2-29	3	3	1-40	2	.	.
49 Da. Williams.....13	37	37	74	7.0-20	1.0-8	1-26	2	2	1-0	.	.	.
2D Jeremiah Dinson.....13	31	33	64	4.0-10	1.0-2	2-3	3	1	.	1	.	.
4 N. Igbinoghene.....13	39	11	50	1.5-1	.	1-0	11	.	.	1	.	.
5B Derrick Brown.....13	24	24	48	10.5-48	4.5-39	.	2	6	1-0	1	.	.
3D Marlon Davidson.....13	20	26	46	4.5-19	3.5-18	.	3	11	1-0	.	3	.
48 M. Atkinson.....13	14	27	41	1.0-4	0.5-2	.	.	2
13 Javaris Davis.....12	36	5	41	3.0-8	1.0-6	2-72	8
95 D. Russell.....13	13	23	36	6.0-16	1.5-6	.	.	2
1D Jamel Dean.....12	21	9	30	2.0-7	1.0-3	2-0	9	.	1-0	.	.	.
91 Nick Coe.....11	15	12	27	13.5-61	7.0-43	.	.	3	.	2	.	.
6 Christian Tutt.....11	17	8	25	1.0-6	1.0-6	1-23	.	2
15 Jordyn Peters.....13	12	12	24	3.5-11	1.0-8	.	1	1	1-0	.	3	1
9S Jamien Sherwood.....13	12	11	23	1.5-15	1.5-15	1-0	3	1
3B K.J. Britt.....13	15	8	23	2.0-2	.	.	1
1 Big Kat Bryant.....13	10	8	18	4.0-21	3.5-18	1-20	3	4	.	1	.	.
79 Andrew Williams.....13	4	12	16	3.0-17	1.0-16	.	.	1
21 Smoke Monday.....13	7	8	15	2.0-16	2.0-16	1-0	1	.
55 T.D. Moultry.....13	5	6	11	2.5-5	1.5-4	.	.	3	.	1	.	.
31 Chandler Wooten.....9	2	8	10
94 T. Truesdell.....12	5	4	9	0.5-1	.	.	1
3R Richard Jibunor.....10	6	2	8	3.0-28	2.0-26	1	.	.
44 Daquan Newkirk.....8	2	5	7
8M Coynis Miller.....9	2	3	5	1.0-2
1M Roger McCreary.....7	2	3	5	.	.	.	1
92 Alec Jackson.....11	1	3	4	1.0-3
35 Zakoby McClain.....13	3	1	4	.	.	.	1
5 A. Schwartz.....13	2	1	3
10 Devan Barrett.....4	3	.	3
46 Devin Guice.....3	3	.	3	1.0-3
97 Gary Walker.....6	.	2	2	1-0	.	.	.
30 Michael Harris.....2	1	1	2
4J Caleb Johnson.....2	1	1	2
19 Matthew Hill.....4	.	1	1	1-3	.	.	.
3J Josh Marsh.....1	1	.	1	1	.	.
64 Mike Horton.....13	1	.	1
62 J. Johnson.....2	.	1	1
23 Ryan Davis.....13	1	.	1
18 Seth Williams.....13	.	1	1
27 Chandler Cox.....13	1	.	1
Total.....13	474	402	876	96-374	38-256	14-173	54	46	8-43	11	7	1
Opponents.....13	498	414	912	67.0-310	23-168	5-44	41	37	8-13	15	1	1

SPECIAL TEAMS TACKLES

SPECIAL TEAMS	----Tackles----		
	Total	KO	Punt
Jordyn Peters.....	3	3	0
Smoke Monday.....	3	3	0
Montavious Atkinson.....	3	2	1
TD Moultry.....	2	2	0
Anthony Schwartz.....	2	2	0
Jamien Sherwood.....	2	2	0
Darrell Williams.....	2	1	1
K.J. Britt.....	2	1	1
Javaris Davis.....	2	0	2
Deshaun Davis.....	1	1	0
Richard Jibunor.....	1	1	0
Seth Williams.....	1	1	0
Matthew Hill.....	1	1	0
Jamel Dean.....	1	0	1
Roger McCreary.....	1	0	1
Daniel Thomas.....	1	0	1
Totals	28	20	8

2018 SCORING DRIVES

Plays	Yards	TOP	Qtr	Scoring Play
WASHINGTON				
6	36	2:12	1	Sal Cannella 10 yd pass from Stidham (Willis rush failed)
11	49	4:03	1	Anders Carlson 32 yd FG
12	63	4:08	2	Anders Carlson 28 yd FG
10	38	4:25	2	Anders Carlson 53 yd FG
10	76	3:34	4	JaTarvious Whitlow 10 yd run (Cox pass failed)
Total	49	262	18:22	(5 scoring drives)
Avg.	9.8	52.4	3:40	(Season: 5 scoring drives, 49 plays, 262 yards)

Plays	Yards	TOP	Qtr	Scoring Play
ALABAMA STATE				
10	74	3:28	1	Jarrett Stidham 6 yd run (Carlson kick)
5	81	2:23	1	Anthony Schwartz 57 yd pass from Stidham (Carlson kick)
6	89	1:42	2	Kam Martin 4 yd run (Carlson kick)
1	23	0:10	2	Anthony Schwartz 23 yd run (Carlson kick)
10	48	3:59	3	Harold Joiner 2 yd run (Shannon kick)
4	54	2:27	4	Shaun Shivers 2 yd run (Shannon kick)
4	64	2:30	4	Malik Miller 14 yd run (Shannon kick)
Total	40	433	16:39	(7 scoring drives)
Avg.	5.7	61.9	2:23	(Season: 12 scoring drives, 89 plays, 695 yards)

Plays	Yards	TOP	Qtr	Scoring Play
LSU				
10	75	3:31	2	JaTarvious Whitlow 7 yd run (Carlson kick)
9	66	2:38	2	Shaun Shivers 7 yd run (Carlson kick)
7	55	2:08	3	Darius Slayton 4 yd pass from Stidham (Carlson kick)
Total	26	196	8:17	(3 scoring drives)
Avg.	8.7	65.3	2:46	(Season: 15 scoring drives, 115 plays, 891 yards)

Plays	Yards	TOP	Qtr	Scoring Play
ARKANSAS				
7	27	2:21	1	JaTarvious Whitlow 5 yd run (Carlson kick)
4	1	1:25	1	Anders Carlson 18 yd FG
4	9	2:19	2	Jarrett Stidham 4 yd run (Carlson kick)
8	72	3:51	4	JaTarvious Whitlow 15 yd run (Carlson kick)
4	-10	2:36	4	Anders Carlson 43 yd FG
Total	27	99	12:32	(5 scoring drives)
Avg.	5.4	19.8	2:30	(Season: 20 scoring drives, 142 plays, 990 yards)

Plays	Yards	TOP	Qtr	Scoring Play
SOUTHERN MISS				
2	47	0:39	1	Seth Williams 46 yd pass from Stidham (Carlson kick)
13	73	6:07	2	Anthony Schwartz 6 yd run (Carlson kick)
4	71	1:41	3	Chandler Cox 2 yd pass from Stidham (Carlson kick)
6	19	2:44	4	Anders Carlson 23 yd FG
Total	25	210	11:11	(4 scoring drives)
Avg.	6.3	52.5	3:00	(Season: 24 scoring drives, 167 plays, 1,200 yards)

Plays	Yards	TOP	Qtr	Scoring Play
MISSISSIPPI STATE				
4	9	1:13	1	Anders Carlson 47 yd FG
6	55	1:10	3	Anders Carlson 38 yd FG
10	52	2:22	4	Anders Carlson 38 yd FG
Total	20	116	4:45	(3 scoring drives)
Avg.	6.7	38.7	1:35	(Season: 27 scoring drives, 187 plays, 1,316 yards)

Plays	Yards	TOP	Qtr	Scoring Play
TENNESSEE				
14	75	5:16	1	Chandler Cox 1 yd run (Carlson kick)
10	73	3:04	1	Anders Carlson 20 yd FG
2	79	0:43	2	Anthony Schwartz 76 yd pass from Stidham (Carlson kick)
13	88	1:56	4	Seth Williams 14 yd pass from Stidham (Carlson kick)
Total	39	315	10:59	(4 scoring drives)
Avg.	9.8	78.8	2:45	(Season: 31 scoring drives, 226 plays, 1,631 yards)

Plays	Yards	TOP	Qtr	Scoring Play
OLE MISS				
11	77	3:44	1	JaTarvious Whitlow 3 yd pass from Stidham (Carlson kick)
15	75	4:54	2	Anders Carlson 28 yd FG
7	68	2:53	3	Malik Miller 1 yd run (Carlson kick)
4	75	1:37	3	Anthony Schwartz 0 yd fumble recovery (Carlson kick)
3	62	0:58	3	Malik Miller 2 yd run (Carlson kick)
Total	40	357	14:06	(5 scoring drives)
Avg.	8.0	71.4	2:49	(Season: 36 scoring drives, 266 plays, 1,988 yards)

Plays	Yards	TOP	Qtr	Scoring Play
TEXAS A&M				
1	20	:06	1	Sal Cannella 20 yd pass from R. Davis (Carlson kick)
9	80	3:34	2	Seth Williams 11 yd pass from Stidham (Carlson kick)
8	71	2:00	4	Chandler Cox 1 yd run (Carlson kick)
2	58	:23	4	Seth Williams 11 yd pass from Stidham (Carlson kick)
Total	20	229	6:03	(4 scoring drives)
Avg.	5.0	57.3	1:30	(Season: 40 scoring drives, 286 plays, 2,217 yards)

Plays	Yards	TOP	Qtr	Scoring Play
GEORGIA				
8	75	2:33	1	John Shenker 9 yd pass from Whitlow (Carlson kick)
11	66	3:27	2	Anders Carlson 27 yd FG
Total	19	141	6:00	(2 scoring drives)
Avg.	9.5	70.5	3:00	(Season: 42 scoring drives, 305 plays, 2,358 yards)

Plays	Yards	TOP	Qtr	Scoring Play
LIBERTY				
6	31	1:23	1	Anders Carlson 53 yd FG
--	--	--	1	Darrell Williams 26 yd INT return (Carlson kick)
--	--	--	1	Jordyn Peters safety
11	77	4:05	1	Anders Carlson 20 yd FG
10	72	3:38	2	Jarrett Stidham 1 yd run (Carlson kick)
16	55	6:38	2	Anders Carlson 49 yd FG
2	33	:16	2	Sal Cannella 22 yd pass from Stidham (Carlson kick)
4	65	1:38	3	Seth Williams 45 yd pass from Stidham (Carlson kick)
5	51	2:34	3	Shaun Shivers 25 yd run (Shannon kick)
4	43	2:24	3	Malik Willis 16 yd run (Shannon kick)
Total	58	427	22:36	(8 scoring drives)
Avg.	7.2	53.3	2:49	(Season: 50 scoring drives, 363 plays, 2,785 yards)

Plays	Yards	TOP	Qtr	Scoring Play
ALABAMA				
10	73	4:01	1	Anthony Schwartz 9 yd run (Carlson kick)
2	23	:53	2	Malik Miller 23 yd pass from Ryan Davis (Carlson kick)
3	60	1:25	3	Darius Slayton 52 yd pass from Stidham (Carlson kick)
Total	15	156	6:19	(3 scoring drives)
Avg.	5.0	52.0	2:06	(Season: 53 scoring drives, 378 plays, 2,941 yards)

Plays	Yards	TOP	Qtr	Scoring Play
PURDUE				
3	75	1:03	1	J. Whitlow 66 yd pass from Stidham (Carlson kick)
9	87	2:10	1	JaTarvious Whitlow 2 yd run (Carlson kick)
3	18	:28	1	JaTarvious Whitlow 1 yd run (Carlson kick)
2	75	:37	1	Darius Slayton 74 yd pass from Stidham (Carlson kick)
2	44	:41	2	Darius Slayton 52 yd pass from Stidham (Carlson kick)
--	--	--	2	Big Kat Bryant 20 yd INT return (Carlson kick)
12	65	4:51	2	Anthony Schwartz 6 yd run (Carlson kick)
4	49	1:03	2	Darius Slayton 34 yd pass from Stidham (Carlson kick)
12	78	6:28	3	Ryan Davis 5 yd pass from Stidham (Carlson kick)
Total	47	491	11:21	(8 scoring drives)
Avg.	5.8	61.3	1:25	(Season: 61 scoring drives, 425 plays, 3,432 yards)

Average Scoring Drive: Plays: 6.9 • Yards: 56.2 • Time: 2:26

MISCELLANEOUS STATISTICS

Average Time of Possession (by Quarter)

	1	2	3	4	Total
AUBURN.....	84:59 (6:32)	93:48 (7:12)	86:29 (6:39)	103:20 (7:56)	368:36 (28:21)
Opponents.....	110:01 (8:27)	101:12 (7:47)	108:31 (8:20)	91:40 (7:03)	411:24 (31:38)

Third Down Conversions (by Quarter)

	1	2	3	4	OT	Total
AUBURN	16-42	18-46	14-41	18-50	--	66-179
Pct.	38.1%	39.1%	34.1%	36.0%	--	36.9%
Opponents	25-54	13-51	19-50	10-40	--	67-195
Pct.	46.3%	25.5%	38.0%	25.0%	--	34.4%

Third Down Conversions (by Yardage)

	Yards to go	1-3	4-6	7-9	10+	Total
AUBURN.....	35-61	11-33	12-42	8-42	66-179	
Pct.....	57.4%	33.3%	28.6%	19.0%	36.9%	
Opponents.....	22-37	19-50	10-45	17-64	67-195	
Pct.....	59.4%	38.0%	22.2%	26.6%	34.5%	

Red Zone

AU Scores/Times in Red Zone: 43/53 (81.1%)
 AU TDs/Times in Red Zone: 32/53 (60.3%)
 Scores (43): 32 TD, 11 FG
 Non-Scores (10): 6 Downs, 2 FGA, 1 Fumble, 1 Half
 Opp. Scores/Times in Red Zone: 29/35 (82.9%)
 Opp. TDs/Times in Red Zone: 12/35 (34.2%)
 Scores (29): 12 TD, 17 FG
 Non-Scores (6): 4 FGA, 1 Downs, 1 Fumble

Turnovers

Takeaways – 21, Giveaways – 13
 Difference – (+8)
 Points Off TOs – AU 75, Opp. 42
 Points Off TOs/Game – AU 5.7, Opp. 3.2

Kickoffs

Kickoffs – 79 for ,021 yards (63.6 avg.)
 Carlson – 70 KO, 51 TB, 2 OB, 1 FC, 16 Ret
 On-side kicks – 0-for-1
 Opp. Returns – 16 for 311 yards (19.4 avg.)

2018 GAME-BY-GAME TEAM STATISTICS

Game	Score	First Downs		Rushing		Passing			Total Off.	Punts	Fum.	Penalties	3rd	Time of
		Tot	Ru-Pa-Pe	No-Yds-TD	C-A-I	Yds	TD	PI-Yds	No-Avg	F-L	No-Yds	Downs	Poss	
Auburn (#9)	21	27	8-17-2	45-174-1	26-36-0	273	1	81-420	3-39.0	1-0	12-111	9-of-18	31:00	
vs. Washington (#6)	16	24	8-12-4	33-102-0	18-32-1	296	1	65-398	3-40.7	1-1	10-95	5-of-14	29:00	
Auburn (#7)	63	28	22-4-2	59-429-6	8-14-0	138	1	73-567	2-38.0	5-4	4-30	2-of-10	29:24	
vs. Alabama State	9	10	4-5-1	35-47-0	13-29-3	158	1	64-205	11-39.8	1-1	10-77	2-of-15	30:36	
Auburn (#7)	21	19	5-10-4	38-130-2	16-28-2	198	1	66-328	5-47.0	0-0	9-111	4-of-12	24:56	
vs. LSU (#12)	22	21	4-11-6	42-121-1	15-35-0	249	1	77-370	6-49.2	0-0	9-91	8-of-20	35:04	
Auburn (#9)	34	13	6-6-1	36-91-3	15-22-0	134	0	58-225	5-47.2	0-0	7-40	4-of-13	27:31	
vs. Arkansas	3	13	6-5-2	38-149-0	13-32-1	141	0	70-290	9-33.8	2-1	8-57	3-of-17	32:29	
Auburn (#10)	24	17	7-8-2	36-96-1	19-33-0	245	2	69-341	8-44.1	2-1	9-78	5-of-16	30:39	
vs. Southern Miss	13	15	2-11-2	21-45-0	30-44-2	215	1	65-260	7-40.9	2-1	7-46	2-of-13	29:21	
Auburn (#8)	9	15	5-9-1	21-90-0	19-38-0	214	0	59-304	3-47.0	4-2	2-10	3-of-14	18:07	
at Mississippi State	23	22	18-3-1	57-349-2	9-17-1	69	0	74-418	3-40.0	1-0	1-15	7-of-17	41:53	
Auburn (#21)	24	22	8-13-1	34-126-1	28-46-2	322	2	80-448	3-44.3	3-1	5-38	9-of-16	25:59	
vs. Tennessee	30	16	4-12-0	36-68-0	21-32-0	328	2	68-396	4-42.8	0-0	5-40	10-of-19	34:01	
Auburn	31	20	15-5-0	46-269-3	13-22-0	215	1	68-484	3-44.7	3-0	8-80	6-of-14	29:49	
at Ole Miss	16	27	11-14-2	39-123-0	27-47-0	324	1	86-447	4-37.8	1-0	6-35	6-of-17	30:11	
Auburn	28	13	2-11-0	21-19-1	19-30-0	259	3	51-278	8-48.2	2-0	6-39	3-of-11	21:25	
vs. Texas A&M (#25)	24	28	13-11-4	47-201-2	16-32-1	220	1	79-421	5-44.2	4-1	7-31	4-of-14	38:35	
Auburn	10	19	6-10-3	20-102-0	25-37-0	172	1	57-274	6-40.3	2-0	6-52	3-of-11	21:45	
at Georgia (#5)	27	24	13-8-3	46-303-1	15-23-1	213	2	69-516	2-38.0	2-0	12-85	8-of-14	38:15	
Auburn	53	29	21-8-0	61-340-3	14-21-0	191	2	82-531	3-40.7	3-0	3-25	2-of-12	39:13	
vs. Liberty	0	7	1-6-0	28-55-0	9-28-2	79	0	56-134	8-35.2	3-2	1-5	3-of-12	20:47	
Auburn	21	19	10-5-4	43-130-1	15-32-1	153	2	75-283	7-40.3	1-0	9-88	9-of-18	34:37	
at Alabama (#1)	52	23	6-14-3	26-123-1	26-33-0	377	6	59-500	5-32.8	0-0	8-82	5-of-11	25:23	
Auburn	63	24	13-9-2	52-208-3	16-23-0	378	5	75-586	1-49.0	0-0	3-35	7-of-14	34:11	
vs. Purdue	14	17	5-10-2	27-79-2	22-38-2	184	0	65-263	6-38.2	0-0	6-60	5-of-13	25:49	

STARTING LINEUPS

OFFENSE	QB	RB	HB/WR	WR/TE	WR	WR	LT	LG	C	RG	RT
vs. Washington (#6)	Stidham	K. Martin	Cox	R. Davis	Slayton	Craig-Myers	Wanogho	Harrell	Kim	Horton	Driscoll
ALABAMA STATE	Stidham	K. Martin	Cox	R. Davis	Williams	Craig-Myers	Wanogho	Harrell	Kim	Horton	Driscoll
LSU (#12)	Stidham	Shivers	Cox	T. Brown (TE)	Stove	Craig-Myers	Wanogho	Harrell	Kim	Horton	Driscoll
ARKANSAS	Stidham	K. Martin	Cox	Schwartz	Slayton	Jackson	Wanogho	Harrell	Brahms	Horton	Driscoll
SOUTHERN MISS	Stidham	Whitlow	Cox	R. Davis	Slayton	S. Williams	Wanogho	Harrell	Brahms	Horton	Driscoll
at Mississippi State	Stidham	K. Martin	Cox	R. Davis	Slayton	S. Williams	Wanogho	Harrell	Brahms	Horton	Ashley
TENNESSEE	Stidham	Whitlow	Cox	Schwartz	Slayton	S. Williams	Wanogho	Harrell	Brahms	Horton	Driscoll
at Ole Miss	Stidham	Whitlow	Schwartz (WR)	R. Davis	Slayton	S. Williams	Wanogho	Harrell	Brahms	Horton	Driscoll
TEXAS A&M (#25)	Stidham	M. Miller	Cox	Schwartz	Slayton	S. Williams	Wanogho	Harrell	Kiim	Horton	Driscoll
at Georgia (#5)	Stidham	Whitlow	Cox	R. Davis	Slayton	T. Brown (TE)	Wanogho	Harrell	Kim	Horton	Driscoll
LIBERTY	Stidham	K. Martin	Cox	R. Davis	Slayton	S. Williams	Wanogho	Harrell	Kim	Horton	Driscoll
at Alabama (#1)	Stidham	Whitlow	Cox	R. Davis	Slayton	S. Williams	Wanogho	Harrell	Kim	Horton	Driscoll
vs. Purdue	Stidham	K. Martin	Cox	R. Davis	Slayton	S. Williams	Wanogho	Harrell	Kim	Horton	Driscoll

DEFENSE	BUCK	DT	DT	DE	MLB	SLB	WLB/Nickel/CB	CB	CB	SAF	SAF
vs. Washington (#6)	Coe	D. Brown	Russell	Davidson	D. Davis	D. Williams	Atkinson (W)	J. Davis	Igbinoghene	Thomas	Dinson
ALABAMA STATE	Coe	D. Brown	Russell	Davidson	D. Davis	D. Williams	J. Davis (N)	Dean	Igbinoghene	Thomas	Dinson
LSU (#12)	Coe	D. Brown	Russell	Davidson	D. Davis	D. Williams	J. Davis (N)	Dean	Igbinoghene	Thomas	Dinson
ARKANSAS	Coe	D. Brown	Russell	Davidson	D. Davis	D. Williams	Peters (N)	Dean	J. Davis	Thomas	Dinson
SOUTHERN MISS	Bryant	D. Brown	Russell	Davidson	D. Davis	D. Williams	Peters (N)	Dean	J. Davis	Thomas	Dinson
at Mississippi State	Coe	D. Brown	Russell	Davidson	D. Davis	D. Williams	Peters (N)	Dean	J. Davis	Thomas	Dinson
TENNESSEE	Coe	D. Brown	Russell	Davidson	D. Davis	D. Williams	Wooten (W)	Dean	J. Davis	Thomas	Dinson
at Ole Miss	Coe	D. Brown	Russell	Davidson	D. Davis	Atkinson	J. Davis (N)	Tutt	Igbinoghene	Thomas	Monday
TEXAS A&M (#25)	Coe	D. Brown	Russell	Davidson	D. Davis	D. Williams	Wooten (W)	Dean	Igbinoghene	Thomas	Dinson
at Georgia (#5)	Coe	D. Brown	Russell	Davidson	D. Davis	Atkinson	Tutt (N)	Dean	Igbinoghene	Thomas	Dinson
LIBERTY	Bryant	D. Brown	Russell	Davidson	D. Davis	D. Williams	J. Davis (N)	Dean	Igbinoghene	Thomas	Dinson
at Alabama (#1)	Coe	D. Brown	Russell	Davidson	D. Davis	D. Williams	J. Davis (N)	Dean	Igbinoghene	Thomas	Dinson
vs. Purdue	Bryant	D. Brown	Russell	Davidson	D. Davis	D. Williams	J. Davis (N)	Dean	Igbinoghene	Thomas	Dinson

2018 GAME-BY-GAME INDIVIDUAL STATISTICS

	Passing		Field Goals		Punting	
	#8 Stidham	#14 Willis	Made, (Missed)	#26 Carlson	No.-Avg, In 20	#90 Siposs
C-A-Yds-Int, TD						
vs. Washington (#6)	26-36-273-0, 1	0-0-0-0, 0	vs. Washington (#6)	(32),33,(28),(53),54	vs. Washington (#6)	2-43.5, 0
ALABAMA STATE	6-11-113-0, 1	1-2-3-0, 0	ALABAMA STATE	---	ALABAMA STATE	2-38.0, 1
LSU (#12)	16-28-198-2, 1	---	LSU (#12)	52	LSU (#12)	5-47.0, 1
ARKANSAS	15-22-134-0, 0	---	ARKANSAS	54,(18),50,(43)	ARKANSAS	5-47.2, 2
SOUTHERN MISS	19-33-245-0, 2	---	SOUTHERN MISS	53,(23)	SOUTHERN MISS	8-44.1, 2
at Mississippi State	19-38-214-0, 0	0-0-0-0, 0	at Mississippi State	(47),50,(38),(24)	at Mississippi State	3-47.0, 1
TENNESSEE	28-45-322-2, 2	---	TENNESSEE	(20),54	TENNESSEE	3-44.3, 1
at Ole Miss	13-22-215-0, 1	0-0-0-0, 0	at Ole Miss	47,(28),45	at Ole Miss	3-44.7, 2
TEXAS A&M (#25)	18-29-239-0, 2	---	TEXAS A&M (#25)	---	TEXAS A&M (#25)	8-48.2, 1
at Georgia (#5)	24-36-163-0, 0	---	at Georgia (#5)	(27)	at Georgia (#5)	6-40.3, 2
LIBERTY	12-18-178-0, 2	2-3-13-0, 0	LIBERTY	(53),(20),(49)	LIBERTY	3-40.7, 2
at Alabama (#1)	13-30-127-1, 1	1-1-3-0, 0	at Alabama (#1)	---	at Alabama (#1)	7-40.3, 2
vs. Purdue	15-21-373-0, 5	1-1-5-0, 0	vs. Purdue	---	vs. Purdue	1-49.0, 0

Numbers in parentheses = made

Rushing

No.-Yds, TD	#9 K. Martin	#28 Whitlow	#8 Stidham	#25 Shivers	#27 Cox	#23 R. Davis	#5 Schwartz	#32 Miller
vs. Washington (#6)	22-83, 0	8-28, 1	11-23, 0	1-7, 0	1-1, 0	1-10, 0	0-0, 0	DNP
ALABAMA STATE	7-40, 0	14-122, 0	2-8, 1	13-117, 1	0-0, 0	0-0, 0	3-50, 1	1-14, 1
LSU (#12)	2-4, 0	22-104, 1	5-5, 0	7-25, 1	0-0, 0	0-0, 0	1-(-6), 0	DNP
ARKANSAS	8-39, 0	13-49, 2	10-(-5), 1	2-1, 0	0-0, 0	0-0, 0	2-9, 0	DNP
SOUTHERN MISS	24-90, 0	4-23, 0	4-(-26), 0	2-1, 0	0-0, 0	0-0, 0	2-8, 1	0-0, 0
at Mississippi State	4-(-2), 0	8-88, 0	5-(-22), 0	1-8, 0	0-0, 0	0-0, 0	1-17, 0	0-0, 0
TENNESSEE	2-3, 0	12-42, 0	7-(-7), 0	1-8, 0	1-1, 1	1-5, 0	3-44, 0	6-32, 0
at Ole Miss	4-18, 0	19-170, 0	6-9, 0	10-45, 0	0-0, 0	0-0, 0	1-16, 1	6-11, 2
TEXAS A&M (#25)	0-0, 0	8-16, 0	5-(-15), 0	2-11, 0	1-1, 1	0-0, 0	3-4, 0	2-2, 0
at Georgia (#5)	DNP	9-26, 0	6-36, 0	4-43, 0	0-0, 0	0-0, 0	0-0, 0	0-0, 0
LIBERTY	17-116, 0	7-48, 0	4-(-3), 1	6-45, 1	0-0, 0	0-0, 0	4-37, 0	2-5, 0
at Alabama (#1)	2-12, 0	19-61, 0	6-(-8), 0	10-27, 0	0-0, 0	0-0, 0	3-20, 1	0-0, 0
vs. Purdue	11-58, 0	7-10, 2	1-6, 0	11-33, 0	0-0, 0	0-0, 0	4-12, 1	2-4, 0

Receiving

No.-Yds, TD	#23 R. Davis	#81 Slayton	#5 Schwartz	#80 Cannella	#27 Cox	#9 K. Martin	#18 S. Williams	#28 Whitlow
vs. Washington (#6)	7-52, 0	3-41, 0	0-0, 0	1-10, 1	4-52, 0	5-32, 0	2-37, 0	1-5, 0
ALABAMA STATE	3-34, 0	DNP	3-67, 1	0-0, 0	0-0, 0	1-15, 0	0-0, 0	0-0, 0
LSU (#12)	3-23, 0	3-33, 1	2-37, 0	0-0, 0	3-20, 0	0-0, 0	2-35, 0	0-0, 0
ARKANSAS	6-40, 0	2-23, 0	3-59, 0	1-2, 0	0-0, 0	2-0, 0	1-10, 0	0-0, 0
SOUTHERN MISS	2-12, 0	5-91, 0	0-0, 0	3-16, 0	1-2, 1	1-17, 0	2-60, 1	2-20, 0
at Mississippi State	8-91, 0	4-58, 0	0-0, 0	2-16, 0	1-10, 0	0-0, 0	0-0, 0	1-3, 0
TENNESSEE	7-57, 0	2-24, 0	2-83, 1	2-9, 0	1-6, 0	1-0, 0	5-85, 1	1-3, 0
at Ole Miss	2-12, 0	2-62, 0	2-16, 0	0-0, 0	0-0, 0	0-0, 0	2-83, 0	4-38, 1
TEXAS A&M (#25)	5-75, 0	8-107, 0	1-4, 0	1-20, 1	0-0, 0	DNP	2-22, 2	1-15, 0
at Georgia (#5)	13-72, 0	1-8, 0	2-27, 0	0-0, 0	0-0, 0	DNP	3-38, 0	2-(-4), 0
LIBERTY	4-40, 0	0-0, 0	0-0, 0	1-22, 1	1-3, 0	0-0, 0	5-109, 1	0-0, 0
at Alabama (#1)	4-15, 0	2-63, 1	3-10, 0	0-0, 0	0-0, 0	0-0, 0	0-0, 0	2-27, 0
vs. Purdue	5-23, 1	3-160, 3	3-50, 0	1-16, 0	0-0, 0	0-0, 0	2-55, 0	1-66, 1

No.-Yds, TD	#47 Shenker	#12 Stove	#20 A. Martin	#32 Miller
vs. Washington (#6)	1-5, 0	DNP	DNP	DNP
ALABAMA STATE	0-0, 0	DNP	0-0, 0	0-0, 0
LSU (#12)	DNP	1-5, 0	1-33, 0	DNP
ARKANSAS	0-0, 0	DNP	DNP	DNP
SOUTHERN MISS	0-0, 0	DNP	1-3, 0	1-30, 0
at Mississippi State	1-26, 0	DNP	0-0, 0	1-1, 0
TENNESSEE	0-0, 0	DNP	DNP	6-57, 0
at Ole Miss	0-0, 0	DNP	DNP	1-4, 0
TEXAS A&M (#25)	0-0, 0	DNP	DNP	1-16, 0
at Georgia (#25)	1-9, 1	DNP	DNP	2-13, 0
LIBERTY	0-0, 0	DNP	0-0, 0	0-0, 0
at Alabama (#1)	0-0, 0	2-12, 0	DNP	0-0, 0
vs. Purdue	0-0, 0	DNP	DNP	0-0, 0

2018 GAME-BY-GAME INDIVIDUAL STATISTICS

Defensive Linemen

Solo+Ast=Total	#1 Bryant	#3 Davidson	#5 D. Brown	#55 Moultry	#79 A. Williams	#91 Coe	#95 D. Russell	#94 Truesdell
vs. Washington (#6)	2+0=2	0+1=1	3+0=3	0+0=0	0+0=0	2+0=2	2+1=3	0+0=0
ALABAMA STATE	2+0=2	1+0=1	2+1=3	0+2=2	0+1=1	0+0=0	1+1=2	1+2=2
LSU (#12)	1+0=1	4+2=6	5+4=9	0+0=0	0+0=0	2+1=3	1+1=2	1+0=1
ARKANSAS	1+1=2	2+3=5	2+1=3	0+0=0	1+3=4	1+3=4	1+1=2	1+0=1
SOUTHERN MISS	0+1=1	2+2=4	2+1=3	0+1=1	0+1=1	1+1=2	0+2=2	0+0=0
at Mississippi State	0+1=1	1+9=10	0+3=3	1+0=1	0+4=4	0+4=4	0+5=5	0+0=0
TENNESSEE	1+2=3	3+2=5	3+1=4	0+1=1	0+2=2	2+0=2	1+4=5	0+0=0
at Ole Miss	1+0=1	1+2=3	0+3=3	0+0=0	0+0=0	4+1=5	1+1=2	0+1=1
TEXAS A&M (#25)	0+0=0	1+0=1	3+1=4	2+1=3	0+1=1	3+0=3	1+2=3	0+1=1
at Georgia (#5)	1+0=1	1+3=4	1+1=2	1+0=1	2+0=2	0+2=2	1+2=3	0+0=0
LIBERTY	1+1=2	3+0=3	0+4=4	1+1=2	1+0=1	DNP	1+1=2	1+0=1
at Alabama (#1)	0+1=1	0+1=1	0+4=4	0+0=0	0+0=0	0+0=0	1+2=3	1+0=1
vs. Purdue	0+1=1	1+1=2	3+0=3	0+0=0	0+0=0	DNP	2+0=2	0+0=0

Linebackers

Solo+Ast=Total	#48 Atkinson	#49 D. Williams	#57 D. Davis	#33 Britt	#31 Wooten	#35 McClain
vs. Washington (#6)	1+0=1	5+3=8	4+3=7	0+0=0	DNP	0+0=0
ALABAMA STATE	0+1=1	1+0=1	4+4=8	3+2=5	1+2=3	0+1=1
LSU (#12)	2+1=3	3+2=5	6+7=13	1+1=1.5	0+0=0	0+0=0
ARKANSAS	2+1=3	3+3=6	2+3=5	0+0=0	0+0=0	0+0=0
SOUTHERN MISS	0+2=2	4+5=9	5+5=10	0+0=0	DNP	0+0=0
at Mississippi State	1+6=7	2+8=10	3+7=10	0+2=2	DNP	0+0=0
TENNESSEE	2+2=4	2+2=4	4+6=10	1+0=1	1+2=3	0+0=0
at Ole Miss	0+2=2	2+3=5	8+5=13	3+0=3	0+1=1	0+0=0
TEXAS A&M (#25)	2+3=5	3+1=4	6+3=9	1+1=2	0+1=1	0+0=0
at Georgia (#5)	2+5=7	2+5=7	4+6=10	1+1=2	DNP	0+0=0
LIBERTY	0+0=0	1+2=3	3+4=7	0+0=0	0+2=2	3+0=3
at Alabama (#1)	0+2=2	6+3=9	2+3=5	3+1=4	0+0=0	0+0=0
vs. Purdue	2+2=4	3+0=3	6+3=9	2+0=2	0+0=0	0+0=0

Defensive Backs

Solo+Ast=Total	#4 Igbinoghene	#12 Dean	#13 J. Davis	#20 Dinson	#21 Monday	#24 D. Thomas	#15 Peters	#9 Sherwood
vs. Washington (#6)	3+2=5	1+0=1	4+0=4	2+5=7	1+0=1	7+1=8	0+0=0	0+0=0
ALABAMA STATE	1+0=1	2+1=3	0+0=0	2+1=3	1+1=2	0+0=0	3+0=3	2+2=4
LSU (#12)	5+0=5	2+0=2	4+2=6	2+0=2	0+0=0	2+2=4	0+0=0	0+1=1
ARKANSAS	1+1=2	1+0=1	1+0=1	5+1=6	2+0=2	6+0=6	3+1=4	2+1=3
SOUTHERN MISS	4+1=5	2+1=3	0+0=0	2+2=4	2+2=4	1+2=3	2+3=5	2+0=2
at Mississippi State	2+3=5	0+2=2	3+1=4	6+9=15	0+1=1	2+6=8	0+3=3	0+1=1
TENNESSEE	2+1=3	1+0=1	7+1=8	2+2=4	0+1=1	4+2=6	1+0=1	0+0=0
at Ole Miss	5+0=5	DNP	5+0=5	0+1=1	1+0=1	5+5=10	2+3=5	1+2=3
TEXAS A&M (#25)	2+1=3	5+2=7	0+0=0	6+3=9	0+0=0	9+3=12	1+0=1	1+0=1
at Georgia (#5)	3+0=3	2+1=3	DNP	1+4=5	0+1=1	8+1=9	0+1=1	2+0=2
LIBERTY	1+0=1	0+0=0	3+0=3	1+3=4	0+0=0	0+0=0	0+1=1	0+1=1
at Alabama (#1)	5+2=7	2+1=3	5+1=6	0+1=1	0+1=1	3+3=6	0+0=0	1+2=3
vs. Purdue	5+0=5	3+1=4	4+0=4	2+1=3	0+1=1	1+1=2	0+0=0	1+1=2

Solo+Ast=Total #6 Tutt

vs. Washington (#6)	0+0=0
ALABAMA STATE	2+2=3
LSU (#12)	0+0=0
ARKANSAS	0+0=0
SOUTHERN MISS	1+0=1
at Mississippi State	2+1=3
TENNESSEE	0+1=1
at Ole Miss	2+2=4
TEXAS A&M (#25)	1+0=1
at Georgia (#5)	4+2=6
LIBERTY	0+0=0
at Alabama (#1)	0+0=0
vs. Purdue	5+0=5

2018 SUPERLATIVES

Auburn Team Superlatives

Rushes.....	61	vs Liberty (Nov 17, 2018)
Yards Rushing.....	429	vs Alabama State (Sep 08, 2018)
Yards Per Rush.....	7.3	vs Alabama State (Sep 08, 2018)
TD Rushes.....	6	vs Alabama State (Sep 08, 2018)
Pass attempts.....	46	vs Tennessee (Oct 13, 2018)
Pass completions.....	28	vs Tennessee (Oct 13, 2018)
Yards Passing.....	378	vs Purdue (Dec 28, 2018)
Yards Per Pass.....	16.4	vs Purdue (Dec 28, 2018)
TD Passes.....	5	vs Purdue (Dec 28, 2018)
Total Plays.....	82	vs Liberty (Nov 17, 2018)
Total Offense.....	586	vs Purdue (Dec 28, 2018)
Yards Per Play.....	7.8	vs Purdue (Dec 28, 2018)
Points.....	63	vs Alabama State (Sep 08, 2018)
.....	63	vs Purdue (Dec 28, 2018)
Sacks By.....	6	at Ole Miss (Oct 20, 2018)
First Downs.....	29	vs Liberty (Nov 17, 2018)
Penalties.....	12	vs Washington (Sep 1, 2018)
Penalty Yards.....	111	vs Washington (Sep 1, 2018)
.....	111	vs LSU (Sep 15, 2018)
Turnovers.....	4	vs Alabama State (Sep 08, 2018)
Interceptions By.....	3	vs Alabama State (Sep 08, 2018)
Punts.....	8	vs Southern Miss (Sep 29, 2018)
.....	8	vs Texas A&M (Nov 3, 2018)
Punting Avg.....	49.0	vs Purdue (Dec 28, 2018)
Long Punt.....	60	vs Arkansas (Sep 22, 2018)
Punts inside 20.....	2	vs Arkansas (Sep 22, 2018)
.....	2	vs Southern Miss (Sep 29, 2018)
.....	2	at Ole Miss (Oct 20, 2018)
.....	2	at Georgia (Nov 10, 2018)
.....	2	vs Liberty (Nov 17, 2018)
.....	2	at Alabama (Nov 24, 2018)
Long Punt Return.....	48	vs Arkansas (Sep 22, 2018)

Auburn Individual Superlatives

Rushes.....	24	Kam Martin vs Southern Miss (Sep 29, 2018)
Yards Rushing.....	170	J. Whitlow at Ole Miss (Oct 20, 2018)
TD Rushes.....	2	J. Whitlow vs Arkansas (Sep 22, 2018)
.....	2	Malik Miller at Ole Miss (Oct 20, 2018)
.....	2	J. Whitlow vs Purdue (Dec 28, 2018)
Long Rush.....	54	J. Whitlow at Ole Miss (Oct 20, 2018)
Pass attempts.....	45	Jarrett Stidham vs Tennessee (Oct 13, 2018)
Pass completions.....	28	Jarrett Stidham vs Tennessee (Oct 13, 2018)
Yards Passing.....	373	Jarrett Stidham vs Purdue (Dec 28, 2018)
TD Passes.....	5	Jarrett Stidham vs Purdue (Dec 28, 2018)
Long Pass.....	76	Jarrett Stidham vs Tennessee (Oct 13, 2018)
Receptions.....	13	Ryan Davis at Georgia (Nov 10, 2018)
Yards Receiving.....	160	Darius Slayton vs Purdue (Dec 28, 2018)
TD Receptions.....	3	Darius Slayton vs Purdue (Dec 28, 2018)
Long Reception.....	76	A. Schwartz vs Tennessee (Oct 13, 2018)
Field Goals.....	3	Anders Carlson vs Washington (Sep 1, 2018)
.....	3	Anders Carlson at Mississippi State (Oct 06, 2018)
.....	3	Anders Carlson vs Liberty (Nov 17, 2018)
Long Field Goal.....	53	Anders Carlson vs Washington (Sep 1, 2018)
.....	53	Anders Carlson vs Liberty (Nov 17, 2018)
Punts.....	8	Arryn Siposs vs Southern Miss (Sep 29, 2018)
.....	8	Arryn Siposs vs Texas A&M (Nov 3, 2018)
Punting Avg.....	49.0	Arryn Siposs vs Purdue (Dec 28, 2018)
Long Punt.....	60	Arryn Siposs vs Arkansas (Sep 22, 2018)
Punts inside 20.....	2	Arryn Siposs vs Arkansas (Sep 22, 2018)
.....	2	Arryn Siposs vs Southern Miss (Sep 29, 2018)
.....	2	Arryn Siposs at Ole Miss (Oct 20, 2018)
.....	2	Arryn Siposs at Georgia (Nov 10, 2018)
.....	2	Arryn Siposs vs Liberty (Nov 17, 2018)
.....	2	Arryn Siposs at Alabama (Nov 24, 2018)
Long Punt Return.....	48	Ryan Davis vs Arkansas (Sep 22, 2018)
Long Kickoff Return.....	96	N. Igbinoghene vs Arkansas (Sep 22, 2018)
Tackles.....	15	Jeremiah Dinson at Mississippi State (Oct 06, 2018)
Sacks.....	3.5	Nick Coe at Ole Miss (Oct 20, 2018)
Tackles For Loss.....	4.0	Deshawn Davis vs LSU (Sep 15, 2018)
Interceptions.....	2	Daniel Thomas vs Alabama State (Sep 08, 2018)

Opponent Team Superlatives

Rushes.....	57	at Mississippi State (Oct 06, 2018)
Yards Rushing.....	349	at Mississippi State (Oct 06, 2018)
Yards Per Rush.....	6.6	at Georgia (Nov 10, 2018)
TD Rushes.....	2	at Mississippi State (Oct 06, 2018)
.....	2	vs Texas A&M (Nov 3, 2018)
Pass attempts.....	47	at Ole Miss (Oct 20, 2018)
Pass completions.....	30	vs Southern Miss (Sep 29, 2018)
Yards Passing.....	377	at Alabama (Nov 24, 2018)
Yards Per Pass.....	11.4	at Alabama (Nov 24, 2018)
TD Passes.....	6	at Alabama (Nov 24, 2018)
Total Plays.....	86	at Ole Miss (Oct 20, 2018)
Total Offense.....	516	at Georgia (Nov 10, 2018)
Yards Per Play.....	8.5	at Alabama (Nov 24, 2018)
Points.....	52	at Alabama (Nov 24, 2018)
Sacks By.....	4	vs Arkansas (Sep 22, 2018)
First Downs.....	28	vs Texas A&M (Nov 3, 2018)
Penalties.....	12	at Georgia (Nov 10, 2018)
Penalty Yards.....	95	vs Washington (Sep 1, 2018)
Turnovers.....	4	vs Alabama State (Sep 08, 2018)
.....	4	vs Liberty (Nov 17, 2018)
Interceptions By.....	2	vs LSU (Sep 15, 2018)
.....	2	vs Tennessee (Oct 13, 2018)
Punts.....	11	vs Alabama State (Sep 08, 2018)
Punting Avg.....	49.2	vs LSU (Sep 15, 2018)
Long Punt.....	69	vs Alabama State (Sep 08, 2018)
Punts inside 20.....	4	vs Alabama State (Sep 08, 2018)
Long Punt Return.....	13	vs Arkansas (Sep 22, 2018)
.....	13	vs Texas A&M (Nov 3, 2018)

Opponent Individual Superlatives

Rushes.....	28	Nick Fitzgerald, at Mississippi State (Oct 06, 2018)
Yards Rushing.....	195	Nick Fitzgerald, at Mississippi State (Oct 06, 2018)
TD Rushes.....	2	Nick Fitzgerald, at Mississippi State (Oct 06, 2018)
.....	2	T. Williams, vs Texas A&M (Nov 3, 2018)
Long Rush.....	77	D'Andre Swift, at Georgia (Nov 10, 2018)
Pass attempts.....	46	Jordan Ta'amu, at Ole Miss (Oct 20, 2018)
Pass completions.....	30	Jack Abraham, vs Southern Miss (Sep 29, 2018)
Yards Passing.....	328	J. Guarantano, vs Tennessee (Oct 13, 2018)
TD Passes.....	5	Tua Tagovailoa, at Alabama (Nov 24, 2018)
Long Pass.....	71	Joe Burrow, vs LSU (Sep 15, 2018)
Receptions.....	11	Rondale Moore, vs Purdue (Dec 28, 2018)
Yards Receiving.....	155	A.J. Brown, at Ole Miss (Oct 20, 2018)
TD Receptions.....	2	Henry Ruggs III, at Alabama (Nov 24, 2018)
Long Reception.....	71	Derrick Dillon, vs LSU (Sep 15, 2018)
Field Goals.....	3	Henry, Peyton, vs Washington (Sep 1, 2018)
.....	3	Cole Tracy, vs LSU (Sep 15, 2018)
.....	3	J. Christmann, at Mississippi State (Oct 06, 2018)
.....	3	B. Cimaglia, vs Tennessee (Oct 13, 2018)
.....	3	Luke Logan, at Ole Miss (Oct 20, 2018)
Long Field Goal.....	51	P. Shaunfield, vs Southern Miss (Sep 29, 2018)
Punts.....	10	Anthony Craven, vs Alabama State (Sep 08, 2018)
Punting Avg.....	52.8	Z. Von Rosenberg, vs LSU (Sep 15, 2018)
Long Punt.....	69	Anthony Craven, vs Alabama State (Sep 08, 2018)
Punts inside 20.....	4	Anthony Craven, vs Alabama State (Sep 08, 2018)
Long Punt Return.....	13	Deon Stewart, vs Arkansas (Sep 22, 2018)
.....	13	Roshauud Paul, vs Texas A&M (Nov 3, 2018)
Long Kickoff Return.....	41	Mecole Hardman, at Georgia (Nov 10, 2018)
Tackles.....	16	Mohamed Sanogo, at Ole Miss (Oct 20, 2018)
Sacks.....	3.0	Montez Sweat, at Mississippi State (Oct 06, 2018)
Tackles For Loss.....	3.0	Dre Greenlaw, vs Arkansas (Sep 22, 2018)
.....	3.0	Montez Sweat, at Mississippi State (Oct 06, 2018)
.....	3.0	Derrick Barnes, vs Purdue (Dec 28, 2018)
Interceptions.....	1	Grant Delpit, vs LSU (Sep 15, 2018)
.....	1	Greedy Williams, vs LSU (Sep 15, 2018)
.....	1	B. Thompson, vs Tennessee (Oct 13, 2018)
.....	1	J. Kongbo, vs Tennessee (Oct 13, 2018)
.....	1	A. Jennings, at Alabama (Nov 24, 2018)

2018 PLAYS OF 20+ YARDS

Yards	Type	Player(s)	Opponent	Qtr.
96*	KOR	Noah Igbinoghene	Arkansas	3
76*	Pass	Anthony Schwartz from Stidham	Tennessee	2
74*	Pass	Darius Slayton from Stidham	Purdue	2
66	Pass	JaTarvious Whitlow from Stidham	Purdue	1
62	Pass	Seth Williams from Stidham	Ole Miss	3
57	INT	Javaris Davis	Arkansas	2
57*	Pass	Anthony Schwartz from Stidham	Alabama State	1
54	Rush	JaTarvious Whitlow	Ole Miss	3
53	Pass	Darius Slayton from Stidham	Southern Miss	3
52*	Pass	Darius Slayton from Stidham	Alabama	3
52*	Pass	Darius Slayton from Stidham	Purdue	2
48	PR	Ryan Davis	Arkansas	1
47	Pass	Ryan Davis from Stidham	Texas A&M	4
46*	Pass	Seth Williams from Stidham	Southern Miss	1
45*	Pass	Seth Williams from Stidham	Liberty	2
42	Pass	Ryan Davis from Stidham	Mississippi State	3
42	Pass	Anthony Schwartz from Stidham	Arkansas	2
41	Rush	JaTarvious Whitlow	Mississippi State	3
40	FR	Daniel Thomas	Arkansas	1
40	Pass	Seth Williams from Stidham	Purdue	1
39	KOR	Noah Igbinoghene	Ole Miss	1
36	PR	Ryan Davis	Arkansas	4
36	KOR	JaTarvious Whitlow	LSU	3
35	Pass	Darius Slayton from Stidham	Ole Miss	4
34	Pass	Darius Slayton from Stidham	Texas A&M	2
34*	Pass	Darius Slayton from Stidham	Purdue	2
33	Pass	Asa Martin from Stidham	LSU	3
33	Pass	Anthony Schwartz from Stidham	Purdue	3
32	Block	Daniel Thomas	Mississippi State	4
32	PR	Christian Tutt	Alabama State	3
32	PR	Ryan Davis	Washington	1
30	Rush	Shaun Shivers	Georgia	3
30	Pass	Malik Miller from Stidham	Southern Miss	3
30	Run	Malik Willis	Purdue	4
29*	INT	Daniel Thomas	Alabama State	1
28	PR	Christian Tutt	Texas A&M	4
28	Pass	Anthony Schwartz from Stidham	LSU	1
27	KOR	Noah Igbinoghene	Alabama	1
27	Rush	JaTarvious Whitlow	Ole Miss	3
27	Pass	Darius Slayton from Stidham	Ole Miss	1
27	Pass	JaTarvious Whitlow	Ole Miss	2
27	KOR	Noah Igbinoghene	Alabama State	1
26*	INT	Darrell Williams	Liberty	1
26	Pass	Darius Slayton from Stidham	Tennessee	2
26	Pass	John Samuel Shenker from Stidham	Mississippi State	3
26	Rush	Shaun Shivers	Alabama State	4
26	Pass	Ryan Davis from Stidham	Alabama State	2
25	Pass	JaTarvious Whitlow from Stidham	Alabama	1
25*	Rush	Shaun Shivers	Liberty	3
24	Pass	Darius Slayton from Stidham	Mississippi State	4
24	Pass	Nate Craig-Myers from Stidham	Washington	1
23*	Pass	Malik Miller from R. Davis	Alabama	2
23	Pass	Malik Miller from Stidham	Tennessee	1
23*	Rush	Anthony Schwartz	Alabama State	2
23	Pass	Seth Williams from Stidham	Tennessee	3
23	INT	Christian Tutt	Southern Miss	4
23	KR	Noah Igbinoghene	Tennessee	3
22	Pass	Sal Cannella from Stidham	Liberty	2
22	Pass	Ryan Davis from Stidham	Mississippi State	4
22	Pass	Cedric Chambers from Sandberg	Alabama State	4
22	Rush	Matthew Hill	Alabama State	4
22	KOR	JaTarvious Whitlow	Washington	2
22	Rush	JaTarvious Whitlow	Alabama State	2
22	KOR	JaTarvious Whitlow	Washington	1
21	Pass	Darius Slayton from Stidham	Texas A&M	4
21	Pass	Seth Williams from Stidham	Ole Miss	3
21	Pass	Darius Slayton from Stidham	Washington	4
20	Run	Joey Gatewood	Purdue	4
20*	INT	Big Kat Bryant	Purdue	2
20	KOR	Noah Igbinoghene	Alabama	3
20	Rush	Kam Martin	Liberty	2
20	Pass	Anthony Schwartz from Stidham	Georgia	2
20	Pass	Sal Cannella from R. Davis	Texas A&M	1
20	Pass	Darius Slayton from Stidham	LSU	1

* Touchdown scored on play

PLAY BREAKDOWN

BY PLAY

Pass.....	41
Rush.....	12
Kickoff Return.....	9
Punt Return.....	5
Interception Return.....	5
Fumble Return.....	1
Blocked Field Goal Return.....	1

BY GAME

vs. Washington.....	5
Alabama State.....	10
LSU.....	4
Arkansas.....	6
Southern Miss.....	4
at Mississippi State.....	6
Tennessee.....	5
at Ole Miss.....	8
Texas A&M.....	5
at Georgia.....	2
Liberty.....	5
at Alabama.....	5
Purdue.....	9

BY QUARTER

1st.....	20
2nd.....	19
3rd.....	20
4th.....	15

RUSHING

JaTarvious Whitlow.....	4
Shaun Shivers.....	3
Matthew Hill.....	1
Kam Martin.....	1
Anthony Schwartz.....	1
Joey Gatewood.....	1
Malik Willis.....	1

PASSING

Jarrett Stidham.....	36
Ryan Davis.....	2
Cord Sandberg.....	1

RECEIVING

Darius Slayton.....	13
Anthony Schwartz.....	6
Seth Williams.....	6
Ryan Davis.....	4
Malik Miller.....	3
JaTarvious Whitlow.....	3
Sal Cannella.....	2
Cedric Chambers.....	1
Nate Craig-Myers.....	1
Asa Martin.....	1
John Samuel Shenker.....	1

KICKOFF RETURN

Noah Igbinoghene.....	3
JaTarvious Whitlow.....	3

PUNT RETURN

Ryan Davis.....	6
Christian Tutt.....	2

INTERCEPTION RETURN

Big Kat Bryant.....	1
Javaris Davis.....	1
Daniel Thomas.....	1
Christian Tutt.....	1
Darrell Williams.....	1

FUMBLE RETURN

Daniel Thomas.....	1
--------------------	---

BLOCKED FIELD GOAL RETURN

Daniel Thomas.....	1
--------------------	---

LAST TIME...

TEAM

TEAM SCORING

50 Points Scored by Team

By Auburn: Auburn 63, Purdue 14, Dec. 28, 2018 [Music City]
By Opponent: #1 Alabama 52, Auburn 21, Nov. 24, 2018

40 Points Scored by Team

By Auburn: Auburn 63, Purdue 14, Dec. 28, 2018 [Music City]
By Opponent: #1 Alabama 52, Auburn 21, Nov. 24, 2018

30 Points Scored by Team

By Auburn: Auburn 63, Purdue 14, Dec. 28, 2018 [Music City]
By Opponent: #1 Alabama 52, Auburn 21, Nov. 24, 2018

TEAM OFFENSE

35 First Downs

By Auburn: 36 vs. ULM, Oct. 1, 2016
By Opponent: --

30 First Downs

By Auburn: 32 vs. Arkansas St., Sept. 10, 2016
By Opponent: 32 by Ole Miss, Oct. 29, 2016

TEAM RUSHING

500 Yards Rushing

By Auburn: 543 vs. #17 Arkansas, Oct. 22, 2016
By Opponent: --

400 Yards Rushing

By Auburn: 429 vs. Alabama State, Sept. 8, 2018
By Opponent: 411 by LSU, Sept. 19, 2015

300 Yards Rushing

By Auburn: 340 vs. Liberty, Nov. 17, 2018
By Opponent: 303 by #5 Georgia, Nov. 10, 2018

300 Yards Rushing In Consecutive Games

By Auburn: 307 at Ole Miss & 543 vs. #17 Arkansas, Oct. 22 & 29, 2016

70 Rushing Attempts

By Auburn: 74 vs. #5 Missouri [SECCG], Dec. 7, 2013
By Opponent: --

60 Rushing Attempts

By Auburn: 61 vs. Liberty, Nov. 17, 2018
By Opponent: 63 by Mississippi St., Sept. 10, 2011

50 Rushing Attempts

By Auburn: 52 vs. Purdue, Dec. 28, 2018 [Music City]
By Opponent: 57 by Mississippi St., Oct. 6, 2018

7+ Rushing TDs

By Auburn: 7 vs. #17 Arkansas, Oct. 22, 2016
By Opponent: --

6+ Rushing TDs

By Auburn: 6 vs. Alabama St., Sept. 8, 2018
By Opponent: 6 by #22 Texas A&M, Oct. 27, 2012

5+ Rushing TDs

By Auburn: 6 vs. Alabama St., Sept. 8, 2018
By Opponent: 5 by #13 LSU, Sept. 19, 2015

4+ Rushing TDs

By Auburn: 6 vs. Alabama St., Sept. 8, 2018
By Opponent: 4 by Arkansas, Oct. 24, 2015 [4 OT]

TEAM PASSING

450 Yards Passing

By Auburn: 456 at #2 Alabama, Nov. 29, 2014
By Opponent: 500 by Northwestern, Jan. 1, 2010 [Outback]

400 Yards Passing

By Auburn: 456 at #2 Alabama, Nov. 29, 2014
By Opponent: 465 by Ole Miss, Oct. 29, 2016

350 Yards Passing

By Auburn: 378 vs. Purdue, Dec. 28, 2018 [Music City]
By Opponent: 377 by #1 Alabama, Nov. 24, 2018

300 Yards Passing

By Auburn: 378 vs. Purdue, Dec. 28, 2018 [Music City]
By Opponent: 377 by #1 Alabama, Nov. 24, 2018

50+ Passing Attempts

By Auburn: 54 vs. Mississippi St., Nov. 1, 1997
By Opponent: 51 vs. Ole Miss, Oct. 7, 2017

30+ Pass Completions

By Auburn: 32 vs. Mercer, Sept. 16, 2017
By Opponent: 30 by Southern Miss, Sept. 29, 2018

5+ Passing TDs

By Auburn: 5 vs. Purdue, Dec. 28, 2018 [Music City]
By Opponent: 6 by #1 Alabama, Nov. 24, 2018

4+ Passing TDs

By Auburn: 5 vs. Purdue, Dec. 28, 2018 [Music City]
By Opponent: 6 by #1 Alabama, Nov. 24, 2018

3+ Passing TDs

By Auburn: 5 vs. Purdue, Dec. 28, 2018 [Music City]
By Opponent: 6 by #1 Alabama, Nov. 24, 2018

TOTAL OFFENSE

700+ Yards

By Auburn: 706 vs. Arkansas St., Sept. 10, 2016
By Opponent: --

600+ Yards

By Auburn: 629 at Arkansas, Oct. 21, 2017
By Opponent: 602 by Texas A&M, Oct. 19, 2013

500+ Yards

By Auburn: 586 vs. Purdue, Dec. 28, 2018 [Music City]
By Opponent: 500 by #1 Alabama, Nov. 24, 2018

Ran 90+ Plays

By Auburn: 90 at #2 Alabama, Nov. 29, 2014
By Opponent: 90 by Ole Miss, Oct. 29, 2016

Ran 80+ Plays

By Auburn: 82 vs. Liberty, Nov. 17, 2018
By Opponent: 86 by Ole Miss, Oct. 20, 2018

TOTAL DEFENSE

Shutout

By Auburn: 53-0 vs. Liberty, Nov. 17, 2018
By Opponent: 49-0 at #2 Alabama, Nov. 24, 2012

Did not allow an offensive touchdown

By Auburn: 53-0 vs. Liberty, Nov. 17, 2018
By Opponent: 23-9 at Mississippi St., Oct. 6, 2018

Held Opponent to 300 Yards Total Offense

By Auburn: 263 vs. Purdue, Dec. 28, 2018 [Music City]
By Opponent: 283 by #1 Alabama, Nov. 24, 2018

Held Opponent to 200 Yards Total Offense

By Auburn: 134 vs. Liberty, Nov. 17, 2018
By Opponent: 150 by #3 Clemson, Sept. 9, 2017

Held Opponent to 100 Yards Rushing

By Auburn: 79 vs. Purdue, Dec. 28, 2018 [Music City]
By Opponent: 19 by #25 Texas A&M, Nov. 3, 2018

Held Opponent to 50 Yards Rushing

By Auburn: 45 vs. Southern Miss, Sept. 29, 2018
By Opponent: 19 by #25 Texas A&M, Nov. 3, 2018

Held Opponent to 100 Yards Passing

By Auburn: 79 vs. Liberty, Nov. 17, 2018
By Opponent: 79 by Clemson, Sept. 9, 2017

Held Opponent to 10 or Fewer First Downs

By Auburn: 7 vs. Liberty, Nov. 17, 2018
By Opponent: 7 by #1 Alabama, Nov. 26, 2016

Recorded 10+ Sacks

By Auburn: 11 vs. #8 Alabama, Nov. 19, 2005
By Opponent: 11 by Clemson, Sept. 9, 2017

3+ Interceptions

By Auburn: 3 vs. Alabama St., Sept. 8, 2018
By Opponent: 3 by Memphis, Dec. 30, 2015 [Birmingham]

Scored a Safety

By Auburn: vs. Liberty (Jordyn Peters), Nov. 17, 2018
By Opponent: by Alabama St. (Ricky Haley), Sept. 8, 2018

LAST TIME...

MISC.**Did Not Commit a Turnover**

By Auburn: vs. Purdue, Dec. 28, 2018 [Music City]
By Opponent: by #1 Alabama, Nov. 24, 2018

Scored on Offense, Defense & Special Teams

By Auburn: vs. Liberty, Nov. 17, 2018 (5 offense [2 pass, 3 rush], 1 defense [interception return], 2 special teams [INT return, blocked punt for safety])

Scored a 2-Point Conversion

By Auburn: at Arkansas [Melvin Ray pass from Sean White], Oct. 24, 2015
By Opponent: by #6 Georgia [Terry Godwin pass from Jake Fromm], Dec. 2, 2017 [SECCG]

INDIVIDUAL - OFFENSE

RUSHING

200 Yards Rushing

By Auburn: 204 by Kerryon Johnson vs. Ole Miss, Oct. 7, 2017
By Opponent: 271 by Derrick Henry of #2 Alabama, Nov. 28, 2015

150 Yards Rushing

By Auburn: 170 by Ja'Tarvious Whitlow at Ole Miss, Oct. 20, 2018
By Opponent: 186 by D'Andre Swift of #5 Georgia, Nov. 10, 2018

100 Yards Rushing

By Auburn: 116 by Kam Martin vs. Liberty, Nov. 17, 2018
By Opponent: 186 by D'Andre Swift of #5 Georgia, Nov. 10, 2018

100 Yards Rushing in the First Half

By Auburn: 112 (15 att.) by Kam Martin vs. Liberty, Nov. 17, 2018

100 Yards Rushing in the First Quarter

By Auburn: 141 (6 att.) by Tre Mason vs. Alabama A&M, Nov. 17, 2012

100 Yards Rushing In Consecutive Games

By Auburn: by Ja'Tarvious Whitlow vs. Alabama St. (122) and #12 LSU (104), 2018

100 Yards Rushing In Three Consecutive Games

By Auburn: by Kerryon Johnson at Texas A&M (145), vs. #1 Georgia (167), vs. ULM (137), vs. #1 Alabama (104), 2017

2 Players with 100 Yards Rushing

By Auburn: 122 by Ja'Tarvious Whitlow & 117 by Shaun Shivers vs. Alabama St., Sept. 8, 2018
By Opponent: 195 by Nick Fitzgerald & 126 by Kylin Hill of Mississippi St., Oct. 6, 2018

4+ TDS

By Auburn: 5 by Kerryon Johnson at Missouri, Sept. 23, 2017
By Opponent: --

3+ TDS

By Auburn: 3 by Kamryn Pettway at Arkansas, Oct. 21, 2017
By Opponent: 3 by Leonard Fournette of LSU, Sept. 19, 2015

2+ TDS

By Auburn: 2 by Ja'Tarvious Whitlow vs. Purdue, Dec. 28, 2018 [Music City]
By Opponent: 2 by Trayveon Williams of #25 Texas A&M, Nov. 3, 2018

Had an 80-Yard Run

By Auburn: 82 by John Franklin III vs. ULM, Oct. 1, 2016
By Opponent: 89 by Trayveon Williams of #17 Texas A&M, Sept. 17, 2016

Had a 70-Yard Run

By Auburn: 78 by Eli Stove vs. #17 Arkansas, Oct. 22, 2016
By Opponent: 77 by D'Andre Swift of #5 Georgia, Nov. 10, 2018

Had a 60-Yard Run

By Auburn: 62 by Malik Willis vs. ULM, Nov. 18, 2017
By Opponent: 77 by D'Andre Swift of #5 Georgia, Nov. 10, 2018

RECEIVING

200 Yards Receiving

By Auburn: 206 by Sammie Coates at #2 Alabama, Nov. 29, 2014
By Opponent: 224 by Amari Cooper of #2 Alabama, Nov. 29, 2014

150 Yards Receiving

By Auburn: 160 by Darius Slayton vs. Purdue, Dec. 28, 2018 [Music City]
By Opponent: 155 by A.J. Brown of Ole Miss, Oct. 20, 2018

100 Yards Receiving

By Auburn: 160 by Darius Slayton vs. Purdue, Dec. 28, 2018 [Music City]
By Opponent: 155 by A.J. Brown of Ole Miss, Oct. 20, 2018

100 Yards Receiving In Consecutive Games

By Auburn: by Sammie Coates at #7 Texas A&M (104) & vs. Florida Atlantic (113) & at Arkansas (102), 2013

100 Yards Receiving In Three Consecutive Games

By Auburn: by Sammie Coates at #7 Texas A&M (104) & vs. Florida Atlantic (113) & at Arkansas (102), 2013

2 Players with 100 Yards Receiving

By Auburn: 206 by Sammie Coates & 121 by D'haquille Williams at #2 Alabama, Nov. 29, 2014
By Opponent: 161 by Callen Hightower & 118 by Trent Cowan of Idaho, Nov. 21, 2015

4+ TDs

By Auburn: 4 by Alexander Wright vs. Pacific, Sept. 9, 1989
By Opponent: 4 by Mike Evans of #7 Texas A&M, Oct. 19, 2013

3+ TDs

By Auburn: 3 by Darius Slayton vs. Purdue, Dec. 28, 2018 [Music City]
By Opponent: 3 by Amari Cooper of #2 Alabama, Nov. 29, 2014

2+ TDs

By Auburn: 3 by Darius Slayton vs. Purdue, Dec. 28, 2018 [Music City]
By Opponent: 2 by Henry Ruggs III of #1 Alabama, Nov. 24, 2018

Caught a TD in Consecutive Games

By Auburn: by Darius Slayton at Alabama (1), vs. Purdue (3) [Music City], 2018

Caught a TD in 3 Consecutive Games

By Auburn: by Darius Slayton at Arkansas (1), at Texas A&M (1), vs. #1 Georgia (1), vs. ULM (1), 2017

Caught 15 Passes in a Game

By Auburn: 17 by Willie Gosha at Arkansas, Oct. 28, 1995
By Opponent: --

Caught 10 Passes in a Game

By Auburn: 13 by Ryan Davis vs. #5 Georgia, Nov. 10, 2018
By Opponent: 11 by Rondale Moore of Purdue, Dec. 28, 2018 [Music City]

Caught 7+ Passes in a Game

By Auburn: 13 by Ryan Davis vs. #5 Georgia, Nov. 10, 2018
By Opponent: 11 by Rondale Moore of Purdue, Dec. 28, 2018 [Music City]

PASSING

400 Yards Passing

By Auburn: 456 by Nick Marshall at #2 Alabama, Nov. 29, 2014
By Opponent: 465 by Chad Kelly of Ole Miss, Oct. 29, 2016

300 Yards Receiving

By Auburn: 373 by Jarrett Stidham vs. Purdue, Dec. 28, 2018 [Music City]
By Opponent: 324 by Tua Tagovailoa of #1 Alabama, Nov. 24, 2018

50+ Pass Attempts

By Auburn: 54 by Dameyune Craig vs. Mississippi State, Nov. 1, 1997
By Opponent: 51 by Shea Patterson of Ole Miss, Oct. 7, 2017

40+ Pass Attempts

By Auburn: 45 by Jarrett Stidham vs. Tennessee, Oct. 13, 2018
By Opponent: 46 by Jordan Ta'amu of Ole Miss, Oct. 20, 2018

30+ Pass Completions

By Auburn: 32 by Jarrett Stidham vs. Mercer, Sept. 16, 2017
By Opponent: 30 by Jack Abraham of Southern Miss, Sept. 29, 2018

5+ TDs

By Auburn: 5 by Jarrett Stidham vs. Purdue, Dec. 28, 2018 [Music City]
By Opponent: 5 by Tua Tagovailoa of #1 Alabama, Nov. 24, 2018

4+ TDs

By Auburn: 5 by Jarrett Stidham vs. Purdue, Dec. 28, 2018 [Music City]
By Opponent: 5 by Tua Tagovailoa of #1 Alabama, Nov. 24, 2018

3+ TDs

By Auburn: 5 by Jarrett Stidham vs. Purdue, Dec. 28, 2018 [Music City]
By Opponent: 5 by Tua Tagovailoa of #1 Alabama, Nov. 24, 2018

Threw 3+ TDs in Consecutive Games

By Auburn: by Lorán Carter vs. #9 Miami (3), at #20 Florida (3), vs. #5 Tennessee (3), 1968

LAST TIME...

Completed an 80-Yard Pass

By Auburn: 88 by Nick Marshall to Sammie Coates at Arkansas, Nov. 2, 2013
By Opponent: 99 by AJ McCarron to Amari Cooper of #1 Alabama, Nov. 30, 2013

Completed a 70-Yard Pass

By Auburn: 74 by Jarrett Stidham to Darius Slayton vs. Purdue, Dec. 28, 2018 [Music City]
By Opponent: 71 by Joe Burrow to Derrick Dillon of #12 LSU, Sept. 15, 2018

Completed a 60-Yard Pass

By Auburn: 74 by Jarrett Stidham to Darius Slayton; 66 by Jarrett Stidham to Ja'Tarvious Whitlow, vs. Purdue, Dec. 28, 2018 [Music City]
By Opponent: 71 by Joe Burrow to Derrick Dillon of #12 LSU, Sept. 15, 2018

INDIVIDUAL - DEFENSE

TACKLES

Had 15+ Tackles in a Game

By Auburn: 15 by Jeremiah Dinson at Mississippi St., Oct. 6, 2018
By Opponent: 16 Mohamed Sanogo of Ole Miss, Oct. 20, 2018

Had 10+ Tackles in a Game

By Auburn: 10 by Deshaun Davis at #5 Georgia, Nov. 10, 2018
By Opponent: 11 by Markus Bailey; 10 by Derrick Barnes of Purdue, Dec. 28, 2018 [Music City]

Had 3.0+ TFL in a Game

By Auburn: 3.0 by Nick Coe at Ole Miss, Oct. 20, 2018
By Opponent: 3.0 by Derrick Barnes of Purdue, Dec. 28, 2018 [Music City]

Had 3.0+ Sacks in a Game

By Auburn: 3.0 by Nick Coe at Ole Miss, Oct. 20, 2018
By Opponent: 3.0 by Montez Sweat of Mississippi St., Oct. 6, 2018

INTERCEPTIONS

Intercepted 3+ Passes in a Game

By Auburn: 3 by Junior Rosegreen at #10 Tennessee, Oct. 2, 2004
By Opponent:

Intercepted 2+ Passes in a Game

By Auburn: 2 by Daniel Thomas vs. Alabama St., Sept. 8, 2018
By Opponent:

Intercepted a Pass in Consecutive Games

By Auburn: by Jeremiah Dinson vs. Southern Miss (Sept. 29) & at Mississippi St. (Oct. 6), 2018

Returned an INT for a TD

By Auburn: by Big Kat Bryant vs. Purdue [20 yards], Dec. 28, 2018 [Music City]
By Opponent: by Chequan Burkett of #10 UCF [45 yards], Jan. 1, 2018 [Peach]

FUMBLE RECOVERIES / FORCED FUMBLES

Recovered 2+ Fumbles in a Game

By Auburn: 2 by Montravius Adams at Mississippi State, Oct. 8, 2016

Forced 2+ Fumbles in a Game

By Auburn: 2 by Jeff Holland at Arkansas, Oct. 21, 2017

Forced & Recovered a Fumble in a Game

By Auburn: by Jeff Holland at Arkansas, Oct. 21, 2017

Returned a Fumble for a TD

By Auburn: by Montravius Adams at Mississippi St. [13 yards], Oct. 8, 2016
By Opponent: by Alontae Taylor of Tennessee [8 yards], Oct. 13, 2018

SPECIAL TEAMS

KICKING

Kicked 6+ Field Goals in a Game

By Auburn: 6 by Daniel Carlson vs. #17 LSU, Sept. 24, 2016
By Opponent:

Kicked 5+ Field Goals in a Game

By Auburn: 6 by Daniel Carlson vs. #17 LSU, Sept. 24, 2016
By Opponent: 5 by Daniel LaCamera of #17 Texas A&M, Sept. 17, 2016

Kicked 4+ Field Goals in a Game

By Auburn: 4 by Daniel Carlson vs. #1 Georgia, Nov. 11, 2017
By Opponent: 5 by Daniel LaCamera of #17 Texas A&M, Sept. 17, 2016

Kicked a 50-Yard Field Goal

By Auburn: 53 by Anders Carlson vs. Liberty, Nov. 17, 2018
By Opponent: 51 by Parker Shaunfield of Southern Miss, Sept. 29, 2018

Kicked 2+ 50-Yard Field Goals in a Game

By Auburn: Daniel Carlson (52, 54) at Missouri, Sept. 23, 2017

Kicked a 50-Yard Field Goal in Consecutive Games

By Auburn: Daniel Carlson vs. Wisconsin (51) [Outback] and vs. Louisville (56), 2015

PUNTING

Had a 70-Yard Punt

By Auburn: 70 by Aiden Marshall at Texas A&M, Nov. 4, 2017
By Opponent: 70 by JK Scott of #2 Alabama, Nov. 29, 2014

Had a 60-Yard Punt

By Auburn: 60 by Aaron Siposs vs. Arkansas, Sept. 22, 2018
By Opponent: 64 by Joe Doyle of Tennessee, Oct. 13, 2018

Had 4+ Punts Inside the 20 in a Game

By Auburn: 4 by Kevin Phillips at Georgia, Nov. 12, 2016
By Opponent: 4 by Anthony Craven of Alabama St., Sept. 8, 2018

BLOCKS

Blocked a Field Goal

By Auburn: by Marlon Davidson at Ole Miss, Oct. 20, 2018
By Opponent: by Demarrio Smith of Southern Miss, Sept. 29, 2018

Blocked 2 Field Goals

By Auburn: 2 by Alton Moore at #19 Georgia, Nov. 10, 2001

Blocked a Field Goal in Consecutive Games

By Auburn: by Marlon Davidson at Mississippi St. & vs. Tennessee, Oct. 6 & 13, 2018

Blocked a Field Goal in 3 Consecutive Games

By Auburn: by Marlon Davidson at Mississippi St., vs. Tennessee, at Ole Miss, Oct. 6, 13 & 20, 2018

Blocked a Punt

By Auburn: 1 by Smoke Monday at #1 Alabama, Nov. 24, 2018
By Opponent: 1 by P. Hanrahan of Mississippi St., Sept. 12, 2009

Blocked 2+ Punts

By Auburn: 2 by Justin Fetsko vs. ULM, Nov. 1, 2003

Blocked a PAT

By Auburn: 1 by Montravius Adams at Ole Miss, Oct. 29, 2016
By Opponent: 1 by Daniel McCullers of Tennessee, Nov. 9, 2013

Blocked 2+ PATs

By Auburn: 2 by Charles Dorsey vs. LSU Sept. 19, 1998

RETURNS

Returned a Kickoff for a TD

By Auburn: by Noah Igbinoghene vs. Arkansas [96 yards], Sept. 22, 2018
By Opponent: by De'Vion Warren of Arkansas [100 yards], Oct. 21, 2017

Returned a Punt for a TD

By Auburn: by Quan Bray vs. La. Tech [76 yards], Sept. 27, 2014
By Opponent: by DJ Chark of LSU [75 yards], Oct. 13, 2017

AUBURN OFFENSIVE CAREER BESTS

80 • SAL CANNELLA

Receptions.....3 Southern Miss 9/29/18
 Rec. Yards.....22 Liberty 11/17/18
 Rec. Long.....22 Liberty 11/17/18
 Rec. TD.....1 3x (last: Liberty) 11/17/18
 Career Rec. TD...3

13 • JOEY GATEWOOD

Completions.....
 Pass Attempts....1 Purdue 12/28/18
 Pass Long.....
 Pass Yards.....
 Pass Yards (quarter)
 Pass TD.....
 Interceptions.....
 Rush Attempts...3 Purdue 12/28/18
 Rush Yards.....28 Purdue 12/28/18
 Rush Long.....20 Purdue 12/28/18
 Rush TD.....
 Rush TDs.....
 Pass TDs.....
 150-Yd Pass.....
 Career TDs.....

33 • WILL HASTINGS

Receptions.....6 UCF [Peach] 1/1/18
 Rec. Yards.....117 UCF [Peach] 1/1/18
 Rec. Long.....49 at LSU 10/14/17
 Rec. TDs.....1 5x (last: UCF [Peach]) 1/1/18
 Career Rec. TD...5

19 • MATTHEW HILL

Rush Attempts...1 2x (last: Purdue) 12/28/18
 Rush Yards.....22 Alabama St. 9/8/18
 Rush Long.....22 Alabama St. 9/8/18
 Rush TD.....

11 • SHEDRICK JACKSON

Receptions.....1 2x (last: Liberty) 11/17/18
 Rec. Yards.....9 at Georgia 11/10/18
 Rec. Long.....9 at Georgia 11/10/18

29 • HAROLD JOINER

Rush Attempts...3 Alabama St. 9/8/18
 Rush Yards.....9 Alabama St. 9/8/18
 Rush Long.....5 Alabama St. 9/8/18
 Rush TD.....1 Alabama St. 9/8/18
 Career Rush TD .1

9 • KAM MARTIN

Rush Attempts 24 Southern Miss 9/29/18
 Rush Yards.....176 Alabama A&M 11/19/16
 Rush Long.....61 Georgia Southern 9/2/17
 Rush TD.....2 Alabama A&M 11/19/16
 Receptions.....5 vs. Washington 9/1/18
 Rec. Yards.....42 at Mississippi St. 10/8/16
 Rec. Long.....42 at Mississippi St. 10/8/16
 Rec. TD.....1 ULM 11/18/17
 Kick Ret.....1 2x (last: at Clemson) 9/9/17
 Kick Ret Yds....19 at Clemson 9/9/17
 Kick Ret Lg.....19 at Clemson 9/9/17
 Career Rush TD 6
 Career Rec. TD...1
 Career TDs.....7
 100-yd Gm.....3

17 • MARQUIS McCLAIN

Receptions.....1 2x (last: UCF [Peach]) 1/1/18
 Rec. Yards.....37 Georgia 11/11/17
 Rec. Long.....37 Georgia 11/11/17

32 • MALIK MILLER

Rush Attempts...9 2x (last: at Missouri) 9/23/17
 Rush Yards.....45 ULM 10/1/16
 Rush Long.....17 Tennessee 10/13/18
 Rush TD.....2 at Ole Miss 10/20/18
 Receptions.....6 Tennessee 10/13/18
 Rec. Yards.....57 Tennessee 10/13/18
 Rec. Long.....30 Southern Miss 9/29/18
 Rec TD.....1 at Alabama 11/24/18
 Career Rush TD 5
 Career Rec. TD...1
 Carrer TD.....6

35 • JAMES OWENS MOSS

Rush Attempts...1 Liberty 11/17/18
 Rush Yards.....5 Liberty 11/17/18
 Rush Long.....5 Liberty 11/17/18

24 • CORD SANDBERG

Completions.....1 Alabama St. 9/8/18
 Pass Attempts...1 Alabama St. 9/8/18
 Pass Yards.....22 Alabama St. 9/8/18
 Pass Long.....22 Alabama St. 9/8/18
 Rush Attempts...3 Alabama St. 9/8/18
 Rush Yards.....35 Alabama St. 9/8/18
 Rush Long.....15 Alabama St. 9/8/18

5 • ANTHONY SCHWARTZ

Receptions.....3 4x (last: Purdue) 12/28/18
 Rec. Yards.....83 Tennessee 10/13/18
 Rec. Long.....76 Tennessee 10/13/18
 Rec. TD.....1 2x (last: Tennessee) 10/13/18
 Rush Attempts...4 2x (last: Purdue) 12/28/18
 Rush Yards.....50 Alabama St. 9/8/18
 Rush Long.....23 Alabama St. 9/8/18
 Rush TD.....1 5x (last: Purdue) 12/28/18
 Career Rush TD 5
 Career Rec. TD..2
 Career TDs.....7

47 • JOHN SAMUEL SHENKER

Receptions.....1 3x (last: at Georgia) 11/10/18
 Rec. Yards.....26 at Miss. St. 10/6/18
 Rec. Long.....26 at Miss. St. 10/6/18
 Rec. TD.....1 at Georgia 11/10/18
 Career Rec. TD...1

25 • SHAUN SHIVERS

Rush Attempts...13 Alabama St. 9/8/18
 Rush Yards.....117 Alabama St. 9/8/18
 Rush Long.....30 at Georgia 11/10/18
 Rush TD.....1 3x (last: Liberty) 11/17/18
 Receptions.....1 2x (last: Tennessee) 10/13/18
 Rec. Yards.....-2 Tennessee 10/13/18
 Rec. Long.....-2 Tennessee 10/13/18
 KO Returns.....1 Tennessee 10/13/18
 KOR Yards.....7 Tennessee 10/13/18
 KOR Long.....7 Tennessee 10/13/18
 Career Rush TD 3
 100-yd Gm.....1

12 • ELI STOVE

Rush Attempts...4 Georgia 11/11/17
 Rush Yards.....94 Arkansas 10/22/16
 Rush Long.....78 Arkansas 10/22/16
 Rush TD.....1 3x (last: UCF [Peach]) 1/1/18
 Receptions.....5 at Ole Miss 10/29/16
 Rec. Yards.....87 at Alabama 11/26/16
 Rec. Long.....57 Mississippi St. 9/30/17
 AP Yards.....106 Arkansas 10/22/16
 Career Rush TD 3
 Career Rec. TD....
 Career TDs.....3

28 • JATARVIOUS WHITLOW

Rush Attempts 22 LSU 9/15/18
 Rush Yards.....170 at Ole Miss 10/20/18
 Rush Long.....54 at Ole Miss 10/20/18
 Rush TD.....2 2x (last: Purdue) 12/28/18
 Receptions.....4 at Ole Miss 10/20/18
 Rec. Yards.....66 Purdue 12/28/18
 Rec. Long.....66 Purdue 12/28/18
 Rec. TD.....1 2x (last: Purdue) 12/28/18
 Kick Ret.....2 vs. Washington 9/1/18
 Kick Ret Yds....44 vs. Washington 9/1/18
 Kick Ret Lg.....36 LSU 9/15/18
 Pass Comp.....1 at Georgia 11/10/18
 Pass Yards.....9 at Georgia 11/10/18
 Pass Long.....9 at Georgia 11/10/18
 Pass TD.....1 at Georgia 11/10/18
 Career Rush TD 6
 Career Rec. TD..2
 Career Pass TD .1
 100-yd Gm.....3

18 • SETH WILLIAMS

Receptions.....5 2x (last: Liberty) 11/17/18
 Rec. Yards.....109 Liberty 11/17/18
 Rec. Long.....62 Ole Miss 10/20/18
 Rec. TD.....2 Texas A&M 11/3/18
 Career Rec. TD..5

SPECIALISTS

26 • ANDERS CARLSON

FG Attempts.....5 vs. Washington 9/1/18
 FGs Made.....3 3x (last: Liberty) 11/17/18
 Career Long.....53 2x (last: Liberty) 11/17/18
 Career 50+ FGs 2
 FG Blocked.....1 Southern Miss 9/29/18
 Touchbacks.....6 2x (last: Arkansas) 9/22/18

90 • ARRYN SIPOSS

Punts.....8 2x (last: Texas A&M) 11/3/18
 Punt Avg.....49.0 Purdue 12/28/18
 Long Punt.....60 Arkansas 9/22/18
 Inside 20.....2 6x (last: at Alabama) 11/24/18

AUBURN DEFENSIVE CAREER BESTS

10 • DEVAN BARRETT

Tackles 1 3x (last: Liberty) 11/17/18
 Career Tackles ... 3
 Rush Attempts .. 5 Georgia Southern 9/2/17
 Rush Yards 26 Georgia Southern 9/2/17
 Rush Long 14 ULM 11/18/17
 Receptions 3 Mercer 9/16/17
 Rec. Yards 17 Mercer 9/16/17
 Ret. Long 9 Mercer 9/16/17
 Rec. TD 1 at Arkansas 10/21/17
 Career Rec. TD... 1

33 • K.J. BRITT

Tackles 5 Alabama St. 9/8/18
 TFL 1.5 Alabama St. 9/8/18
 PBU 1 Alabama St. 9/8/18
 Career Tackles .. 27
 Career TFL 2.0
 Career PBU 1
 Leading Tackler.. 1 Last: Alabama St. 9/8/18

5 • DERRICK BROWN

Tackles 9 LSU 9/15/18
 Sacks 1.0 7x (last: Purdue) 12/28/18
 TFL 2.5 Texas A&M 11/3/18
 FF 1 3x (last: Texas A&M) 11/3/18
 FR 1 2x (last: Liberty) 11/17/18
 PBU 1 4x (last: Liberty) 11/17/18
 Career Tackles 115
 Career Sacks .. 9.0
 Career TFL 21.0
 Career PBU 4
 Career FF 3
 Leading Tackler.. 1 Last: at Texas A&M 11/4/17

1 • BIG KAT BRYANT

Tackles 3 Tennessee 10/13/18
 TFL 1.0 5x (last: Liberty) 11/17/18
 Sacks 1.0 5x (last: Liberty) 11/17/18
 FF 1 2x (last: Liberty) 11/17/18
 PBU 1 3x (last: Purdue) 12/28/18
 INT 1 Purdue 12/28/18
 Career Tackles .. 23
 Career TFL 6.5
 Career Sacks .. 5.5
 Career FF 2
 Career PBU 2
 Career INT 1

91 • NICK COE

Tackles 6 2x (last: at Arkansas) 10/21/17
 TFL 3.5 at Ole Miss 10/20/18
 Sacks 3.5 at Ole Miss 10/20/18
 FF 1 2x (last: Texas A&M) 11/3/18
 PBU 1 ULM 11/18/17
 Career Tackles 56
 Career Sacks .. 10.0
 Career TFL 17.0
 Career FF 2
 Career PBU 1
 Leading Tackler.. 1 Last: at Arkansas 10/21/17

3 • MARLON DAVIDSON

Tackles 10 at Miss. St. 10/6/18
 TFL 2.0 Georgia Southern 9/2/17
 Sacks 2.0 Georgia Southern 9/2/17
 FF 1 2x (last: at Clemson) 9/9/17
 FR 1 3x (last: Texas A&M) 11/3/18
 PBU 2 Arkansas 10/22/16
 Career Tackles 127
 Career Sacks .. 9.5
 Career TFL 17.0
 Career FF 2
 Career FR 3
 Career PBU 8

13 • JAVARIS DAVIS

Tackles 8 Tennessee 10/13/18
 TFL 3.0 at Alabama 11/26/16
 Sacks 1.0 2x (last: Purdue) 12/28/18
 PBU 2 6x (last: at Ole Miss) 10/20/18
 INT 1 6x (last: Purdue) 12/28/18
 FF 1 ULM 11/18/17
 Career Tackles 107
 Career TFL 10.0
 Career Sacks .. 2.0
 Career INT 6
 Career PBU 22
 Career FF 1

20 • JEREMIAH DINSON

Tackles 15 at Miss. St. 10/8/18
 Sacks 1.0 2x (last: vs. Washington) 9/1/18
 TFL 1.5 vs. Washington 9/1/18
 FF 1 Texas A&M 11/3/18
 FR 1 at Clemson 9/9/17
 PBU 1 7x (last: Texas A&M) 11/3/18
 INT 1 2x (last: at Miss. St.) 10/8/18
 Career Tackles 126
 Career Sacks .. 2.0
 Career TFL 6.5
 Career FF 1
 Career FR 1
 Career PBU 7
 Career INT 2
 Leading Tackler.. 3 Last: Arkansas 9/22/18

46 • DEVIN GUICE

Tackles 2 Liberty 11/17/18
 TFL 1.0 Purdue 12/28/18
 Career Tackles ... 4
 Career TFL 1.0

30 • MICHAEL HARRIS

Tackles 1 2x (last: Liberty) 11/17/18
 Career Tackles ... 2

4 • NOAH IGBINOGENE

Tackles 7 at Alabama 11/24/18
 TFL 1.5 at Miss. St. 10/6/18
 PBU 3 Liberty 11/17/18
 FF 1 Arkansas 9/22/18
 INT 1 Texas A&M 11/3/18
 Career Tackles 50
 Career TFL 1.5
 Career PBU 11
 Career FF 1
 Career INT 1
 Receptions 3 Mercer 9/16/17
 Rec. Yards 24 Mercer 9/16/17
 Rec. Long 14 Mercer 9/16/17
 Rush Attempts ... 1 Georgia Southern 9/2/17
 Rush Yards 11 Georgia Southern 9/2/17
 Rush Long 11 Georgia Southern 9/2/17
 Kick Ret. Yds. ... 6 UCF [Peach] 1/1/18
 Kick Ret Lg 174 UCF [Peach] 1/1/18
 Kick Ret Lg 96 Arkansas [TD] 9/22/18

92 • ALEC JACKSON

Tackles 3 Alabama St. 9/8/18
 TFL 1.0 Alabama St. 9/8/18
 Career Tackles ... 4
 Career TFL 1.0

45 • CALEB JOHNSON

Tackles 1 2x (last: Liberty) 11/17/18
 Career Tackles ... 2

21 • TRAVON LEONARD

Tackles 2 Ole Miss 10/7/17
 PBU 1 Mercer 9/16/17
 Career Tackles ... 5
 Career PBU 1

36 • JOSH MARSH

Tackles 1 Alabama St. 9/8/18
 FF 1 Alabama St. 9/8/18
 Career Tackles ... 1
 Career FF 1

35 • ZAKOBY McCLAIN

Tackles 3 Liberty 11/17/18
 PBU 1 Liberty 11/17/18
 Career Tackles ... 4

17 • ROGER McCREARY

Tackles 2 Arkansas 9/22/18
 Career Tackles ... 5

8 • COYNIS MILLER

Tackles 1 5x (last: at Alabama) 11/24/18
 TFL 1.0 Texas A&M 11/3/18
 Career Tackles ... 5
 Career TFL 1.0

21 • SMOKE MONDAY

Tackles 4 Southern Miss 9/29/18
 Sacks 1.0 2x (last: Arkansas) 9/22/18
 TFL 1.0 2x (last: Arkansas) 9/22/18
 INT 1 Liberty 11/17/18
 Punt Blks 1 at Alabama 11/24/18
 Career Tackles .. 11
 Career Sacks .. 2.0
 Career TFL 2.0
 Career INT 1

55 • T.D. MOULTRY

Tackles 3 3x (last: Texas A&M) 11/3/18
 Sacks 1.0 2x (last: Liberty) 11/17/18
 TFL 1.0 4x (last: Liberty) 11/17/18
 FF 1 Liberty 11/17/18
 Career Tackles 26
 Career TFL 5.0
 Career Sacks ... 3.0
 Career FF 1

44 • DAQUAN NEWKIRK

Tackles 2 2x (last: at Ole Miss) 10/20/18
 Career Tackles ... 7

15 • JORDYN PETERS

Tackles 8 UCF [Peach] 1/1/18
 Sacks 1.0 2x (last: Alabama St.) 9/8/18
 TFL 2.5 Southern Miss 9/29/18
 FF 1 at Missouri 9/23/17
 FR 1 Southern Miss 9/29/18
 PBU 1 3x (last: Arkansas) 9/22/18
 Punt Blks 1 3x (last: Liberty) 11/17/18
 Punt Ret. 12
 Punt Ret. Yds. ... 1
 Punt Ret. Long
 Career Tackles 48
 Career Sacks ... 2.0
 Career TFL 5.0
 Career FF 1
 Career FR 1
 Career PBU 3
 Leading Tackler.. 1 Last: UCF [Peach] 1/1/18

9 • JAMIEN SHERWOOD

Tackles 4 Alabama St. 9/8/18
 TFL 1.0 at Ole Miss 10/20/18
 Sacks 1.0 at Ole Miss 10/20/18
 INT 1 Alabama St. 9/8/18
 PBU 2 Alabama St. 9/8/18
 Career Tackles 23
 Career TFL 1.5
 Career Sacks ... 1.5
 Career INT 1
 Career PBU 4

24 • DANIEL THOMAS

Tackles 12 Texas A&M 11/3/18
 TFL 1.5 Alabama A&M 11/19/16
 PBU 2 3x (last: Alabama St.) 9/8/18
 Interceptions ... 2 2x (last: Alabama St.) 9/8/18
 FF 1 2x (last: at Georgia) 11/10/18
 FR 1 2x (last: Arkansas) 9/22/18
 Career Tackles 126
 Career INT 5
 Career FF 2
 Career FR 2
 Career PBU 12
 Career TFL 3.5
 Leading Tackler.. 4 Last: Texas A&M 11/3/18

94 • TYRONE TRUESDELL

Tackles 3 Alabama St. 9/8/18
 TFL 1.0 at Missouri 9/23/17
 FR 1 at Missouri 9/23/17
 PBU 1 Purdue 12/28/18
 Career Tackles 14
 Career TFL 1.5
 Career PBU 1

6 • CHRISTIAN TUTT

Tackles 6 at Georgia 11/10/18
 TFL 1.0 Texas A&M 11/3/18
 Sacks 1.0 Texas A&M 11/3/18
 Interceptions ... 1 Southern Miss 9/29/18
 Punt Ret. 1 2x (last: Texas A&M) 11/3/18
 Punt Ret. Yds. ... 32 Alabama St. 9/8/18
 Punt Reg. Lg. ... 32 Alabama St. 9/8/18
 Career Tackles 25
 Career TFL 1.0
 Career Sacks ... 1.0
 Career INT 1

97 • GARY WALKER

Tackles 1 4x (last: Liberty) 11/17/18
 TFL 1.0 ULM 10/1/16
 Safety 1 ULM 10/1/16
 FR 1 Liberty 11/17/18
 Career Tackles ... 4
 Career TFL 1.0

31 • CHANDLER WOOTEN

Tackles 4 Ole Miss 10/7/17
 Career Tackles .. 18


AUBURN COACHING STAFF ROSTER



Gus Malzahn
Head Coach



Rodney Garner
Associate Head Coach/
Defensive Line



Kenny Dillingham
Offensive Coordinator/QBs
PRESS BOX



Kevin Steele
Defensive Coordinator



Kodi Burns
Co-Offensive Coord./
Passing Game Coord./
Wide Receivers



J.B. Grimes
Offensive Line



Wesley McGriff
Defensive Backs



Larry Porter
Tight Ends & H-Backs/
Special Teams Coordinator



Carnell Williams
Running Backs



Travis Williams
Co-Defensive Coord./
Linebackers



Marcus Woodson
Defensive Backs
PRESS BOX