

2022 AUBURN BASEBALI

AUBURN ATHLETICS COMMUNICATIONS: 392 SOUTH DONAHUE DRIVE || AUBURN, AL 36849 || AUBURNTIGERS.COM || @AUBURN_BASEBALL

	oo CCU	EDIUE	
20	22 SCH	EDULE	
Day		Opponent	Time/Result
Fri Sat	Feb. 18	vs. Oklahoma vs. #12 Texas Tech	L, 0-3
Sun	Feb. 19 Feb. 20	vs. #12 rexas recii vs. Kansas State	W, 2-1 W, 12-1
WED	FEB. 23	TROY	W, 13-1
FRI	FEB. 25	YALE	W, 9-0
SAT	FEB. 26	YALE	W, 4-3
SAT	FEB. 26	YALE	L, 4-5 (10)
TUE	MAR. 1	ALABAMA STATE	W, 13-7
WED	MAR. 2	UAB	W, 16-1
FRI	MAR. 4	RHODE ISLAND	W, 7-2
SAT	MAR. 5	RHODE ISLAND	W, 16-0
SAT	MAR. 5	RHODE ISLAND	W, 12-0
SUN Wed	MAR. 6 Mar. 9	RHODE ISLAND vs. Tennessee Tech	W, 14-1 W, 4-3
FRI	MAR. 11	MIDDLE TENNESSEE	vv, 4-5 L, 8-10
SAT	MAR. 12	MIDDLE TENNESSEE	W, 10-7
SUN	MAR. 13	MIDDLE TENNESSEE	L, 3-4 (8)
THU	MAR. 17	#1 OLE MISS	L, 6-13
FRI	MAR. 18	#1 OLE MISS	W, 19-5
SAT	MAR. 19	#1 OLE MISS	L, 2-15
Tue	Mar. 22	vs. South Alabama	W, 13-12
Fri	Mar. 25	at Texas A&M	W, 6-5 (10)
Sat	Mar. 26	at Texas A&M	L, 4-5 (11)
Sun	Mar. 27	at Texas A&M	W, 13-9
TUE Thu	MAR. 29 Mar. 31	JACKSONVILLE STATE at #12 LSU	L, 2-5 W, 6-5
Fri	Apr. 1	at #12 LSU	vv, 6-5 L, 2-9
Sat	Apr. 2	at #12 LSU	W, 6-4
Tue	Apr. 5	at UAB	W, 6-4
FRI	APR. 8	#12 VANDERBILT	W, 5-1
SAT	APR. 9	#12 VANDERBILT	L, 4-19
SUN	APR. 10	#12 VANDERBILT	W, 8-2
TUE	APR. 12	SAMFORD	W, 4-1
Thu	Apr. 14	at Miss. State	7 pm
Fri	Apr. 15	at Miss. State	6 pm
Sat	Apr. 16	at Miss. State	1 pm 6 PM
TUE WED	APR. 19 APR. 20	ALABAMA STATE KENNESAW STATE	6 PM
FRI	APR. 20	SOUTH CAROLINA	6 PM
SAT	APR. 23	SOUTH CAROLINA	2 PM
SUN	APR. 24	SOUTH CAROLINE	1 PM
Tue	Apr. 26	at Jacksonville State	6 pm
Fri	Apr. 29	at #1 Tennessee	6 pm
Sat	Apr. 30	at #1 Tennessee	6 pm
Sun	Apr. 31	at #1 Tennessee	1 pm
FRI	MAY 6	#5 ARKANSAS	6 PM
SAT	MAY 7	#5 ARKANSAS	4:30 PM
SUN Tue	MAY 8	#5 ARKANSAS at Troy	1 PM 6 pm
FRI	May 10 MAY 13	#24 ALABAMA	о рии 7:30 РМ
SAT	MAY 14	#24 ALABAMA	2 PM
SUN	MAY 15	#24 ALABAMA	3 PM
Tue	May 17	at Samford	6 pm
Thu	May 19	at Kentucky	5:30 pm
Fri	May 20	at Kentucky	5:30 pm
Sat	May 21	at Kentucky	1 pm
POST	SEASON		
May 2		SEC Tournament	TBA
June 3		NCAA Regionals	TBA
June 1		NCAA Super Regionals	TBA
June 1	/-27	College World Series	TBA

Home games in **BOLD CAPS**

All home games at Plainsman Park | All times central ^ SEC Tournament



STARKVILLE, MISS. (Dudy Noble Field) **GAMES 34-36** #17 **AUBURN** TIGERS (23-10, 7-5 SEC) Head Coach: Butch Thompson (Birmingham-Southern, 1992) Career Record: 241-173 (8th season) | Record at Auburn: 202-152 (7th season) VS. MISS. STATE BULLDOGS (19-15, 4-8 SEC) Head Coach: Chris Lemonis (The Citadel, 1992)

» QUICK HITTERS

 Auburn defeated Vanderbilt in two of three games last weekend to secure its third straight SEC series win for the first time since 2017. The Tigers haven't won four straight since 2013-14.

Career Record: 274-143-2 (8th season) | Record at MSU: 133-52 (4th season)

- Dating back to the final two series of last season, the Tigers have won four straight SEC road series for the first time since 1996-97. The team hasn't won five straight since 1994-95.
- Auburn is one of four teams in the league to win three of the first four SEC series, including the only team from the SEC West with two of its three series wins coming away from home.
- The team is 9-3 in games away from Plainsman Park, including 4-2 in league play.
- The nine wins are tied for the most and the .750 winning percentage is second in the SEC.
- The Tigers' win in the series opener against Vanderbilt marked head coach Butch Thompson's 200th win in an Auburn uniform. He is the third Auburn coach to accomplish the feat (Nix, Baird).
- Auburn is 93-113-1 all-time against Mississippi State, including 35-59 on the road, but has won two of the last three series in Starkville (2015, 2017).

PITCHING MATCHUP		
AUBURN	MISSISSIPPI STATE	
THU JR LHP Hayden Mullins	(2-1, 3.04) vs. JR RHP Brandon Smith	(2-2, 4.22)
FRI JR RHP Trace Bright	(2-3, 3.83) vs. SO RHP Preston Johnson	(2-2, 4.26)
SAT SO RHP Joseph Gonzalez	(4-0, 1.95) vs. SO RHP Cade Smith	(4-2, 3.89)

GAME INFO

Date: Thursday-Saturday, Apr. 14-16, 2022 Game Time: 7 p.m. / 6 p.m. / 1 p.m. CT Site: Starkville, Miss. / Dudy Noble Field (15,000+) TV: SEC Network (Thu), SEC Network+ (Fri-Sat) Talent (SECN): Dave Neal (pxp), Lance Cormier (color) Talent (SECN+): Bart Gregory (pxp), Charlie Winfield Radio: 93.9 FM | AuburnTigers.com Talent: Andy Burcham, Brad Law Live Stats: StatBroadcast.com Twitter Updates: @AuburnBaseball Postgame Recap: AuburnTigers.com Series History: Auburn trails, 93-113-1 Auburn: Auburn leads, 51-43 Starkville: Auburn trails, 35-59 Neutral: Auburn trails, 7-11-1

Last Meeting: Miss. State 19, Auburn 10 (4/11/21)

Streak: L6

AUBURN 23-10, 7-5 SEC

Team Leaders Batting Average: SR IF Sonny DiChiara (.438) Runs: SR IF Sonny DiChiara (30) SR IF Sonny DiChiara (13) 2B: HR: SR IF Sonny DiChiara (11) RBI: SR IF Sonny DiChiara (32) Stolen Bases: R-JR IF Blake Rambusch (9-13)

Team Leaders GR IF RJ Yeager (.314) Batting Average: Runs: FR IF/OF Hunter Hines (33) 2B: Four tied (7)

19-15, 4-8 SEC

FR IF/OF Hunter Hines (10) HR: FR IF/OF Hunter Hines (34) RBI: Stolen Bases: JR IF Kamren James (9-10)

MISS. STATE

POT	POTENTIAL STARTING LINEUP											
Pos.	#	Player	AVG	AB	R	Н	2B	3B	HR	RBI	SB-SBA	BB
С	28	Nate LaRue	.189	53	10	10	2	0	2	12	1-1	5
1B	17	Sonny DiChiara	.438	96	30	42	13	0	11	32	0-0	31
2B	7	Cole Foster	.255	94	16	24	3	0	4	22	0-1	15
3B	11	Blake Rambusch	.374	139	29	52	8	1	2	23	9-13	12
SS	4	Brody Moore	.295	122	26	36	6	0	2	17	2-4	17
LF	31	Mike Bello	.278	54	12	15	3	0	1	7	1-1	10
CF	5	Kason Howell	.321	131	28	42	12	2	2	24	7-8	14
RF	27	Bobby Peirce	.364	33	5	12	1	2	1	4	1-1	3
DH	19	Brooks Carlson	.288	66	17	10	2	0	2	11	0-0	9



AUBURN'S RECORD WHEN...

AOBORN 5 RECORD WHEN		Hudov
	2022	Under
Overall	2022 23-10	Thompson 202-152
SEC	7-5	70-91
Non-Conference	16-5	120-50
Postseason	0-0	15-14
Home	14-7	135-70
Away	5-2	47-63
Neutral	4-1	18-17
Current streak	W2	W2
Last 5 games	4-1	4-1
Last 10 games	7-3	7-3
Cituational.		
Situational: AU scores first	11-3	12/ [1
Opp. scores first	12-7	134-51 68-101
AU scores 4+ runs	22-5	184-68
AU scores 3 runs or less	1-5	18-84
AU leads after 7 innings	19-2	164-16
8 innings	20-1	184-13
AU trails after 7 innings	2-7	14-110
8 innings	1-7	5-119
Game tied after 7 innings	1-0	19-22
8 innings	1-1	6-14
Extra Innings	1-3	10-18
1-run games	6-3	42-42
2-run games	2-1	23-15
3-run games	2-2	22-20
Games decided by 5+ runs	11-4	95-47
vs. LH Starter	5-3	60-49
vs. RH Starter	18-7	143-102
More hits than opponent	14-3	148-28
Fewer hits than opponent	5-6	34-113
Hits are tied	4-1	18-12
AU has 10+ hits	16-4	124-60
Opp. has 10+ hits	6-6	49-96
Hit a home run	15-5	132-62
Opp. hits a home run	9-8	84-97
AU quality start	4-2	65-22
Opp. quality start	0-1	25-56
AU commits no errors	10-3	87-39
Opp. commits no error	10-4	55-76
By Day:		
Sunday	5-1	33-27
Monday	0-0	1-2
Tuesday	4-1	41-17
Wednesday	3-0	17-6
Thursday	1-1	<u>8-15</u>
Friday	4-3	49-35
Saturday	5-4	50-48
Day Games (first pitch before 6 p.m.)	10-6	<u>116-81</u>
Night Games (first pitch after 6 p.m.)	13-4	<u>87-71</u>
Doubleheaders	4-2	25-15
By Month:		
February	5-2	45-14
March	13-6	74-41
April	5-2	43-46
May	0-0	28-41
lune	0-0	10-7
		,
By Jersey:		
White	6-3	56-33
Blue	2-2	35-31
Orange	6-2	45-31
Gray	4-0	24-35
Pinstripes	5-3	32-20
Cream Throwback	0-0	8-2

UNIVERSITY INFORMATION

Location	Auburn, Ala.
Enrollment	31,526
Founded	October 1, 1856
Nickname	Tigers
Colors	Burnt Orange and Navy Blue
President	Dr. Jay Gogue
Athletics Director	Allen Greene
Conference	Southeastern (SEC West)
Stadium / Capacity	Samford Stadium-Hitchcock Field
	at Plainsman Park / 4,096
Ticket Office Phone	855-282-2010

BASEBALL COACHING / SUPPORT STAFF

Head Coach But	ch Thompson	(Birmingham-Southern, 1992)
Record at Auburn / Seas	ons	202-152 (.571) / 7th
Career Coaching Record	/ Seasons	241-173 (.582) / 8th
Assistant Coach	Karl N	Ionemaker (Vanderbilt, 2002)
Assistant Coach		Gabe Gross (Auburn, 2012)
Volunteer Assistant		Tim Hudson (Auburn, 2021)
Director of Player Develop	ment Aa	ron Everett (UT Martin, 2012)
Director of Operations	Gr	eg Drye (Southern Miss, 1998)
Athletic Trainer Ant	hony Sanderse	n (South Dakota State, 2004)
Strength & Conditioning (hris Joyner (Min	nesota State - Mankato, 2001)

PROGRAM HISTORY

Modern Era Program Record (sin	ce 1949)	2,011-1,385-4 (.592)
College World Series Appearance	es / Last	5 / 2019
College World Series Record		3-10 (.231)
NCAA Regional Appearances/ La	st	22 / 2019
NCAA Regional Record		51-45 (.531)
NCAA Super Regional Appearance	ces / Last	3 / 2019
NCAA Super Regional Record		3-5 (.375)
Last Postseason Opponent	Louisville / 20	119 College World Series
Result		Lost, 5-3

POSTSEASON HISTORY

College World Series Appearances: 5 (1967, 1976, 1994, 1997, 2019)

Super Regional Appearances: 3 (1999, 2018, 2019)

NCAA Regional Appearances: 22 (1963, 1967, 1976, 1978, 1987, 1989, 1993-95, 1997-2003, 2005, 2010, 2015, 2017, 2018, 2019)

NCAA Regional Titles: 7 (1967, 1976, 1994, 1997, 1999, 2018, 2019)

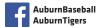
MEDIA RELATIONS

Baseball Contact: George Nunnelley, Asst. Director - Athletics Comm.

Cell: 502-609-9982

Email: gnunnelley@auburn.edu

Twitter: @gnunnelley
Associate AD: Kirk Sampson







2022 AUBURN BASEBALL ROSTER Wt. Exp. Ht. No. Name Pos. CI. B/T Hometown (Previous School) Blake Rambusch IF/OF R-Jr. R/R 5-9 JC Austin, Texas (Grayson College) 1 175 2 Iosh Hall OF R-Jr. L/R 5-9 192 1L Birmingham, Ala. (Ole Miss) 4 IF 3L **Brody Moore** Sr. 5-11 183 Oneonta, Ala. (Oneonta) R/R 5 Kason Howell 0F Sr. R/R 6-0 180 3L Argyle, Texas (Liberty Christian) 6 C 1L Senoia, Ga. (East Coweta) Ryan Dyal R-So. L/R 5-10 197 7 IF Plano, Texas (Plano Senior) Cole Foster So. S/R 6-1 190 1L 8 **Brvson Ware** 0F 6-2 193 1L Madison, Miss. (Pearl River CC) lr. R/R 9 Cade Granzow RHP Fr. R/R 6-3 220 HS Franklin, Tenn. (Brentwood) Garrett Farquhar 11 ΙF 5-11 2L Hoover, Ala. (Shelton State CC) 5th R/R 187 Ben Schorr R-Fr. R/R Columbus, Ga. (Columbus) 13 C 6-0 185 RS 14 **Brooks Fuller** LHP Sr. L/L 6-3 210 3L Auburn, Ala. (Auburn) 16 Cam Hill IF/LHP So. L/L 6-5 214 1L Madison, Ala. (Bob Jones) Hoover, Ala. (Samford) 17 Sonny DiChiara ΙF Sr. R/R 6-1 263 TR 18 Mason Barnett RHP 6-0 218 2L Cartersville, Ga. (Cartersville) R/R lr. 19 **Brooks Carlson** ΙF Gr. R/R 5-11 192 TR Mobile, Ala. (Samford) 20 6-0 194 2L Gallatin, Tenn. (Hendersonville) Hayden Mullins LHP lr. L/L 21 Trace Bright RHP Jr. R/R 6-4 199 2L Montgomery, Ala. (Trinity Presbyterian) 22 Garrett Wade LHP 6-3 199 2L Hartselle, Ala. (Hartselle) R-Ir. L/L 6-1 23 Parker Carlson RHP R/R 170 HS Mobile, Ala. (Faith Academy) Fr. 27 Scottsdale, Ariz. (South Mountain CC) Bobby Peirce OF R-Ir. R/R 6-2 181 1L 28 Nate LaRue C/RHP Jr. R/R 6-3 217 2L Mobile, Ala. (McGill-Toolen) 29 Carson Skipper LHP L/L 6-2 211 3L Trussville, Ala. (Trussville) Sr. OF 190 HS Oak Ridge, N.J. (Pope John XXIII) 31 Mike Bello Fr. L/L 6-1 Smiths Station, Ala. (Smiths Station) 32 Carson Swilling RHP So. R/R 5-11 196 1L 34 Ben Bosse RHP Fr. 194 HS Brenham, Texas (Brenham) R/R 6-1 37 Mason Land ΙF Jr. L/R 5-10 173 JC Cantonment, Fla. (Chattahoochee Valley CC) 40 Blake Burkhalter RHP R/R 6-0 204 2L Dothan, Ala. (Northview) Jr. 200 HS Marietta, Ga. (Harrison) 41 John Armstrong RHP Fr. R/R 5-11 43 RHP 6-2 198 TR Springville, Ala. (Samford) Chase Isbell lr. R/R 44 Grant Newton RHP R-Jr. R/R 6-4 236 TR Orange County, Calif. (Santa Ana College) 45 Ioseph Gonzalez RHP So. R/R 6-4 230 1L Humacao, P.R. (Leadership Christian Academy) 46 Chase Allsup RHP Fr. R/R 6-1 220 HS Dothan, Ala. (Dothan) 47 Tommy Sheehan LHP Gr. L/L 6-0 209 TR Brielle, N.J. (Notre Dame) 50 Jake Wyandt C TR Laurel, Md. (Presbyterian) Gr. R/R 5-11 195 Galena, Mo. (Neosho County CC) 51 Luke Burk ΙF R/R 6-0 219 IC lr. JC McDonough, Ga. (Chattahoochee Valley CC) 52 Jordan Armstrong RHP R/R 6-2 184 Sr. 54 Konner Copeland LHP So. L/L 6-2 189 JC Mobile, Ala. (Pensacola State CC) 57 6-2 TR Canton, Ohio (Lipscomb) Tyler Drabick RHP Gr. R/R 193 72 IF Helena, Ala. (Helena) **Brody Moss** Fr. L/R 5-11 173 HS

COACHES & STAFF

30	Butch Thompson	Head Coach
35	Karl Nonemaker	Assistant Coach
39	Gabe Gross	Assistant Coach
15	Tim Hudson	Volunteer Assistant Coach
	Aaron Everett	Director of Player Development
	Greg Drye	Director of Operations
	Chris Joyner	Strength & Conditioning
	Anthony Sandersen	Athletic Trainer
	Jeremy Page	Athletic Trainer Intern

PRONUNCIATION GUIDE	
Ben BOSSE	BOSSY
Sonny DICHIARA	De-SHARE-uh
Ryan DYAL	DIAL
Garrett FARQUHAR	FAR-kwar
Cade GRANZOW	Gran-Z0
KASON Howell	KAY-son
Chase ISBELL	IZ-bull
Ben SCHORR	SHORE
Jake WYANDT	Why-ANDT





BUTCH THOMPSON

HEAD COACH

THE AUBURN SKIPPER

- Eight College World Series appearances / 17 postseason appearances
- 2013 National Runner-up (Mississippi State)
- · 2001 National Champion (Birmingham-Southern)
- 2014 Baseball America/ABCA National Assistant Coach of the Year
- · 2006 FCA Coach of the Year
- Coached 18 pitchers who went on to pitch in the Major Leagues
- Recruited and coached 33 pitchers who were drafted out of college that weren't drafted out of high school

Butch Thompson enters his seventh season at the helm of the program in 2021, posting a record of 179-142 in his first six seasons. He led the program to the first College World Series appearance in 22 years in 2019 and took the Tigers to three straight regionals for the first time since 2001-03.

Butch Thompson was named Auburn's head baseball coach on October 22, 2015 and enters his seventh season with the Tigers in 2021.

Thompson, who spent three seasons as an assistant coach and recruiting coordinator at Auburn from 2006-08, returned to The Plains after seven seasons at Mississippi State as both associate head coach and pitching coach.

A native of Amory, Miss., Thompson has coached 31 Division I All-Americans and 40 all-conference performers. He has seen 18 of his former pitchers make their Major League Baseball debuts, including 12 since 2014, Thompson has also turned 33 pitchers who went undrafted out of high school into MLB draft picks.

Thompson had three pitchers drafted in the first 11 rounds in 2014 and five pitchers drafted, including three in the top 10 rounds, in 2013. He added a first-round selection in the 2016 draft, a third-round pick in Keegan Thompson in 2017 and the first No. 1 overall pick in program history in Casey Mize in 2018. With Tanner Burns also going as a supplemental first round pick in 2020, Auburn became one of four programs with a pair of pitchers drafted in the first round from 2018-20.

Along with his pitching pedigree, Thompson is also considered one of the top recruiters in the country. Since 2003, he has secured 14 recruiting classes that were ranked in the top 10 by either Baseball America or Perfect Game, including the No. 5 signing class in 2017 and a program record No. 4 class in 2018. His classes signed from 2006-08 at Auburn each ranked in the top 18 nationally, including the No. 5 class in 2008, which included All-American and SEC Player of the Year Hunter Morris.


In 29 years of coaching at the collegiate level, including 20 in the Southeastern Conference, Thompson has coached eight College World Series participants, including leading the Tigers to the program's first trip to the College World Series in 22 years in 2019. Thompson has also coached one national champion and a national runner-up, won nine conference championships and made 17 postseason appearances. He has also served as an assistant under three National Coach of the Year recipients.

Thompson was named the 2006 Fellowship of Christian Athletes SEC Coach of the Year while at Auburn and the 2014 Baseball America and American Baseball Coaches Association (ABCA) National Assistant Coach of the Year while at Mississippi State.

Thompson has returned the Tigers to prominence in five seasons on The Plains as he has guided the team to a 179-142 overall record and took the team to three straight NCAA Tournament appearances for the first time since 2001-03, including back-to-back super regionals for the first time in program history. After advancing to the College World Series in 2019 and a winner-take-all game three in the Gainesville Super Regional in 2018, the Tigers finished those respective seasons ranked as high as No. 8 and No. 9. It marked the third time in program history the team has finished back-to-back seasons in the top 10.

Entering the 2019 postseason as the No. 2 seed in the Atlanta Regional, Auburn became the only program to sweep a regional on the road in each of the last two potseasons before also becoming the first team to defeat North Carolina in a Chapel Hill Super Regional in 2019, punching its ticket to Omaha for the first time since 1997.

In seven seasons at MSU, Thompson made four NCAA regional trips, two Super Regionals, won the SEC Tournament and advanced to the College World Series finishing as NCAA runner-up in 2013. In three of his last four seasons in Starkville, the Bulldogs' staff ERA finished no higher than 3.06. Thompson's 2013 pitching staff was one of two nationally to finish in the top 15 in ERA, strikeouts per nine innings and hits allowed per nine innings.



In addition to his experience at Auburn and Mississippi State. Thompson also spent four seasons at Georgia from 2002-05, including a trip to the College World Series in 2004. While there, he guided the development of future Major Leaguers Josh Fields, Mitchell Boggs and Brooks Brown.

Thompson launched his coaching career as pitching coach and top assistant at Huntingdon College (Ala.) in 1993, before returning to his alma mater in Birmingham, where he helped lead the Panthers to back-to-back Southern States Conference Championships and in 1995 coached BSC to its first NAIA World Series berth.

Thompson left BSC briefly to serve as head coach at Jefferson State Community College in Birmingham in 1997. While at JSCC, he was honored as the Regional Tournament Coach of the Year, the ABCA Alabama Junior College Coach of the Year and the Southeast Region Coach of the Year after guiding ISCC to a 39-21 mark, the AJCAA Region 22 State Championship and a thirdplace finish in the NJCAA Division II World Series.

He returned to Birmingham-Southern as top assistant the following season, beginning a four-year run during the most successful span in BSC baseball history. The Panthers won 196 games and four TranSouth Conference Championships and made three-consecutive appearances in the NAIA World Series. BSC's 2001 team posted a school-best 55-11 mark and captured the NAIA National Championship.

In 2002, Thompson joined the SEC baseball coaching fraternity as a pitching coach and recruiting coordinator at Georgia and has been a part of the league for the past 17 seasons.

Thompson currently serves as the large-school representative for the Alabama Baseball Coaches Association and is an All-American committee member representing the South region for the ABCA.

Thompson prepped at Amory (Miss.) High School and later starred as a pitcher at Itawamba (Miss.) Community College from 1989-90. He is a member of both the ICC Athletic Hall of Fame (Class of 2014) and MACCC Hall of Fame (Class of 2021).

Thompson earned a Bachelor's Degree in History at BSC in 1992 and completed a Master's Degree in Sports Administration at UAB in 1996. He is married to the former Robin Ashe of Birmingham, Ala., and they are the parents of three daughters --- Anna, Olivia and Madelyn Gail.



NATIONAL POLLS

BASEBALL AMERICA

Apr. 11

- 1. Tennessee*
- 2. Miami
- 3. Oklahoma State
- 4. Texas Tech*
- 5. Oregon State
- 6. Virginia
- 7. Arkansas*
- 8. Texas
- 9. Louisville
- 10. Notre Dame 11. Stanford
- 12. Georgia
- 13. UCLĀ
- 14. Southern Miss
- 15. Gonzaga
- 16. Arizona
- 17. AUBURN
- 18. Texas State
- 19. Florida State
- 20. Dallas Baptist
- 21. Oregon
- 22. Maryland 23. Wake Forest

NCBWA

Apr. 11

- 24. LSU*
- 25. Wofford

1. Tennessee*

4. Arkansas*

5. Texas Tech*

9. Notre Dame

7. Oklahoma State

3. Miami

6. Texas

8. Virginia

10. Georgia

12. LSU*

13. UCLA

14. Arizona

16. Gonzaga

18. Stanford

20. Florida

21. UConn

22. Maryland

23. AUBURN

25. Ole Miss*

24. Texas State

17. Vanderbilt*

15. Southern Miss

19. Dallas Baptist

11. Louisville

2. Oregon State

D₁ BASEBALL

Apr. 11

- 1. Tennessee*
- 2. Miami
- 3. Oregon State
- 4. Texas Tech*
- 5. Oklahoma State
- 6. Arkansas*
- 7. Texas
- 8. Virginia
- 9. Louisville
- 10. Notre Dame 11. Southern Miss
- 12. UCLA
- 13. Georgia
- 14. Gonzaga
- 15. LSU*
- 16. Dallas Baptist
- 17. AUBURN
- 18 IIConn
- 19. Texas State
- 20. Arizona
- 21. Virginia Tech
- 22. Stanford
- 23. Florida 24. Alabama*
- 25. Ole Miss*

USA TODAY

Apr. 11

- 1. Tennessee*
- 2. Oregon State
- 3. Miami
- 4. Texas Tech*
- 5. Arkansas*
- 6. Oklahoma State
- 7. Texas
- 8. Virginia
- 9. Notre Dame
- 10. Georgia
- 11. Louisville
- 12. LSU*
- 13. UCLA
- 14. Southern Miss
- 15. Gonzaga 16. Arizona
- 17. Vanderbilt*
- 18. Florida
- 19. Dallas Baptist
- 20. Texas State
- 21. UConn
- 22. AUBURN
- 23. Stanford
- 24. Marvland
- 25. Wake Forest

COLLEGIATE BASEBALL

PERFECT GAME Apr. 11

- 1. Tennessee*
- 2. Miami
- 3. Oklahoma State
- 4. Notre Dame
- 5. Oregon State
- 6. Texas Tech*
- 7. Texas
- 8. Virginia
- 9. Arkansas*
- 10. Gonzaga
- 11. Southern Miss
- 12. Louisville
- 13. UCLA 14. UConn
- 15. LSU*
- 16. Georgia
- 17. Virginia Tech
- 18. Dallas Baptist
- **19. AUBURN**
- 20. Arizona
- 21. TCU
- 22. Oregon 23. Grand Canyon
- 24. Vanderhilt
- 25. Ole Miss*

Apr. 11

- 1. Tennessee

- 4. Oklahoma State
- 5. Virginia
- 6. Arkansas*
- 8. Texas Tech*
- 9. UCLA

- 11. Vanderbilt*
- 14. AUBURN

- 16. Oregon State

- 21. Oregon
- 22. Rutgers
- 24. West Virginia
- 25. UConn

- 2. Miami
- 3. Louisville

- 7. Notre Dame
- 10. Texas
- 12. Arizona
- 13. Georgia

- 15. Stanford
- 17. LSU*
- 18. Texas State
- 19. UC Santa Barbara
- 20. Florida
- 23. Wake Forest

AUBURN IN THE POLLS BA D1 CB NC PG USA BA D1 CB NC PG USA

Pre. NR NR NR NR NR NR 2/21 NR NR NR NR NR NR 2/28 NR NR NR NR NR NR 3/7 NR NR NR NR NR NR 3/14 NR NR NR NR NR NR

3/21 NR NR NR NR NR NR

3/28 NR NR NR NR NR NR 4/4 25 NR 18 NR NR NR 4/11 17 17 14 23 19 22

SCOUTING THE BULLDOGS

NEWS & NOTES

- Mississippi State enters the weekend with a 19-15 overall record and 4-8 mark in SEC play.
- Offensively, Mississippi State is hitting .272 as a team with 59 homers, the third most in the league. Grad transfer RJ Yeager leads the way with a .314 average.
- On the mound, the Bulldogs have turned in a 5.23 staff ERA and have struck out 377 batters, the second most in the conference.

STRONG SEC START

- Auburn's 7-5 start in SEC play has the Tigers one game out of first place in the SEC West and is tied for the team's
- best start since 2017 (8-4). • The Tigers are one of four SEC teams to win three of its first four conference series, including the only team from the SEC West and one of three teams in the league to win
- three of the first four series with two road series wins. · The team has won three straight SEC series for the first time since 2017. Auburn hasn't won four straight since the final two series of 2013 and first two series of 2014.

- **ROAD WARRIORS** • Auburn is 9-3 in games away from home this season,
- including 4-2 in league play. • The nine wins are tied most in the SEC and the .750
- winning percentage is second best. • Dating back to the final two series of last season, the Tigers have won four straight SEC road series for the first

time since 1996-97.

- MOVING ON UP · Auburn entered all six major polls this week, being ranked anywhere from No. 14 in Collegiate Baseball to No.
- 23 in the NCBWA poll. • The Tigers are 6-4 against ranked opponents this season,
- including 5-2 against teams ranked No. 12. · Three of the first four SEC series came against ranked opponents, and all 10 games against ranked opponents have

come against teams ranked No. 12 or higher at the time.

GONZO GIVES US A GEM

- **SONNY KEEPS ON SLUGGING** • A Golden Spikes List Midseason Watch List honoree and D1 Baseball Midseason First Team All-American, DiChiara leads the country in on-base percentage (.585)
- and slugging (.917) and is third in average (.438). • DiChiara has reached base in all 29 games this season and in 31 games dating back to the final two games of last season in the Starkville Regional. He has reached multiple
- times in 26 of 29 games, including 11 of 12 in SEC play. • DiChiara hit his 50th career home run in last Saturday's middle game vs. Vanderbilt and turned in his ninth career multi-homer game in the series finale. He is third among NCAA Division I active players with 52 career homers.
- · Gonzalez turned in Auburn's first SEC complete game since Casey Mize struck out 15 batters in a complete game against Vanderbilt on May 4, 2018.

• The sophomore righty matched a career best with eight

strikeouts and didn't issue a walk. • He threw 81 of his 104 pitches for strikes.



ONE-RUN AFFAIRS

- After going 6-11 one-run games last year, Auburn has already matched its one-run win total from a season ago, going 6-3 in one-run games this season.
- A year ago, thirteen of Auburn's 30 SEC games, including seven of its first 10, were decided by one run and seven more were decided by two runs.
- The Tigers went 4-9 in one-run games and 6-14 in games decided by two runs or less in league play.

COMEBACK KIDS

- Auburn's six-run comeback win against South Alabama on Mar. 22 marked the team's largest comeback win since defeating Florida A&M after trailing 7-0 on Feb. 22, 2017.
- The win in the series opener at Texas A&M on Mar. 25 marked the team's first in SEC play when trailing after eight innings since the final game of the 2019 regular season.
- The Tigers have won 12 games in which they have trailed this season.

RAMBUSCH RAKES

- Junior college transfer Blake Rambusch, who ranked 11th in the NJCAA with a .444 average a season ago, leads the SEC and is 18th in the NCAA with 52 hits this season.
- Rambusch has a hit in 29 of 33 games this season and leads the team with 17 multi-hit games, including 11 of the last 17 contests.
- The redshirt junior has reached base in 89 of the last 90 games dating back to the final 13 games of his freshman season at Grayson.
- Rambusch snapped a 17-game hitting streak in the series finale at LSU on Apr. 2. The 17game hitting streak was the longest by an Auburn player since Anfernee Grier collected a 22-game streak from the end of 2015 to the beginning of 2016.

MIKEY MAKING THE MOST OF IT

- Freshman outfielder Mike Bello made his first start in the middle game against No. 1 Ole Miss on Mar. 18 and went 3-for-3 with four runs. a walk. hit-by-pitch and two RBI.
- Bello became the first Auburn freshman to reach base five times in a game since Steven Williams did so in the first game of the 2018 Raleigh Regional.
- Bello, who drove in the game-winning run vs. South Alabama on Mar. 22 and hit his first homer at Texas A&M on Mar. 26, is hitting .306 with 11 runs in league play since being inserted into the starting lineup.

NCAA ACTIVE RANKS

- DiChiara leads Auburn with 11 homers this season and is third among active players with 52 career home runs.
- Brooks Carlson is T-5th among active players with 257 career hits. He also ranks top 15 in doubles (52), RBI (155) and total bases (398).

LIKE FATHER, LIKE SON

- Senior infielder Brody Moore is the son of former Auburn and All-SEC shortstop Brandon Moore (1991-94).
- After wearing No. 19 and playing second base/utility in his first three seasons on the Plains, Brody has a new number and position in 2022 No. 4 and shortstop just like his dad.
- Brandon hit .332 in four years and 242 games in an Auburn uniform. Brody, who collected his 100th career hit against Middle Tennessee, is a .302 hitter in parts of four seasons and 111 games, including 99 starts.

HOWELL'S STAYING HOT

- Kason Howell went hitless in the first three games of the season but is hitting .341 with 12 doubles and 21 RBI in 30 games since.
- Howell, who has started 81 straight games in center field, has matched a career best with three hits on six occasions this season.
- He hit a walk-off homer to clinch the series against Yale three weekends ago. The walk-off homer was the first of Howell's career and the first by an Auburn player since Steven Williams in the 2019 Atlanta Regional.

BURKY AND SKIP IN THE BULLPEN

- Blake Burkhalter and Carson Skipper were two of nine SEC relievers named to the NCBWA Stopper of the Year Watch List, making Auburn one of two SEC programs with multiple honorees (Vanderbilt).
- It marks the fifth straight season an Auburn pitcher has been recognized on the list, including the second straight for Skipper.
- The duo is a combined 6-0 with a 3.35 ERA and 58 strikeouts to eight walks in 51.0 innings in 24 appearances.
- Burkhalter leads the SEC and is 13th in the NCAA with seven saves this season.

SELLOUT CROWDS

- Auburn has sold out three of its last six games at Plainsman Park, and the total attendance of 11,817 last weekend registers as the fourth largest all-time.
- The sellout in the series finale vs. Ole Miss marked the first since Feb. 16, 2019.
- The midweek sellout against Jacksonville State on Mar. 29 was the first midweek sellout in program history.

BIG SHOES TO FILL

- Auburn entered the 2022 season forced to replace its top three hitters and five everyday starters from a year ago in shortstop Ryan Bliss, third baseman Rankin Woley, first baseman Tyler Miller and outfielders Steven Williams and Judd Ward.
- The quintet combined to hit .296 with 192 runs, 50 doubles, 58 home runs and 191 RBI.

TWENTY-SIX YEARS IN THE MAKING

• Volunteer assistant and pitching coach Tim Hudson, who began his time on the Plains as a player in the fall of 1995, recently earned his degree in interdisciplinary studies with emphases on health promotion and philanthropy studies on Dec. 11, 2021.

MLB SUCCESS ON STAFF

- Auburn's coaching staff has 54 years of experience in professional baseball, including 32 years in the MLB between pitching coach Tim Hudson (17 years), hitting coach Gabe Gross (seven years), strength coach Chris Joyner (eight years).
- Other members of the coaching and support staff with professional experience include assistant coach Karl Nonemaker, director of player development Aaron Everett and athletic trainer Anthony Sandersen.

TIGERS IN THE PROS

• Four former players in Garrett Cooper (Marlins), Josh Donaldson (Yankees), Casey Mize (Tigers) and Keegan Thompson (Cubs) began the 2022 MLB season on Opening Day rosters and eight more start the season at Triple-A.

AUBURN IN THE MLB DRAFT

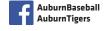
- The 2021 MLB Draft marked the 47th consecutive year Auburn had at least one player selected, tied for the longest active streak in the SEC.
- Ryan Bliss was drafted by the Arizona Diamondbacks in the second round with the 42nd overall pick in last year's draft, becoming the fifth-highest position player and ninth-highest draft pick overall in Auburn history.
- It marked the sixth straight season Auburn had a top-five-round pick, marking the first time in program history to accomplish the feat.

AUBURN IN THE NATIONAL AND SEC RANKINGS

(as of Apr. 13)

TEAM Sacrifice flies Fielding percentage Shutouts	TOTAL 20 .979 3	NCAA 13 16 21	SEC 3 3 3
40 B. BURKHALTER Saves	TOTAL 7	NCAA 13	SEC 1
17 SONNY DICHIARA OBP Slugging Average Walks/game Walks	TOTAL .585 .917 .438 1.07 31	NCAA 1 1 3 7 17	SEC 1 1 1 1
45 JOSEPH GONZALEZ Complete games	TOTAL	NCAA 25	SEC 1
1 BLAKE RAMBUSCH	TOTAL	NCAA	SEC

Hits





18



THE LAST TIME...

BATTING SUPERLATIVES

5 hits in a game 6 hits in a game

Reached base 6 times

4 runs in a game 5 runs in a game 6 runs in a game

10-game hitting streak 15-game hitting streak 20-game hitting streak 25-game hitting streak 30-game hitting streak

3 doubles in a game 4 doubles in a game

2 triples in a game 3 triples in a game

2 home runs in one game 3 home runs in one game

7 RBI in a game 8 RBI in a game 9 RBI in a game 10 RBI in a game

Grand slam home run

Inside-the-park home run HR to begin game Two HR in one inning HR in consecutive at-bats HR in three consecutive at-bats HR in consecutive games
HR in three consecutive games
HR in three consecutive SEC games

HR in four consecutive games
HR in four consecutive SEC games HR in five consecutive games Walk-off HR Pinch-hit HR

Pinch-hit grand slam HR in first at-bat of season HR in both games of DH

Hit for the cycle

Hit from both sides of plate in same inning

Two hits in same inning

Stole home Stole two bases in a game Stole three bases in a game

Hit by a pitch 2 times in a game Hit by a pitch 3+ times in a game

Scored 20 or more runs Scored 25 or more runs Scored 30 or more runs

Scored 5 runs in an Inning Scored 6 runs in an Inning Scored 7 runs in an Inning Scored 8 runs in an Inning Scored 9 runs in an Inning Scored 10+ runs in an Inning Recorded 10+ hits in an Inning Scored in every inning

Recorded 15-19 hits Recorded 20 or more hits

Hit 3 or more home runs in an inning Hit 3 or more home runs in a game Hit 5 or more home runs in a game Hit 7 or more home runs in a game Hit back-to-back home runs Hit back-to-back-to-back home runs

Had 5 doubles Had 6 doubles Had 7 doubles Had 8 doubles Had 9+ doubles

Stole 5 bases in a game Stole 6 bases in a game Stole 7 bases in a game Stole 8 bases in a game

Walked 10+ times Did not strike out in a game Anfernee Grier at Kennesaw St. [5-for-6] (4/12/16) Tyler Johnstone vs. Elon [6-for-7, 2B, 3B] (2/25/05)

Bryson Ware vs. Alabama A&M [3-5, 3 BB] (2/24/21)

Mike Bello at Texas A&M (3/27/22) Rankin Woley vs. #18 Boston College (3/6/21) Bryson Ware vs. Alabama A&M (2/24/21)

Rankin Woley, 12 games (2/28-3/21/21) Blake Rambusch, 17 games (3/5-4/1/22) A. Grier, 22 games, (5/31/15-3/22/16) Justin Fradejas, 27 games (3/23-5/7/10) Casey Dunn, 31 games (2/22 [G1]-4/15/97)

Ryan Bliss vs. LSU (5/6/21) Ken Dempsey vs. Georgia (1971)

Jay Gonzalez vs. Alabama State (2/28/12)

Sonny DiChiara vs. #12 Vanderbilt (4/10/22) Tony Caldwell at Kentucky (4/9/11)

Brody Moore vs. Alabama A&M (2/24/21) Justin Bryant at Georgia (3/19/10) Hunter Morris at Georgia (3/21/10) Bob Berry vs. Huntington (4/15/82)

Rvan Dval vs. Rhode Island (3/6/22) Ryan Dyal vs. Rhode Island (3/5/22)
Kason Howell at Alabama (4/15/21)
Ryan Bliss vs. #11 Ole Miss (5/25/21)
Dan Glevenyak at Jacksonville State (8th) (5/7/13)
Steven Williams vs. Texas A&M (5/15/21)
Edouard Julien vs. Alabama A&M/at UCF (2/02-22/19)
Sonny DiChiara vs. #12 Vanderbilt (3/9-10/22)
Sonny DiChiara vs. Troy & Yale (2/23-26/22)
Trent Mummey (4/17-23/10)
Joseph Sanders (5/10-15/08)
Mike Bianucci (5/2-9/08) Mike Bianucci (5/2-9/08

Tim Lemons (4/6-10/85)
Kason Howell vs. Yale (G1 - 2/26/22) Cam Hill vs. Kentucky (3/26/21) Edouard Julien vs. BYU (G1 - 3/3/18) Steven Williams vs. Longwood (2/17/18) Dylan Ingram at #7 Mississippi St. (4/29/17)

Judd Ward [3B, 1B, HR, 2B] vs. Illinois-Chicago (G1 - 2/15/20)

Damon Haecker [5th inn.] vs. Jacksonvile St. (3/15/17 Cam Hill [2B, 1B] vs. Rhode Island [1st] (G2 - 3/5/22)

Josh Hall vs. Kansas State (2/20/22) Blake Rambusch vs. Rhode Island (G1 - 3/5/22) Anfernee Grier vs. Southern (2/26/16)

Ryan Dyal vs. UAB (3/2/22) Dan Glevenyak at Alabama (4) (4/11/14)

20 vs. Wright State (2/29/20) 25 vs. Longwood (2/17/18) 33 vs. Alabama A&M (2/24/21)

5, vs. South Alabama (5th) (3/22/22) 6, at #12 LSU (5th) (3/31/22) 7, vs. South Alabama (4th) (3/22/22) 8, at UAB (5th) (3/19/19) **9, vs. Rhode Island (1st) (G1 - 3/5/22)** 14, vs. Alabama A&M (4th) (2/24/21) 11, vs. Furman (5th) (2/12/00) vs. Coppin State (3/18/14)

> 15, vs. South Alabama (3/22/22) 27, vs. Alabama A&M (2/24/21)

3, vs. Northeastern (6th) (G1 - 3/10/18) 4, vs. Rhode Island (3/6/22) 6, vs. Texas A&M (5/15/21) 7, vs. Mississippi State (5/8/10) R. Woley & S. Williams vs. Samford (3rd) (4/20/21) R. Bliss, T. Miller & R. Woley vs. Texas A&M (1st) (5/15/21)

> **5, vs. Yale (2/25/22)** 6, vs. Jacksonville State (4/21/21) 7, vs. Chicago State (3/8/20) 8, vs. BYU (G1 - 3/3/18) 11, vs. Alabama A&M (2/24/21)

5, vs. Bethune-Cookman (5/6/14) 6, vs. #21 Tennessee (3/17/19) 7, vs. Presbyterian (5/8/12 8, vs. Alcorn State (2/22/12)

> 12, vs. #1 Ole Miss (3/18/22) vs. Belmont (3/11/12)

PITCHING SUPERLATIVES INDIVIDUAL

Nine-inning no-hitter Casev Mize vs. Northeasterm (3/9/18) (combined)

Mike Mueller [2.0], Lee Carter [1.0],
Brandon Channell [1.0], Reid Price [1.0], Andrew Skinner [1.0], Arnold
Hughey [1.0], Ken Clayton [1.0], Cory Dueitt [0.2], Sean Jones [0.1] Nine-inning no-hitter (combined) vs. UAB (3/19/02)

Seven-inning no-hitter Jason Johnson vs. LaGrange College (4/30/91)

Nine-inning perfect game Seven-inning perfect game Eric Brandon vs. Murray State (3/2/02) Jason Johnson vs. LaGrange College (4/30/91)

Nine-inning one-hitter (individual) Nine-inning one-hitter (combined) Keegan Thompson vs. Presbyterian (3/1/14) Tanner Burns [7.0], Cody Greenhill [2.0] vs. Chicago State (3/6/20) Kevin Davis [3.2], Jacob Milliman [1.1], vs. Radford (2/22/15) Five-inning one-hitter

Nine-inning two-hitter Tanner Burns [9.0] vs. Cincinnati (3/1/19)

Complete game Joseph Gonzalez vs. #12 Vanderbilt (4/10/22) Complete game shutout Consecutive complete games Jack Owen vs. UTSA (3/9/19) K. Thompson vs. Arkansas & LSU (4/4 & 4/11/15)

10 by Tanner Burns vs. Chicago State (3/6/20) 11 by Jordan Armstrong vs. Yale (2/25/22) Struck out 10 batters Struck out 11 batters Struck out 12 batters 12 by Casey Mize at Kentucky (3/23/18) 13 by Casey Mize vs. Texas A&M (3/16/18) Struck out 13 batters Struck out 15 batters 15 by Tanner Burns vs. Cincinnati (3/1/19)

TEAM

Struck out 15+ batters 17, Barnett [6], Allsup [5], Armstrong [6] vs. Samford (4/12/22) Struck out 20+ batters

arnet [6], Alisup [5], Armstrong [6] vs. Samford (4/12/22)
20, Fuller [4], Watson [4], Anderson [3], Greenhill [4],
Skipper [3], Wade [2] vs. #9 Arkansas (4/5/19)
/e games
vs. Ga State, at Missouri (4/5-7/16)
12-0 [7] vs. Rhode Island (G2 - 3/5/22)
16-0 / 12-0 [7] vs. Rhode Island (3/5/22)
2-0 vs. UT Martin / 6-0 vs. UTSA / 5-0 vs. UTSA (3/6-9/19)
3-0 at Missouri (5/21/21) Struck out 15 batters consecutive games Shut out an opponent Consecutive shutouts Three straight shutouts 2-0 vs
Shut out an SEC opponent
Shut out an SEC opponent on the road
Consecutive SEC shutouts
Consecutive SEC shutouts on the road 3-0 at Missouri (5/21/21) 3-0 at Missouri (5/21/21) 5-0 and 4-0 at Miss. State (3/27-28/15) 5-0 and 4-0 at Miss. State (3/27-28/15) Was shut out

3-o vs. Oklahoma (2/18/22) vs. #24 Missouri (4/1/18) vs. #13 Arkansas (5/25/17) Was held to one hit Was no hit

FIELDING SUPERLATIVES

2 errors in a game 3 errors in a game 4 errors in a game

3 double plays turned in a game 4 double plays turned in a game 5 double plays turned in a game

Triple play (Auburn)
Triple play (Opponent)

Threw a runner out at HP to end game

vs. Middle Tennessee (G2 - 3/13/22) at #1 Arkansas (4/3/21) never

Jake Wyandt vs. #1 Ole Miss (3/17/22)

Luke Jarvis vs. Presbyterian (3/11/17)

Brett Burnham at Alabama (4/5/00)

vs. Memphis (5/22/78) at Florida [4th] (3/15/08)

vs. Presbyterian (2/19-21/21)

Rhode Island (3/4-6/22)

Rhode Island (3/5/22)

3 vs. UTSA (3/8-9/19)

at Alabama (4/20-21/18) at Alabama (4/20-21/18) vs. #21 Tennessee (3/15-17/19)

2, vs. Chicago State (3/6-8/20) **3, vs. Rhode Island (3/4-6/22)** 3 vs. Miss. State (3/27-29/15)

4, vs. Georgia (4/23-25/15) 3 vs. Miss. State (3/27-29/15)

3 vs. Miss. State (3/27-29/15)

Will Holland vs. Presbyterian (3/12/17)

MISC. SUPERLATIVES

Won 10 or more consecutive games 15 (2/24-3/22/19) Won 15 or more consecutive games 15 (2/24-3/22/19) Won 8 or more consecutive SEC games 9 (4/1-21/95) 5 (4/2-11/21) Lost 5 or more consecutive games

Home winning streak Road winning streak 21 (1964-66) 14 (1967/1995) Season-opening winning streak 17 (2/7-3/5/97)

6-5, at Texas A&M [10 inn] (3/25/22) 4-5, at Texas A&M [11 inn] (3/26/22) **Extra-innings victory** Extra-innings loss

Swept a 3-game series Swept a road series Swept a road SEC series Swept a SEC series Swept a 4-game series Swept a doubleheader

Allowed 3 runs or fewer in a three-game series Allowed 3 runs or fewer in a four-game series Allowed 3 runs or fewer in a SEC series Allowed 4 runs or fewer in a series Allowed 4 runs or fewer in a SEC series Allowed 3 runs or fewer in a road series Allowed 3 runs or fewer in a SEC road series

Overcome a deficit of 7+ runs

Won a 1-0 game

Lost a 1-0 game

Walk-off win

Walk-off loss

7 runs, [7-0, 12-8] vs. Florida A&M (2/22/17)

vs. Mercer (5/30/15) [NCAA Regional] vs. Ohio State (2/15/14)

vs. Yale [9 inn.] (G1 - 2/26/22) at Texas A&M [11 inn.] (3/26/22)





HITTER PROFILES

31 • MIKE BELLO

0F

6-1 • 190 • FR • Oak Ridge, N.J. • Pope John XXIII

- Is hitting .306 with 11 runs in 10 SEC games
- Hit his first career homer in game two at A&M (3/26)
- Drove in the game-winning run vs. S. Alabama (3/22) Went 3-for-3 and reached base 5x in his first start

CAREER STATISTICS

YEAR AVG GP-GS AB R H 2B 3B HR RBI 2022 .278 22-14 54 12 15 3 0

SEASON HIGHS CAREER HIGHS AB: 5, two times 5. two times R: 4, two times 4, two times H: 3, vs. Ole Miss (3/18) 3, vs. Ole Miss (3/18/22) 2B: 1. three times 1. three times HR: 1, at Texas A&M (3/26) 1, at Texas A&M (3/26/22) RBI: 2, two times 2, two times

51 • LUKE BURK

IF

ΙF

IF

6-0 • 219 • JR • Galena, Mo. • Neosho County CC

CAREE	R STA	ATISTICS	•							
YEAR	AVG	GP-GS	AB	R	н	2B	3B	HR	RBI	SB-A
2020*	.460	17-/	50	14	23	4	0	3	13	3-4
2021*	.270	39-/	126	31	34	6	0	5	22	0-1
2022	.143	9-0	7	1	1	0	0	0	0	0-0
TOTAL	.317	65-0	183	46	58	10	0	8	35	3-5

SEASON HIGHS	CAREER HIGHS
AB: 2, two times	6, at Allen County (3/7/20)
R: 1, vs. UAB (3/2)	3, four times
H: 1, vs. UAB (3/2)	4, vs. Allen County (3/5/20)
2B:	2, vs. Ottawa (3/1/20)
HR:	1, eight times
RBI:	3, five times

19 • BROOKS CARLSON

5-11 • 192 • GR • Mobile, Ala. • Samford

- Hit a three-run HR in the series opener vs. Vandy (4/8) Hit a game-tying, two-run double with two strikes and two outs in the top of the 9th at Texas A&M (3/25)
- Ranks 5th among active NCAA players in career hits

CAF	REE	R S	STA	TIS	TICS	
	_					

YEAR	AVG	GP-GS	AB	R	н	2B	3B	HR	RBI	SB-A
2018*	.343	62-61	230	48	79	16	1	10	47	1-3
2019*	.345	59-59	226	47	78	17	2	6	41	0-1
2020*	.500	15-15	50	18	25	4	0	3	19	0-1
2021*	.301	50-49	186	38	56	13	1	6	37	2-2
2022	.288	21-15	66	17	19	2	0	2	11	0-0
TOTAL	.339	207-198	758	168	257	52	4	27	155	3-7

SEASON HIGHS	CAREER HIGHS
AB: 5, five times	6, three times
R: 3, vs. Rhode Island (3/5)	3, eight times
H: 3, vs. S. Alabama (3/22)	4, four times
2B: 1, two times	2, five times
HR: 1, two times	1, 27 times
RBI: 3, two times	7, at VMI (5/7/21)

17 • SONNY DICHIARA

6-1 • 263 • SR • Hoover, Ala. • Samford

- Went 3-for-5 with 2B, 2 HR, 5 RBI vs. Vandy (4/10)
- Named the SEC Co-Player of the Week
- Tabbed First-Team Midseason All-America by D1 and named to the Golden Spikes Midseason Watch List
- Reached base multiple times in 26 of 289 games Leads the SEC in AVG (.438), OBP (.585), SLG (.917)
- Ranks 3rd among active players in career HR Rated by D1 Baseball as the No. 2 first baseman

CAREER STATISTICS

YEAR	AVG	GP-GS	AB	R	н	2B	3B	HR	RBI	SB-A
2019*	.293	55-55	198	40	58	7	0	21	55	0-0
2020*	.328	15-15	61	9	20	3	0	2	21	0-0
2021*	.273	56-56	194	44	53	9	0	18	46	0-0
2022	.438	29-29	96	30	42	13	0	11	32	0-0
TOTAL	.315	155-155	549	123	173	32	0	52	154	0-0

CAREER HIGHS SEASON HIGHS AB: 5, four times 6, two times R: 3, four times 3, five times H: 4, at LSU (4/2)

2B: 2, vs. Oklahoma (2/18) 2, vs. Oklahoma (2/18/22) HR: 2, vs. Vandy (4/10) 2, nine times RBI: 5, vs. Vandy (4/10) 6, at Wofford (4/26/21)

6 • RYAN DYAL

5-10 • 197 • R-SO • Senoia, Ga. • East Coweta

- Named a Collegiate Baseball National Player of the Week after leading the league with 12 RBI from Mar. 1-6
- Became the first AU player with multiple outfield assists in same inning since 1996

CAREER STATISTICS

YEAR	AVG	GP-GS	AB	R	н	2B	3B	HR	RBI	SB-A	
2021	.200	31-22	70	18	14	2	0	3	7	1-1	
2022	.244	26-25	82	21	20	4	0	4	26	0-0	
TOTAL	.224	57-47	152	39	34	6	0	7	33	0-0	

SEASON HIGHS	CAREER HIGHS
AB: 5, two times	5, four times
R: 3, vs. Troy (2/23)	3, two times
H: 2, six times	2, seven times
2B: 1, four times	1, two times
HR: 1, four times	1, seven times
RBI: 4, vs. Rhode Island (3/6)	4, vs. Rhode Island (3/6/22)

11 • GARRETT FARQUHAR

5-11 • 187 • 5th • Hoover, Ala. • Shelton State

CAREE	R STA	ATISTICS	5							
YEAR	AVG	GP-GS	AB	R	Н	2B	3B	HR	RBI	SB-A
2018*	.331	52-/	175	39	58	8	2	1	32	10-13
2019*	.363	55-/	168	54	61	11	2	2	31	14-16
2020	.263	13-10	38	15	10	2	0	0	10	1-1
2021	.375	20-5	32	8	12	4	0	0	7	1-1
2022	.250	21-10	40	12	10	1	0	2	8	0-0
AU	.291	54-25	110	35	32	7	0	2	25	2-2
TOTAL	333	161-25	453	128	151	26	4	5	88	26-31

TUTAL .555	101-25	455	120	151	20	4	5	00	20-31	
SEASON HIG	HS							C/	REER H	IIGHS
AB: 6, vs. UA	B (3/2)							6, vs.	UAB (3/	2/22)
R: 2, three tir	nes								4, two	times
H: 2, two tim	es							3	, seven	times
2B: 1, vs. UAE	3 (3/2)								2, two	times
HR: 1, two tir	nes								1, four	times
RBI: 2, three	times								4, two	times

7 • COLE FOSTER

.292 15-4 24 5

IF

6-1 • 190 • SO • Plano, Texas • Plano Senior

R

- Hitting .323 with 3 HR in 8 SEC games
- Returned to the lineup at A&M and went 5-for-10 with 2 HR in two games in his home state

H 2B 3B HR RBI

CAREER STATISTICS YEAR AVG GP-GS AB

202	22	.255	27-27	94	16	24	3	0	4	22	0-1	
TO	TAL	.263	42-31	118	21	31	6	0	4	23	0-1	
SEASON HIGHS CAREER HIGHS												
AB	: 5, 1	five tin	nes			5, five times						
R:	2, tv	vo tim	es			3, vs. AAMU (2/24/21)				21)		
	_	_	/-					_	_			

H: 3, at Texas A&M (3/27) 3, at Texas A&M (3/27/22) 2B: 1. three times 1. six times 1, four times HR: 1, four times RBI: 4, vs. Alabama State (3/1) 4, vs. Alabama State (3/1/22)

16 · CAM HILL

IF/LHP

6-5 • 214 • SO • Madison, Ala • Bob Jones

Drove in a pair of runs to start the five-run 6th inning in the series opener at LSU (3/31)

CAREER STATISTICS

YEAR	AVG	GP-GS	AB	R	н	2B	3B	HR	RBI	SB-A
2021	.270	35-30	111	19	30	6	1	5	22	0-0
2022	.283	22-16	60	10	17	4	0	0	13	0-1
TOTAL	.275	57-46	171	29	47	10	1	5	35	0-1

SEASON HIGHS	CAREER HIGHS
AB: 5, two times	5, four times
R: 3, vs. Alabama State (3/1)	4, at Missouri (5/20/21)
H: 3, vs. Alabama State (3/1)	3, four times
2B: 1, four times	2, vs. Texas A&M (5/16/21)
HR:	1, five times
RBI: 2, three times	4, vs. Boston College (3/6/21)

5 • KASON HOWELL

OF

6-0 • 180 • SR • Argyle, Texas • Liberty Christian

- Leads the team with six three-hit games, matching a career best in the category
- Went on a nine-game hitting streak from Mar. 1-13, hitting .455 during the span

CAREER STATISTICS

YEAR	AVG	GP-GS	AB	R	н	2B	3B	HR	RBI	SB-A
2019	.262	63-63	225	31	59	10	0	0	28	14-16
2020	.359	11-10	39	8	14	7	0	0	6	0-0
2021	.260	52-51	177	29	46	12	0	8	30	8-13
2022	.321	33-33	131	28	42	12	2	2	24	7-8
TOTAL	281	159-157	572	96	161	41	2	10	88	29-37

SEASON HIGHS	CAREER HIGHS
AB: 6, two times	6, five times
R: 2, nine times	3, three times
H: 3, six times	3, 11 times
2B: 2, two times	2, three times
HR: 1, two times	2, two times
RBI: 3, vs. Ole Miss (3/18)	5, at Missouri (5/20/21)

37 • MASON LAND

5-10 • 173 • JR • Cantonment, Fla. • Chatt Valley

• Made his first career start in LF vs. Jax State (3/29)

CAREER STATISTICS

AVG	GP-GS	AB	R	н	2B	3B	HR	RBI	SB-A
.250	3-1	4	2	1	0	0	0	0	0-0
.367	51-/	166	58	61	10	1	7	43	4-4
.200	15-1	15	2	3	0	0	0	1	0-0
.351	69-2	185	62	65	10	1	7	44	4-4
	.250 .367 .200	.250 3-1 .367 51-/ .200 15-1	.250 3-1 4 .367 51-/ 166 .200 15-1 15	.250 3-1 4 2 .367 51-/ 166 58 .200 15-1 15 2	.250 3-1 4 2 1 .367 51-/ 166 58 61 .200 15-1 15 2 3	.250 3-1 4 2 1 0 .367 51-/ 166 58 61 10 .200 15-1 15 2 3 0	.250 3-1 4 2 1 0 0 .367 51-/ 166 58 61 10 1 .200 15-1 15 2 3 0 0	.250 3-1 4 2 1 0 0 0 .367 51-/ 166 58 61 10 1 7 .200 15-1 15 2 3 0 0 0	AVG GP-GS AB R H 2B 3B HR RBI .250 3-1 4 2 1 0 0 0 0 0 .367 51-/ 166 58 61 10 1 7 43 .200 15-1 15 2 3 0 0 0 0 0 1 .351 69-2 185 62 65 10 1 7 44

SEASON HIGHS CAREER HIGHS AB: 3. vs. lax State (3/29) 5. four times R: 1, two times 4, two times H: 1, three times 4, two times

2B: --2. vs. Snead State (5/9/21) 2, vs. Wallace-Dothan (4/29/21) RBI: 1, at Texas A&M (3/27) 5, at Lurleen B. Wallace (4/7/21)

28 • NATE LARUE

6-3 • 217 • JR • Mobile, Ala. • McGill-Toolen

- Hit his second HR of the season vs. Vandy (4/9)
- Has started nine straight SEC games behind the plate

CAREER STATISTICS

YEAR	AVG	GP-GS	AB	R	н	2B	3B	HR	RBI	SB-A
2020	.294	8-3	17	6	5	1	0	0	2	0-0
2021	.219	16-10	32	8	7	2	0	2	5	0-0
2022	.189	21-13	53	10	10	2	0	2	12	1-1
						_	_			

TUTAL .ZIB	45-26	102	24	22	5	U	4	13	1-1	
SEASON HIG	HS							CA	REER H	IGHS
AB: 5, two ti	mes							5	, three t	imes
R: 2, at Texa	s A&M (3/27)							2, four t	imes
H: 3, at Texa	s A&M (3/27)							2, two t	imes
2B: 1, two tir	nes								1, five t	imes
HR: 1, two ti	mes								1, four t	imes
RBI: 5, at Te:	xas A&N	1 (3/2	7)			5, a	at Te	xas A8	M (3/2	7/22)

4 • BRODY MOORE

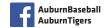
5-11 • 183 • SR • Oneonta, Ala. • Oneonta

- Hit the go-ahead, 3-run HR in the opener at LSU (3/31)
- Drove in a pair of go-ahead runs in the comeback win vs. S. Alabama (3/22)
- Collected his 100th career hit with a RBI single in the first inning of the doubleheader vs. MTSU (3/13)

CAREER STATISTICS

YEAR	AVG	GP-GS	AB	R	н	2B	3B	HR	RBI	SB-A
2019	.333	13-4	27	6	9	1	1	0	4	0-1
2020	.339	17-14	56	11	19	1	1	0	9	5-5
2021	.292	49-49	192	25	56	11	0	2	32	1-4
2022	.295	32-32	122	26	36	6	0	2	17	2-4
TOTAL	302	111_99	297	68	120	19	2	1	62	Q_1/I

SEASON HIGHS	CAREER HIGHS
AB: 6, vs. Alabama State (3/1)	6, three times
R: 3, three times	3, four times
H: 3, vs. MTSU (3/11)	4, two times
2B: 2, vs. Rhode Island (3/5)	2, two times
HR: 1, two times	1, four times
RBI: 4, vs. MTSU (3/11)	7, vs. AAMU (2/24/21)





27 • BOBBY PEIRCE

OF

6-2 • 181 • R-JR • Scottsdale, Ariz. • S. Mountain

- Hit his first career HR in the 8th vs. Samford (4/12)
- Led the team with .417 AVG in four games last week
- Went 3-for-3 in the series finale vs. Vandy (4/10) Made his 1st start in RF at LSU and went 2-for-4 (4/1)
- Hitting .389 in eight SEC games

AREER	R STA	TISTICS	
/FAD	AVIC	CD CC	

γ	EAR	AVG	GP-GS	AB	R	Н	2B	3B	HR	RBI	SB-A
21	019*	.315	56/-	203	34	64	8	4	8	27	7-9
21	020*	.273	3/-	11	3	3	1	0	0	2	0-0
21	021	.200	8/2	15	3	3	1	0	0	4	0-0
21	022	.364	17-7	33	5	12	1	2	1	4	1-1
Α	U	.313	25-9	48	8	15	2	2	1	8	1-1
T	OTAL	.313	84-9	262	45	82	11	6	9	37	8-10

CAREER HIGHS **SEASON HIGHS** AB: 4, two times 5, 10 times R: 1. five times 3, vs. Alabama A&M (2/24/21) H: 3, vs. Vandy (4/10) 3. six times 2B: 1, at UAB (4/5) 1, 11 times HR: 1. vs. Samford (4/12) 1. nine times 4, vs. Paradise Valley (2/26/19) RBI: 1, three times

1 • BLAKE RAMBUSCH

ΙF

- 5-9 175 R-JR Austin, Texas Grayson Went on a 17-game hitting streak from 3/5-4/1
- Leads the league in hits overall (52) and in SEC play (22) Has reached base in 89 of the last 90 games dating back to the final 13 games of 2019, including 30 straight
- Rated by D1 Baseball as the No. 9 third baseman

CAREER STATISTICS

YEAR	AVG	GP-GS	AB	R	н	2B	3B	HR	RBI	SB-A	
2019*	.333	55-/	174	52	58	14	2	4	46	4-4	
2021*	.444	45-/	160	60	71	16	3	3	40	33-34	
2022	.374	33-33	139	29	52	8	1	2	23	9-13	
TOTAL	.383	133-33	473	141	181	38	6	9	109	46-51	

CAREER HIGHS SEASON HIGHS 7, at McLennan (3/18/21) AB: 6, two times R: 4, vs. Kansas State (2/20) 4, four times H: 4. vs. Ole Miss (3/18) 4. six times 2B: 2, vs. Ole Miss (3/18) 3, vs. W. OK State (3/6/21) HR: 1, two times 1, nine times **RBI:** 4, vs. Ole Miss (3/18) 4. three times

8 • BRYSON WARE

OF

6-2 • 193 • IR • Madison, Miss. • Pearl River · Is the first AU player with multiple 6+ RBI games in the same season since Tony Caldwell in 2011

P II -P -P IIP PPI

CAREER STATISTICS

YEAR	AVG	uP-u5	AB	ĸ	н	28	38	нк	KBI	2R-W	
2020*	.321	16-/	53	14	17	3	3	5	17	4-5	
2021	.254	43-37	138	36	35	6	1	6	26	4-5	
2022	.250	27-20	76	19	19	8	1	1	18	3-3	
AU	.252	70-57	214	55	54	14	2	7	44	7-8	
TOTAL	.266	86-57	267	69	71	17	5	12	61	11-13	

SEASON HIGHS AB: 5, three times R: 3, vs. UAB (3/2) H: 3, two times 2B: 2, vs. UAB (3/2)

HR: 1, vs. Troy (2/23)

RBI: 6, two times

CAREER HIGHS 5, seven times 6, vs. AAMU (2/24/21) 3. six times 2, vs. UAB (3/2/22) 1, 12 times 6, two times

CAREER HIGHS

50 • IAKE WYANDT

5-11 • 185 • GR • Laurel, Md. • Presbyterian

- Named to the Buster Posey Award Watch List
- Is a candidate for the Senior CLASS Award

CAREER STATISTICS

YEAR	AVG	GP-GS	AB	R	н	2B	3B	HR	RBI	SB-A	
2018*	.208	30-/	53	22	11	2	0	2	14	11-14	
2019*	.253	40-/	91	29	23	4	1	1	12	17-18	
2020*	.133	10-7	15	0	2	0	0	0	0	0-0	
2021*	.228	41-39	123	21	28	6	1	3	16	3-8	
2022	.243	18-13	37	8	9	1	0	1	12	1-1	
TOTAL	229	138-59	319	R۸	73	13	2	7	54	32-41	

SEASON HIGHS AB: 4, two times

5, three times 3, vs. UAB (3/2/22) R: 3, vs. UAB (3/2) H: 2. two times 3, at Auburn (2/20/21) 2B: 1. vs. Tennessee Tech (3/9) 2, at EKU (2/27/21 - G2) 1, seven times HR: 1, vs. Rhode Island (3/6) RBI: 4. vs. Rhode Island (3/6) 4, vs. Rhode Island (3/6/22)

PITCHER PROFILES

46 • CHASE ALLSUP

6-1 • 220 • FR • Dothan, Ala. • Dothan

- Struck out the side in his AU debut vs. K-State (2/20)
- Earned his first save in a season-high 2.1 IP at UAB (4/5)
- Struck out a season-high five in 2.0 IP vs. Samford (4/12)

CAREER STATISTICS IP H R ER YEAR ERA W-L G/S 2022 2.03 1-0 10/0 13.1 10 7 3 8 22 .200

CAREER HIGHS SEASON HIGHS IP: 2.1, at UAB (4/5) 2.1, at UAB (4/5/22) H: 3, vs. MTSU (3/13) 3, vs. MTSU (3/13/22) R: 4. vs. Ole Miss (3/18) 4. vs. Ole Miss (3/18/22) **ER:** 2, vs. Ole Miss (3/18) 2, vs. Ole Miss (3/18/22) K: 5, vs. Samford (4/12) 5, vs. Samford (4/12/22) BB: 2 two times 2 two times PC: 49, vs. Ole Miss (3/18) 49, vs. Ole Miss (3/18/22)

41 • J. ARMSTRONG

RHP

RHP

5-11 • 200 • FR • Marietta, Ga. • Harrison

CAREER STATISTICS

YEAR ERA W-L G/S IP H R ER BAA 2022 3.00 0-0 10/0 6.0 6 6 2

SEASON HIGHS	CAREER HIGHS
IP: 1.1, vs. Jax State (3/29)	1.1, vs. Jax State (3/29/22)
H: 2, vs. Ole Miss (3/17)	2, vs. Ole Miss (3/17/22)
R: 3, two times	3, two times
ER: 2, vs. Ole Miss (3/17)	2, vs. Ole Miss (3/17/22)
K: 2, two times	2, two times
BB: 2, two times	2, two times
PC: 19, vs. Ole Miss (3/18)	19, vs. Ole Miss (3/17/22)

52 • J. ARMSTRONG

6-2 • 184 • SR • McDonough, Ga. • Chatt Valley

- Pitched 3.0 scoreless in relief and earned the win in the series opener at A&M (3/25) Earned the win in 2.1 IP in relief at UAB (4/5)
- Struck out six of eight batters faced vs. Samford (4/12)

CAREER STATISTICS

YEAR	ERA	W-L	G/S	IP	Н	R	ER	BB	K	BAA	
2019*	3.19	8-4	17/13	79.0	70	38	28	29	77	.222	
2020*	2.57	2-2	6/6	35.0	34	15	10	4	41	.245	
2021*	1.65	11-0	13/13	71.0	48	23	13	15	79	.179	
2022	3.65	3-1	9/4	24.2	27	10	10	9	38	.276	
TOTAL	2.66	25-7	45/36	209.2	179	86	61	57	235		

SEASON HIGHS CAREER HIGHS IP: 5.1, vs. Yale (2/25) 8.0, at Coastal Ala-Monroeville (5/8/21) H: 4, five times 11, at Coastal Ala-Bay Minette (3/30/19) R: 4 vs MTSII (3/11) 6 three times ER: 4, vs. MTSU (3/11) 5. vs. Gordon State (2/2/19) K: 11, vs. Yale (2/25) 11, vs. Yale (2/25/22) BB: 2. three times 4. two times 73, vs. Yale (2/25/22) PC: 73. vs. Yale (2/25)

18 • MASON BARNETT RHP

6-0 • 218 • IR • Cartersville, Ga. • Cartersville

- Allowed one run on three hits with six strikeouts and matched a season high with 5.0 IP vs. Samford (4/12)
- Has turned in a 5.16 ERA in six starts compared to a 3.38 ERA in five relief appearances

CAREER STATISTICS

YEAR	ERA	W-L	G/S	ΙP	Н	R	ER	BB	K	BAA
2020	3.52	0-0	6/0	7.2	5	4	3	3	16	.192
2021	5.40	2-4	16/6	40.0	39	28	24	21	43	.265
2022	4.70	2-1	11/6	30.2	30	17	16	16	37	.259
TOTAL	4.94	4-5	33/12	78.1	74	49	43	40	96	.256

SEASON HIGHS **CAREER HIGHS** IP: 5.0. two times 7.0. vs. Little Rock (3/13/21) 6, three times H: 6, two times

R: 5, vs. Ole Miss (3/17) 6, at Ole Miss (3/20/21) ER: 5, vs. Ole Miss (3/17) 5. two times 9, vs. Little Rock (3/13/21) K: 8. vs. UAB (3/2) 5, at Arkansas (4/3/21) BB: 3. two times PC: 88, vs. Tennessee Tech (3/9) 91, vs. Little Rock (3/13/21)

34 • BEN BOSSE

RHP

6-1 • 194 • FR • Brenham, Texas • Brenham

- Struck out the side in his AU debut vs. Yale (2/25)
- Has made just one appearance since Mar. 13

CAREER STATISTICS

YEAR ERA W-L G/S IP H R ER2022 4.50 0-0 6/0 4.0 2 2 2 BAA 2 5 .154

SEASON HIGHS **CAREER HIGHS** IP: 1.0, three times 1.0, three times H: 2. vs. S. Alabama (3/22) 2. vs. S. Alabama (3/22/22) R: 1, two times 1, two times ER: 1, two times 1, two times

K: 3. vs. Yale (2/25) 3, vs. Yale (2/25/22) BB: 1. two times PC: 18, vs. Yale (2/25) 18, vs. Yale (2/25/22)

21 • TRACE BRIGHT

RHP

6-4 • 199 • JR • Montgomery, Ala. • Trinity

- Became the first pitcher to turn in three straight quality starts since Tanner Burns did it twice in 2019
- Is the only pitcher to start all 8 weekends this season Rated by D1 Baseball as the No. 95 starting pitcher

YEAR	ERA	W-L	G/S	ΙP	Н	R	ER	BB	K	BAA
2020	8.38	1-1	3/3	9.2	10	9	9	7	12	.278
2021	6.98	4-4	19/11	49.0	53	42	38	18	43	.276
2022	3.83	2-3	8/8	40.0	33	21	17	19	43	.223
TOTAL	5 84	7-8	30/22	98.7	96	72	64	44	98	255

CAREER HIGHS SEASON HIGHS IP: 6.0. three times 6.0. four times H: 6, three times 6, three times 7. at Ole Miss (3/21/21) R: 6. two times ER: 6, vs. Vandy (4/9) 7, at Ole Miss (3/21/21)

K: 8, vs. Rhode Island (3/5) 8, vs. Rhode Island (3/5/22) 4, at LSU (4/1/22) **BB:** 4. at LSU (4/1) 93, at LSU (4/1/22) PC: 93, at LSU (4/1)

40 • B. BURKHALTER **RHP**

6-0 • 204 • JR • Dothan, Ala. • Northview

- Leads the SEC and ranks 13th in NCAA with 7 saves
- Matched career high with 2.2 IP in finale at LSU (4/2)
- Earned a save or a win in 10 of his first 14 appearancecs
- Named to the NCBWA Stopper of the Year watch list
- Rated by D1 Baseball as the No. 27 relief pitcher

CAREER STATISTICS

YEAR	ERA	W-L	G/S	ΙP	Н	R	ER	BB	K	BAA
2020	2.08	0-0	4/0	4.1	6	1	1	3	3	.462
2021	1.71	1-0	17/0	21.0	14	5	4	16	30	.182
2022	33.47	3-0	14/0	23.1	14	10	9	2	33	.167
TOTAL	2 50	4.0	2E / N	107	24	10	1/	21	cc	100

SEASON HIGHS CAREER HIGHS IP: 2.2, two times 2.2, two times **H:** 5, vs. Ole Miss (3/19) **R:** 5, vs. Ole Miss (3/19) 5. vs. Ole Miss (3/19/22) 5, vs. Ole Miss (3/19/22) ER: 5, vs. Ole Miss (3/19) 5, vs. Ole Miss (3/19/22)

K: 4. three times 4, six times BB: 1, two times 2, four times PC: 50, vs. S. Alabama (3/22) 50, vs. S. Alabama (3/22/22)

23 • P. CARLSON

RHP

6-1 • 170 • FR • Mobile, Ala. • Faith Academy

Suffered the loss in relief vs. Jax State (3/29)

Earned his first career win and struck out four in 3.0 innings of relief vs. URI (3/6)

CAREER STATISTICS

W-L G/S IP H R ER BB BAA 2022 8.59 1-1 5/0 7.1 8 7 3 10 .267

SEASON HIGHS **CAREER HIGHS** IP: 3.0, vs. Rhode Island (3/6) 3.0, vs. Rhode Island (3/6/22) H: 3. vs. MTSU (3/13) 3 vs MTSII (3/13/22) R: 3, vs. MTSU (3/13) 3, vs. MTSU (3/13/22) ER: 3, vs. MTSU (3/13) 3, vs. MTSU (3/13/22) K: 4. vs. Rhode Island (3/6) 4 vs Rhode Island (3/6/22) BB: 2, vs. Jax State (3/29) 2, vs. Jax State (3/29/22) PC: 40, vs. Rhode Island (3/6) 40, vs. Rhode Island (3/6/22)







54 • K. COPELAND LHP

6-2 • 178 • SO • Mobile, Ala. • Pensacola State • Made his first career SEC appearance at LSU (4/1)

CAREER STATISTICS

YEAR	ERA	W-L	G/S	ΙP	н	R	ER	BB	K	BAA
2021*	1.74	7-1	12/8	57.0	43	14	11	16	81	.211
2022	0.00	0-0	2/1	2.2	5	1	0	2	1	.455
TOTAL	1.66	7-1	14/9	59.2	48	15	11	18	82	

SEASON HIGHS IP: 2.1, vs. Alabama State (3/1) H: 5, vs. Alabama State (3/1) R: 1, vs. Alabama State (3/1) ER: --

11. at Chipola (3/20/21) K: 1, vs. Alabama State (3/1) BB: 2. vs. Alabama State (3/1) 52. vs. Alabama State (3/1/22) PC: 52, vs. Alabama State (3/1)

6-2 • 193 • GR • Canton, Ohio • Linscomb

57 • TYLER DRABICK

1-0 7/0

CAREER HIGHS 7.0. two times

RHP

4, two times 4. vs. Miami-Dade (5/6/21) 12, at NW FL State (4/30/21) 2. seven times

13 .310

46, vs. Alabama State (3/1/22)

93. at Texas A&M (4/13/19)

2, eight times

43 • CHASE ISBELL

YEAR ERA W-L G/S

IP: 2.1, at Texas A&M (3/26)

K: 3, at Texas A&M (3/26)

PC: 45, at Texas A&M (3/26)

2020* 3.38

2022 15.19

SEASON HIGHS

H: 5, vs. Vandy (4/9)

R: 5. at LSU (4/1)

ER: 5, at LSU (4/1)

BB: 2. at LSU (4/1)

2021* 2.32

K: 2. vs. Rhode Island (3/5)

CAREER STATISTICS

SEASON HIGHS

H: 2, two times

R: 1. two times

ER: 1. two times

BB: 1, two times

PC: 30. vs. Vandy (4/9)

IP: 1.2, two times

RHP

RHP

K BAA

4 .292

2. vs. Rhode Island (3/5/22)

30, vs. Vandy (4/9/22)

CAREER HIGHS

1.2, two times

2. two times

1. two times

1. two times

1, two times

.167

.407

CAREER HIGHS

5. at LSU (4/1/22)

5, at LSU (4/1/22)

2. five times

LHP

6, at ETSU (5/21/21)

57, at ETSU (5/21/21)

3.0, at ETSU (5/21/21)

4, at Wofford (4/20/21)

6-2 • 198 • JR • Springville, Ala. • Samford

5 1

5.1 11

Made his AU debut and threw a scoreless inning with a strikeout vs. S. Alabama (3/22) Pitched a season-high 2.1 innings and struck out three in

the middle game at A&M (3/26)

9

13 44 .173

23 55

Coming off partial Tommy John surgery CAREER STATISTICS

4-2 26/0 31.0 19

TOTAL 4.10 5-4 36/0 41.2 33 22 19

1-0 5/0

0-1 5/0

9 • CADE GRANZOW

 YEAR
 ERA
 W-L
 G/S
 IP
 H
 R
 ER

 2022
 2.57
 0-0
 6/0
 7.0
 7
 2
 2

6-3 • 220 • FR • Franklin, Tenn. • Brentwood • Didn't allow a run in his first four appearances

Matched season high with 1.2 IP vs. Vandy (4/9)

IP H R ER BB

CAREER STATISTICS W-L G/S ΙP 2018* 3.52 0-0 11/1 15.1 12 203 6 2019* 3.73 31.1 20 29 .163 1-0 14/0 20 13 15 5/0 4.2 .435 2021* 2.81 1-0 23/0 32.0 20 11 10 13 46 180

Earned the win and matched a career best with five

Struck out a pair in a scoreless inning vs. Ole Miss (3/18)

strikeouts in his Auburn debut vs. Alabama State (3/1)

3-1 60/1 90.1 71 53 42 **TOTAL 4.18** 41 105 SEASON HIGHS **CAREER HIGHS** IP: 2.1, vs. Alabama State (3/1) 3.2. vs. Toledo (5/3/19) **H:** 5, vs. Vandy (4/9) 5, three times R: 4, vs. Vandy (4/9) 5, at Northern Illinois (4/19/19) ER: 4. vs. Vandy (4/9) 5. at Northern Illinois (4/19/19) K: 5, vs. Alabama State (3/1) 5, four times

7.0 9

14 • BROOKS FULLER LHP

6-3 • 210 • SR • Auburn, Ala. • Auburn

CAREER STATISTICS

BB: 2. vs. Alabama State (3/1)

PC: 46. vs. Alabama State (3/1)

2022 9.00

YEAR	ERA	W-L	G/S	ΙP	н	R	ER	BB	K	BAA
2019	4.50	2-2	20/8	44.0	39	30	22	35	36	.239
2020	2.25	1-1	3/2	8.0	11	3	2	1	7	.333
2021	8.50	0-0	16/0	18.0	24	18	17	17	20	.316
2022	40.50	0-0	3/0	1.1	6	6	6	4	2	.600
TOTAL	5.93	3-3	42/10	71.1	80	57	47	57	65	.284

SEASON HIGHS CAREER HIGHS IP: 1.0, vs. Troy (2/23) **H:** 3, vs. Alabama State (3/1) 6.0. at Texas A&M (4/13/19) 5, three times 5, vs. Baylor (2/27/21) R: 4, vs. Alabama State (3/1) ER: 4. vs. Alabama State (3/1) 5. vs. Baylor (2/27/21) 6, vs. Ole Miss (4/20/19) K: 2, vs. Troy (2/23) BB: 2, vs. Alabama State (3/1) 4, at South Carolina (3/30/19)

45 • **J. GONZALEZ** RHP

6-4 • 230 • SO • Humacao, PR • Leadership CA

Named SEC Co-Pitcher of the Week

Turned in Auburn's first SEC CG since 2018 and the second by an SEC pitcher vs. Vandy (4/10) Matched a career best with 8 K and 0 BB in the outing

Made his first appearance since Mar. 13 and retired all

five batters he faced vs. Jax State (3/29) Turned in a quality start and earned the win in the series finale at LSU (4/2) - 6.0 IP, 9 H, 3 ER, 2 BB, 1 K

CADEED STATISTICS

PC: 27. vs. Alabama State (3/1)

CARL	<u> </u>	113110								
YEAR	ERA	W-L	G/S	ΙP	Н	R	ER	BB	K	BAA
2021	6.17	2-3	21/5	42.1	51	30	29	10	30	.293
2022	1.95	4-0	7/6	32.1	32	8	7	7	24	.267
ΤΩΤΔΙ	4 34	6-3	28 /11	74.2	83	38	36	17	54	282

SEASON HIGHS CAREER HIGHS **IP:** 9.0, vs. Vandy (4/10) **H:** 9, at LSU (4/2) 9.0, vs. Vandy (4/10/22) 9. at LSU (4/2/22) 9, vs. Miss. State (4/11/21) R: 3, two times ER: 3, at LSU (4/2) 9, vs. Miss. State (4/11/21) K: 8. two times 8. two times **BB:** 3, vs. Texas Tech (2/19) 5, at Arkansas (4/3/21) **PC**: 104, vs. Vandy (4/10) 104, vs. Vandy (4/10/22)

20 • HAYDEN MULLINS

6-0 • 194 • JR • Gallatin, Tenn. • Hendersonville

Struck out a career high 9 batters in 4.1 scoreless IP vs.

Earned his first career SEC win in a career best 5.0 innings against No. 1 Ole Miss (3/18) Has made a start all four SEC weekends and is 1-0

with a 2.20 ERA in league games

CAREE	CAREER STATISTICS													
YEAR	ERA	W-L	G/S	ΙP	Н	R	ER	BB	K	BAA				
2020	3.68	1-0	5/0	7.1	4	3	3	6	10	.174				
2021	2.38	2-0	7/0	11.1	10	4	3	4	19	.222				
2022	3.04	2-1	8/5	23.2	15	8	8	17	32	.185				
TOTAL	2.98	5-1	20/5	42.1	29	15	14	27	61	.195				

SEASON HIGHS CAREER HIGHS IP: 5.0, vs. Ole Miss (3/18) 5.0, vs. Ole Miss (3/18/22) H: 4, at Texas A&M (3/25) 4, at Texas A&M (3/25/22) R: 3. vs. OU (2/18) 3. two times ER: 3, vs. OU (2/18) 3, two times K: 9, vs. Vandy (4/8) 9, vs. Vandy (4/8/22) BB: 6 vs Vandy (4/8) 6 vs Vandy (4/8/22) 93, vs. Vandy (4/8/22) PC: 93, vs. Vandy (4/8)

LHP 47 • TOMMY SHEEHAN

6-0 • 209 • GR • Brielle, N.J. • Notre Dame

· Earned the 3.0-inning save in his first career relief

appearances against URI (3/6) Earned his first AU win in 3.2 IP vs. MTSU (3/13)

CAREER STATISTICS

YEAR	ERA	W-L	G/S	ΙP	Н	R	ER	ВВ	K	BAA
2018*	5.74	2-4	14/14	62.2	62	43	40	41	27	.264
2019*	4.58	5-6	15/15	92.1	100	62	47	23	62	.268
2020*	2.70	3-0	4/4	23.1	18	7	7	5	22	.202
2021*	6.75	0-1	2/2	8.0	10	6	6	5	10	.303
2022	6.91	1-0	6/3	14.1	14	11	11	11	11	.264
TOTAL	4.93	11-11	41/37	200.2	204	129	111	85	132	

SEASON HIGHS CAREER HIGHS IP: 3.2, vs. MTSU (3/13) 9.0, two times

13. vs. North Carolina (4/13/19) H: 5, vs. Ole Miss (3/19) R: 5, at Texas A&M (3/27) 11, vs. North Carolina (4/13/19) 8, vs. North Carolina (4/13/19) ER: 5, at Texas A&M (3/27) K: 5, vs. Rhode Island (3/6) 9, at UAB (2/14/20) BB: 4, at Texas A&M (3/27) 6. vs. Purdue (2/24/18) 112, vs. North Carolina (4/13/19) PC: 52, vs. MTSU (3/13)

29 • CARSON SKIPPER

6-2 • 211 • SR • Trussville, Ala. • Hewitt-Trussville

• Picked up the win in 2.2 IP vs. Vandy (4/8)

Earned the win in 3.1 IP in the opener at LSU (3/31)

Pitched a career high 5.2 IP in the series opener against Middle Tennessee (3/11)

Named to the NCBWA Stopper of the Year watch list for the second straight season

CAREER STATISTICS

YEAR	ERA	W-L	G/S	IP	н	R	ER	BB	K	BAA	
2019	7.46	3-3	17/8	35.0	45	33	29	23	38	.306	
2020	1.00	0-0	7/0	9.0	5	1	1	3	12	.167	
2021	4.25	2-2	19/0	29.2	29	16	14	9	37	.248	
2022	3.25	3-0	10/0	27.2	25	15	10	6	25	.240	
TOTAL	4.80	8-5	53/8	101.1	104	65	54	41	112	.261	

SEASON HIGHS IP: 5.2, vs. MTSU (3/11) **H:** 6, vs. MTSU (3/11) R: 5, vs. Ole Miss (3/17) ER: 4, at Texas A&M (3/25)

K: 4 three times BB: 2, two times PC: 71. vs. MTSU (3/11)

CAREER HIGHS 5.2, vs. MTSU (3/11/22) 6, vs. MTSU (3/11/22) 5, three times 5, vs. Arkansas (4/5/19) 8. vs. AAMU (2/19/19) 4, at Georgia Tech (4/16/19)

78. vs. Arkansas (4/5/19)

3, four times

3. three times

5. two times

3, two times

67, at Georgia (5/1/21)

5. vs. Alabama (3/26/19)

91, at South Alabama (3/12/19)

32 • CARSON SWILLING RHP

5-11 • 196 • SO • Smiths Station, Ala. • Smiths

Turned in 1.2 scoreless IP at LSU (4/1)

Pitched a season-high 3.1 scoreless innings and struck out four vs. Ole Miss (3/17)

CAREER STATISTICS

ı	YEAR	ERA	W-L	G/S	IP	Н	R	ER	BB	K	BAA
ı	2021	3.34	1-2	21/0	29.2	28	15	11	14	33	.248
	2022	5.17	0-2	10/0	15.2	14	9	9	9	18	.246
	TOTAL	3.97	1-4	31/0	45.1	42	24	20	23	51	.247

SEASON HIGHS CAREER HIGHS IP: 3.1. vs. Ole Miss (3/17) 3.2. at Lipscomb (3/16/21) H: 3, two times 5, at Georgia (5/1/21)

R: 3, vs. Vandy (4/9) ER: 3, vs. Vandy (4/9) K: 5, at Texas A&M (3/26) **BB:** 2, three times PC: 58, vs. Ole Miss (3/17)

22 • GARRETT WADE LHP

6-3 • 199 • R-JR • Hartselle, Ala. • Hartselle

· Made his first appearance since March 2020 vs. TTU

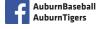
CAREER STATISTICS

BB: 2. vs. Texas Tech (2/19)

PC: 15, vs. Texas Tech (2/19)

YEAR	ERA	W-L	G/S	ΙP	Н	R	ER	BB	K	BAA
2019	4.86	3-0	15/7	33.1	33	23	18	27	41	.260
2020	0.00	0-0	4/0	4.0	1	0	0	4	5	.100
2022	10.80	0-0	4/0	1.2	0	2	2	3	3	.000
TOTAL	L 4.62	3-0	23/7	39.0	34	25	20	34	49	.239

SEASON HIGHS CAREER HIGHS IP: 1.0, vs. UAB (3/2) 5.0, two times H: --6. vs. ISU (4/9/19) R: 1, two times 5, vs. JSU (4/9/19) 5, vs. JSU (4/9/19) ER: 1, two times K: 1. three times 8, two times





PITCHING CAREERS

CHASE ALLSUP'S CAREER APPEARANCES

2022 -	FRESHMAN YEAR											
Date	Opp (Res.)	DEC	QS	ΙP	Н	R	ER	BB	50	HR	ERA	NP
2/20	vs. Kansas State (W, 12-1)	-	-	1.0	0	0	0	0	3	0	0.00	14
2/25	YALE (W, 9-0)	-	-	1.0	0	0	0	2	2	0	0.00	25
3/2	UAB (W, 16-1)	-	-	1.0	0	0	0	1	2	0	0.00	20
3/9	vs. Tennessee Tech (W, 4-3)	-	-	2.0	2	0	0	1	3	0	0.00	39
3/13	MIDDLE TENNESSEE-G1 (W, 1	10-7) -	-	1.1	3	1	0	1	3	0	0.00	35
3/18	#1 OLE MISS (W, 19-5)	-	-	1.1	2	4	2	2	2	1	2.35	49
3/26	at Texas A&M (L, 4-5 [11])	-	-	0.1	0	0	0	0	0	0	2.25	1
3/27	at Texas A&M (W, 13-9)	W	-	1.0	0	1	0	1	0	0	2.00	19
4/5	at UAB (W, 6-4)	S	-	2.1	2	1	1	0	2	1	2.38	34
4/12	SAMFORD (W, 4-1)	-	-	2.0	1	0	0	0	5	0	2.03	33

JOHN ARMSTRONG'S CAREER APPEARANCES

2022 -	FRESHMAN YEAR											
Date	Opp (Res.)	DEC	QS	ΙP	Н	R	ER	BB	50	HR	ERA	NP
2/18	vs. Oklahoma (L, 0-3)	-	-	1.0	0	0	0	0	1	0	0.00	8
2/19	vs. #12 Texas Tech (W, 2-1)	-	-	0.2	0	0	0	1	0	0	0.00	13
2/25	YALE (W, 9-0)	-	-	0.2	0	0	0	0	2	0	0.00	9
2/26	YALE-G2 (L, 4-5 [10])	-	-	0.2	1	0	0	0	1	0	0.00	12
3/1	ALABAMA STATE (W, 13-7)	-	-	0.2	1	0	0	0	2	0	0.00	16
3/9	vs. Tennessee Tech (W, 4-3)	-	-	0.1	1	0	0	0	1	0	0.00	5
3/11	MIDDLE TENNESSEE (L, 8-10)	-	-	0.1	0	3	0	2	1	0	0.00	18
3/17	#1 OLE MISS (L, 6-13)	-	-	0.0	2	3	2	2	0	0	4.15	19
3/22	vs. South Alabama (W, 13-12)	-	-	0.1	0	0	0	0	0	0	3.86	4
3/29	JAX STATE (L, 2-5)	-	-	1.1	1	0	0	1	0	0	3.00	26

JORDAN ARMSTRONG'S CAREER APPEARANCES

*-Starter	
-----------	--

J.cu.												
2019 -	FRESHMAN YEAR AT CHATTAHO	OCH	EE V	ALLE	Υ							
Date	Opp (Res.)	DEC	QS	ΙP	Н	R	ER	BB	50	HR	ERA	NP
2/2	*vs. Gordon State (L, 2-6)	L	-	4.0	3	6	5	4	2	1	11.25	
2/9	*at Pensacola State (W, 9-3)	W	-	5.2	7	3	2	1	9	0	6.52	
2/15	ABRAHAM BALDWIN (W, 11-7)	-	-	2.0	2	2	2	1	2	0	6.94	
2/22	at Tallahassee (W, 6-4)	W	-	4.1	5	1	1	2	4	0	5.63	
3/5	GORDON STATE (L, 2-12)	-	-	1.0	1	0	0	0	2	0	5.29	
3/5	*at Wallace-Selma (W, 7-4)	W	Χ	7.0	4	3	3	2	5	0	4.88	
3/16	*ENTERPRISE STATE (W, 10-2)	W	-	5.0	2	1	0	1	6	0	4.03	
3/23	at Lawson State (L, 1-6)	-	-	3.0	2	1	1	0	2	0	3.94	
3/30	*at Coastal Alabama-BM (W, 9-8	3) -	-	5.0	11	3	1	2	2	0	3.65	
4/7	*at Coastal Alabama-BR (L, 2-3)	L	Χ	6.1	8	3	3	2	9	2	3.74	
4/12	*at Coastal Alabama-MO (L, 1-2)	L	Χ	6.0	2	2	1	2	7	0	3.47	
4/20	*BISHOP STATE (W, 3-2)	W	Χ	6.0	2	2	2	2	7	0	3.42	
4/27	*WALLACE-DOTHAN (W, 4-0)	W	Χ	7.0	3	0	0	3	3	0	3.03	
5/4	*LURLEEN B. WALLACE (W, 12-2)	W	-	3.0	2	0	0	3	3	0	2.89	
5/10	*at Wallace State (W, 7-2)	W	Χ	6.0	5	2	2	2	7	0	2.90	
5/15	*vs. Lurleen B. Wallace (W, 9-8)	-	-	3.0	4	3	3	1	5	1	3.15	
5/27	*vs. Central Arizona (L. 2-10)	L	-	4.2	7	6	2	1	2	0	3.19	

2020 - SOPHOMORE YEAR AT CHATTAHOOCHE VALLEY

Date	Upp (Res.)	DEC	ŲS	IP.	<u>H</u>	<u> </u>	ER	BB	<u>50</u>	HR	ERA	NP.
2/1	*at LaGrange (W, 11-5)	-	-	4.0	8	3	2	0	6	0	4.50	
2/8	*vs. St. Johns River State (L, 1-2)	L	-	5.0	6	2	2	1	8	0	4.00	
2/15	*SNEAD STATE (L, 1-4)	L	-	6.0	7	4	4	0	9	1	4.80	
2/22	*at Tallahassee (W, 7-1)	W	Χ	7.0	4	1	0	0	9	0	3.27	
2/29	*at Gordon State (L, 5-6)	-	-	6.0	6	5	2	3	3	0	3.21	
3/8	*COASTAL ALABAMA-BM (W, 1-0)	W	Χ	7.0	3	0	0	0	6	0	2.57	

2021 - JUNIOR YEAR AT CHATTAHOOCHE VALLEY

Opp (Res.)	DEC	QS	ΙP	Н	R	ER	BB	50	HR	ERA	NP
*GORDON STATE (W, 7-2)	-	-	1.0	0	0	0	1	2	0	0.00	
*CALHOUN (W, 10-0)	W	-	4.0	1	0	0	1	4	0	0.00	
*vs. John A. Logan (W, 8-2)	W	-	5.0	3	2	1	0	7	0	0.90	
*at Snead State (W, 13-5)	W	-	4.0	4	4	4	4	6	1	3.21	
*at Coastal Alabama-Mo (W, 1-0)) W	Χ	7.0	3	0	0	1	6	0	2.14	
*at Wallace-Selma (W, 14-1)	W	-	5.0	2	1	0	2	4	0	1.73	
*COASTAL ALABAMA-BR (W, 4-1)	W	Χ	7.0	5	1	1	1	10	0	1.64	
*at Coastal Alabama-BM (L, 3-4)	-	-	5.0	6	3	2	3	3	0	1.89	
*ENTERPRISE STATE (W, 5-0)	W	Χ	7.0	4	0	0	0	8	0	1.60	
*LURLEEN B. WALLACE (W, 4-3)	W	Χ	6.0	4	3	2	0	8	0	1.76	
*vs. Bishop State (W, 10-0)	W	-	5.0	2	0	0	0	5	0	1.61	
*WALLACE-DOTHAN (W, 8-3)	W	Χ	7.0	4	3	1	1	7	0	1.57	
*at Coastal Alabama-Mo (W, 14-6)	W	-	8.0	10	6	2	1	9	0	1.65	
	Opp (Res.) *GORDON STATE (W, 7-2) *CALHOUN (W, 10-0) *vs. John A. Logan (W, 8-2) *at Snead State (W, 13-5) *at Coastal Alabama-Mo (W, 1-0) *at Wallace-Selma (W, 14-1) *COASTAL ALABAMA-BR (W, 4-1) *at Coastal Alabama-BM (L, 3-4) *ENTERPRISE STATE (W, 5-0) *LURLEEN B. WALLACE (W, 4-3) *vs. Bishop State (W, 10-0) *WALLACE-DOTHAN (W, 8-3)	Opp (Res.) DEC *GORDON STATE (W, 7-2) - *CALHOUN (W, 10-0) W *vs. John A. Logan (W, 8-2) W *at Snead State (W, 13-5) W *at Coastal Alabama-Mo (W, 1-0) W *at Wallace-Selma (W, 14-1) W *COASTAL ALABAMA-BR (W, 4-1) W *at Coastal Alabama-BM (L, 3-4) - *ENTERPRISE STATE (W, 5-0) W *LURLEEN B. WALLACE (W, 4-3) W *vs. Bishop State (W, 10-0) W *WALLACE-DOTHAN (W, 8-3) W	Opp (Res.) DEC QS *GORDON STATE (W, 7-2) - - *CALHOUN (W, 10-0) W - *vs. John A. Logan (W, 8-2) W - *at Snead State (W, 13-5) W - *at Coastal Alabama-Mo (W, 1-0) W X *at Wallace-Selma (W, 14-1) W - *COASTAL ALABAMA-BR (W, 4-1) W X *at Coastal Alabama-BM (L, 3-4) - - *ENTERPRISE STATE (W, 5-0) W X *LURLEEN B. WALLACE (W, 4-3) W X *VS. Bishop State (W, 10-0) W - *WALLACE-DOTHAN (W, 8-3) W X	*CORDON STATE (W, 7-2) 1.0 *CALHOUN (W, 10-0) W - 4.0 *vs. John A. Logan (W, 8-2) W - 5.0 *at Snead State (W, 13-5) W - 7.0 *at Wallace-Selma (W, 14-1) W X 7.0 *at Wallace-Selma (W, 14-1) W X 7.0 *at Coastal Alabama-BM (L, 3-4) - 5.0 *ENTERPRISE STATE (W, 5-0) W X 7.0 *LURLEEN B. WALLACE (W, 4-3) W X 6.0 *vs. Bishop State (W, 10-0) W - 5.0 *WALLACE-DOTHAN (W, 8-3) W X 7.0	Opp (Res.) DEC QS IP H *GORDON STATE (W, 7-2) - - 1.0 0 *CALHOUN (W, 10-0) W - 4.0 1 *vs. John A. Logan (W, 8-2) W - 5.0 3 *at Snead State (W, 13-5) W - 4.0 3 *at Coastal Alabama-Mo (W, 1-0) W 7.0 3 *at Wallace-Selma (W, 14-1) W - 5.0 2 *COASTAL ALABAMA-BR (W, 4-1) W X 7.0 5 *at Coastal Alabama-BM (L, 3-4) - - 5.0 6 *ENTERPRISE STATE (W, 5-0) W X 7.0 4 *LURLEEN B. WALLACE (W, 4-3) W X 6.0 4 *Vs. Bishop State (W, 10-0) W - 5.0 2 *WALLACE-DOTHAN (W, 8-3) W X 7.0 4	Opp (Res.) DEC QS IP H R *GORDON STATE (W, 7-2) - - 1.0 0 0 *CALHOUN (W, 10-0) W - 4.0 1 0 *vs. John A. Logan (W, 8-2) W - 5.0 3 2 *at Snead State (W, 13-5) W - 5.0 3 2 *at Coastal Alabama-Mo (W, 1-0) W - 5.0 2 1 *COASTAL ALABAMA-BR (W, 4-1) W X 7.0 5 1 *at Coastal Alabama-BM (L, 3-4) - - 5.0 6 3 *ENTERPRISE STATE (W, 5-0) W X 7.0 4 0 *LURLEEN B. WALLACE (W, 4-3) W X 6.0 4 3 *vs. Bishop State (W, 10-0) W - 5.0 2 0 *WALLACE-DOTHAN (W, 8-3) W X 7.0 4 3	Opp (Res.) DEC QS IP H R ER *GORDON STATE (W, 7-2) - - 1.0 4 4	Opp (Res.) DEC QS IP H R ER BB *GORDON STATE (W, 7-2) - - - 1.0 0 0 0 1 0 0 1 0 0 1 0 0 1 0 0 1 0 0 1 0 0 1 1 0 0 1 1 0 0 1 1 0 0 1 1 0 0 1 1 0 0 1 1 0 0 1 1 0 0 1 1 0 0 1 1 0 0 1 0 0 1 1 0 0 1 1 0 2 1 0 0 1 4 4 4 4 4 4 4 4 4 4 4 4 4 4 4 4 4 4 4	Opp (Res.) DEC QS IP H R ER BB SO *GORDON STATE (W, 7-2) - - - 1.0 0 0 0 1 2 *CALHOUN (W, 10-0) W - 4.0 1 0 0 1 4 *vs. John A. Logan (W, 8-2) W - 5.0 3 2 1 0 7 4 4 4 6 *at Snead State (W, 13-5) W - 4.0 4 4 4 6 *at Wallace-Selma (W, 14-1) W - 5.0 2 1 0 2 4 *COASTAL ALABAMA-BR (W, 4-1) W X 7.0 5 1	Opp (Res.) DEC QS IP H R ER BB SO HR *GORDON STATE (W, 7-2) - - - 1.0 0 0 0 1 2 0 *CALHOUN (W, 10-0) W - 4.0 1 0 0 1 4 0 *vs. John A. Logan (W, 8-2) W - 5.0 3 2 1 0 7 7 0 *at Snead State (W, 13-5) W - 4.0 4 4 4 6 1 *at Coastal Alabama-Mo (W, 1-0) W X 7.0 3 0 0 1 6 0 *at Wallace-Selma (W, 14-1) W X 7.0 5 1 1 1 10 0 *at Coastal Alabama-BM (L, 3-4) - - 5.0 2 1 1 1 1 0 0 *ENTERPRISE STATE (W, 5-0) W X 7.0 4 <td>Opp (Res.) DEC QS IP H R EB SO HR ERA *GORDON STATE (W, 7-2) - - 1.0 0 0 0 1 2 0 0.00 *CALHOUN (W, 10-0) W - 4.0 1 0 0 1 4 0 0.00 *vs. John A. Logan (W, 8-2) W - 5.0 3 2 1 0 7 0 0.00 *at Snead State (W, 13-5) W - 4.0 4 4 4 6 1 3.21 *at Coastal Alabama-Mo (W, 1-0) W X 7.0 3 0 0 1 6 0 2.14 *at Wallace-Selma (W, 14-1) W X 7.0 5 1 1 1 10 0 1.64 *at Coastal Alabama-BM (L, 3-4) - - 5.0 6 3 2 3 3 0 1.64 *at Coast</td>	Opp (Res.) DEC QS IP H R EB SO HR ERA *GORDON STATE (W, 7-2) - - 1.0 0 0 0 1 2 0 0.00 *CALHOUN (W, 10-0) W - 4.0 1 0 0 1 4 0 0.00 *vs. John A. Logan (W, 8-2) W - 5.0 3 2 1 0 7 0 0.00 *at Snead State (W, 13-5) W - 4.0 4 4 4 6 1 3.21 *at Coastal Alabama-Mo (W, 1-0) W X 7.0 3 0 0 1 6 0 2.14 *at Wallace-Selma (W, 14-1) W X 7.0 5 1 1 1 10 0 1.64 *at Coastal Alabama-BM (L, 3-4) - - 5.0 6 3 2 3 3 0 1.64 *at Coast

2022 - SENIOR YEAR

Date	Opp (Res.)	DEC	QS	ΙP	Н	R	ER	BB	50	HR	ERA	NP
2/18	vs. Oklahoma (L, 0-3)	-	-	4.0	1	0	0	2	5	0	0.00	64
2/25	*YALE (W, 9-0)	W	-	5.1	4	0	0	0	11	0	0.00	73
3/4	*RHODE ISLAND (W, 7-2)	-	-	3.0	4	2	2	2	3	1	1.46	70
3/11	*MIDDLE TENNESSEE (L, 8-10)	L	-	0.2	4	4	4	1	0	0	4.15	28
3/19	#1 OLE MISS (L, 2-15)	-	-	1.1	4	1	1	0	3	0	4.40	32
3/25	at Texas A&M (W. 6-5[10])	W	-	3.0	3	N	Ω	Ω	4	Ω	3.63	39

3/29	*JAX STATE (L, 2-5)	-	-	3.0	3	1	1	1	2	0	3.54	41
4/5	at UAB (W,6-4)	W	-	2.1	4	2	2	1	4	1	3.97	44
4/12	SAMEORD (W. 4-1)	S	_	2 N	n	Π	Π	2	6	Π	3 65	45

MASON BARNETT'S CAREER APPEARANCES

	2020 -	FRESHMAN YEAR											
	Date	Opp (Res.)	DEC	QS	ΙP	Н	R	ER	BB	50	HR	ERA	NP
	2/15	ILLINOIS-CHICAGO (W, 7-3)	-	-	1.0	4	3	3	1	2	0	27.00	32
	2/19	OAKLAND (W, 17-1)	-	-	1.0	0	0	0	0	2	0	13.50	10
	2/25	ALABAMA A&M (W, 10-0)	-	-	1.0	0	0	0	1	2	0	9.00	17
	3/1	WRIGHT STATE (W, 6-0)	-	-	1.0	0	0	0	1	2	0	6.75	21
	3/8	CHICAGO STATE (W, 9-0)	-	-	1.0	1	0	0	0	3	0	5.40	19
	3/10	GEORGIA TECH (L, 2-6)	-	-	2.2	0	1	0	0	5	0	3.52	35

2021 - SODHOMODE VEAD

<u> 2021 -</u>	SUPHUMURE YEAR											
Date	Opp (Res.)	DEC	QS	ΙP	Н	R	ER	BB	50	HR	ERA	NP
2/21	*PRESBYTERIAN (W, 2-1 [10])	-	-	4.0	3	0	0	2	4	0	0.00	65
2/26	vs. #25 Oklahoma (L, 3-4 [10])	-	-	1.1	2	1	1	3	1	0	1.69	42
3/6	*#18 BOSTON COLLEGE (W, 16-1)	W	-	5.1	2	1	0	2	3	0	0.84	75
3/13	*LITTLE ROCK (W, 6-0)	W	Χ	7.0	2	0	0	1	9	0	0.51	91
3/20	*at #4 Ole Miss (L, 5-6)	L	-	3.0	5	6	4	2	4	0	2.18	72
3/27	*KENTUCKY (L, 6-7)	-	-	5.1	6	5	5	0	8	2	3.46	84
4/1	at #1 Arkansas (W, 2-1)	S	-	1.0	0	0	0	1	0	0	3.33	15
4/3	at #1 Arkanass (L, 5-6 [10])	-	-	1.2	2	1	1	5	0	0	3.45	45
4/11	#4 MISSISSIPPI STATE (L, 10-19)	-	-	2.0	4	2	2	0	1	0	3.82	33
4/17	at Alabama (L, 9-10)	L	-	1.1	4	2	2	2	1	0	4.22	34
4/21	*JAX STATE (W, 8-7 [10])	-	-	1.0	0	0	0	0	1	0	4.09	14
4/25	#10 FLORIDA (L, 4-6)	L	-	3.0	2	1	0	0	4	0	3.75	42
4/29	at #20 Georgia (L, 0-4)	-	-	1.0	2	2	2	1	2	1	4.14	24
5/6	LSU (L, 3-8)	-	-	1.0	2	1	1	0	2	0	4.26	18
5/15	TEXAS A&M (L, 9-11)	-	-	2.0	1	3	3	1	3	0	4.72	36
5/22	at Missouri (L, 6-7)	L	-	0.0	2	3	3	1	0	0	5.40	14

<u> 2022 -</u>	JUNIOR YEAR											
Date	Opp (Res.)	DEC	QS	ΙP	Н	R	ER	BB	50	HR	ERA	NP
2/20	vs. Kansas State (W, 12-1)	-	-	1.0	0	0	0	1	0	0	0.00	13
2/23	TROY (W, 13-1)	-	-	1.0	0	0	0	0	0	0	0.00	6
2/26	YALE-G1 (W, 4-3)	-	-	1.0	1	0	0	1	0	0	0.00	20
3/2	*UAB (W, 16-1)	W	-	5.0	2	1	1	0	8	0	1.12	66
3/9	*vs. Tennessee Tech (W, 4-3)			4.2	6	3	2	2	5	0	2.13	88
3/17	*#1 OLE MISS (L, 6-13)	L	-	3.0	6	5	5	2	6	2	4.60	64
3/22	*vs. South Alabama (W, 13-12)	-	-	1.0	4	3	3	1	1	0	5.94	39
3/27	at Texas A&M (W, 13-9)	-	-	4.0	2	2	2	2	4	1	5.66	64
4/1	at #12 LSU (L, 2-9)	-	-	1.0	3	1	1	1	2	0	5.82	28
4/5	*at UAB (W, 6-4)	-	-	4.0	3	1	1	3	5	0	5.26	76
4/12	*SAMFORD (W, 4-1)	W	-	5.0	3	1	1	2	6	0	4.70	77

BEN BOSSE'S CAREER APPEARANCES

	2022 -	FRESHMAN YEAR											
	Date	Opp (Res.)	DEC	QS	ΙP	Н	R	ER	BB	50	HR	ERA	NP
	2/25	YALE (W, 9-0)	-	-	1.0	0	0	0	0	3	0	0.00	18
	2/26	YALE-G2 (L, 4-5 [10])	-	-	0.0	0	1	1	1	0	0	9.00	5
	3/2	UAB (W, 16-1)	-	-	1.0	0	0	0	1	0	0	4.50	9
	3/5	RHODE ISLAND-G2 (W, 16-0)	-	-	1.0	0	0	0	0	1	0	3.00	8
	3/13	MIDDLE TENNESSEE-G2 (L, 3-4)	-	-	0.2	0	0	0	0	0	0	2.45	1
ı	3/22	vs. South Alahama (W. 13-12)	_	_	N 1	2	1	1	Π	1	n	4.50	12

TRACE BRIGHT'S CAREER APPEARANCES

NP
59
80
50

20)21	<u>- SOP</u>	<u> </u>	IORE	YEAR
_		_	/-		

ı	2021	JOI HOMORE TEXAR											
	Date	Opp (Res.)	DEC	QS	ΙP	Н	R	ER	BB	50	HR	ERA	NP
	2/19	PRESBYTERIAN (W, 14-3)	-	-	1.0	2	0	0	0	2	0	0.00	28
	2/23	*ALABAMA A&M (W, 18-2 [7])	W	-	4.0	2	2	1	0	7	0	1.80	55
	2/28	*vs. Texas A&M (W, 6-1)	W	Χ	6.0	3	0	0	2	1	0	0.82	86
	3/7	*#18 BOSTON COLLEGE (L, 9-11 [10	0]) -	-	5.0	3	1	1	1	3	0	1.12	69
	3/14	*LITTLE ROCK (L, 6-12)	L	-	4.1	5	6	6	0	5	2	3.54	74
	3/21	*at #4 Ole Miss (L, 11-19)	L	-	1.1	4	7	7	3	2	0	6.23	53
	3/26	KENTUCKY (L, 6-8 [10])	-	-	3.0	5	4	4	2	2	2	6.93	58
	4/2	at #1 Arkansas (L, 5-6)	-	-	1.0	3	3	3	0	2	0	7.71	24
	4/3	at #1 Arkansas (L, 5-6 [10])	L	-	0.2	2	1	1	1	0	0	7.86	11
	4/10	#4 MISSISSIPPI STATE (L, 2-7)	-	-	3.1	1	1	1	1	3	1	7.28	38
	4/13	*at #20 Georgia Tech (W, 7-3)	W	-	4.0	3	2	2	1	1	1	6.95	39
	4/17	at Alabama (L, 9-10)	-	-	1.2	2	2	2	1	3	1	7.13	38
	4/20	*SAMFORD (W, 6-4)	-	-	1.0	1	2	2	1	2	1	7.43	19
	4/23	#10 FLORIDA (L, 2-4)	L	-	1.1	1	2	2	2	2	0	7.65	32
	5/1	*at #20 Georgia (W, 9-7)	W	-	2.0	2	2	2	2	2	0	7.71	42
	5/7	*LSU (L, 6-9)	-	-	1.1	2	2	1	0	0	0	7.68	20
	5/12	at Samford (L, 1-6)	-	-	0.2	1	2	2	1	1	1	7.99	22
	5/16	*TEXAS A&M (W, 5-4)	-	-	4.0	6	3	1	0	3	1	7.49	74
	5/22	*at Missouri (L, 6-7)	-	-	3.1	5	0	0	0	2	0	6.98	40





_	2022 AUDUKN DAJEDA		ייות	IL 14	012	3							
2022 Date	- JUNIOR YEAR Opp (Res.)	DEC	ns	ID	н р	ED	BB C	0 HR	ERA	NP	2027	TYLER DRABICK'S CAREER APPEARANCES - GRADUATE YEAR	
2/20	• • • • • • • • • • • • • • • • • • • •	W		5.0			2		0.00	75	Date		NP
2/26		-		6.0			3		0.00	83	3/1	ALABAMA STATE (W, 13-7) W - 2.1 1 1 1 2 5 0 3.86	46
3/5	*RHODE ISLAND-G2 (W, 12-0)	W		6.0				8 0	0.00	78	3/5	RHODE ISLAND-G1 (W, 16-0) 0.1 0 0 0 1 1 0 3.38	13
3/13	*MIDDLE TENNESSEE-G2 (L, 3-4) -		6.0			3	4 0	1.17	91	3/13	MIDDLE TENNESSEE-G1 (W, 10-7) 0.1 0 0 0 0 0 3.00	3
3/19	*#1 OLE MISS (L, 2-15)	L		4.1			2		1.98	82	3/18		22
3/26		-		5.0				6 0	2.23	79	3/22	* * *	10
4/1 4/9	*at #12 LSU (L, 2-9) *#12 VANDERBILT (L, 4-19)	L L		4.1 3.1			4	6 1 3 2		93 69	3/29 4/9		28 33
4/3	#12 VANDERBIET (E, 4-13)	_	_	١.١	0 0	U	J	J 2	3.03	00	4/3	#12 VANDERDIET (E, 4-13)	23
	BLAKE BURKHALT	ER'S	CAF	₹EER	APP	EAR/	ANCE:	5				BROOKS FULLER'S CAREER APPEARANCES	
2020	I - FRESHMAN YEAR											- FRESHMAN YEAR	
Date		DEC						0 HR		NP.	Date	- 11 ' - '	<u>NP</u>
2/15	ILLINOIS-CHICAGO (W, 7-3)	-			1 0		1 1		0.00 4.50	14 20	2/16	* * *	21
2/23 2/26		-	-		1 0			0 0 2 0		23	2/20 3/2	*ALABAMA A6M (W, 10-2) 3.0 2 2 0 2 3 0 2.25 CINCINNATI (W, 9-5) 1.2 0 0 0 0 1 0 1.59	46 14
3/8	CHICAGO STATE (W, 9-0)	_	_				0		2.08	8	3/5	UT MARTIN (W, 15-9) - 2.2 2 3 0 3 0 0 1.08	42
-,-	, , , , , ,										3/9	UTSA (W, 8-3) 1.0 0 0 0 1 0 0 0.96	17
2021	- SOPHOMORE YEAR										3/16		63
Date		DEC						0 HR		NP	3/23		67
2/20		-					1		0.00	25	3/30		88
2/24 2/28		-		1.0 1.0	0 0		0 1	2 0 0 0	0.00	19 11	4/5 4/9	*#9 ARKANSAS (L, 6-9) 3.1 3 3 2 4 4 0 2.52 JACKSONVILLE STATE (L, 6-11) 0.0 0 1 1 2 0 0 2.88	76 15
3/7	#18 BOSTON COLLEGE (L,9-11 [10]) -		2.1			1		0.00	35	4/13		93
3/13		-			2 0			4 0	0.00	34	4/20		79
3/16	at Lipscomb (W, 9-7)	-		0.2			2		1.12	25	4/26		37
3/20	* * *	-		1.0		-		0 0	1.00	18	5/4	*ALABAMA (L, 6-7) 3.0 3 2 2 2 3 0 3.35	61
3/27	* * *	-		1.2			1			22	5/11	#7 GEORGIA (L, 8-10) 0.2 0 0 0 0 1 0 3.29	4
4/2 4/11	at #1 Arkansas (L, 5-6) #4 MISSISSIPPI STATE (L, 10-19)			0.2				0 0 1 0	1.59 1.54	19 14	5/14 5/17		36 16
4/11		' - -		2.0			0		1.98	31	5/18		3
5/1	at #20 Georgia (W, 9-7)	_		1.0			1		1.84	21	5/22		17
5/7	LSU (L, 6-9)	-	-	0.2	0 0	0	0	1 0	1.76	8	5/23		2
5/12		-			1 1			1 0	2.20	27			
5/15	TEXAS A&M (L, 9-11)	-		0.2				1 0	2.12	8) - SOPHOMORE YEAR	
5/18		W		2.1 1.2				4 0 4 0	1.86 1.71	48 31	Date		<u>NP</u> 34
5/22	at Missouri (L, 6-7)	-	-	1.2	1 0	U	U	4 U	1.71	31	2/16		60
2022	- JUNIOR YEAR										3/10		42
Date	Opp (Res.)	DEC	QS	IP	H R	ER	BB S	O HR	ERA	NP	'		
2/19	vs. #12 Texas Tech (W, 2-1)	S	-		0 0		0	1 0	0.00	16		- JUNIOR YEAR	
2/26		W	-		0 0		0	2 0	0.00	21	Date	- 11	NP
3/1	ALABAMA STATE (W, 13-7)	-	-		2 1		0	2 0	1.69	21	2/19	, , ,	15
3/4 3/9	RHODE ISLAND (W, 7-2) vs. Tennessee Tech (W, 4-3)	S W	_	1.1	1 0		0	4 0 4 0	1.23 1.04	26 19	2/21	· · · · · · · · · · · · · · · · · · ·	38 58
3/13	MIDDLE TENNESSEE-G1 (W, 10-7		_		0 0		0	2 0	0.84	34	3/5	#18 BOSTON COLLEGE (L, 2-8) 1.2 1 3 2 1 3 1 10.80	34
3/13	MIDDLE TENNESSEE-G2 (L, 3-4)		_		0 0		0	0 0	0.77	21	3/9	at UAB (W, 6-5) 0.0 1 3 3 2 0 0 14.85	17
3/19	#1 OLE MISS (L, 2-15)	-	-	0.2	5 5	5	0	1 3	4.38	19	3/14	LITTLE ROCK (L, 6-12) 0.2 2 0 0 0 0 13.50	9
3/22		W	-		1 1		1	3 0	3.60	50	3/20		47
3/25		S	-		0 0		0	3 0	3.38	14	3/27	· · ·	36
3/27 3/31	* * *	- S	-		2 1			2 0 2 0	3.71 3.86	23 30	4/2 4/11	at #1 Arkansas (L, 5-6) - 0.0 0 0 0 1 0 0 8.25 #4 MISSISSIPPI STATE (L, 10-19) - 1.0 2 3 3 0 1 1 9.69	5 18
4/2	at #12 LSU (W, 6-4)	5	-		1 1			3 1		36	4/21		
4/8	#12 VANDERBILT (W, 5-1)		_		0 0						5/7	LSU (L, 6-9) - 0.1 0 0 0 0 0 9.42	4
											5/12		16
	PARKER CARLSO	N'S	CARE	EER A	PPE	ARAI	NCES				5/15	, , ,	6
	- FRESHMAN YEAR	D.E.C	0.5		5				A	ND	5/18		22
	Opp (Res.) TROY (W, 13-1)	DEC	ŲS		<u>н к</u> о о			1 0	0.00	<u>NP</u> 8	5/20	at Missouri (W, 15-6) 0.2 2 2 2 2 1 0 8.50	30
	YALE-G2 (L, 4-5 [10])	-	-		2 1			1 1		o 17	2022	- SENIOR YEAR	
3/6	RHODE ISLAND (W, 14-1)	W	_		2 1					40	Date		NP
3/13			-		3 3		0			24	2/23		26
3/29	JAX STATE (L, 2-5)	L	-	1.2	1 2	2	2	2 0	8.59	34	3/1	ALABAMA STATE (W, 13-7) 0.1 3 4 4 2 0 0 27.00	
											3/22	vs. South Alabama (W, 13-12) 0.0 2 2 2 1 0 0 40.50	13
2021	KONNER COPELA			EER	APP	ARA	NCES	<u>i</u>				IOCEDII CONZALEZIC CAREER ARREARANCEC	
Date	 FRESHMAN YEAR AT PENSACOL Opp (Res.) 			IP	H R	FR	BB 9	SO HR	ERA	NP	2021	JOSEPH GONZALEZ'S CAREER APPEARANCES - FRESHMAN YEAR	
1/22		-	-		2 0			2 0				Opp (Res.) DEC QS IP H R ER BB SO HR ERA	NP
1/30) S	-	1.0			0	0 0	0.00		2/20		12
2/8	LURLEEN B. WALLACE (L, 2-3)	-	-		0 0		2	5 0	0.00		2/24		11
2/21	3	-	-		1 0		1	8 0	0.00		2/26	1 1	
2/27				6.0			2	7 0	0.00		3/9		
3/6 3/20	*DELGADO (W, 2-1) *at Chipola (W, 15-5)	W	- -	6.0 3.1	11 4		1 0	8 1 6 0	0.40 1.38		3/14		12 17
4/3	*TALLAHASSEE (W, 9-0)	W		7.0			1	8 0	1.09		3/19		16
4/11	*GULF COAST STATE (W, 5-3)	W						9 0	1.38		3/13		71
4/23	*at Gulf Coast State (W, 10-2)	W	Χ	6.0	9 2	1	2	9 0	1.40		4/3	*at #1 Arkansas (L, 5-6 [10]) 5.0 2 2 2 5 1 0 4.87	86
4/30		W						12 0	1.21		4/11	*#4 MISSISSIPPI STATE (L, 10-19) L - 0.2 7 9 9 1 9 0 8.57	
5/6	*vs. Miami Dade (L, 5-9)	L	-	5.0	6 4	4	2	7 0	1.74		4/17		
יכחכ	- SOPHOMORE YEAR										4/21		55 43
Date		DEC	05	ΙP	Н Р	ER	BB ^q	50 HR	ERA	NP	4/25		43 16
3/1	*ALABAMA STATE (W, 13-7)	-						1 0		52	5/1	at #20 Georgia (W, 9-7) - 2.2 3 2 2 0 3 1 7.59	
4/1	at #12 LSU (L, 2-9)	-	-					0 0		1	5/7	LSU (L, 6-9) 3.1 3 1 1 0 4 0 7.13	51
_	_										5/12	at Samford (L, 1-6) 1.0 0 0 0 1 1 0 6.94	12
	A.ch.com Decembell										4-		





тΔт

	@AUBURNBASEBALL 👸
5/14 TEXAS A&M (W, 5-4) 1.0 0 0 0 0 0 6.75 9	4/5 at UAB (W, 6-4) 0.1 0 0 0 1 0 0 12.46 11
5/16 TEXAS A6M (W, 8-5) W - 3.2 3 2 1 0 3 0 6.37 40 5/22 at Missouri (L, 6-7) - 1.0 2 0 0 0 0 6.21 14	4/9 #12 VANDERBILT (L, 4-19) 1.0 5 3 3 0 1 0 15.19 31
5/25 vs. #11 Ole Miss (L, 4-7) - 0.1 0 0 0 0 0 6.17 3	NATE LARUE'S CAREER APPEARANCES
2022 - SOPHOMORE YEAR	2021 - SOPHOMORE YEAR Date Opp (Res.) DEC QS IP H R ER BB SO HR ERA NP
Date Opp (Res.) DEC QS IP H R ER BB SO HR ERA NP	4/21 JAX STATE (W, 8-7 [10]) 1.0 1 1 1 0 1 1 9.00 17
2/19 *vs. #12 Texas Tech (W, 2-1) W - 5.0 3 0 0 3 5 0 0.00 81	
2/26 *YALE (W, 4-3) 3.0 7 3 3 0 2 0 3.38 47 3/5 *RHODE ISLAND-G1 (W, 16-0) W X 6.2 5 0 0 1 8 0 1.84 89	2022 - JUNIOR YEAR
3/13 *MIDDLE TENNESSEE-G1 (W, 10-7) 1.0 0 0 0 1 0 0 1.72 12	Date Opp (Res.) DEC QS IP H R ER BB SO HR ERA NP
3/29 JAX STATE (L, 2-5) 1.2 0 0 0 0 0 0 1.56 13 4/2 *at #12 LSU (W, 6-4) W X 6.0 9 3 3 2 1 0 2.31 92	2/23 TROY (W, 13-1) 1.0 2 0 0 0 1 0 0.00 17 3/1 ALABAMA STATE (W, 13-7) 2.0 1 0 0 2 2 0 0.00 37
4/10 *#12 VANDERBILT (W, 8-2) W X 9.0 8 2 1 0 8 0 1.95 104	3/9 vs. Tennessee Tech W, 4-3) 0.2 1 0 0 0 1 0 0.00 9
CADE GRANZOW'S CAREER APPEARANCES	3/13 MIDDLE TENNESSEE-G1 (W, 10-7) 0.0 2 1 1 0 0 0 2.45 5 3/18 #1 OLE MISS (W. 19-5) 1.2 1 0 0 1 0 0 1.69 25
2022 - FRESHMAN YEAR	3/18 #1 OLE MISS (W, 19-5) 1.2 1 0 0 1 0 0 1.69 25
Date Opp (Res.) DEC QS IP H R ER BB SO HR ERA NP	HAYDEN MULLINS' CAREER APPEARANCES
2/20 vs. Kansas State (W, 12-1) - 1.0 1 0 0 0 1 0 0.00 16 2/26 YALE-G2 (L, 4-5 [10]) - 0.2 1 0 0 1 1 0 0.00 18	2020 - FRESHMAN YEAR Date Opp (Res.) DEC OS IP H R ER BB SO HR ERA NP
3/2 UAB (W, 16-1) 1.0 1 0 0 0 0 0 0.00 9	2/16 ILLINOIS-CHICAGO (W, 14-0) 1.0 1 0 0 0 1 0 0.00 13
3/5 RHODE ISLAND-G2 (W, 12-0) 1.0 0 0 0 0 2 0 0.00 14 3/22 vs. South Alabama (W, 13-12) 1.2 2 1 1 0 0 0 1.69 24	2/23 UCF (L, 2-12) 1.2 2 3 3 1 4 1 10.12 38 2/26 ALABAMA A&M (W, 12-6) W - 1.1 0 0 0 0 2 0 6.75 14
4/9 #12 VANDERBILT (L, 4-19) 1.2 2 1 1 1 0 0 2.57 30	3/1 WRIGHT STATE (W, 6-0) 0.2 0 0 0 2 1 0 5.79 18
CAM HILL'S CAREER APPEARANCES	3/11 WOFFORD (L, 3-4) 2.2 1 0 0 3 2 0 3.68 52
2021 - FRESHMAN YEAR	2021 - SOPHOMORE YEAR
Date Opp (Res.) DEC QS IP H R R BB SO HR ERA NP 2/21 PRESBYTERIAN (W, 2-1 [10]) W - 1.0 0 0 0 2 0 0.00 12	Date Opp (Res.) DEC QS IP H R R BB SO HR ERA NP 2/20 PRESBYTERIAN (W, 6-1) W - 1.0 2 0 0 1 2 0 0.00 29
2/21 PRESBYTERIAN (W, 2-1 [10]) W - 1.0 0 0 0 0 2 0 0.00 12 2/28 vs. Texas A&M (W, 6-1) 1.0 1 1 1 1 2 0 4.50 29	2/20 PRESBYTERIAN (W, 6-1) W - 1.0 2 0 0 1 2 0 0.00 29 2/24 ALABAMA A&M (W, 33-0) 1.0 0 0 0 0 2 0 0.00 17
3/7 #18 BOSTON COLLEGE (L, 9-11 [10]) 0.2 4 5 5 0 0 0 20.25 30	2/26 vs. #25 Oklahoma (L, 3-4 [10]) 0.0 1 0 0 1 0 0 0.00 10
3/14 LITTLE ROCK (L, 6-12) 0.1 3 4 4 1 0 0 30.00 20 3/21 at #4 Ole Miss (L, 11-19) 0.0 2 3 2 3 0 0 36.00 22	3/6 #18 BOSTON COLLEGE (W, 16-1) 2.0 0 0 0 1 4 0 0.00 31 3/9 at UAB (W, 6-5) W - 4.0 2 1 0 0 8 0 0.00 56
3/27 KENTUCKY (L, 4-6) 1.0 0 0 0 0 1 0 27.00 10	3/14 LITTLE ROCK (L, 6-12) 3.0 3 1 1 0 3 0 0.82 34
4/13 at #20 Georgia Tech (W, 7-3) 0.1 1 1 1 2 1 0 27.00 15 4/21 JAX STATE (W, 8-7 [10]) W - 1.0 0 0 0 1 0 0 21.94 9	4/11 #4 MISSISSIPPI STATE (L, 10-19) 0.1 2 2 2 1 0 0 2.38 18
5/12 at Samford (L, 1-6) - 1.0 2 1 1 0 1 0 19.89 23	2022 - JUNIOR YEAR
5/18 NORTH ALABAMA (W, 14-6) 0.2 1 1 1 3 1 0 19.29 35	Date Opp (Res.) DEC QS IP H R ER BB SO HR ERA NP
2022 - SOPHOMORE YEAR	2/18 VS. OKIAITOTTIS (L, U-3) L - 2.0 2 3 3 2 0 1 15.50 36 2/23 TROY (W. 13-1) W - 2.0 1 0 0 0 2 0 5.75 29
Date Opp (Res.) DEC QS IP H R ER BB SO HR ERA NP	2/26 YALE-G2 (L, 4-5) 0.1 1 1 1 1 0 8.31 20
3/5 RHODE ISLAND-G1 (W, 16-0) 1.0 0 0 0 0 1 0 0.00 11	3/6 *RHODE ISLAND (W, 14-1) 3.0 1 0 0 2 5 0 4.91 64 3/18 *#1 OLE MISS (W, 19-5) W - 5.0 2 1 1 4 3 0 3.65 88
CHASE ISBELLS' CAREER APPEARANCES	3/25 *at Texas A&M (W, 6-5 [10]) 3.0 4 1 1 0 5 0 3.52 54
2020 - FRESHMAN YEAR AT SAMFORD Date Opp (Res.) DEC OS IP H R ER BB SO HR ERA NP	3/31 *at LSU (W, 6-5) 4.0 3 2 2 2 7 2 3.72 86 4/8 *#12 VANDERBILT (W, 5-1) 4.1 1 0 0 6 9 0 3.04 93
2/14 UNC ASHEVILLE (W, 15-1) 1.0 0 0 0 1 2 0 0.00 -	,,,,,,,,,,,,,,,,,,,,,,,,,,,,,,,,,,,,,,,
2/20 at Belmont (L, 4-9) - 1.0 1 2 0 2 1 0 0.00 - 2/23 at Lipscomb (W, 7-3) - 0.1 1 1 1 2 0 0 3.86 18	TOMMY SHEEHAN'S CAREER APPEARANCES 2018 - FRESHMAN YEAR AT NOTRE DAME
3/1 NORTHERN KENTUCKY (W, 10-5) W - 2.0 1 1 1 2 1 0 4.15 -	Date Opp (Res.) DEC QS IP H R ER BB SO HR ERA NP
3/10 ALABAMA A&M (W, 5-1) 1.0 0 0 0 0 2 0 3.38 -	2/17 *at LSU (W, 10-5) W - 5.0 6 4 4 3 2 1 7.20 75 2/24 *vs.Purdue (W, 4-2) 5.0 4 2 2 6 2 0 5.40 83
2021 - SOPHOMORE YEAR AT SAMFORD	3/3 *vs. Seton Hall (W, 9-8) 1.1 1 4 3 4 2 0 7.15 40
Date Opp (Res.) DEC QS IP H R ER BB SO HR ERA NP	3/10 *at Miami (L, 0-9) L X 6.0 4 2 2 2 2 1 5.71 81
2/19 UT MARTIN (W, 5-3) 2.0 0 0 0 0 1 0 0.00 - 2/21 UT MARTIN (W, 3-1) S - 2.0 0 0 0 5 0 0.00 -	3/17 *at Florida State (L, 4-6) - 4.1 2 2 1 5 1 0 4.98 85
2/28 at Florida (L, 9-10) L - 1.1 2 1 0 2 2 0 0.00 -	3/24 *WAKE FOREST (W, 7-6) 4.0 5 4 4 4 2 1 5.61 73
3/3 JACKSONVILLE STATE (W, 10-9) S - 2.0 0 0 0 1 2 0 0.00 -	3/31 *at Duke (L, 3-6) L - 6.0 5 4 3 3 0 0 5.40 93
3/7 TOLEDO (W 16-8) 1.0 1 1 1 0 3 0 1.08 -	3/31 *at Duke (L, 3-6) L - 6.0 5 4 3 3 0 0 5.40 93 4/8 *CLEMSON (L, 3-6) L - 6.0 6 6 6 3 3 3 5.97 105
3/7 TOLEDO (W, 16-8) 1.0 1 1 1 0 3 0 1.08 - 3/9 at Troy (W, 6-5) S - 1.0 3 1 1 0 2 0 1.93 25	3/31 *at Duke (L, 3-6) L - 6.0 5 4 3 3 0 0 5.40 93 4/8 *CLEMSON (L, 3-6) L - 6.0 6 6 6 3 3 3 5.97 105 4/14 *at NC State (L, 2-12) L - 4.2 8 6 6 2 1 0 6.59 95 4/25 *VALPARAISO (W, 6-5) W X 6.0 4 1 1 3 3 4 1 5.96 95
3/9 at Troy (W, 6-5) S - 1.0 3 1 1 0 2 0 1.93 25 3/13 at Texas A&M (L, 2-5) - 1.0 1 0 0 0 2 0 1.74 21	3/31 *at Duke (L, 3-6) L - 6.0 5 4 3 3 0 0 5.40 93 4/8 *CLEMSON (L, 3-6) L - 6.0 6 6 6 3 3 3 5.97 105 4/14 *at NC State (L, 2-12) L - 4.2 8 6 6 2 1 0 6.59 95 4/25 *VALPARAISO (W, 6-5) W X 6.0 4 1 1 1 3 4 1 5.96 95 5/1 *WESTERN MICHIGAN (W, 14-4) 4.0 4 1 1 1 2 0 5.68 63
3/9 at Troy (W, 6-5) S - 1.0 3 1 1 0 2 0 1.93 25	3/31 *at Duke (L, 3-6) L - 6.0 5 4 3 3 0 0 5.40 93 4/8 *CLEMSON (L, 3-6) L - 6.0 6 6 6 3 3 3 5.97 105 4/14 *at NC State (L, 2-12) L - 4.2 8 6 6 2 1 0 6.59 95 4/25 *VALPARAISO (W, 6-5) W X 6.0 4 1 1 3 3 4 1 5.96 95
3/9 at Troy (W, 6-5) S - 1.0 3 1 1 0 2 0 1.93 25 3/13 at Texas A&M (L, 2-5) 1.0 1 0 0 0 2 0 1.74 21 3/20 at UNC Greensboro (W, 6-1) - 1.0 0 0 0 0 1 0 0 1.59 15 3/21 at UNC Greensboro (W, 8-3) - 1.0 0 0 0 0 0 0 1.46 12 3/23 at UAB (W, 5-1) S - 1.0 0 0 0 0 0 3 0 1.35 -	3/31 *at Duke (L, 3-6)
3/9 at Troy (W, 6-5) S - 1.0 3 1 1 0 2 0 1.93 25 3/13 at Texas A&M (L, 2-5) 1.0 1 0 0 0 2 0 1.74 21 3/20 at UNC Greensboro (W, 6-1) 1.0 0 0 0 0 0 0 1 1 0 1.59 15 3/21 at UNC Greensboro (W, 8-3) - 1.0 0 0 0 0 0 0 1.46 12 3/23 at UAB (W, 5-1) S - 1.0 0 0 0 0 0 1 0 1.35 - 3/26 ETSU (W, 7-3) - 1.0 0 0 0 0 1 0 1.26 -	3/31
3/9 at Troy (W, 6-5) S - 1.0 3 1 1 0 2 0 1.93 25 3/13 at Texas A&M (L, 2-5) - 1.0 1 0 0 0 2 0 1.74 21 3/20 at UNC Greensboro (W, 6-1) - 1.0 0 0 0 0 1 0 1.59 15 3/21 at UAB (W, 5-1) S - 1.0 0 0 0 0 0 1 0 1.55 12 3/23 at UAB (W, 5-1) S - 1.0 0 0 0 0 0 1 0 1.35 - 3/26 ETSU (W, 7-3) - 1.0 0 0 0 0 1 0 1.26 - 4/2 VMI (W, 7-6) W - 1.0 0 0 0 0 1 1 0 1.17 - 4/3 VMI (W, 7-6) S - 1.0 0 0 0 0 0 1 1 0 1.17 -	3/31 *at Duke (L, 3-6)
3/9 at Troy (W, 6-5) S - 1.0 3 1 1 0 2 0 1.93 25 3/13 at Texas A&M (L, 2-5) - 1.0 1 0 0 0 2 0 1.74 21 3/20 at UNC Greensboro (W, 6-1) - 1.0 0 0 0 0 1 0 1.59 15 3/21 at UNC Greensboro (W, 8-3) - 1.0 0 0 0 0 0 0 1 1 0 1.35 12 3/23 at UAB (W, 5-1) S - 1.0 0 0 0 0 0 1 0 1.35 - 3/26 ETSU (W, 7-3) - 1.0 0 0 0 0 1 0 1.26 - 4/2 VMI (W, 7-6) W - 1.0 0 0 0 0 1 1 0 1.17 - 4/3 VMI (W, 7-6) S - 1.0 0 0 0 0 1 1 0 1.56 - 4/6 TROY (W, 4-3) W - 1.0 1 1 1 0 0 1 1.56 -	3/31 *at Duke (L, 3-6)
3/9 at Troy (W, 6-5) S - 1.0 3 1 1 0 2 0 1.93 25 3/13 at Texas A6M (L, 2-5) - 1.0 1 0 0 0 2 0 1.74 21 3/20 at UNC Greensboro (W, 6-1) - 1.0 0 0 0 0 0 0 1 1 0 0 1.59 15 3/21 at UNC Greensboro (W, 8-3) S - 1.0 0 0 0 0 0 0 1 1 0 1.59 15 3/23 at UAB (W, 5-1) S - 1.0 0 0 0 0 0 0 1 1.46 12 3/26 ETSU (W, 7-3) - 1.0 0 0 0 0 0 1 0 1.26 - 4/2 VMI (W, 7-6) W - 1.0 0 0 0 0 1 1 0 1.77 - 4/3 VMI (W, 7-6) S - 1.0 0 0 0 0 0 1 1 0 1.17 - 4/6 TROY (W, 4-3) W - 1.0 1 1 1 0 0 1 1.56 - 4/11 THE CITADEL (W, 8-4) - 1.0 1 0 0 0 1 0 1.47 - 4/16 at Western Carolina (W, 8-5) - 1.0 1 2 2 2 0 0 2.33 -	3/31 *at Duke (L, 3-6)
3/9 at Troy (W, 6-5) S - 1.0 3 1 1 0 2 0 1.93 25 3/13 at Texas A6M (L, 2-5) - 1.0 1 0 0 0 2 0 1.74 21 3/20 at UNC Greensboro (W, 6-1) - 1.0 0 0 0 0 0 0 1 0 1.59 15 3/21 at UNC Greensboro (W, 8-3) S - 1.0 0 0 0 0 0 0 1 1 0 1.59 15 3/23 at UAB (W, 5-1) S - 1.0 0 0 0 0 0 0 1 1.6 12 3/26 ETSU (W, 7-3) - 1.0 0 0 0 0 0 1 0 1.26 - 4/2 VMI (W, 7-6) W - 1.0 0 0 0 0 1 1 0 1.77 - 4/3 VMI (W, 7-6) S - 1.0 0 0 0 0 1 1 0 1.17 - 4/4 TROY (W, 4-3) W - 1.0 1 1 1 0 0 1 1.56 - 4/11 THE CITADEL (W, 8-4) - 1.0 1 0 0 0 1 1 0 1.47 - 4/16 at Western Carolina (W, 8-5) - 1.0 1 2 2 2 0 0 2.33 - 4/20 at Auburn (L, 4-6) - 1.0 1 0 0 0 0 1 1 0 2.21 10	3/31 *at Duke (L, 3-6)
3/9 at Troy (W, 6-5) S - 1.0 3 1 1 0 2 0 1.93 25 3/13 at Texas A6M (L, 2-5) - 1.0 1 0 0 0 2 0 1.74 21 3/20 at UNC Greensboro (W, 6-1) - 1.0 0 0 0 0 0 0 1 1 0 0 1.59 15 3/21 at UNC Greensboro (W, 8-3) S - 1.0 0 0 0 0 0 0 1 1 0 1.59 15 3/23 at UAB (W, 5-1) S - 1.0 0 0 0 0 0 0 1 1.46 12 3/26 ETSU (W, 7-3) - 1.0 0 0 0 0 0 1 0 1.26 - 4/2 VMI (W, 7-6) W - 1.0 0 0 0 0 1 1 0 1.77 - 4/3 VMI (W, 7-6) S - 1.0 0 0 0 0 0 1 1 0 1.17 - 4/6 TROY (W, 4-3) W - 1.0 1 1 1 0 0 1 1.56 - 4/11 THE CITADEL (W, 8-4) - 1.0 1 0 0 0 1 0 1.47 - 4/16 at Western Carolina (W, 8-5) - 1.0 1 2 2 2 0 0 2.33 -	3/31 *at Duke (L, 3-6)
3/9 at Troy (W, 6-5)	3/31 **at Duke (L, 3-6)
3/9 at Troy (W, 6-5)	3/31 *at Duke (L, 3-6)
3/9 at Troy (W, 6-5)	3/31
3/9 at Troy (W, 6-5)	3/31
3/9 at Troy (W, 6-5)	3/31
3/9 at Troy (W, 6-5) 3/13 at Texas A6M (L, 2-5) 3/13 at Texas A6M (L, 2-5) 3/20 at UNC Greensboro (W, 6-1) 3/21 at UNC Greensboro (W, 8-3) 3/23 at UAB (W, 5-1) 5 - 1.0 0 0 0 0 1 0 1.59 15 3/23 at UAB (W, 5-1) 5 - 1.0 0 0 0 0 0 0 1.46 12 3/26 ETSU (W, 7-3) 7 - 1.0 0 0 0 0 0 1 0 1.46 12 3/27 VMI (W, 7-6) 8 - 1.0 0 0 0 0 1 1 0 1.26 - 8 - 1.0 0 0 0 0 1 1 0 1.26 - 8 - 1.0 0 0 0 0 1 1 0 1.26 - 8 - 1.0 0 0 0 0 1 1 0 1.26 - 8 - 1.0 0 0 0 0 1 1 0 1.77 - 8 - 1.0 0 0 0 0 0 1 1 0 1.77 - 8 - 1.0 0 0 0 0 0 1 1 0 1.77 - 8 - 1.0 0 0 0 0 0 1 1 0 1.77 - 8 - 1.0 0 0 0 0 0 1 1 0 1.77 - 8 - 1.0 0 0 0 0 0 1 1 0 1.77 - 8 - 1.0 0 0 0 0 0 1 1 0 1.77 - 8 - 1.0 0 0 0 0 0 0 1 1 0 1.77 - 8 - 1.0 0 0 0 0 0 0 1 1 0 1.77 - 8 - 1.0 0 0 0 0 0 0 1 1 0 1.77 - 8 - 1.0 0 0 0 0 0 1 0 1.76 - 8 - 1.0 1 0 0 0 1 0 1.77 - 8 - 1.0 1 0 0 0 1 0 1.77 - 8 - 1.0 1 0 0 0 1 0 1.77 - 8 - 1.0 1 0 0 0 1 0 0 1 0 1.77 - 8 - 1.0 1 0 0 0 0 1 0 1.77 - 8 - 1.0 1 0 0 0 0 1 0 1.77 - 8 - 1.0 1 0 0 0 0 1 0 0.21 1 0 8 - 1.0 1 0 0 0 0 1 0 0.21 1 0 8 - 1.0 1 0 0 0 0 1 0 0.21 1 0 8 - 1.0 1 0 0 0 0 1 0 0.21 1 0 8 - 1.0 1 0 0 0 0 1 0 0.21 1 0 8 - 1.0 1 0 0 0 0 0 0 0 0 0 0 0 0 8 - 1.0 1 0 0 0 0 0 0 0 0 0 0 0 8 - 1.0 1 0 0 0 0 0 0 0 0 0 0 0 0 8 - 1.0 1 0 0 0 0 0 0 0 0 0 0 0 8 - 1.0 1 0 0 0 0 0 0 0 0 0 0 0 0 8 - 1.0 1 0 0 0 0 0 0 0 0 0 0 0 0 8 - 1.0 1 0 0 0 0 0 0 0 0 0 0 0 0 8 - 1.0 1 0 0 0 0 0 0 0 0 0 0 0 0 0 8 - 1.0 1 0 0 0 0 0 0 0 0 0 0 0 0 0 8 - 1.0 1 0 0 0 0 0 0 0 0 0 0 0 0 0 8 - 1.0 1 0 0 0 0 0 0 0 0 0 0 0 0 0 8 - 1.0 1 0 0 0 0 0 0 0 0 0 0 0 0 0 8 - 1.0 1 0 0 0 0 0 0 0 0 0 0 0 0 0 0 8 - 1.0 1 0 0 0 0 0 0 0 0 0 0 0 0 0 0 0 8 - 1.0 1 0 0 0 0 0 0 0 0 0 0 0 0 0 0 0 0 0	3/31
3/9 at Troy (W, 6-5) 3/13 at Texas A6M (L, 2-5) 3/13 at Texas A6M (L, 2-5) 3/20 at UNC Greensboro (W, 6-1) 3/21 at UNC Greensboro (W, 8-3) 3/23 at UAB (W, 5-1) 5 - 1.0 0 0 0 0 1 0 0.1.59 15 3/24 at UAB (W, 5-1) 5 - 1.0 0 0 0 0 0 0 1.46 12 3/25 at UAB (W, 5-1) 5 - 1.0 0 0 0 0 0 1 0 1.46 12 3/26 ETSU (W, 7-3) 7 - 1.0 0 0 0 0 0 1 0 1.26 1.0 1 0 1.26 1.0 1 0 0 0 0 1 1 0 0.1.26 1.0 1 0 0 0 0 1 1 0 0.1.26 1.0 1 0 0 0 0 0 1 1 0 0.1.77 1.0 1 0 0 0 0 0 1 1 0 0.1.77 1.0 1 0 0 0 0 0 0 1 1 0 0.1.77 1.0 1 0 0 0 0 0 0 0 0 1 1 0 0.1.77 1.0 1 0 0 0 0 0 0 0 0 0 0 0 0 0 0 0 0 0	3/31
3/9 at Troy (W, 6-5)	3/31
3/9 at Troy (W, 6-5)	3/31





	2022 AUBURN BASEBA	ALL C	iA۱	1E N	10	ΓE!	5					
2/21	*vs. Incarnate Word (W, 12-1)	W	Χ	6.0	5	1	1	0	5	0	0.69	100
2/28	*at Presbyterian (W, 13-5)	W	-	6.1	7	4	4	1	6	0	2.33	84
3/6	*at North Carolina (W, 8-5)	-	-	4.0	5	2	2	3	2	0	2.70	75
Date	SENIOR YEAR AT NOTRE DAME Opp (Res.)	DEC	กร	ΙP	Н	R	ER	BB	50	HR	ERA	NP
2/27	*at Wake Forest (L, 8-10)	-	-	4.0	4	1	1	3	7	0	2.25	88
3/5	*at Clemson (L, 7-13)	L	-	4.0	6	5	5	2	3	1	6.75	-
2022.	- FIFTH YEAR											
Date	Opp (Res.)	DEC	os	ΙP	Н	R	ER	ВВ	SO	HR	ERA	NP
2/18	*vs. Oklahoma (L, 0-3)	-	-	1.0	1	0	0	1	1	0	0.00	33
2/23	*TROY (W, 13-1)	-	-	3.0	1	1	1	3	1	0	2.25	43
3/6 3/13	RHODE ISLAND (W, 14-1) MIDDLE TENNESSEE-G1 (W, 10-	S .7) W	_	3.0	0 4	0	0	1 2	5 1	0 1	1.29 2.53	47 52
3/19	#1 OLE MISS (L, 2-15)	-	-	2.2	5	3	3	0	3	0	4.05	40
3/27	* at Texas A&M (W, 13-9)	-	-	1.0	3	5	5	4	0	0	6.91	38
4/9	#12 VANDERBILT (L, 4-19)	-	-	1.1	2	2	2	2	1	0	7.47	28
	CARSON SKIPP	ER'S C	AR	EER	APF	PΕΑ	RAI	NCES	5			
	FRESHMAN YEAR					_						
<u>Date</u> 2/15	Opp (Res.) GEORGIA SOUTHERN (W, 11-2)	DEC -	QS -	3.0	<u>Н</u>	<u>R</u> 0	ER 0	<u>BB</u>	<u>50</u> 1	HR 0	0.00	<u>NP</u> 48
2/13	*ALABAMA A&M (W, 10-1)	W	_	4.0	2	1	0	0	8	0	0.00	67
2/24	at UCF (W, 13-9)	W	-	2.0	3	3	3	3	1	1	3.00	58
3/2	*CINCINNATI (W, 9-5)	-	-	3.0	5	4	3	0	4	1	4.50	59
3/6 3/9	UT MARTIN (W, 2-0) *UTSA (W, 8-3)	W	-	2.1 4.2	0 5	0	0	0	5 5	0	3.77 2.84	31 70
3/17	*#21 TENNESSEE (W, 5-3)	-	-	3.0	3	2	1	1	1	0	2.86	46
3/23	*at #4 Mississippi State (L, 2-1		-	0.2	5	5	4	2	1	0	4.37	35
3/24 3/30	at #4 Mississippi State (L, 15-2) *at South Carolina (W, 7-5)	D) - -	-	0.1 1.0	2	3	3	1	0 1	1 0	5.48 6.38	9 43
3/30 4/5	#9 ARKANSAS (W, 6-3)	-	-	0.2	1	0	0	0	1	0	6.20	45 8
4/5	#9 ARKANSAS (L, 6-9)	L	-	3.0	3	5	5	3	3	2	7.16	78
4/9	JACKSONVILLE STATE (L, 6-11)	-	-	0.0	0	0	0	2	0	0	7.16	10
4/16	*at #16 Georgia Tech (L, 6-11)	-	-	2.1 1.0	1 0	1	1 0	4	3	0	6.82	53 17
4/23 4/25	at Jacksonville State (W, 14-2) at #4 Vanderbilt (L, 6-12)	-	_	1.0	3	2	2	3	1	0	6.61 6.89	43
5/7	*UAB (L, 4-6)	L	-	2.1	5	4	4	0	3	0	7.46	48
2020	CORMONENTAR											
2020 Date	- <u>SOPHOMORE YEAR</u> Opp (Res.)	DEC (าร	ΙP	Н	RI	FR	BBS	n F	IR	ERA	NP
2/15	ILLINOIS-CHICAGO (W, 7-3)	-		1.0	0	0	0	0	2	0	0.00	16
2/10												
2/19	OAKLAND (W, 17-1)	-	-	2.0	2	0	0	0	2	0	0.00	28
2/22	UCF (L, 3-7)	-	-	1.1	1	0	0	0	2	0	0.00	28 20
2/22 2/25	UCF (L, 3-7) ALABAMA A&M (W, 10-0)	-	-								0.00 0.00 0.00	28
2/22	UCF (L, 3-7)	-	-	1.1 1.0	1 0	0 0	0	0	2	0 0	0.00	28 20 11
2/22 2/25 2/28	UCF (L, 3-7) ALABAMA A&M (W, 10-0) WRIGHT STATE (W, 7-2)	-	-	1.1 1.0 1.0	1 0 0	0 0 0	0 0 0	0 0 1	2 2 1	0 0 0	0.00 0.00 0.00 0.00	28 20 11 14
2/22 2/25 2/28 3/8 3/10	UCF (L, 3-7) ALABAMA A&M (W, 10-0) WRIGHT STATE (W, 7-2) CHICAGO STATE (W, 9-0) GEORGIA TECH (L, 2-6)	-	-	1.1 1.0 1.0 1.0	1 0 0 0	0 0 0	0 0 0	0 0 1 1	2 2 1 2	0 0 0 0	0.00 0.00 0.00 0.00 0.00	28 20 11 14 16
2/22 2/25 2/28 3/8 3/10	UCF (L, 3-7) ALABAMA A&M (W, 10-0) WRIGHT STATE (W, 7-2) CHICAGO STATE (W, 9-0) GEORGIA TECH (L, 2-6) JUNIOR YEAR Opp (Res.)	-		1.1 1.0 1.0 1.0 1.2	1 0 0 0 2	0 0 0 0	0 0 0 0	0 0 1 1	2 1 2 1	0 0 0 0	0.00 0.00 0.00 0.00 0.00 1.00	28 20 11 14 16 37
2/22 2/25 2/28 3/8 3/10 2021 - Date 2/20	UCF (L, 3-7) ALABAMA A&M (W, 10-0) WRIGHT STATE (W, 7-2) CHICAGO STATE (W, 9-0) GEORGIA TECH (L, 2-6) JUNIOR YEAR Opp (Res.) PRESBYTERIAN (W, 6-1)	- - - - - DEC	- - - - - QS	1.1 1.0 1.0 1.0 1.2 IP	1 0 0 0 2 H	0 0 0 1 1	0 0 0 1 1 ER	0 0 1 1 1 8B 0	2 2 1 2 1 50	0 0 0 0 0 HR	0.00 0.00 0.00 0.00 0.00 1.00 ERA	28 20 11 14 16 37 NP 9
2/22 2/25 2/28 3/8 3/10 2021 - Date 2/20 2/24	UCF (L, 3-7) ALABAMA A&M (W, 10-0) WRIGHT STATE (W, 7-2) CHICAGO STATE (W, 9-0) GEORGIA TECH (L, 2-6) JUNIOR YEAR Opp (Res.) PRESBYTERIAN (W, 6-1) ALABAMA A&M (W, 33-0)	- - - - - DEC	- - - - QS	1.1 1.0 1.0 1.0 1.2 IP 1.0 1.0	1 0 0 2 2 H	0 0 0 1 1 R 0 0	0 0 0 1 1 ER 0	0 0 1 1 1 1 BB	2 2 1 2 1 50	0 0 0 0 0 HR 0	0.00 0.00 0.00 0.00 1.00 ERA 0.00 0.00	28 20 11 14 16 37 NP 9 8
2/22 2/25 2/28 3/8 3/10 2021 - Date 2/20	UCF (L, 3-7) ALABAMA A&M (W, 10-0) WRIGHT STATE (W, 7-2) CHICAGO STATE (W, 9-0) GEORGIA TECH (L, 2-6) JUNIOR YEAR Opp (Res.) PRESBYTERIAN (W, 6-1)	- - - - - DEC	- - - - - QS	1.1 1.0 1.0 1.0 1.2 IP 1.0 1.0 2.0	1 0 0 0 2 H	0 0 0 1 1	0 0 0 1 1 ER	0 0 1 1 1 8B 0	2 2 1 2 1 50	0 0 0 0 0 HR	0.00 0.00 0.00 0.00 0.00 1.00 ERA 0.00 0.00	28 20 11 14 16 37 NP 9 8 39
2/22 2/25 2/28 3/8 3/10 2021- Date 2/20 2/24 2/26 2/28 3/7	UCF (L, 3-7) ALABAMA A&M (W, 10-0) WRIGHT STATE (W, 7-2) CHICAGO STATE (W, 9-0) GEORGIA TECH (L, 2-6) JUNIOR YEAR Opp (Res.) PRESBYTERIAN (W, 6-1) ALABAMA A&M (W, 33-0) vs. #25 Oklahoma (L, 3-4 [10]) vs. Texas A&M (W, 6-1) #18 BOSTON COLLEGE (L, 9-11 [10])	- - - - - DEC - - -	- - - - QS - -	1.1 1.0 1.0 1.0 1.2 IP 1.0 1.0 2.0 1.0 0.2	1 0 0 2 H 1 1 1 0	0 0 0 1 1 R 0 0 0	0 0 0 1 1 ER 0 0 0	0 0 1 1 1 1 0 0 0	2 2 1 2 1 50 1 0 3 1 1	0 0 0 0 0 HR 0 0	0.00 0.00 0.00 0.00 1.00 ERA 0.00 0.00	28 20 11 14 16 37 NP 9 8 39 15 13
2/22 2/25 2/28 3/8 3/10 2021- Date 2/20 2/24 2/26 2/28 3/7 4/1	UCF (L, 3-7) ALABAMA A&M (W, 10-0) WRIGHT STATE (W, 7-2) CHICAGO STATE (W, 9-0) GEORGIA TECH (L, 2-6) JUNIOR YEAR Opp (Res.) PRESBYTERIAN (W, 6-1) ALABAMA A&M (W, 33-0) vs. #25 Oklahoma (L, 3-4 [10]) vs. Texas A&M (W, 6-1) #18 BOSTON COLLEGE (L, 9-11 [10] at #1 Arkansas (W, 2-1)	- - - - - - - - - - -	- - - - - - - - -	1.1 1.0 1.0 1.0 1.2 1.0 1.0 2.0 1.0 0.2 1.0	1 0 0 2 2 H 1 1 0 0	0 0 0 1 1 R 0 0 0 0 0	0 0 0 1 1 ER 0 0 0 0	0 0 1 1 1 1 8B 0 0 0 1 0 0 0	2 2 1 2 1 0 3 1 1 0	0 0 0 0 0 0 0 0 0 0 0 0	0.00 0.00 0.00 0.00 1.00 ERA 0.00 0.00 0.00 0.00 0.00	28 20 11 14 16 37 NP 9 8 39 15 13 15
2/22 2/25 2/28 3/8 3/10 2021- Date 2/20 2/24 2/26 2/28 3/7 4/1 4/3	UCF (L, 3-7) ALABAMA A&M (W, 10-0) WRIGHT STATE (W, 7-2) CHICAGO STATE (W, 9-0) GEORGIA TECH (L, 2-6) JUNIOR YEAR Opp (Res.) PRESBYTERIAN (W, 6-1) ALABAMA A&M (W, 33-0) vs. #25 Oklahoma (L, 3-4 [10]) vs. Texas A&M (W, 6-1) #18 BOSTON COLLEGE (L, 9-11 [10] at #1 Arkansas (W, 2-1) at #1 Arkansas (L, 5-6 [10])	- - - - - - - - - - - - - -	- - - - - - - - -	1.1 1.0 1.0 1.0 1.2 1.0 1.0 2.0 1.0 0.2 1.0 2.0	1 0 0 2 H 1 1 0 0 1 2	0 0 0 1 1 R 0 0 0 0 0 0	0 0 0 1 1 ER 0 0 0 0 0	0 0 1 1 1 1 8B 0 0 0 1 0 0 0 1	2 2 1 2 1 0 3 1 1 0 2	0 0 0 0 0 0 0 0 0 0 0 0	0.00 0.00 0.00 0.00 0.00 1.00 ERA 0.00 0.00 0.00 0.00 0.00 2.08	28 20 11 14 16 37 NP 9 8 39 15 13 15 43
2/22 2/25 2/28 3/8 3/10 2021- Date 2/20 2/24 2/26 2/28 3/7 4/1	UCF (L, 3-7) ALABAMA A&M (W, 10-0) WRIGHT STATE (W, 7-2) CHICAGO STATE (W, 9-0) GEORGIA TECH (L, 2-6) JUNIOR YEAR Opp (Res.) PRESBYTERIAN (W, 6-1) ALABAMA A&M (W, 33-0) vs. #25 Oklahoma (L, 3-4 [10]) vs. Texas A&M (W, 6-1) #18 BOSTON COLLEGE (L, 9-11 [10] at #1 Arkansas (W, 2-1)	- - - - - - - - - - -	- - - - - - - - -	1.1 1.0 1.0 1.0 1.2 1.0 1.0 2.0 1.0 0.2 1.0	1 0 0 2 2 H 1 1 0 0	0 0 0 1 1 R 0 0 0 0 0	0 0 0 1 1 ER 0 0 0 0	0 0 1 1 1 1 8B 0 0 0 1 0 0 0	2 2 1 2 1 0 3 1 1 0	0 0 0 0 0 0 0 0 0 0 0 0	0.00 0.00 0.00 0.00 1.00 ERA 0.00 0.00 0.00 0.00 0.00	28 20 11 14 16 37 NP 9 8 39 15 13 15
2/22 2/25 2/28 3/8 3/10 2021 - Date 2/20 2/24 2/26 2/28 3/7 4/1 4/3 4/9 4/15 4/17	UCF (L, 3-7) ALABAMA A&M (W, 10-0) WRIGHT STATE (W, 7-2) CHICAGO STATE (W, 9-0) GEORGIA TECH (L, 2-6) JUNIOR YEAR Opp (Res.) PRESBYTERIAN (W, 6-1) ALABAMA A&M (W, 33-0) vs. #25 Oklahoma (L, 3-4 [10]) vs. Texas A&M (W, 6-1) #18 BOSTON COLLEGE (L, 9-11 [10 at #1 Arkansas (W, 2-1) at #1 Arkansas (L, 5-6 [10]) #4 MISSISSIPPI STATE (L, 5-6) at Alabama (L, 7-8 [10]) at Alabama (L, 9-10)	- - - - - - - - - - - - - - - - - - -	- - - - - - - - - - - - - - -	1.1 1.0 1.0 1.0 1.2 1.0 1.0 2.0 1.0 2.0 2.0 2.0 2.0 1.0 0.2	1 0 0 2 H 1 1 1 0 0 1 2 1 3 4	0 0 0 1 1 R 0 0 0 0 0 0 2 1 1 3	0 0 0 1 1 ER 0 0 0 0 0 0 2 1 1 3	0 0 1 1 1 1 0 0 0 1 1 0 0 0 1 1 0 0	2 2 1 2 1 0 3 1 1 0 2 2 2 1	0 0 0 0 0 0 0 0 0 0 0 0 0 0	0.00 0.00 0.00 0.00 1.00 ERA 0.00 0.00 0.00 0.00 0.00 2.08 2.53 3.09 5.11	28 20 11 14 16 37 NP 9 8 39 15 13 15 43 38 26 18
2/22 2/25 2/28 3/8 3/10 2021- Date 2/20 2/24 2/26 2/28 3/7 4/1 4/3 4/9 4/15 4/17 4/20	UCF (L, 3-7) ALABAMA A&M (W, 10-0) WRIGHT STATE (W, 7-2) CHICAGO STATE (W, 9-0) GEORGIA TECH (L, 2-6) JUNIOR YEAR Opp (Res.) PRESBYTERIAN (W, 6-1) ALABAMA A&M (W, 33-0) vs. #25 Oklahoma (L, 3-4 [10]) vs. Texas A&M (W, 6-1) #18 BOSTON COLLEGE (L, 9-11 [10] at #1 Arkansas (W, 2-1) at #1 Arkansas (L, 5-6 [10]) #4 MISSISSIPPI STATE (L, 5-6) at Alabama (L, 7-8 [10]) at Alabama (L, 9-10) SAMFORD (W, 6-4)		- - - - - - - - - - - - - - -	1.1 1.0 1.0 1.0 1.2 1.0 1.0 2.0 1.0 2.0 2.0 2.0 2.0 1.0 0.2 1.0 0.2 1.0	1 0 0 2 H 1 1 1 0 0 1 2 1 3 4 1	0 0 0 1 1 R 0 0 0 0 0 0 2 1 1 3 0	0 0 0 1 1 ERR 0 0 0 0 0 2 1 1 3 0	0 0 1 1 1 1 0 0 0 1 1 0 0 0 1 1 0 0 0 0	2 2 1 2 1 0 3 1 1 0 2 2 2 1 2	0 0 0 0 0 0 0 0 0 0 0 0 0 0 0 0	0.00 0.00 0.00 0.00 1.00 1.00 ERA 0.00 0.00 0.00 0.00 0.00 2.08 2.53 3.09 5.11 4.72	28 20 11 14 16 37 NP 9 8 39 15 13 15 43 38 26 18
2/22 2/25 2/28 3/8 3/10 2021-Date 2/20 2/24 2/26 2/28 3/7 4/1 4/3 4/9 4/15 4/17 4/20 4/25	UCF (L, 3-7) ALABAMA A&M (W, 10-0) WRIGHT STATE (W, 7-2) CHICAGO STATE (W, 9-0) GEORGIA TECH (L, 2-6) JUNIOR YEAR Opp (Res.) PRESBYTERIAN (W, 6-1) ALABAMA A&M (W, 33-0) vs. #25 Oklahoma (L, 3-4 [10]) vs. Texas A&M (W, 6-1) #18 BOSTON COLLEGE (L, 9-11 [10] at #1 Arkansas (W, 2-1) at #1 Arkansas (L, 5-6 [10]) #4 MISSISSIPPI STATE (L, 5-6) at Alabama (L, 7-8 [10]) at Alabama (L, 9-10) SAMFORD (W, 6-4) #10 FLORIDA (W, 10-8 [7])	- - - - - - - - - - - - - - - - - - -	- - - - - - - - - - - - - - -	1.1 1.0 1.0 1.0 1.2 1.0 1.0 2.0 1.0 2.0 2.0 1.0 2.0 1.0 0.2 1.0 0.2 1.0	1 0 0 2 H 1 1 1 0 0 1 2 1 3 4	0 0 0 1 1 R 0 0 0 0 0 0 2 1 1 3	0 0 0 1 1 ER 0 0 0 0 0 0 2 1 1 3	0 0 1 1 1 1 0 0 0 1 1 0 0 0 1 1 0 0	2 2 1 2 1 0 3 1 1 0 2 2 2 1	0 0 0 0 0 0 0 0 0 0 0 0 0 0	0.00 0.00 0.00 0.00 1.00 ERA 0.00 0.00 0.00 0.00 0.00 2.08 2.53 3.09 5.11 4.72 4.20	28 20 11 14 16 37 NP 9 8 39 15 13 15 43 38 26 18 18
2/22 2/25 2/28 3/8 3/10 2021- Date 2/20 2/24 2/26 2/28 3/7 4/1 4/3 4/9 4/15 4/17 4/20	UCF (L, 3-7) ALABAMA A&M (W, 10-0) WRIGHT STATE (W, 7-2) CHICAGO STATE (W, 9-0) GEORGIA TECH (L, 2-6) JUNIOR YEAR Opp (Res.) PRESBYTERIAN (W, 6-1) ALABAMA A&M (W, 33-0) vs. #25 Oklahoma (L, 3-4 [10]) vs. Texas A&M (W, 6-1) #18 BOSTON COLLEGE (L, 9-11 [10] at #1 Arkansas (W, 2-1) at #1 Arkansas (L, 5-6 [10]) #4 MISSISSIPPI STATE (L, 5-6) at Alabama (L, 7-8 [10]) at Alabama (L, 9-10) SAMFORD (W, 6-4)		- - - - - - - - - - - - - - - -	1.1 1.0 1.0 1.0 1.2 1.0 1.0 2.0 1.0 2.0 2.0 2.0 2.0 1.0 0.2 1.0 0.2 1.0	1 0 0 2 H 1 1 1 0 0 1 2 1 3 4 1 2	0 0 0 1 R 0 0 0 0 0 2 1 1 3 0 2	0 0 0 1 1 ER 0 0 0 0 0 2 1 1 3 0 0	0 0 1 1 1 1 0 0 0 1 1 0 0 0 1 1 0 0 0 0	2 2 1 2 1 0 3 1 1 0 2 2 2 1 2 2	0 0 0 0 0 0 0 0 0 0 0 0 0 0 0 0 0	0.00 0.00 0.00 0.00 1.00 1.00 ERA 0.00 0.00 0.00 0.00 0.00 2.08 2.53 3.09 5.11 4.72	28 20 11 14 16 37 NP 9 8 39 15 13 15 43 38 26 18
2/22 2/25 2/28 3/8 3/10 2021- Date 2/20 2/24 2/26 2/28 3/7 4/1 4/3 4/9 4/15 4/17 4/20 4/25 4/30 5/6 5/8	UCF (L, 3-7) ALABAMA A&M (W, 10-0) WRIGHT STATE (W, 7-2) CHICAGO STATE (W, 9-0) GEORGIA TECH (L, 2-6) JUNIOR YEAR Opp (Res.) PRESBYTERIAN (W, 6-1) ALABAMA A&M (W, 33-0) vs. #25 Oklahoma (L, 3-4 [10]) vs. Texas A&M (W, 6-1) #18 BOSTON COLLEGE (L, 9-11 [10 at #1 Arkansas (W, 2-1) at #1 Arkansas (L, 5-6 [10]) #4 MISSISSIPPI STATE (L, 5-6) at Alabama (L, 7-8 [10]) at Alabama (L, 7-8 [10]) at Alabama (L, 9-10) SAMFORD (W, 6-4) #10 FLORIDA (W, 10-8 [7]) at #20 Georgia (W, 10-6 [14]) LSU (L, 3-8) LSU (W, 2-1)		- - - - - - - - - - - - - - - - - - -	1.1 1.0 1.0 1.0 1.2 1.0 1.0 2.0 1.0 0.2 1.0 0.2 1.0 0.2 1.0 0.2 1.0 0.2 1.0 0.2 1.0 0.2 1.0 0.2 1.0 0.2 1.0 0.2 1.0 1.0 1.0 1.0 1.0 1.0 1.0 1.0 1.0 1.0	1 0 0 2 1 1 1 1 0 0 1 2 1 3 4 1 2 4 0 0	0 0 0 1 R 0 0 0 0 0 2 1 1 3 0 2	0 0 0 1 1 ER 0 0 0 0 0 2 1 1 3 0 0	BB 0 1 1 1 1 0 0 0 1 1 0 0 0 0 0 0 0 0 0 0 0 0 0	2 2 1 2 1 0 3 1 1 0 2 2 2 1 2 2 0 1 4	0 0 0 0 0 0 0 0 0 0 0 0 0 0 0 0 0 0 0	0.00 0.00 0.00 0.00 1.00 1.00 0.00 0.00	28 20 11 14 16 37 NP 9 8 8 39 15 13 15 43 38 26 18 18 41 32 25 38
2/22 2/25 2/28 3/8 3/10 2021-Date 2/20 2/24 2/26 2/28 3/7 4/1 4/3 4/9 4/15 4/17 4/20 4/25 4/30 5/6 5/8 5/14	UCF (L, 3-7) ALABAMA A&M (W, 10-0) WRIGHT STATE (W, 7-2) CHICAGO STATE (W, 9-0) GEORGIA TECH (L, 2-6) JUNIOR YEAR Opp (Res.) PRESBYTERIAN (W, 6-1) ALABAMA A&M (W, 33-0) vs. #25 Oklahoma (L, 3-4 [10]) vs. Texas A&M (W, 6-1) #18 BOSTON COLLEGE (L, 9-11 [10 at #1 Arkansas (W, 2-1) at #1 Arkansas (L, 5-6 [10]) #4 MISSISSIPPI STATE (L, 5-6) at Alabama (L, 7-8 [10]) at Alabama (L, 9-10) SAMFORD (W, 6-4) #10 FLORIDA (W, 10-8 [7]) at #20 Georgia (W, 10-6 [14]) LSU (L, 3-8) LSU (W, 2-1) TEXAS A&M (W, 5-4)		- - - - - - - - - - - - - - - - - - -	1.1 1.0 1.0 1.0 1.2 1.0 1.0 1.0 2.0 1.0 2.0 2.0 1.0 2.0 1.0 2.0 1.0 2.0 1.0 2.0 1.0 2.0 1.0 2.0 1.0 1.0 1.0 1.0 1.0 1.0 1.0 1.0 1.0 1	1 0 0 2 1 1 1 1 0 0 1 2 1 3 4 1 1 2 4 0 0 2	0 0 0 1 R 0 0 0 0 0 2 1 1 3 0 2 1 3	0 0 0 1 1 ER 0 0 0 0 0 2 1 1 3 0 0 1 3	BB 0 1 1 1 1 0 0 0 1 1 0 0 0 0 0 0 0 0 0 0 0 0 0	2 2 1 2 1 0 3 1 1 0 2 2 2 2 1 2 2 0 1 4 4 4	0 0 0 0 0 0 0 0 0 0 0 0 0 0 0 0 0 0 0	0.00 0.00 0.00 0.00 1.00 1.00 0.00 0.00	28 20 11 14 16 37 8 8 39 15 13 15 43 38 26 18 18 41 32 25 38 50
2/22 2/25 2/28 3/8 3/10 2021-Date 2/20 2/24 2/26 2/28 3/7 4/1 4/3 4/9 4/15 4/17 4/20 4/25 4/30 5/6 5/8 5/14 5/16	UCF (L, 3-7) ALABAMA A&M (W, 10-0) WRIGHT STATE (W, 7-2) CHICAGO STATE (W, 9-0) GEORGIA TECH (L, 2-6) JUNIOR YEAR Opp (Res.) PRESBYTERIAN (W, 6-1) ALABAMA A&M (W, 33-0) vs. #25 Oklahoma (L, 3-4 [10]) vs. Texas A&M (W, 6-1) #18 BOSTON COLLEGE (L, 9-11 [10] at #1 Arkansas (W, 2-1) at #1 Arkansas (L, 5-6 [10]) #4 MISSISSIPPI STATE (L, 5-6) at Alabama (L, 7-8 [10]) at Alabama (L, 7-8 [10]) at Alabama (L, 9-10) SAMFORD (W, 6-4) #10 FLORIDA (W, 10-8 [7]) at #20 Georgia (W, 10-6 [14]) LSU (L, 3-8) LSU (W, 2-1) TEXAS A&M (W, 5-4) TEXAS A&M (W, 5-4) TEXAS A&M (W, 8-5)		- - - - - - - - - - - - - - - - - - -	1.1 1.0 1.0 1.0 1.2 1.0 1.0 1.0 2.0 1.0 2.0 2.0 1.0 2.0 1.0 2.0 1.0 2.0 1.0 2.0 1.0 1.2 3.0 0.1 2.1 3.0 1.1	1 0 0 2 1 1 1 1 0 0 1 2 1 3 4 1 2 4 0 0	0 0 0 0 1 R 0 0 0 0 0 0 2 1 1 3 0 2 1 0 1 0 0 1 0 0 1 0 0 1 0 0 1 0 0 1 0 0 1 0 0 1 0 0 1 0 0 1 0 0 1 0 0 1 0 0 1 0 0 1 0 0 1 0 0 1 0 0 1 0 0 1 0 0 1 0	0 0 0 0 1 0 0 0 0 0 2 1 1 3 0 0 1 3 0 0	BB 0 1 1 1 1 0 0 0 1 1 0 0 0 0 0 0 0 0 0 0 0 0 0	2 2 1 2 1 0 3 1 1 0 2 2 2 1 2 2 0 1 4	0 0 0 0 0 0 0 0 0 0 0 0 0 0 0 0 0 0 0	0.00 0.00 0.00 0.00 1.00 1.00 ERA 0.00 0.00 0.00 0.00 2.08 2.53 3.09 5.11 4.72 4.20 4.00 5.40 4.79 4.56 4.32	28 20 11 14 16 37 8 8 39 15 13 15 43 38 26 18 18 41 32 25 38 50 17
2/22 2/25 2/28 3/8 3/10 2021-Date 2/20 2/24 2/26 2/28 3/7 4/1 4/3 4/9 4/15 4/17 4/20 4/25 4/30 5/6 5/8 5/14	UCF (L, 3-7) ALABAMA A&M (W, 10-0) WRIGHT STATE (W, 7-2) CHICAGO STATE (W, 9-0) GEORGIA TECH (L, 2-6) JUNIOR YEAR Opp (Res.) PRESBYTERIAN (W, 6-1) ALABAMA A&M (W, 33-0) vs. #25 Oklahoma (L, 3-4 [10]) vs. Texas A&M (W, 6-1) #18 BOSTON COLLEGE (L, 9-11 [10 at #1 Arkansas (W, 2-1) at #1 Arkansas (L, 5-6 [10]) #4 MISSISSIPPI STATE (L, 5-6) at Alabama (L, 7-8 [10]) at Alabama (L, 9-10) SAMFORD (W, 6-4) #10 FLORIDA (W, 10-8 [7]) at #20 Georgia (W, 10-6 [14]) LSU (L, 3-8) LSU (W, 2-1) TEXAS A&M (W, 5-4)		- - - - - - - - - - - - - - - - - - -	1.1 1.0 1.0 1.0 1.2 1.0 1.0 1.0 2.0 1.0 2.0 2.0 1.0 2.0 1.0 2.0 1.0 2.0 1.0 2.0 1.0 2.0 1.0 2.0 1.0 1.0 1.0 1.0 1.0 1.0 1.0 1.0 1.0 1	1 0 0 2 1 1 1 1 0 0 1 2 1 3 4 1 2 4 0 0 2 1	0 0 0 1 R 0 0 0 0 0 2 1 1 3 0 2 1 3	0 0 0 1 1 ER 0 0 0 0 0 2 1 1 3 0 0 1 3	0 0 1 1 1 1 0 0 0 0 1 1 0 0 0 0 0 0 0 0	2 2 1 2 1 0 3 1 1 0 2 2 2 2 1 2 2 0 1 4 4 3 1 4 4 4 3 1 4 4 4 3 1 4 4 4 4 4	0 0 0 0 0 0 0 0 0 0 0 0 0 0 0 0 0 0 0	0.00 0.00 0.00 0.00 1.00 1.00 0.00 0.00	28 20 11 14 16 37 8 8 39 15 13 15 43 38 26 18 18 41 32 25 38 50
2/22 2/25 2/28 3/8 3/10 2021- Date 2/20 2/24 2/26 2/28 3/7 4/1 4/3 4/9 4/15 4/17 4/20 4/25 4/30 5/6 5/8 5/14 5/16 5/25	UCF (L, 3-7) ALABAMA A&M (W, 10-0) WRIGHT STATE (W, 7-2) CHICAGO STATE (W, 9-0) GEORGIA TECH (L, 2-6) JUNIOR YEAR Opp (Res.) PRESBYTERIAN (W, 6-1) ALABAMA A&M (W, 33-0) vs. #25 Oklahoma (L, 3-4 [10]) vs. Texas A&M (W, 6-1) #18 BOSTON COLLEGE (L, 9-11 [10 at #1 Arkansas (W, 2-1) at #1 Arkansas (L, 5-6 [10]) #4 MISSISSIPPI STATE (L, 5-6) at Alabama (L, 7-8 [10]) at Alabama (L, 7-8 [10]) at Alabama (L, 9-10) SAMFORD (W, 6-4) #10 FLORIDA (W, 10-8 [7]) at #20 Georgia (W, 10-6 [14]) LSU (L, 3-8) LSU (W, 2-1) TEXAS A&M (W, 5-4) TEXAS A&M (W, 5-5) at Missouri (W, 3-0) vs. #11 Ole Miss (L, 4-7)		- - - - - - - - - - - - - - - - - - -	1.1 1.0 1.0 1.0 1.2 1.0 1.0 2.0 1.0 2.0 2.0 2.0 2.0 1.0 2.0 1.0 2.0 1.0 2.0 1.0 2.0 1.0 2.0 1.0 1.0 2.0 1.0 1.0 1.0 1.0 1.0 1.0 1.0 1.0 1.0 1	1 0 0 0 2 1 1 1 1 0 0 1 2 4 0 0 2 1 2 4 0 0 2 1 2	0 0 0 0 1 0 0 0 0 0 0 2 1 1 3 0 2 1 0 0 0	0 0 0 0 1 0 0 0 0 0 0 2 1 1 3 0 0 1 3 0 0 0 0	0 0 1 1 1 1 0 0 0 0 1 1 0 0 0 0 0 0 0 0	2 1 2 1 0 3 1 1 0 2 2 2 2 1 2 2 0 1 4 4 3 1	0 0 0 0 0 0 0 0 0 0 0 0 0 0 0 0 0 0 0	0.00 0.00 0.00 0.00 1.00 ERA 0.00 0.00 0.00 0.00 0.00 2.08 2.53 3.09 5.11 4.72 4.20 4.00 5.40 4.79 4.56 4.32 4.15	28 20 11 14 16 37 8 8 39 15 13 15 43 38 26 18 18 41 32 25 38 50 17 26
2/22 2/25 2/28 3/8 3/10 2021-Date 2/20 2/24 2/26 2/28 3/7 4/1 4/3 4/9 4/15 4/17 4/20 4/25 4/30 5/6 5/8 5/14 5/16 5/21 5/25	UCF (L, 3-7) ALABAMA A&M (W, 10-0) WRIGHT STATE (W, 7-2) CHICAGO STATE (W, 9-0) GEORGIA TECH (L, 2-6) JUNIOR YEAR Opp (Res.) PRESBYTERIAN (W, 6-1) ALABAMA A&M (W, 33-0) vs. #25 Oklahoma (L, 3-4 [10]) vs. Texas A&M (W, 6-1) #18 BOSTON COLLEGE (L, 9-11 [10 at #1 Arkansas (W, 2-1) at #1 Arkansas (L, 5-6 [10]) #4 MISSISSIPPI STATE (L, 5-6) at Alabama (L, 7-8 [10]) at Alabama (L, 9-10) SAMFORD (W, 6-4) #10 FLORIDA (W, 10-8 [7]) at #20 Georgia (W, 10-6 [14]) LSU (L, 3-8) LSU (W, 2-1) TEXAS A&M (W, 8-5) at Missouri (W, 3-0) vs. #11 Ole Miss (L, 4-7)		- - - - - - - - - - - - - - - - - - -	1.1 1.0 1.0 1.0 1.2 1.0 1.0 2.0 1.0 2.0 2.0 2.0 2.0 1.0 0.2 1.0 0.2 1.0 0.2 1.0 0.2 1.0 0.2 1.0 0.2 1.0 0.2 1.0 0.2 1.0 0.2 1.0 0.2 1.0 1.0 1.0 1.0 1.0 1.0 1.0 1.0 1.0 1.0	1 0 0 2 H 1 1 1 0 0 1 2 1 3 4 4 0 0 2 2 3 3 4 0 0 2 3 3 4 0 0 0 2 3 3 3 4 3 3 4 3 3 3 3 3 3 3 3 3 3 3 3	0 0 0 0 1 0 0 0 0 0 0 2 1 1 3 0 0 2 1 0 0 2 1 0 0 2 1 0 0 0 2 1 0 0 0 2 1 0 0 0 2 1 0 0 0 2 2 1 0 0 0 0	0 0 0 1 1 ER 0 0 0 0 0 2 1 1 3 0 0 1 3 0 0 1 1 0 0 0 1 1 0 0 0 0	BBB 0 0 1 1 0 0 0 0 0 3 1 1 0 0 0 1 1 1 1 1	2 2 1 2 1 0 3 1 1 0 2 2 2 2 2 0 1 4 4 3 1 6	0 0 0 0 0 0 0 0 0 0 0 0 0 0 1 0 0 1 0 0 1 1 0 0 1 1 1 1 1 1 1 0 1	0.00 0.00 0.00 0.00 1.00 1.00 0.00 0.00	28 20 11 14 16 37 8 8 39 15 13 15 43 38 26 18 41 32 25 38 50 17 26 68
2/22 2/25 2/28 3/8 3/10 2021- Date 2/20 2/24 2/26 2/28 3/7 4/1 4/3 4/9 4/15 4/17 4/20 4/25 4/30 5/6 5/8 5/14 5/16 5/25	UCF (L, 3-7) ALABAMA A&M (W, 10-0) WRIGHT STATE (W, 7-2) CHICAGO STATE (W, 9-0) GEORGIA TECH (L, 2-6) JUNIOR YEAR Opp (Res.) PRESBYTERIAN (W, 6-1) ALABAMA A&M (W, 33-0) vs. #25 Oklahoma (L, 3-4 [10]) vs. Texas A&M (W, 6-1) #18 BOSTON COLLEGE (L, 9-11 [10 at #1 Arkansas (W, 2-1) at #1 Arkansas (L, 5-6 [10]) #4 MISSISSIPPI STATE (L, 5-6) at Alabama (L, 7-8 [10]) at Alabama (L, 7-8 [10]) at Alabama (L, 9-10) SAMFORD (W, 6-4) #10 FLORIDA (W, 10-8 [7]) at #20 Georgia (W, 10-6 [14]) LSU (L, 3-8) LSU (W, 2-1) TEXAS A&M (W, 5-4) TEXAS A&M (W, 5-5) at Missouri (W, 3-0) vs. #11 Ole Miss (L, 4-7)		- - - - - - - - - - - - - - - - - - -	1.1 1.0 1.0 1.0 1.2 1.0 1.0 2.0 1.0 2.0 2.0 2.0 2.0 1.0 0.2 1.0 0.2 1.0 0.2 1.0 0.2 1.0 0.2 1.0 0.2 1.0 0.2 1.0 0.2 1.0 0.2 1.0 0.2 1.0 1.0 1.0 1.0 1.0 1.0 1.0 1.0 1.0 1.0	1 0 0 2 H 1 1 1 0 0 1 2 1 3 4 4 0 0 2 2 3 3 4 0 0 2 3 3 4 0 0 0 2 3 3 3 4 3 3 4 3 3 3 3 3 3 3 3 3 3 3 3	0 0 0 0 1 0 0 0 0 0 0 2 1 1 3 0 0 2 1 0 0 2 1 0 0 2 1 0 0 0 2 1 0 0 0 2 1 0 0 0 2 1 0 0 0 2 2 1 0 0 0 0	0 0 0 0 1 0 0 0 0 0 0 2 1 1 3 0 0 1 3 0 0 0 0	BBB 0 0 1 1 0 0 0 0 0 3 1 1 0 0 0 1 1 1 1 1	2 2 1 2 1 0 3 1 1 0 2 2 2 2 2 0 1 4 4 3 1 6	0 0 0 0 0 0 0 0 0 0 0 0 0 0 0 0 0 0 0	0.00 0.00 0.00 0.00 1.00 ERA 0.00 0.00 0.00 0.00 0.00 2.08 2.53 3.09 5.11 4.72 4.20 4.00 5.40 4.79 4.56 4.32 4.15	28 20 11 14 16 37 8 8 39 15 13 15 43 38 26 18 18 41 32 25 38 50 17 26
2/22 2/25 2/28 3/8 3/10 2021 - Date 2/20 2/24 2/26 2/28 3/7 4/15 4/17 4/20 4/25 4/30 5/6 5/8 5/16 5/21 5/25 2022 - Date	UCF (L, 3-7) ALABAMA A&M (W, 10-0) WRICHT STATE (W, 7-2) CHICAGO STATE (W, 9-0) GEORGIA TECH (L, 2-6) JUNIOR YEAR Opp (Res.) PRESBYTERIAN (W, 6-1) ALABAMA A&M (W, 33-0) vs. #25 Oklahoma (L, 3-4 [10]) vs. Texas A&M (W, 6-1) #18 BOSTON COLLEGE (L, 9-11 [10] at #1 Arkansas (W, 2-1) at #1 Arkansas (W, 2-1) at #1 Arkansas (L, 5-6 [10]) #4 MISSISSIPPI STATE (L, 5-6) at Alabama (L, 7-8 [10]) at Alabama (L, 9-10) SAMFORD (W, 6-4) #10 FLORIDA (W, 10-8 [7]) at #20 Georgia (W, 10-6 [14]) LSU (L, 3-8) LSU (W, 2-1) TEXAS A&M (W, 8-5) at Missouri (W, 3-0) vs. #11 Ole Miss (L, 4-7)		- - - - - - - - - - - - - - - - - - -	1.1 1.0 1.0 1.0 1.0 1.0 1.0 1.0 2.0 1.0 0.2 1.0 0.2 1.0 0.2 1.0 0.1 2.1 3.0 1.1 1.0 3.2	1 0 0 2 1 1 1 1 0 0 1 2 1 3 4 1 2 4 0 0 2 1 2 1 2 1 1 2 1 1 2 1 1 1 1 2 1	0 0 0 0 1 R 0 0 0 0 0 0 2 1 1 3 0 0 2 1 1 0 0 0 1 0 0 0 1 0 0 0 0 0 0 0	0 0 0 1 ER 0 0 0 0 0 0 1 1 3 0 0 1 1 0 0 0 1 0 0 0 1 0 0 0 0	BBB 0 0 1 1 0 0 0 0 0 3 1 1 0 0 0 1 1 1 1 1	2 2 1 2 1 0 3 1 1 0 2 2 2 2 2 2 0 1 4 4 3 1 6 6 1 6 1 6 1 6 1 1 6 1 1 6 1 1 1 1	0 0 0 0 0 0 0 0 0 0 0 0 0 0 0 0 0 0 0	0.00 0.00 0.00 0.00 1.00 ERA 0.00 0.00 0.00 0.00 0.00 2.08 2.53 3.09 5.11 4.72 4.20 4.00 5.40 4.79 4.54 4.25 4.25	28 20 11 14 16 37 NP 9 9 8 39 15 13 15 43 38 26 18 18 22 53 38 50 68 NP 17 57
2/22 2/25 2/28 3/8 3/10 2021- Date 2/20 2/24 2/26 2/28 3/7 4/1 4/3 4/9 4/15 4/17 4/20 4/25 4/30 5/6 5/8 5/14 5/16 5/21 5/21 5/25 2022 Date 2/19 2/26 3/4	UCF (L, 3-7) ALABAMA A6M (W, 10-0) WRIGHT STATE (W, 7-2) CHICAGO STATE (W, 9-0) GEORGIA TECH (L, 2-6) JUNIOR YEAR Opp (Res.) PRESBYTERIAN (W, 6-1) ALABAMA A6M (W, 33-0) vs. #25 Oklahoma (L, 3-4 [10]) vs. Texas A6M (W, 6-1) #18 BOSTON COLLEGE (L, 9-11 [10 at #1 Arkansas (W, 2-1) at #1 Arkansas (L, 5-6 [10]) #4 MISSISSIPPI STATE (L, 5-6) at Alabama (L, 7-8 [10]) at Alabama (L, 7-8 [10]) at Alabama (L, 9-10) SAMFORD (W, 6-4) #10 FLORIDA (W, 10-8 [7]) at #20 Georgia (W, 10-6 [14]) LSU (L, 3-8) LSU (W, 2-1) TEXAS A6M (W, 8-5) at Missouri (W, 3-0) vs. #11 Ole Miss (L, 4-7)			1.1 1.0 1.0 1.0 1.0 1.0 1.0 1.0 2.0 2.0 2.0 2.0 1.0 2.1 3.0 0.1 2.1 3.0 3.0 1.1 1.0 3.2	1 0 0 2 1 1 1 1 0 0 1 2 4 1 1 2 4 0 0 2 1 2 3 1 1 2 3 1 3 1 3 1 3 1 3 1 3 1 3	0 0 0 0 1 R 0 0 0 0 0 2 1 1 3 0 2 1 1 0 0 0 2 1 0 0 0 0 0 0 0 0 0 0 0	0 0 0 0 1 1 ER 0 0 0 0 0 0 1 1 3 0 0 1 0 0 1 0 0 0 1 0 0 0 0	BBB 0 0 0 1 1 0 0 0 0 0 0 0 1 1 1 1 1 1	2 2 1 2 1 0 3 1 1 0 2 2 2 2 2 2 1 4 4 3 1 6 6 7 1 6 7 1 6 7 1 7 1 7 1 7 1 7 1 7	0 0 0 0 0 0 0 0 0 0 0 0 0 0 0 0 0 0 0	0.00 0.00 0.00 0.00 1.00 ERA 0.00 0.00 0.00 0.00 0.00 2.08 2.53 3.09 5.11 4.72 4.20 4.00 5.40 4.79 4.56 4.32 4.15 4.25	28 20 11 14 16 37 NP 9 8 39 15 13 15 43 38 26 18 41 32 25 38 50 17 26 68 NP 17 57 60
2/22 2/25 2/28 3/8 3/10 2021-Date 2/20 2/24 2/26 2/28 3/7 4/1 4/3 4/9 4/15 4/17 4/20 4/25 4/30 5/6 5/8 5/14 5/16 5/25 2022-Date 2/19 2/26 3/4 3/11	UCF (L, 3-7) ALABAMA A&M (W, 10-0) WRIGHT STATE (W, 7-2) CHICAGO STATE (W, 9-0) GEORGIA TECH (L, 2-6) JUNIOR YEAR Opp (Res.) PRESBYTERIAN (W, 6-1) ALABAMA A&M (W, 33-0) vs. #25 Oklahoma (L, 3-4 [10]) vs. Texas A&M (W, 6-1) #18 BOSTON COLLEGE (L, 9-11 [10 at #1 Arkansas (W, 2-1) at #1 Arkansas (L, 5-6 [10]) #4 MISSISSIPPI STATE (L, 5-6) at Alabama (L, 7-8 [10]) at Alabama (L, 7-8 [10]) at Alabama (L, 9-10) SAMFORD (W, 6-4) #10 FLORIDA (W, 10-8 [7]) at #20 Georgia (W, 10-6 [14]) LSU (L, 3-8) LSU (W, 2-1) TEXAS A&M (W, 8-5) at Missouri (W, 3-0) vs. #11 Ole Miss (L, 4-7)			I.1 1.0 1.0 1.0 1.0 1.0 1.0 1.0 2.0 0.2 1.0 2.0 1.0 2.0 1.0 3.0 0.1 2.1 3.0 0.1 2.1 3.0 0.1 2.1 3.0 0.1 5.0 1.0 3.0 4.0 5.2	1 0 0 0 2 1 1 1 1 0 0 1 2 1 3 4 1 1 2 4 0 0 2 1 1 2 3 3 1 1 1 2 3 1 1 1 2 3 1 1 1 1	0 0 0 0 1 R 0 0 0 0 0 0 2 1 1 3 0 0 2 1 0 0 0 0 0 0 0 0 0 0 0 0 0 0 0 0	0 0 0 0 1 1 ER 0 0 0 0 0 2 1 1 3 0 0 1 0 0 2 1 1 0 0 0 2 2 1 0 0 0 2 2 2 2	BB 0 0 0 1 1 0 0 0 0 0 0 3 1 1 0 0 0 1 1 1 1	2 2 1 2 1 0 3 1 1 0 2 2 2 2 2 1 2 2 0 1 4 4 3 1 6 6 6 7 1 6 6 7 1 6 7 1 6 7 1 6 7 1 6 7 1 7 1	0 0 0 0 0 0 0 0 0 0 0 0 0 0 0 1 1 0 0 1	0.00 0.00 0.00 0.00 1.00 1.00 0.00 0.00	28 20 11 14 16 37 8 8 39 15 13 15 43 38 26 18 41 32 25 38 50 17 26 68
2/22 2/25 2/28 3/8 3/10 2021-Date 2/20 2/24 2/26 2/28 3/7 4/1 4/3 4/9 4/15 4/30 5/6 5/8 5/14 5/16 5/21 5/25 2022-Date 2/19 2/26 3/4 3/11 3/17	UCF (L, 3-7) ALABAMA A&M (W, 10-0) WRIGHT STATE (W, 7-2) CHICAGO STATE (W, 9-0) GEORGIA TECH (L, 2-6) JUNIOR YEAR Opp (Res.) PRESBYTERIAN (W, 6-1) ALABAMA A&M (W, 33-0) vs. #25 Oklahoma (L, 3-4 [10]) vs. Texas A&M (W, 6-1) #18 BOSTON COLLEGE (L, 9-11 [10 at #1 Arkansas (W, 2-1) at #1 Arkansas (L, 5-6 [10]) #4 MISSISSIPPI STATE (L, 5-6) at Alabama (L, 7-8 [10]) at Alabama (L, 9-10) SAMFORD (W, 6-4) #10 FLORIDA (W, 10-8 [7]) at #20 Georgia (W, 10-6 [14]) LSU (L, 3-8) LSU (W, 2-1) TEXAS A&M (W, 8-5) at Missouri (W, 3-0) vs. #11 Ole Miss (L, 4-7)			1.1 1.0 1.0 1.0 1.0 1.0 1.0 1.0 2.0 2.0 2.0 2.0 1.0 2.1 3.0 0.1 2.1 3.0 3.0 1.1 1.0 3.2	1 0 0 2 1 1 1 1 0 0 1 2 4 1 1 2 4 0 0 2 1 2 3 1 1 2 3 1 3 1 3 1 3 1 3 1 3 1 3	0 0 0 0 1 R 0 0 0 0 0 2 1 1 3 0 2 1 1 0 0 0 2 1 0 0 0 0 0 0 0 0 0 0 0	0 0 0 0 1 1 ER 0 0 0 0 0 0 1 1 3 0 0 1 0 0 1 0 0 0 1 0 0 0 0	BBB 0 0 0 1 1 0 0 0 0 0 0 0 1 1 1 1 1 1	2 2 1 2 1 0 3 1 1 0 2 2 2 2 2 2 1 4 4 3 1 6 6 7 1 6 7 1 6 7 1 7 1 7 1 7 1 7 1 7	0 0 0 0 0 0 0 0 0 0 0 0 0 0 0 0 0 0 0	0.00 0.00 0.00 0.00 1.00 1.00 0.00 0.00	28 20 11 14 16 37 NP 9 8 39 15 13 15 43 38 26 18 41 32 25 38 50 17 26 68 NP 17 57 60
2/22 2/25 2/28 3/8 3/10 2021-Date 2/20 2/24 2/26 2/28 3/7 4/1 4/3 4/9 4/15 4/17 4/20 4/25 4/30 5/6 5/8 5/14 5/16 5/25 2022-Date 2/19 2/26 3/4 3/11	UCF (L, 3-7) ALABAMA A6M (W, 10-0) WRICHT STATE (W, 7-2) CHICAGO STATE (W, 9-0) GEORGIA TECH (L, 2-6) JUNIOR YEAR Opp (Res.) PRESBYTERIAN (W, 6-1) ALABAMA A6M (W, 33-0) vs. #25 Oklahoma (L, 3-4 [10]) vs. Texas A6M (W, 6-1) #18 BOSTON COLLEGE (L, 9-11 [10] at #1 Arkansas (W, 2-1) at #1 Arkansas (W, 2-1) at #1 Arkansas (L, 5-6 [10]) #4 MISSISSIPPI STATE (L, 5-6) at Alabama (L, 7-8 [10]) at Alabama (L, 9-10) SAMFORD (W, 6-4) #10 FLORIDA (W, 10-6 [14]) LSU (L, 3-8) LSU (W, 2-1) TEXAS A6M (W, 8-5) at Missouri (W, 3-0) vs. #11 Ole Miss (L, 4-7)			1.1 1.0 1.0 1.0 1.0 1.0 1.0 1.0 2.0 2.0 2.0 2.0 2.0 2.0 1.1 3.0 3.0 4.0 5.2 2.2 2.2 2.2 3.0 2.0 2.0 2.0 3.0 3.0 4.0 5.2 2.2 2.0 2.0 2.0 2.0 3.0 3.0 4.0 5.2	1 0 0 0 2 H 1 1 1 0 0 1 2 1 3 4 1 1 2 4 0 0 2 1 1 2 3 3 4 1 1 2 3 1 1 1 2 3 1 1 1 1 1 1 1 1 1 1 1	0 0 0 0 1 R 0 0 0 0 0 0 2 1 1 3 0 0 2 1 1 0 0 0 0 1 0 0 0 0 1 0 0 0 0 1 0	0 0 0 0 1 ER 0 0 0 0 2 1 1 3 0 0 1 3 0 0 2 ER 0 0 0 2 1	BB 0 0 0 1 1 0 0 0 0 0 0 1 1 1 0 0 0 0 1 1 1 1 0 0 0 0 1 1 1 1 1 0 0 0 0 0 1	2 2 1 2 1 0 3 1 1 0 2 2 2 2 2 0 1 4 4 3 1 6 5 6 7 1 6 7 1 6 7 1 7 1 7 1 7 1 7 1 7 1 7	0 0 0 0 0 0 0 0 0 0 0 0 0 0 0 1 1 0 0 0 1 0 0 1 0 0 1 0 1 0 0 1 1 0 0 1 1 1 0 0 1	0.00 0.00 0.00 0.00 1.00 1.00 0.00 0.00	28 20 11 14 16 37 8 8 39 15 13 15 43 38 26 18 41 32 25 38 50 17 26 68
2/22 2/25 2/28 3/8 3/10 2021- Date 2/20 2/24 2/26 2/28 3/7 4/1 4/3 4/9 4/15 4/17 4/20 5/6 5/8 5/14 5/16 5/21 5/25 2022 Date 2/19 2/26 3/4 3/11 3/17 3/25 3/27 3/31	UCF (L, 3-7) ALABAMA A6M (W, 10-0) WRIGHT STATE (W, 7-2) CHICAGO STATE (W, 9-0) GEORGIA TECH (L, 2-6) JUNIOR YEAR Opp (Res.) PRESBYTERIAN (W, 6-1) ALABAMA A6M (W, 33-0) vs. #25 Oklahoma (L, 3-4 [10]) vs. Texas A6M (W, 6-1) #18 BOSTON COLLEGE (L, 9-11 [10] at #1 Arkansas (W, 2-1) at #1 Arkansas (L, 5-6 [10]) #4 MISSISSIPPI STATE (L, 5-6) at Alabama (L, 7-8 [10]) at Alabama (L, 7-8 [10]) at Alabama (L, 9-10) SAMFORD (W, 6-4) #10 FLORIDA (W, 10-8 [7]) at #20 Georgia (W, 10-6 [14]) LSU (L, 3-8) LSU (W, 2-1) TEXAS A6M (W, 8-5) at Missouri (W, 3-0) vs. #11 Ole Miss (L, 4-7) SENIOR YEAR Opp (Res.) vs. #12 Texas Tech (W, 2-1) YALE-G1 (W, 4-3) RHODE ISLAND (W, 7-2) MIDDLE TENNESSEE (L, 8-10) #1 OLE MISS (L, 6-13) at Texas A6M (W, 13-9) at LSU (W, 6-5)			1.1 1.0 1.0 1.0 1.0 1.0 1.0 1.0 1.0 2.0 0.2 1.0 0.2 1.0 0.2 1.0 1.1 3.0 1.1 3.0 1.1 3.0 4.0 5.2 2.2 3.0 3.1	1 0 0 0 2 1 1 1 1 0 0 1 2 1 3 4 0 0 2 1 2 1 2 3 6 4 1 1 2 3 6 4 4 1 1 2 3 6 4 4 1 1 2 3 6 4 4 4 1 4 1 4 1 4 1 4 1 4 1 4 1 4 1 4	0 0 0 0 1 R 0 0 0 0 0 0 0 2 1 1 3 0 0 2 1 0 0 0 0 2 1 0 0 0 0 0 0 0 0 0 0	0 0 0 0 0 0 0 0 0 0 0 0 0 0 0 0 0 0 0	BB 0 0 0 0 0 0 0 0 0 0 0 0 1 1 1 1 1 1 1	2 2 1 2 1 0 3 1 1 0 2 2 2 2 2 0 1 4 4 4 3 1 6 6 7 1 6 7 1 6 7 1 7 1 7 1 7 1 7 1 7	0 0 0 0 0 0 0 0 0 0 0 0 0 0 0 0 0 0 1 0 0 0 1 0 0 0 1 1 0 0 0 1	0.00 0.00 0.00 0.00 1.00 1.00 ERA 0.00 0.00 0.00 0.00 2.08 2.53 3.09 5.11 4.72 4.20 5.40 4.79 4.56 4.32 4.25 ERA 0.00 0.00 0.00	28 20 11 14 16 37 NP 9 8 39 15 13 15 43 38 26 18 18 22 538 50 71 77 60 71 57 60 71 55 60 71 55 60 71 57 60 71 60 71 71 71 71 71 71 71 71 71 71 71 71 71
2/22 2/25 2/28 3/8 3/10 2021 - Date 2/20 2/24 2/26 2/28 3/7 4/15 4/17 4/25 4/30 5/6 5/8 5/16 5/21 5/25 2022 - Date 2/19 2/26 3/4 3/11 3/17 3/25 3/27	UCF (L, 3-7) ALABAMA A6M (W, 10-0) WRICHT STATE (W, 7-2) CHICAGO STATE (W, 9-0) GEORGIA TECH (L, 2-6) JUNIOR YEAR Opp (Res.) PRESBYTERIAN (W, 6-1) ALABAMA A6M (W, 33-0) vs. #25 Oklahoma (L, 3-4 [10]) vs. Texas A6M (W, 6-1) #18 BOSTON COLLEGE (L, 9-11 [10] at #1 Arkansas (W, 2-1) at #1 Arkansas (W, 2-1) at #1 Arkansas (L, 5-6 [10]) #4 MISSISSIPPI STATE (L, 5-6) at Alabama (L, 7-8 [10]) at Alabama (L, 9-10) SAMFORD (W, 6-4) #10 FLORIDA (W, 10-6 [14]) LSU (L, 3-8) LSU (W, 2-1) TEXAS A6M (W, 8-5) at Missouri (W, 3-0) vs. #11 Ole Miss (L, 4-7)		OS	1.1 1.0 1.0 1.0 1.0 1.0 1.0 1.0 2.0 2.0 2.0 2.0 2.0 2.0 1.1 3.0 3.0 4.0 5.2 2.2 2.2 2.2 3.0 2.0 2.0 2.0 3.0 3.0 4.0 5.2 2.2 2.0 2.0 2.0 2.0 3.0 3.0 4.0 5.2	1 0 0 0 2 H 1 1 1 0 0 1 2 1 3 4 0 0 2 1 2 1 2 3 6 4 1 1 1 2 3 6 4 1 1 1 2 3 6 4 1 1 1 2 3 6 4 1 1 1 2 3 6 4 1 1 1 2 3 6 4 1 1 1 2 1 3 6 4 1 1 1 1 2 1 1 1 1 1 1 1 1 1 1 1 1 1 1	0 0 0 0 1 1 R 0 0 0 0 0 0 0 0 2 1 1 3 0 0 0 0 2 1 0 0 0 0 0 0 0 0 0 0 0 0 0 0	0 0 0 0 1 ER 0 0 0 0 1 3 0 1 0 0 2 ER 0 0 0 2 1 4 0	BB 0 0 0 1 1 1 0 0 0 0 0 1 1 1 1 1 1 1 1	2 2 1 2 1 0 3 1 1 0 2 2 2 2 2 1 2 2 2 1 4 4 3 1 6 6 7 1 6 7 1 6 7 1 7 1 7 1 7 1 7 1 7	0 0 0 0 0 0 0 0 0 0 0 0 0 0 0 0 0 1 0 0 0 1 0 0 1 0 0 1 0 0 1 0 1 1 0 0 1 1 1 0 0 1	0.00 0.00 0.00 0.00 1.00 0.00 0.00 0.00	28 20 11 14 16 37 NP 9 9 8 39 15 13 15 43 38 26 18 18 41 32 25 38 50 60 71 77 60 71 51 51 51 51 51 51 51 51 51 5

Date	Opp (Res.)	DEC	QS	ΙP	Н	R	ER	ВВ	50	HR	ERA	NP
2/19	PRESBYTERIAN (W, 14-3)	-	-	1.0	0	0	0	0	1	0	0.00	11
2/23	ALABAMA A&M (W, 18-2 [7])	-	-	1.0	0	0	0	0	2	0	0.00	15
3/6	#18 BOSTON COLLEGE (W, 16-1)	-	-	1.2	1	0	0	1	1	0	0.00	40
3/12	LITTLE ROCK (W, 7-0)	-	-	1.0	0	0	0	0	1	0	0.00	10
3/16	at Lipscomb (W, 9-7)	W	-	3.2	3	1	1	0	2	1	1.08	42
3/20	at #4 Ole Miss (L, 5-6)	-	-	1.2	2	0	0	1	3	0	0.90	45
3/27	KENTUCKY (L, 4-6)	-	-	1.0	2	1	1	1	0	0	1.64	16
4/2	at #1 Arkansas (L, 5-6)	L	-	0.2	0	1	1	2	0	0	2.31	14
4/11	#4 MISSISSIPPI STATE (L, 10-19)	-	-	2.0	2	3	3	3	1	0	3.95	40
4/13	at #20 Georgia Tech (W, 7-3)	-	-	1.0	0	0	0	0	3	0	3.68	16
4/16	at Alabama (W, 5-4)	S	-	2.0	1	1	0	0	3	0	3.24	38
4/20	SAMFORD (W, 6-4)	-	-	2.0	0	0	0	0	2	0	2.89	27
4/23	#10 FLORIDA (L, 2-4)	-	-	0.2	2	0	0	0	0	0	2.79	10
4/25	#10 FLORIDA (L, 4-6)	-	-	0.2	0	0	0	0	1	0	2.70	14
4/30	at #20 Georgia (W, 10-6 [14])	-	-	1.0	1	0	0	0	0	0	2.57	10
5/1	at #20 Georgia (W, 9-7)	S	-	3.1	5	3	3	1	5	0	3.33	67
5/6	LSU (L, 3-8)	-	-	0.2	1	0	0	0	1	0	3.24	15
5/8	LSU (W, 2-1)	-	-	0.2	1	0	0	2	1	0	3.16	22
5/15	TEXAS A&M (L, 9-11)	L	-	1.2	2	3	0	3	4	0	2.96	51
5/20	at Missouri (W, 15-6)	-	-	1.1	4	2	2	0	1	1	3.45	23
5/22	at Missouri (L, 6-7)	-	-	1.0	1	0	0	0	1	0	3.34	16
2022 -	SOPHOMORE YEAR											
<u>Date</u>	Opp (Res.)	DEC	QS	ΙP	Н		ER	BB	50	HR	ERA	NP
2/20	vs. Kansas State (W, 12-1)	-	-	1.0	0	0	0	0	1	0	0.00	15
2/25	YALE (W, 9-0)	-	-	1.0	0	0	0	1	1	0	0.00	13
2/26	YALE-G2 (L, 4-5 [10])	L	-	1.0	0	1	1	2	1	0	3.00	24
3/11	MIDDLE TENNESSEE (L, 8-10)	-	-	2.1	0	0	0	0	3	0	1.69	22
3/13	MIDDLE TENNESSEE-G2 (L, 3-4)	L	-	0.1	2	1	1	2	0	0	3.18	21
3/17	#1 OLE MISS (L, 6-13)	-	-	3.1	2	0	0	1	4	0	2.00	58
3/22	vs. South Alabama (W, 13-12)	-	-	1.1	2	2	2	2	3	0	3.48	32
3/26	at Texas A&M (L, 4-5 [11])	-	-	3.0	3	2	2	1	5	1	4.05	48
4/1	at LSU (L, 2-9)	-	-	1.2	2	0	0	0	0	0	3.60	28
4/9	#12 VANDERBILT (L, 4-19)	-	-	0.2	3	3	3	0	0	0	5.17	20
	GARRETT WADI	E'S C	ARE	ER A	PP	EAI	RAN	CES				

2019 -	FRESHMAN YEAR											
Date	Opp (Res.)	DEC	QS	ΙP	Н	R	ER	BB	50	HR	ERA	NP
2/16	GEORGIA SOUTHERN (L, 5-7)	-	-	0.0	0	0	0	0	1	0	0.00	4
2/20	ALABAMA A&M (W, 10-2)	W	-	4.0	3	0	0	1	4	0	0.00	61
3/6	*UT MARTIN (W, 2-0)	W	-	5.0	1	0	0	2	8	0	0.00	72
3/12	*at South Alabama (W, 6-3)	W	-	5.0	2	1	1	4	8	1	0.95	91
3/19	*at UAB (W, 13-5)	-	-	1.2	3	4	3	4	2	0	2.30	40
3/24	at #4 Mississippi State (L, 15-20)) -	-	0.0	1	2	2	1	0	0	3.45	8
3/26	*vs. Alabama (L, 3-6)	-	-	3.2	4	3	2	5	4	0	3.72	69
4/2	*GEORGIA TECH (L, 3-9)	-	-	3.0	5	3	3	3	3	0	4.43	60
4/5	#9 ARKANSAS (L, 6-9)	-	-	1.0	1	0	0	1	2	0	4.24	17
4/9	*JACKSONVILLE STATE (L, 6-11)	-	-	3.0	6	5	5	3	2	0	5.47	66
4/18	*#17 OLE MISS (W, 7-4)	-	-	2.2	5	4	1	1	2	0	5.28	63
4/26	at #4 Vanderbilt (L, 2-5)	-	-	0.1	0	0	0	0	0	0	5.22	1
4/27	at #4 Vanderbilt (L, 5-9)	-	-	1.1	2	1	1	0	1	0	5.28	19
5/4	ALABAMA (L, 6-7)	-	-	1.2	0	0	0	2	3	0	5.01	31
5/7	UAB (L, 4-6)	-	-	1.0	0	0	00	0	1	0	4.86	15
2020	CODUCTION OF VEAR											
7H2N -	SOPHOMORE VEAR											

2020	JOI HOMONE TEAN											
Date	Opp (Res.)	DEC	QS	ΙP	Н	R	ER	BB	SO	HR	ERA	NP
2/19	OAKLAND (W, 17-1)	-	-	1.0	0	0	0	2	1	0	0.00	19
2/23	UCF (L, 2-12)	-	-	1.0	1	0	0	1	2	0	0.00	14
2/25	ALABAMA A&M (W, 10-0)	-	-	1.0	0	0	0	0	1	0	0.00	15
2/29	WRIGHT STATE (W, 20-6)	-	-	1.0	0	0	0	1	1	0	0.00	20

2022 - REDSHIRT ILINIOR YEAR

<u> 2022 -</u>	REDSHIRT JUNIUR YEAR											
Date	Opp (Res.)	DEC	QS	ΙP	Н	R	ER	BB	50	HR	ERA	NP
2/19	vs. #12 Texas Tech (W, 2-1)	-	-	0.1	0	1	1	2	1	0	27.00	15
2/26	YALE-G2 (L, 4-5 [10])	-	-	0.1	0	1	1	1	1	0	27.00	9
3/2	UAB (W, 16-1)	-	-	1.0	0	0	0	0	1	0	10.80	10
3/13	MIDDLE TENNESSEE-G1 (W, 10-7	7) -	-	0.0	0	0	0	0	0	0	10.80	3

CARSON SWILLING'S CAREER APPEARANCES
2021 - FRESHMAN YEAR







SUPERLATIVES AND MISCELLANEOUS NOTES

STARTS BY POSITION								
STARTING PITCHE	:D							
Trace Bright	8	2-6						
Mason Barnett	6	5-1						
Joseph Gonzalez	6	6-0						
Hayden Mullins	5	5-0						
Jordan Armstrong	4	2-2						
Tommy Sheehan	3	2-2						
Konner Copeland	1	1-0						
Kollilei Copelaliu	'	1-0						
CATCHER								
Jake Wyandt	13	11-2						
Ryan Dyal	10	5-5						
Nate LaRue	10	7-3						
FIRST BASE								
Sonny DiChiara	28	20-8						
Cam Hill	5	3-2						
SECOND BASE								
Cole Foster	27	20-7						
Garrett Farquhar	5	3-2						
Brooks Carlson	5 1	0-1						
THIRD BASE		24.0						
Blake Rambusch	29	21-8						
Garrett Farquhar	4	2-2						
SHORTSTOP								
Brody Moore	32	22-10						
Garrett Farquhar	1	1-0						
LEFT FIELD								
Mike Bello	11	9-2						
Ryan Dyal	11	8-3						
Brayton Brown	3	2-1						
Josh Hall	3	2-1						
Bryson Ware	3	2-1						
Mason Land	1	0-1						
Bobby Peirce	1	0-1						
CENTED 5151 D								
CENTER FIELD	22	22.10						
Kason Howell	33	23-10						
RIGHT FIELD								
Bryson Ware	17	13-4						
Bobby Peirce	6	5-1						
Blake Rambusch	4	2-2						
Mike Bello	3	1-2						
Josh Hall	3	2-1						
DESIGNATED HITT	ER							
Brooks Carlson	14	10-4						
Cam Hill	11	7-4						
Ryan Dyal	4	4-0						
Nate LaRue	3	2-1						
Sonny DiChiara	1	0-1						

TEAM BATTING	AUBURN	OPPONENT					
Runs in a game	19, vs. Ole Miss (3/18)	15, Ole Miss (3/19)					
Runs in an inning	9, vs. Rhode Island [1st] (G2 - 3/5)	6, Ole Miss [6th] (3/17)					
Most Hits in a game	17, UAB (3/2)	19, Ole Miss (3/19)					
Fewest Hits in a game	3, two times	1, Rhode Island (G2 - 3/5)					
Hits in an inning	7, vs. Rhode Island [1st] (G2 - 3/5)	5, three times					
2B in a game	5, vs. Yale (2/25)	6, Ole Miss (3/19)					
3B in a game	1, six times	1, Yale (G1 - 2/26)					
HR in a game	4, vs. Rhode Island (3/6)	3, four times					
SB in a game	2, six times	6, Yale (G1 - 2/26)					
LOB in a game	17, vs. K-State (2/20)	13, Alabama State (3/1)					
K in a game	17, vs. K-State (2/20)	19, Yale (2/25)					
BB in a game	12, two times	9, Yale (G2 - 2/26)					
TEAM PITCHING	AUBURN	OPPONENT					
K in a game	19, vs. Yale (2/25)	17, K-State (2/20)					
BB in a game	9, vs. Yale (G2 - 2/26)	12, two times					
Pitchers used	9, vs. S. Alabama (3/22)	10, UAB (3/2)					
Total Quality Starts	6	1					
TEAM FIELDING	AUBURN	OPPONENT					
Errors in a game	5, vs. Ole Miss (3/17)	5, Alabama State (3/1)					
DP turned in a game	3, vs. MTSU (G2 - 3/13)	2, three times					
Dr tuilleu ili a gaille	3, 73. 1911 30 (02 - 3/13)	z, tillee tillles					
IND. BATTING	AUBURN	OPPONENT					
Hits in a game	4, two times	3, 16 times					
Runs in a game	4, three times	4, Gonzalez [OM] (3/19)					
2B in a game	2, six times	2, seven times					
3B in a game	1, six times	1, Swank [Yale] (G1 - 2/26)					
HR in a game	2, DiChiara vs. Vandy (4/10)	2, two times					
RBI in a game	6, Ware, two times	4, Elko [OM] (3/19)					
XBH in a game	3, two times	2, 13 times					
SB in a game	2, Rambusch, two times	3, Swank [Yale] (G1 - 2/26)					
BB in a game	3, five times	4, Sanders [MTSU] (G2 - 3/13)					
HBP in a game	2, three times	2, two times					
K in a game	4, Howell at TAMU (3/25)	4, three times					
Hitting Streak	17, Rambusch (3/5-4/1)	3, 16 times					
Consec. G w/HR	3, DiChiara vs. Troy/Yale (2/23-25)						
IND DITCUING	AUBURN						
IND. PITCHING K by a starter	11, Armstrong vs. Yale (2/25)	10, Dallas [TAMU] (3/26)					
K by a reliever	6, Armstrong vs. Samford (4/12)	6, two times					
BB by a starter	6, Mullins vs. Vandy (4/8)	5, Picone [URI] (G1 - 3/5)					
BB by a reliever	2, 21 times	6, Capell [Yale] (G2 - 2/26)					
IP by a starter	9.0, Gonzalez vs. Vandy (4/10)	7.0, Dallas [TAMU] (3/26)					
IP by a starter	5.2, Skipper vs. MTSU (3/11)	4.1, Wigginton [MTSU] (G2 - 3/13)					
•		. 55					
MISCELLANEOUS	AUBURN (2 (22)						
Biggest comeback win	6, vs. S. Alabama (3/22)						
Biggest blown lead loss		_,					
Largest margin of victor		5)					
Largest martin of defea							
Longest game, Time	4:09, vs. S. Alabama (3/22)						
Longest game, Time (9							
Shortest game, Time (9							
Longest game, Innings	11, at Texas A&M (3/26)						
Largest crowd, Home	4,096, three times						
Largest crowd, Road	11,071, at LSU (4/2)						
Largest crowd, Neutral	10.515, vs. Texas Tech (2/19)						

STARTS BY	y ORD	ER
LEADOFF		
Blake Rambusch	33	23-10
Kason Howell Brody Moore	27 6	18-9 5-1
3RD SPOT Sonny DiChiara	27	20-7
Ryan Dyal Cam Hill	4 2	2-2 2-0
CLEANUP Brooks Carlson	12	9-3
Ryan Dyal Cam Hill	9 7	7-2 5-2
Brody Moore Sonny DiChiara	3 2	2-1 0-2
5TH SPOT		
Brody Moore Bryson Ware	13 8	9-4 5-3
Cole Foster	3	3-0
Nate LaRue Ryan Dyal	3 2	2-1 2-0
Kason Howell Brooks Carlson	2 1	2-0 0-1
Cam Hill	1	0-1
6TH SPOT Bryson Ware	7	5-2
Brody Moore	6	4-2
Mike Bello Cole Foster	5 5	3-2 4-1
Ryan Dyal Cam Hill	4 2	3-1 1-1
Kason Howell	2	1-1
Brooks Carlson Garrett Farquhar	1 1	1-0 1-0
7TH SPOT		4.1
Cole Foster Nate LaRue	5 5	4-1 3-2
Bryson Ware Brody Moore	5 4	5-0 2-2
Bobby Peirce	4	2-2 3-1
Cam Hill Ryan Dyal	3 2	2-1 2-0
Mike Bello	1	1-0
Brayton Brown Brooks Carlson	1 1	0-1 0-1
Garrett Farquhar Kason Howell	1	0-1 1-0
8TH SPOT		. 0
Cole Foster	13	8-5
Ryan Dyal Garrett Farquhar	4 4	2-2 3-1
Nate LaRue	4 3	3-1
Mike Bello Brayton Brown	2	3-0 2-0
Cam Hill Kason Howell	1 1	0-1 1-0
Bobby Peirce	1	1-0
9TH SPOT Jake Wyandt	13	11-2
Josh Hall	6	4-2
Mike Bello Garrett Farquhar	5 4	3-2 2-2
Bobby Peirce Cole Foster	2 1	1-1 1-0
Mason Land	1	0-1
Nate LaRue	1	1-0







PITCHING NOTES

2022 BULLPEN BY NU	JMBERS
Total App	115
Saves/Opp	10/12
IR/IRS	71/30
BA Against	.251
ERA	4.73
SAV	ES/OPF
en an	

S/	AVES/OPP
Chase Allsup	1/1
Jordan Armstrong	
Blake Burkhalter	7/7
Parker Carlson	0/1
Hayden Mullins	0/1
Tommy Sheehan	1/1

INHERITED RUNNERS/S	nden
Chase Allsup	4/2
John Armstrong	16/9
Jordan Armstrong	1/1
Mason Barnett	3/3
Ben Bosse	4/0
Blake Burkhalter	11/1
Tyler Drabick	4/0
Brooks Fuller	3/1
Joseph Gonzalez	2/1
Cade Granzow	4/3
Chase Isbell	2/1
Nate LaRue	2/1
Tommy Sheehan	2/2
Carson Skipper	7/4
Carson Swilling	6/1

1ST BATTER FACED/RE	TIRED
Chase Allsup	10/4
John Armstrong	10/8
Jordan Armstrong	4/3
Mason Barnett	5/2
Ben Bosse	6/3
Blake Burkhalter	13/11
Parker Carlson	5/5
Tyler Drabick	6/3
Brooks Fuller	3/1
Joseph Gonzalez	1/1
Cade Granzow	5/4
Chase Isbell	4/2
Nate LaRue	5/1
Hayden Mullins	3/1
Tommy Sheehan	3/1
Carson Skipper	9/8
Carson Swilling	9/6
Garrett Wade	4/2

REL	IEF ERA
Konner Copeland	0.00
Joseph Gonzalez	0.00
Cam Hill	0.00
Nate LaRue	1.69
Chase Allsup	2.03
Jordan Armstrong	2.13
Cade Granzow	2.57
John Armstrong	3.00
Carson Skipper	3.25
Mason Barnett	3.38
Blake Burkhalter	3.47
Ben Bosse	4.50
Carson Swilling	5.17
Tommy Sheehan	5.91
Hayden Mullins	8.31
Parker Carlson	8.59
Tyler Drabick	9.00
Garrett Wade	10.80
Chase Isbell	15.19
Brooks Fuller	40.50

2022 Auburn Baseball
Team Game-by-Game for Auburn (as of Apr 13, 2022)
Pitching (All games)

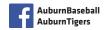
Date	Opponent	ip	h	r	er	bb	S0	2b	3b	hr	wp	bk	hbp	dp	ibb	score	w-l	SV	era
Feb 18	vs Oklahoma	8.0	4	3	3	5	7	1	0	1	1	0	3	2	0	0-3	0-1	0	3.38
Feb 19	vs Texas Tech	9.0	3	1	1	7	8	0	0	0	1	0	1	1	0	2-1	1-1	1	2.12
Feb 20	vs Kansas State	9.0	3	1	0	3	10	0	0	0	0	0	0	1	0	12-1	2-1	1	1.38
Feb 23	TROY	9.0	5	1	1	4	7	0	0	0	1	0	0	0	0	13-1	3-1	1	1.29
Feb 25	YALE	9.0	4	0	0	3	19	0	0	0	2	0	1	1	0	9-0	4-1	1	1.02
Feb 26	YALE	9.0	9	3	3	3	8	2	1	0	1	0	0	0	0	4-3	5-1	1	1.36
Feb 26	YALE	10.0	8	5	5	9	12	2	0	1	4	0	0	0	0	4-5	5-2	1	1.86
Mar 01	ALABAMA STATE	9.0	13	7	6	8	12	3	0	0	3	0	1	1	0	13-7	6-2	1	2.38
Mar 02	UAB	9.0	3	1	1	2	11	1	0	0	0	0	1	1	0	16-1	7-2	1	2.22
Mar 04	RHODE ISLAND	9.0	8	2	2	2	11	2	0	1	0	0	0	0	0	7-2	8-2	2	2.20
Mar 05	RHODE ISLAND	9.0	5	0	0	2	11	0	0	0	0	0	2	1	0	16-0	9-2	2	2.00
Mar 05	RHODE ISLAND	7.0	1	0	0	0	10	0	0	0	1	0	0	1	0	12-0	10-2	2	1.87
Mar 06	RHODE ISLAND	9.0	3	1	1	4	14	0	0	1	0	0	1	0	0	14-1	11-2	3	1.80
Mar 09	vs Tennessee Tech	9.0	10	3	2	3	14	3	0	0	1	0	1	0	0	4-3	12-2	3	1.81
Mar 11	MIDDLE TENNESS	9.0	10	10	6	3	8	3	0	1	1	0	1	0	0	8-10	12-3	3	2.10
Mar 13	MIDDLE TENNESS	9.0	12	7	6	4	8	2	0	3	1	0	1	2	0	10-7	13-3	4	2.35
Mar 13	MIDDLE TENNESS	8.0	8	4	4	5	4	3	0	0	2	0	0	3	0	3-4	13-4	4	2.46
*Mar 17	OLE MISS	9.0	14	13	.6	5	13	3	0	3	4	0	1	1	0	6-13	13-5	4	2.66
*Mar 18	OLE MISS	9.0	6	5	3	8	7	1	0	1	2	0	1	0	0	19-5	14-5	4	2.68
*Mar 19	OLE MISS	9.0	19	15	12	2	12	6	0	3	0	1	1	1	0	2-15	14-6	4	3.15
Mar 22	vs South Alabama	9.0	15	12	11	6	9	5	0	0	3	0	3	1	0	13-12	15-6	4	3.53
*Mar 25	at Texas AM	10.0	11	5	5	2	12	2	0	1	2	0	3	1	0	6-5	16-6	5	3.58
*Mar 26	at Texas AM	10.2	11	5	5	3	14	4	0	1	1	0	0	0	0	4-5	16-7	5	3.61
*Mar 27	at Texas AM	9.0	8	9	8	7	9	1	0	1	1	0	1	2	0	13-9	17-7	5	3.80
Mar 29	JACKSONVILLE ST	9.0	6	5	3	4	6	4	0	0	2	0	1	0	0	2-5	17-8	5	3.77
*Mar 31	at LSU	9.0	9	5	5	3	12	1	0	3	0	0	2	1	0	6-5	18-8	6	3.81
*Apr 01	at LSU	8.0	12	9	9	7	8	3	0	1	3	0	0	2	1	2-9	18-9	6	4.02
*Apr 02	at LSU	9.0	11	4	4	2	5	1	0	1	0	0	2	1	0	6-4	19-9	7	4.02
Apr 05	at UAB	9.0	9	4	4	5	11	0	0	2	0	0	1	0	0	6-4	20-9	8	4.02
*Apr 08	VANDERBILT	9.0	2	1	1	7	15	1	0	0	1	0	1	1	0	5-1	21-9	9	3.92
*Apr 09	VANDERBILT	9.0	23	19	19	6	8	10	0	4	0	0	1	0	1	4-19	21-10	9	4.41
*Apr 10	VANDERBILT	9.0	8	2	1	0	8	2	0	0	1	0	0	1	0	8-2	22-10	9	4.30
Apr 12	SAMFORD	9.0	4	1	1	5	17	0	0	0	2	0	1	1	0	4-1	23-10	10	4.20
Totals		295.2	277	163	138	139	340	66	1	29	41	1	32	27	2	253-163	23-10	10	4.20

AUBURN STARTING PITCHER BREAKDOWN

Starter	GS	Quality Starts	Run Support	RS/ Start	Auburn Record
Bright	8	3	32	4.0	2-6
Barnett	6	0	20	3.3	5-1
Gonzalez	6	3	32	6.0	6-0
Mullins	5	0	17	3.4	5-0
Armstrong	4	0	9	2.3	2-2
Sheehan	3	0	7	2.3	2-1
Copeland	1	0	7	7.0	1-0

Auburn Ov	erall Rai	nkings	Auburn SEC-Only Rankings							
Category	4.20 6th .249 10th ed 277 T-9th		Category Rank N	0.						
ERA	4.20	6th	ERA 6.40 8	th						
Opp BA	.249	10th	Opp BA .302 14	th						
Hits Allowed	277	T-9th	Hits Allowed 134 14	th						
Walks	139	T-10th	Walks 52 8	th						
Strikeouts	340	6th	Strikeouts 123 T-3	rd						

	AUBURN PITCHING BREAKDOWN																				
	W-L	ERA	IP	Н	R	ER	ВВ	K	HR	AVG		W-L	ERA	IP	Н	R	ER	ВВ	K	HR	AVG
STARTERS	10-5	3.68	132.0	125	61	54	65	146	8	.251	HOME	14-7	3.90	187.0	171	102	81	86	221	18	.242
RELIEVERS	13-5	4.62	163.2	152	102	84	74	194	21	.247	ROAD	5-2	5.57	64.2	71	41	40	29	71	10	.283
TOTALS	23-10	4.20	295.2	277	163	138	139	340	29	.249	NEUT.	4-1	3.48	44.0	35	200	17	24	48	1	.226







HITTING NOTES

202	22 N	1UL	JI-	HIT	GAMES
	2	3	4	5+	Total
Blake Rambusch	12	4	1	-	17
Sonny DiChiara	9	3	1	-	13
Kason Howell	5	6	-	-	11
Brody Moore	10	1	-	-	11
Ryan Dyal	6	-	-	-	6
Bryson Ware	4	2	-	-	6
Cole Foster	3	1	-	-	4
Cam Hill	3	1	-	-	4
Mike Bello	2	1	-	-	3
Brooks Carlson	2	1	-	-	3
Bobby Peirce	2	1	-	-	3
Garrett Farquhar	2	-	-	-	2
Nate LaRue	2	1	-	-	2
Jake Wyandt	2	-	-	-	2
Josh Hall	1	-	-	-	1

TEAM NOTES

CAREER AUBUR	N M	1UL	JI-	ніт	GAMES
	2	3	4	5+	Total
Kason Howell	32	11	-	-	43
Brody Moore	26	6	2	-	34
Blake Rambusch	12	4	1	-	17
Bryson Ware	11	4	-	-	15
Cam Hill	10	4	-	-	14
Sonny DiChiara	9	3	1	-	13
Garrett Farquhar	8	1	-	-	9
Ryan Dyal	7	-	-	-	7
Josh Hall	5	1	-	-	6
Cole Foster	4	1	-	-	5
Nate LaRue	3	1	-	-	4
Mike Bello	2	1	-	-	3
Brooks Carlson	2	1	-	-	3
Bobby Peirce	2	-	-	-	2
Jake Wyandt	2	-	-	-	2
Brayton Brown	1	-	-	-	1

202	2 N	1UL	TI-	RBI	GAMES
	2	3	4	5+	Total
Sonny DiChiara	4	2	2	1	9
Ryan Dyal	3	3	1	-	7
Kason Howell	5	1	-	-	6
Cole Foster	3	1	1	-	5
Blake Rambusch	4	-	1	-	5
Brooks Carlson	2	2	-	-	4
Brody Moore	1	2	1	-	4
Bryson Ware	2	-	-	2	4
Garrett Farquhar	3	-	-	-	3
Cam Hill	3	-	-	-	3
Nate LaRue	2	-	-	1	3
Jake Wyandt	1	1	1	-	3
Mike Bello	2	-	-	-	2
Brayton Brown	-	1	-	-	1
Josh Hall	1	-	-	-	1

CAREER AUBUR	NΝ	1UL	II-	RBL	GAMES
	2	3	4	5+	Total
Kason Howell	8	7	-	1	16
Brody Moore	11	2	1	1	15
Bryson Ware	6	-	2	2	10
Sonny DiChiara	4	2	2	1	9
Ryan Dyal	5	3	1	-	9
Cam Hill	5	3	1	-	9
Garrett Farquhar	4	1	1	-	6
Cole Foster	3	1	1	-	5
Blake Rambusch	4	-	1	-	5
Brayton Brown	2	2	-	-	4
Brooks Carlson	2	2	-	-	4
Nate LaRue	3	-	-	1	4
Josh Hall	2	1	-	-	3
Jake Wyandt	1	1	1	-	3
Mike Bello	2	-	-	-	2
Bobby Peirce	1	-	-	-	1

CARE	ER AUB	URN STARTS
	Career	Consec.
Kason Howell	157	81
Brody Moore	99	24
Bryson Ware	57	-
Ryan Dyal	47	-
Cam Hill	46	1
Blake Rambusch	33	33
Cole Foster	31	11
Sonny DiChiara	29	17
Nate LaRue	26	-
Garrett Farquhar	25	-
Josh Hall	16	-
Brooks Carlson	15	-
Mike Bello	14	2
Brayton Brown	14	-
Jake Wyandt	13	1
Bobby Peirce	9	7
Mason Land	1	-

Auburn Ove	erall SEC I	Rankings	Auburn S	EC-Only R	ankings
Category	Rank	No.	Category	Rank	No.
Avg.	.297	4th	Avg.	.286	3rd
Hits	340	3rd	Hits	126	2nd
2B	69	T-5th	2B	24	T-3rd
HR	35	10th	HR	16	T-7th
BB	165	T-4th	BB	60	2nd
	Category Avg. Hits 2B HR	Category Rank Avg. .297 Hits 340 2B 69 HR 35	Avg297 4th Hits 340 3rd 2B 69 T-5th HR 35 10th	Category Rank No. Category Avg. .297 4th Avg. Hits 340 3rd Hits 2B 69 T-5th 2B HR 35 10th HR	Category Rank No. Category Rank Avg. .297 4th Avg. .286 Hits 340 3rd Hits 126 2B 69 T-5th 2B 24 HR 35 10th HR 16

		2022 AUBURN HOME F	<u> 1US</u>	IS		
No.	Player (#)	Opponent (Date)			ts In	n. Pitcher
1	Ware (1)	Troy (2/23)	3	2	1	Fletcher (R)
2	DiChiara (1)	Troy (2/23)	2	1	2	Pettys (L)
3	DiChiara (2)	Yale (2/25)	1	1	1	Kipp (R)
4	DiChiara (3)	Yale (G1 - 2/26)	0	2	5	Walsh (R)
5	Howell (1)	Yale (G1 - 2/26)	0	0	9	Easterly (L)
6	Rambusch (1)	Yale (G2 - 2/26)	0	0	8	Capell (R)
7	Foster (1)	Alabama State (3/1)	2	1	2	A. Melendez (L)
8	DiChiara (4)	Alabama State (3/1)	0	0	7	O. Melendez (L)
9	DiChiara (5)	Rhode Island (3/4)	1	1	3	Twitchell (R)
10	Rambusch (2)	Rhode Island (G1 - 3/5)	0	0	1	Picone (R)
11	Dyal (1)	Rhode Island (G1 - 3/5)	1	2	4	Diaz (R)
12	Wyandt (1)	Rhode Island (3/6)	2	2	2	Levesque (L)
13	Carlson (1)	Rhode Island (3/6)	1	0	5	Brutti (R)
14	Dyal (2)	Rhode Island (3/6)	3	1	6	Morrison (R)
15	Farquhar (1)	Rhode Island (3/6)	1	2	7	Morrison (R)
16	Dyal (3)	Middle Tennessee (3/11)	1 (1	1	Keenan (R)
17	Moore (1)	Middle Tennessee (3/11)	2 (2	9	Wigginton (L)
18	DiChiara (6)	Ole Miss (3/17)	1	1	1	Gaddis (L)
19	Dyal (4)	Ole Miss (3/17)	0	1	6	DeLucia (R)
20	DiChiara (7)	Ole Miss (3/18)	1	2	4	Nichols (R)
21	Howell (2)	Ole Miss (3/18)	2	1	7	McDaniel (R)
22	Farquhar (2)	South Alabama (3/22)	0	1	5	Runyan (L)
23	Foster (2)	Texas A&M (3/26)	0	0	2	Dallas (R)
24	Bello (1)	Texas A&M (3/26)	0	0	2	Dallas (R)
25	LaRue (1)	Texas A&M (3/27)	1	2	2	Prager (L)
26	Foster (3)	Texas A&M (3/27)	1	2	5	Hector (R)
27	Moore (2)	LSU (3/31)	2	2	5	Money (R)
28	DiChiara (8)	LSU (4/2)	1	1	5	Fontenot (R)
29	Foster (4)	Vanderbilt (4/8)	0	0	2	McElvain (R)
30	Carlson (2)	Vanderbilt (4/8)	2	1	3	McElvain (R)
31	DiChiara (9)	Vanderbilt (4/9)	0	2	1	Holton (L)
32	LaRue (2)	Vanderbilt (4/9)	1	2	4	Holton (L)
33	DiChiara (10)	Vanderbilt (4/10)	2	1	2	Reilly (R)
34	DiChiara (11)	Vanderbilt (4/10)	0	2	6	Owen (L)
35	Peirce (1)	Samford (4/12)	0	0	8	Watkins (L)
	1 01100 (1)	341111014 (+/ 12)	J	5	U	*** CEXIIIS (E)

		AUBURI	N CAREER	<u>HOME RU</u>	<u>JN BREAKD</u>	OWN		
	1R	2R	3R	GS	Career	Home	Road	Last
Bello	1				1		1	3/26/22
Carlson		1	1		2	2		4/8/22
DiChiara	4	5	2		11	10	1	4/10/22
Dyal	3	3		1	7	6	1	3/17/22
Farquhar	1	1			2	1	1	3/22/22
Foster	2	1	1		4	2	2	4/8/22
Hill	2	2		1	5	5		4/25/21
Howell	4	3	2		9	3	6	3/18/22
LaRue	2	2			4	3	1	4/9/22
Moore	1	1	2		4	2	2	3/31/22
Peirce	1				1	1		4/12/22
Rambusch	2				2	2		3/5/22
Ware	2	4		1	7	5	2	2/23/22
Wyandt			1		1	1		3/6/22

AUBU	RN HITT	ING S	TREAKS
	Current	'22	Career
Mike Bello	2	6	6
Luke Burk	-	1	1
Brooks Carlson	4	5	5
Sonny DiChiara	-	8	8
Ryan Dyal	-	4	4
Garrett Farquha	ar 1	6	6
Cole Foster	-	6	6
Josh Hall	2	3	4
Cam Hill	1	3	4
Kason Howell	2	9	9
Mason Land	-	3	3
Nate LaRue	-	2	2
Brody Moore	4	9	9
Bobby Peirce	2	5	5
Blake Rambuso	h 5	17	17
Bryson Ware	-	4	6
Jake Wyandt	-	7	7

AUBURN REAC	HED B	ASE ST	REAKS
C	urrent	'22	Career
Mike Bello	4	8	8
Luke Burk	-	1	1
Brooks Carlson	5	6	6
Ryan Dyal	3	15	15
Sonny DiChiara	29	29	29
Garrett Farquhar	3	7	7
Cole Foster	-	11	11
Josh Hall	2	3	5
Cam Hill	1	7	8
Kason Howell	2	23	23
Mason Land	-	4	4
Nate LaRue	-	4	7
Brody Moore	4	18	18
Bobby Peirce	8	8	8
Blake Rambusch	31	31	31
Bryson Ware	-	8	8
Jake Wyandt	1	7	7

	BUNT HITS
Plaver	
Josh Hall	
Mike Bello	1
Cole Foster	1
Brody Moore	1
Blake Rambusch	1
TOTAL	7
	CAC DUNITE

	SAL BUNIS
Plaver	No.
Blake Rambusch	2
Mike Bello	
Brayton Brown	1
Ryan Dyal	1
Kason Howell	1
Mason Land	1
Brody Moore	1
Jake Wyandt	1
TOTAL	9

	SAL FLIES
Plaver	No.
Blake Rambusch	4
Nate LaRue	3
Kason Howell	3
Sonny DiChiara	
Ryan Dyal	2
Brody Moore	2
Cam Hill	1
Brody Moss	1
Bryson Ware	
Jake Wyandt	1
TOTAL	20

	OUTFIELD ASSISTS
Player	No.
Ryan Dyal	2
Bryson Ware	2
	1
TOTAL	5

	PINCH HITS
Plaver	No.
Brooks Carlson	
Garrett Farguhar	2
Mason Land	2
Mike Bello	1
Luke Burk	1
Cam Hill	1
TOTAL	9



			AUBUR	N 2022 GA	ME-BY-GA	ME START	ING LINEU	IPS			
DATE	OPP	1	2	3	4	5	6	7	8	9	SP
2/18	vs. Oklahoma	Rambusch	Howell	Dyal	DiChiara	Moore	Ware	Hill	Foster	Farquhar	Sheehan
2/19	vs. Texas Tech	Rambusch	Moore	DiChiara	Dyal	Howell	Ware	Foster	Farquhar	Wyandt	Gonzalez
2/20	vs. Kansas State	Rambusch	Moore	DiChiara	Dyal	LaRue	Howell	Foster	Brown	Hall	Bright
2/23	Troy	Rambusch	Howell	DiChiara	Dyal	Moore	Ware	Foster	Brown	Wyandt	Sheehan
2/25	Yale	Rambusch	Moore	DiChiara	Dyal	LaRue	Ware	Foster	Howell	Hall	Armstrong
2/26	Yale - G1	Rambusch	Moore	DiChiara	Dyal	Ware	Foster	Howell	Farquhar	Wyandt	Gonzalez
2/26	Yale - G2	Rambusch	Moore	DiChiara	Dyal	LaRue	Howell	Brown	Foster	Hall	Bright
3/1	Alabama State	Rambusch	Moore	DiChiara	Dyal	Howell	Ware	Hill	Foster	Wyandt	Copeland
3/2	UAB	Rambusch	Howell	DiChiara	Hill	Foster	Farquhar	Ware	Dyal	Wyandt	Barnett
3/4	Rhode Island	Rambusch	Howell	DiChiara	Hill	Moore	Ware	Dyal	Foster	Hall	Armstrong
3/5	Rhode Island - G1	Rambusch	Howell	DiChiara	Carlson	Ware	Dyal	Moore	Foster	Wyandt	Gonzalez
3/5	Rhode Island - G2	Rambusch	Howell	DiChiara	Hill	Ware	Moore	Dyal	Foster	Wyandt	Bright
3/6	Rhode Island	Rambusch	Howell	Hill	Carlson	Moore	Dyal	Ware	Foster	Wyandt	Mullins
3/8	vs. Tennessee Tech	Rambusch	Howell	Hill	Carlson	Moore	Dyal	Ware	Foster	Wyandt	Barnett
3/11	Middle Tennessee	Rambusch	Howell	Dyal	Carlson	Ware	Hill	Moore	Foster	Hall	Armstrong
3/13	Middle Tennessee - G1	Rambusch	Howell	Dyal	Carlson	Ware	Hill	Moore	Foster	Wyandt	Gonzalez
3/13	Middle Tennessee - G2	Rambusch	Howell	Dyal	DiChiara	Ware	Moore	Farquhar	Hill	Wyandt	Bright
3/17	Ole Miss*	Rambusch	Howell	DiChiara	Carlson	Hill	Ware	Moore	Dyal	Wyandt	Barnett
3/18	Ole Miss*	Rambusch	Howell	DiChiara	Dyal	Ware	Moore	Hill	Farquhar	Bello	Mullins
3/19	Ole Miss*	Rambusch	Howell	DiChiara	Dyal	Ware	Moore	Carlson	Farquhar	Bello	Bright
3/22	vs. South Alabama	Rambusch	Howell	DiChiara	Carlson	Dyal	Moore	Ware	Bello	Farquhar	Barnett
3/25	at Texas A&M*	Rambusch	Howell	DiChiara	Carlson	Dyal	Moore	LaRue	Bello	Farquhar	Mullins
3/26	at Texas A&M*	Rambusch	Howell	DiChiara	Hill	Moore	Dyal	LaRue	Foster	Bello	Bright
3/27	at Texas A&M*	Rambusch	Howell	DiChiara	Carlson	Moore	Bello	Ware	LaRue	Foster	Sheehan
3/29	Jacksonville State	Rambusch	Howell	DiChiara	Hill	Moore	Bello	Foster	Dyal	Land	Armstrong
3/31	at LSU*	Rambusch	Howell	DiChiara	Hill	Moore	Bello	LaRue	Foster	Hall	Mullins
4/1	at LSU*	Rambusch	Howell	DiChiara	Moore	Carlson	Bello	LaRue	Foster	Peirce	Bright
4/2	at LSU*	Rambusch	Howell	DiChiara	Moore	Foster	Bello	LaRue	Dyal	Peirce	Gonzalez
4/5	at UAB	Rambusch	Howell	DiChiara	Moore	Foster	Carlson	Bello	Peirce	LaRue	Barnett
4/8	Vanderbilt*	Rambusch	Howell	DiChiara	Carlson	Moore	Foster	Peirce	LaRue	Bello	Mullins
4/9	Vanderbilt*	Rambusch	Howell	DiChiara	Carlson	Moore	Foster	Peirce	LaRue	Farquhar	Bright
4/10	Vanderbilt*	Rambusch	Howell	DiChiara	Carlson	Moore	Foster	Peirce	LaRue	Bello	Gonzalez
4/12	Samford	Rambusch	Howell	DiChiara	Hill	Moore	Foster	Peirce	Bello	Wyandt	Barnett
4/14	at Mississippi State*									-	
4/15	at Mississippi State*										
4/16	at Mississippi State*										

^{4/19} Alabama State 4/20 Kennesaw State 4/22 South Carolina* 4/23 South Carolina*



^{4/24} South Carolina*

^{4/26} at Jacksonville State 4/29 at Tennessee*

^{4/30} at Tennessee* at Tennessee* 5/1

^{5/6} Arkansas* 5/7 Arkansas*

^{5/8} Arkansas* 5/10 at Troy

^{5/13} Alabama*

^{5/14} Alabama* 5/15 Alabama* 5/17 at Samford

^{5/19} at Kentucky* 5/20 at Kentucky*

^{5/21} at Kentucky*

^{* -} SEC Game



				BURN 202		Y-GAME ST					
DATE		SP	C	1B	2B	3B	SS	LF	CF	RF	DH
2/18	vs. Oklahoma	Sheehan	Dyal	DiChiara	Foster	Farquhar	Moore	Ware	Howell	Rambusch	Hill
2/19	vs. Texas Tech	Gonzalez	Wyandt	DiChiara	Foster	Farquhar	Moore	Ware	Howell	Rambusch	Dyal
2/20	vs. Kansas State	Bright	Dyal	DiChiara	Foster	Rambusch	Moore	Brown	Howell	Hall	LaRue
2/23	Troy	Sheehan	Wyandt	DiChiara	Foster	Rambusch	Moore	Brown	Howell	Ware	Dyal
2/25	Yale	Armstrong	Dyal	DiChiara	Foster	Rambusch	Moore	Hall	Howell	Ware	LaRue
2/26	Yale - G1	Gonzalez	Wyandt	DiChiara	Foster	Farquhar	Moore	Ware	Howell	Rambusch	Dyal
2/26	Yale - G2	Bright	Dyal	DiChiara	Foster	Rambusch	Moore	Brown	Howell	Hall	LaRue
3/1	Alabama State	Copeland	Wyandt	DiChiara	Foster	Rambusch	Moore	Dyal	Howell	Ware	Hill
3/2	UAB	Barnett	Wyandt	DiChiara	Foster	Rambusch	Farquhar	Dyal	Howell	Ware	Hill
3/4	Rhode Island	Armstrong	Dyal	DiChiara	Foster	Rambusch	Moore	Hall	Howell	Ware	Hill
3/5	Rhode Island - G1	Gonzalez	Wyandt	DiChiara	Foster	Rambusch	Moore	Dyal	Howell	Ware	Carlson
3/5	Rhode Island - G2	Bright	Wyandt	DiChiara	Foster	Rambusch	Moore	Dyal	Howell	Ware	HIII
3/6	Rhode Island	Mullins	Wyandt	Hill	Foster	Rambusch	Moore	Dyal	Howell	Ware	Carlson
3/8	vs. Tennessee Tech	Barnett	Wyandt	Hill	Foster	Rambusch	Moore	Dyal	Howell	Ware	Carlson
3/11	Middle Tennessee	Armstrong	Dyal	Hill	Foster	Rambusch	Moore	Hall	Howell	Ware	Carlson
3/13	Middle Tennessee - G1	Gonzalez	Wyandt	Hill	Foster	Rambusch	Moore	Dyal	Howell	Ware	Carlson
3/13	Middle Tennessee - G2	Bright	Wyandt	Hill	Farquhar	Rambusch	Moore	Dyal	Howell	Ware	DiChiara
3/17	Ole Miss*	Barnett	Wyandt	DiChiara	Carlson	Rambusch	Moore	Dyal	Howell	Ware	Hill
3/18	Ole Miss*	Mullins	Dyal	DiChiara	Farquhar	Rambusch	Moore	Bello	Howell	Ware	Hill
3/19	Ole Miss*	Bright	Dyal	DiChiara	Farquhar	Rambusch	Moore	Bello	Howell	Ware	Carlson
3/22	vs. South Alabama	Barnett	Dyal	DiChiara	Farquhar	Rambusch	Moore	Bello	Howell	Ware	Carlson
3/25	at Texas A&M*	Mullins	LaRue	DiChiara	Farquhar	Rambusch	Moore	Dyal	Howell	Bello	Carlson
3/26	at Texas A&M*	Bright	LaRue	DiChiara	Foster	Rambusch	Moore	Dyal	Howell	Bello	Hill
3/27	at Texas A&M*	Sheehan	LaRue	DiChiara	Foster	Rambusch	Moore	Bello	Howell	Ware	Carlson
3/29	Jacksonville State	Armstrong	Dyal	DiChiara	Foster	Rambusch	Moore	Land	Howell	Bello	Hill
3/31	at LSU*	Mullins	LaRue	DiChiara	Foster	Rambusch	Moore	Bello	Howell	Hall	Hill
4/1	at LSU*	Bright	LaRue	DiChiara	Foster	Rambucsh	Moore	Bello	Howell	Peirce	Carlson
4/2	at LSU*	Gonzalez	LaRue	DiChiara	Foster	Rambusch	Moore	Bello	Howell	Peirce	Dyal
4/5	at UAB	Barnett	LaRue	DiChiara	Foster	Rambusch	Moore	Bello	Howell	Peirce	Carlson
4/8	Vanderbilt*	Mullins	LaRue	DiChiara	Foster	Rambusch	Moore	Bello	Howell	Peirce	Carlson
4/9	Vanderbilt*	Bright	LaRue	DiChiara	Foster	Farquhar	Moore	Peirce	Howell	Rambusch	Carlson
4/10	Vanderbilt*	Gonzalez	LaRue	DiChiara	Foster	Rambusch	Moore	Bello	Howell	Peirce	Carlson
4/12	Samford	Barnett	Wyandt	DiChiara	Foster	Rambusch	Moore	Bello	Howell	Peirce	Hill
4/14	at Mississippi State*										
4/15	at Mississippi State*										
1/16	at Micciccinni Stato*										





^{4/16} at Mississippi State*

^{4/19} Alabama State 4/20 Kennesaw State

^{4/22} South Carolina*

^{4/23} South Carolina*

^{4/24} South Carolina*

^{4/26} at Jacksonville State

^{4/29} at Tennessee*

^{4/30} at Tennessee*

^{5/1} at Tennessee*

^{5/6} Arkansas*

^{5/7} Arkansas*

^{5/8} Arkansas* 5/10 at Troy

^{5/13} Alabama* 5/14 Alabama*

^{5/15} Alabama* 5/17 at Samford

^{5/19} at Kentucky* 5/20 at Kentucky*

^{5/21} at Kentucky*

^{* -} SEC Game



OVERALL STATS



2022 Auburn Baseball Overall Statistics for Auburn (as of Apr 13, 2022) (All games Sorted by Batting avg)



Record: 23-10 Home: 14-7 Away: 5-2 Neutral: 4-1 SEC: 7-5

Player	avq	qp-qs	ab	r	h	2b	3b	hr	rbi	tb	slg%	bb	hp	so	qdp	ob%	sf	sh	sb-att	ро	а	е '	fld%
17 DiChiara, Sonny	.438	29-29	96	30	42	13	0	11	32	88	.917	31	6	17	1	.585	2	0	0-0	191	14	2	
1 Rambusch, Blake	.374	33-33	139	29	52	8	1	2	23	68	.489	12	7	18	0	.438	4	2	9-13	23	55	4	.951
5 Howell, Kason	.321	33-33	131	28	42	12	2	2	24	64	.489	14	6	25	1	.403	3	1	7-8	80	1	2	.976
4 Moore, Brody	.295	32-32	122	26	36	6	0	2	17	48	.393	17	2	21	1	.385	2	1	2-4	31	72	2	.981
19 Carlson, Brooks	.288	21-15	66	17	19	2	0	2	11	27	.409	9	1	16	1	.382	0	0	0-0	1	0	1	.500
16 Hill, Cam	.283	22-16	60	10	17	4	0	0	13	21	.350	8	1	19	0	.371	1	0	0-1	31	1	0	1.000
31 Bello, Mike	.278	22-14	54	12	15	3	0	1	7	21	.389	10	1	10	0	.400	0	1	1-1	24	0	1	.960
7 Foster, Cole	.255	27-27	94	16	24	3	0	4	22	39	.415	15	4	23	2	.381	0	0	0-1	43	69	3	.974
8 Ware, Bryson	.250	29-20	76	19	19	8	1	1	18	32	.421	9	2	27	1	.341	1	0	3-3	37	2	0	1.000
6 Dyal, Ryan	.244	26-25	82	21	20	4	0	4	26	36	.439	14	7	26	2	.390	2	1	0-0	109	4	2	.983
27 Peirce, Bobby	.364	17-7	33	5	12	1	2	1	4	20	.606	3	2	6	0	.447	0	0	1-1	11	0	1	.917
2 Hall, Josh	.269	18-6	26	5	7	1	0	0	2	8	.308	5	0	10	0	.387	0	0	1-1	7	0	0	1.000
11 Farquhar, Garrett	.250	21-10	40	12	10	1	0	2	8	17	.425	4	2	2	1	.348	0	0	0-0	18	24	0	1.000
50 Wyandt, Jake	.243	18-13	37	8	9	1	0	1	12	13	.351	4	2	14	0	.341	1	1	1-1	116	11	3	.977
37 Land, Mason	.200	15-1	15	2	3	0	0	0	1	3	.200	3	1	3	0	.368	0	1	0-0	4	3	0	1.000
28 LaRue, Nate	.189	21-13	53	10	10	2	0	2	12	18	.340	5	2	22	0	.270	3	0	1-1	123	9	1	.992
Brown, B.	.167	6-3	12	2	2	0	0	0	3	2	.167	2	2	7	0	.375	0	1	0-0	5	0	0	1.000
51 Burk, Luke	.143	9-0	7	1	1	0	0	0	0	1	.143	0	0	6	0	.143	0	0	0-0	18	0	0	1.000
72 Moss, Brody	.000	3-0	2	0	0	0	0	0	1	0	.000	0	0	1	0	.000	1	0	0-0	0	1	0	1.000
13 Schorr, Ben	.000	1-0	0	0	0	0	0	0	0	0	.000	0	0	0	0	.000	0	0	0-0	1	0	0	1.000
Totals	.297	33	1145	253	340	69	6	35	236	526	.459	165	48	273	10	.401	20	9	26-35	887	299	25	.979
Opponents	.249	33	1113	163	277	66	1	29	146	432	.388	139	32	340	20	.345	14	7	21-31	843	278	28	.976

LOB - Team (292), Opp (257). DPs turned - Team (27), Opp (14). CI - Team (2), LaRue, N. 1, Dyal, R. 1, Opp (1). IBB - Team (10), DiChiara, S. 6, Dyal, R. 2, Rambusch, B. 1, Hill, C. 1, Opp (2).

(All games Sorted by Earned run avg)

Player	era	w-I	app gs	cg	sho	sv	ip	h	r	er	bb	so	2b	3b	hr	b/avg	wp	hp	bk s	fa s	ha
45 Gonzalez, Joseph	1.95	4-0	7 6	1	0/1	0	32.1	32	8	7	7	24	4	1	0	.267	2	3	0	2	2
20 Mullins, Hayden	3.04	2-1	8 5	0	0/0	0	23.2	15	8	8	17	32	3	0	3	.185	3	7	0	1	1
29 Skipper, Carson	3.25	3-0	10 0	0	0/0	0	27.2	25	15	10	6	25	8	0	4	.240	2	2	0	2	1
40 Burkhalter, Blake	3.47	3-0	14 0	0	0/0	7	23.1	14	10	9	2	33	2	0	4	.167	0	3	0	1	0
52 Armstrong, Jordan	3.65	3-1	9 4	0	0/1	1	24.2	27	10	10	9	38	8	0	2	.276	3	4	1	0	0
21 Bright, Trace	3.83	2-3	8 8	0	0/1	0	40.0	33	21	17	19	43	9	0	3	.223	4	0	0	0	0
18 Barnett, Mason	4.70	2-1	11 6	0	0/0	0	30.2	30	17	16	16	37	7	0	3	.259	4	2	0	2	0
54 Copeland, Konner	0.00	0-0	2 1	0	0/0	0	2.2	5	1	0	2	1	0	0	0	.455	0	0	0	0	0
16 Hill, Cam	0.00	0-0	1 0	0	0/1	0	1.0	0	0	0	0	1	0	0	0	.000	0	1	0	0	0
28 LaRue, Nate	1.69	0-0	5 0	0	0/0	0	5.1	7	1	1	3	4	0	0	1	.318	1	0	0	0	0
46 Allsup, Chase	2.03	1-0	10 0	0	0/1	1	13.1	10	7	3	8	22	2	0	2	.200	3	4	0	2	0
9 Granzow, Cade	2.57	0-0	6 0	0	0/1	0	7.0	7	2	2	2	4	2	0	0	.292	2	1	0	2	0
41 Armstrong, John	3.00	0-0	10 0	0	0/1	0	6.0	6	6	2	6	8	1	0	0	.273	3	0	0	1	1
34 Bosse, Ben	4.50	0-0	6 0	0	0/2	0	4.0	2	2	2	2	5	0	0	0	.154	3	1	0	0	0
32 Swilling, Carson	5.17	0-2	10 0	0	0/1	0	15.2	14	9	9	9	18	5	0	1	.246	2	1	0	0	0
47 Sheehan, Tommy	7.47	1-0	7 3	0	0/0	1	15.2	16	13	13	13	12	4	0	1	.271	2	1	0	1	0
23 Carlson, Parker	8.59	1-1	5 0	0	0/0	0	7.1	8	7	7	3	10	1	0	3	.267	2	0	0	0	0
57 Drabick, Tyler	9.00	1-0	7 0	0	0/1	0	7.0	9	9	7	5	13	1	0	2	.310	2	2	0	0	2
22 Wade, Garrett	10.80	0-0	4 0	0	0/0	0	1.2	0	2	2	3	3	0	0	0	.000	1	0	0	0	0
43 Isbell, Chase	15.19	0-1	5 0	0	0/0	0	5.1	11	9	9	3	5	6	0	0	.407	2	0	0	0	0
14 Fuller, Brooks	40.50	0-0	3 0	0	0/0	0	1.1	6	6	6	4	2	3	0	0	.600	0	0	0	0	0
Totals	4.20	23-10	33 33	1	3/3	10	295.2	277	163	138	139	340	66	1	29	.249	41	32	1	14	7
Opponents	7.08	10-23	33 33	0	1/1	2	281.0	340	253	221	165	273	69	6	35	.297	43	48	5	20	9

PB - Team (5), Wyandt, J. 2, Dyal, R. 2, LaRue, N. 1, Opp (11). Pickoffs - Team (4), Wyandt, J. 2, Mullins, H. 1, Allsup, C. 1. SBA/ATT - Dyal, R. (11-12), Wyandt, J. (8-12), Bright, T. (4-6), LaRue, N. (2-6), Armstrong (2-4), Barnett, M. (3-4), Skipper, C. (3-4), Allsup, C. (2-2), Gonzalez, J. (2-2), Granzow, C. (2-2), Mullins, H. (0-2), Copeland, K. (0-1), Sheehan, T. (1-1), Armstrong, J (1-1), Carlson, P. (1-1), Swilling, C. (0-1).







SEC STΔTS



2022 Auburn Baseball Conference statistics for Auburn (as of Apr 10, 2022) (SEC games only Sorted by Batting avg)



Record: 7-5 Home: 3-3 Away: 4-2 SEC: 7-5

Player	avg	gp-gs	ab	r	h	2b	3b	hr	rbi	tb	slg%	bb	hp	so	gdp	ob%	sf	sh	sb-att	ро	а	е	fld%
17 DiChiara, Sonny	.429	12-12	42	12	18	3	0	6	17	39	.929	16	1	10	1	.583	1	0	0-0	84	9	2	.979
1 Rambusch, Blake	.400	12-12	55	8	22	7	0	0	10	29	.527	4	1	9	0	.443	1	1	3-3	10	23	3	.917
7 Foster, Cole	.323	8-8	31	8	10	1	0	3	4	20	.645	4	1	8	1	.417	0	0	0-0	14	23	1	.974
31 Bello, Mike	.306	10-10	36	11	11	2	0	1	4	16	.444	6	1	6	0	.419	0	1	1-1	14	0	1	.933
4 Moore, Brody	.280	12-12	50	7	14	1	0	1	6	18	.360	5	1	9	0	.351	1	0	1-3	13	28	1	.976
19 Carlson, Brooks	.278	10-8	36	6	10	1	0	1	6	14	.389	4	0	6	1	.350	0	0	0-0	1	0	1	.500
5 Howell, Kason	.268	12-12	56	9	15	4	0	1	7	22	.393	4	1	13	1	.328	0	0	3-4	33	1	1	.971
6 Dyal, Ryan	.182	7-6	22	3	4	0	0	1	4	7	.318	5	0	8	1	.333	0	1	0-0	27	1	0	1.000
28 LaRue, Nate	.152	10-9	33	6	5	2	0	2	7	13	.394	3	2	12	0	.263	0	0	0-0	85	8	1	.989
27 Peirce, Bobby	.389	8-5	18	2	7	0	1	0	1	9	.500	3	0	3	0	.476	0	0	0-0	4	0	1	.800
2 Hall, Josh	.333	5-1	6	2	2	0	0	0	2	2	.333	2	0	2	0	.500	0	0	0-0	4	0	0	1.000
11 Farquhar, Garrett	.167	5-4	12	2	2	0	0	0	2	2	.167	1	1	1	0	.286	0	0	0-0	9	8	0	1.000
16 Hill, Cam	.158	7-4	19	2	3	1	0	0	3	4	.211	1	0	8	0	.200	0	0	0-0	0	0	0	.000
37 Land, Mason	.143	6-0	7	1	1	0	0	0	1	1	.143	0	1	2	0	.250	0	1	0-0	3	0	0	1.000
8 Ware, Bryson	.118	9-4	17	2	2	2	0	0	2	4	.235	2	0	10	1	.211	0	0	0-0	10	1	0	1.000
50 Wyandt, Jake	.000	3-1	1	0	0	0	0	0	0	0	.000	0	0	1	0	.000	0	1	0-0	9	4	2	.867
51 Burk, Luke	.000	1-0	0	0	0	0	0	0	0	0	.000	0	0	0	0	.000	0	0	0-0	1	0	0	1.000
Totals	.286	12	441	81	126	24	1	16	76	200	.454	60	10	108	6	.381	3	5	8-11	329	117	16	.965
Opponents	.302	12	443	92	134	35	0	19	83	226	.510	52	13	123	11	.385	9	1	5-14	324	101	10	.977

LOB - Team (114), Opp (98). DPs turned - Team (11), Opp (6). CI - Team (1), LaRue, N. 1. IBB - Team (4), DiChiara, S. 2, Dyal, R. 1, Rambusch, B. 1, Opp (2).

(SEC games only Sorted by Earned run avg)

Player	era	w-l	app gs	cg	sho	sv	ip	h	r	er	bb	so	2b	3b	hr	b/avg	wp	hp	bk s	sfa s	sha
20 Mullins, Hayden	2.20	1-0	4 4	0	0/0	0	16.1	10	4	4	12	24	2	0	2	.179	3	5	0	1	0
45 Gonzalez, Joseph	2.40	2-0	2 2	1	0/0	0	15.0	17	5	4	2	9	3	0	0	.279	1	1	0	1	0
29 Skipper, Carson	5.14	2-0	6 0	0	0/0	0	14.0	15	12	8	3	12	4	0	3	.278	2	2	0	1	1
32 Swilling, Carson	5.19	0-0	4 0	0	0/0	0	8.2	10	5	5	2	9	3	0	1	.303	0	1	0	0	0
21 Bright, Trace	7.41	0-3	4 4	0	0/0	0	17.0	21	17	14	11	20	7	0	3	.292	1	0	0	0	0
40 Burkhalter, Blake	8.00	0-0	6 0	0	0/0	4	9.0	10	8	8	1	15	1	0	4	.278	0	1	0	1	0
28 LaRue, Nate	0.00	0-0	1 0	0	0/0	0	1.2	1	0	0	1	0	0	0	0	.167	1	0	0	0	0
52 Armstrong, Jordan	2.08	1-0	2 0	0	0/0	0	4.1	7	1	1	0	7	2	0	0	.389	1	0	1	0	0
9 Granzow, Cade	5.40	0-0	1 0	0	0/0	0	1.2	2	1	1	1	0	2	0	0	.333	0	0	0	1	0
46 Allsup, Chase	6.75	1-0	3 0	0	0/0	0	2.2	2	5	2	3	2	0	0	1	.200	0	2	0	2	0
18 Barnett, Mason	9.00	0-1	3 1	0	0/0	0	8.0	11	8	8	5	12	3	0	3	.333	3	0	0	1	0
47 Sheehan, Tommy	18.00	0-0	3 1	0	0/0	0	5.0	10	10	10	6	4	3	0	0	.455	0	1	0	1	0
57 Drabick, Tyler	18.00	0-0	2 0	0	0/0	0	2.0	6	4	4	1	5	0	0	2	.500	0	0	0	0	0
43 Isbell, Chase	20.25	0-1	3 0	0	0/0	0	4.0	10	9	9	2	4	5	0	0	.455	2	0	0	0	0
41 Armstrong, John	99.00	0-0	1 0	0	0/0	0	0.0	2	3	2	2	0	0	0	0	1.000	1	0	0	0	0
Totals	6.40	7-5	12 12	1	0/0	4	109.2	134	92	78	52	123	35	0	19	.302	15	13	1	9	1
Opponents	6.42	5-7	12 12	0	0/0	0	108.0	126	81	77	60	108	24	1	16	.286	13	10	1	3	5

PB - Team (4), Wyandt, J. 2, LaRue, N. 1, Dyal, R. 1, Opp (3). SBA/ATT - LaRue, N. (1-5), Bright, T. (3-4), Dyal, R. (3-4), Wyandt, J. (1-4), Skipper, C. (1-2), Mullins, H. (0-2), Armstrong (0-2), Swilling, C. (0-1), Barnett, M. (0-1), Granzow, C. (1-1), Copeland, K. (0-1).







GAME SUMMARY



2022 Auburn Baseball Games Summary for Auburn (as of Apr 13, 2022) (All games)



Score Auburn Oppone	1	ings	1 36 22	2 33 15	3 39 9	4 30 19	5 33 22	6 25 24	7 23 22	8 26 16	9 6 11	EX 2 3		o tal 253 163
		Non-Co Hor Aw Ne D Nig Vs Le	Overa conference conference and game ay game ay game ht game eft starte	all ce ce es te es es es	23-1 7- 16- 14- 5- 4- 10- 13- 5-	5 7 2 1 7 3				Afte	t t t r 8 le t	eading railing tied eading railing railing tied		19-1 2-6 2-3 19-2 2-7 1-0 20-1 1-7 1-1
		1-Ri 2-Ri 5+Ri	ht starte un game un game un game ra innine	es es es	18- 6- 2- 11-	3 1 4				Hit 0 1 2+	hon	ne rur	1	8-5 6-1 9-4
		Scoring	Shutou 0-2 rur 3-5 rur	ts 1s	3- 1- 4-	1 4		Op		ent 0 1	hon		1	14-2 6-5 3-3
	0		6-9 rur 10+ rur	าร าร	7- 11-	2					1	errors errors	r	10-3 12-6 1-1
	O _l		3-5 rur 6-9 rur 10+ rur	ns ns	12- 7- 3- 1-	5 1				o. mad	1	erro	r	10-4 7-6 6-0
		_		st st	9 11 11- 12-	4 3				ut-hit hit by Hi	opp		t	14-3 5-6 4-1
Record Runs W-L	d wher 0 0-1	1 0-0	scores: 2 1-3	3 0-1		1 -3	5 1-0		5 -1	7 1-0		8 -1	9 1-0	10+ 11-0
Record Runs W-L	d wher 0 3-0	1 7-0	ent sco 2 2-0	ores: 3 2-1		1 -1	5 3-3		5 -0	7 2-0		3 -0	9 1-1	10+ 1-4
Record Inn. W-L	d wher 1 7-3	1 lead in 2 11-3	ig after 3 14-3	: 4 18-1		5 -1	6 19-1		7)-2	8 20-1				
Record Inn. W-L	1 8-3	trailin 2 7-3	g after 3 3-4	: 4 3-5		5 -6	6 2-6		7 -7	8 1-7				

5 2-3

Current winning streak: 2 Longest winning streak: 7 Longest losing streak: 2

Record when tied after:

1 8-4 2

5-4

Home attendance : 74939 (21 dates avg = 3568) Away attendance : 62588 (12 dates avg = 5215) Total attendance: 137527 (33 dates avg = 4167)

Inn.

W-L





CAREER VS MISSISSIPPI STATE



Individual Career History vs Mississippi State



								Barr	nett,	Ma	ason													
Year	avg	gp-gs	ab	r	h	2b	3b	hr	rbi	tb	slg%	bb	hbp	S0	gdp	ob%	sf	sh	sb-att	t	ро	а	е	fld%
Year	era	w-l	app	qs	cq	sho	SV	ip	o h		r e	r bb) SO	2t) 3h	o hr	b	of b	avq	wp	hbp	bk	sfa	sha
2021 TOTAL	9.00 9.00	0-0 0-0	1	0	0	0/0 0/0	0	2.0			2 2 2 2			2			1 1		400 400	1	0	0	0	0
								Bri	ght,	Tra	ace													
<u>Year</u>	avg	gp-gs	ab	r	h	2b	3b	hr	rbi	tb	slg%	bb	hbp	S0	gdp	ob%	sf	sh	sb-att	t	ро	а	е	fld%
Year	era	w-l	арр	gs	cg	sho	SV	ip	o h		r e	r bt) SO	2t) 3t	o hr	b	of b	avg	wp	hbp	bk	sfa	sha
2021 TOTAL	2.70 2.70	0-0 0-0	1 1	0	0	0/0 0/0	0	3.1 3.1			1 1 1 1		-	(1 1		100 100	0	0	0	0	
							Е	Burkh	nalte	r,	Blake	9												
Year	avg	gp-gs	ab	r	h	2b	3b	hr	rbi	tb	slg%	bb	hbp	SO	gdp	ob%	sf	sh	sb-att	t	ро	а	е	fld%
Year	era	w-l	арр	gs	cg	sho	SV	ip	o h		r e	r bt) SO	2t) 3h	o hr	t	of b	avg	wp	hbp	bk	sfa	sha
2021 TOTAL	0.00 0.00	0-0 0-0	1 1	0	0	0/0 0/0	0	0.1 0.1			0 0			(000 000	0	0	0	0	
								Dy	yal, F	2 у г	an													
Year	avq	ap-as	ab	r	h	2b	3b	hr	rbi	tb	slq%	bb	hbp	SO	adp	ob%	sf	sh	sb-att	t	po	а	е	fld%
2021 TOTAL	.000	2-2 2-2	4	2 2	0		0	0	0	0	.000	2 2	0	2	0	.333 .333	0	0	0-0 0-0		11 11	1	1 1	
							F	arqu	ıhar,	G	arret	t												
Year	avg	gp-gs	ab	r	h	2b	3b	hr	rbi	tb	slg%	bb	hbp	SO	gdp	ob%	sf	sh	sb-att	t	ро	а	е	fld%
2021 TOTAL	.000 .000	1-0 1-0	2 2	0	0		0 0	0	0	0	.000	0	0	0	0	.000	0	0	0-0 0-0		0	1 1		1.000
								Fo	ster,	C	ole													
Year	avg	gp-gs	ab	r	h	2b	3b	hr	rbi		slg%	bb	hbp	SO	gdp	ob%	sf	sh	sb-att	t	ро	а		fld%
2021 TOTAL	1.000 1.000	1-0 1-0	1 1	1 1	1 1		0	0	0		2.000 2.000	0	0	0		1.000 1.000	0	0	0-0 0-0		0	3		1.000 1.000





CAREER VS MISSISSIPPI STATE



Individual Career History vs Mississippi State



								Full	er, B	roo	ks												
Year	avg	gp-gs	ab	r	h	2b	3b	hr	rbi	tb s	sIg%	bb	hbp	SO	gdp	ob%	sf s	h sb-	att	ро	а	е	fld%
<u>Year</u>	era	W - l	арр	gs	cg	sho	SV	ip	h	r	er	bb) S0	2b	3 b	hr	bf	bavo	y wp	hbp	bk	sfa	sha
2019	2.45	0-0	1	0	0	0/0	0	3.2	4	1	1	3	3	1	0	0	17	.286	6 0	0	0	0	0
2021	27.00	0-0	1	0	0	0/0	0	1.0		3							6				0	0	
TOTAL	7.71	0-0	2	0	0	0/0	0	4.2	6	4	4	. 3	3 4	1	0	1	23	.316	6 0	1	0	0	0
							(-	onza	alez,	Jos	sept	1											
Year	avg	gp-gs	ab	Γ	h	2b	3b	hr	rbi	tb s	sIg%	bb	hbp	S0	gdp	ob%	sf s	h sb-	att	ро	а	е	fld%
2021	.000	0-0	0	0	0		0	0	0		000	0	0	0	0	.000		0 0-	0	0	0	1	.000
TOTAL	.000	0-0	0	0	0	0	0	0	0	0 .	000	0	0	0	0	.000	0	0 0-	0	0	0	1	.000
Year	era	w-l	арр	gs	cg	sho	SV	ip	h	r	er	bb	S 0	2 b	3 b	hr	bf	bavo	wp	hbp	bk	sfa	sha
2021	99.00	0-1	1	1	0	0/0	0	0.2		9							11				0	0	
TOTAL	99.00	0-1	1	1	0	0/0	0	0.2	7	9	9	1	0	C) 1	0	11	.778	3 1	1	0	0	0
								Н	iII, C	am													
<u>Year</u>	avg	gp-gs	ab	r	h	2b	3b	hr	rbi	tb s	sIg%	bb	hbp	SO	gdp	ob%	sf s	h sb-	att	ро	а	е	fld%
2021	.125	2-2	8	2	1	0	0	1	1	4 .	500	1	0	3	0	.222	0	0 0-	0	0	0	0	.000
TOTAL	.125	2-2	8	2	1	0	0	1	1	4 .	500	1	0	3	0	.222	0	0 0-	0	0	0	0	.000
								How	ell, l	<as< td=""><td>on</td><td></td><td></td><td></td><td></td><td></td><td></td><td></td><td></td><td></td><td></td><td></td><td></td></as<>	on												
Year	avg	gp-gs	ab	r	h	2b	3b	hr	rbi	tb s	slg%	bb	hbp	S0	gdp	ob%	sf s	h sb-	att	ро	а	е	fld%
2019	.375	4-4	16	3	6	0	0	0	2	6 .	375	0	1	2	0	.412	0	0 0-	1	15	0	1	.938
2021	.444	3-3	9	2	4		0	1	1		778	1	0	2	0	.500		0 0-		6	1	1	.875
TOTAL	.400	7-7	25	5	10	0	0	1	3 1	13 .	520	1	1	4	0	.444	0	0 0-	·1	21	1	2	.917
								Laf	Rue,	Na	te												
Year	avg	gp-gs	ab	r	h	2b	3b	hr	rbi	tb s	sIg%	bb	hbp	S0	gdp	ob%	sf s	h sb-	att	ро	а	е	fld%
2021	.000	1-0	2	1	0		0	0	0		000	1	0	1	0	.333		0 0-	0	1	0	0 1	000.1
TOTAL	.000	1-0	2	1	0	0	0	0	0	0 .	000	1	0	1	0	.333	0	0 0-	0	1	0	0 1	1.000
								Мос	ore, E	3ro	dy												
<u>Year</u>	avg	gp-gs	ab	г	h	2b	3b	hr	rbi	tb s	sIg%	bb	hbp	S0	gdp	ob%	sf s	h sb-	att	ро	а	е	fld%
2021	.308	3-3	13	0	4	1	0	0	1		385	0	0	1	0	.308	0	0 0-	.0	9	12	0 1	1.000
TOTAL	.308	3-3	13	0	4	1	0	0	1		385	0	0	1	0	.308	0	0 0-	0	9	12		000.1
								Mulli	ns, F	lay	den												
Year	avg	gp-gs	ab	r	h	2b	3b	hr	rbi	tb s	slg%	bb	hbp	S0	gdp	ob%	sf s	h sb-	att	ро	а	е	fld%
Voor			0.5	~~		ch-	ç	1	L					01-	. 1.	L.	L C	. h		, hb.	la la		
Year	era E4 00	W -	<u>app</u>	gs	cg	sho	SV	ip		<u>ا</u>	-							bavo		hbp	b k	sfa	
2021 TOTAL	54.00 54.00	0-0 0-0	1 1	0	0	0/0 0/0	0	0.1 0.1	2	2							5 5				0	0	
. 0 . /	04.00	0 0		U	U	0,0	U	0.1	_						. 0	J	J	.001			J	J	U





CAREER VS MISSISSIPPI STATE



Individual Career History vs Mississippi State



								Skipp	er, C	Cars	on												
Year	avg	gp-gs	ab	r	h	2b	3b	hr r	bi t	b sl	g%	bb h	nbp	so g	gdp	ob%	sf s	h sb-a	att	ро	а	е	fld%
Year	era	w-l	app	qs	Са	sho	SV	ip	h	r	er	bb	SO	2b	3b	hr	bf	bavq	a w	hbp	bk	sfa	sha
2019	63.00	0-1	2	1	0	0/0	0	1.0	7	8	7	3	1	1	0	1	13	.700	0		0	0	0
2021	4.50	0-1	1	0	0	0/0	0	2.0	1	1	1	1	3	1	0	0	8	.143	2		0	0	0
TOTAL	24.00	0-2	3	1	0	0/0	0	3.0	8	9	8	4	4	2	0	1	21	.471	2		0	0	0
	Swilling, Carson																						
<u>Year</u>	avg	gp-gs	ab	r	h	2b	3b	hr r	bi t	b sl	g%	bb h	nbp	so g	dp	ob%	sf s	h sb-a	att	ро	а	е	fld%
Year	era	W -	арр	gs	cg	sho	SV	ip	h	r	er	bb	S0	2b	3b	hr	bf	bavg	wp	hbp	bk	sfa	sha
2021	13.50	0-0	1	0	0	0/0	0	2.0	2	3	3	3	1	0	0	0	11	.286	1	1	0	0	0
TOTAL	13.50	0-0	1	0	0	0/0	0	2.0	2	3	3	3	1	0	0	0	11	.286	1	1	0	0	0
								Wad	e, G	arre	tt												
Year	avg	gp-gs	ab	r	h	2b	3b	hr r	bi t	b slo	1%	bb h	nbp	so g	dp	ob%	sf s	h sb-a	att	ро	а	е	fld%
Year	era	w-l	app	qs	cq	sho	SV	ip	h	r	er	bb	S0	2b	3b	hr	bf	bavq	wp	hbp	bk	sfa	sha
2019	99.00	0-0	1	0	0	0/0	0	0.0	1	2	2	1	0	0	0	0	2	1.000	0	0	0	0	0
TOTAL	99.00		1	0	0	0/0	0	0.0	1	2	2	1	0	0	0	0		1.000	0		0	0	0
								War	e, Br	yso	n												
Year	avg	gp-gs	ab	r	h	2b	3b	hr r	bi t	b slo	g%	bb h	nbp	so g	ıdp.	ob%	sf s	h sb-a	att	ро	а	е	fld%
2021	.333	3-3	9	4	3	0	0	2	3	9 1.0	00	2	1	5	0	.500	0	0 0-)	6	0	0 1	.000
TOTAL	.333	3-3	9	4	3	0	0	2	3	9 1.0	00	2	1	5	0	.500	0	0 0-0)	6	0	0 1	.000







TV/RADIO ROSTER



1 BLAKE RAMBUSCH



2 JOSH HALL



4 BRODY MOORE



5 KASON HOWELL



6 RYAN DYAL



7 COLE FOSTER



8 BRYSON WARE



9 CADE GRANZOW



11 GARRETT FARQUHAR



13 BEN SCHORR



14 BROOKS FULLER



16 CAM HILL



17 SONNY DICHIARA



18 MASON BARNETT



19 BROOKS CARLSON



20 HAYDEN MULLINS



21 TRACE BRIGHT



22 GARRETT WADE



23 PARKER CARLSON



27 BOBBY PEIRCE



28 NATE LARUE



29 CARSON SKIPPER



31 MIKE BELLO



32 CARSON SWILLING



34 BEN BOSSE



37 MASON LAND



40 BLAKE BURKHALTER




41 JOHN ARMSTRONG



43 CHASE ISBELL



44 GRANT NEWTON



45 JOSEPH GONZALEZ



46 CHASE ALLSUP



47 TOMMY SHEEHAN



50 JAKE WYANDT



51 LUKE BURK



52 JORDAN ARMSTRONG



54 KONNER COPELAND



57 TYLER DRABICK



72 BRODY MOSS



30 BUTCH THOMPSON



39 GABE GROSS

26



