

2022 AUBURN BASEBAI

AUBURN ATHLETICS COMMUNICATIONS: 392 SOUTH DONAHUE DRIVE || AUBURN, AL 36849 || AUBURNTIGERS.COM || @AUBURN_BASEBALL

20	22 SCH	EDULE	
Day	Date	Opponent	Time/Result
Fri	Feb. 18	vs. Oklahoma	L, 0-3
Sat	Feb. 19	vs. #12 Texas Tech	W, 2-1
Sun	Feb. 20	vs. Kansas State	W, 12-1
WED	FEB. 23	TROY	W, 13-1
FRI	FEB. 25	YALE	W, 9-0
SAT	FEB. 26	YALE	W, 4-3
SAT	FEB. 26	YALE	L, 4-5 (10)
TUE	MAR. 1	ALABAMA STATE	W, 13-7
WED	MAR. 2	UAB	W, 16-1
FRI	MAR. 4	RHODE ISLAND	W, 7-2
SAT	MAR. 5	RHODE ISLAND	W, 16-0
SAT	MAR. 5	RHODE ISLAND	W, 12-0
SUN	MAR. 6	RHODE ISLAND	W, 14-1
Wed		vs. Tennessee Tech	W, 4-3
FRI	MAR. 11	MIDDLE TENNESSEE	6 PM
SAT	MAR. 12	MIDDLE TENNESSEE	2 PM
SUN	MAR. 13	MIDDLE TENNESSEE	1 PM
TUE	MAR. 15	KENNESAW STATE	6 PM
THU	MAR. 17	#3 OLE MISS	6 PM
FRI	MAR. 18	#3 OLE MISS	6 PM
SAT	MAR. 19	#3 OLE MISS	2 PM
Tue	Mar. 22	vs. South Alabama	6 pm
Fri	Mar. 25	at Texas A&M	6:30 pm
Sat	Mar. 26	at Texas A&M	2 pm
Sun	Mar. 27	at Texas A&M	1 pm
TUE	MAR. 29	JACKSONVILLE STATE	6 PM
Thu	Mar. 31	at #9 LSU	6 pm
Fri	Apr. 1	at #9 LSU	6:30 pm
Sat	Apr. 2	at #9 LSU	1 pm
Tue	Apr. 5	at UAB	6 pm
FRI	APR. 8	#2 VANDERBILT	6 PM
SAT	APR. 9	#2 VANDERBILT	4 PM
SUN	APR. 10	#2 VANDERBILT	1 PM
TUE	APR. 12	SAMFORD	6 PM
Thu	Apr. 14	at Miss. State	7 pm
Fri	Apr. 15	at Miss. State	6 pm
Sat	Apr. 16	at Miss. State	1 pm
TUE	APR. 19	ALABAMA STATE	6 PM
FRI	APR. 22	SOUTH CAROLINA	6 PM
SAT	APR. 23	SOUTH CAROLINA	2 PM
SUN	APR. 24	SOUTH CAROLINE	1 PM
Tue	Apr. 26	at Jacksonville State	6 pm
Fri	Apr. 29	at #4 Tennessee	6 pm
Sat	Apr. 30	at #4 Tennessee	6 pm
Sun	Apr. 31	at #4 Tennessee	1 pm
FRI SAT	MAY 6	#7 ARKANSAS	6 PM
SUN	MAY 7	#7 ARKANSAS #7 ARKANSAS	4:30 PM 1 PM
Tue	MAY 8	at Troy	
FRI	May 10	ALABAMA	6 pm
SAT	MAY 13 MAY 14	ALABAMA	7:30 PM 2 PM
SUN	MAY 14 MAY 15	ALABAMA	3 PM
Tue	May 17	at Samford	3 гм 6 рт
Thu	May 17 May 19	at Kentucky	5:30 pm
Fri	May 20	at Kentucky	5:30 pm
Sat	May 20 May 21	at Kentucky	1 pm
	-	at Neillacky	ı pılı
	SEASON	CEC Tau '	TD *
May 2		SEC Tournament	TBA
June 3		NCAA Regionals	TBA
June 1		NCAA Super Regionals	TBA
June 1	1-21	College World Series	TBA

Home games in **BOLD CAPS**

All home games at Plainsman Park | All times central ^ SEC Tournament



GAMES 15-17 AUBURN, ALA. (Samford Stadium-Hitchock Field at Plainsman Park)



AUBURN TIGERS (12-2)

Head Coach: Butch Thompson (Birmingham-Southern, 1992)

Career Record: 230-165 (8th season) | Record at Auburn: 191-144 (7th season)



MIDDLE TENNESSEE BLUE RAIDERS (4-9)

Head Coach: Jim Toman (N.C. State, 1985)

Career Record: 382-290-2 (12th season) | Record at MT: 53-85-1 (4th season)

» QUICK HITTERS

- Auburn's 12-2 start is the team's best since starting the 2019 season a program best 20-2.
- The Tigers have outscored opponents 82-14 during the current seven-game winning streak.
- · The team has allowed more than three runs on just two occasions this season and has held its opponents to a combined five or fewer runs in two of three weekends.
- Auburn has allowed 28 runs in the first 14 games, marking the fewest runs in the first 14 games of a season since allowing 24 runs in the first 14 recorded scores from 1940.
- The team's bullpen is 3-0 with a pair of saves and a 0.38 ERA and 34 strikeouts to go along with six walks in 23.2 innings in the last six games.
- The Tigers are hitting .352 and has turned in a 1.77 ERA during the seven-game winning streak.
- Tuesday's win marked the team second comeback win when trailing by three runs this season.
- Auburn is now 3-1 in one-run games after going 6-11 in one-run games last year.
- The Tigers are 79-23 (.775) against non-conference opponents in the regular season since the start of the 2018 season, including 43-12 (.782) on the weekend.

PITCHING MATCHUP		
AUBURN	MIDDLE TENNESS	EE
FRI SR RHP Jordan Armstrong	(1-0, 1.46) vs. SR RHP Zach Keenan	(1-1, 1.99)
SAT JR RHP Trace Bright	(2-0, 0.00) vs. SO RHP Eriq Swan	(0-1, 6.06)
SIIN I SO RHP losenh Conzalez	(2-Ω 1.84) vs. TBΔ	

GAME INFO

Date: Friday-Sunday, Mar. 11-13, 2022 **Game Time:** 6 p.m. / 2 p.m. / 1 p.m. Site: Auburn, Ala. / Plainsman Park (4,096)

TV: SEC Network+ Talent: Radio Passthrough

Radio: 93.9 / 95.9 FM | AuburnTigers.com

Talent: Brad Law, Mark Fuller Jason Caldwell Live Stats: StatBroadcast.com Twitter Updates: @AuburnBaseball Postgame Recap: AuburnTigers.com Series History: Auburn leads, 15-4 Auburn: Auburn Leads, 10-3 Murfreesboro: Auburn leads, 2-0 Neutral: Auburn leads, 3-1

Last Meeting: Middle Tennessee 2, Auburn 1 (2/23/13) Streak: L1

AUBURN 12-2, 0-0 SEC

Team Leaders Batting Average: SR IF Sonny DiChiara (.472) Runs: SR IF **Sonny DiChiara** (16) 2B: SR IF Sonny DiChiara (7) HR: SR IF **Sonny DiChiara** (5) RBI: Ryan Dyal (17)

MIDDLE TENNESSEE 4-9, 0-0 C-USA

R-JR IF Blake Rambusch (5-8)

Team Leaders Batting Average:

Stolen Bases:

SR IF Fausto Lopez (.333) SR IF Fausto Lopez (10) Runs: 2B: Two tied (4) HR: Two tied (3) RBI: JR IF Brett Coker (8) Stolen Bases: SO OF Luke Vinson (4-6)

POT	POTENTIAL STARTING LINEUP											
Pos.	#	Player	AVG	AB	R	Н	2B	3B	HR	RBI	SB-SBA	BB
С	50	Jake Wyandt	.241	29	6	7	1	0	1	10	1-1	3
1B	17	Sonny DiChiara	.472	36	16	17	7	0	5	11	0-0	11
2B	7	Cole Foster	.268	41	7	11	2	0	1	17	0-1	11
3B	11	Blake Rambusch	.370	54	15	20	1	1	2	10	5-8	6
SS	4	Brody Moore	.273	44	15	12	3	0	0	0	1-1	10
LF	6	Ryan Dyal	.286	42	15	12	4	0	2	17	0-0	9
CF	5	Kason Howell	.362	47	10	17	4	0	1	14	3-3	6
RF	8	Bryson Ware	.295	44	12	13	5	1	1	14	3-3	4
DH	16	Cam Hill	.304	23	8	7	2	Ω	Ω	6	0-1	6



AUBURN'S RECORD WHEN...

AUBURN 3 RECORD WHEN		Under
	2022	Thompson
Overall	12-2	191-144
SEC	0-0	63-86
Non-Conference	12-2	116-47
Postseason	0-0	15-14
Home	9-1	130-64
Away	0-0	42-61
Neutral Current streak	3-1 W7	17-17 W7
Last 5 games	5-0	5-0
Last 10 games	9-1	9-1
Situational:	<i>c</i> 0	120, 40
AU scores first	6-0 6-2	129-48
Opp. scores first AU scores 4+ runs	11-1	62-96 173-64
AU scores 3 runs or less	1-1	18-80
AU leads after 7 innings	10-1	155-15
8 innings	10-1	174-13
AU trails after 7 innings	1-1	13-104
8 innings	0-1	4-113
Game tied after 7 innings	1-0	19-22
8 innings	1-0	6-13
Extra Innings	0-1	9-16
1-run games	3-1	39-40
2-run games 3-run games	<u>0-0</u> 0-1	<u>21-14</u> 20-19
Games decided by 5+ runs	9-0	93-43
vs. LH Starter	3-1	58-47
vs. RH Starter	9-1	134-96
More hits than opponent	8-0	142-25
Fewer hits than opponent	3-2	32-109
Hits are tied	1-0	15-11
AU has 10+ hits	9-0	117-56
Opp. has 10+ hits	2-0	45-90
Hit a home run	7-1	124-58
Opp. hits a home run AU quality start	2-2 2-1	77-91 63-21
Opp. quality start	0-1	25-56
AU commits no errors	8-1	85-37
Opp. commits no error	5-1	50-73
By Day: Sunday	2-0	30-26
Monday	0-0	1-2
Tuesday	1-0	38-16
Wednesday	3-0	17-6
Thursday	0-0	7-14
Friday	2-1	46-33
Saturday	4-1	49-45
Day Games (first pitch before 6 p.m.)	6-2	112-77
Night Games (first pitch after 6 p.m.)	6-0	<u>79-67</u>
Doubleheaders	3-1	24-14
By Month:		
February	5-2	45-14
March	7-0	68-35
April	0-0	38-46
Maylune	<u>0-0</u> 0-0	28-41 10-7
June	0-0	10-7
By Jersey:		
White	5-0	55-30
Blue	0-2	33-31
Orange	3-0 1-0	42-29
Gray Pinstripes	3-0	21-35 30-17
Cream Throwback	0-0	8-2
		<u> </u>

UNIVERSITY INFORMATION

Location	Auburn, Ala.
Enrollment	31,526
Founded	October 1, 1856
Nickname	Tigers
Colors	Burnt Orange and Navy Blue
President	Dr. Jay Gogue
Athletics Director	Allen Greene
Conference	Southeastern (SEC West)
Stadium / Capacity	Samford Stadium-Hitchcock Field
	at Plainsman Park / 4,096
Ticket Office Phone	855-282-2010

BASEBALL COACHING / SUPPORT STAFF

Head Coach	Butch Thomps	on (Birmingham-Southern, 1992)
Record at Auburn / 9	Seasons	191-144 (.569) / 7th
Career Coaching Rec	ord / Seasons	230-165 (.581) / 8th
Assistant Coach	K	arl Nonemaker (Vanderbilt, 2002)
Assistant Coach		Gabe Gross (Auburn, 2012)
Volunteer Assistant		Tim Hudson (Auburn, 2021)
Director of Player Deve	lopment	Aaron Everett (UT Martin, 2012)
Director of Operations		Greg Drye (Southern Miss, 1998)
Athletic Trainer	Anthony Sande	ersen (South Dakota State, 2004)
Strength & Conditioning	ng Chris Joyner	(Minnesota State - Mankato, 2001)

PROGRAM HISTORY

Modern Era Program Record (sir	1CE 1949)	2,000-1,377-4 (.592)
College World Series Appearance	es / Last	5 / 2019
College World Series Record		3-10 (.231)
NCAA Regional Appearances/ La	ast	22 / 2019
NCAA Regional Record		51-45 (.531)
NCAA Super Regional Appearan	ces / Last	3 / 2019
NCAA Super Regional Record		3-5 (.375)
Last Postseason Opponent	Louisville /	2019 College World Series
Result		Lost, 5-3

POSTSEASON HISTORY

College World Series Appearances: 5 (1967, 1976, 1994, 1997, 2019)

Super Regional Appearances: 3 (1999, 2018, 2019)

NCAA Regional Appearances: 22 (1963, 1967, 1976, 1978, 1987, 1989, 1993-95, 1997-2003, 2005, 2010, 2015, 2017, 2018, 2019)

NCAA Regional Titles: 7 (1967, 1976, 1994, 1997, 1999, 2018, 2019)

MEDIA RELATIONS

Baseball Contact: George Nunnelley, Asst. Director - Athletics Comm.

Cell: 502-609-9982

Email: gnunnelley@auburn.edu

Twitter: @gnunnelley

Associate AD: Kirk Sampson







2022 AUBURN BASEBALL ROSTER Wt. Exp. Ht. No. Name Pos. CI. B/T Hometown (Previous School) Blake Rambusch IF/OF R-Jr. R/R 5-9 JC Austin, Texas (Grayson College) 1 175 2 Iosh Hall 0F R-Jr. L/R 5-9 192 1L Birmingham, Ala. (Ole Miss) 3 OF 5-9 2L Brayton Brown 180 Selma, Ala. (Morgan Academy) Jr. R/R 4 **Brody Moore** IF Sr. R/R 5-11 183 3L Oneonta, Ala. (Oneonta) 5 Kason Howell OF 3L Argyle, Texas (Liberty Christian) Sr. R/R 6-0 180 6 R-So. L/R Senoia, Ga. (East Coweta) Ryan Dyal C 5-10 197 1L 7 Cole Foster IF So. 190 1L Plano, Texas (Plano Senior) S/R 6-1 8 Bryson Ware OF Jr. R/R 6-2 193 1L Madison, Miss. (Pearl River CC) 9 RHP 6-3 220 HS Franklin, Tenn. (Brentwood) Cade Granzow Fr. R/R 11 Garrett Farguhar IF 5th R/R 5-11 187 2L Hoover, Ala. (Shelton State CC) 13 Ben Schorr C R-Fr. R/R 6-0 185 RS Columbus, Ga. (Columbus) Auburn, Ala. (Auburn) 14 Brooks Fuller LHP Sr. L/L 6-3 210 3L 16 Cam Hill IF/LHP So. L/L 6-5 214 1L Madison, Ala. (Bob Jones) 17 Sonny DiChiara IF 263 TR Hoover, Ala. (Samford) Sr. R/R 6-1 18 Mason Barnett RHP lr. R/R 6-0 218 2L Cartersville, Ga. (Cartersville) 19 IF 5-11 192 TR Mobile, Ala. (Samford) **Brooks Carlson** Gr. R/R 20 Hayden Mullins LHP Jr. L/L 6-0 194 2L Gallatin, Tenn. (Hendersonville) 21 RHP 6-4 199 2L Montgomery, Ala. (Trinity Presbyterian) Trace Bright lr. R/R 22 Garrett Wade LHP R-Jr. L/L 6-3 199 2L Hartselle, Ala. (Hartselle) 23 Parker Carlson 170 HS Mobile, Ala. (Faith Academy) RHP Fr. R/R 6-1 27 **Bobby Peirce** OF R-Jr. R/R 6-2 181 1L Scottsdale, Ariz. (South Mountain CC) 28 Nate LaRue C/RHP lr. R/R 6-3 217 2L Mobile, Ala. (McGill-Toolen) 29 6-2 3L Trussville, Ala. (Trussville) Carson Skipper LHP Sr. L/L 211 31 Mike Bello ΩF Fr. L/L 6-1 190 HS Oak Ridge, N.J. (Pope John XXIII) 32 Smiths Station, Ala. (Smiths Station) Carson Swilling RHP So. 196 1L R/R 5-11 34 Ben Bosse RHP Fr. R/R 6-1 194 HS Brenham, Texas (Brenham) 37 Mason Land IF L/R 5-10 173 JC Cantonment, Fla. (Chattahoochee Valley CC) Jr. 40 204 2L Dothan, Ala. (Northview) Blake Burkhalter RHP R/R 6-0 Jr. 41 RHP 5-11 200 HS Marietta, Ga. (Harrison) Iohn Armstrong Fr. R/R 43 Chase Isbell RHP R/R 6-2 198 TR Springville, Ala. (Samford) Jr. 44 Grant Newton RHP R-Jr. R/R 6-4 236 TR Orange County, Calif. (Santa Ana College) 45 Joseph Gonzalez RHP So. R/R 6-4 230 1L Humacao, P.R. (Leadership Christian Academy) 46 Chase Allsup RHP Fr. R/R 6-1 220 HS Dothan, Ala. (Dothan) 47 Tommy Sheehan LHP 209 TR Brielle, N.J. (Notre Dame) Gr. L/L 6-0 50 Jake Wyandt CR/R 5-11 195 TR Laurel, Md. (Presbyterian) Gr. JC 51 Luke Burk IF R/R 6-0 219 Galena, Mo. (Neosho County CC) Jr. 52 Jordan Armstrong RHP Sr. R/R 6-2 184 JC McDonough, Ga. (Chattahoochee Valley CC) 54 6-2 178 JC Mobile, Ala. (Pensacola State CC) Konner Copeland LHP So. L/L 57 Tyler Drabick TR Canton, Ohio (Lipscomb) RHP Gr. R/R 6-2 193 72 IF HS Helena, Ala. (Helena) Brody Moss Fr. L/R 5-11 173

COACHES & STAFF

30	Butch Thompson	Head Coach
35	Karl Nonemaker	Assistant Coach
39	Gabe Gross	Assistant Coach
15	Tim Hudson	Volunteer Assistant Coach
	Aaron Everett	Director of Player Development
	Greg Drye	Director of Operations
	Chris Joyner	Strength & Conditioning
	Anthony Sandersen	Athletic Trainer
	Jeremy Page	Athletic Trainer Intern

PRONUNCIATION GUIDE	
Ben BOSSE	
Sonny DICHIARA	. De-SHARE-uh
Ryan DYAL	DIAL
Garrett FARQUHAR	
Cade GRANZOW	Gran-ZO
KASON Howell	KAY-son
Chase ISBELL	IZ-bull
Ben SCHORR	SHORE
Jake WYANDT	Why-ANDT





BUTCH THOMPSON

HEAD COACH

THE AUBURN SKIPPER

- Eight College World Series appearances / 17 postseason appearances
- 2013 National Runner-up (Mississippi State)
- · 2001 National Champion (Birmingham-Southern)
- 2014 Baseball America/ABCA National Assistant Coach of the Year
- · 2006 FCA Coach of the Year
- Coached 18 pitchers who went on to pitch in the Major Leagues
- Recruited and coached 33 pitchers who were drafted out of college that weren't drafted out of high school

Butch Thompson enters his seventh season at the helm of the program in 2021, posting a record of 179-142 in his first six seasons. He led the program to the first College World Series appearance in 22 years in 2019 and took the Tigers to three straight regionals for the first time since 2001-03.

Butch Thompson was named Auburn's head baseball coach on October 22, 2015 and enters his seventh season with the Tigers in 2021.

Thompson, who spent three seasons as an assistant coach and recruiting coordinator at Auburn from 2006-08, returned to The Plains after seven seasons at Mississippi State as both associate head coach and pitching coach.

A native of Amory, Miss., Thompson has coached 31 Division I All-Americans and 40 all-conference performers. He has seen 18 of his former pitchers make their Major League Baseball debuts, including 12 since 2014, Thompson has also turned 33 pitchers who went undrafted out of high school into MLB draft picks.

Thompson had three pitchers drafted in the first 11 rounds in 2014 and five pitchers drafted, including three in the top 10 rounds, in 2013. He added a first-round selection in the 2016 draft, a third-round pick in Keegan Thompson in 2017 and the first No. 1 overall pick in program history in Casey Mize in 2018. With Tanner Burns also going as a supplemental first round pick in 2020, Auburn became one of four programs with a pair of pitchers drafted in the first round from 2018-20.

Along with his pitching pedigree, Thompson is also considered one of the top recruiters in the country. Since 2003, he has secured 14 recruiting classes that were ranked in the top 10 by either Baseball America or Perfect Game, including the No. 5 signing class in 2017 and a program record No. 4 class in 2018. His classes signed from 2006-08 at Auburn each ranked in the top 18 nationally, including the No. 5 class in 2008, which included All-American and SEC Player of the Year Hunter Morris.


In 29 years of coaching at the collegiate level, including 20 in the Southeastern Conference, Thompson has coached eight College World Series participants, including leading the Tigers to the program's first trip to the College World Series in 22 years in 2019. Thompson has also coached one national champion and a national runner-up, won nine conference championships and made 17 postseason appearances. He has also served as an assistant under three National Coach of the Year recipients.

Thompson was named the 2006 Fellowship of Christian Athletes SEC Coach of the Year while at Auburn and the 2014 Baseball America and American Baseball Coaches Association (ABCA) National Assistant Coach of the Year while at Mississippi State.

Thompson has returned the Tigers to prominence in five seasons on The Plains as he has guided the team to a 179-142 overall record and took the team to three straight NCAA Tournament appearances for the first time since 2001-03, including back-to-back super regionals for the first time in program history. After advancing to the College World Series in 2019 and a winner-take-all game three in the Gainesville Super Regional in 2018, the Tigers finished those respective seasons ranked as high as No. 8 and No. 9. It marked the third time in program history the team has finished back-to-back seasons in the top 10.

Entering the 2019 postseason as the No. 2 seed in the Atlanta Regional, Auburn became the only program to sweep a regional on the road in each of the last two potseasons before also becoming the first team to defeat North Carolina in a Chapel Hill Super Regional in 2019, punching its ticket to Omaha for the first time since 1997.

In seven seasons at MSU, Thompson made four NCAA regional trips, two Super Regionals, won the SEC Tournament and advanced to the College World Series finishing as NCAA runner-up in 2013. In three of his last four seasons in Starkville, the Bulldogs' staff ERA finished no higher than 3.06. Thompson's 2013 pitching staff was one of two nationally to finish in the top 15 in ERA, strikeouts per nine innings and hits allowed per nine innings.



In addition to his experience at Auburn and Mississippi State. Thompson also spent four seasons at Georgia from 2002-05, including a trip to the College World Series in 2004. While there, he guided the development of future Major Leaguers Josh Fields, Mitchell Boggs and Brooks Brown.

Thompson launched his coaching career as pitching coach and top assistant at Huntingdon College (Ala.) in 1993, before returning to his alma mater in Birmingham, where he helped lead the Panthers to back-to-back Southern States Conference Championships and in 1995 coached BSC to its first NAIA World Series berth.

Thompson left BSC briefly to serve as head coach at Jefferson State Community College in Birmingham in 1997. While at JSCC, he was honored as the Regional Tournament Coach of the Year, the ABCA Alabama Junior College Coach of the Year and the Southeast Region Coach of the Year after guiding ISCC to a 39-21 mark, the AJCAA Region 22 State Championship and a thirdplace finish in the NJCAA Division II World Series.

He returned to Birmingham-Southern as top assistant the following season, beginning a four-year run during the most successful span in BSC baseball history. The Panthers won 196 games and four TranSouth Conference Championships and made three-consecutive appearances in the NAIA World Series. BSC's 2001 team posted a school-best 55-11 mark and captured the NAIA National Championship.

In 2002, Thompson joined the SEC baseball coaching fraternity as a pitching coach and recruiting coordinator at Georgia and has been a part of the league for the past 17 seasons.

Thompson currently serves as the large-school representative for the Alabama Baseball Coaches Association and is an All-American committee member representing the South region for the ABCA.

Thompson prepped at Amory (Miss.) High School and later starred as a pitcher at Itawamba (Miss.) Community College from 1989-90. He is a member of both the ICC Athletic Hall of Fame (Class of 2014) and MACCC Hall of Fame (Class of 2021).

Thompson earned a Bachelor's Degree in History at BSC in 1992 and completed a Master's Degree in Sports Administration at UAB in 1996. He is married to the former Robin Ashe of Birmingham, Ala., and they are the parents of three daughters --- Anna, Olivia and Madelyn Gail.



NATIONAL POLLS

BASEBALL AMERICA

Mar. 7

- 1. Texas
- 2. Stanford
- 3. Notre Dame
- 4. Ole Miss*
- 5. Virginia
- 6. Oklahoma State
- 7. Vanderbilt*
- 8. Oregon State
- 9. Arkansas
- 10. Florida State
- 11. Tennessee*
- 12. Liberty
- 13. Forida
- 14. Georgia Tech
- 15. UCLA
- 16. LSU*
- 17. Arizona
- 18. Georgia
- 19. Gonzaga 20. North Carolina
- 21 Clemson
- 22. Marvland
- 23. Tulane
- 24. Old Dominion
- 25. N.C. State

D₁ BASEBALL

Mar. 7

- 1. Texas
- 2. Ole Miss*
- 3. Arkansas*
- 4. Vanderbilt*
- 5. Stanford
- 6. Oklahoma State
- 7. Oregon State
- 8. Florida State
- 9. Notre Dame
- 10. Tennessee*
- 11. Florida
- 12. LSU*
- 13. Georgia Tech
- 14. Liberty 15. North Carolina
- 16. Arizona
- 17. Texas Tech*
- 18 Tulane
- 19. Clemson
- 20. Georgia
- 21 TCII
- 22. N.C. State
- 23. Mississippi State*
- 24. Maryland
- 25. Gonzaga

USA TODAY

Mar. 7

- 1. Texas
- 2. Vanderhilt*
- 3. Ole Miss*
- 4. Tennessee*
- 5. Stanford
- 6. Oregon State
- 7. Arkansas*
- 8. Notre Dame
- 9 | 5 | 1*
- 10. Florida
- 11. Texas Tech*
- 12. Oklahoma State
- 13. Georgia Tech
- 14. Arizona
- 15. Georgia
- 16. Liberty
- 17. Florida State
- 18 North Carolina
- 19. Virginia
- 20. TCŪ
- 21. Clemson
- 22. N.C State
- 23. Maryland
- 24. Tulane
- 25. UCI A

PERFECT GAME

Mar. 7

NCBWA

- 1. Texas
- 2. Ole Miss*
- 3. Vanderbilt*
- 4. Stanford
- 5. Arkansas*
- 6. Oregon State
- 7. Notre Dame
- 8. LSU*
- 9. Tennessee*
- 10. Florida
- 11. Oklahoma State
- 12. Georgia Tech
- 13. Florida State
- 14. Arizona
- 15. Texas Tech*
- 16. Liberty
- 17. Virginia
- 18. N.C. State
- 19. Georgia
- 20. North Carolina
- 21. Clemson 22. UCLA
- 23. TCU
- 24. Mississippi State*
- 25. Maryland

- 1. Texas
- 2. Vanderbilt*
- 3. Notre Dame
- 4. Stanford
- 5. Ole Miss*
- 6. Tennessee*
- 7. Georgia Tech
- 8. Oklahoma State
- 9. Oregon State
- 10. LSU*
- 11. Arkansas*
- 12. Liberty
- 13. UCLA
- 14. Florida State
- 15. TCU
- 16. Texas Tech*
- 17. N.C. State
- 18. Clemson
- 19. Florida
- 20. North Carolina 21 Arizona
- 22. Tulane
- 23. Virginia 24. Miami 25. Maryland

- 2. Vanderbilt*
- 3. Tennessee*
- 7. Virginia
- 8. Notre Dame
- 11. Georgia
- 12. Liberty
- 15. Gonzaga
- 18. Arizona
- 19. Texas Tech*
- 20. Arkansas*
- 22. Florida State
- 23. Miami
- 25. Old Dominion

COLLEGIATE BASEBALL

- 1. Texas
- 4. Oregon State
- 5. Stanford
- 6. LSU*
- 9. Georgia Tech
- 10. Ole Miss*
- 13. Florida
- 14. North Carolina
- 16. Oklahoma State 17. Texas State
- 21 Purdue
- 24. UCI A

• The Auburn pitching staff has allowed 28 runs (25 earned) through the first 14 games of the season. • The 28 runs through 14 games are the fewest since

• Middle Tennessee is off to a 4-9 start and fell in three

• The Blue Raiders on two of three games against Illinois and

• Offensively, Middle Tennessee is hitting .241 and is led by

• On the mound, the Blue Raiders have turned in a 4.73 staff

- allowing 24 runs in the first 14 recorded scores from the 1940 season (13th game was a tie with no recorded score).
- The three runs allowed in four games againt Rhode Island last weekend were the fewest in a four-game series in program history.

STRIKING 'EM OUT

PITCHING ON POINT

NEWS & NOTES

SCOUTING THE BLUE RAIDERS

games at South Alabama last weekend.

senior infielder Fausto Lopez' .333 clip.

Ball State in Conway, S.C. the weekend prior.

ERA and opponents are hitting .274 against them.

- · Auburn struck out a season high 19 batters in the series
- opener against Yale. • The 19 strikeouts were the most in a game since striking out 20 in a 15-inning contest against Arkansas in 2019 and tied for the most in a nine-inning game in the Stat Crew
- era (since at least 1994). • The Tigers have struck out 10 or more batters in eight straight and nine of the last 10 games dating back to the aforementioned series opener against Yale.

- **SOLID STARTS** Auburn starting pitchers are 6-0 with a 1.37 ERA and 69
- strikeouts to go along with 21 walks in 59.0 innings. • Jordan Armstrong struck out a career high 11 batters in 5.1 scoreless innings in his first start in an Auburn uniform
- Trace Bright is yet to allow an earned run in three starts and 17.0 innings this season. He held a no-hitter through
- 5.1 innings against Rhode Island. • Joseph Gonzalez has held the opponent scoreless in two starts of 5.0+ innings to start the season. He turned in

career highs in innings (6.2) and strikeouts (8) vs. URI.

- **LIGHTS OUT IN RELIEF** • Auburn's bullpen is 3-0 with a pair of saves in the last six games, allowing one run on 11 hits with 34 strikeouts and
- six walks in 23.2 innings during the span. · Relievers have allowed just three extra-base hits (two

doubles, one home run) during the stretch.

- **STARTING TO SWING IT** • Auburn has registered double digit hits in six of the last seven games and is hitting .352 during the hot streak.
- the Tigers rank in the top 25 in the country in runs (126), hits (138), doubles (33) and on-base percentage (.424). • All nine starters hit .294 or higher against Rhode Island.

• After scoring 49 runs on 47 hits against Rhode Island,

AUBURN IN THE POLLS BA D1 CB NC PG USA



3/7 NR NR NR NR NR NR


















DYAL-ED IN

- Redshirt sophomore Ryan Dyal was named a Collegiate Baseball National Player of the Week after leading the SEC with 12 RBI last week.
- Dyal went 6-for-12 with three doubles, two homers and 10 RBI against Rhode Island.
- He hit his first career grand slam and drove in a career high four runs in the series finale against the Rams.

SONNY STARTS SLUGGING

- Senior transfer Sonny DiChiara leads the SEC in slugging (1.083) and on-base percentage (.615) and ranks in the top five in the league in average (.472), runs (16), doubles (7), home runs (5) and total bases (39).
- Twelve of DiChiara's first 17 hits are for extra bases and he has an extra-base hit in eight of 12 games this season, including multiple extrabase hits on four occasions.
- DiChiara has reached multiple times in 11 of 12 games. He reached safely in 11 of 12 plate appearances from Feb. 20-25 with the lone time he was put out coming on a sac fly.
- The senior slugger homered in each of his first three and five of his first seven home games at Plainsman Park.

RAMBUSCH RAKES

- Junior college transfer Blake Rambusch, who ranked 11th in the NJCAA with a .444 average a season ago, has collected multiple hits in three straight and six of his first 14 games in an Auburn uniform.
- The redshirt junior has reached base in 71 of the last 72 games dating back to the final 13 games of his freshman season at Grayson College in 2019.
- Rambusch went 2-for-4 with a RBI triple Wednesday vs. Tennessee Tech after going 9-for-22 with six RBI in six games last week.

HOWELL'S HEATING UP

- After going hitless in the first three games of the season, senior outfielder Kason Howell is hitting .419 (18-for-43) in the last 11, including a team-best .455 average in six games last week.
- Howell has matched a career best with three hits on four occasions already this season
- He hit a walk-off homer to clinch the series against Yale two weekends ago. The walk-off homer was the first of Howell's career and the first by an Auburn player since Steven Williams in the 2019 Atlanta Regional.

WARE-ING 'EM OUT

- Junior outfielder Bryson Ware hit his first career grand slam in the first inning of the team's 13-1 win in the home opener vs. Troy.
- Ware ultimately drove in a career high six runs in the contest and matched the RBI total in last Wednesday's 16-1 win against UAB, going 3-for-4 with two doubles and a triple.
- Ware is the first Auburn player with six or more RBI in two games in a season since 2011.

SPEED KILLS

- Redshirt junior outfielder Josh Hall executed a straight steal of home in last Sunday's win vs. Kansas State.
- It marked the first time an Auburn player stole home since Justin Hargett pulled it off against Davidson on Mar. 3, 2010.

LIKE FATHER, LIKE SON

- Senior infielder Brody Moore is the son of former Auburn and All-SEC shortstop Brandon Moore (1991-94).
- After wearing No. 19 and playing second base/utility in his first three seasons on the Plains, Brody has a new number and position in 2022 No. 4 and shortstop just like his dad.
 Brandon hit .332 in four years and 242 games in an Auburn uniform. Brody is a .301 career hitter in parts of three seasons and 92 games. He is four hits shy of 100 in his Auburn career.

BURKY AND SKIP IN THE BULLPEN

- Junior Blake Burkhalter and senior Carson Skipper were two of nine SEC relievers named to the NCBWA Stopper of the Year Watch List.
- Auburn is one of two SEC programs with multiple honorees.
- It marks the fifth straight season an Auburn pitcher has been recognized on the list, including the second straight for Skipper.
- The duo has allowed one run one seven hits with 22 strikeouts and three walks in a combined 16.2 innings this season.

ONE-RUN AFFAIRS

- After going 6-11 one-run games last year, Auburn is 3-1 in one-run games this season.
- A year ago, thirteen of Auburn's 30 SEC games, including seven of its first 10, were decided by one run and seven more were decided by two runs.
- The Tigers went 4-9 in one-run games and 6-14 in games decided by two runs or less in league play.

BIG SHOES TO FILL

- Auburn is forced to replace its top three hitters and five everyday starters from a year ago in shortstop Ryan Bliss, third baseman Rankin Woley, first baseman Tyler Miller and outfielders Steven Williams and Judd Ward.
- The quintet combined to hit .296 with 192 runs, 50 doubles, 58 home runs and 191 RBI.

TWENTY-SIX YEARS IN THE MAKING

 Volunteer assistant and pitching coach Tim Hudson, who began his time on the Plains as a player in the fall of 1995, recently earned his degree in interdisciplinary studies with emphases on health promotion and philanthropy studies on Dec. 11, 2021.

MLB SUCCESS ON STAFF

- Auburn's coaching staff has 54 years of experience in professional baseball, including 32 years in the MLB between pitching coach Tim Hudson (17 years), hitting coach Gabe Gross (seven years), strength coach Chris Joyner (eight years).
- Other members of the coaching and support staff with professional experience include assistant coach Karl Nonemaker, director of player development Aaron Everett and athletic trainer Anthony Sandersen.

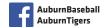
AUBURN IN THE MLB DRAFT

- The 2021 MLB Draft marked the 47th consecutive year Auburn had at least one player selected, tied for the longest active streak in the SEC.
- Ryan Bliss was drafted by the Arizona Diamondbacks in the second round with the 42nd overall pick in last year's draft, becoming the fifth-highest position player and ninth-highest draft pick overall in Auburn history.
- It marked the sixth straight season Auburn had a top-five-round pick, marking the first time in program history to accomplish the feat.

AUBURN IN THE NATIONAL AND SEC RANKINGS

(as of Mar. 10)

TEAM Sacrifice flies Fielding percentage Hits/9.0 IP Shutouts ERA Walks Hit by pitch Runs Doubles WHIP K/9.0 IP On-base percentage Hits	TOTAL 14 .990 5.73 3 1.81 81 27 126 33 1.08 11.2 .424 138	NCAA 1 4 6 7 7 11 14 13 18 21 21 23 24	SEC 1 1 3 2 2 2 4 3 6 6 5 6
21TRACE BRIGHT ERA Starts Hits/9.0 IP WHIP	TOTAL 0.00 3 3.18 0.65	NCAA 1 20 14 24	SEC 1 2 1 5
17 SONNY DICHIARA Sluggin percentage On-base percentage Doubles Home runs	TOTAL 1.083 .615 7 5	NCAA 4 7 17 24	SEC 1 2 2 3
6 RYAN DYAL	TOTAL 7	NCAA	SEC
Hit by pitch		14	3
45 J. GONZALEZ	TOTAL	NCAA	SEC
Starts	3	20	2
28 NATE LARUE Sacrifice flies	TOTAL	NCAA	SEC
	3	10	4
1 BLAKE RAMBUSCH	TOTAL	NCAA	SEC
Sacrifice flies		10	4







THE LAST TIME...

BATTING SUPERLATIVES

5 hits in a game 6 hits in a game

Reached base 6 times

4 runs in a game 5 runs in a game 6 runs in a game

10-game hitting streak 15-game hitting streak 20-game hitting streak 25-game hitting streak 30-game hitting streak

3 doubles in a game 4 doubles in a game

2 triples in a game 3 triples in a game

2 home runs in one game 3 home runs in one game

7 RBI in a game 8 RBI in a game 9 RBI in a game 10 RBI in a game

Grand slam home run

Inside-the-park home run HR to begin game Two HR in one inning HR in consecutive at-bats HR in three consecutive at-bats HR in consecutive games
HR in three consecutive games
HR in three consecutive SEC games

HR in four consecutive games
HR in four consecutive SEC games HR in five consecutive games Walk-off HR

Pinch-hit HR Pinch-hit grand slam HR in first at-bat of season HR in both games of DH

Hit for the cycle

Hit from both sides of plate in same inning Two hits in same inning

Stole home Stole two bases in a game Stole three bases in a game

Hit by a pitch 2 times in a game Hit by a pitch 3+ times in a game

Scored 20 or more runs Scored 25 or more runs Scored 30 or more runs

Scored 5 runs in an Inning Scored 6 runs in an Inning Scored 7 runs in an Inning Scored 8 runs in an Inning Scored 9 runs in an Inning Scored 10+ runs in an Inning Recorded 10+ hits in an Inning Scored in every inning

Recorded 15-19 hits Recorded 20 or more hits

Hit 3 or more home runs in an inning Hit 3 or more home runs in a game Hit 5 or more home runs in a game Hit 7 or more home runs in a game Hit back-to-back home runs Hit back-to-back-to-back home runs

Had 5 doubles Had 6 doubles Had 7 doubles Had 8 doubles Had 9+ doubles

Stole 5 bases in a game Stole 6 bases in a game Stole 7 bases in a game Stole 8 bases in a game

Walked 10+ times Did not strike out in a game Anfernee Grier at Kennesaw St. [5-for-6] (4/12/16) Tyler Johnstone vs. Elon [6-for-7, 2B, 3B] (2/25/05)

Bryson Ware vs. Alabama A&M [3-5, 3 BB] (2/24/21)

Blake Rambusch vs. Kansas State (2/20/22) Rankin Woley vs. #18 Boston College (3/6/21) Bryson Ware vs. Alabama A&M (2/24/21)

Rankin Woley, 12 games (2/28-3/21/21) Jonah Todd, 16 games, (4/8-5/7/17) A. Grier, 22 games, (5/31/15-3/22/16) Justin Fradejas, 27 games (3/23-5/7/10) Casey Dunn, 31 games (2/22 [G1]-4/15/97)

Ryan Bliss vs. LSU (5/6/21) Ken Dempsey vs. Georgia (1971)

Jay Gonzalez vs. Alabama State (2/28/12)

Kason Howell at Missouri (5/20/21) Tony Caldwell at Kentucky (4/9/11)

Brody Moore vs. Alabama A&M (2/24/21) Justin Bryant at Georgia (3/19/10) Hunter Morris at Georgia (3/21/10) Bob Berry vs. Huntington (4/15/82)

Rvan Dval vs. Rhode Island (3/6/22) Ryan Dyal vs. Rhode Island (3/5/22)
Kason Howell at Alabama (4/15/21)
Ryan Bliss vs. #11 Ole Miss (5/25/21)
Dan Glevenyak at Jacksonville State (8th) (5/7/13)
Steven Williams vs. Texas A&M (5/15/21)
Edouard Julien vs. Alabama A&M/At UCF (2/02-22/19)
Sonny DiChiara vs. Yale (2/25-26/22)
Sonny DiChiara vs. Troy & Yale (2/23-26/22)
Trent Mummey (4/17-23/10)
Joseph Sanders (5/10-15/08)
Mike Bianucci (5/2-9/08)

Mike Bianucci (5/2-9/08)

Tim Lemons (4/6-10/85)

Kason Howell vs. Yale (G1 - 2/26/22) Cam Hill vs. Kentucky (3/26/21) Edouard Julien vs. BYU (G1 - 3/3/18) Steven Williams vs. Longwood (2/17/18) Dylan Ingram at #7 Mississippi St. (4/29/17)

Judd Ward [3B, 1B, HR, 2B] vs. Illinois-Chicago (G1 - 2/15/20)

vs. Jacksonvile St. (3/15/17 Cam Hill [2B, 1B] vs. Rhode Island [1st] (G2 - 3/5/22)

Josh Hall vs. Kansas State (2/20/22) Blake Rambusch vs. Rhode Island (G1 - 3/5/22) Anfernee Grier vs. Southern (2/26/16)

Ryan Dyal vs. UAB (3/2/22) Dan Glevenyak at Alabama (4) (4/11/14)

20 vs. Wright State (2/29/20) 25 vs. Longwood (2/17/18) 33 vs. Alabama A&M (2/24/21)

Damon Haecker [5th inn.]

5, vs. Rhode Island (5th) (3/6/22) 6, at Missouri (8th) (5/20/21) **7, vs. Alabama State (2nd) (3/1/22)** 8, at UAB (5th) (3/19/19) 9, vs. Rhode Island (1st) (G1 - 3/5/22) 14, vs. Alabama A&M (4th) (2/24/21) 11, vs. Furman (5th) (2/12/00) vs. Coppin State (3/18/14)

> 15, vs. Rhode Island (3/6/22) 27, vs. Alabama A&M (2/24/21)

3, vs. Northeastern (6th) (G1 - 3/10/18) 4, vs. Rhode Island (3/6/22) 6, vs. Texas A&M (5/15/21) 7, vs. Mississippi State (5/8/10) R. Woley & S. Williams vs. Samford (3rd) (4/20/21) R. Bliss, T. Miller & R. Woley vs. Texas A&M (1st) (5/15/21)

> **5, vs. Yale (2/25/22)** 6, vs. Jacksonville State (4/21/21) 7, vs. Chicago State (3/8/20) 8, vs. BYU (G1 - 3/3/18) 11, vs. Alabama A&M (2/24/21)

5, vs. Bethune-Cookman (5/6/14) 6, vs. #21 Tennessee (3/17/19) 7, vs. Presbyterian (5/8/12) 8, vs. Alcorn State (2/22/12)

12, vs. Rhode Island (G1 - 3/5/22) vs. Belmont (3/11/12) PITCHING SUPERLATIVES INDIVIDUAL

Nine-inning no-hitter Casev Mize vs. Northeasterm (3/9/18) (combined)

Mike Mueller [2.0], Lee Carter [1.0],
Brandon Channell [1.0], Reid Price [1.0], Andrew Skinner [1.0], Arnold
Hughey [1.0], Ken Clayton [1.0], Cory Dueitt [0.2], Sean Jones [0.1] Nine-inning no-hitter (combined) vs. UAB (3/19/02)

Seven-inning no-hitter Jason Johnson vs. LaGrange College (4/30/91)

Nine-inning perfect game Seven-inning perfect game Eric Brandon vs. Murray State (3/2/02) Jason Johnson vs. LaGrange College (4/30/91)

Keegan Thompson vs. Presbyterian (3/1/14) Tanner Burns [7.0], Cody Greenhill [2.0] vs. Chicago State (3/6/20) Kevin Davis [3.2], Jacob Milliman [1.1], vs. Radford (2/22/15) Nine-inning one-hitter (individual) Nine-inning one-hitter (combined) Five-inning one-hitter

Nine-inning two-hitter Tanner Burns [9.0] vs. Cincinnati (3/1/19)

Jack Owen vs. UTSA (3/9/19) Jack Owen vs. UTSA (3/9/19) K. Thompson vs. Arkansas & LSU (4/4 & 4/11/15) Complete game Complete game shutout Consecutive complete games

10 by Tanner Burns vs. Chicago State (3/6/20) 11 by Jordan Armstrong vs. Yale (2/25/22) Struck out 10 batters Struck out 11 batters Struck out 12 batters 12 by Casey Mize at Kentucky (3/23/18) 13 by Casey Mize vs. Texas A&M (3/16/18) Struck out 13 batters Struck out 15 batters 15 by Tanner Burns vs. Cincinnati (3/1/19)

Struck out 15+ batters

Jor. Armstrong [11], Joh. Armstrong [2], Allsup [2], Struck out 20+ batters

Struck out 15 batters consecutive games Shut out an opponent

Jor. Armstrong [11], Joh. Armstrong [2], Allsup [2],
Swilling [1], Bosse [3] vs. Yale (2/25/22)
Fuller [4], Watson [4], Anderson [3], Greenhill [4],
Skipper [3], Wade [2] vs. #9 Arkansas (4/5/19)

/e games
vs. Ga State, at Missouri (4/5-7/16)

12-0 [7] vs. Rhode Island (G2 - 3/5/22)

16-0 / 12-0 [7] vs. Rhode Island (3/5/22)

2-0 vs. UT Martin / 6-0 vs. UTSA / 5-0 vs. UTSA (3/6-9/19)

3-0 at Missouri (5/21/21) Consecutive shutouts Three straight shutouts Shut out an SEC opponent
Shut out an SEC opponent on the road
Consecutive SEC shutouts 3-0 at Missouri (5/21/21) 3-0 at Missouri (5/21/21) 5-0 and 4-0 at Miss. State (3/27-28/15) 5-0 and 4-0 at Miss. State (3/27-28/15) **3-0 vs. Oklahoma (2/18/22)** vs. #24 Missouri (4/11/18) Consecutive SEC shutouts on the road Was shut out

Was held to one hit vs. #13 Arkansas (5/25/17) Was no hit

FIELDING SUPERLATIVES

Rankin Woley vs. Texas A&M (5/16/21) Luke Jarvis vs. Presbyterian (3/11/17) 2 errors in a game 3 errors in a game Brett Burnham at Alabama (4/5/00) 4 errors in a game

3 double plays turned in a game 4 double plays turned in a game vs. Baylor (2/27/21) at #1 Arkansas (4/3/21) 5 double plays turned in a game

Triple play (Auburn) vs. Memphis (5/22/78) Triple play (Opponent) at Florida [4th] (3/15/08)

Threw a runner out at HP to end game Will Holland vs. Presbyterian (3/12/17)

MISC. SUPERLATIVES

Won 10 or more consecutive games 15 (2/24-3/22/19) Won 15 or more consecutive games Won 8 or more consecutive SEC games 15 (2/24-3/22/19) 9 (4/1-21/95) Lost 5 or more consecutive games 5 (4/2-11/21)

Home winning streak 21 (1964-66) Road winning streak 14 (1967/1995) Season-opening winning streak 17 (2/7-3/5/97)

Extra-innings victory 10-6, at #20 Georgia [14 inn] (4/30/21) **Extra-innings loss** 4-5, vs. Yale [10 inn] (G2 - 5/26/22)

Swept a 3-game series vs. Presbyterian (2/19-21/21) Swept a road series Swept a road SEC series at Alabama (4/20-21/18) at Alabama (4/20-21/18) vs. #21 Tennessee (3/15-17/19) **Rhode Island (3/4-6/22) Rhode Island (3/5/22)** Swept a SEC series Swept a 4-game series Swept a doubleheader

Allowed 3 runs or fewer in a three-game series 2. vs. Chicago State (3/6-8/20) Allowed 3 runs or fewer in a four-game series 3, vs. Rhode Island (3/4-6/22) 3 vs. Miss. State (3/27-29/15) 3 vs. UTSA (3/8-9/19) Allowed 3 runs or fewer in a SEC series Allowed 4 runs or fewer in a series Allowed 4 runs or fewer in a SEC series 4, vs. Georgia (4/23-25/15) 3 vs. Miss. State (3/27-29/15) 3 vs. Miss. State (3/27-29/15) Allowed 3 runs or fewer in a road series Allowed 3 runs or fewer in a SEC road series

Overcome a deficit of 7+ runs 7 runs, [7-0, 12-8] vs. Florida A&M (2/22/17)

Won a 1-0 game vs. Mercer (5/30/15) [NCAA Regional] Lost a 1-0 game vs. Ohio State (2/15/14)

Walk-off win vs. Yale [9 inn.] (G1 - 2/26/22) Walk-off loss at Alabama [9 inn.] (4/17 /21)





HITTER PROFILES

31 • MIKE BELLO

0F

6-1 • 190 • FR • Oak Ridge, N.J. • Pope John XXIII

• Drove in his first career runs on a two-RBI 2B vs. URI

CAREER STATISTICS YEAR AVG GP-GS AB R H 2B 3B HR RBI .400 7-0 5 0 2 1 0 0 2022 2 0-0

SEASON HIGHS **CAREER HIGHS** AB: 1, five times 1, five times H: 1, two times 1, two times 2B: 1, vs. Rhode Island (3/6) 1, vs. Rhode Island (3/6/22)

2, vs. Rhode Island (3/6/22) RBI: 2, vs. Rhode Island (3/6)

51 • LUKE BURK

6-0 • 219 • JR • Galena, Mo. • Neosho County CC

· Registered his first Auburn hit vs. UAB (3/2)

CAREER STATISTICS YEAR AVG GP-GS AB H 2B HR RRI SR-A 3B 17-/ 2020* .460 50 14 23 4 0 3 13 3-4 2021* .270 39-/ 126 31 34 22 0-1 2022 143 6-0 Π Π Π Λ n-n TOTAL .317 62-0 183 46 58 10 8 35 3-5 0

SEASON HIGHS **CAREER HIGHS AB:** 2, two times **R:** 1, vs. UAB (3/2) 6, at Allen County (3/7/20) 3, four times H: 1, vs. UAB (3/2) 4. vs. Allen County (3/5/20) 2R: --2, vs. Ottawa (3/1/20) HR: --1, eight times 3. five times

19 • BROOKS CARLSON ΙF

5-11 • 192 • GR • Mobile, Ala. • Samford

- · Hit his first Auburn HR in the series finale vs. URI
- Rated by Baseball America as the No. 21 impact transfer

Two-time All-SoCon, 2020 All-America

CAREER STATISTICS

3B VEAR AVG GP-GS AR н 2B HR RRI SR-A 2018* .343 62-61 230 48 79 10 47 16 1 1-3 .345 59-59 226 47 78 41 0-1 2020* 500 15-15 50 18 25 0 3 19 0-1 .301 50-49 186 38 56 13 37 2021* 6 2-2 4-3 0-0 TOTAL .341 190-187 703 157 240 50 4 26 146 3-7

SEASON HIGHS CAREER HIGHS AB: 4. vs. Rhode Island (3/5) R: 3. vs. Rhode Island (3/5) 3. eight times H: 1, two times 4, four times HR: 1. vs. Rhode Island (3/6) 1 26 times 7, at VMI (5/7/21) RBI: 2, vs. Rhode Island (3/6)

17 • SONNY DICHIARA ΙF

6-1 • 263 • SR • Hoover, Ala. • Samford

- Reached base multiple times in 11 of 12 games
- Ranks 4th among active players in career HR Rated by Baseball America as the No. 14 impact transfer
- Rated by D1 Baseball as the No. 15 first baseman
- Two-time All-SoCon, 2019 Freshman All-America

CAREER STATISTICS

YEAR	AVG	GP-GS	AB	R	н	2B	3B	HR	RBI	SB-A
2019*	.293	55-55	198	40	58	7	0	21	55	0-0
2020*	.328	15-15	61	9	20	3	0	2	21	0-0
2021*	.273	56-56	194	44	53	9	0	18	46	0-0
2022	.472	12-12	36	16	17	7	0	5	11	0-0
TOTAL	.303	138-138	489	109	148	26	0	46	133	0-0

SEASON HIGHS

AB: 5. vs. Yale (2/25) R: 3, three times H: 3, vs. Yale (2/25) 2B: 2. vs. Oklahoma (2/18) HR: 1, five times RBI: 4, vs. Troy (2/23)

CAREER HIGHS 6. two times 3, five times

4, at Austin Peay (2/21/21) 2. vs. Oklahoma (2/18/22) 2, eight times 6. at Wofford (4/26/21)

6 • RYAN DYAL

5-10 • 197 • R-SO • Senoia, Ga. • East Coweta

- Went 6-for-12 with three 2B, two HR and 10 RBI vs. LIRI
- Led the SEC with 12 RBI in six games last week
- Named a Collegiate Baseball National Player of the Week
- Became the first AU player with multiple outfield assists in same inning since 1996

CAREER STATISTICS

YEAR AVG GP-GS AB R H 2021 .200 31-22 70 18 14 R H 2B 3B HR RBI SR-A Ω 3 1-1 .286 14-14 12 0-0 TOTAL .232 45-36 112 33 26 Λ 5 24 1-1 6

SEASON HIGHS CAREER HIGHS AB: 5, vs. Alabama State (3/1) 5, three times 3. two times R: 3, vs. Troy (2/23) H: 2. four times 2. five times 2B: 1, four times 1, two times 1 five times HR: 1. two times RBI: 4, vs. Rhode Island (3/6) 4. vs. Rhode Island (3/6/22)

11 • GARRETT FARQUHAR ΙF

5-11 • 187 • 5th • Hoover, Ala. • Shelton State

- Hit a pinch-hit HR vs. URI, the first of his AU career
- Collected multiple hits with a 2B and RBI vs UAB (3/2)

CAREER STATISTICS

YEAR	AVG	GP-GS	AB	R	Н	2B	3B	HR	RBI	SB-A
2018*	.331	52-/	175	39	58	8	2	1	32	10-13
2019*	.363	55-/	168	54	61	11	2	2	31	14-16
2020	.263	13-10	38	15	10	2	0	0	10	1-1
2021	.375	20-5	32	8	12	4	0	0	7	1-1
2022	.200	13-4	20	6	4	1	0	1	4	0-0
AU	.289	46-19	90	29	26	7	0	1	21	2-2
TOTAL	.335	153-19	433	122	145	26	4	4	84	26-31

SEASON HIGHS **CAREER HIGHS** AB: 6. vs. UAB (3/2) 6. vs. UAB (3/2/22) R: 2, vs. UAB (3/2) 4, two times **H:** 2, vs. UAB (3/2) 3, seven times 2B: 1, vs. UAB (3/2) 2, two times HR: 1. vs. Rhode Island (3/6) 1. four times RBI: 2, vs. Rhode Island (3/6) 4, two times

7 • COLE FOSTER

ΙF

6-1 • 190 • SO • Plano, Texas • Plano Senior

- Has driven in a run in 10 of the last 13 games
- Hit his first career HR and drove in a career best four runs vs. Alabama State (3/1)
- Rated by D1 Baseball as the No. 32 second baseman and No. 19 SEC prospect for the 2023 MLB Draft
- Rated by Perfect Game as the No. 58 sophomore

CAREER STATISTICS

YEAR	AVG	GP-GS	AB	R	Н	2B	3B	HR	RBI	SB-A
2021	.292	15-4	24	5	7	3	0	0	1	0-0
2022	.268	14-14	41	7	11	2	0	1	17	0-1
TOTAL	277	29-18	65	12	18	5	0	1	18	0-1

SEASON HIGHS CAREER HIGHS AB: 4. four times 4 six times 3, vs. AAMU (2/24/21) R: 2, vs. UAB (3/2) H: 2. vs. Trov (2/23) 2, two times 2B: 1 two times

1 five times HR: 1, vs. Alabama State (3/1) 1, vs. Alabama State (3/1/22) RBI: 4, vs. Alabama State (3/1) 4, vs. Alabama State (3/1/22)

2 · JOSH HALL

0F

5-9 • 192 • R-JR • Homewood, Ala • Ole Miss

Became the first AU player since 2010 to steal home vs. K-State (2/20)

CAREER STATISTICS

YEAR	AVG	GP-GS	AB	R	н	2B	3B	HR	RBI	SB-A	
2019*	.171	54-9	35	12	6	0	1	1	7	10-11	
2021	.326	20-10	43	10	14	2	2	0	9	5-6	
2022	.250	9-4	16	3	4	1	0	0	0	1-1	
AU	.305	29-14	59	13	18	3	2	0	9	6-7	
TOTAL	.267	83-23	94	25	24	3	3	1	16	16-18	

SEASON HIGHS AB: 5. vs. Kansas State (2/20) R: 1, three times

2B: 1. vs. Yale (2/25) RBI: --

CAREER HIGHS 5 two times

3, vs. AAMU (2/23/21) 1. three times 1, vs. Ark-Pine Bluff (3/20/19)

16 • CAM HILL

6-5 • 214 • SO • Madison, Ala • Bob Jones

- Went 7-for-16 with eight R, two 2B and 6 RBI last week
- Rated by Perfect Game as the No. 88 sophomore

CAREER STATISTICS

YEAR	AVG	GP-GS	AB	R	Н	2B	3B	HR	RBI	SB-A
2021	.270	35-30	111	19	30	6	1	5	22	0-0
2022	.304	9-7	23	8	7	2	0	0	6	0-1
TOTAL	.276	44-37	134	27	37	8	1	5	28	0-1

CAREER HIGHS SEASON HIGHS AB: 4. two times 5. two times R: 3. vs. Alabama State (3/1) 4, at Missouri (5/20/21) H: 3, vs. Alabama State (3/1) 3. four times **2B:** 1, two times 2, vs. Texas A&M (5/16/21) HR: 1, five times 4, vs. Boston College (3/6/21) RBI: 2. two times

5 • KASON HOWELL

OF

6-0 • 180 • SR • Argyle, Texas • Liberty Christian

- Tallied three hits four times in six games from 2/25-3/4 Went 10-for-22 with two 2B and 7 RBI last week
- Rated by D1 Baseball as the No. 116 outfielder

CAPEED STATISTICS

YEAR	AVG	GP-GS	AB	R	Н	2B	3B	HR	RBI	SB-A
2019	.262	63-63	225	31	59	10	0	0	28	14-16
2020	.359	11-10	39	8	14	7	0	0	6	0-0
2021	.260	52-51	177	29	46	12	0	8	30	8-13
2022	.353	14-14	51	10	18	5	0	1	15	3-3
TOTAL	.278	140-138	492	78	137	34	0	9	79	25-32

SEASON HIGHS CAREER HIGHS AB: 5. three times 6. three times R: 2, two times 3. three times H: 3, four times 3, eight times 2B: 2, vs. Alabama State (3/1) 2, two times HR: 1. vs. Yale (2/26) 2. two times RBI: 2, five times 5, at Missouri (5/20/21)

37 • MASON LAND

5-10 • 173 • IR • Cantonment, Fla. • Chatt Valley

· Went 2-for-2 with two BB in four PA last week

CAREER STATISTICS

YEAR	AVG	GP-GS	AB	R	Н	2B	3B	HR	RBI	SB-A
2020*	.250	3-1	4	2	1	0	0	0	0	0-0
2021*	.367	51-/	166	58	61	10	1	7	43	4-4
2022	.667	6-0	3	1	2	0	0	0	0	0-0
TOTAL	.366	60-1	173	61	64	10	1	7	43	4-4

SEASON HIGHS **CAREER HIGHS** AB: 1. three times 5. four times 4, two times R: 1, vs. Rhode Island (3/6) H: 1, two times 4, two times 2. vs. Snead State (5/9/21) 2B: --2, vs. Wallace-Dothan (4/29/21) HR: --RBI: --5, at Lurleen B. Wallace (4/7/21)

28 • NATE LARUE

C

2, two times

6-3 • 217 • JR • Mobile, Ala. • McGill-Toolen

Rated by D1 Baseball as the No. 66 SEC prospect

CAREER STATISTICS

RBI: 2, vs. Kansas State (2/20)

YEAR	AVG	GP-GS	AB	R	н	2B	3B	HR	RBI	SB-A
2020	.294	8-3	17	6	5	1	0	0	2	0-0
2021	.219	16-10	32	8	7	2	0	2	5	0-0
2022	.214	8-3	14	3	3	0	0	0	4	0-0
TOTAL	.238	32-16	63	17	15	3	0	2	11	0-0

SEASON HIGHS **CAREER HIGHS** AB: 4, three times 5, vs. UIC (2/15/20) R: 1 three times 2. three times H: 1, three times 2. two times 1, three times HR: -1. two times



4 • BRODY MOORE

5-11 • 183 • SR • Oneonta, Ala. • Oneonta

- Went 4-for-11 with two 2B vs. URI
- Is four hits shy of reaching 100 in his career

LAKEE	K SIA	11121162	•							
YEAR	AVG	GP-GS	AB	R	Н	2B	3B	HR	RBI	SB-A
2019	.333	13-4	27	6	9	1	1	0	4	0-1
2020	.339	17-14	56	11	19	1	1	0	9	5-5
2021	.292	49-49	192	25	56	11	0	2	32	1-4
2022	.273	13-13	44	15	12	3	0	0	0	1-1
TOTAL	.301	92-80	319	57	96	16	2	2	45	7-11

SEASON HIGHS	CAREER HIGHS
AB: 6, vs. Alabama State (3/1)	6, three times
R: 3, three times	3, four times
H: 2, four times	4, two times
2B: 2, vs. Rhode Island (3/5)	2, two times
HR:	1, two times
RBI:	7, vs. AAMU (2/24/21)

1 • BLAKE RAMBUSCH

5-9 • 175 • R-JR • Austin, Texas • Grayson

- · Has multiple hits in three straight games, going 6-for-11 during the stretch
- Has reached base in 71 of the last 72 games dating back to the final 13 games of 2019
- Rated by D1 Baseball as the No. 28 third baseman and
- No. 60 SEC prospect for the 2022 MLB Draft Ranked 11th in NJCAA with .444 average in 2021

CAREE	R STA	TISTICS	<u>. </u>
VEAD	AVC	CD-CS	

YEAR	AVG	GP-GS	AB	R	Н	2B	3B	HR	RBI	SB-A
2019*	.333	55-/	174	52	58	14	2	4	46	4-4
2021*	.444	45-/	160	60	71	16	3	3	40	33-34
2022	.370	14-14	54	15	20	1	1	2	10	5-8
TOTAL	.384	114-14	388	127	149	31	6	9	96	42-46

SEASON HIGHS CAREER HIGHS AB: 5, two times 7, at McLennan (3/18/21)

R: 4, vs. Kansas State (2/20) 4. four times H: 3, three times 4, four times 2B: 1, vs. Rhode Island (3/5) 3, vs. W. OK State (3/6/21) HR: 1. two times 1. nine times RBI: 2. three times 4, two times

8 • BRYSON WARE **OF**

6-2 • 193 • JR • Madison, Miss. • Pearl River

- Drove in the go-ahead run on a sac fly vs. TTU (3/9)
- Went 3-for-4 with two 2B, a 3B and 6 RBI vs. UAB (3/2) Hit his first career grand slam and drove in a career
- high 6 runs vs. Troy (2/23)
- Is the first AU player with multiple 6+ RBI games in the same season since Tony Caldwell in 2011

-	same season since rony calaries in 2011										
CAREE	R STA	ATISTICS	;								
YEAR	AVG	GP-GS	AB	R	н	2B	3B	HR	RBI	SB-A	
2020*	.321	16-/	53	14	17	3	3	5	17	4-5	
2021	.254	43-37	138	36	35	6	1	6	26	4-5	
2022	.295	14-12	44	12	13	5	1	1	14	3-3	
AU	.263	57-49	182	48	48	11	2	7	40	7-8	
TOTAL	.276	73-49	235	62	65	14	5	12	57	11-13	

SEASON HIGHS AB: 5. two times R: 3, vs. UAB (3/2) H: 3, two times 2B: 2, vs. UAB (3/2) HR: 1. vs. Trov (2/23)

RBI: 6, two times

CAREER HIGHS 5. six times 6, vs. AAMU (2/24/21) 3, six times 2, vs. UAB (3/2/22) 1. 12 times 6, two times

C

50 • JAKE WYANDT

5-11 • 185 • GR • Laurel, Md. • Presbyterian

- Riding a five-game hitting streak, going 7-for-16 with 9 RBI during the span
- Went 4-for-9 with a HR and 6 RBI vs. URI, including a career best 4 RBI in the series finale

CAREER STATISTICS

CARLER STATISTICS										
YEAR	AVG	GP-GS	AB	R	Н	2B	3B	HR	RBI	SB-A
2018*	.208	30-/	53	22	11	2	0	2	14	11-14
2019*	.253	40-/	91	29	23	4	1	1	12	17-18
2020*	.133	10-7	15	0	2	0	0	0	0	0-0
2021*	.228	41-39	123	21	28	6	1	3	16	3-8
2022	.241	10-9	29	6	7	1	0	1	10	1-1
TOTAL	228	131-55	311	78	71	13	2	7	52	32-41

SEASON HIGHS

AB: 4, two times R: 3. vs. UAB (3/2) H: 2. two times 2B: 1, vs. Tennessee Tech (3/9) HR: 1, vs. Rhode Island (3/6) RBI: 4 vs. Rhode Island (3/6)

CAREER HIGHS 5, three times

3. vs. UAB (3/2/22) 3. at Auburn (2/20/21) 2, at EKU (2/27/21 - G2) 1, seven times 4, vs. Rhode Island (3/6/22)

PITCHER PROFILES

46 • CHASE ALLSUP

6-1 • 220 • FR • Dothan, Ala. • Dothan

- Pitched 2.0 scoreless and struck out three vs. TTU (3/9)
- Struck out the side in his AU debut vs. K-State (2/20)

CAREER STATISTICS

YEAR ERA W-L G/S ΙP н R FR BB RΔΔ 2022 0.00 0-0 4/0 5.0 2 0 0 4 10 .118

CAREER HIGHS IP: 2.0, vs. Tennessee Tech (3/9) H: 2, vs. Tennessee Tech (3/9) 2.0. vs. Tennessee Tech (3/9/22) 2, vs. Tennessee Tech (3/9/22)

FR: --

K: 3, two times 3, two times BB: 2, vs. Yale (2/25) 2, vs. Yale (2/25/22) PC: 39. vs. Tennessee Tech (3/9) 39. vs. Tennessee Tech (3/9/22)

41 • J. ARMSTRONG

RHP

5-11 • 200 • FR • Marietta, Ga. • Harrison

· Leads the team with six appearances

CAREER STATISTICS

ΙF

YEAR	ERA	W-L	G/S	IΡ	н	R	ER	BB	K	BAA	
2022	0.00	0-0	6/0	4.0	3	0	0	1	7	.231	
SEASO	N HIG	HS							CAI	REER H	IC

CAREER HIGHS
1.0, vs. OU (2/18/22)
1, three times

2, two times BB: 1, vs. Texas Tech (2/19) 1. vs. Texas Tech (2/19/22) PC: 16. vs. Alabama State (3/1) 16. vs. Alabama State (3/1/22)

52 • J. ARMSTRONG

6-2 • 184 • SR • McDonough, Ga. • Chatt Valley

- Pitched 5.1 scoreless and struck out a career high 11 in his first career AU start vs. Yale (2/25) 2021 NJCAA Second Team All-America and Alabama
- Community College Conference Pitcher of the Year
- Ranked second in NJCAA in ERA in 2021

CAREER STATISTICS

YEAR	ERA	W-L G/S	ΙP	Н	R	ER	ВВ	К	BAA
2019*	3.19	8-4 17/13	79.0	70	38	28	29	77	.222
2020*	2.57	2-2 6/6	35.0	34	15	10	4	41	.245
2021*	1.65	11-0 13/13	71.0	48	23	13	15	79	.179
2022	1.46	1-0 3/2	12.1	9	2	2	4	19	.200
TOTAL	2.42	22-6 39/34	197.1	161	78	53	52	216	

SEASON HIGHS CAREER HIGHS

IP: 5.1, vs. Yale (2/25)	8.0, at Coastal Ala-Monroeville (5/8/21)
H: 4, two times	11, at Coastal Ala-Bay Minette (3/30/19)
R: 2, vs. Rhode Island (3/4)	6, three times
ER: 2, vs. Rhode Island (2/4)	5, vs. Gordon State (2/2/19)
K: 11, vs. Yale (2/25)	11, vs. Yale (2/25/22)
BB: 2, two times	4, two times
PC : 73, vs. Yale (2/25)	73, vs. Yale (2/25/22)

18 • MASON BARNETT RHP

6-0 • 218 • JR • Cartersville, Ga. • Cartersville

- Earned the win vs. UAB, allowing one run on two hits
- with no walks and eight strikeouts in 5.0 IP (3/2) Rated by D1 Baseball as the No. 89 starting pitcher and
- No. 23 SEC prospect for the 2022 MLB Draft
- Rated by Perfect Game as the No. 48 junior

CAREER STATISTICS

CARLER STATISTICS											
YEAR	ERA	W-L	G/S	ΙP	Н	R	ER	BB	К	BAA	
2020	3.52	0-0	6/0	7.2	5	4	3	3	16	.192	
2021	5.40	2-4	16/6	40.0	39	28	24	21	43	.265	
2022	2.13	1-0	5/2	12.2	9	4	3	4	13	.200	
TOTAL	4.48	3-4	27/8	60.1	53	36	30	28	72	.243	

SEASON HIGHS	CAREER HIGHS
IP: 5.0, vs. UAB (3/2)	7.0, vs. Little Rock (3/13/21)
H: 6, vs. Tennessee Tech (3/9)	6, two times
R: 3, vs. Tennessee Tech (3/9)	6, at Ole Miss (3/20/21)
ER: 2, vs. Tennessee Tech (3/9)	5, vs. Kentucky (3/27/21)
K: 8, vs. UAB (3/2)	9, vs. Little Rock (3/13/21)
BB: 2, vs. Tennessee Tech (3/9)	5, at Arkansas (4/3/21)
DC: 88 vs Tennessee Tech (3/9)	91 vs. Little Dock (3/13/21)

34 • BEN BOSSE

6-1 • 194 • FR • Brenham, Texas • Brenham

- Struck out the side in his AU debut vs. Yale (2/25)
- Hasn't allowed a hit in his first four appearances

CAREER STATISTICS **YEAR ERA W-L G/S IP H R ER**2022 3.00 0-0 4/0 3.0 0 1 1 BB BAA 4 .000 2 CAREER HIGHS

IP: 1.0, three times 1.0, three times H: --R: 1, vs. Yale (2/26) 1, vs. Yale (2/26/22) ER: 1, vs. Yale (2/26) K: 3, vs. Yale (2/25) 1, vs. Yale (2/26/22) 3. vs. Yale (2/25/22) BB: 1, two times 1, two times PC: 18, vs. Yale (2/25) 18, vs. Yale (2/25/22)

21 • TRACE BRIGHT

RHP

6-4 • 199 • JR • Montgomery, Ala. • Trinity

- Hasn't allowed an earned run in three starts and 17.0 IP Matched a career best with 6.0 IP in his last two starts vs. Yale (2/26) and URI (3/5)
- Held a no-hitter thru 5.1 and struck out a career best eight last Saturday

CADEED STATISTICS

CARL	<u>.n .in</u>	11311								
YEAR	ERA	W-L	G/S	ΙP	Н	R	ER	BB	K	BAA
2020	8.38	1-1	3/3	9.2	10	9	9	7	12	.278
2021	6.98	4-4	19/11	49.0	53	42	38	18	43	.276
2022	0.00	2-0	3/3	17.0	6	1	0	5	19	.109
TOTAL	5.59	7-5	25/17	75.2	69	52	47	30	74	.244

SEASON HIGHS	CAREER HIGHS
IP: 6.0, two times	6.0, three times
H: 3, vs. Yale (2/26)	6, vs. Texas A&M (5/16/21)
R: 1, vs. Kansas State (2/20)	7, at Ole Miss (3/21/21)
ER:	7, at Ole Miss (3/21/21)
K: 8, vs. Rhode Island (3/5)	8, vs. Rhode Island (3/5/22)
BB: 3, vs. Yale (2/26)	3, three times
PC: 83 vs. Vale (2/26)	86 vs Texas A&M (2/28/21)

40 • B. BURKHALTER RHP

6-0 • 204 • JR • Dothan, Ala. • Northview

- Earned either a save or a win in four of his first five app Matched a career best with 4 K in 1.1 scoreless vs. TTU,
- striking out the Golden Eagles 1-4 hitters in order Named to the NCBWA Stopper of the Year watch list
- Rated by D1 Baseball as the No. 23 relief pitcher

CAREER STATISTICS											
YEAR	ERA	W-L	G/S	IP	Н	R	ER	BB	K	BAA	
2020	2.08	0-0	4/0	4.1	6	1	1	3	3	.462	
2021	1.71	1-0	17/0	21.0	14	5	4	16	30	.182	
2022	1.04	2-0	5/0	8.2	3	1	1	0	13	.103	
TOTAL	1 5 9	3-0	26/0	3/I U	23	7	6	19	16	192	

.193 SEASON HIGHS **CAREER HIGHS** 2.1, two times IP: 2.0. three times H: 2, vs. Alabama State (3/1) 3, two times R: 1, vs. Alabama State (3/1) 2, at Lipscomb (3/16/21) ER: 1. vs. Alabama State (3/1) 1. five times 4, five times K: 4, two times 2, four times PC: 26. vs. Rhode Island (3/4) 48. vs. North Alabama (5/18/21)

23 • **P. CARLSON**

6-1 • 170 • FR • Mobile, Ala. • Faith Academy

• Earned his first career win and struck out four in 3.0 innings or relief vs. URI (3/6)

CAREER STATISTICS											
YEAR	ERA	W-L	G/S	IP	Н	R	ER	BB	K	BAA	
2022	3 60	1-0	3/0	5.0	4	2	2	1	6	211	

SEASON HIGHS CAREER HIGHS IP: 3.0, vs. Rhode Island (3/6) 3.0, vs. Rhode Island (3/6/22) H: 2. two times 2. two times R: 1, two times 1, two times ER: 1, two times 1, two times K: 4. vs. Rhode Island (3/6) 4. vs. Rhode Island (3/6/22) BB: 1, vs. Rhode Island (3/6) 1, vs. Rhode Island (3/6/22) PC: 40, vs. Rhode Island (3/6) 40, vs. Rhode Island (3/6/22)







54 • K. COPELAND

LHP

6-2 • 178 • SO • Mobile, Ala. • Pensacola State

- Made his first Auburn start vs. Alabama State (3/1)
- 2021 NICAA Third Team All-America and Florida Panhandle Conference Pitcher of the Year
- Ranked fourth in NJCAA in ERA in 2021

CAREER STATISTICS

YEAR	ERA	W-L	G/S	IP	н	R	ER	BB	K	BAA
2021*	1.74	7-1	12/8	57.0	43	14	11	16	81	.211
2022	0.00	0-0	1/1	2.1	5	1	0	2	1	.455
TOTAL	1.67	7-1	13/9	59.1	48	15	11	18	82	

SEASON HIGHS

IP: 2.1. vs. Alabama State (3/1) H: 5, vs. Alabama State (3/1) R: 1, vs. Alabama State (3/1) ER: --

K: 1, vs. Alabama State (3/1) BB: 2, vs. Alabama State (3/1) PC: 52, vs. Alabama State (3/1)

CAREER HIGHS

7.0. two times 11, at Chipola (3/20/21) 4, two times 4, vs. Miami-Dade (5/6/21) 12, at NW FL State (4/30/21) 2. seven times 52. vs. Alabama State (3/1/22)

57 • TYLER DRABICK

RHP

6-2 • 193 • GR • Canton, Ohio • Lipscomb

- Earned the win and matched a career best with five strikeouts in his Auburn debut vs. Alabama State (3/1)
- Rated by Baseball America as the No. 94 impact transfer

CAREER STATISTICS

YEAR	ERA	W-L	G/S	ΙP	Н	R	ER	BB	K	BAA	
2018*	3.52	0-0	11/1	15.1	12	7	6	6	14	.203	
2019*	3.73	1-0	14/0	31.1	20	20	13	15	29	.163	
2020*	11.57	0-1	5/0	4.2	10	6	6	2	3	.435	
2021*	2.81	1-0	23/0	32.0	20	11	10	13	46	.180	
2022	3.38	1-0	2/0	2.2	1	1	1	3	6	.111	
TOTAL	3.77	3-1	55/1	86.0	63	45	36	39	98		

SEASON HIGHS

IP: 2.1. vs. Alabama State (3/1) H: 1, vs. Alabama State (3/1) R: 1, vs. Alabama State (3/1) ER: 1, vs. Alabama State (3/1) K: 5, vs. Alabama State (3/1) BB: 2. vs. Alabama State (3/1) PC: 46. vs. Alabama State (3/1)

CAREER HIGHS

3.2. vs. Toledo (5/3/19) 5, two times 5. at Northern Illinois (4/19/19) 5, at Northern Illinois (4/19/19) 5, four times 2, eight times 46, vs. Alabama State (3/1/22)

14 • BROOKS FULLER LHP

6-3 • 210 • SR • Auburn, Ala. • Auburn

CAPEED STATISTICS

YEAR	ERA	W-L	G/S	ΙP	Н	R	ER	BB	K	BAA
2019	4.50	2-2	20/8	44.0	39	30	22	35	36	.239
2020	2.25	1-1	3/2	8.0	11	3	2	1	7	.333
2021	8.50	0-0	16/0	18.0	24	18	17	17	20	.316
2022	27.00	0-0	2/0	1.1	4	4	4	3	2	.500
TOTAL	5.68	3-3	41/10	71.1	78	55	45	56	65	.279

SEASON HIGHS

IP: 1.0, vs. Troy (2/23) H: 3, vs. Alabama State (3/1) R: 4, vs. Alabama State (3/1) ER: 4. vs. Alabama State (3/1) K: 2, vs. Troy (2/23) BB: 2, vs. Alabama State (3/1) PC: 27. vs. Alabama State (3/1)

CAREER HIGHS

6.0. at Texas A&M (4/13/19) 5, three times 5, vs. Baylor (2/27/21) 5. vs. Baylor (2/27/21) 6, vs. Ole Miss (4/20/19) 4, at South Carolina (3/30/19) 93. at Texas A&M (4/13/19)

45 • J. GONZALEZ

RHP

6-4 • 230 • SO • Humacao, PR • Leadership CA

- Turned in his second scoreless start and logged a career best 6.2 innings vs. URI (3/5)
- Struck out a career best eight in his outing Rated by Baseball America as the No. 41 college
- prospect for the 2023 MLB Draft

CADEED STATISTICS

YEAR	ERA	W-L	G/S	ΙP	Н	R	ER	BB	K	BAA
2021	6.17	2-3	21/5	42.1	51	30	29	10	30	.293
2022	1.84	2-0	3/3	14.2	15	3	3	4	15	.283
TOTAL	E OE	4 2	24/0	E7 0	CC	22	22	1/	45	201

SEASON HIGHS IP: 6.2, vs. Rhode Island (3/5) H: 7. vs. Yale (2/26) R: 3, vs. Yale (2/26) ER: 2, vs. Yale (2/26) K: 8. vs. Rhode Island (3/5) BB: 3, vs. Texas Tech (2/19) PC: 89, vs. Rhode Island (3/5)

CAREER HIGHS 6.2, vs. Rhode Island (3/5/22) 8. vs. Kentucky (3/27/21) 9, vs. Miss. State (4/11/21) 9, vs. Miss. State (4/11/21) 8. vs. Rhode Island (3/5/22) 5, at Arkansas (4/3/21) 89, vs. Rhode Island (3/5/22)

9 • CADE GRANZOW

RHP

6-3 • 220 • FR • Franklin, Tenn. • Brentwood Hasn't allowed a run in his first four appearances

CAREER STATISTICS IP H R ER BB YEAR ERA W-L G/S 4 .250

2022 0.00 0-0 4/0 3.2 3 0 0 1 SEASON HIGHS **CAREER HIGHS** IP: 1.0. three times

H: 1, three times ER: -K: 2, vs. Rhode Island (3/5)

BB: 1. vs. Yale (2/26) PC: 18, vs. Yale (2/26) 1.0. two times 1, three times

LHP

2, vs. Rhode Island (3/5/22) 1. vs. Yale (2/26/22) 18, vs. Yale (2/26/22)

16 • CAM HILL

6-5 • 214 • SO • Madison, Ala. • Bob Jones

CAREER STATISTICS

YEAR ERA W-L G/S IP H R FR RΔΔ 2021 19.29 2-0 10/0 7.0 14 16 15 11 8 .438 2022 0.00 0-0 1/0 1.0 0 0 .000 TOTAL 16.88 2-0 11/0 8.0 14 16 15 11 9 400

SEASON HIGHS IP: 1.0, vs. Rhode Island (3/5)

1.0, six times H: --4, vs. Boston College (3/7/21) 5. vs. Boston College (3/7/21) R: --5, vs. Boston College (3/7/21) K: 1, vs. Rhode Island (3/5) 2. two times 3, two times PC: 11, vs. Rhode Island (3/5) 35, vs. North Alabama (5/18/21)

28 • NATE LARUE

RHP

CAREER HIGHS

6-3 • 217 • JR • Mobile, Ala. • McGill-Toolen

- Pitched a career best 2.0 scoreless vs. Alabama State
 - Hasn't allowed a run in his first three appearacnes

CAREER STATISTICS

YEAR	EKA	VV-L	u/ 5	IP	н	к	EK	ВВ	ĸ	BAA	
2021	9.00	0-0	1/0	1.0	2	1	1	0	1	.500	
2022	0.00	0-0	3/0	3.2	4	0	0	2	4	.286	
TOTAL	1.93	0-0	4/0	4.2	6	1	1	2	5	.333	
SEASO	N HIGI	HS							СА	REER H	ıı

FR HIGHS IP: 2.0, vs. Alabama State (3/1) 2.0, vs. Alabama State (3/1/22) H: 2, vs. Troy (2/23) 1. vs. ISU (4/21/21)

ER: --1, vs. |SU (4/21/21) 2, vs. Alabama State (3/1/22) K: 2, vs. Alabama State (3/1) BB: 2. vs. Alabama State (3/1) 2. vs. Alabama State (3/1/22) PC: 37, vs. Alabama State (3/1) 37, vs. Alabama State (3/1/22)

20 • HAYDEN MULLINS

6-0 • 194 • JR • Gallatin, Tenn. • Hendersonville

• Rated by D1 Baseball as the No. 72 SEC prospect

CAREER STATISTICS

YEAR	ERA	W-L	G/S	IP	н	R	ER	BB	K	BAA
2020	3.68	1-0	5/0	7.1	4	3	3	6	10	.174
2021	2.38	2-0	7/0	11.1	10	4	3	4	19	.222
2022	4.91	1-1	4/1	7.1	5	4	4	5	8	.200
TOTAL	3.46	4-1	16/1	26.0	19	11	10	15	37	.204

SEASON HIGHS

CAREER HIGHS IP: 3.0, vs. Rhode Island (3/6) 4.0, at UAB (3/9/21) H: 2, vs. OU (2/18) 3, vs. Little Rock (3/14/21) R: 3. vs. OU (2/18) 3. two times ER: 3, vs. OU (2/18) 3, two times K: 5, vs. Rhode Island (3/6) 8, at UAB (3/9/21) 3. vs. Wofford (3/11/20) BB: 2. two times PC: 64, vs. Rhode Island (3/6) 64, vs. Rhode Island (3/6/22)

47 • TOMMY SHEEHAN LHP

6-0 • 209 • GR • Brielle, N.J. • Notre Dame

- Made his fourth straight Opening Day start vs. OU
- Pitched 3.0 scoreless innings in his 2nd start vs. Troy Earned the 3.0-inning save in his first career relief appearances against URI (3/6)
- Rated by D1 Baseball as the No. 34 impact transfer

CAREER STATISTICS

YEAR	ERA	W-L	G/5	IΡ	н	R	ER	BB	K	BAA	
2018*	5.74	2-4	14/14	62.2	62	43	40	41	27	.264	
2019*	4.58	5-6	15/15	92.1	100	62	47	23	62	.268	
2020*	2.70	3-0	4/4	23.1	18	7	7	5	22	.202	
2021*	6.75	0-1	2/2	8.0	10	6	6	5	10	.303	
2022	1.29	0-0	3/2	7.0	2	1	1	5	7	.087	
TOTAL	4.70	10-11	38/37	193.1	192	119	101	79	128		

SEASON HIGHS

CAREER HIGHS IP: 3.0, two times 9.0. two times 13, vs. North Carolina (4/13/19) H: 1. two times R: 1, vs. Troy (2/23) 11, vs. North Carolina (4/13/19) ER: 1, vs. Troy (2/23) 8, vs. North Carolina (4/13/19) K: 5. vs. Rhode Island (3/6) 9 at LIAB (2/14/20) 6, vs. Purdue (2/24/18) BB: 3, vs. Troy (2/23)

112, vs. North Carolina (4/13/19)

LHP

29 • CARSON SKIPPER

6-2 • 211 • SR • Trussville, Ala. • Hewitt-Trussville

- Turned in 4.0 scoreless and earned the win in the series opener against URI (3/4)
- Hasn't allowed a run in his first three appearances
- Named to the NCBWA Stopper of the Year watch list for the second straight season

CARFER STATISTICS

PC: 47, vs. Rhode Island (3/6)

YEAR	ERA	W-L	G/S	ΙP	Н	R	ER	ВВ	K	BAA
2019	7.46	3-3	17/8	35.0	45	33	29	23	38	.306
2020	1.00	0-0	7/0	9.0	5	1	1	3	12	.167
2021	4.25	2-2	19/0	29.2	29	16	14	9	37	.248
2022	0.00	1-0	3/0	8.0	4	0	0	3	9	.143
TOTAL	4.85	6-5	46/8	81.2	83	50	44	38	96	.258

SEASON HIGHS	CAREER HIGHS
IP: 4.0, vs. Rhode Island (3/4)	4.2, vs. UTSA (3/9/19)
H: 3, vs. Rhode Island (3/4)	5, four times
R:	5, two times
ER:	5, vs. Arkansas (4/5/19
K: 4, four times	8, vs. AAMU (2/19/19
BB: 2, vs. Yale (2/26)	4, at Georgia Tech (4/16/19
PC: 60, vs. Rhode Island (3/4)	78, vs. Arkansas (4/5/19)

32 • CARSON SWILLING RHP

5-11 • 196 • SO • Smiths Station, Ala. • Smiths

CAREER STATISTICS

YEAR	ERA	W-L	G/S	ΙP	н	R	ER	BB	K	BAA
2021	3.34	1-2	21/0	29.2	28	15	11	14	33	.248
2022	3.00	0-1	3/0	3.0	0	1	1	3	3	.000
TOTAL	3.31	1-3	24/0	32.2	28	16	12	17	36	.231

SEASON HIGHS

SEASUN HIGHS	LAREER HIGHS
P: 1.0, three times	3.2, at Lipscomb (3/16/21)
H:	5, at Georgia (5/1/21)
R: 1, vs. Yale (2/26)	3, three times
ER: 1, vs. Yale (2/26)	3, two times
K: 1, three times	5, at Georgia (5/1/21)
BB: 2, vs. Yale (2/26)	3, two times
PC: 24, vs. Yale (2/26)	67, at Georgia (5/1/21)

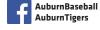
LHP 22 • GARRETT WADE

6-3 • 199 • R-JR • Hartselle, Ala. • Hartselle · Made his first appearance since March 2020 vs. TTU

CHILL		7113								
YEAR	ERA	W-L	G/S	ΙP	Н	R	ER	BB	K	BAA
2019	4.86	3-0	15/7	33.1	33	23	18	27	41	.260
2020	0.00	0-0	4/0	4.0	1	0	0	4	5	.100
2022	10.80	0-0	3/0	1.2	0	2	2	3	3	.000
TOTAL	4.62	3-0	22/7	39.0	34	25	20	34	49	239

SEASON HIGHS

SEASON HIGHS	CAREER HIGHS
IP: 1.0, vs. UAB (3/2)	5.0, two times
H:	6, vs. JSU (4/9/19)
R: 1, two times	5, vs. JSU (4/9/19)
ER: 1, two times	5, vs. JSU (4/9/19)
K: 1, three times	8, two times
BB: 2, vs. Texas Tech (2/19)	5, vs. Alabama (3/26/19)
PC: 15, vs. Texas Tech (2/19)	91, at South Alabama (3/12/19)





PI	TCHING CAREER	S										
2022	CHASE ALLSUP	'S CA	REE	R A	PPE	AR	ANG	ES				
Date 2/20	FRESHMAN YEAR Opp (Res.) vs. Kansas State (W, 12-1)	DEC	QS	1.0	H 0	R 0	ER 0	BB 0	<u>50</u>	HR 0	ERA 0.00	<u>NP</u> 14
2/25	YALE (W, 9-0)	-	-	1.0	0	0	0	2	2	0	0.00	25
3/2 3/9	UAB (W, 16-1) vs. Tennessee Tech (W, 4-3)	-	-	1.0	0 2	0	0	1 1	2	0	0.00 0.00	20 39
	JOHN ARMSTRON	1G'S (CAR	EER	API	PEA	RA	NCE:	5			
<u>2022 -</u> Date	FRESHMAN YEAR Opp (Res.)			ΙP						HR	ERA	NP
2/18	vs. Oklahoma (L, 0-3)	-	-	1.0	0	0	0	0	1	0	0.00	8
2/19 2/25	vs. #12 Texas Tech (W, 2-1) YALE (W, 9-0)	-	-	0.2	0	0	0	1 0	0 2	0	0.00	13 9
2/26 3/1	YALE-G2 (L, 4-5 [10]) ALABAMA STATE (W, 13-7)	-	-	0.2	1	0	0	0	1 2	0	0.00	12 16
3/9	vs. Tennessee Tech (W, 4-3)	-	-	0.1	1	0	0	0	1	0	0.00	5
*-Star	JORDAN ARMSTRO	NG'S	S CA	REE	R AI	PPE	AR	ANC	ES			
2019 -	FRESHMAN YEAR AT CHATTAHO					_				ш	ED 4	ND
<u>Date</u> 2/2	Opp (Res.) *vs. Gordon State (L, 2-6)	L	<u>-</u>	1P 4.0	<u>н</u> 3	R 6	<u> 5</u>	4	2	HR 1	11.25	<u>NP</u>
2/9 2/15	*at Pensacola State (W, 9-3) ABRAHAM BALDWIN (W, 11-7)	W	-	5.2 2.0	7	3	2	1	9	0	6.52 6.94	
2/22	at Tallahassee (W, 6-4)	W	-	4.1	5	1	1	2	4	0	5.63	
3/5 3/5	GORDON STATE (L, 2-12) *at Wallace-Selma (W, 7-4)	W	X	1.0 7.0	1 4	3	3	0 2	2 5	0	5.29 4.88	
3/16 3/23	*ENTERPRISE STATE (W, 10-2) at Lawson State (L, 1-6)	W	-	5.0	2	1	0 1	1 0	6 2	0	4.03 3.94	
3/30	*at Coastal Alabama-BM (W, 9-8		-	5.0	11	3	1	2	2	0	3.65	
4/7 4/12	*at Coastal Alabama-BR (L, 2-3) *at Coastal Alabama-MO (L, 1-2)	L	X	6.1 6.0	8 2	3	3 1	2	9 7	2 0	3.74 3.47	
4/20 4/27	*BISHOP STATE (W, 3-2) *WALLACE-DOTHAN (W, 4-0)	W	X	6.0 7.0	2	2	2	2	7 3	0	3.42 3.03	
5/4	*LURLEEN B. WALLACE (W, 12-2)	W	-	3.0	2	0	0	3	3	0	2.89	
5/10 5/15	*at Wallace State (W, 7-2) *vs. Lurleen B. Wallace (W, 9-8)	W	X -	6.0 3.0	5 4	2	2 3	2 1	7 5	0 1	2.90 3.15	
5/27	*vs. Central Arizona (L, 2-10)	L	-	4.2	7	6	2	1	2	0	3.19	
2020 - Date	- SOPHOMORE YEAR AT CHATTAH Opp (Res.)				EY H	п	ER	DD	SO	ШΠ	ERA	NP
2/1	*at LaGrange (W, 11-5)	DEC -	-	4.0	8	3	2	0	6	0	4.50	
2/8 2/15	*vs. St. Johns River State (L, 1-2) *SNEAD STATE (L, 1-4)	L L	-	5.0 6.0	6 7	2 4	2 4	1 0	8 9	0 1	4.00 4.80	
2/22 2/29	*at Tallahassee (W, 7-1) *at Gordon State (L, 5-6)	W	X	7.0 6.0	4 6	1 5	0 2	0	9	0	3.27 3.21	
3/8	*COASTAL ALABAMA-BM (W, 1-0)		Χ	7.0	3	0	0	0	6	0	2.57	
	JUNIOR YEAR AT CHATTAHOOCH					_						
<u>Date</u> 2/2	Opp (Res.) *GORDON STATE (W, 7-2)	DEC -	<u>QS</u>	1.0	<u>H</u> 0	<u>R</u>	ER 0	<u>BB</u>	2	HR 0	0.00	<u>NP</u>
2/4 2/19	*CALHOUN (W, 10-0) *vs. John A. Logan (W, 8-2)	W	-	4.0 5.0	1	0	0 1	1 0	4 7	0	0.00 0.90	
2/25	*at Snead State (W, 13-5)	W	-	4.0	4	4	4	4	6	1	3.21	
3/6 3/13	*at Coastal Alabama-Mo (W, 1-0) *at Wallace-Selma (W, 14-1)) W W	X -	7.0 5.0	3	0	0	1 2	6 4	0	2.14 1.73	
3/20	*COASTAL ALABAMA-BR (W, 4-1) *at Coastal Alabama-BM (L, 3-4)		X	7.0 5.0	5 6	1 3	1 2	1 3	10 3	0	1.64 1.89	
3/27 4/3	*ENTERPRISE STATE (W, 5-0)	W	Χ	7.0	4	0	0	0	8	0	1.60	
4/11 4/18	*LURLEEN B. WALLACE (W, 4-3) *vs. Bishop State (W, 10-0)	W	X -	6.0 5.0	4	3	2	0	8 5	0	1.76 1.61	
4/29 5/8	*WALLACE-DOTHAN (W, 8-3) *at Coastal Alabama-Mo (W, 14-6)	W	X	7.0 8.0	4	3	1	1	7 9	0	1.57 1.65	
		**		0.0	10	Ü	_		,	Ü	1.05	
Date	Opp (Res.)	DEC	QS		Н		ER			HR	ERA	NP
2/18 2/25	vs. Oklahoma (L, 0-3) *YALE (W, 9-0)	W	-	4.0 5.1	1 4	0	0	2 0	5 11	0	0.00	64 73
3/4	*RHODE ISLAND (W, 7-2)	-	-	3.0	4	2	2	2	3	1	1.46	70
*-Star	MASON BARNET ter	T'S C	ARE	ER /	۱PP	EA	RAN	ICES	<u>i</u>			
	- FRESHMAN YEAR Opp (Res.)	DEC	ns	ID	Н	D	ER	BB	SO	ΗД	ERA	NP
2/15	ILLINOIS-CHICAGO (W, 7-3)	-	-	1.0	4	3	3	1	2	0	27.00	32
2/19 2/25	OAKLAND (W, 17-1) ALABAMA A&M (W, 10-0)	-	-	1.0 1.0	0	0	0	0 1	2	0	13.50 9.00	10 17
3/1 3/8	WRIGHT STATE (W, 6-0) CHICAGO STATE (W, 9-0)	-	-	1.0 1.0	0 1	0	0	1 0	2	0	6.75 5.40	21 19
3/10	GEORGIA TECH (L, 2-6)	-	-	2.2	0	1	0	0	5	Ō	3.52	35
	SOPHOMORE YEAR	DEC	חר	ΙD	U	D	ER	pп	50	μn	ED 4	VID
<u>Date</u> 2/21	Opp (Res.) *PRESBYTERIAN (W, 2-1 [10])	-	QS -	4.0	3	0	0	2	<u>50</u>	0	0.00	<u>NP</u> 65
2/26 3/6	vs. #25 Oklahoma (L, 3-4 [10]) *#18 BOSTON COLLEGE (W, 16-1)	-) W	-	1.1 5.1	2	1	1 0	3 2	1 3	0	1.69 0.84	42 75
3/13 3/20	*LITTLE ROCK (W, 6-0) *at #4 Ole Miss (L, 5-6)	W		7.0	2	0	0	1	9	0	0.51	91 72
3/27	*KENTUCKY (L, 6-7)	-	-	5.1	6	5	5	0	8	2	3.46	84
4/1 4/3	at #1 Arkansas (W, 2-1) at #1 Arkanass (L, 5-6 [10])	S -	-	1.0 1.2	0 2	0 1	0 1	1 5	0	0	3.33 3.45	15 45
	_											

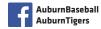
					@ <i>I</i>	711	RII	PNI	RΔG	SEBA	ΔΙΙ	A
4/11 4/17 4/21 4/25 4/29 5/6 5/15 5/22	#4 MISSISSIPPI STATE (L, 10-19) at Alabama (L, 9-10) **JAX STATE (W, 8-7 [10]) #10 FLORIDA (L, 4-6) at #20 Georgia (L, 0-4) LSU (L, 3-8) TEXAS AGM (L, 9-11) at Missouri (L, 6-7)	_ L _ _ _ _ L		2.0 1.1 1.0 3.0 1.0 1.0 2.0 0.0	4 4 0 2 2 2 1 2	2 2 0 1 2 1 3	2 2 0 0 2 1 3	0 2 0 0 1 0 1	1 1 1 4 2 2 3 0	0 0 0 0 1 0	3.82 4.22 4.09 3.75 4.14 4.26 4.72 5.40	33 34 14 42 24 18 36 14
	- JUNIOR YEAR Opp (Res.) vs. Kansas State (W, 12-1) TROY (W, 13-1) YALE-G1 (W, 4-3) *UAB (W, 16-1) *vs. Tennessee Tech (W, 4-3)	DEC - - - W	QS - - - -	1.0 1.0 1.0 5.0 4.2	H 0 0 1 2 6	R 0 0 1 3	ER 0 0 0 1 2	BB 1 0 1 0 2	50 0 0 0 8 5	HR 0 0 0 0	ERA 0.00 0.00 0.00 1.12 2.13	NP 13 6 20 66 88
2022 -	BEN BOSSE'S - FRESHMAN YEAR	CAR	EER	APP	EA	RA	NCE	<u>S</u>				
Date 2/25 2/26 3/2 3/5		DEC - - - -	QS - - - -	1.0 0.0 1.0 1.0	0 0 0 0	0 1 0 0	0 1 0 0	0 1 1 0	3 0 0 1	HR 0 0 0 0	0.00 9.00 4.50 3.00	NP 18 5 9
	TRACE BRIGHT	'S CA	REE	R A	PPE	AR	ANG	ES				
*-Star 2020 - Date 2/19 2/26 3/11	rer - FRESHMAN YEAR - Opp (Res.) *OAKLAND (W, 17-1) *ALABAMA A&M (W, 12-6) *WOFFORD (L, 3-4)	DEC W - L	QS - - -	IP 3.0 4.2 2.0	H 2 3 5	R 1 4 4	ER 1 4 4	BB 1 3 3	50 6 6 0	HR 1 0 0	ERA 3.00 5.87 8.38	NP 59 80 50
2021 - Date 2/19 2/23 3/7 3/14 3/21 4/2 4/3 4/17 4/20 4/23 5/1 5/7 5/12 5/16 5/22	SOPHOMORE YEAR Opp (Res.) PRESBYTERIAN (W, 14-3) *ALABAMA A&M (W, 18-2 [7]) *vs. Texas A&M (W, 6-1) *#18 BOSTON COLLEGE (L, 9-11 [10] *LITTLE ROCK (L, 6-12) *at #4 Ole Miss (L, 11-19) KENTUCKY (L, 6-8 [10]) at #1 Arkansas (L, 5-6) at #1 Arkansas (L, 5-6 [10]) #4 MISSISSIPPI STATE (L, 2-7) *at #20 Georgia Tech (W, 7-3) at Alabama (L, 9-10) *SAMFORD (W, 6-4) #10 FLORIDA (L, 2-4) *at #20 Georgia (W, 9-7) *LSU (L, 6-9) at Samford (L, 1-6) *TEXAS A&M (W, 5-4) *at Missouri (L, 6-7)	DEC W W W I) - L L - - L W - - L W - 	-	IP 1.0 4.0 6.0 5.0 4.1 1.1 3.0 0.2 3.1 4.0 1.2 1.0 1.1 0.2 4.0 3.1	H 2 2 3 3 5 4 5 3 2 1 1 2 2 1 6 5	R 0 2 0 1 6 7 4 3 1 1 2 2 2 2 2 2 2 3 0	ER 0 1 0 1 6 7 4 3 1 1 2 2 2 2 1 2 1 0	BB 0 0 2 1 0 3 2 0 1 1 1 1 1 1 2 2 0 0 1 1 0 1 1 1 1 1 1 1 1 1 1 1 1 1	50 2 7 1 3 5 2 2 2 0 3 1 3 2 2 2 2 0 0 1 3 2 2 2 2 2	HR 0 0 0 0 2 0 2 0 0 1 1 1 0 0 0 1 1 1 0 0 0 0	ERA 0.00 1.80 0.82 1.12 3.54 6.23 6.23 7.71 7.86 7.28 6.95 7.71 7.65 7.73 7.65 7.74 6.98	NP 28 55 86 69 74 53 58 24 11 38 39 32 42 20 22 74 40
2022 - Date 2/20 2/26 3/5	· JUNIOR YEAR Opp (Res.) *vs. Kansas State (W, 12-1) *YALE-G2 (L, 4-5 [10]) * RHODE ISLAND-G2 (W, 12-0)	DEC W - W	- X	5.0	H 2 3 1	1 0	0 0 0	BB 2 3 0	50 5 6 8	HR 0 0 0	0.00 0.00 0.00	NP 75 83 78
2020.	BLAKE BURKHALT	ER'S	CAI	REEF	R AF	PE	AR/	ANCI	S			
Date 2/15 2/23 2/26 3/8	- FRESHMAN YEAR Opp (Res.) ILLINOIS-CHICAGO (W, 7-3) UCF (L, 2-12) ALABAMA A&M (W, 12-6) CHICAGO STATE (W, 9-0)	DEC - - - -	QS - - - -	1.0 1.0 1.1 1.1	H 1 3 1	R 0 1 0	0 1 0 0	1 1 1 0	50 1 0 2 0	HR 0 0 0 0	ERA 0.00 4.50 2.70 2.08	NP 14 20 23 8
2021 - Date 2/20 2/24 2/28 3/7 3/13 3/16 3/20 4/2 4/11 5/1 5/1 5/7 5/12 5/15 5/18 5/22	SOPHOMORE YEAR Opp (Res.) PRESBYTERIAN (W, 6-1) ALABAMA A&M (W, 33-0) vs. Texas A&M (W, 6-1) #18 BOSTON COLLEGE (L,9-11 [10]) LITTLE ROCK (W, 6-0) at Lipscomb (W, 9-7) at #4 Ole Miss (L, 5-6) KENTUCKY (L, 6-7) at #1 Arkansas (L, 5-6) #4 MISSISSIPPI STATE (L, 10-19) JAX STATE (W, 8-7 [10]) at #20 Georgia (W, 9-7) LSU (L, 6-9) at Samford () TEXAS A&M (L, 9-11) NORTH ALABAMA (W, 14-6) at Missouri (L, 6-7)	-	OS	1.0 1.0 1.0 2.1 2.0 0.2 1.0 0.2 0.1 2.0 1.0 0.2 1.0 0.2 1.0	H 2 0 0 0 2 2 0 1 0 0 1 1 0 0 1 1 0 0 1	R 0 0 0 0 2 0 1 0 0 1 0 0 0	ER 0 0 0 0 0 1 0 0 1 0 0 0 0 0 0 0 0 0 0	BB 1 0 1 1 1 1 2 2 1 1 1 2 0 0 1 1 0 0 2 0 1 0 0	50 1 2 0 3 4 2 0 3 0 1 1 2 1 1 1 1 4 4	HR 0 0 0 0 0 0 1 0 0 0 0 0 0 0 0 0 0 0 0	ERA 0.00 0.00 0.00 0.00 1.12 1.00 1.69 1.59 1.54 1.98 1.84 1.76 2.20 2.12 1.86	NP 25 19 11 35 34 25 18 22 19 14 31 21 8 27 8 48 31
	· JUNIOR YEAR Opp (Res.) vs. #12 Texas Tech (W, 2-1) YALE-G1 (W, 4-3) ALABAMA STATE (W, 13-7) RHODE ISLAND (W, 7-2) vs. Tennessee Tech (W, 4-3)	DEC S W - S W	QS - - - - -	2.0 2.0 1.1 2.0	0 0 2	0 0 1 0	ER 0 0 1 0	BB 0 0 0 0	50 1 2 2 4 4		ERA 0.00 0.00 1.69 1.23 1.04	NP 16 21 21 26 19





2022 AUBURN BASEBALL GAME NOTES

2022 AUBURN BASEBALL GAME NUTES	
PARKER CARLSON'S CAREER APPEARANCES 2022 - FRESHMAN YEAR	2/26 vs. #25 0klahoma (L, 3-4 [10]) 1.1 4 1 1 0 0 0 2.70 25 3/9 *at UAB (W, 6-5) 5.0 1 1 1 0 7 0 2.16 60
Date Opp (Res.) DEC QS IP H R ER BB SO HR ERA NP	3/14 LITTLE ROCK (L, 6-12) 0.2 2 1 1 0 0 0 3.00 12
2/23 TROY (W, 13-1) 1.0 0 0 0 0 1 0 0.00 8 2/26 YALE-G2 (L, 4-5 [10]) 1.0 2 1 1 0 1 1 4.50 17	3/16 at Lipscomb (W, 9-7) - 1.1 1 0 0 0 1 0 2.61 17 3/19 at #4 Ole Miss (L, 0-1) L - 1.0 1 1 1 0 0 1 3.18 16
3/6 RHODE ISLAND (W, 14-1) W - 3.0 2 1 1 1 4 1 3.60 40	3/27 *KENTUCKY (L, 4-6) L - 4.0 8 5 5 2 4 0 5.28 71
KONNER COPELAND'S CAREER APPEARANCES	4/3 *at #1 Arkansas (L, 5-6 [10]) 5.0 2 2 2 5 1 0 4.87 86 4/11 *#4 MISSISSIPPI STATE (L, 10-19) L - 0.2 7 9 9 1 9 0 8.57 44
*-Starter	4/17 *at Alabama (L, 9-10) 1.1 4 3 3 0 0 0 9.27 29
2021 - FRESHMAN YEAR AT PENSACOLA STATE Date Opp (Res.) DEC QS IP H R ER BB SO HR ERA NP	4/21 JAX STATE (W, 8-7 [10]) 3.1 3 0 0 0 3 0 8.06 55 4/25 #10 FLORIDA (W, 10-8 [7]) W - 2.2 3 2 2 1 0 0 7.94 43
1/22 vs. Seminole State (L, 6-7) 3.0 2 0 0 1 2 0 0.00	4/30 at #20 Georgia (W, 10-6 [14]) 1.0 2 0 0 0 0 7.67 16
1/30 vs. Coastal Alabama - Br (W, 4-0) S - 1.0 0 0 0 0 0 0 0.00 2/8 LURLEEN B. WALLACE (L, 2-3) 2.0 0 0 0 2 5 0 0.00	5/1 at #20 Georgia (W, 9-7) - 2.2 3 2 2 0 3 1 7.59 29 5/7 LSU (L, 6-9) - 3.1 3 1 1 0 4 0 7.13 51
2/21 at Delgado (L, 1-2) - 4.2 1 0 0 1 8 0 0.00	5/12 at Samford (L, 1-6) 1.0 0 0 0 1 1 0 6.94 12
2/27 *COASTAL ALABAMA - BM (W, 11-0) W X 6.0 2 0 0 2 7 0 0.00 3/6 *DELGADO (W, 2-1) W X 6.0 4 1 1 1 8 1 0.40	5/14 TEXAS A&M (W, 5-4) - 1.0 0 0 0 0 0 6.75 9 5/16 TEXAS A&M (W, 8-5) W - 3.2 3 2 1 0 3 0 6.37 40
3/20 *at Chipola (W, 15-5) W - 3.1 11 4 3 0 6 0 1.38 4/3 *TALLAHASSEE (W. 9-0) W X 7.0 1 0 0 1 8 0 1.09	5/22 at Missouri (L, 6-7) 1.0 2 0 0 0 0 0 6.21 14 5/25 vs. #11 Ole Miss (L, 4-7) 0.1 0 0 0 0 0 0 6.17 3
4/11 *GULF COAST STATE (W, 5-3) W X 6.0 4 3 2 2 9 0 1.38	
4/23 *at Gulf Coast State (W, 10-2) W X 6.0 9 2 1 2 9 0 1.40 4/30 *at NW Florida State (W, 4-0) W X 7.0 3 0 0 2 12 0 1.21	2022 - SOPHOMORE YEAR Date Opp (Res.) DEC OS IP H R ER BB SO HR ERA NP
5/6 *vs. Miami Dade (L, 5-9) L - 5.0 6 4 4 2 7 0 1.74	2/19 *vs. #12 Texas Tech (W, 2-1) W - 5.0 3 0 0 3 5 0 0.00 81
2022 - SOPHOMORE YEAR	2/26 *YALE (W, 4-3) 3.0 7 3 3 0 2 0 3.38 47 3/5 *RHODE ISLAND-G1 (W. 16-0) W X 6.2 5 0 0 1 8 0 1.84 89
Date Opp (Res.) DEC QS IP H R ER BB SO HR ERA NP	
3/1 *ALABAMA STATE (W, 13-7) 2.1 5 1 0 2 1 0 0.00 52	CADE GRANZOW'S CAREER APPEARANCES 2022 - FRESHMAN YEAR
TYLER DRABICK'S CAREER APPEARANCES	Date Opp (Res.) DEC QS IP H R ER BB SO HR ERA NP
2022 - GRADUATE YEAR	2/20 vs. Kansas State (W, 12-1)
Date Opp (Res.) DEC QS IP H R ER BB SO HR ERA NP	3/2 UAB (W, 16-1) 1.0 1 0 0 0 0 0.00 9
3/1 ALABAMA STATE (W, 13-7) W - 2.1 1 1 1 2 5 0 3.86 46 3/5 RHODE ISLAND-G1 (W, 16-0) 0.1 0 0 0 1 1 0 3.38 13	3/5 RHODE ISLAND-G2 (W, 12-0) 1.0 0 0 0 0 2 0 0.00 14
BROOKS FULLER'S CAREER APPEARANCES	CAM HILL'S CAREER APPEARANCES 2021 - FRESHMAN YEAR
*-Starter	Date Opp (Res.) DEC QS IP H R ER BB SO HR ERA NP
2019 - FRESHMAN YEAR Date Opp (Res.) DEC QS IP H R ER BB SO HR ERA NP	2/21 PRESBYTERIAN (W, 2-1 [10])
2/16 GEORGIA SOUTHERN (L, 5-7) 1.0 1 1 1 1 0 1 9.00 21	3/7 #18 BOSTON COLLEGE (L, 9-11 [10]) 0.2 4 5 5 0 0 0 20.25 30
2/20 *ALABAMA A&M (W, 10-2) 3.0 2 2 0 2 3 0 2.25 46 3/2 CINCINNATI (W, 9-5) 1.2 0 0 0 0 1 0 1.59 14	3/14 LITTLE ROCK (L, 6-12) 0.1 3 4 4 1 0 0 30.00 20 3/21 at #4 Ole Miss (L, 11-19) 0.0 2 3 2 3 0 0 36.00 22
3/5 UT MARTIN (W, 15-9) 2.2 2 3 0 3 0 0 1.08 42	3/27 KENTUCKY (L, 4-6) 1.0 0 0 0 0 1 0 27.00 10
3/9 UTSA (W, 8-3) 1.0 0 0 0 1 0 0 0.96 17 3/16 #21 TENNESSEE (W, 5-2) W - 3.2 2 1 1 2 3 0 1.38 63	4/13 at #20 Georgia Tech (W, 7-3) 0.1 1 1 1 2 1 0 27.00 15 4/21 JAX STATE (W, 8-7 [10]) W - 1.0 0 0 0 1 0 0 21.94 9
3/23 at #4 Mississippi State (L, 2-15) 3.2 4 1 1 3 3 0 1.62 67	5/12 at Samford (L, 1-6) 1.0 2 1 1 0 1 0 19.89 23
3/30 *at South Carolina (L, 0-4) L - 5.0 3 2 2 4 4 1 2.08 88 4/5 *#9 ARKANSAS (L, 6-9) 3.1 3 3 2 4 4 0 2.52 76	5/18 NORTH ALABAMA (W, 14-6) 0.2 1 1 1 3 1 0 19.29 35
4/9 JACKSONVILLE STATE (L, 6-11) 0.0 0 1 1 2 0 0 2.88 15	2022 - SOPHOMORE YEAR
4/13 *at #12 Texas A&M (W, 7-0) W X 6.0 4 0 0 3 4 0 2.32 93 4/20 *#17 OLE MISS (W, 6-5) 4.2 5 3 3 2 6 2 2.78 79	Date Opp (Res.) DEC QS IP H R ER BB SO HR ERA NP 3/5 RHODE ISLAND-G1 (W, 16-0) - - 1.0 0 0 0 1 0 0.00 11
4/26 *at #4 Vanderbilt (L, 5-9) L - 1.2 4 4 2 2 1 1 3.13 37 5/4 *ALABAMA (L, 6-7) - 3.0 3 2 2 2 3 0 3.35 61	NATE LARUE'S CAREER APPEARANCES
5/11 #7 GEORGIA (L, 8-10) 0.2 0 0 0 0 1 0 3.29 4	2021 - SOPHOMORE YEAR
5/14 *NORTH ALABAMA (W, 8-7) 1.1 3 4 4 3 1 0 4.04 36 5/17 at #20 LSU (L, 1-5) 1.0 1 1 1 1 0 4.15 16	Date Opp (Res.) DEC QS IP H R ER BB SO HR ERA NP 4/21 IAX STATE (W, 8-7 [10]) 1.0 1 1 0 1 1 9.00 17
5/18 at #20 LSU (W, 5-4) 0.1 0 0 0 0 0 4.12 3	
5/22 vs. #2 Vanderbilt (L, 1-11) 0.1 2 2 2 0 1 0 4.50 17 5/23 vs. #17 LSU (L, 3-4) 0.0 0 0 0 0 0 0 4.50 2	2022 - JUNIOR YEAR Date Opp (Res.) DEC QS IP H R ER BB SO HR ERA NP
	2/23 TROY (W, 13-1) 1.0 2 0 0 0 1 0 0.00 17
<u>2020 - SOPHOMORE YEAR</u> <u>Date Opp (Res.) DEC QS IP H R ER BBSO HR ERA NP</u>	3/1 ALABAMA STATE (W, 13-7) 2.0 1 0 0 2 2 0 0.00 37 3/9 vs. Tennessee Tech W, 4-3) 0.2 1 0 0 0 1 0 0.00 9
2/16 ILLINOIS-CHICAGO (W, 14-0) 2.0 2 0 0 0 3 0 0.00 34 2/25 *ALABAMA A&M (W, 10-0) W - 4.0 5 0 0 0 3 0 0.00 60	HAYDEN MULLINS' CAREER APPEARANCES
3/10 *GEORGIA TECH (L, 2-6) L - 2.0 4 3 2 1 1 0 2.25 42	2020 - FRESHMAN YEAR
2021 - JUNIOR YEAR	Date Opp (Res.) DEC QS IP H R ER BB SO HR ERA NP 2/16 ILLINOIS-CHICAGO (W, 14-0) 1.0 1 0 0 0 1 0 0.00 13
Date Opp (Res.) DEC QS IP H R ER BB SO HR ERA NP	2/23 UCF (L, 2-12) 1.2 2 3 3 1 4 1 10.12 38
2/19 PRESBYTERIAN (W, 14-3) 1.0 2 0 0 0 1 0 0.00 15 2/21 PRESBYTERIAN (W, 2-1 [10]) 2.1 2 1 1 1 3 0 2.70 38	2/26 ALABAMA A&M (W, 12-6) W - 1.1 0 0 0 0 2 0 6.75 14 3/1 WRIGHT STATE (W, 6-0) - 0.2 0 0 0 2 1 0 5.79 18
2/27 vs. Baylor (L, 6-12) 1.2 5 5 5 3 2 0 10.80 58	3/11 WOFFORD (L, 3-4) 2.2 1 0 0 3 2 0 3.68 52
3/5 #18 BOSTON COLLEGE (L, 2-8) 1.2 1 3 2 1 3 1 10.80 34 3/9 at UAB (W, 6-5) 0.0 1 3 3 2 0 0 14.85 17	2021 - SOPHOMORE YEAR
3/14 LITTLE ROCK (L, 6-12) 0.2 2 0 0 0 0 0 13.50 9 3/20 at #4 Ole Miss (L, 5-6) 2.1 3 0 0 3 3 0 10.24 47	Date Opp (Res.) DEC QS IP H R ER BB SO HR ERA NP 2/20 PRESBYTERIAN (W, 6-1) W - 1.0 2 0 0 1 2 0 0.00 29
3/27 KENTUCKY (L, 4-6) 2.1 1 0 0 1 2 0 8.25 36	2/24 ALABAMA A&M (W, 33-0) 1.0 0 0 0 0 2 0 0.00 17
4/2 at #1 Arkansas (L, 5-6) 0.0 0 0 0 1 0 0 8.25 5 4/11 #4 MISSISSIPPI STATE (L, 10-19) 1.0 2 3 3 0 1 1 9.69 18	2/26 vs. #25 Oklahoma (L, 3-4 [10]) 0.0 1 0 0 1 0 0 0.00 10 3/6 #18 BOSTON COLLEGE (W, 16-1) 2.0 0 0 0 1 4 0 0.00 31
4/21 JAX STATE (W, 8-7 [10]) 1.0 1 1 1 1 0 9.64 22	3/9 at UAB (W, 6-5) W - 4.0 2 1 0 0 8 0 0.00 56
5/7 LSU (L, 6-9) 0.1 0 0 0 0 0 9.42 4 5/12 at Samford (L, 1-6) 1.0 1 0 0 0 2 0 8.80 16	3/14 LITTLE ROCK (L, 6-12) 3.0 3 1 1 0 3 0 0.82 34 4/11 #4 MISSISSIPPI STATE (L, 10-19) 0.1 2 2 2 1 0 0 2.38 18
5/15 TEXAS A&M (L, 9-11) 0.0 0 0 0 1 0 0 8.80 6	
5/18 NORTH ALABAMA (W, 14-6) 2.0 1 0 0 1 1 0 7.79 22 5/20 at Missouri (W, 15-6) 0.2 2 2 2 2 1 0 8.50 30	<u>2022 - JUNIOR YEAR</u> <u>Date Opp (Res.)</u> <u>DEC QS IP H R ER BB SO HR ERA NP</u>
	2/18 vs. Oklahoms (L, 0-3) L - 2.0 2 3 3 2 0 1 13.50 36
2022 - SENIOR YEAR Date Opp (Res.) DEC QS IP H R ER BB SO HR ERA NP	2/26 YALE-G2 (L, 4-5) 0.1 1 1 1 1 0 8.31 20
2/23 TROY (W, 13-1) 1.0 1 0 0 1 2 0 0.00 26 3/1 ALABAMA STATE (W, 13-7) 0.1 3 4 4 2 0 0 27.00 27	3/6 * RHODE ISLAND (W, 14-1) 3.0 1 0 0 2 5 0 4.91 64
JOSEPH GONZALEZ'S CAREER APPEARANCES *-Starter	
2021 - FRESHMAN YEAR Date Opp (Res.) DEC OS IP H R ER BB SO HR ERA NP	TOMMY SHEEHAN'S CAREER APPEARANCES *-Starter
2/20 PRESBYTERIAN (W, 6-1) 1.0 2 0 0 0 1 0 0.00 12	2018 - FRESHMAN YEAR AT NOTRE DAME
2/24 ALABAMA AGM (W, 33-0) 1.0 0 0 0 0 2 0 0.00 11	Date Opp (Res.) DEC QS IP H R ER BB SO HR ERA NP





	@AUBURNBASEBALL 🔀
2/17 *at LSU (W, 10-5)	4/25 #10 FLORIDA (W, 10-8 [7]) - - 1.2 2 2 0 0 2 0 4.20 41 4/30 at #20 Georgia (W, 10-6 [14]) - - 3.0 4 1 1 0 0 1 4.00 32 5/6 LSU (L, 3-8) - - 0.1 0 3 3 3 1 0 5.40 25 5/8 LSU (W, 2-1) W - 2.1 0 0 1 4 0 4.79 35 5/16 TEXAS AGM (W, 5-4) W - 3.0 2 1 1 0 4 1 4.56 50 5/16 TEXAS AGM (W, 8-5) S - 1.1 1 0 0 3 0 4.32 17 5/21 at Missouri (W, 3-0) S - 1.0 2 0 0 1 1 0 4.15 26 5/25 vs. #11 Ole Miss (L, 4-7) - - 3.2 3 2 2 1 <td< td=""></td<>
5/1 *WESTERN MICHIGAN (W, 14-4) - 4.0 4 1 1 1 2 0 5.68 63 5/6 *PITTSBURGH (L, 7-8) - 4.0 6 4 4 2 3 0 5.91 77 5/15 *at Northwestern (W, 19-10) - 4.0 3 0 0 0 3 0 5.52 48 5/19 *at Louisville (L, 7-10) - 2.1 4 3 3 3 0 0 5.74 58	Date Opp (Res.) DEC QS IP H R R BB SO HR ERA NP 2/19 vs. #12 Texas Tech (W, 2-1) - - - 1.0 0 0 0 1 1 0 0.00 17 2/26 YALE-G1 (W, 4-3) - - - 3.0 0 0 2 4 0 0.00 57 3/4 RHODE ISLAND (W, 7-2) - - 4.0 3 0 0 0 4 0 0.00 60
2019 - SOPHOMORE YEAR AT NOTRE DAME Date Opp (Res.) DEC QS IP H R ER BB SO HR ERA NP	CARSON SWILLING'S CAREER APPEARANCES 2021 - FRESHMAN YEAR
2/15	Date Opp (Res.) DEC QS IP H R ER BB SO HR ERA NP 2/19 PRESBYTERIAN (W, 14-3) - - 1.0 0 0 0 0 1 0 0.00 11 3/6 #18 BOSTON COLLECE (W, 16-1) - - 1.2 1 0 0 0 1 1 0 0.00 15 3/12 LITTLE ROCK (W, 7-0) - - 1.0 0 0 0 0 1 0 0.00 10 3/12 LITTLE ROCK (W, 7-0) - - 1.2 2 0
Date Opp (Res.) DEC QS IP H R ER BB SO HR ERA NP 2/14 *at UAB (W, 4-2) W X 7.0 1 0 0 1 9 0 0.00 89 2/21 *vs. Incarnate Word (W, 12-1) W X 6.0 5 1 1 0 5 0 0.69 100 2/28 *at Presbyterian (W, 13-5) W - 6.1 7 4 4 1 6 0 2.33 84 3/6 *at North Carolina (W, 8-5) - - 4.0 5 2 2 3 2 0 2.70 75	4/30 at #20 Georgia (W, 10-6 [14]) - - 1.0 1 0 0 0 0 0 2.57 10 5/1 at #20 Georgia (W, 9-7) S - 3.1 5 3 3 1 5 0 3.33 6 5/6 LSU (L, 3-8) - - 0.2 1 0 0 0 1 0 3.24 15 5/8 LSU (W, 2-1) - - 0.2 1 0 0 2 1 0 3.16 22 5/15 TEXAS A6M (L, 9-11) L - 1.2 2 3 0 3 4 0 2.96 51 5/20 at Missouri (W, 15-6) - - 1.1 4 2 2 0 1 1 3.45 23 5/22 at Missouri (L, 6-7) - - 1.0 1 0 0 0 1 0 3.34 16
2021 - SENIOR YEAR AT NOTRE DAME DEC QS IP H R ER BB SO HR ERA NP 2/27 *at Wake Forest (L, 8-10) - - 4.0 4 1 1 3 7 0 2.25 88 3/5 *at Clemson (L, 7-13) L - 4.0 6 5 5 2 3 1 6.75 -	2022 - SOPHOMORE YEAR DEC QS IP H R ER BB SO HR ERA NP 2/20 vs. Kansas State (W, 12-1) - - - 1.0 0 0 0 1 0 0.00 15 2/25 YALE (W, 9-0) - - 1.0 0 0 0 1 1 0 0.00 13 2/26 YALE-G2 (L, 4-5 [10]) L - 1.0 0 1 1 2 1 0 3.00 24
2022 - FIFTH YEAR DEC QS IP H R ER BB SO HR ERA PR NP 2/18 *vs. Oklahoma (L, 0-3) - 1.0 1 0 0 1 1 0 0 .00 33 2/23 *TROY (W, 13-1) - 3.0 1 1 1 3 0 2.25 43 3/6 RHODE ISLAND (W, 14-1) S - 3.0 0 0 0 1 5 0 1.29 47	*-Starter 2019 - FRESHMAN YEAR Date Opp (Res.) DEC QS IP H R ER BB SO HR ERA NP
*-Starter	2/16 GEORGIA SOUTHERN (L, 5-7) 0.0 0 0 0 1 0 0.00 4 2/20 ALABAMA A&M (W, 10-2) W - 4.0 3 0 0 1 4 0 0.00 61
Date Opp (Res.) DEC OS IP H R ER BB SO HR ERA NP	3/6 *UT MARTIN (W, 2-0) W - 5.0 1 0 0 2 8 0 0.00 72 3/12 *at South Alabama (W, 6-3) W - 5.0 2 1 1 1 4 8 1 0.95 91 3/19 *at UAB (W, 13-5) - 1.2 3 4 3 4 2 0 2.30 40 3/24 at #4 Mississippi State (L, 15-20) - 0.0 1 2 2 1 0 0 3.45 8 3/26 *vs. Alabama (L, 3-6) - 3.2 4 3 2 5 4 0 3.72 69 4/2 *GEORGIA TECH (L, 3-9) - 3.0 5 3 3 3 0 4.43 60 4/5 #9 ARKANSAS (L, 6-9) - 1.0 1 0 0 1 2 0 4.24 17 4/9 *JACKSONVILLE STATE (L, 6-11) - 3.0 6 5 5 3 2 0 5.47 66 4/18 *#17 OLE MISS (W, 7-4) - 2.2 5 4 1 1 2 0 5.28 63 4/26 at #4 Vanderbilt (L, 2-5) - 0.1 0 0 0 0 0 0 5.22 1 4/27 at #4 Vanderbilt (L, 5-9) - 1.1 2 1 1 0 1 0 5.28 19 5/4 ALABAMA (L, 6-7) - 1.2 0 0 0 2 3 0 5.01 31 5/7 UAB (L, 4-6) - 1.0 0 0 0 0 0 1 0 4.86 15
4/23 at Jacksonville State (W, 14-2) - 1.0 0 0 0 1 0 0 6.61 17 4/25 at #4 Vanderbilt (L, 6-12) - 1.1 3 2 2 3 1 0 6.89 43 5/7 *UAB (L, 4-6) L - 2.1 5 4 4 0 3 0 7.46 48	Date Opp (Res.) DEC QS IP H R R BB SO H ERA NP 2/19 OAKLAND (W, 17-1) - - 1.0 0 0 0 2 1 0 0.00 19 2/23 UCF (L, 2-12) - - 1.0 0 0 0 1 2 0 0.00 15 2/25 ALABAMA A&M (W, 10-0) - - 1.0 0 0 0 0 1 0 0.00 15
2020 - SOPHOMORE YEAR DEC QS IP H R ER BB SO HR ERA NP 2/15 ILLINOIS-CHICAGO (W, 7-3) 1.0 0 0 0 0 2 0 0.00 18 2/19 OAKLAND (W, 17-1) 2.0 2 0 0 2 0 0.00 2 2/22 UCF (L, 3-7) 1.1 1 0 0 0 2 0 0.00 2 2/25 ALABAMA AGM (W, 10-0) 1.0 0 0 0 0 2 0 0.00 11 2/28 WRIGHT STATE (W, 7-2) 1.0 0 0 0 1 1 0 0.00 1 3/8 CHICAGO STATE (W, 9-0) 1.0 <	2/29 WRIGHT STATE (W, 20-6) 1.0 0 0 0 1 1 0 0.00 20 2022 - REDSHIRT JUNIOR YEAR Date Opp (Res.) DEC QS IP H R ER BB SO HR ERA NP 2/19 vs. #12 Texas Tech (W, 2-1) 0.1 0 1 1 2 1 0 27.00 15 2/26 YALE-G2 (L, 4-5 [10]) 0.1 0 1 1 1 1 0 27.00 9 3/2 UAB (W, 16-1) - 1.0 0 0 0 0 1 0 10.80 10
Date Opp (Res.) DEC OS IP H R ER BB SO HR ERA NP	








SUPERLATIVES AND MISCELLANEOUS NOTES

STARTS BY POSITION							
STARTING PITCHE	R						
Trace Bright	3	2-1					
Joseph Gonzalez	3	3-0					
Jordan Armstrong	2	2-0					
Mason Barnett	2 2	2-0					
Tommy Sheehan	2	1-1					
Konner Copeland	1	1-0					
CATCHER							
Jake Wyandt	9	9-0					
Ryan Dyal	5	3-2					
FIRST BASE							
Sonny DiChiara	12	10-2					
Cam Hill	2	2-0					
SECOND BASE							
Cole Foster	14	12-2					
THIRD BASE							
Blake Rambusch	11	10-1					
Garrett Farquhar	3	2-1					
SHORTSTOP							
Brody Moore	13	11-2					
Garrett Farquhar	1	1-0					
LEFT FIELD							
Ryan Dyal	6	6-0					
Brayton Brown	3	2-1					
Bryson Ware	3	2-1					
Josh Hall	2	2-0					
CENTER FIELD							
Kason Howell	14	12-2					
RIGHT FIELD							
Bryson Ware	9	9-0					
Blake Rambusch	3	2-1					
Josh Hall	2	1-1					
DESIGNATED HITT							
Cam Hill	6	5-1					
Ryan Dyal	3	3-0					
Nate LaRue	3	2-1					

2022 AUBURN & OPPONENT HIGHS										
TEAM BATTING	AUBURN	OPPONENT								
Runs in a game	16, two times	7, Alabama State (3/1)								
		4, Alabama State [6th] (3/1)								
Runs in an inning	9, vs. Rhode Island [1st] (G2 - 3/5)	13, Alabama State (3/1)								
Most Hits in a game	17, UAB (3/2)									
Fewest Hits in a game	3, two times	1, Rhode Island (G2 - 3/5)								
Hits in an inning	7, vs. Rhode Island [1st] (G2 - 3/5)	5, Alabama State (3/1)								
2B in a game	5, vs. Yale (2/25)	3, Alabama State (3/1)								
3B in a game	1, two times	1, Yale (G1 - 2/26)								
HR in a game	4, vs. Rhode Island (3/6)	1, four times								
SB in a game	2, four times	6, Yale (G1 - 2/26)								
LOB in a game	17, vs. K-State (2/20)	13, Alabama State (3/1)								
K in a game	17, vs. K-State (2/20)	19, Yale (2/25)								
BB in a game	12, vs. Rhode Island (G1 - 3/5)	9, Yale (G2 - 2/26)								
TEAM PITCHING	AUBURN	OPPONENT								
K in a game	19, vs. Yale (2/25)	17, K-State (2/20)								
BB in a game	9, vs. Yale (G2 - 2/26)	12, Rhode Island (G1 - 3/5)								
Pitchers used	8, vs. Yale (G2 - 2/26)	10, UAB (3/2)								
Total Quality Starts	3	1								
TEAM FIELDING	AUBURN	OPPONENT								
Errors in a game	1, five times	5, Alabama State (3/1)								
DP turned in a game	2, vs. Oklahoma (2/18)	2, two times								
IND DATTING	AUDUDA	ODDONIENT								
IND. BATTING	AUBURN 3. 11 times	OPPONENT								
Hits in a game		3, three times 3, Blohowiak [Yale] (G2 - 2/26)								
Runs in a game	4, Rambusch vs. KSU (2/20)									
2B in a game	2, four times	2, three times								
3B in a game	1, two times	1, Swank [Yale] (G1 - 2/26) 1, four times								
HR in a game	1, 15 times	,								
RBI in a game	6, Ware, two times	2, three times								
XBH in a game	3, Ware vs. UAB (3/2)	2, four times								
SB in a game	2, Rambusch, two times	3, Swank [Yale] (G1 - 2/26)								
BB in a game	3, three times	2, seven times								
HBP in a game	2, three times	2, two times								
K in a game	3, six times	4, three times								
Hitting Streak	8, DiChiara (2/18-3/1)	3, Chatfield [Yale]								
Consec. G w/HR	3, DiChiara vs. Troy/Yale (2/23-25)									
IND. PITCHING	AUBURN									
K by a starter	11, Armstrong vs. Yale (2/25)	4, three times								
K by a reliever	5, three times	6, two times								
BB by a starter	3, three times	5, Picone [URI] (G1 - 3/5)								
BB by a reliever	2, nine times	6, Capell [Yale] (G2 - 2/26)								
IP by a starter	6,2, Gonzalez vs. URI (G1 - 3/5)	6.0, Shaw [Yale] (G2 - 2/26)								
IP by a reliever	4.0, Armstrong vs. OU (2/18)	4.0, three times								
MISCELLANEOUS	AUBURN									
Biggest comeback win	3, two times									
Biggest blown lead loss	1, vs. Yale (G2 - 2/26)									
Largest margin of victory 16, vs. Rhode Island (C1 - 3/5)										
Largest martin of defea		-,								
Longest game, Time	3:52, vs. Alabama State (3/	1)								
	Longest game, Time (9 inn) 3.52, vs. Alabama State (3/1)									

STARTS BY ORDER								
LEADOFF								
Blake Rambusch	14	12-2						
2ND SPOT								
Kason Howell	8	7-1						
Brody Moore	6	5-1						
3RD SPOT								
Sonny DiChiara Cam Hill	11	10-1						
Ryan Dyal	2 1	2-0 0-1						
Kyali Dyai	'	0 1						
CLEANUP Dyon Dyol	7	6-1						
Ryan Dyal Brooks Carlson	3	3-0						
Cam Hill	3	3-0						
Sonny DiChiara	1	0-1						
-TU CDOT								
5TH SPOT Brody Moore	5	4-1						
Nate LaRue	3	2-1						
Bryson Ware	3	3-0						
Kason Howell	2	2-0						
Cole Foster	1	1-0						
6TH SPOT								
Bryson Ware	6	5-1						
Ryan Dyal Kason Howell	3 2	3-0 1-1						
Garrett Farquhar	1	1-0						
Cole Foster	1	1-0						
Brody Moore	1	1-0						
7TH SPOT								
Cole Foster	4	4-0						
Bryson Ware	3	3-0						
Cam Hill Ryan Dyal	2 2	1-1 2-0						
Brayton Brown	1	0-1						
Kason Howell	1	1-0						
Brody Moore	1	1-0						
8TH SPOT								
Cole Foster	8	6-2						
Brayton Brown	2	2-0						
Garrett Farquhar Ryan Dyal	2 1	2-0 1-0						
Kason Howell	1	1-0						
	-							
gTH SPOT Jake Wyandt	9	9-0						
Iosh Hall	4	3-1						
Garrett Farquhar	1	0-1						



Brooks Carlson

2-0



Longest game, Time (9 inn) 3:52, vs. Alabama State (3/1) Shortest game, Time (9 inn) 2:43, vs. Texas Tech (2/19)

10, vs. Yale (G2 - 2/26)

10.515, vs. Texas Tech (2/19)

3,759, vs. Troy (2/23)

Longest game, Innings

Largest crowd, Home

Largest crowd, Road Largest crowd, Neutral



PITCHING NOTES

2022 BULLPEN BY NU	MBERS
Total App	51
Saves/Opp	3/5
IR/IRS	24/10
BA Against	.155
ERA	2.22

SAVE	S/OPF
Blake Burkhalter	2/2
Parker Carlson	0/1
Hayden Mullins	0/1
Tommy Sheehan	1/1

INHERITED RUNNERS/S	CORED
John Armstrong	11/8
Ben Bosse	1/0
Blake Burkhalter	4/0
Tyler Drabick	2/0
Brooks Fuller	2/0
Cade Granzow	2/2
Carson Swilling	2/0

1ST BATTER FACED/RE	ΓIRED
Chase Allsup	4/2
John Armstrong	6/5
Jordan Armstrong	1/1
Mason Barnett	3/2
Ben Bosse	3/2
Blake Burkhalter	5/4
Parker Carlson	2/2
Tyler Drabick	0/1
Brooks Fuller	2/1
Cade Granzow	3/2
Nate LaRue	3/1
Hayden Mullins	3/1
Carson Skipper	2/2
Carson Swilling	3/2
Garrett Wade	3/2

REL	IEF ERA
Chase Allsup	0.00
John Armstrong	0.00
Jordan Armstrong	0.00
Mason Barnett	0.00
Cade Granzow	0.00
Cam Hill	0.00
Nate LaRue	0.00
Tommy Sheehan	0.00
Carson Skipper	0.00
Blake Burkhalter	1.04
Ben Bosse	3.00
Carson Swilling	3.00
Tyler Drabick	3.38
Parker Carlson	3.60
Hayden Mullins	8.31
Garrett Wade	10.80
Brooks Fuller	27.00

2022 Auburn Baseball Team Game-by-Game for Auburn (as of Mar 10, 2022) Pitching (All games)

Date	Opponent	ip	h	r	er	bb	S0	2b	3b	hr	wp	bk	hbp	dp	ibb	score	W-l	SV	era
Feb 18	vs Oklahoma	8.0	4	3	3	5	7	1	0	1	1	0	3	2	0	0-3	0-1	0	3.38
Feb 19	vs Texas Tech	9.0	3	1	1	7	8	0	0	0	1	0	1	1	0	2-1	1-1	1	2.12
Feb 20	vs Kansas State	9.0	3	1	0	3	10	0	0	0	0	0	0	1	0	12-1	2-1	1	1.38
Feb 23	TROY	9.0	5	1	1	4	7	0	0	0	1	0	0	0	0	13-1	3-1	1	1.29
Feb 25	YALE	9.0	4	0	0	3	19	0	0	0	2	0	1	1	0	9-0	4-1	1	1.02
Feb 26	YALE	9.0	9	3	3	3	8	2	1	0	1	0	0	0	0	4-3	5-1	1	1.36
Feb 26	YALE	10.0	8	5	5	9	12	2	0	1	4	0	0	0	0	4-5	5-2	1	1.86
Mar 01	ALABAMA STATE	9.0	13	7	6	8	12	3	0	0	3	0	1	1	0	13-7	6-2	1	2.38
Mar 02	UAB	9.0	3	1	1	2	11	1	0	0	0	0	1	1	0	16-1	7-2	1	2.22
Mar 04	RHODE ISLAND	9.0	8	2	2	2	11	2	0	1	0	0	0	0	0	7-2	8-2	2	2.20
Mar 05	RHODE ISLAND	9.0	5	0	0	2	11	0	0	0	0	0	2	1	0	16-0	9-2	2	2.00
Mar 05	RHODE ISLAND	7.0	1	0	0	0	10	0	0	0	1	0	0	1	0	12-0	10-2	2	1.87
Mar 06	RHODE ISLAND	9.0	3	1	1	4	14	0	0	1	0	0	1	0	0	14-1	11-2	3	1.80
Mar 09	TENNESSEE TECH	9.0	10	3	2	3	14	3	0	0	1	0	1	0	0	4-3	12-2	3	1.81
Totals		124.0	79	28	25	55	154	14	1	4	15	0	11	9	0	126-28	12-2	3	1.81

AUBURN STARTING PITCHER BREAKDOWN

Starter	GS	Quality Starts	Run Support	RS/ Start	Auburn Record
Bright	3	2	23	7.7	2-1
Gonzalez	3	1	13	4.3	3-0
Armstrong	2	0	8	4.0	2-0
Barnett	2	0	11	5.5	2-0
Sheehan	2	0	4	2.0	1-1
Copeland	1	0	7	7.0	1-0
Mullins	1	0	3	3.0	1-0

Auburn Ov	erall Ran	kings	Auburn SEC-Only Rankings					
Category	Rank	No.	Category	Rank	No.			
ERA	1.81	2nd	ERA					
Орр ВА	.183	4th	Орр ВА					
Hits Allowed	79	5th	Hits Allowed					
Walks	55	13th	Walks					
Strikeouts	157	2nd	Strikeouts					

AUBURN PITCHING BREAKDOWN																					
	W-L	ERA	IP	Н	R	ER	ВВ	K	HR	AVG	1	W-L	ERA	IP	Н	R	ER	ВВ	K	HR	AVG
STARTERS	6-0	1.37	59.0	45	12	9	21	69	1	.213	HOME	9-1	1.92	89.0	59	200	19	37	115	3	.187
RELIEVERS	6-2	2.22	65.0	34	16	16	34	85	3	.155	ROAD										
TOTALS	12-2	1.81	124.0	79	28	25	55	154	4	.183	NEUT.	3-1	1.54	35.0	20	8	6	18	39	1	.174
											-										





TEAM NOTES

HITTING NOTES

202	2 1	AUL	TI-	ніт	GAMES
	2				Total
Sonny DiChiara	5	1	-	-	6
Blake Rambusch	3	3	-	-	6
Ryan Dyal	4	-	-	-	4
Kason Howell	-	4	-	-	4
Brody Moore	4	-	-	-	4
Bryson Ware	2	2	-	-	4
Cam Hill	1	1	-	-	2
Jake Wyandt	2	-	-	-	2
Garrett Farquhar	1	-	-	-	1
Cole Foster	1	-	-	-	1
Josh Hall	1	-	-	-	1

CAREER AUBUR	N M	1UL	.TI-	HIT	GAMES
	2	3	4	5+	Total
Kason Howell	27	9	-	-	36
Brody Moore	20	5	2	-	27
Bryson Ware	9	4	-	-	13
Cam Hill	8	4	-	-	12
Garrett Farquhar	7	1	-	-	8
Sonny DiChiara	5	1	-	-	6
Josh Hall	5	1	-	-	6
Blake Rambusch	3	3	-	-	6
Ryan Dyal	5	-	-	-	5
Cole Foster	2	-	-	-	2
Nate LaRue	2	-	-	-	2
Jake Wyandt	2	-	-	-	2
Brayton Brown	1	-	-	-	1

202	2 1	/UL	TI-	RBI	GAMES
	2	3			Total
Ryan Dyal	2	2	1	-	5
Kason Howell	5	-	-	-	5
Cole Foster	2	1	1	-	4
Sonny DiChiara	2	-	1	-	3
Blake Rambusch	3	-	-	-	3
Jake Wyandt	1	1	1	-	3
Cam Hill	2	-	-	-	2
Bryson Ware	-	-	-	2	2
Mike Bello	1	-	-	-	1
Brayton Brown	-	1	-	-	1
Brooks Carlson	1	-	-	-	1
Garrett Farquhar	1	-	-	-	1
Nate LaRue	1	-	-	-	1

CAREER AUBUR	N M	1UL	TI-	RBI	GAMES
	2				Total
Kason Howell	8	6	-	1	15
Brody Moore	10	-	-	1	11
Cam Hill	4	3	1	-	8
Bryson Ware	4	-	2	2	8
Ryan Dyal	4	2	1	-	7
Brayton Brown	2	2	-	-	4
Garrett Farquhar	2	1	1	-	4
Cole Foster	2	1	1	-	4
Sonny DiChiara	2	-	1	-	3
Blake Rambusch	3	-	-	-	3
Jake Wyandt	1	1	1	-	3
Josh Hall	1	1	-	-	2
Nate LaRue	2	-	-	-	2
Mike Bello	1	-	-	-	1
Brooks Carlson	1	-	-	-	1
Bobby Peirce	1	-	-	-	1

CAR	EER AUBU	IRN STARTS
	Career	Consec.
Kason Howell	138	62
Brody Moore	80	5
Bryson Ware	49	7
Cam Hill	37	3
Ryan Dyal	36	14
Garrett Farquhai	r 19	-
Cole Foster	18	14
Nate LaRue	16	-
Brayton Brown	14	-
Josh Hall	14	-
Blake Rambusch	ı 14	14
Sonny DiChiara	12	-
Jake Wyandt	9	4
Brooks Carlson	3	2

Auburn Ove	erall SEC R	ankings	Auburn SEC-Only Rankings					
Category	Rank	No.	Category	Rank	No.			
Avg.	.301	7th	Avg.					
Hits	138	6th	Hits					
2B	33	3rd	2B					
HR	15	8th	HR					
BB	81	2nd	BB					

2022 AUBURN HOME RUNS										
No.	Plaver (#)	Opponent (Date)	Or	ı Oı	ıts İnr	n. Pitcher				
1	Ware (1)	Troy (2/23)	3	2	1	Fletcher (R)				
2	DiChiara (1)	Troy (2/23)	2	1	2	Pettys (L)				
3	DiChiara (2)	Yale (2/25)	1	1	1	Kipp (R)				
4	DiChiara (3)	Yale (G1 - 2/26)	0	2	5	Walsh (R)				
5	Howell (1)	Yale (G1 - 2/26)	0	0	9	Easterly (L)				
6	Rambusch (1)	Yale (G2 - 2/26)	0	0	8	Capell (R)				
7	Foster (1)	Alabama State (3/1)	2	1	2 .	A. Melendez (L)				
8	DiChiara (4)	Alabama State (3/1)	0	0	7	O. Melendez (L)				
9	DiChiara (5)	Rhode Island (3/4)	1	1	3	Twitchell (R)				
10	Rambusch (2)	Rhode Island (G1 - 3/5)	0	0	1	Picone (R)				
11	Dyal (1)	Rhode Island (G1 - 3/5)	1	2	4	Diaz (R)				
12	Wyandt (1)	Rhode Island (3/6)	2	2	2	Levesque (L)				
13	Carlson (1)	Rhode Island (3/6)	1	0	5	Brutti (R)				
14	Dval (2)	Rhode Island (3/6)	3	1	6	Morrison (R)				
15	Farquhar (1)	Rhode Island (3/6)	1	2	7	Morrison (R)				

AUBURN CAREER HOME RUN BREAKDOWN										
	1R	2R	3R	GS	Career	Home	Road	Last		
Brown	2		1		3	2	1	3/21/21		
Carlson		1			1	1		3/6/22		
DiChiara	2	2	1		5	5	0	3/4/22		
Dyal	2	2		1	5	4	1	3/6/22		
Farquhar		1			1	1		3/6/22		
Foster			1		1	1		3/1/22		
Hill	2	2		1	5	5		4/25/21		
Howell	4	3	1		8	2	6	2/26/22		
LaRue	2				2	2		5/18/21		
Moore	1	1			2	1	1	4/1/21		
Rambusch	2				2	2		3/5/22		
Ware	2	4		1	7	5	2	2/23/22		
Wyandt			1		1	1		3/6/22		

AUBU	RN HITT	ING S	<u>TREAKS</u>
	Current	'22	Career
Mike Bello	-	1	1
Brayton Brown	1	1	3
Luke Burk	-	1	1
Brooks Carlson	-	1	1
Sonny DiChiara	1	8	8
Ryan Dyal	-	4	4
Garrett Farquha	r 3	3	3
Cole Foster	1	6	6
Josh Hall	-	3	4
Cam Hill	-	2	4
Kason Howell	7	7	7
Mason Land	2	2	2
Nate LaRue	-	2	2
Brody Moore	-	5	8
Bobby Peirce	-	1	1
Blake Rambuscl	h 4	4	4
Bryson Ware	2	3	6
Jake Wyandt	5	5	5

AUBURN REA	CHED B	ASE S	TREAKS
	Current	'22	Career
Mike Bello	-	1	1
Luke Burk	-	1	1
Brayton Brown	2	2	4
Brooks Carlson	4	4	4
Ryan Dyal	13	13	13
Sonny DiChiara	12	12	12
Garrett Farquha	r 4	4	4
Cole Foster	8	8	8
osh Hall	-	3	5
Cam Hill	3	3	8
Kason Howell	12	12	17
Mason Land	3	3	3
Nate LaRue	-	4	7
Brody Moore	4	6	11
Bobby Peirce	-	1	1
Blake Rambusci	h 12	12	12
Bryson Ware	6	6	6
ake Wyandt	5	5	5

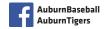
В	UNT HITS
Player	No.
Cole Foster	1
Josh Hall	1
Blake Rambusch	1
TOTAL	3

SA	<u>C BUNTS</u>
Player	No.
Brayton Brown	1
Brody Moore	1
Kason Howell	1
TOTAL	3

SAC FLIES	
Plaver No.	
Nate LaRue 3	
Blake Rambusch 3	
Kason Howell2	
Sonny DiChiara1	
Ryan Dyal1	
Cam Hill1	
Brody Moss1	
Bryson Ware1	
Jake Wyandt1	
TOTAL14	

OUTFIELD A	SSISTS
Plaver	No.
Ryan Dyal	2
Bryson Ware	1
TOTAL	3

	PINCH HITS
Player	No.
Mike Bello	1
Luke Burk	1
Brooks Carlson	1
Garrett Farquhar	1
Mason Land	1
TOTAL	5







SP

Sheehan Gonzalez

Sheehan

Armstrong

Gonzalez

Bright Copeland

Barnett

Bright

Mullins

Barnett

Armstrong Gonzalez

Bright

									@AUE	BURNBASEE
			AUBUR	N 2022 GA	ME-BY-GA	ME START	ING LINEU	PS		
DATE	OPP	1	2	3	4	5	6	7	8	9
2/18	vs. Oklahoma	Rambusch	Howell	Dyal	DiChiara	Moore	Ware	Hill	Foster	Farquhar
2/19	vs. Texas Tech	Rambusch	Moore	DiChiara	Dyal	Howell	Ware	Foster	Farquhar	Wyandt
2/20	vs. Kansas State	Rambusch	Moore	DiChiara	Dyal	LaRue	Howell	Foster	Brown	Hall
2/23	Troy	Rambusch	Howell	DiChiara	Dyal	Moore	Ware	Foster	Brown	Wyandt
2/25	Yale	Rambusch	Moore	DiChiara	Dyal	LaRue	Ware	Foster	Howell	Hall
2/26	Yale	Rambusch	Moore	DiChiara	Dyal	Ware	Foster	Howell	Farquhar	Wyandt
2/27	Yale	Rambusch	Moore	DiChiara	Dyal	LaRue	Howell	Brown	Foster	Hall
3/1	Alabama State	Rambusch	Moore	DiChiara	Dyal	Howell	Ware	Hill	Foster	Wyandt
3/2	UAB	Rambusch	Howell	DiChiara	Hill	Foster	Farquhar	Ware	Dyal	Wyandt
3/4	Rhode Island	Rambusch	Howell	DiChiara	Hill	Moore	Ware	Dyal	Foster	Hall
3/5	Rhode Island - Gm 1	Rambusch	Howell	DiChiara	Carlson	Ware	Dyal	Moore	Foster	Wyandt
3/5	Rhode Island - Gm 2	Rambusch	Howell	DiChiara	Hill	Ware	Moore	Dyal	Foster	Wyandt
3/6	Rhode Island	Rambusch	Howell	Hill	Carlson	Moore	Dyal	Ware	Foster	Wyandt
3/8	vs. Tennessee Tech	Rambusch	Howell	Hill	Carlson	Moore	Dyal	Ware	Foster	Wyandt
3/11	Middle Tennessee									
3/12	Middle Tennessee									
3/13	Middle Tennessee									
3/15	Kennesaw State									
3/17	Ole Miss*									
3/18	Ole Miss*									
3/19	Ole Miss*									
3/22	vs. South Alabama									
3/25	at Texas A&M*									
3/26	at Texas A&M*									
3/27	at Texas A&M*									
3/29	Jacksonville State									
3/31	at LSU*									
4/1	at LSU*									
4/2	at LSU*									
4/5	at UAB									
4/8	Vanderbilt*									
4/9	Vanderbilt*									
4/10	Vanderbilt*									
4/12	Samford									
4/14	at Mississippi State*									
4/15	at Mississippi State*									
4/16	at Mississippi State*									
4/19	Alabama State									
4/22	South Carolina*									
4/23	South Carolina*									
4/24	South Carolina*									
4/26	at Jacksonville State									
4/29	at Tennessee*									
4/30	at Tennessee*									
5/1	at Tennessee*									
5/6	Arkansas*									
5/7	Arkansas*									
5/8	Arkansas*									
5/10	at Troy									
E /12	Alahama*									

Alabama* 5/14 Alabama*

Alabama*

at Samford 5/19 at Kentucky* 5/20 at Kentucky* 5/21 at Kentucky*

5/13

5/15

5/17





^{* -} SEC Game

O														
	AUBURN 2021 GAME-BY-GAME STARTERS													
DATE	OPP	SP	С	1B	2B	3B	SS	LF	CF	RF	DH			
2/18	vs. Oklahoma	Sheehan	Dyal	DiChiara	Foster	Farquhar	Moore	Ware	Howell	Rambusch	Hill			
2/19	vs. Texas Tech	Gonzalez	Wyandt	DiChiara	Foster	Farquhar	Moore	Ware	Howell	Rambusch	Dyal			
2/20	vs. Kansas State	Bright	Dyal	DiChiara	Foster	Rambusch	Moore	Brown	Howell	Hall	LaRue			
2/23	Troy	Sheehan	Wyandt	DiChiara	Foster	Rambusch	Moore	Brown	Howell	Ware	Dyal			
2/25	Yale	Armstrong	Dyal	DiChiara	Foster	Rambusch	Moore	Hall	Howell	Ware	LaRue			
2/26	Yale	Gonzalez	Wyandt	DiChiara	Foster	Farquhar	Moore	Ware	Howell	Rambusch	Dyal			
2/27 3/1	Yale Alabama State	Bright	Dyal	DiChiara DiChiara	Foster Foster	Rambusch Rambusch	Moore Moore	Brown Dyal	Howell Howell	Hall Ware	LaRue Hill			
3/2	UAB	Copeland Barnett	Wyandt Wyandt	DiChiara	Foster	Rambusch	Farquhar	Dyal	Howell	Ware	Hill			
3/4	Rhode Island	Armstrong	Dyal	DiChiara	Foster	Rambusch	Moore	Hall	Howell	Ware	Hill			
3/5	Rhode Island - Gm 1	Gonzalez	Wyandt	DiChiara	Foster	Rambusch	Moore	Dyal	Howell	Ware	Carlson			
3/5	Rhode Island - Gm 2	Bright	Wyandt	DiChiara	Foster	Rambusch	Moore	Dyal	Howell	Ware	HIII			
3/6	Rhode Island	Mullins	Wyandt	Hill	Foster	Rambusch	Moore	Dyal	Howell	Ware	Carlson			
3/8	vs. Tennessee Tech	Barnett	Wyandt	Hill	Foster	Rambusch	Moore	Dyal	Howell	Ware	Carlson			
3/11	Middle Tennessee													
3/12	Middle Tennessee													
3/13	Middle Tennessee													
3/15	Kennesaw State													
3/17	Ole Miss*													
3/18	Ole Miss*													
3/19 3/22	Ole Miss* vs. South Alabama													
3/25	at Texas A&M*													
3/26	at Texas A&M*													
3/27	at Texas A&M*													
3/29	Jacksonville State													
3/31	at LSU*													
4/1	at LSU*													
4/2	at LSU*													
4/5	at UAB													
4/8	Vanderbilt*													
4/9	Vanderbilt*													
4/10	Vanderbilt*													
4/12	Samford													
4/14 4/15	at Mississippi State*													
4/16	at Mississippi State* at Mississippi State*													
4/19	Alabama State													
4/22	South Carolina*													
4/23	South Carolina*													
4/24	South Carolina*													
4/26	at Jacksonville State													
4/29	at Tennessee*													
4/30	at Tennessee*													
5/1	at Tennessee*													
5/6	Arkansas*													
5/7	Arkansas*													
5/8 E/10	Arkansas*													
5/10 5/13	at Troy Alabama*													
5/14	Alabama*													
5/15	Alabama*													
5/17	at Samford													
5/19	at Kentucky*													
5/20	at Kentucky*													
5/21	at Kentucky*													
	•													

^{* -} SEC Game





OVERALL STATS



2022 Auburn Baseball Overall Statistics for Auburn (as of Mar 10, 2022) (All games Sorted by Batting avg)



Record: 12-2 Home: 9-1 Away: 0-0 Neutral: 3-1 SEC: 0-0

Player	avg	gp-gs	ab	r	h	2b	3b	hr	rbi	tb	slg%	bb	hp	so g	gdp	ob%	sf	sh	sb-att	ро	а	e fld%
17 DiChiara, Sonny	.472	12-12	36	16	17	7	0	5	11	39	1.083	11	4	4	0	.615	1	0	0-0	74	3	0 1.000
1 Rambusch, Blake	.370	14-14	54	15	20	1	1	2	10	29	.537	6	4	7	0	.448	3	0	5-8	10	21	0 1.000
5 Howell, Kason	.353	14-14	51	10	18	5	0	1	15	26	.510	6	3	8	0	.435	2	1	3-3	36	0	0 1.000
16 Hill, Cam	.304	9-7	23	8	7	2	0	0	6	9	.391	6	0	5	0	.433	1	0	0-1	12	0	0 1.000
8 Ware, Bryson	.295	14-12	44	12	13	5	1	1	14	23	.523	4	1	12	0	.360	1	0	3-3	20	1	0 1.000
6 Dyal, Ryan	.286	14-14	42	15	12	4	0	2	17	22	.524	9	7	13	1	.475	1	0	0-0	61	3	2 .970
4 Moore, Brody	.273	13-13	44	15	12	3	0	0	0	15	.341	10	1	7	1	.418	0	1	1-1	11	19	0 1.000
7 Foster, Cole	.268	14-14	41	7	11	2	0	1	17	16	.390	11	3	15	0	.455	0	0	0-1	20	31	1 .981
50 Wyandt, Jake	.241	10-9	29	6	7	1	0	1	10	11	.379	3	1	13	0	.324	1	0	1-1	87	5	1 .989
37 Land, Mason	.667	6-0	3	1	2	0	0	0	0	2	.667	3	0	0	0	.833	0	0	0-0	0	3	0 1.000
31 Bello, Mike	.400	7-0	5	0	2	1	0	0	2	3	.600	0	0	1	0	.400	0	0	0-0	3	0	0 1.000
2 Hall, Josh	.250	9-4	16	3	4	1	0	0	0	5	.313	3	0	7	0	.368	0	0	1-1	2	0	0 1.000
27 Peirce, Bobby	.250	4-0	4	0	1	0	0	0	1	1	.250	0	0	2	0	.250	0	0	0-0	0	0	0 .000
28 LaRue, Nate	.214	8-3	14	3	3	0	0	0	4	3	.214	2	0	9	0	.263	3	0	0-0	13	1	0 1.000
11 Farquhar, Garrett	.200	13-4	20	6	4	1	0	1	4	8	.400	2	1	1	1	.304	0	0	0-0	4	11	0 1.000
19 Carlson, Brooks	.182	4-3	11	6	2	0	0	1	2	5	.455	3	0	4	0	.357	0	0	0-0	0	0	0 .000
3 Brown, Brayton	.167	6-3	12	2	2	0	0	0	3	2	.167	2	2	7	0	.375	0	1	0-0	5	0	0 1.000
51 Burk, Luke	.143	6-0	7	1	1	0	0	0	0	1	.143	0	0	6	0	.143	0	0	0-0	11	0	0 1.000
72 Moss, Brody	.000	3-0	2	0	0	0	0	0	1	0	.000	0	0	1	0	.000	1	0	0-0	0	1	0 1.000
13 Schorr, Ben	.000	1-0	0	0	0	0	0	0	0	0	.000	0	0	0	0	.000	0	0	0-0	1	0	0 1.000
Totals	.301	14	458	126	138	33	2	15	117	220	.480	81	27	122	3	.424	14	3	14-19	372	114	5 .990
Opponents	.183	14	431	28	79	14	1	4	23	107	.248	55	11	154	5	.290	3	2	10-10	342	112	15 .968

LOB - Team (116), Opp (103). DPs turned - Team (9), Opp (7). CI - Team (1), Dyal, R. 1, Opp (1). IBB - Team (5), DiChiara, S. 3, Dyal, R. 1, Hill, C. 1.

(All games Sorted by Earned run avg)

Player	era	w-I	app gs	cq	sho	sv	ip	h	r	er	bb	so	2b	3b	hr l	b/avg	wn	hn	hk (sfa s	sha
21 Bright, Trace	0.00	2-0	3 3	0	0/1	0	17.0		1	0	5	19	0	0	0	.109	1	0	0	0	0
52 Armstrong, Jordan	1.46	1-0	3 2	0	0/1	0	12.1	9	2	2	4	19	2	0	1	.200	1	3	0	0	0
45 Gonzalez, Joseph	1.84	2-0	3 3	0	0/1	o	14.2	15	3	3	4	15	1	1	0	.283	1	2	0	1	1
18 Barnett, Mason	2.13	1-0	5 2	0	0/0	0	12.2	9	4	3	4	13	3	0	0	.200	0	0	0	1	0
	2.10		0 -	Ū	0, 0	٦			·	•	•				Ū	.200		Ū		_	
29 Skipper, Carson	0.00	1-0	3 0	0	0/0	ol	8.0	4	0	0	3	9	2	0	0	.143	0	0	0	0	0
46 Allsup, Chase	0.00	0-0	4 0	0	0/1	0	5.0	2	0	0	4	10	1	0	0	.118	2	1	0	0	0
41 Armstrong, John	0.00	0-0	6 0	0	0/1	0	4.0	3	0	0	1	7	1	0	0	.231	2	0	0	1	0
28 LaRue, Nate	0.00	0-0	3 0	0	0/0	0	3.2	4	0	0	2	4	0	0	0	.286	0	0	0	0	0
9 Granzow, Cade	0.00	0-0	4 0	0	0/1	0	3.2	3	0	0	1	4	0	0	0	.250	2	1	0	0	0
54 Copeland, Konner	0.00	0-0	1 1	0	0/0	0	2.1	5	1	0	2	1	0	0	0	.455	0	0	0	0	0
16 Hill, Cam	0.00	0-0	1 0	0	0/1	0	1.0	0	0	0	0	1	0	0	0	.000	0	1	0	0	0
40 Burkhalter, Blake	1.04	2-0	5 0	0	0/0	2	8.2	3	1	1	0	13	1	0	0	.103	0	0	0	0	0
47 Sheehan, Tommy	1.29	0-0	3 2	0	0/0	1	7.0	2	1	1	5	7	0	0	0	.087	2	0	0	0	0
34 Bosse, Ben	3.00	0-0	4 0	0	0/2	0	3.0	0	1	1	2	4	0	0	0	.000	2	0	0	0	0
32 Swilling, Carson	3.00	0-1	3 0	0	0/1	0	3.0	0	1	1	3	3	0	0	0	.000	0	0	0	0	0
57 Drabick, Tyler	3.38	1-0	2 0	0	0/1	0	2.2	1	1	1	3	6	1	0	0	.111	2	1	0	0	0
23 Carlson, Parker	3.60	1-0	3 0	0	0/0	0	5.0	4	2	2	1	6	0	0	2	.211	0	0	0	0	0
20 Mullins, Hayden	4.91	1-1	4 1	0	0/0	0	7.1	5	4	4	5	8	1	0	1	.200	0	2	0	0	1
22 Wade, Garrett	10.80	0-0	3 0	0	0/0	0	1.2	0	2	2	3	3	0	0	0	.000	0	0	0	0	0
14 Fuller, Brooks	27.00	0-0	2 0	0	0/0	0	1.1	4	4	4	3	2	1	0	0	.500	0	0	0	0	0
Totals	1.81	12-2	14 14	0	3/3	3	124.0	79	28	25	55	154	14	1	4	.183	15	11	0	3	2
Opponents	7.89	2-12	14 14	0	1/1	1	114.0	138	126	100	81	122	33	2	15	.301	25	27	3	14	3

PB - Team (1), Dyal, R. 1, Opp (7). Pickoffs - Team (2), Mullins, H. 1, Wyandt, J. 1. SBA/ATT - Wyandt, J. (6-6), Dyal, R. (4-4), Barnett, M. (3-3), Gonzalez, J. (2-2), Armstrong (1-1), Bright, T. (1-1), Skipper, C. (1-1), Sheehan, T. (1-1), Armstrong, J (1-1).







GAME SUMMARY



2022 Auburn Baseball Games Summary for Auburn (as of Mar 10, 2022) (All games)



Score b Auburn Oppone	_	ngs	1 17 6		3 17 1	4 14 0	5 17 5	6 19 5	7 9 4	8 12 2	9 1 1	EX 1 2		otal 126 28		
		Non-Co Hom Awa Ne Da Nigh vs Le	Over nferen nferen ie gam iy gam utral si iy gam nt gam ft start	all ce ce es es es es	12- 0- 12- 10- 0- 2- 6- 3-	0 2 1 0 1 2 0				After	t - 7 le t - 8 le t	eading railing tien railing tien railing tien	9 d g g d g	10-0 1-0 1-2 9-1 1-1 1-0 10-1 0-1 1-0		
		2-Ru 5+Ru	n gam n gam n gam n gam a innin	es es es	9- 3- 0- 9-	1 0 0				Hit 0 l 1 . 2+ l	hon	ne ru	n	5-1 2-1 5-0		
	S	Scoring	Shutou	its ns	3- 1- 2-	1 1		Opp		ent 0 l 1	hon		n	2-2		
			2- 7-	0		Made 0 errors 1 error 2+ errors						8-1 4-1 0-0				
	Ор	ponent 	3-5 ru 6-9 ru	ns ns	9- 2- 1- 0-	2				. mac	1	erro	r	5-1 3-1 4-0		
	Op	red in 1 op. scor Sco Opp. sc	ed in 1 ores fii	.st st	6- 6-	5-0 Out-hit opponent 6-0 Out-hit by opponent 6-0 Hits are tied 6-2							ţ	8-0 3-2 1-0		
Record Runs W-L	when 0 0-1	team s 1 0-0	cores 2 1-0	3 0-0		↓ ·1	5 0-0	6 0-0		7 1-0		3 -0	9 1-0	10+ 7-0		
Record Runs W-L	when 0 3-0	oppon 1 5-0	ent sc 2 1-0	ores: 3 2-1	0-	1 -0	5 0-1	6 0-0		7 1-0		3 -0	9 0-0	10+ 0-0		
Record Inn. W-L	10	5 -0	6 10-0	7 9-:		8 10-1										
Record Inn. W-L		-0 -0	6 1-0	7 1-:		8 0-1										
Record Inn. W-L	when 1 4-2	2		5 ·2	6 1-2	7 1-0		8 1-0								
Current	winnin	n streal	· 7													

Current winning streak: 7 Longest winning streak: 7 Longest losing streak: 1

Home attendance : 41395 (11 dates avg = 3763) Away attendance : 0 (3 dates avg = 0) Total attendance: 41395 (14 dates avg = 2956)





TV/RADIO ROSTER



1 BLAKE RAMBUSCH



2 JOSH HALL



3 BRAYTON BROWN



4 BRODY MOORE



5 KASON HOWELL




6 RYAN DYAL



7 COLE FOSTER



8 BRYSON WARE



9 CADE GRANZOW



11 GARRETT FARQUHAR



13 BEN SCHORR



14 BROOKS FULLER



16 CAM HILL



17 SONNY DICHIARA



18 MASON BARNETT



19 BROOKS CARLSON



20 HAYDEN MULLINS



21 TRACE BRIGHT



22 GARRETT WADE



23 PARKER CARLSON



27 BOBBY PEIRCE



28 NATE LARUE




29 CARSON SKIPPER



31 MIKE BELLO



32 CARSON SWILLING



34 BEN BOSSE



37 MASON LAND



40 BLAKE BURKHALTER




41 JOHN ARMSTRONG



43 CHASE ISBELL



44 GRANT NEWTON



45 JOSEPH GONZALEZ



46 CHASE ALLSUP



47 TOMMY SHEEHAN



50 JAKE WYANDT



51 LUKE BURK



52 JORDAN ARMSTRONG



54 KONNER COPELAND



57 TYLER DRABICK



72 BRODY MOSS



30 BUTCH THOMPSON



35 KARL NONEMAKER



39 GABE GROSS



15 TIM HUDSON

