



2023 AUBURN BASEBALL

AUBURN ATHLETICS COMMUNICATIONS: 392 SOUTH DONAHUE DRIVE || AUBURN, AL 36849 || AUBURNTIGERS.COM || @AUBURN_BASEBALL

2023 SCHEDULE

Day	Date	Opponent	Time/Result
FRI	FEB. 17	INDIANA	W, 8-4
SAT	FEB. 18	INDIANA	W, 6-1
SUN	FEB. 19	INDIANA	L, 2-11
Tue	Feb. 21	vs. North Alabama	W, 13-1 (7)
FRI	FEB. 24	USC	W, 5-3
SAT	FEB. 25	USC	W, 12-6
SUN	FEB. 26	USC	T, 12-12
WED	MAR. 1	FLORIDA A&M	W, 18-8 (7)
FRI	MAR. 3	LIPSCOMB	W, 7-3
SAT	MAR. 4	LIPSCOMB	W, 12-11
SUN	MAR. 5	LIPSCOMB	W, 4-3
TUE	MAR. 7	UAB	W, 4-1
Wed	Mar. 8	at Jacksonville State	W, 6-3
FRI	MAR. 10	SOUTHEASTERN	W, 7-1
SAT	MAR. 11	SOUTHEASTERN	L, 3-8
SAT	MAR. 11	SOUTHEASTERN	L, 7-8
TUE	MAR. 14	GEORGIA TECH	W, 12-11 (12)
Fri	Mar. 17	at #3 Arkansas*	L, 2-7
Sat	Mar. 18	at #3 Arkansas*	L, 3-9
Sun	Mar. 19	at #3 Arkansas*	L, 0-5
Tue	Mar. 21	vs. South Alabama	W, 6-5
THU	MAR. 23	GEORGIA*	W, 7-6 (11)
FRI	MAR. 24	GEORGIA*	W, 6-3
SAT	MAR. 25	GEORGIA*	L, 7-24
TUE	MAR. 28	NORTH ALABAMA	W, 14-1 (7)
Fri	Mar. 31	at #2 Florida*	W, 10-1
Sat	Apr. 1	at #2 Florida*	L, 5-12
Sun	Apr. 2	at #2 Florida*	L, 8-17
Tue	Apr. 4	at UAB	L, 5-6
THU	APR. 6	TEXAS A&M*	L, 5-9
FRI	APR. 7	TEXAS A&M*	W, 10-9
FRI	APR. 7	TEXAS A&M*	L, 6-12
Tue	Apr. 11	at Georgia Tech	L, 8-12 (10)
Fri	Apr. 14	at Alabama*	W, 8-4
Sat	Apr. 15	at Alabama*	L, 2-4
Sun	Apr. 16	at Alabama*	L, 1-6
TUE	APR. 18	SAMFORD	W, 13-3 (8)
FRI	APR. 21	MISSISSIPPI STATE*	6 PM
SAT	APR. 22	MISSISSIPPI STATE*	2 PM
SUN	APR. 23	MISSISSIPPI STATE*	1 PM
TUE	APR. 25	TROY	6 pm
Fri	Apr. 28	at South Carolina*	6 pm
Sat	Apr. 29	at South Carolina*	3 pm
Sun	Apr. 30	at South Carolina*	11 am
FRI	MAY 5	LSU*	6 PM
SAT	MAY 6	LSU*	8 PM
SUN	MAY 7	LSU*	1 PM
Tue	May 9	at Samford	6 pm
Thu	May 11	at Ole Miss*	7 pm
Fri	May 12	at Ole Miss*	6:30 pm
Sat	May 13	at Ole Miss*	2 pm
TUE	MAY 16	JACKSONVILLE STATE	6 PM
THU	MAY 18	MISSOURI*	6 PM
FRI	MAY 19	MISSOURI*	6 PM
SAT	MAY 20	MISSOURI*	2 PM

POSTSEASON

May 23-28	SEC Tournament	TBA
June 2-5	NCAA Regionals	TBA
June 9-12	NCAA Super Regionals	TBA
June 16-26	College World Series	TBA

Home games in **BOLD CAPS**

All home games at Plainsman Park | All times central

* SEC game

GAMES 38-40

AUBURN, ALA. (Samford Stadium-Hitchcock Field at Plainsman Park)



AUBURN TIGERS (21-15-1, 5-10 SEC)

Head Coach: Butch Thompson (Birmingham-Southern, 1992)

Career Record: 282-200-1 (9th season) | Record at Auburn: 243-179-1 (8th season)

VS.



MISSISSIPPI STATE BULLDOGS (22-15, 5-10 SEC)

Head Coach: Chris Lemonis (The Citadel, 1992)

Career Record: 302-173-2 (9th season) | Record at MSU: 162-82 (5th season)

» QUICK HITTERS

- Auburn is 16-6-1 at home this year and has won 29 of its last 38 games at Plainsman Park dating back to last year (29-8-1; .776).
- The Tigers are hitting .305 and are scoring 8.1 runs per game at home.
- The team has scored five or more runs in 15 of the last 17 games dating back to Mar. 21.
- Auburn and LSU are the only two teams in the league with five players who have made 20 or more starts hitting .320 or higher - Ike Irish (.384), Bryson Ware (.359), Bobby Peirce (.347), Cole Foster (.338) and Chris Stanfield (.320).
- Kason Howell and Irish are first and second in the SEC with 18 and 17 doubles, respectively.
- Howell is third in program history and the NCAA active leader with 66 career doubles.
- Auburn's weekend rotation of Tommy Vail and Christian Herberholz combined to turn in a 1.69 ERA in 10.2 innings in starts at Alabama last weekend.
- Auburn is 94-115-1 all-time against Mississippi State but leads the series at Plainsman Park 51-43.

PITCHING MATCHUP

AUBURN

MISSISSIPPI STATE

FRI	GR LHP Tommy Vail	(3-1, 4.34)	vs.	JR RHP Cade Smith	(1-1, 6.19)
SAT	R-JR RHP Christian Herberholz	(0-3, 5.74)	vs.	SO RHP Colby Holcombe	(2-2, 5.32)
SUN	TBA		vs.	FR BHP Jurrangelo Cijntje	(3-2, 5.09)

GAME INFO

Date: Friday-Sunday, Apr. 21-23, 2023
Game Time: 6 p.m. / 2 p.m. / 1 p.m. CT
Site: Auburn, Ala. / Plainsman Park (4,096)
TV: SEC Network+
Talent (Fri/Sat): Wiley Ballard (pxp), Gregg Olson (color)
Talent (Sun): Wiley Ballard (pxp), Mark Fuller (color)
Radio: 93.9 FM | AuburnTigers.com
Talent: Andy Burcham, Brad Law, Paul Ellen
Live Stats: StatBroadcast.com
Twitter Updates: @AuburnBaseball
Postgame Recap: AuburnTigers.com
Series History: Auburn trails, 94-115-1
Auburn: Auburn leads, 51-43
Starkville: Auburn trails, 36-61
Neutral: Auburn trails, 7-11-1
Last Meeting: Auburn 3, Miss. State 2 (4/16/22)
Streak: W1

AUBURN

21-15-1, 5-10 SEC

Team Leaders

Batting Average:	SR IF Ike Irish (.384)
Runs:	SR IF Bryson Ware (37)
2B:	SR OF Kason Howell (18)
HR:	SR IF Bryson Ware (15)
RBI:	SR IF Bryson Ware (45)
Stolen Bases:	GR OF Justin Kirby (6-6)

MISS. STATE

22-15, 5-10 SEC

Team Leaders

Batting Average:	FR OF Dakota Jordan (.348)
Runs:	JR IF Amani Larry (45)
2B:	GR IF/C Luke Hancock (11)
HR:	SO IF/OF Hunter Hines (17)
RBI:	SO IF/OF Hunter Hines (47)
Stolen Bases:	JR OF Colton Ledbetter (15-16)

POTENTIAL STARTING LINEUP

Pos.	#	Player	AVG	AB	R	H	2B	3B	HR	RBI	SB-SBA	BB
C	24	Nate LaRue	.123	81	7	10	1	0	0	5	3-4	8
1B	26	Cooper McMurray	.258	62	16	16	4	0	6	21	0-0	22
2B	1	Caden Green	.258	93	19	24	4	0	2	12	2-3	15
3B	8	Bryson Ware	.359	142	37	51	9	1	15	45	4-6	14
SS	7	Cole Foster	.338	133	36	45	9	0	5	27	3-5	23
LF	3	Chris Stanfield	.320	75	14	24	4	2	2	16	3-3	9
CF	5	Kason Howell	.266	139	28	37	18	0	3	19	3-3	16
RF	27	Bobby Peirce	.347	95	27	33	5	2	3	17	1-1	7
DH	18	Ike Irish	.384	151	28	58	17	1	3	35	2-2	17



AUBURN'S RECORD WHEN...

	2023	Under Thompson
Overall	21-15-1	243-179-1
SEC	5-10	84-110
Non-Conference	16-5-1	138-52-1
Postseason	0-0	21-17
Home	16-6-1	162-78-1
Away	3-9	55-78
Neutral	2-0	22-20
Current streak	W1	W1
Last 5 games	2-3	2-3
Last 10 games	3-7	3-7

Situational:

AU scores first	12-5	158-59
Opp. scores first	9-10-1	85-120-1
AU scores 4+ runs	21-8-1	222-81-1
AU scores 3 runs or less	0-7	21-98
AU leads after 7 innings	17-1	197-17
8 innings	15-0	217-14
AU trails after 7 innings	3-13	19-133
8 innings	1-14	8-143
Game tied after 7 innings	1-1-1	22-25-1
8 innings	2-1-1	8-16-1
Extra Innings	2-1	13-19
1-run games	6-2	52-46
2-run games	1-1	3-18
3-run games	3-0	27-23
Games decided by 5+ runs	7-9	107-59
vs. LH Starter	5-3	71-54
vs. RH Starter	16-12-1	173-124-1
More hits than opponent	16-2	179-31
Fewer hits than opponent	4-13	41-137
Hits are tied	1-0-1	21-12-1
AU has 10+ hits	14-3-1	148-65-1
Opp. has 10+ hits	5-10-1	58-111-1
Hit a home run	19-10-1	163-80-1
Opp. hits a home run	9-10-1	108-117-1
AU quality start	2-0	70-22
Opp. quality start	1-5	27-64
AU commits no errors	12-5	112-46
Opp. commits no error	8-9	70-91

By Day:

Sunday	1-4-1	36-34-1
Monday	0-0	3-2
Tuesday	6-2	51-20
Wednesday	2-0	20-7
Thursday	1-1	9-17
Friday	8-2	60-40
Saturday	3-6	60-56
Day Games (first pitch before 6 p.m.)	6-10-1	128-96-1
Night Games (first pitch after 6 p.m.)	15-5	115-83
Doubleheaders	1-3	27-19

By Month:

February	5-1-1	50-15-1
March	13-6	87-47
April	3-8	54-57
May	0-0	34-47
June	0-0	16-10

By Jersey:

White	3-0	60-33
Blue	9-4	52-37
Orange	1-1	50-36
Gray	2-5	30-43
Pinstripes	2-3-1	37-26-1
Cream Throwback	4-2	12-4

UNIVERSITY INFORMATION

Location	Auburn, Ala.
Enrollment	31,526
Founded	October 1, 1856
Nickname	Tigers
Colors	Burnt Orange and Navy Blue
President	Dr. Christopher B. Roberts
Athletics Director	John Cohen
Conference	Southeastern (SEC West)
Stadium / Capacity	Samford Stadium-Hitchcock Field at Plainsman Park / 4,096
Ticket Office Phone	855-282-2010

BASEBALL COACHING / SUPPORT STAFF

Head Coach	Butch Thompson (Birmingham-Southern, 1992)
Record at Auburn / Seasons	243-179-1 (.576) / 8th
Career Coaching Record / Seasons	282-200-1 (.585) / 9th
Assistant Coach	Karl Nonemaker (Vanderbilt, 2002)
Assistant Coach	Gabe Gross (Auburn, 2012)
Pitching Coach	Daron Schoenrock (Tennessee Tech, 1984)
Director of Player Development	Aaron Everett (UT Martin, 2012)
Director of Operations	Greg Drye (Southern Miss, 1998)
Athletic Trainer	Anthony Sandersen (South Dakota State, 2004)
Strength & Conditioning	Chris Joyner (Minnesota State - Mankato, 2001)

PROGRAM HISTORY

Modern Era Program Record (since 1949)	2,051-1,412-5 (.592)
College World Series Appearances / Last	6 / 2022
College World Series Record	4-12 (.250)
NCAA Regional Appearances / Last	23 / 2022
NCAA Regional Record	54-45 (.545)
NCAA Super Regional Appearances / Last	4 / 2022
NCAA Super Regional Record	5-6 (.455)
Last Postseason Opponent	Arkansas / 2022 College World Series
Result	Lost, 11-1

POSTSEASON HISTORY

College World Series Appearances: 6 (1967, 1976, 1994, 1997, 2019, 2022)

Super Regional Appearances: 4 (1999, 2018, 2019, 2022)

NCAA Regional Appearances: 23 (1963, 1967, 1976, 1978, 1987, 1989, 1993-95, 1997-2003, 2005, 2010, 2015, 2017, 2018, 2019, 2022)

NCAA Regional Titles: 8 (1967, 1976, 1994, 1997, 1999, 2018, 2019, 2022)

MEDIA RELATIONS

Baseball Contact: George Nunnelley, Asst. Director - Athletics Comm.

Cell: 502-609-9982

Email: gnnunnelley@auburn.edu

Twitter: @gnunnelley

Associate AD: Kirk Sampson

2023 AUBURN BASEBALL ROSTER

No.	Name	Pos.	Cl.	B/T	Ht.	Wt.	Exp.	Hometown (Previous School)
1	Caden Green	IF	Jr.	R/R	5-11	164	JC	Tulsa, Okla. (Seminole State)
2	Josh Hall	OF	Gr.	L/R	5-9	174	2L	Homewood, Ala. (Ole Miss)
3	Chris Stanfield	OF	Fr.	R/R	6-1	189	FR	Tallahassee, Fla. (Chiles)
4	Carter Wright	C	Jr.	R/R	6-0	195	JC	Blairsville, Ga. (Iowa Western)
5	Kason Howell	OF	5th	R/R	6-0	178	4L	Argyle, Texas (Liberty Christian)
6	Ryan Dyal	C	R-Jr.	L/R	5-10	197	2L	Senoia, Ga. (East Coweta)
7	Cole Foster	IF	Jr.	S/R	6-1	193	2L	Plano, Texas (Plano Senior)
8	Bryson Ware	IF/OF	Sr.	R/R	6-2	193	2L	Madison, Miss. (Pearl River)
9	Brody Moss	IF	So.	L/R	5-11	183	1L	Helena, Ala. (Helena)
10	Brody Wortham	IF	Gr.	R/R	6-1	187	TR	Wedowee, Ala. (West Georgia)
11	Gavin Miller	IF	Fr.	R/R	5-11	192	HS	Oakdale, Pa. (West Allegheny)
12	Drew Nelson	LHP/OF	Fr.	L/L	5-11	198	HS	Troy, Ala. (Pike Liberal Arts)
14	Justin Kirby	OF	Gr.	R/R	5-11	203	TR	Alpharetta, Ga. (Kent State)
16	Cam Hill	IF	Jr.	L/L	6-4	219	2L	Madison, Ala. (Bob Jones)
17	Trevor Horne	RHP	R-Fr.	L/R	6-3	203	RS	Phenix City, Ala. (Glenwood Academy)
18	Ike Irish	C	Fr.	L/R	6-2	202	HS	Hudsonville, Mich. (St. Mary's Prep)
20	Tommy Sheehan	LHP	Gr.	L/L	6-0	210	1L	Brielle, N.J. (Notre Dame)
21	Tommy Vail	LHP	Gr.	R/L	5-11	190	TR	Seattle, Wash. (Notre Dame/TCU)
22	Hayden Murphy	RHP/IF	Fr.	R/R	6-3	185	HS	Chula, Ga. (Tiftarea Academy)
23	Parker Carlson	RHP	So.	R/R	6-1	184	1L	Mobile, Ala. (Faith Academy)
24	Nate LaRue	C	Sr.	R/R	6-3	223	3L	Mobile, Ala. (McGill-Toolen)
25	Tanner Bauman	LHP	Jr.	L/L	6-4	208	JC	Jacksonville, Fla. (St. John's River State)
26	Cooper McMurray	IF	R-So.	L/L	6-3	258	TR	Tulsa, Okla. (Kansas)
27	Bobby Peirce	OF	R-Sr.	R/R	6-0	183	2L	Scottsdale, Ariz. (South Mountain)
28	Elliott Bray	RHP	Fr.	R/R	6-0	219	HS	Hartselle, Ala. (Hartselle)
29	Christian Herberholz	RHP	R-Jr.	R/R	5-11	197	JC	Scottsboro, Ala. (Southern Union)
31	Mike Bello	OF	So.	L/L	6-0	203	1L	Oak Ridge, N.J. (Pope John XXIII)
33	Will Cannon	RHP	So.	R/R	6-1	187	JC	Phenix City, Ala. (Northwest Florida State)
41	John Armstrong	RHP	So.	R/R	5-11	225	1L	Marietta, Ga. (Harrison)
43	Chase Isbell	RHP	Sr.	R/R	6-2	210	1L	Springville, Ala. (Samford)
44	Ryan Olson	RHP	Fr.	R/R	6-1	206	HS	Auburn, Ala. (Auburn)
45	Joseph Gonzalez	RHP	Jr.	R/R	6-4	233	2L	Humacao, P.R. (Leadership Christian Academy)
46	Chase Allsup	RHP	So.	R/R	6-1	238	1L	Dothan, Ala. (Dothan)
47	Cameron Keshock	RHP	Fr.	R/R	6-6	215	HS	Spanish Fort, Ala. (Spanish Fort)
51	Ty Mauldin	IF	Jr.	L/R	6-0	196	JC	Trussville, Ala. (Snead State)
54	Konner Copeland	LHP	Sr.	L/L	6-2	178	1L	Mobile, Ala. (Pensacola State)
77	Zach Crotchfelt	LHP	Fr.	L/L	6-2	210	HS	Jackson, N.J. (Jackson Memorial)

COACHES & STAFF

30	Butch Thompson	Head Coach
36	Karl Nonemaker	Assistant Coach
39	Gabe Gross	Assistant Coach
40	Daron Schoenrock	Pitching Coach
	Aaron Everett	Director of Player Development
	Greg Drye	Director of Operations
	Sara Elizabeth Jackson	Special Assistant to the Head Coach
	Chris Joyner	Strength & Conditioning
	Anthony Sandersen	Athletic Trainer
	Wyn Grantham	Athletic Trainer Intern

PRONUNCIATION GUIDE

Tanner BAUMAN BOW-man (of a boat)
 Ryan DYAL.....DIAL
 KASON Howell..... KAY-son
 Chase ISBELL.....IZ-bull
 Cameron KESHOCK..... KEY-shock
 Ty MAULDIN MALL-den
 Daron SCHOENROCK SHOW-in-rock
 Brody WORTHAM.....WORTH-um

30 BUTCH THOMPSON HEAD COACH

THE AUBURN SKIPPER

- Nine College World Series appearances / 18 postseason appearances
- 2013 National Runner-up (Mississippi State)
- 2001 National Champion (Birmingham-Southern)
- 2014 Baseball America/ABCA National Assistant Coach of the Year
- 2006 FCA Coach of the Year
- Coached 20 pitchers who went on to pitch in the Major Leagues
- Recruited and coached 38 pitchers who were drafted out of college that weren't drafted out of high school

Butch Thompson enters his eighth season at the helm of the program in 2023, posting a record of 222-164 in his first seven seasons. He has led the program to the College World Series in two of the last three postseasons.

Butch Thompson was named Auburn's head baseball coach on October 22, 2015 and enters his eighth season with the Tigers in 2023.

Thompson has returned the Tigers to prominence in seven seasons on The Plains as he has guided the team to a 222-164 overall record and has advanced to the NCAA Tournament four of the last five postseasons, including three Super Regional appearances in the last four years and two trips to the College World Series in the last three postseasons.

Thompson, who spent three seasons as an assistant coach and recruiting coordinator at Auburn from 2006-08, returned to The Plains after seven seasons at Mississippi State as both associate head coach and pitching coach.

A native of Amory, Miss., Thompson has coached 33 Division I All-Americans and 43 all-conference performers. He has seen 20 of his former pitchers called up to Major League Baseball, including 14 since 2014. Thompson has also turned 38 pitchers who went undrafted out of high school into MLB draft picks.

Along with his pitching pedigree, Thompson is also considered one of the top recruiters in the country. Since 2003, he has secured 15 recruiting classes that were ranked in the top 10 by either Baseball America or Perfect Game, including the program record No. 4 class in 2017 and No. 5 class in 2022. His classes signed from 2006-08 at Auburn each ranked in the top 18 nationally.

In 30 years of coaching at the collegiate level, including 21 in the Southeastern Conference, Thompson has coached nine College World Series participants, including leading the Tigers to the program's first trip to the College World Series in 22 years in 2019 and taking the team back for the second time in three seasons in 2022. Auburn is one of six programs to appear in two of the last three College World Series, and Thompson is one of five active SEC coaches who have taken their program to a pair of College World Series in a three-year span. Thompson has also coached one national champion and a national runner-up, won nine conference championships and made 18 postseason appearances.

Thompson was named the 2006 Fellowship of Christian Athletes SEC Coach of the Year while at Auburn and the 2014 Baseball America and American Baseball Coaches Association (ABCA) National Assistant Coach of the Year while at Mississippi State.

During his tenure with the Tigers, Thompson has led the team to three straight NCAA Tournament appearances from 2017-19 for the first time since 2001-03, including back-to-back super regionals in 2018 and 2019 for the first time in program history. Auburn has finished five of Thompson's seven seasons in the top 25, including three in the top 10. The No. 5 national ranking to finish 2022 was tied for the second highest mark in program history.

The 2022 season marked one of the most successful in recent program history as the Tigers went 43-22 overall and 16-13 in SEC play. The 43 wins were tied for the most since 1999, and the winning conference record marked the Tigers' third under Thompson after doing so just once from 2004-15.

Auburn went 37-18 in the regular season and lost back-to-back games on just three occasions before being selected as a regional host for the first time since 2010. The Tigers swept Southeastern, Florida State and UCLA in the regional, outscoring them 51-18 in the process, before becoming the first team to defeat Oregon State in a home super regional by taking down the Beavers in a dramatic winner-take-all game three. Auburn moved on to Omaha and defeated Stanford 6-2 to secure the program's first College World Series win since 1997.

In seven seasons at MSU, Thompson made four NCAA regional trips, two Super



Regionals, won the SEC Tournament and advanced to the College World Series finishing as NCAA runner-up in 2013. In three of his last four seasons in Starkville, the Bulldogs' staff ERA finished no higher than 3.06. Thompson's 2013 pitching staff was one of two nationally to finish in the top 15 in ERA, strikeouts per nine innings and hits allowed per nine innings.

In addition to his experience at Auburn and Mississippi State, Thompson also spent four seasons at Georgia from 2002-05, including a trip to the College World Series in 2004. While there, he guided the development of future Major Leaguers Josh Fields, Mitchell Boggs and Brooks Brown.

Thompson launched his coaching career as pitching coach and top assistant at Huntingdon College (Ala.) in 1993, before returning to his alma mater in Birmingham, where he helped lead the Panthers to back-to-back Southern States Conference Championships and in 1995 coached BSC to its first NAIA World Series berth.

Thompson left BSC briefly to serve as head coach at Jefferson State Community College in Birmingham in 1997. While at JSCC, he was honored as the Regional Tournament Coach of the Year, the ABCA Alabama Junior College Coach of the Year and the Southeast Region Coach of the Year after guiding JSCC to a 39-21 mark, the AJCAA Region 22 State Championship and a third-place finish in the NJCAA Division II World Series.

He returned to Birmingham-Southern as top assistant the following season, beginning a four-year run during the most successful span in BSC baseball history. The Panthers won 196 games and four TranSouth Conference Championships and made three-consecutive appearances in the NAIA World Series. BSC's 2001 team posted a school-best 55-11 mark and captured the NAIA National Championship.

In 2002, Thompson joined the SEC baseball coaching fraternity as a pitching coach and recruiting coordinator at Georgia and has been a part of the league for the past 17 seasons.

Thompson currently serves as the large-school representative for the Alabama Baseball Coaches Association and is an All-American committee member representing the South region for the ABCA.

Thompson prepped at Amory (Miss.) High School and later starred as a pitcher at Itawamba (Miss.) Community College from 1989-90. He is a member of both the ICC Athletic Hall of Fame (Class of 2014) and MACCC Hall of Fame (Class of 2021).

Thompson earned a Bachelor's Degree in History at BSC in 1992 and completed a Master's Degree in Sports Administration at UAB in 1996. He is married to the former Robin Ashe of Birmingham, Ala., and they are the parents of three daughters --- Anna, Olivia and Madelyn Gail.

HONORING AN AUBURN LEGEND

- Auburn unveiled a statue of Frank Thomas outside of Plainsman Park on Saturday, Apr. 8.
- Following a three-year career at Auburn when he hit .382 with 49 home runs and 205 RBI, Thomas was selected by the Chicago White Sox with the seventh overall pick in the 1989 MLB Draft and went on to enjoy a 19-year MLB career with the White Sox, Athletics and Blue Jays.
- Thomas is the only player in MLB history with seven straight seasons of 20 or more home runs, 100+ RBI, 100+ walks and a .300+ average.
- He was elected into the National Baseball Hall of Fame in his first year of eligibility in 2014 and remains the only SEC baseball player to earn the distinct honor.



NOTABLE QUOTES


"I'm so humbled, grateful and thankful for this distinct honor. I never imagined any of this when I started chasing my dream here at Auburn University. At Auburn I became a man. I was so blessed to have coaches who pushed me to new heights and instilled toughness and a will to win that I never knew existed until then. Auburn set me on a path to my hall of fame career that resulted from hard work, dedication and commitment. I learned there that there are no shortcuts to success and I carry that lesson with me today." ~ **Frank Thomas**

"To get to a day like this marks exponential growth and I know the best is yet to come. Our players, through their highest of highs of Omaha and through their grind of tough days, have examples. Frank, you're another example for us all. For our student-athletes, for our university, for our future generations." ~ **Butch Thompson**



WELCOME TO THE SHOW

- Former Auburn slugger Edouard Julien made his MLB debut with the Minnesota Twins on Wednesday, Apr. 12, becoming the 58th big leaguer in program history, including the seventh since Aug. 2020.
 - Case Mize (Tigers): Aug. 17, 2020
 - Ben Braymer (Nationals): Aug. 28, 2020
 - Josh Palacios (Blue Jays): Apr. 9, 2021
 - Keegan Thompson (Cubs): May 2, 2021
 - Gabe Klobosits (Nationals): July 30, 2021
 - Davis Daneil (Angels): June 11, 2021
 - Edouard Julien (Twins): Apr. 12, 2023
- Auburn's seven players called up to MLB since Aug. 2020 are tied for the second most in the Southeastern Conference.



- A two-year starter for the Tigers from 2018-19, Julien totaled 27 home runs and 126 RBI in his time on the Plains, marking the most RBI of any player in the Southeastern Conference during the span.
- Rated by MLB Pipeline as the Twins' No. 4 prospect and the No. 96 prospect in all of baseball, Julien is a .283 career minor league hitter with 48 doubles, 37 home runs and 142 RBI in 233 games at the start of his third professional season. His 215 walks and .437 on-base percentage since the start of the 2021 season are the best in minor league baseball during the span.
- Julien, who is a two-time MiLB.com Organizational All-Star and member of the 2022 MLB Pipeline All-Prospect Second Team, earned a spot on the Twins' 40-man roster entering 2023 and went 8-for-23 (.348) with three home runs and six RBI in eight games at Spring Training. He was selected to represent Team Canada at the World Baseball Classic, where he went 7-for-13 with two doubles, two home runs, five walks, five runs and a stolen base.
- Julien recorded his first career MLB hit with a single off the wall in an 11-2 win against the Yankees on Apr. 13. He came back around in the first inning and hit his first career MLB home run to left field.

NATIONAL POLLS

NEWS & NOTES

BASEBALL AMERICA

Apr. 17

1. LSU*
2. Florida*
3. Wake Forest
4. Vanderbilt
5. Arkansas*
6. South Carolina*
7. East Carolina
8. Coastal Carolina
9. Virginia
10. Campbell
11. Stanford
12. Kentucky
13. Louisville
14. Texas
15. Texas Tech
16. Miami
17. North Carolina
18. Arizona State
19. Oregon State
20. Oregon
21. Dallas Baptist
22. UTSA
23. UConn
24. Oklahoma State
25. Southern Miss

D1 BASEBALL

Apr. 17

1. LSU*
2. Wake Forest
3. Florida*
4. Vanderbilt
5. Arkansas*
6. South Carolina*
7. East Carolina
8. Virginia
9. Stanford
10. Coastal Carolina
11. Campbell
12. Louisville
13. Kentucky
14. Texas
15. UConn
16. Texas Tech
17. Miami
18. North Carolina
19. Arizona State
20. Boston College
21. Oregon State
22. UCLA
23. Oregon
24. Southern Miss
25. UTSA

USA TODAY

Apr. 17

1. LSU*
2. Wake Forest
3. Florida*
4. Vanderbilt
5. Arkansas*
6. South Carolina*
7. Virginia
8. East Carolina
9. Stanford
10. Louisville
11. Kentucky
12. Campbell
13. Coastal Carolina
14. Texas
15. UConn
16. North Carolina
17. Boston College
18. Miami
19. Texas Tech
20. Tennessee
21. Arizona State
22. UCLA
23. Oregon
24. Oklahoma State
25. Oregon State

NCBWA

Apr. 17

1. LSU*
2. Wake Forest
2. Florida*
4. Vanderbilt
5. Arkansas*
6. East Carolina
7. South Carolina*
8. Virginia
9. Louisville
10. Stanford
11. Campbell
12. Kentucky
13. Coastal Carolina
14. North Carolina
15. Texas
16. UConn
17. Boston College
18. Texas Tech
19. Arizona State
20. Miami
21. Tennessee
22. UCLA
23. Dallas Baptist
24. FGCU
25. Oregon

PERFECT GAME

Apr. 17

1. LSU*
2. Florida*
3. Wake Forest
4. Vanderbilt
5. Arkansas*
6. South Carolina*
7. East Carolina
8. Virginia
9. Stanford
10. Louisville
11. Kentucky
12. UCLA
13. Texas Tech
14. North Carolina
15. Campbell
16. Coastal Carolina
17. Boston College
18. Dallas Baptist
19. Tennessee
20. Indiana*
21. UConn
22. Oregon
23. Southern Miss
24. Miami
25. Texas

COLLEGIATE BASEBALL

Apr. 17

1. LSU*
2. Vanderbilt
3. Wake Forest
4. Arkansas*
5. Florida*
6. South Carolina*
7. Virginia
8. Arizona State
9. Kentucky
10. Louisville
11. Stanford
12. Texas
13. Cal State Fullerton
14. East Carolina
15. Miami
16. Oregon
17. North Carolina
18. UC Santa Barbara
19. TCU
20. Campbell
21. Texas Tech
22. Indiana State
23. Indiana*
24. Kent State
25. UTSA

AUBURN IN THE POLLS

BA D1 CB NC PG USA

Pre. 22 NR NR NR 17 NR
 2/20 23 NR NR NR 17 --
 2/27 23 NR NR NR 13 NR
 3/6 20 NR 20 NR 11 25
 3/13 NR NR 24 NR 18 NR
 3/20 NR NR NR NR NR NR

BA D1 CB NC PG USA

3/27 NR NR NR NR NR NR
 4/3 NR NR NR NR NR NR
 4/10 NR NR NR NR NR NR
 4/17 NR NR NR NR NR NR

SCOUTING THE BULLDOGS

- Mississippi State enters the weekend with a 22-15 overall record and 5-10 mark in SEC play after winning five of its last eight league games and each of its last two conference series at Alabama and vs. Ole Miss.
- Offensively, the team is fifth in the league with a .299 batting average and are hitting .269 in SEC play.
- Hunter Hines poses the biggest threat with a .336 average and team best 17 homers and 47 RBI. He ranks third and eighth in the league respectively in the categories.
- Mississippi State is 12th in the league with a 6.21 ERA and last with a 9.58 ERA in SEC games only. The Bulldogs also rank last in the conference with a .960 fielding clip.

SCORING APLENTY

- Auburn scored five or more runs in 14 straight games from Mar. 21 through Apr. 14 and has registered five or more runs in 15 of the last 17 games.
- The streak marked the longest since scoring five or more runs in 17 straight games at the end of the 2008 season and beginning of the 2009 season.

TALE OF TWO TAPES

- Through the middle game vs. Georgia on Mar. 24, Auburn started the season 16-0-1 when scoring four or more runs.
- Since that game against the Bulldogs, the Tigers are 5-7 when scoring four or more runs.

COMEBACK KIDS

- After winning 22 games in which they trailed last year, the Tigers have notched 10 comeback wins this season.
- Thirty-two of the Tigers' 64 wins since the start of last season are comebacks.

THREE KEYS TO THE GAME

- Auburn's points of emphasis this season are producing the biggest inning, fewest freebies and most baserunners.
- The team that has produced the biggest inning is 29-3 (.906). Five games have had an equal biggest inning with one ending in a tie and three in one-run wins, including two in extra innings.
- The team that has produced the most baserunners in a game is 29-7-1 (.797).
- The team that has issued the fewest freebies is 23-9-1 (.712). Four games have been tied on freebies.

RECORD WATCH

- Senior captain Kason Howell is third in program history and the NCAA active career leader in doubles (66).
 - Todd Faulkner (1998-01) - 71
 - Gabe Gross (1999-01) - 68
 - Kason Howell (2019-23) - 66
- He also ranks eighth in Auburn history and fifth among active NCAA players in at-bats (831).

DOUBLE TROUBLE

- Howell and freshman Ike Irish rank first and second in the league and fourth and seventh in the NCAA with 18 and 17 doubles, respectively, this season.
- As a team, the Tigers lead the SEC and rank 24th in the NCAA with 82 two-baggers.

WARE-ING 'EM OUT

- Coming into the year a .246 hitter in 92 games, Bryson Ware leads the team and ranks top 10 in the SEC in homers (15), RBI (45), slugging percentage (.754) and total bases (107) while hitting at a .359 clip.
- Ware reached base in a career best 35 straight games dating back to his final game played in 2022 through the series opener at Alabama on Apr. 14 and went on a career-best 18-game hit streak from Mar. 14-Apr. 14.
- His hit streak was the longest in the league at the time and the longest by an Auburn player since Anfernee Grier recorded a hit in 22 straight from 2015-16.
- He and LSU's Dylan Crews were the only two players to have reached in their team's first 34 games of the season.
- Ware was named the No. 4 third baseman in D1 Baseball's latest position power rankings and a Second Team Midseason All-American.

GOLDEN SPIKES WATCH LIST

- Ware was one of 45 student-athletes named to the Golden Spikes Award Midseason Watch List earlier this month.
- He is the sixth Auburn player since 2016 to earn the distinction - Anfernee Grier (2016), Keegan Thompson (2017), Casey Mize (2017, '18), Tanner Burns (2019), Sonny DiChiara (2022), Bryson Ware (2023).

BOBBY BARRELS

- Bobby Peirce registered Auburn's first five-hit game of the season and finished a homer shy of the cycle at Georgia Tech on Apr. 11.
- Peirce went on an 11-game hitting streak from Mar. 28-Apr. 15 and leads the team with a .396 average, 20 runs and 21 hits in 13 games since his streak began.

COOP COMES BACK CRUSHING

- Cooper McMurray returned to the lineup from an ankle injury with a pair of pinch hits vs. Georgia - single and two-RBI double.
- He has four doubles, four homers and 15 RBI in 15 games since his return.

WE WANNA BE LIKE IKE

- Ike Irish ranks third in the SEC and 26th in the country in hits (58), including fourth among freshmen nationally.
- He collected multiple hits in 13 of his first 17 career games and is tied with Florida's Jac Caglianone for the SEC lead with 21 multi-hit games this season.

HOWELL'S HOLDING IT DOWN

- Howell has started in 149 of the last 150 games dating back to 2021.
- With 227 career games played, Howell is 20 games shy of breaking the program record and is third among active NCAA Division I players in the category.

FOSTER CAUGHT FIRE

- Cole Foster registered back-to-back four-hit games on Mar. 8 and Mar. 10, becoming the first Auburn player since SEC Player of the Year Hunter Morris in 2010.
- Foster went on a career best 11-game hitting streak from Feb. 24-Mar. 17, hitting .523 (23-for-44) with 13 runs, three doubles, two homers and 16 RBI during the streak.
- He was rated by D1 Baseball as the No. 12 shortstop in the country and is on the Brooks Wallace Award Watch List.

VALIANT EFFORT FROM VAIL

- Graduate lefty Tommy Vail turned in 6.2 scoreless innings en route to earning his first SEC win in the series opener at Alabama.
- The outing marked the longest by an Auburn pitcher in SEC play since Joseph Gonzalez pitched 7.1 innings at Tennessee on May 1, 2022 and was the team's first quality start in SEC play this season.
- Vail is the only Auburn pitcher to have been in the rotation in each of the first five SEC weekend series.

CANNON CAN BRING IT

- Will Cannon made a pair of starts in weeks three and four of SEC play but returned to the bullpen last week and finished the middle series opener at Alabama.
- In his first start in an Auburn uniform, he held the nation's ninth highest scoring offense to one run in 4.0 innings.
- Cannon leads the team and ranks second in the league with a 2.35 ERA in SEC play.

FRESH FACES

- Twenty of Auburn's 37 players on the roster are new to the program this season.
- Auburn has started at least four new players in 32 straight games and in 35 of 37 contests this season.

FAB FIVE FROSH

- Auburn's five freshmen in Perfect Game's top 100 were the second most in the country.
 - Zach Crotchfelt; LHP; Jackson, N.J.
 - Ike Irish; C/DH; Hudsonville, Mich.
 - Gavin Miller; IF; Oakdale, Pa.
 - Hayden Murphy; RHP; Chula, Ga.
 - Chris Stanfield; OF; Tallahassee, Fla.

RECRUITING RANKINGS

- The Tigers 2022 incoming class was ranked unanimously in the top 10 by Perfect Game (No. 5), Baseball America (No. 6), Collegiate Baseball (No. 8) and D1 Baseball (No. 10).
- Perfect Game's No. 5 ranking is tied for the second highest in program history, trailing only the No. 4 class from 2017.
- Auburn's next two classes for 2023 and 2024 are also ranked in the top 10 by Perfect Game.

PRESEASON PROGNOSIS

- Despite being one of six programs in the country to advance to the College World Series twice in the last three postseasons - Auburn, Arkansas, Mississippi State, Texas, Stanford and Vanderbilt - the Tigers went unranked in four of the six major preseason polls and were voted on by league head coaches to finish sixth in the SEC West.

ACCOLADES FOR THE ASSISTANTS

- Assistant coaches Karl Nonemaker and Gabe Gross both took home hardware in 2022.
- Nonemaker was named the American Baseball Coaches Association NCAA Division I Assistant Coach of the Year and Gross earned Alabama Baseball Coaches Association Division I Assistant Coach of the Year honors.

SEC EXPERIENCE ON STAFF

- Auburn's coaching staff includes 43 years of experience as a SEC coach.
 - Butch Thompson: 21 years
 - Karl Nonemaker: 8 years
 - Gabe Gross: 7 years
 - Daron Schoenrock: 7 years

THE ROAD TO OMAHA

- Auburn advanced to the College World Series for the second time in the last three postseasons in 2022.
- The Tigers hosted a regional for the first time in 12 years and outscored the opponents by a combined score of 51-18, marking the most runs by a SEC team in a three-game regional.
- The team then became the first program to defeat Oregon State in a home super regional, and secured the program's first win in Omaha since 1997 with a 6-2 win against Stanford.

BIG SHOES TO FILL

- The Tigers have been tasked with replacing its top four hitters - Sonny DiChiara, Blake Rambusch, Brooks Carlson and Brody Moore - and five of its top pitchers - Mason Barnett, Trace Bright, Blake Burkhalter, Hayden Mullins and Carson Skipper - from 2022.

PACK OUT PLAINSMAN PARK

- Auburn has sold out of season tickets for the third straight season (2020, 2022-23), selling a record number in advance of 2023.
- Already with nine sellouts this season, including all three games in the first two home SEC series, seven of the team's nine remaining SEC home games are pre-sellouts, including all three games vs. Mississippi State this weekend.
- The program shattered the previous single-season attendance record from 2004 by more than 16,000, welcoming 127,947 fans through the gates of Plainsman Park in 2022.

THE LAST TIME...

BATTING SUPERLATIVES

5 hits in a game
6 hits in a game

Reached base 6 times
Reached base 7 times

4 runs in a game
5 runs in a game
6 runs in a game

10-game hitting streak
15-game hitting streak
20-game hitting streak
25-game hitting streak
30-game hitting streak

3 doubles in a game
4 doubles in a game

2 triples in a game
3 triples in a game

2 home runs in one game
3 home runs in one game

7 RBI in a game
8 RBI in a game
9 RBI in a game
10 RBI in a game

Grand slam home run
Inside-the-park home run
HR to begin game
Two HR in one inning
HR in consecutive at-bats
HR in three consecutive at-bats
HR in consecutive games
HR in three consecutive games
HR in three consecutive SEC games
HR in four consecutive games
HR in four consecutive SEC games
HR in five consecutive games
Walk-off HR
Pinch-hit HR
Pinch-hit grand slam
HR in first at-bat of season
HR in both games of DH

Hit for the cycle

Hit from both sides of plate
in same inning
Two hits in same inning

Stole home
Stole two bases in a game
Stole three bases in a game

Hit by a pitch 2 times in a game
Hit by a pitch 3+ times in a game

Scored 20 or more runs
Scored 25 or more runs
Scored 30 or more runs

Scored 5 runs in an Inning
Scored 6 runs in an Inning
Scored 7 runs in an Inning
Scored 8 runs in an Inning
Scored 9 runs in an Inning
Scored 10+ runs in an Inning
Recorded 10+ hits in an Inning
Scored in every inning

Recorded 15-19 hits
Recorded 20 or more hits

Hit 3 or more home runs in an inning
Hit 3 or more home runs in a game
Hit 5 or more home runs in a game
Hit 7 or more home runs in a game
Hit back-to-back home runs
Hit back-to-back-to-back home runs

Had 5 doubles
Had 6 doubles
Had 7 doubles
Had 8 doubles
Had 9+ doubles

Stole 5 bases in a game
Stole 6 bases in a game
Stole 7 bases in a game
Stole 8 bases in a game

Walked 10+ times
Did not strike out in a game

Bobby Peirce at Georgia Tech [5-for-5] (4/11/23)
Tyler Johnstone vs. Elon [6-for-7, 2B, 3B] (2/25/05)

Kason Howell vs. Florida State [4-5, 2 BB] (6/4/22)
Brody Moore vs. Florida State [5-5, 2BB] (6/4/22)

Brody Moore vs. Florida State (6/4/22)
Sonny DiChiara vs. Florida State (6/4/22)
Bryson Ware vs. Alabama A&M (2/24/21)

Bobby Peirce, 11 games (3/28-4/15/23)
Bryson Ware, 18 games (3/14-4/14/23)
A. Grier, 22 games, (5/31/15-3/22/16)
Justin Fradejas, 27 games (3/23-5/7/10)
Casey Dunn, 31 games (2/22 [G1]-4/15/97)

Kason Howell vs. Lipscomb (3/3/22)
Ken Dempsey vs. Georgia (1971)

Jay Gonzalez vs. Alabama State (2/28/12)
never

Cooper McMurray vs. Texas A&M (4/7/23)
Cole Foster vs. Southeastern (6/3/22)

Justin Kirby vs. USC (2/26/23)
Justin Bryant at Georgia (3/19/10)
Cole Foster vs. Southeastern (6/3/22)
Bob Berry vs. Huntington (4/15/82)

Justin Kirby vs. USC (2/26/23)
Kason Howell vs. Southeastern (3/11/23)
Ryan Bliss vs. #11 Ole Miss (5/25/21)
Cole Foster vs. Southeastern [1st] (6/3/22)
Bryson Ware at #3 Arkansas (3/18/23)
Edouard Julien (2/20-22/19)
Bryson Ware/Ike Irish (3/28-31/23)
Bryson Ware (3/25-31/23)
Trent Mummy (4/17-23/10)
Bryson Ware (3/3-7/23)
Mike Bianucci (5/2-9/08)
Tim Lemons (4/6-10/85)
Kason Howell vs. Yale (G1 - 2/26/22)
Cam Hill vs. Kentucky (3/26/21)
Edouard Julien vs. BYU (G1 - 3/3/18)
Steven Williams vs. Longwood (2/17/18)
Dylan Ingram at #7 Mississippi St. (4/29/17)

Judd Ward [3B, 1B, HR, 2B] vs. Illinois-Chicago (G1 - 2/15/20)

Cole Foster [1st inn.]
vs. Southeastern (6/3/22)
Cole Foster [HR, HR] vs. Southeastern [1st] (6/3/22)

Josh Hall vs. Kansas State (2/20/22)
Cole Foster vs. Samford (4/18/23)
Anfernee Grier vs. Southern (2/26/16)

Bryson Ware at #2 Florida (4/2/23)
Dan Glevenyak at Alabama (4) (4/11/14)

21 vs. Florida State (6/4/22)
25 vs. Longwood (2/17/18)
33 vs. Alabama A&M (2/24/21)

5, vs. Texas A&M (1st) (4/6/23)
6, vs. Samford (8th) (4/18/23)
7, vs. Lipscomb (1st) (3/4/23)
8, at UAB (5th) (3/19/19)
9, vs. Rhode Island (1st) (G1 - 3/5/22)
11, vs. Florida A&M (1st) (3/1/23)
11, vs. Furman (5th) (2/12/00)
vs. Coppin State (3/18/14)

17, vs. Lipscomb (3/4/23)
20, vs. Georgia Tech (3/14/23)

3, vs. Florida A&M [1st] (3/1/23)
3, at #2 Florida (4/2/23)
7, vs. Southeastern (6/3/22)
7, vs. Southeastern (6/3/22)
C. Foster & S. DiChiara vs. Southeastern (1st) (6/3/22)
R. Bliss, T. Miller & R. Woley vs. Texas A&M (1st) (5/15/21)

5, vs. Lipscomb (3/3/23)
6, vs. Jacksonville State (4/21/21)
7, vs. Chicago State (3/8/20)
8, vs. Lipscomb (3/4/23)
11, vs. Alabama A&M (2/24/21)

5, vs. Bethune-Cookman (5/6/14)
6, vs. #21 Tennessee (3/17/19)
7, vs. Presbyterian (5/8/12)
8, vs. Alcorn State (2/22/12)

11, vs. North Alabama (3/28/23)
vs. Belmont (3/11/12)

PITCHING SUPERLATIVES

INDIVIDUAL
Nine-inning no-hitter
Nine-inning no-hitter (combined)
Seven-inning no-hitter
Nine-inning perfect game
Seven-inning perfect game
Nine-inning one-hitter (individual)
Nine-inning one-hitter (combined)
Five-inning one-hitter
Nine-inning two-hitter

Complete game
Complete game shutout
Consecutive complete games

Struck out 10 batters
Struck out 11 batters
Struck out 12 batters
Struck out 13 batters
Struck out 15 batters

TEAM
Struck out 15+ batters
Struck out 20+ batters
Struck out 15 batters consecutive games
Shut out an opponent
Consecutive shutouts
Three straight shutouts
Shut out an SEC opponent
Shut out an SEC opponent on the road
Consecutive SEC shutouts
Consecutive SEC shutouts on the road
Was shut out
Was held to one hit
Was no hit

FIELDING SUPERLATIVES
2 errors in a game
3 errors in a game
4 errors in a game

3 double plays turned in a game
4 double plays turned in a game
5 double plays turned in a game

Triple play (Auburn)
Triple play (Opponent)

Threw a runner out at HP to end game

MISC. SUPERLATIVES
Won 10 or more consecutive games
Won 15 or more consecutive games
Won 8 or more consecutive SEC games
Lost 5 or more consecutive games

Home winning streak
Road winning streak
Season-opening winning streak

Extra-innings victory
Extra-innings loss

Swept a 3-game series
Swept a road series
Swept a road SEC series
Swept a SEC series
Swept a 4-game series
Swept a doubleheader

Allowed 3 runs or fewer in a three-game series
Allowed 3 runs or fewer in a four-game series
Allowed 3 runs or fewer in a SEC series
Allowed 4 runs or fewer in a series
Allowed 4 runs or fewer in a SEC series
Allowed 3 runs or fewer in a road series
Allowed 3 runs or fewer in a SEC road series

Overcome a deficit of 7+ runs

Won a 1-0 game
Lost a 1-0 game

Walk-off win
Walk-off loss

Casey Mize vs. Northeastern (3/9/18)
Mike Mueller [2.0], Lee Carter [1.0]
Brandon Channell [1.0], Reid Price [1.0], Andrew Skinner [1.0], Arnold Hughey [1.0], Ken Clayton [1.0], Cory Duedeit [0.2], Sean Jones [0.1]
vs. UAB (3/19/02)

Jason Johnson vs. LaGrange College (4/30/91)

Eric Brandon vs. Murray State (3/2/02)
Jason Johnson vs. LaGrange College (4/30/91)

Keegan Thompson vs. Presbyterian (3/1/14)
Tanner Burns [7.0], Cody Greenhill [2.0]
vs. Chicago State (3/6/20)

Kevin Davis [3.2], Jacob Milliman [1.1], vs. Radford (2/22/15)

Tanner Burns [9.0] vs. Cincinnati (3/1/19)

Drew Nelson vs. North Alabama [7] (3/28/23)
Jack Owen vs. UTSA (3/9/19)
K. Thompson vs. Arkansas & LSU (4/4 & 4/11/15)

10 by Mason Barnett vs. UCLA (6/5/22)
11 by Jordan Armstrong vs. Yale (2/25/22)
12 by Casey Mize at Kentucky (3/23/18)
13 by Casey Mize vs. Texas A&M (3/16/18)
15 by Tanner Burns vs. Cincinnati (3/1/19)

16, Bright [8], Sheehan [3], Burkhalter [5]
vs. Stanford (6/20/22)
20, Fuller [4], Watson [4], Anderson [3], Greenhill [4],
Skipper [3], Wade [2] vs. #9 Arkansas (4/5/19)
vs. Ga State, at Missouri (4/5-7/16)
2-0 vs. South Carolina (4/24/22)
16-0 / 12-0 [7] vs. Rhode Island (3/5/22)
2-0 vs. UTSA / 5-0 vs. UTSA (3/6-9/19)
2-0 vs. South Carolina (4/24/22)
3-0 at Missouri (5/21/21)
5-0 and 4-0 at Miss. State (3/27-28/15)
5-0 and 4-0 at Miss. State (3/27-28/15)
5-0 at #3 Arkansas (3/19/23)
vs. #24 Missouri (4/1/18)
vs. #13 Arkansas (5/25/17)

Jake Wyandt vs. #1 Ole Miss (3/17/22)
Luke Jarvis vs. Presbyterian (3/11/17)
Brett Burnham at Alabama (4/5/00)

vs. Texas A&M (4/7/23)
at #1 Arkansas (4/3/21)
never

vs. Memphis (5/22/78)
at Florida [4th] (3/15/08)

Bryson Ware at Mississippi State (4/17/22)

15 (2/24-3/22/19)
15 (2/24-3/22/19)
9 (4/1-21/95)
5 (4/2-11/21)

21 (1964-66)
14 (1967/1995)
17 (2/7-3/5/97)

7-6, vs. Georgia [11 inn.] (3/23/23)
8-12, at Georgia Tech [10 inn.] (4/11/23)

vs. Lipscomb (3/3-5/23)
at Alabama (4/20-21/18)
at Alabama (4/20-21/18)
vs. South Carolina (4/22-24/22)
Rhode Island (3/4-6/22)
Rhode Island (3/5/22)

2, vs. Chicago State (3/6-8/20)
3, vs. Rhode Island (3/4-6/22)
3, vs. Miss. State (3/27-29/15)
3, vs. UTSA (3/8-9/19)
4, vs. Georgia (4/23-25/15)
3, vs. Miss. State (3/27-29/15)
3, vs. Miss. State (3/27-29/15)

7 runs, [0-7, 12-11 (12)] vs. Georgia Tech (3/14/23)

vs. Mercer (5/30/15) [NCAA Regional]
vs. Ohio State (2/15/14)

vs. Georgia [11 inn.] (3/23/23)
at Georgia Tech [10 inn.] (4/11/23)

HITTER PROFILES

31 • MIKE BELLO OF

6-0 • 203 • 50 • Oak Ridge, NJ • Pope John XXIII

CAREER STATISTICS

YEAR	AVG	GP-GS	AB	R	H	2B	3B	HR	RBI	SB-A
2022	.253	43-27	99	18	25	4	0	1	12	1-1
2023	.167	14-5	30	4	5	0	0	0	3	0-0
TOTAL	.233	57-32	129	22	30	4	0	1	15	1-1

SEASON HIGHS

AB: 4, three times
R: 2, vs. USC (2/26)
H: 2, vs. GT (3/14)
2B: --
HR: --
RBI: 1, three times

CAREER HIGHS

5, two times
4, two times
3, two times
1, four times
1, at Texas A&M (3/26/22)
2, three times

6 • RYAN DYAL C

5-10 • 197 • R-JR • Senoia, GA • East Coweta

CAREER STATISTICS

YEAR	AVG	GP-GS	AB	R	H	2B	3B	HR	RBI	SB-A
2021	.200	31-22	70	18	14	2	0	3	7	1-1
2022	.217	32-27	92	23	20	4	0	4	26	0-0
2023	.240	11-7	25	4	6	0	0	0	3	0-0
TOTAL	.214	74-56	187	45	40	6	0	7	36	1-1

SEASON HIGHS

AB: 5, vs. Southeastern (3/10)
R: 2, vs. FAMU (3/1)
H: 1, six times
2B: --
HR: --
RBI: 1, three times

CAREER HIGHS

5, five times
3, two times
2, seven times
1, six times
1, seven times
4, vs. Rhode Island (3/6/22)

7 • COLE FOSTER IF

6-1 • 193 • JR • Plano, TX • Plano Senior

- Went 3-for-4 with 3 R, 1 HR and 1 RBI vs. Samford (4/18)
- Has homered in two of the last four games and has driven in four during the span
- Ranked by D1 Baseball as the No. 12 SS in the country
- Named to the Brooks Wallace Award Watch List

CAREER STATISTICS

YEAR	AVG	GP-GS	AB	R	H	2B	3B	HR	RBI	SB-A
2021	.292	15-4	24	5	7	3	0	0	1	0-0
2022	.272	52-51	169	40	46	11	0	9	47	2-4
2023	.338	34-34	133	36	45	9	0	5	27	3-5
TOTAL	.298	102-90	329	81	98	23	0	14	75	5-9

SEASON HIGHS

AB: 6, at Georgia Tech (4/11)
R: 3, five times
H: 4, two times
2B: 1, nine times
HR: 1, five times
RBI: 4, vs. Southeastern (3/10)

CAREER HIGHS

6, two times
4, vs. Southeastern (6/3/22)
4, three times
2, vs. Stanford (6/20/22)
3, vs. Southeastern (6/3/22)
9, vs. Southeastern (6/3/22)

1 • CADEN GREEN IF

5-11 • 164 • JR • Tulsa, OK • Seminole State

- Has started in 16 straight games at 2B
- Drove in a pair of runs in the opener at Alabama and matched a season-high with two hits in the finale
- Ranks 3rd on the team w/ a .263 AVG in 13 SEC starts

CAREER STATISTICS

YEAR	AVG	GP-GS	AB	R	H	2B	3B	HR	RBI	SB-A
2021*	.448	39-/	125	38	56	16	2	9	44	8-11
2022*	.425	48-/	181	66	77	22	2	13	49	12-16
2023	.258	32-29	93	19	24	4	0	2	12	2-3
TOTAL	.393	119-29	399	123	157	42	4	24	105	22-30

SEASON HIGHS

AB: 6, vs. GT (3/14)
R: 2, three times
H: 2, five times
2B: 1, four times
HR: 1, two times
RBI: 2, at Florida (4/2)

CAREER HIGHS

6, three times
4, vs. Rose State (3/5/22)
5, at Western OK State (3/29/22)
2, seven times
1, 24 times
5, vs. Murray State (1/31/21)

2 • JOSH HALL OF

5-9 • 174 • GR • Homewood, AL • Ole Miss

CAREER STATISTICS

YEAR	AVG	GP-GS	AB	R	H	2B	3B	HR	RBI	SB-A
2019*	.171	54-9	35	12	6	0	1	1	7	10-11
2021	.326	20-10	43	10	14	2	2	0	9	5-6
2022	.269	18-6	26	5	7	1	0	0	2	1-1
2023	.267	18-3	15	4	4	0	0	0	4	1-1
AU	.298	57-19	84	19	25	3	2	0	15	7-8
TOTAL	.260	111-28	119	31	31	3	3	1	22	17-19

SEASON HIGHS

AB: 5, three times
R: 3, two times
H: 4, vs. GT (3/14)
2B: 1, nine times
HR: 2, vs. USC (2/26)
RBI: 7, vs. USC (2/26)

CAREER HIGHS

6, eight times
4, two times
4, three times
2, five times
3, at Northern Illinois (4/19/22)
7, vs. USC (2/26/23)

SEASON HIGHS

AB: 5, vs. GT (3/14)
R: 2, vs. FAMU (3/1)
H: 3, vs. GT (3/14)
2B: --
HR: --
RBI: 2, two times

CAREER HIGHS

5, three times
3, vs. AAMU (2/23/21)
3, two times
1, three times
1, vs. Ark-Pine Bluff (3/20/19)
3, vs. AAMU (2/23/21)

16 • CAM HILL IF

6-4 • 219 • JR • Madison, AL • Bob Jones

CAREER STATISTICS

YEAR	AVG	GP-GS	AB	R	H	2B	3B	HR	RBI	SB-A
2021	.270	35-30	111	19	30	6	1	5	22	0-0
2022	.278	39-26	108	16	30	7	0	1	19	0-1
2023	.231	8-4	13	1	3	0	0	0	2	0-0
TOTAL	.272	82-60	232	36	63	13	1	6	43	0-1

SEASON HIGHS

AB: 3, vs. UNA (2/21)
R: 1, vs. UNA (2/21)
H: 1, three times
2B: --
HR: --
RBI: 2, vs. UNA (2/21)

CAREER HIGHS

5, six times
4, at Missouri (5/20/21)
3, four times
2, vs. Texas A&M (5/16/21)
1, six times
4, vs. Boston College (3/6/21)

5 • KASON HOWELL OF

6-0 • 178 • 5th • Argyle, TX • Liberty Christian

- Matched a season-high with 4 RBI vs. Samford (4/18)
- Is the NCAA active leader in career doubles (66) and ranks 3rd in Auburn history in the category
- Is 8th in program history in at-bats (831) and T-8th in games played (227)
- Has started 225 career games, including 149 of the last 150 dating back to 2021

CAREER STATISTICS

YEAR	AVG	GP-GS	AB	R	H	2B	3B	HR	RBI	SB-A
2019	.262	63-63	225	31	59	10	0	0	28	14-16
2020	.359	11-10	39	8	14	7	0	0	6	0-0
2021	.260	52-51	177	29	46	12	0	8	30	8-13
2022	.287	65-65	251	50	72	19	2	2	35	11-13
2023	.266	36-36	139	28	37	18	0	3	19	3-3
TOTAL	.274	227-225	831	146	228	66	2	13	118	36-45

SEASON HIGHS

AB: 7, vs. GT (3/14)
R: 3, two times
H: 3, two times
2B: 3, vs. Lipscomb (3/3)
HR: 1, three times
RBI: 4, two times

CAREER HIGHS

7, vs. GT (3/14/23)
3, six times
4, vs. Florida State (6/4/22)
3, two times
2, two times
5, at Missouri (5/20/21)

18 • IKE IRISH DH/C

6-2 • 202 • FR • Hudsonville, MI • St. Mary's Prep

- Is 9-for-21 (.429) in the last five games
- Leads the team and is tied with Florida's Jac Caglianone for the SEC lead with 21 multi-hit games
- Is 3rd in the SEC and 4th among freshmen nationally in hits (58)
- Ranks second to Howell for the SEC lead and is 7th in the NCAA in doubles (17)

CAREER STATISTICS

YEAR	AVG	GP-GS	AB	R	H	2B	3B	HR	RBI	SB-A
2023	.384	37-37	151	28	58	17	1	3	35	2-2

SEASON HIGHS

AB: 6, vs. GT (3/14)
R: 3, two times
H: 4, two times
2B: 2, two times
HR: 1, three times
RBI: 5, vs. North Alabama (3/28)

CAREER HIGHS

6, vs. GT (3/14/23)
3, two times
4, two times
2, two times
1, three times
5, vs. North Alabama (3/28/23)

14 • JUSTIN KIRBY OF

5-11 • 203 • GR • Alpharetta, GA • Kent State

- Reached base in 20 straight games until a pinch-hit strikeout in the finale at Alabama (4/16)

CAREER STATISTICS

YEAR	AVG	GP-GS	AB	R	H	2B	3B	HR	RBI	SB-A
2019*	.313	42/37	147	42	46	14	2	9	30	9-11
2020*	.189	12/12	37	3	7	3	0	0	2	0-0
2021*	.301	48/43	146	31	44	8	1	5	25	10-10
2022*	.323	53/51	198	44	64	17	1	15	45	14-20
2023	.260	34-33	123	26	32	9	1	8	27	6-6
TOTAL	.295	189-176	651	146	192	51	5	37	129	39-47

SEASON HIGHS

AB: 6, three times
R: 3, two times
H: 4, vs. GT (3/14)
2B: 1, nine times
HR: 2, vs. USC (2/26)
RBI: 7, vs. USC (2/26)

CAREER HIGHS

6, eight times
4, two times
4, three times
2, five times
3, at Northern Illinois (4/19/22)
7, vs. USC (2/26/23)

24 • NATE LARUE C

6-3 • 223 • SR • Mobile, AL • McGill-Toolen

- Leads the SEC in runners caught stealing (6) and is tied for the league lead in pickoffs (4)

CAREER STATISTICS

YEAR	AVG	GP-GS	AB	R	H	2B	3B	HR	RBI	SB-A
2020	.294	8-3	17	6	5	1	0	0	2	0-0
2021	.219	16-10	32	8	7	2	0	2	5	0-0
2022	.211	52-42	152	19	32	8	0	6	34	2-2
2023	.123	28-26	81	7	10	1	0	0	5	3-4
TOTAL	.191	104-81	282	40	54	12	0	8	46	5-6

SEASON HIGHS

AB: 5, at Florida (3/31)
R: 1, seven times
H: 1, 10 times
2B: 1, at Florida (4/1)
HR: --
RBI: 1, five times

CAREER HIGHS

5, six times
3, vs. Southeastern (6/3/22)
3, at Texas A&M (3/27/22)
2, vs. Arkansas (5/6/22)
2, vs. Southeastern (6/3/22)
5, at Texas A&M (3/27/22)

26 • COOPER McMURRAY IF

6-3 • 258 • R-SO • Tulsa, OK • Kansas

- Leads the team with a .310 AVG in SEC play and is second in HR (3) and RBI (12) despite missing much of the first two weekends
- Has 4 2B, 2 HR and 15 RBI in 15 games since his return to the lineup vs. Georgia (3/23)

CAREER STATISTICS

YEAR	AVG	GP-GS	AB	R	H	2B	3B	HR	RBI	SB-A
2022*	.248	42-33	113	16	28	6	0	9	19	0-0
2023	.258	22-20	62	16	16	4	0	6	21	0-0
TOTAL	.250	64-53	175	32	44	10	0	15	40	0-0

SEASON HIGHS

AB: 4, five times
R: 3, vs. USC (2/25)
H: 3, vs. USC (2/25)
2B: 1, four times
HR: 2, vs. Texas A&M (4/7)
RBI: 4, vs. Texas A&M (4/7)

CAREER HIGHS

6, vs. Oklahoma (4/23/22)
3, vs. USC (2/25/23)
3, two times
1, 10 times
2, two times
4, vs. Texas A&M (4/7/23)

11 • GAVIN MILLER IF

5-11 • 192 • FR • Oakdale, PA • West Allegheny

CAREER

3 • CHRIS STANFIELD OF

6-1 • 189 • FR • Tallahassee, FL • Chiles
 • Hit a two-run HR in the series opener at Alabama and went 2-for-5 with 3 BB and 4 R in the series
 • Is hitting .357 (5-for-14) with 6 R and 5 RBI in the last two SEC series

CAREER STATISTICS

YEAR	AVG	GP-GS	AB	R	H	2B	3B	HR	RBI	SB-A
2023	.320	29-20	75	14	24	4	2	2	16	3-3

SEASON HIGHS

AB: 5, two times	CAREER HIGHS
R: 2, three times	5, two times
H: 2, six times	2, three times
2B: 1, four times	2, six times
HR: 1, two times	1, four times
RBI: 2, six times	1, two times
	2, six times

8 • BRYSON WARE IF

6-2 • 211 • SR • Madison, MS • Pearl River
 • Went on a career-best 18-game hitting streak from 3/14-4/14, the longest in the league at the time
 • Reached in 34 straight games to start the season, joining LSU's Dylan Crew as the only other to do so
 • Ranks top 10 in the SEC in HR (15), RBI (45), slugging (.754) and total bases (107)
 • Named to Golden Spikes Award Midseason Watch List

CAREER STATISTICS

YEAR	AVG	GP-GS	AB	R	H	2B	3B	HR	RBI	SB-A
2020*	.321	16-7	53	14	17	3	3	5	17	4-5
2021	.254	43-37	138	36	35	6	1	6	26	4-5
2022	.234	49-23	94	23	22	8	2	1	21	4-4
2023	.359	37-37	142	37	51	9	1	15	45	4-6
AU	.289	129-97	374	96	108	23	4	22	92	12-15
TOTAL	.293	145-97	427	110	125	26	7	27	109	16-20

SEASON HIGHS

AB: 7, vs. GT (3/14)	CAREER HIGHS
R: 3, two times	7, vs. GT (3/14/23)
H: 3, four times	6, vs. AAMU (2/24/21)
2B: 2, two times	3, 10 times
HR: 2, at Arkansas (3/18)	2, at Arkansas (3/18/23)
RBI: 3, eight times	6, two times

10 • BRODY WORTHAM IF

6-1 • 187 • GR • Wedowee, AL • West Georgia
 • Came thru with a pinch-hit walkoff single in the 12th inning of the comeback win vs. GT (3/14)

CAREER STATISTICS

YEAR	AVG	GP-GS	AB	R	H	2B	3B	HR	RBI	SB-A
2019*	.317	30-20	82	19	26	5	0	1	14	2-3
2020*	.324	20-20	71	16	23	7	0	1	10	4-4
2021*	.411	41-41	163	37	67	13	1	4	26	10-12
2022*	.372	45-44	183	47	68	9	2	9	32	9-10
2023	.118	12-2	17	4	2	0	0	0	2	0-0
TOTAL	.360	148-127	516	123	186	34	3	15	84	25-29

SEASON HIGHS

AB: 4, vs. South Alabama (3/21)	CAREER HIGHS
R: 2, vs. South Alabama (3/21)	6, four times
H: 1, two times	3, six times
2B: --	5, at Mississippi College (4/2/21)
HR: --	2, three times
RBI: 1, two times	2, vs. North Georgia (3/30/22)
	5, vs. West Alabama (3/26/22)

4 • CARTER WRIGHT C

6-0 • 195 • JR • Blairsville, GA • Iowa Western
 • Is hitting .286 with 6 RBI since Mar. 21
 • Went 1-for-3 with 2 RBI in the middle game vs. TAMU
 • Drew a bases-loaded walk in the bottom of the 11th inning in the series opener vs. UGA (3/23)

CAREER STATISTICS

YEAR	AVG	GP-GS	AB	R	H	2B	3B	HR	RBI	SB-A
2021*	.353	43-7	119	34	42	8	0	0	27	0-0
2022*	.371	39-7	124	29	46	9	1	1	43	4-4
2023	.167	15-5	24	2	4	0	0	0	6	0-0
TOTAL	.345	95-5	267	65	92	17	1	1	76	4-4

SEASON HIGHS

AB: 4, vs. South Alabama (3/21)	CAREER HIGHS
R: 1, two times	5, seven times
H: 2, vs. South Alabama (3/21)	3, six times
2B: --	3, five times
HR: --	2, two times
RBI: 2, two times	1, at Southwestern (4/6/22)
	5, at Southwestern (4/6/22)

PITCHER PROFILES

46 • CHASE ALLSUP RHP

6-1 • 238 • SO • Dothan, AL • Dothan
 • Made his first start since Feb. 24 Tuesday at GT

CAREER STATISTICS

YEAR	ERA	W-L	G/S	IP	H	R	ER	BB	K	BAA
2022	3.38	1-0	23/0	29.1	24	15	11	17	36	.226
2023	8.02	0-0	13/3	21.1	33	20	19	18	24	.355
TOTAL	5.33	1-0	36/3	50.2	57	35	30	35	60	.286

SEASON HIGHS

IP: 3.2, vs. USC (2/24)	CAREER HIGHS
H: 5, two times	3.2, vs. USC (2/24/23)
R: 6, at Georgia Tech (4/11)	5, two times
ER: 6, at Georgia Tech (4/11)	6, at Georgia Tech (4/11/23)
K: 5, vs. Lipscomb (3/3)	6, at Georgia Tech (4/11/23)
BB: 4, at Georgia Tech (4/11)	5, two times
PC: 74, at Georgia Tech (4/11)	4, at Georgia Tech (4/11/23)
	74, at Georgia Tech (4/11/23)

41 • JOHN ARMSTRONG RHP

5-11 • 225 • SO • Marietta, GA • Harrison
 • Picked up his 2nd save vs. Samford (4/18)
 • Earned his sixth win of the season and struck out a season-high five in the middle game vs. Texas A&M
 • Leads the SEC and ranks 17th in NCAA in wins
 • Named to the NCBWA Stopper of the Year Watch List

CAREER STATISTICS

YEAR	ERA	W-L	G/S	IP	H	R	ER	BB	K	BAA
2022	4.28	1-0	19/0	19.0	20	13	9	11	21	.294
2023	4.66	1-1	17/1	31.1	33	21	17	13	29	.262
TOTAL	4.65	2-1	36/1	50.1	53	34	26	24	50	.273

SEASON HIGHS

IP: 3.1, two times	CAREER HIGHS
H: 7, at Florida (4/1)	3.1, two times
R: 7, at Florida (4/1)	7, at Florida (4/1/23)
ER: 4, at Florida (4/1)	7, at Florida (4/1/23)
K: 5, vs. Texas A&M (4/7)	4, two times
BB: 3, two times	5, vs. Texas A&M (4/7/23)
PC: 65, vs. Texas A&M (4/7)	3, two times
	65, vs. Texas A&M (4/7/23)

25 • TANNER BAUMAN LHP

6-4 • 208 • JR • Jacksonville, FL • St. John's River
 • Made a pair of apps and logged 3.1 IP at Alabama
 • Pitched a season-high 4.1 innings vs. Texas A&M (4/6)
 • Earned his first SEC win after holding Florida scoreless in 4.0 innings in relief (3/31)

CAREER STATISTICS

YEAR	ERA	W-L	G/S	IP	H	R	ER	BB	K	BAA
2021*	4.70	2-3	19/4	44.0	47	28	23	18	40	.267
2022*	5.91	3-10	16/14	77.2	96	69	51	34	100	.292
2023	4.97	2-1	10/3	29.0	29	17	16	16	27	.261
2023	6.12	2-1	12/3	32.1	33	23	22	19	30	.264
TOTAL	5.61	7-14	47/21	154.0	176	120	96	71	170	--

SEASON HIGHS

IP: 4.1, vs. Texas A&M (4/6)	CAREER HIGHS
H: 7, vs. Southeastern (3/10)	7.0, vs. Fla State Jacksonville (4/5/21)
R: 6, vs. Texas A&M (4/6)	11, at Central Florida (3/25/22)
ER: 6, vs. Texas A&M (4/6)	8, two times
K: 5, vs. Lipscomb (3/3)	6, four times
BB: 3, three times	11, vs. Seminole State (3/7/22)
PC: 82, vs. Texas A&M (4/6)	4, three times
	82, vs. Texas A&M (4/6/23)

33 • WILL CANNON RHP

6-1 • 187 • SO • Phenix City, AL • NW Florida State
 • Recorded the final two outs in the opener at Alabama
 • Leads the team and ranks 2nd in the league with a 2.35 ERA in SEC play - 5 appearances/2 starts
 • Earned the win in 3.0 IP in relief vs. UGA (3/23)
 • Matched a career best with 4.2 IP and a season best with 4 Ks at Arkansas (3/19)

CAREER STATISTICS

YEAR	ERA	W-L	G/S	IP	H	R	ER	BB	K	BAA
2022*	3.10	3-2	14/1	29.0	23	10	10	19	30	.213
2023	3.72	2-1	13/2	29.0	31	14	12	18	29	.282
TOTAL	3.41	5-3	27/3	58.0	54	24	22	37	59	--

SEASON HIGHS

IP: 4.2, at Arkansas (3/19)	CAREER HIGHS
H: 5, two times	4.2, two times
R: 4, at Georgia Tech (4/11)	5, two times
ER: 4, at Georgia Tech (4/11)	4, at Georgia Tech (4/11/23)
K: 4, two times	4, at Georgia Tech (4/11/23)
BB: 3, two times	5, vs. Chipola (4/9/22)
PC: 77, at Florida (3/31)	5, vs. Chipola (4/9/22)
	77, at Florida (3/31/23)

23 • P. CARLSON RHP

6-1 • 184 • SO • Mobile, Ala. • Faith Academy
 • Is 3rd on the team with 13 relief appearances
 • Is 1-0 with a 1.80 ERA, 1 SV and 11 Ks in his last 10.0 IP and 10 appearances
 • Matched a season-high with 1.2 IP at Alabama (4/15)
 • Earned his first career save vs. Texas A&M (4/7)

CAREER STATISTICS

YEAR	ERA	W-L	G/S	IP	H	R	ER	BB	K	BAA
2022	8.59	1-1	5/0	7.1	8	7	7	3	10	.267
2023	3.00	1-0	13/0	12.0	14	6	4	11	16	.280
TOTAL	5.12	2-1	18/0	19.1	22	13	11	14	26	.275

SEASON HIGHS

IP: 1.2, two times	CAREER HIGHS
H: 3, two times	3.0, vs. Rhode Island (3/6/22)
R: 3, vs. FAMU (3/1)	3, three times
ER: 1, four times	3, two times
K: 3, two times	3, vs. MTSU (3/13/22)
BB: 2, two times	4, vs. Rhode Island (3/6/22)
PC: 40, vs. Georgia (3/25)	2, three times
	40, two times

54 • K. COPELAND LHP

6-2 • 185 • SR • Mobile, AL • Pensacola State

CAREER STATISTICS

YEAR	ERA	W-L	G/S	IP	H	R	ER	BB	K	BAA
2020*	5.28	0-2	3/1	15.1	19	12	9	7	8	.297
2021*	1.74	7-1	12/8	57.0	43	14	11	16	81	.201
2022	4.20	3-0	9/2	15.0	20	11	7	8	19	.328
2023	10.53	1-1	10/4	19.2	34	23	23	9	20	.395
AU	7.79	4-1	19/6	34.2	54	34	30	17	39	.367
TOTAL	4.21	11-4	35/17	107.0	116	60	50	40	128	--

SEASON HIGHS

IP: 5.0, at JSU (3/8)	CAREER HIGHS
H: 6, vs. GT (3/14)	7.0, two times
R: 5, vs. GT (3/14)	11, at Chipola (3/20/21)
ER: 5, vs. GT (3/14)	5, vs. GT (3/14/23)
K: 6, two times	5, vs. GT (3/14/23)
BB: 3, at UAB (4/4)	12, at NW FL State (4/30/21)
PC: 66, vs. UNA (2/21)	3, at UAB (4/4/23)
	68, vs. Kennesaw St. (4/20/22)

77 • Z. CROTCHFELT LHP

6-2 • 210 • FR • Jackson, N.J. • Jackson Memorial
 • Started the midweek vs. Samford (4/18) and struck out three batters with two walks in the first inning
 • Pitched 3.0 scoreless IP with 4 Ks at Alabama (4/15)
 • Struck out four of the first six batters he faced
 • Is second on the team in Ks (34) and T-2nd in IP (32.1)
 • Ranked the No. 93 player in the 2022 class by PG

CAREER STATISTICS

YEAR	ERA	W-L	G/S	IP	H	R	ER	BB	K	BAA
2023	5.57	0-2	11/5	32.1	34	25	20	19	34	.268

SEASON HIGHS

IP: 5.0, vs. Southeastern (3/11)	CAREER HIGHS
H: 6, vs. Georgia (3/25)	5.0, vs. Southeastern (3/11/23)
R: 6, at Arkansas (3/18)	6, vs. Georgia (3/25/23)
ER: 4, two times	6, at Arkansas (3/18/23)
K: 5, two times	4, two times
BB: 3, two times	5, two times
PC: 82, vs. Southeastern (3/11)	3, two times
	82, vs. Southeastern (3/11/23)

45 • J. GONZALEZ RHP

6-4 • 233 • JR • Humacao, PR • Leadership CA
 • Turned in his 5th start of 5.0+ scoreless innings since the start of last season vs. Indiana (2/18)
 • In the second week of his rehab throwing program
 • Missed the last eight weekends w/ shoulder soreness
 • Rated the No. 20 starting pitcher and No. 28 college prospect for the 2023 MLB Draft by D1 Baseball

CAREER STATISTICS

YEAR	ERA	W-L	G/S	IP	H	R	ER	BB	K	BAA
2021	6.17	2-3	21/5	42.1	51	30	29	10	30	.293
2022	3.22	7-4	15/14	78.1	83	30	28	15	54	.276
2023	0.00	1-0	1/1	5.0	2	0	0	0	1	.125
TOTAL	4.08	10-7	37/20	125.2	136	60				

AUBURN IN THE NATIONAL AND SEC RANKINGS

(as of Apr. 20)

TEAM	TOTAL	NCAA	SEC
Doubles	82	24	1
41 JOHN ARMSTRONG Wins	6	17	1
5 KASON HOWELL Doubles	18	4	1
18 IKE IRISH Doubles	17	7	2
12 DREW NELSON Complete games	1	16	1
21 TOMMY VAIL Hits/9.0 IP	5.06	5	2
8 BRYSON WARE Home runs Total bases	15 107	14 19	6 5

29 • C. HERBERHOLZ RHP

5-11 • 197 • R-JR • Scottsboro, AL • Southern Union

- Made two apps and logged 6.0 IP with a 3.00 ERA at GT (4/11) and Alabama (4/16) last week
- Made his first SEC start in the finale vs. the Crimson Tide - 4.0 IP, 3 H, 2 R/ER, 3 BB, 4 K
- Is 2nd on the team with a 3.52 ERA in SEC play

CAREER STATISTICS

YEAR	ERA	W-L	G/S	IP	H	R	ER	BB	K	BAA
2020*	10.43	0-4	5/4	14.2	17	19	17	10	13	.288
2021*	13.50	0-0	1/0	0.2	0	1	1	1	1	.000
2022*	2.40	4-0	10/7	56.1	41	24	15	11	55	.179
2023	5.74	0-3	13/4	31.1	39	23	20	15	27	.317
TOTAL	4.63	4-7	29/15	103.0	97	67	53	37	97	--

SEASON HIGHS

IP: 4.0, two times
H: 6, two times
R: 4, vs. Lipscomb (3/4)
ER: 4, vs. Lipscomb (3/4)
K: 4, two times
BB: 3, two times
PC: 68, vs. USC (2/25)

CAREER HIGHS

7.2, at Beville State (4/15/22)
7, vs. Shelton State (3/31/22)
7, at Wallace State (3/24/22)
6, at N.C. State (2/23/20)
13, vs. Marion Military (3/17/22)
4, vs. Bradley (2/29/20)
78, vs. Evansville (2/16/20)

17 • TREVOR HORNE RHP

6-3 • 203 • R-FR • Phenix City, AL • Glenwood

- Matched a season high with 1.2 IP at UAB (4/4)
- Made a pair of scoreless appearances vs. SLU (3/10-11)
- Retired all four batters he faced with a K in the finale

CAREER STATISTICS

YEAR	ERA	W-L	G/S	IP	H	R	ER	BB	K	BAA
2023	8.68	0-0	8/0	9.1	10	9	9	6	9	.263

SEASON HIGHS

IP: 1.2, three times
H: 3, two times
R: 4, vs. Texas A&M (4/7)
ER: 4, vs. Texas A&M (4/7)
K: 3, vs. FAMU (3/1)
BB: 3, vs. Texas A&M (4/7)
PC: 40, vs. Texas A&M (4/7)

CAREER HIGHS

1.2, three times
3, two times
4, vs. Texas A&M (4/7/23)
4, vs. Texas A&M (4/7/23)
3, vs. FAMU (3/1/23)
3, vs. Texas A&M (4/7/23)
40, vs. Texas A&M (4/7/23)

43 • CHASE ISBELL RHP

6-2 • 210 • SR • Springville, AL • Samford

- Logged 1.1 IP at Alabama (4/16) after missing a weekend with an oblique injury
- Earned a save in back-to-back appearances vs. USA (3/21) and UGA (3/24)
- Pitched an immaculate inning vs. UNA (2/21)
- Named to the NCBWA Stopper of the Year Watch List

CAREER STATISTICS

YEAR	ERA	W-L	G/S	IP	H	R	ER	BB	K	BAA
2020*	3.38	1-0	5/0	5.1	3	4	2	7	6	.167
2021*	2.32	4-2	26/0	31.0	19	9	8	13	44	.173
2022	4.82	1-1	14/0	18.2	17	10	10	14	23	.243
2023	7.50	2-1	15/1	18.0	19	15	15	9	26	.268
AU	6.14	3-2	29/1	36.2	36	25	25	23	49	.255
TOTAL	4.32	8-4	59/1	73.0	58	38	35	43	99	--

SEASON HIGHS

IP: 3.1 vs. Lipscomb (3/4)
H: 4, vs. Lipscomb (3/4)
R: 4, vs. USC (2/26)
ER: 4, vs. USC (2/26)
K: 7, vs. Lipscomb (3/4)
BB: 2, at JSU (3/8)
PC: 56, vs. Lipscomb (3/4)

CAREER HIGHS

3.1, vs. Lipscomb (3/4/23)
5, vs. Vandy (4/9/22)
5, at LSU (4/1/22)
5, at LSU (4/1/22)
7, vs. Lipscomb (3/4/23)
3, at Samford (5/17/22)
57, at ETSU (5/21/21)

22 • HAYDEN MURPHY RHP

6-3 • 185 • FR • Chula, GA • Tiftarea Academy

- Has made an app in three straight SEC series
- Pitched a season-high 3.1 IP and earned his first career win in the midweek vs. Samford (4/18)
- Held South Alabama scoreless in his first 2.0 IP before allowing the first four batters of the 7th inning to reach

CAREER STATISTICS

YEAR	ERA	W-L	G/S	IP	H	R	ER	BB	K	BAA
2023	10.05	1-0	9/0	14.1	26	16	16	6	7	.394

SEASON HIGHS

IP: 3.1, vs. Samford (4/18)
H: 7, vs. Texas A&M (4/7)
R: 5, at Florida (4/2)
ER: 5, at Florida (4/2)
K: 2, three times
BB: 2, at Florida (4/2)
PC: 64, vs. Texas A&M (4/7)

CAREER HIGHS

3.1, vs. Samford (4/18/23)
7, vs. Texas A&M (4/7/23)
5, at Florida (4/2/23)
5, at Florida (4/2/23)
2, three times
2, at Florida (4/2/23)
64, vs. Texas A&M (4/7/23)

12 • DREW NELSON LHP

5-11 • 198 • FR • Troy, AL • Pike Liberal Arts

- Pitched 1.2 scoreless IP vs. Samford (4/18)
- Made his first SEC start in the middle game at Alabama
- Worked a 1-2-3 1st inning before trouble in the 2nd
- Pitched a 7.0 inning complete game vs. UNA (3/28)
- Leads the team with a 3.27 ERA since Mar. 11

CAREER STATISTICS

YEAR	ERA	W-L	G/S	IP	H	R	ER	BB	K	BAA
2023	5.92	2-3	11/4	24.1	17	17	16	16	24	.198

SEASON HIGHS

IP: 7.0, vs. North Alabama (3/28)
H: 4, vs. USC (2/26)
R: 4, two times
ER: 4, two times
K: 7, vs. North Alabama (3/28)
BB: 3, four times
PC: 93, vs. North Alabama (3/28)

CAREER HIGHS

7.0, vs. North Alabama (3/28/23)
4, vs. USC (2/26/23)
4, two times
4, two times
7, vs. North Alabama (3/28/23)
3, four times
93, vs. North Alabama (3/28/23)

44 • RYAN OLSON RHP

6-1 • 206 • FR • Auburn, AL • Auburn

CAREER STATISTICS

YEAR	ERA	W-L	G/S	IP	H	R	ER	BB	K	BAA
2023	21.60	0-0	3/0	1.2	6	4	4	2	3	.600

SEASON HIGHS

IP: 1.0, vs. FAMU (3/1)
H: 3, vs. Southeastern (3/11)
R: 3, vs. Southeastern (3/11)
ER: 3, vs. Southeastern (3/11)
K: 2, vs. FAMU (3/1)
BB: 2, vs. Indiana (2/19)
PC: 26, vs. FAMU (3/1)

CAREER HIGHS

1.0, vs. FAMU (3/1/23)
3, vs. Southeastern (3/11/23)
3, vs. Southeastern (3/11/23)
3, vs. Southeastern (3/11/23)
2, vs. FAMU (3/1/23)
2, vs. Indiana (2/19/23)
26, vs. FAMU (3/1/23)

20 • TOMMY SHEEHAN LHP

6-0 • 210 • Gr. • Brielle, NJ • Notre Dame

- Made his first app since Feb. 18 at UAB (4/4) and turned in 1.1 scoreless IP with 3 Ks
- Allowed just one earned run in his final seven appearances and 15.0 innings in 2022

CAREER STATISTICS

YEAR	ERA	W-L	G/S	IP	H	R	ER	BB	K	BAA
2018*	5.74	2-4	14/14	62.2	62	43	40	41	27	.264
2019*	4.58	5-6	15/15	92.1	100	62	47	23	62	.268
2020*	2.70	3-0	4/4	23.1	18	7	7	5	22	.202
2021*	6.75	0-1	2/2	8.0	10	6	6	5	10	.303
2022	4.28	2-0	16/3	33.2	25	18	16	22	29	.207
2023	13.50	0-1	4/1	2.2	3	4	4	6	6	.273
AU	4.95	2-1	20/4	36.1	28	22	20	28	35	.212
TOTAL	4.85	12-12	55/38	222.2	218	140	120	102	156	--

SEASON HIGHS

IP: 1.1, at UAB (4/4)
H: 2, vs. Texas A&M (4/7)
R: 3, vs. Texas A&M (4/7)
ER: 3, vs. Texas A&M (4/7)
K: 3, at UAB (4/4)
BB: 3, vs. Texas A&M (4/7)
PC: 36, vs. Texas A&M (4/7)

CAREER HIGHS

9.0, two times
13, vs. North Carolina (4/13/19)
11, vs. North Carolina (4/13/19)
8, vs. North Carolina (4/13/19)
9, at UAB (2/14/20)
6, vs. Purdue (2/24/18)
112, vs. North Carolina (4/13/19)

21 • TOMMY VAIL LHP

5-11 • 190 • Gr. • Seattle, WA • TCU/Notre Dame

- Is 2nd among active NCAA pitchers in H/9.0 IP (5.39) and 5th this season in the category (5.06)
- Is Auburn's only pitcher to start all five SEC weekends
- Turned in 6.2 scoreless IP in the opener at Alabama - marking the team's first quality start in SEC play

CAREER STATISTICS

YEAR	ERA	W-L	G/S	IP	H	R	ER	BB	K	BAA
2018*	3.90	3-2	27/1	27.2	24	16	12	24	30	.231
2019*	3.27	3-2	25/2	44.0	24	19	16	26	61	.157
2020*	2.08	3-0	7/0	17.1	5	6	4	3	24	.086
2021*	DNP-INJURED									
2022*	3.65	1-0	13/0	12.1	9	5	5	6	15	.205
2023	4.34	3-1	10/8	37.1	21	19	18	25	41	.164
TOTAL	3.57	12-5	82/11	138.2	83	65	55	84	171	--

SEASON HIGHS

IP: 6.2, at Alabama (4/14)
H: 7, vs. Georgia (3/23)
R: 5, two times
ER: 5, vs. Texas A&M (4/7)
K: 8, vs. UAB (3/7)
BB: 5, at Florida (4/2)
PC: 97, at Alabama (4/14)

CAREER HIGHS

6.2, at Alabama (4/14/23)
7, vs. Georgia (3/23/23)
5, two times
5, vs. Texas A&M (4/7/23)
9, vs. Toledo (2/22/20)
5, two times
97, at Alabama (4/14/23)

PITCHING CAREERS

CHASE ALLSUP'S AUBURN APPEARANCES

2022 - FRESHMAN YEAR												
Date	Opp (Res.)	DEC	QS	IP	H	R	ER	BB	SO	HR	ERA	NP
2/20	vs. Kansas State (W, 12-1)	-	-	1.0	0	0	0	0	3	0	0.00	14
2/25	YALE (W, 9-0)	-	-	1.0	0	0	0	2	2	0	0.00	25
3/2	UAB (W, 16-1)	-	-	1.0	0	0	0	1	2	0	0.00	20
3/9	vs. Tennessee Tech (W, 4-3)	-	-	2.0	2	0	0	1	3	0	0.00	39
3/13	MIDDLE TENNESSEE-G1 (W, 10-7)	-	-	1.1	3	1	0	1	3	0	0.00	35
3/18	#1 OLE MISS (W, 19-5)	-	-	1.1	2	4	2	2	2	1	2.35	49
3/26	at Texas A&M (L, 4-5 [11])	-	-	0.1	0	0	0	0	0	0	2.25	1
3/27	at Texas A&M (W, 13-9)	W	-	1.0	0	1	0	1	0	0	2.00	19
4/5	at UAB (W, 6-4)	S	-	2.1	2	1	1	0	2	1	2.38	34
4/12	SAMFORD (W, 4-1)	-	-	2.0	1	0	0	0	5	0	2.03	33
4/19	ALABAMA STATE (W, 6-5 [10])	-	-	0.2	0	0	0	2	0	0	1.93	15
4/22	SOUTH CAROLINA (W, 6-3)	-	-	0.2	0	0	0	0	0	0	1.84	5
4/26	at Jax State (W, 8-4)	-	-	2.2	2	1	1	0	3	1	2.08	31
4/30	at #1 Tennessee (W, 8-6)	-	-	1.1	2	1	1	1	1	0	2.41	41
5/6	#3 ARKANSAS (L, 8-11)	-	-	1.2	1	0	0	1	0	0	2.21	21
5/8	#3 ARKANSAS (L, 4-7)	-	-	0.2	1	1	1	2	0	0	2.57	22
5/14	ALABAMA (W, 6-4)	S	-	2.0	1	0	0	0	2	0	2.35	21
5/17	at Samford (W, 8-4)	-	-	1.0	1	0	0	1	2	0	2.25	21
5/20	at Kentucky (W, 6-3)	-	-	1.0	1	1	1	0	1	1	2.52	14
5/21	at Kentucky (L, 3-6)	-	-	2.0	2	1	1	0	2	0	2.67	28
5/25	vs. Kentucky (L, 1-3)	-	-	1.0	0	0	0	0	3	0	2.57	20
6/12	at #3 Oregon State (L, 3-4)	-	-	0.2	1	1	1	1	0	0	2.83	11
6/21	vs. Arkansas (L, 1-11)	-	-	0.2	2	2	2	1	1	0	3.38	21

2023 - SOPHOMORE YEAR

Date	Opp (Res.)	DEC	QS	IP	H	R	ER	BB	SO	HR	ERA	NP
2/17	*INDIANA (W, 8-4)	-	-	2.0	3	2	2	2	4	1	9.00	48
2/24	*USC (W, 5-3)	-	-	3.2	5	1	1	2	2	0	4.76	72
3/3	LIPSCOMB (W, 7-3)	S	-	3.0	1	1	1	2	5	1	4.15	55
3/7	UAB (W, 4-1)	S	-	3.1	3	1	1	1	3	0	3.75	46
3/11	SOUTHEASTERN (L, 3-8)	-	-	1.0	4	2	2	0	2	0	4.85	23
3/14	GEORGIA TECH (W, 12-11 [12])	-	-	0.2	4	3	3	0	0	0	6.59	20
3/19	at #3 Arkansas (L, 0-5)	-	-	0.1	4	2	2	0	1	0	7.71	19
3/24	GEORGIA (W, 6-3)	-	-	2.2	1	1	0	1	3	0	6.48	50
4/2	at #2 Florida (L, 8-17)	-	-	0.0	1	1	1	3	0	0	7.02	25
4/4	at UAB (L, 5-6)	-	-	1.0	1	0	0	0	1	0	6.62	13
4/7	TEXAS A&M (W, 10-9)	-	-	0.1	0	0	0	2	0	0	6.50	11
4/11	*at Georgia Tech (L, 8-12 [10])	-	-	3.0	5	6	6	4	3	2	8.14	74
4/16	at Alabama (L, 1-6)	-	-	0.1	1	0	0	1	0	0	8.02	12

JOHN ARMSTRONG'S AUBURN APPEARANCES

2022 - FRESHMAN YEAR												
Date	Opp (Res.)	DEC	QS	IP	H	R	ER	BB	SO	HR	ERA	NP
2/18	vs. Oklahoma (L, 0-3)	-	-	1.0	0	0	0	0	1	0	0.00	8
2/19	vs. #12 Texas Tech (W, 2-1)	-	-	0.2	0	0	0	0	1	0	0.00	13
2/25	YALE (W, 9-0)	-	-	0.2	0	0	0	0	2	0	0.00	9
2/26	YALE-G2 (L, 4-5 [10])	-	-	0.2	1	0	0	0	1	0	0.00	12
3/1	ALABAMA STATE (W, 13-7)	-	-	0.2	1	0	0	0	2	0	0.00	16
3/9	vs. Tennessee Tech (W, 4-3)	-	-	0.1	1	0	0	0	1	0	0.00	5
3/11	MIDDLE TENNESSEE (L, 8-10)	-	-	0.1	0	3	0	2	1	0	0.00	18
3/17	#1 OLE MISS (L, 6-13)	-	-	0.0	2	3	2	2	0	0	4.15	19
3/22	vs. South Alabama (W, 13-12)	-	-	0.1	0	0	0	0	0	0	3.86	4
3/29	JAX STATE (L, 2-5)	-	-	1.1	1	0	0	1	0	0	3.00	26
5/8	#3 ARKANSAS (L, 4-7)	-	-	2.2	0	0	0	1	4	0	2.08	40
5/13	ALABAMA (W, 3-2)	W	-	2.2	1	0	0	0	3	0	1.59	29
5/17	at Samford (W, 8-4)	-	-	2.1	1	0	0	0	3	0	1.32	29
5/20	at Kentucky (L, 1-5)	-	-	0.2	1	0	0	0	2	0	1.26	10
5/21	at Kentucky (L, 3-6)	-	-	0.0	3	2	2	1	0	0	2.51	11
6/4	FLORIDA STATE (W, 21-7)	-	-	2.0	3	1	1	1	0	0	2.76	24
6/11	at #3 Oregon State (W, 7-5)	-	-	1.0	0	0	0	1	0	0	2.60	15
6/12	at #3 Oregon State (L, 3-4)	-	-	0.2	2	0	0	0	0	0	2.50	9
6/21	vs. Arkansas (L, 1-11)	-	-	1.0	4	4	4	1	1	1	4.26	24

2023 - SOPHOMORE YEAR

Date	Opp (Res.)	DEC	QS	IP	H	R	ER	BB	SO	HR	ERA	NP
2/17	INDIANA (W, 8-4)	-	-	3.1	0	0	0	1	3	0	0.00	48
2/21	vs. North Alabama (W, 13-1)	-	-	1.1	1	0	0	0	2	0	0.00	18
2/24	USC (W, 5-3)	W	-	0.1	0	0	0	0	0	0	0.00	2
2/25	USC (W, 12-6)	W	-	1.2	1	3	3	3	1	0	4.05	34
3/3	LIPSCOMB (W, 7-3)	W	-	2.1	2	1	1	0	4	1	4.00	44
3/5	LIPSCOMB (W, 4-3)	W	-	3.0	0	0	0	0	2	0	3.00	43
3/10	SOUTHEASTERN (W, 7-1)	S	-	3.1	0	0	0	1	1	0	2.35	46
3/14	GEORGIA TECH (W, 12-11 [12])	-	-	1.0	3	1	1	0	2	0	2.76	18
3/17	at #3 Arkansas (L, 2-7)	-	-	2.0	5	3	2	1	2	0	3.44	51
3/21	vs. South Alabama (W, 6-5)	-	-	2.0	2	3	3	1	1	2	4.43	33
3/24	GEORGIA (W, 6-3)	W	-	2.2	5	0	0	1	0	0	3.91	39
4/1	*at #2 Florida (L, 5-12)	L	-	2.1	7	7	4	0	1	1	4.97	50
4/4	at UAB (L, 5-6)	-	-	0.0	1	0	0	0	0	0	4.97	2
4/7	TEXAS A&M (W, 10-9)	W	-	2.1	3	2	2	3	5	0	5.20	65
4/11	at Georgia Tech (L, 8-12 [10])	-	-	1.0	1	1	1	1	3	0	5.34	24
4/15	at Alabama (L, 2-4)	-	-	2.0	1	0	0	1	0	0	4.99	40
4/18	SAMFORD (W, 13-3 [8])	S	-	0.2	1	0	0	0	2	0	4.88	11

TANNER BAUMAN'S AUBURN APPEARANCES

2023 - JUNIOR YEAR												
Date	Opp (Res.)	DEC	QS	IP	H	R	ER	BB	SO	HR	ERA	NP
2/17	INDIANA (W, 8-4)	W	-	2.2	1	2	1	1	3	0	3.38	52
2/24	USC (W, 5-3)	-	-	3.2	1	2	2	3	3	0	4.26	52
3/3	*LIPSCOMB (W, 7-3)	-	-	3.2	4	1	1	1	5	1	3.60	73
3/10	*SOUTHEASTERN (W, 7-1)	-	-	4.0	7	1	1	1	3	0	3.21	75
3/14	GEORGIA TECH (W, 12-11 [12])	-	-	2.0	3	0	0	2	0	0	2.81	33
3/18	at #3 Arkansas (L, 3-9)	-	-	2.0	4	3	3	2	1	0	4.00	47

3/24	*GEORGIA (W, 6-3)	-	-	2.2	4	2	2	2	2	1	4.35	56
3/31	at #2 Florida (W, 10-1)	W	-	4.0	1	0	0	2	4	0	3.65	68
4/6	TEXAS A&M (L, 5-9)	L	-	4.1	4	6	6	3	4	2	4.97	82
4/11	at Georgia Tech (L, 8-12 [10])	-	-	0.0	0	0	0	1	0	0	4.97	5
4/14	at Alabama (W, 8-4)	-	-	1.2	2	4	4	3	2	0	5.87	56
4/16	at Alabama (L, 1-6)	-	-	1.2	2	2	2	0	1	0	6.12	29

WILL CANNON'S AUBURN APPEARANCES

2023 - SOPHOMORE YEAR												
Date	Opp (Res.)	DEC	QS	IP	H	R	ER	BB	SO	HR	ERA	NP
2/17	INDIANA (W, 8-4)	-	-	1.0	1	0	0	0	2	0	0.00	23
2/24	USC (W, 5-3)	S	-	1.1	2	0	0	1	1	0	0.00	26
2/25	USC (W, 12-6)	S	-	1.2	2	0	0	1	1	0	0.00	24
3/4	LIPSCOMB (W, 12-11)	W	-	2.0	2	1	1	2	2	0	1.50	36
3/8	at Jacksonville State (W, 6-3)	S	-	2.2	3	2	2	1	4	0	3.12	45
3/11	SOUTHEASTERN (L, 3-8)	-	-	1.0	4	3	1	1	1	1	3.72	30
3/14	GEORGIA TECH (W, 12-11 [12])	-	-	2.1	1	0	0	0	3	0	3.00	41
3/19	at #3 Arkansas (L, 0-5)	-	-	4.2	2	0	0	2	4	0	2.16	58
3/23	GEORGIA (W, 7-6 [11])	W	-	3.0	1	1	1	2	3	0	2.29	50
3/31	*at #2 Florida (W, 10-1)	-	-	4.0	5	1	1	3	2	0	2.28	77
4/6	*TEXAS A&M (L, 5-9)	-	-	3.0	5	2	2	1	3	0	2.70	72
4/11	at Georgia Tech (L, 8-12 [10])	L	-	1.2	2	4	4	3	2	1	3.81	30
4/14	at Alabama (W, 8-4)	-	-	0.2	1	0	0	1	1	0	3.72	23

PARKER CARLSON'S AUBURN APPEARANCES

2022 - FRESHMAN YEAR												
Date	Opp (Res.)	DEC	QS	IP	H	R	ER	BB	SO	HR	ERA	NP
2/23	TROY (W, 13-1)	-	-	1.0	0	0	0	0	1	0	0.00	8
2/26	YALE-G2 (L, 4-5 [10])	-	-	1.0	2	1	1	0	1	1	4.50	17
3/6	RHODE ISLAND (W, 14-1)	W	-	3.0	2	1	1	1	4	1	3.60	40
3/13	MIDDLE TENNESSEE-G1 (W, 10-7)	-	-	0.2	3	3	3	0	2	1	7.94	24
3/29	JAX STATE (L, 2-5)	L	-	1.2	1	2	2	2	2	0	8.59	34

2023 - SOPHOMORE YEAR

Date	Opp (Res.)	DEC	QS	IP	H	R	ER	BB	SO	HR	ERA	NP
2/19	INDIANA (L, 2-11)	-	-	0.2	3	1	1	0	1	0	13.50	18
2/26	USC (T, 12-12)	-	-	0.1	0	0	0	0	1	0	9.00	6
3/1	FLORIDA A&M (W, 18-8)	-	-	1.0	2	3	1	2				

3/16	at Lipscomb (W, 9-7)	-	-	1.1	1	0	0	0	1	0	2.61	17
3/19	at #4 Ole Miss (L, 0-1)	L	-	1.0	1	1	1	0	0	1	3.18	16
3/27	*KENTUCKY (L, 4-6)	L	-	4.0	8	5	5	2	4	0	5.28	71
4/3	*at #1 Arkansas (L, 5-6 [10])	-	-	5.0	2	2	5	1	0	0	4.87	86
4/11	*#4 MISSISSIPPI STATE (L, 10-19)	L	-	0.2	7	9	9	1	9	0	8.57	44
4/17	*at Alabama (L, 9-10)	-	-	1.1	4	3	3	0	0	0	9.27	29
4/21	JAX STATE (W, 8-7 [10])	-	-	3.1	3	0	0	0	3	0	8.06	55
4/25	#10 FLORIDA (W, 10-8 [7])	W	-	2.2	3	2	2	1	0	0	7.94	43
4/30	at #20 Georgia (W, 10-6 [14])	-	-	1.0	2	0	0	0	0	0	7.67	16
5/1	at #20 Georgia (W, 9-7)	-	-	2.2	3	2	2	0	3	1	7.59	29
5/7	LSU (L, 6-9)	-	-	3.1	3	1	1	0	4	0	7.13	51
5/12	at Samford (L, 1-6)	-	-	1.0	0	0	0	1	1	0	6.94	12
5/14	TEXAS A&M (W, 5-4)	-	-	1.0	0	0	0	0	0	0	6.75	9
5/16	TEXAS A&M (W, 8-5)	W	-	3.2	3	2	1	0	3	0	6.37	40
5/22	at Missouri (L, 6-7)	-	-	1.0	2	0	0	0	0	0	6.21	14
5/25	vs. #11 Ole Miss (L, 4-7)	-	-	0.1	0	0	0	0	0	0	6.17	3

2022 - SOPHOMORE YEAR

Date	Opp (Res.)	DEC	QS	IP	H	R	ER	BB	SO	HR	ERA	NP
2/19	*vs. #12 Texas Tech (W, 2-1)	W	-	5.0	3	0	0	3	5	0	0.00	81
2/26	*YALE (W, 4-3)	-	-	3.0	7	3	3	0	2	0	3.38	47
3/5	*RHODE ISLAND-G1 (W, 16-0)	W	X	6.2	5	0	0	1	8	0	1.84	89
3/13	*MIDDLE TENNESSEE-G1 (W, 10-7)	-	-	1.0	0	0	0	1	0	0	1.72	12
3/29	JAX STATE (L, 2-5)	-	-	1.2	0	0	0	0	0	0	1.56	13
4/2	*at #12 LSU (W, 6-4)	W	X	6.0	9	3	3	2	1	0	2.31	92
4/10	*#12 VANDERBILT (W, 8-2)	W	X	9.0	8	2	1	0	8	0	1.95	104
4/16	*at Mississippi State (W, 3-2)	W	X	8.0	7	2	2	0	6	2	2.01	110
4/24	*SOUTH CAROLINA (W, 2-0)	W	X	7.0	7	0	0	0	4	0	1.71	89
5/1	*at #1 Tennessee (L, 3-5)	L	-	7.1	7	5	5	1	2	2	2.30	91
5/7	*#3 ARKANSAS (L, 4-7)	L	-	2.2	9	5	5	0	0	1	2.98	53
5/21	*at Kentucky (L, 3-6)	-	-	5.0	3	0	0	2	3	0	2.74	79
6/4	*FLORIDA STATE (W, 21-7)	W	X	6.0	4	3	3	3	4	0	2.90	96
6/12	*at #3 Oregon State (L, 3-4)	L	-	5.1	7	3	2	0	5	2	2.95	77
6/18	*vs. Ole Miss (L, 1-5)	L	-	5.0	7	4	4	1	7	1	3.22	73

2023 - JUNIOR YEAR

Date	Opp (Res.)	DEC	QS	IP	H	R	ER	BB	SO	HR	ERA	NP
2/18	*INDIANA (W, 6-1)	W	-	5.0	2	0	0	0	1	0	0.00	41

CHRISTIAN HERBERHOLZ'S AUBURN APPEARANCES

2023 - REDSHIRT JUNIOR YEAR

Date	Opp (Res.)	DEC	QS	IP	H	R	ER	BB	SO	HR	ERA	NP
2/19	INDIANA (L, 2-11)	-	-	1.1	3	3	3	1	2	0	20.25	39
2/25	*USC (W, 12-6)	-	-	4.0	5	3	2	1	4	1	8.44	68
3/4	*LIPSCOMB (W, 12-11)	-	-	3.0	6	4	4	1	2	2	9.72	60
3/8	at Jacksonville State (W, 6-3)	-	-	0.1	1	1	0	0	1	0	9.35	13
3/11	*SOUTHEASTERN (L, 7-8)	L	-	3.0	6	3	3	1	3	0	9.26	65
3/18	at #3 Arkansas (L, 3-9)	-	-	2.0	0	0	0	0	3	0	7.90	25
3/23	GEORGIA (W, 7-6 [11])	-	-	3.0	2	1	1	0	0	0	7.02	25
3/25	GEORGIA L, 7-24 [8]	-	-	2.0	2	2	1	2	0	0	6.75	25
4/1	at #2 Florida (L, 5-12)	-	-	2.0	5	0	0	1	3	0	6.10	33
4/4	at UAB (L, 5-6)	L	-	2.1	4	2	2	2	1	0	6.26	32
4/7	TEXAS A&M (W, 10-9)	-	-	2.1	2	2	2	3	1	1	6.39	47
4/11	at Georgia Tech (L, 8-12 [10])	-	-	2.0	0	0	0	1	1	0	5.93	32
4/16	*at Alabama (L, 1-6)	L	-	4.0	3	2	2	3	4	0	5.74	55

TREVOR HORNE'S AUBURN APPEARANCES

2023 - REDSHIRT FRESHMAN YEAR

Date	Opp (Res.)	DEC	QS	IP	H	R	ER	BB	SO	HR	ERA	NP
2/19	INDIANA (L, 2-11)	-	-	1.2	1	0	0	0	0	0	0.00	23
3/1	FLORIDA A&M (W, 18-8)	-	-	1.0	1	1	1	0	3	1	3.38	14
3/10	SOUTHEASTERN (W, 7-1)	-	-	0.2	0	0	0	1	1	0	2.70	18
3/11	SOUTHEASTERN (L, 7-8)	-	-	1.1	0	0	0	0	1	0	1.93	19
3/14	GEORGIA TECH (W, 12-11 [12])	-	-	1.2	3	1	1	0	1	0	2.84	27
3/25	GEORGIA (L, 7-24 [8])	-	-	0.1	1	3	3	2	1	0	6.75	18
4/4	at UAB (L, 5-6)	-	-	1.2	1	0	0	0	1	0	5.40	32
4/7	TEXAS A&M (L, 6-12)	-	-	1.0	3	4	4	3	1	0	8.68	40

CHASE ISBELLS' AUBURN APPEARANCES

2022 - JUNIOR YEAR

Date	Opp (Res.)	DEC	QS	IP	H	R	ER	BB	SO	HR	ERA	NP
3/22	vs. South Alabama (W, 13-12)	-	-	1.0	1	0	0	0	1	0	0.00	18
3/26	at Texas A&M (L, 4-5 [11])	L	-	2.1	2	1	1	0	3	0	2.70	45
4/1	at LSU (L, 2-9)	-	-	0.2	3	5	5	2	0	0	13.50	27
4/5	at UAB (W, 6-4)	-	-	0.1	0	0	0	0	1	0	12.46	11
4/9	#12 VANDERBILT (L, 4-19)	-	-	1.0	5	3	3	0	1	0	15.19	31
4/15	at Mississippi State (L, 5-9)	-	-	1.0	1	0	0	1	2	0	12.79	21
4/22	KENNESAW STATE (W, 14-1)	-	-	1.0	0	0	0	1	1	0	11.05	15
4/29	at #1 Tennessee (L, 4-17)	-	-	1.0	1	0	0	0	1	0	9.72	12
5/7	#3 ARKANSAS (W, 5-3)	-	-	2.1	1	1	1	1	3	0	8.44	37
5/10	at Troy (W, 11-4)	W	-	1.0	0	0	0	1	1	0	7.71	17
5/17	at Samford (W, 8-4)	-	-	0.2	0	0	0	3	0	0	7.30	28
5/20	at Kentucky (L, 1-5)	-	-	2.0	2	0	0	1	3	0	6.28	32
6/12	at #3 Oregon State (L, 3-4)	-	-	2.2	0	0	0	2	4	0	5.29	41
6/21	vs. Arkansas (L, 1-11)	-	-	1.2	1	0	0	1	3	0	4.82	33

2023 - SENIOR YEAR

Date	Opp (Res.)	DEC	QS	IP	H	R	ER	BB	SO	HR	ERA	NP
2/18	INDIANA (W, 6-1)	-	-	1.2	2	1	1	1	2	0	5.40	36
2/21	vs. North Alabama (W, 13-1)	-	-	2.0	1	0	0	0	4	0	2.45	21
2/26	*USC (T, 12-12)	-	-	0.0	3	4	4	1	0	2	12.27	13
3/4	LIPSCOMB (W, 12-11)	-	-	3.1	4	2	2	0	7	1	9.00	56
3/8	at Jacksonville State (W, 6-3)	W	-	1.0	1	0	0	2	2	0	7.88	27
3/11	SOUTHEASTERN (L, 3-8)	L	-	1.1	2	3	3	0	1	0	9.64	25
3/14	GEORGIA TECH (W, 12-11 [12])	W	-	2.0	1	0	0	0	2	0	7.94	21
3/17	at #3 Arkansas (L, 2-7)	-	-	0.2	1	0	0	0	0	0	7.50	8
3/19	at #3 Arkansas (L, 0-5)	-	-	0.1	0	0	0	0	1	0	7.30	7
3/21	vs. South Alabama (W, 6-5)	S	-	1.0	0	0	0	0	1	0	6.75	11
3/24	GEORGIA (W, 6-3)	S	-	1.0	0	0	0	1	2	0	6.28	18

3/25	GEORGIA (L, 7-24 [8])	-	-	0.2	1	3	3	2	1	1	7.80	22
3/31	at #2 Florida (W, 10-1)	-	-	1.0	0	0	0	1	1	0	7.31	23
4/2	at #2 Florida (L, 8-17)	-	-	0.2	1	1	1	0	2	0	7.56	12
4/16	at Alabama (L, 1-6)	-	-	1.1	2	1	1	1	0	0	7.50	22

CAMERON KESHOCK'S AUBURN APPEARANCES

2023 - FRESHMAN YEAR

Date	Opp (Res.)	DEC	QS	IP	H	R	ER	BB	SO	HR	ERA	NP
3/1	FLORIDA A&M (W, 18-8)	-	-	0.0	2	4	4	1	0	0	99.00	10
3/11	SOUTHEASTERN (L, 7-8)	-	-	1.0	1	0	0	0	1	0	36.00	8
3/25	GEORGIA (L, 7-24 [8])	-	-	0.0	4	7	7	1	0	0	99.00	18

HAYDEN MURPHY'S AUBURN APPEARANCES

2023 - FRESHMAN YEAR

Date	Opp (Res.)	DEC	QS	IP	H	R	ER	BB	SO	HR	ERA	NP
2/19	INDIANA (L, 2-11)	-	-	0.2	1	0	0	0	0	0	0.00	9
2/26	USC (T, 12-12)	-	-	1.1	1	0	0	1	0	0	0.00	21
3/5	LIPSCOMB (W, 4-3)	-	-	1.2	3	1	1	0	0	0	2.45	28
3/11	SOUTHEASTERN (L, 3-8)	-	-	0.2	1	0	0	0	0	0	2.08	12
3/21	vs. South Alabama (W, 6-5)	-	-	2.0	3	2	2	1	0	1	4.26	32
4/2	at #2 Florida (L, 8-17)	-	-	1.0	3	5	5	2	2	2	9.82	22
4/7	TEXAS A&M (L, 6-12)	-	-	3.0	7	4	4	1	1	0	10.45	64
4/16	at Alabama (L, 1-6)	-	-	0.2	1	1	1	1	2	0	10.64	18
4/18	SAMFORD (W, 13-3 [8])	W	-	3.1	6	3	3	0	2	0	10.05	41

DREW NELSON'S AUBURN APPEARANCES

2023 - FRESHMAN YEAR

Date	Opp (Res.)	DEC	QS	IP	H	R	ER	BB	SO	HR	ERA	NP
2/19	*INDIANA (L, 2-11)	L	-	0.2	2	4	4	3	0	1	54.00	32
2/26	USC (T, 12-12)	-	-	1.2	4	4	4	0	1	0	30.86	26
3/11	SOUTHEASTERN (L, 7-8)	-	-	2.2	2	2	1	1	3	0	16.20	43
3/17	at #3 Arkansas (L, 2-7)	-	-	1.2	0	0	0	1	5	0	12.15	30
3/21	*vs. South Alabama (W, 6-5)	W	-	4.0	1	0	0	1	2	0	7.59	65
3/28	*NORTH ALABAMA (W, 14-1 [7])	W	X	7.0	3	1	1	1	7	0	5.09	93
4/2	at #2 Florida (L, 8-17)	L	-	1.0	1	3	3	1	1	0	6.27	29
4/6	TEXAS A&M (L, 5-9)</											

SUPERLATIVES AND MISCELLANEOUS NOTES

STARTS BY POSITION

STARTING PITCHER

Tommy Vail	8	6-2
Zach Crotchfelt	5	2-3
Konner Copeland	4	2-2
Christian Herberholz	4	2-2
Drew Nelson	4	2-2
Chase Allsup	3	2-1
Tanner Bauman	3	3-0
Will Cannon	2	1-1
John Armstrong	1	0-1
Jospeh Gonzalez	1	1-0
Chase Isbell	1	0-0-1
Tommy Sheehan	1	0-1

CATCHER

Nate LaRue	26	13-12-1
Ryan Dyal	5	3-2
Carter Wright	5	5-0
Ike Irish	1	0-1

FIRST BASE

Cooper McMurray	20	10-9-1
Ike Irish	12	6-6
Cam Hill	3	3-0
Brody Wortham	2	1-1

SECOND BASE

Caden Green	26	14-11-1
Brody Moss	7	5-2
Bryson Ware	4	2-2

THIRD BASE

Bryson Ware	33	19-13-1
Gavin Miller	4	2-2

SHORTSTOP

Cole Foster	34	20-13-1
Caden Green	3	1-2

LEFT FIELD

Chris Stanfield	19	11-8
Bobby Peirce	16	8-7-1
Mike Bello	1	1-0
Josh Hall	1	1-0

CENTER FIELD

Kason Howell	36	20-15-1
Chris Stanfield	1	1-0

RIGHT FIELD

Justin Kirby	31	18-12-1
Bobby Peirce	4	2-2
Josh Hall	2	1-1

DESIGNATED HITTER

Ike Irish	24	15-8-1
Mike Bello	4	0-4
Bobby Peirce	4	3-1
Ryan Dyal	2	2-0
Justin Kirby	2	1-1
Cam Hill	1	0-1

2023 AUBURN & OPPONENT HIGHS

TEAM BATTING

	AUBURN	OPPONENT
Runs in a game	18, vs. FAMU [7] (3/1)	24, Georgia (3/25)
Runs in an inning	11 [1st], vs. FAMU [7] (3/1)	16 [8th], Georgia (3/25)
Most Hits in a game	20, vs. Georgia Tech (3/14)	22, Georgia Tech (3/14)
Fewest Hits in a game	3, at Arkansas (3/19)	3, two times
Hits in an inning	7 [1st], vs. FAMU [7] (3/1)	8 [8th], Georgia (3/25)
2B in a game	8, vs. Lipscomb (3/4)	8, Georgia Tech (3/14)
3B in a game	1, seven times	1, three times
HR in a game	3, four times	4, Lipscomb (3/4)
SB in a game	3, at Alabam (4/16)	5, Texas A&M (4/7)
LOB in a game	15, vs. Georgia Tech (3/14)	14, Georgia (3/24)
K in a game	15, vs. Texas A&M (4/6)	14, two times
BB in a game	14, vs. FAMU [7] (3/1)	14, Florida (4/2)

TEAM PITCHING

	AUBURN	OPPONENT
K in a game	14, two times	15, Texas A&M (4/6)
BB in a game	14, at Florida (4/2)	14, FAMU (3/1)
Pitchers used	8, vs. Georgia Tech (3/14)	10, Georgia Tech (4/11)
Total Quality Starts	2	6

TEAM FIELDING

	AUBURN	OPPONENT
Errors in a game	4, vs. USA (3/21)	3, two times
DP turned in a game	3, two times	5, Alabama (4/15)

IND. BATTING

	AUBURN	OPPONENT
Hits in a game	5, Peirce at GT (4/11)	5, two times
Runs in a game	3, 17 times	5, Langford [UF] (4/2)
2B in a game	3, Howell vs. Lipscomb (3/3)	2, 11 times
3B in a game	1, seven times	1, three times
HR in a game	2, three times	2, four times
RBI in a game	7, Kirby vs. USC (2/26)	8, Heyman [UF] (4/2)
XBH in a game	3, two times	3, two times
SB in a game	2, three times	2, two times
BB in a game	3, six times	4, Seidl [UA] (4/16)
HBP in a game	2, two times	2, four times
K in a game	4, Kirby vs. Lipscomb (3/4)	3, 11 times
Hitting Streak	18, Ware (3/14-4/14)	3, 25 times
Consec. G w/HR	4, Ware (3/3-7)	2, four times

IND. PITCHING

	AUBURN	OPPONENT
K by a starter	8, Vail vs. UAB (3/7)	11, Dettmer [TAMU] (4/6)
K by a reliever	7, Isbell vs. Lipscomb (3/4)	7, Van Treek [LIP] (3/4)
BB by a starter	5, Vail at Florida (4/2)	6, Waldrep [UF] (4/1)
BB by a reliever	3, 11 times	5, Langley [FAMU] (3/1)
IP by a starter	7.0, Nelson vs. UNA (3/28)	7.0, Tucker [LIP] (3/5)
IP by a reliever	4.2, Cannon at Arkansas (3/19)	4.0, Van Treek [LIP] (3/4)

MISCELLANEOUS

	AUBURN
Biggest comeback win	7, vs. Georgia Tech (3/14)
Biggest blown lead loss	5, at Florida (4/2)
Largest margin of victory	13, vs. UNA [7] (3/28)
Largest margin of defeat	17, vs. Georgia (3/25)
Longest game, Time	4:33, vs. Georgia Tech (3/14)
Longest game, Time (9 inn)	3:48, vs. USC (2/26)
Shortest game, Time (9 inn)	2:13, vs. UAB (3/7)
Longest game, Innings	12, vs. Georgia Tech (3/14)
Largest crowd, Home	4,096, nine times
Largest crowd, Road	9,359, at Arkansas (3/18)
Largest crowd, Neutral	5,448, vs. UNA [7] (2/21)

STARTS BY ORDER

LEADOFF

Kason Howell	15	9-6
Cole Foster	13	5-8
Bobby Peirce	7	5-1-1
Mike Bello	1	1-0
Josh Hall	1	1-0

2ND SPOT

Cole Foster	19	13-5-1
Bobby Peirce	13	5-8
Brody Moss	2	2-0
Chris Stanfield	2	1-1
Mike Bello	1	0-1

3RD SPOT

Ike Irish	22	8-14
Justin Kirby	11	10-0-1
Bryson Ware	4	3-1

CLEANUP

Bryson Ware	19	6-13
Ike Irish	16	13-1-1
Justin Kirby	3	2-1

5TH SPOT

Justin Kirby	14	6-8
Bryson Ware	11	10-0-1
Cooper McMurray	10	3-7
Nate LaRue	2	2-0

6TH SPOT

Kason Howell	8	4-3-1
Chris Stanfield	7	4-3
Ryan Dyal	6	4-2
Justin Kirby	5	1-4
Cooper McMurray	5	3-2
Bobby Peirce	4	3-1
Cole Foster	1	1-0
Gavin Miller	1	1-0

7TH SPOT

Chris Stanfield	11	7-4
Kason Howell	11	5-6
Cooper McMurray	3	2-0-1
Gavin Miller	3	1-2
Caden Green	2	1-1
Cam Hill	2	2-0
Bryson Ware	2	1-1
Ryan Dyal	1	1-0
Cole Foster	1	1-0
Brody Moss	1	0-1

8TH SPOT

Nate LaRue	22	10-11-1
Carter Wright	4	4-0
Mike Bello	2	0-2
Josh Hall	2	1-1
Cam Hill	2	1-1
Cooper McMurray	2	2-0
Brody Wortham	2	2-0
Bryson Ware	1	1-0

9TH SPOT

Caden Green	27	14-12-1
Brody Moss	4	3-1
Kason Howell	2	2-0
Nate LaRue	2	1-1
Mike Bello	1	0-1
Carter Wright	1	1-0

PITCHING NOTES

2023 BULLPEN BY NUMBERS

Total App.....	129
Saves/Opp.....	10/11
IR/IRS.....	147/64
BA Against.....	.295
ERA.....	6.69

SAVES/OPP

Will Cannon.....	3/4
Chase Allsup.....	2/2
John Armstrong.....	2/2
Chase Isbell.....	2/2
Parker Carlson.....	1/1

INHERITED RUNNERS/SCORED

Chase Allsup.....	10/5
John Armstrong.....	26/4
Tanner Bauman.....	8/2
Will Cannon.....	19/10
Parker Carlson.....	22/11
Konner Copeland.....	5/5
Zach Crotchfelt.....	4/0
Christian Herberholz.....	12/5
Trevor Horne.....	7/3
Chase Isbell.....	18/7
Cameron Keshock.....	2/2
Hayden Murphy.....	10/7
Drew Nelson.....	4/3

1ST BATTER FACED/RETIRED

Chase Allsup.....	10/5
John Armstrong.....	16/12
Tanner Bauman.....	9/5
Will Cannon.....	11/6
Parker Carlson.....	13/7
Konner Copeland.....	6/2
Zach Crotchfelt.....	6/4
Christian Herberholz.....	9/6
Trevor Horne.....	8/6
Chase Isbell.....	14/9
Cameron Keshock.....	3/0
Hayden Murphy.....	9/6
Drew Nelson.....	7/3
Ryan Olson.....	3/1
Tommy Sheehan.....	3/2
Tommy Vail.....	2/1

RELIEF ERA

Tommy Vail.....	0.00
Parker Carlson.....	3.00
Will Cannon.....	3.68
John Armstrong.....	4.03
Tommy Sheehan.....	4.50
Christian Herberholz.....	4.67
Chase Isbell.....	5.50
Drew Nelson.....	6.17
Zach Crotchfelt.....	6.19
Chase Allsup.....	7.11
Tanner Bauman.....	7.36
Trevor Horne.....	8.68
Hayden Murphy.....	10.05
Konner Copeland.....	17.61
Ryan Olson.....	21.60
Cameron Keshock.....	99.00

2023 Auburn Baseball
Team Game-by-Game for Auburn (as of Apr 19, 2023)
Pitching (All games)

Date	Opponent	ip	h	r	er	bb	so	2b	3b	hr	wp	bk	hbp	dp	ibb	score	w-l	sv	era
Feb 17	INDIANA	9.0	5	4	3	4	12	0	0	1	0	0	3	0	0	8-4	1-0	0	3.00
Feb 18	INDIANA	9.0	4	1	1	3	5	1	0	0	0	0	1	2	0	6-1	2-0	0	2.00
Feb 19	INDIANA	9.0	14	11	11	7	7	4	0	1	1	0	1	0	0	2-11	2-1	0	5.00
Feb 21	vs North Alabama	7.0	5	1	1	0	12	3	0	0	0	0	0	0	0	13-1	3-1	0	4.24
Feb 24	USC	9.0	8	3	3	6	6	2	1	0	0	0	1	1	0	5-3	4-1	1	3.98
Feb 25	USC	9.0	9	6	5	7	8	2	0	1	0	0	0	1	0	12-6	5-1	2	4.15
Feb 26	USC	9.0	15	12	12	4	6	5	0	2	2	0	1	0	0	12-12	5-1	2	5.31
Mar 01	FLORIDA A&M	7.0	7	8	6	5	14	0	0	1	0	0	1	0	0	18-8	6-1	2	5.56
Mar 03	LIPSCOMB	9.0	7	3	3	3	14	2	0	3	0	0	1	1	0	7-3	7-1	3	5.26
Mar 04	LIPSCOMB	9.0	16	11	11	3	11	1	0	4	0	0	0	0	0	12-11	8-1	3	5.86
Mar 05	LIPSCOMB	9.0	6	3	3	4	7	0	0	1	3	0	1	0	0	4-3	9-1	3	5.59
Mar 07	UAB	9.0	3	1	1	3	11	0	0	0	1	0	0	0	0	4-1	10-1	4	5.19
Mar 08	at Jacksonville Stat	9.0	7	3	2	4	13	3	0	0	2	0	0	0	0	6-3	11-1	5	4.94
Mar 10	SOUTHEASTERN	9.0	7	1	1	3	7	1	0	0	1	0	4	0	0	7-1	12-1	6	4.65
Mar 11	SOUTHEASTERN	9.0	14	8	6	4	9	1	0	1	1	0	0	1	0	3-8	12-2	6	4.74
Mar 11	SOUTHEASTERN	9.0	13	8	7	3	9	4	0	0	2	0	2	0	0	7-8	12-3	6	4.89
Mar 14	GEORGIA TECH	12.0	22	11	11	1	12	8	0	0	0	0	1	2	0	12-11	13-3	6	5.15
*Mar 17	at Arkansas	8.0	8	7	6	7	11	1	0	1	0	0	1	0	0	2-7	13-4	6	5.23
*Mar 18	at Arkansas	8.0	9	9	6	3	9	3	0	1	0	0	1	0	0	3-9	13-5	6	5.30
*Mar 19	at Arkansas	8.0	9	5	5	3	8	2	0	1	0	0	3	2	0	0-5	13-6	6	5.32
Mar 21	vs South Alabama	9.0	6	5	5	3	4	0	0	3	2	0	1	0	0	6-5	14-6	7	5.30
*Mar 23	GEORGIA	11.0	10	6	6	4	10	3	0	0	1	0	0	0	0	7-6	15-6	7	5.28
*Mar 24	GEORGIA	9.0	10	3	2	5	7	2	0	1	2	0	2	1	0	6-3	16-6	8	5.14
*Mar 25	GEORGIA	8.0	20	24	22	9	10	3	0	3	2	0	2	0	0	7-24	16-7	8	5.87
Mar 28	NORTH ALABAMA	7.0	3	1	1	1	7	1	0	0	0	0	0	0	0	14-1	17-7	8	5.73
*Mar 31	at Florida	9.0	6	1	1	6	7	2	0	0	0	0	3	2	0	10-1	18-7	8	5.54
*Apr 1	at Florida	8.0	19	12	9	4	7	2	1	1	1	0	1	0	0	5-12	18-8	8	5.70
*Apr 02	at Florida	8.0	12	17	16	13	12	4	0	2	0	0	3	0	1	8-17	18-9	8	6.10
Apr 04	at UAB	8.1	11	6	6	5	9	1	0	0	2	0	1	0	1	5-6	18-10	8	6.11
*Apr 06	TEXAS A&M	9.0	11	9	9	5	9	3	0	3	3	0	1	1	0	5-9	18-11	8	6.21
*Apr 07	TEXAS A&M	9.0	12	9	9	13	8	1	0	3	1	1	0	3	0	10-9	19-11	9	6.30
*Apr 07	TEXAS A&M	9.0	14	12	11	12	7	2	0	0	4	0	0	3	0	6-12	19-12	9	6.45
Apr 11	at Georgia Tech	9.2	12	12	12	12	10	3	0	3	1	0	0	1	2	8-12	19-13	9	6.61
*Apr 14	at Alabama	9.0	5	4	4	8	7	0	0	0	0	0	3	1	0	8-4	20-13	9	6.53
*Apr 15	at Alabama	8.0	5	4	4	8	5	2	0	0	0	0	3	2	0	2-4	20-14	9	6.48
*Apr 16	at Alabama	8.0	9	6	6	6	7	1	1	0	0	0	1	0	0	1-6	20-15	9	6.49
Apr 18	SAMFORD	8.0	9	3	3	3	10	3	0	0	1	0	1	3	0	13-3	21-15	10	6.41
Totals		323.0	362	250	230	194	327	76	3	37	33	1	44	27	4	264-250	21-15	10	6.41

AUBURN STARTING PITCHER BREAKDOWN

Starter	GS	Quality Starts	Run Support	RS/Start	Auburn Record
Vail	8	--	40	5.0	6-2
Crotchfelt	5	--	7	1.4	2-3
Copeland	4	--	9	2.3	2-2
Herberholz	4	--	13	3.3	2-2
Nelson	4	1	19	4.8	2-2
Allsup	3	--	2	0.7	2-1
Bauman	3	--	4	1.3	3-0
Cannon	2	--	13	6.5	1-1
Armstrong	1	--	3	3.0	0-1
Gonzalez	1	--	4	4.0	1-0
Isbell	1	--	0	0.0	0-0-1
Sheehan	1	--	0	0.0	0-1

Auburn Overall Rankings

Category	Rank	No.
ERA	14th	6.41
Opp BA	14th	.284
Hits Allowed	14th	362
Walks	13th	194
Strikeouts	12th	327

Auburn SEC-Only Rankings

Category	Rank	No.
ERA	13th	8.09
Opp BA	14th	.308
Hits Allowed	14th	159
Walks	14th	106
Strikeouts	T-11th	124

AUBURN PITCHING BREAKDOWN

	W-L	ERA	IP	H	R	ER	BB	K	HR	AVG	W-L	ERA	IP	H	R	ER	BB	K	HR	AVG	
STARTERS	7-10	5.94	122.2	127	90	81	72	123	20	.265	HOME	16-6	6.42	206.0	239	158	147	112	206	25	.291
RELIEVERS	14-5	6.69	200.1	235	160	149	122	204	17	.295	ROAD	3-9	6.86	101.0	112	86	77	79	105	9	.284
TOTALS	21-15	6.41	323.0	362	250	230	194	327	37	.284	NEUT.	2-0	3.38	16.0	11	6	6	3	16	3	.183

HITTING NOTES

2023 MULTI-HIT GAMES

	2	3	4	5+	Total
Ike Irish	14	5	2	-	21
Bryson Ware	10	4	-	-	14
Cole Foster	5	4	2	-	11
Justin Kirby	7	-	1	-	8
Kason Howell	6	2	-	-	8
Bobby Peirce	4	3	-	1	8
Chris Stanfield	6	-	-	-	6
Caden Green	5	-	-	-	5
Cooper McMurray	1	1	-	-	2
Mike Bello	1	-	-	-	1
Josh Hall	-	1	-	-	1
Gavin Miller	1	-	-	-	1
Brody Moss	1	-	-	-	1
Carter Wright	1	-	-	-	1

CAREER AUBURN MULTI-HIT GAMES

	2	3	4	5+	Total
Kason Howell	43	18	1	-	62
Bryson Ware	21	8	-	-	29
Cole Foster	12	6	3	-	21
Ike Irish	14	5	2	-	21
Bobby Peirce	11	6	-	1	18
Cam Hill	13	4	-	-	17
Nate LaRue	8	1	-	-	9
Justin Kirby	7	-	1	-	8
Ryan Dyal	7	-	-	-	7
Josh Hall	5	2	-	-	7
Mike Bello	4	2	-	-	6
Chris Stanfield	6	-	-	-	6
Caden Green	5	-	-	-	5
Cooper McMurray	1	1	-	-	2
Gavin Miller	1	-	-	-	1
Brody Moss	1	-	-	-	1
Carter Wright	1	-	-	-	1

2023 MULTI-RBI GAMES

	2	3	4	5+	Total
Bryson Ware	6	8	-	-	14
Ike Irish	5	2	1	1	9
Cooper McMurray	4	2	1	-	7
Justin Kirby	2	3	-	1	6
Cole Foster	4	1	1	-	6
Chris Stanfield	6	-	-	-	6
Kason Howell	3	-	2	-	5
Bobby Peirce	2	2	-	-	4
Caden Green	2	-	-	-	2
Josh Hall	2	-	-	-	2
Carter Wright	2	-	-	-	2
Cam Hill	1	-	-	-	1
Gavin Miller	1	-	-	-	1
Brody Moss	1	-	-	-	1

CAREER AUBURN MULTI-RBI GAMES

	2	3	4	5+	Total
Bryson Ware	13	8	2	2	25
Kason Howell	14	7	2	1	24
Cole Foster	9	3	2	1	15
Cam Hill	7	3	1	-	11
Nate LaRue	9	1	-	1	11
Bobby Peirce	8	4	-	-	12
Ryan Dyal	5	3	1	-	9
Ike Irish	5	2	1	1	9
Cooper McMurray	4	2	1	-	7
Justin Kirby	2	3	-	1	6
Chris Stanfield	6	-	-	-	6
Josh Hall	4	1	-	-	5
Mike Bello	3	-	-	-	3
Caden Green	2	-	-	-	2
Carter Wright	2	-	-	-	2
Gavin Miller	1	-	-	-	1
Brody Moss	1	-	-	-	1

CAREER AUBURN STARTS

	Career	Consec.
Kason Howell	225	24
Bryson Ware	97	37
Cole Foster	90	20
Nate LaRue	82	5
Bobby Peirce	64	16
Cam Hill	60	-
Ryan Dyal	56	-
Ike Irish	37	37
Justin Kirby	33	1
Mike Bello	32	-
Caden Green	29	16
Cooper McMurray	20	13
Chris Stanfield	20	-
Josh Hall	19	-
Brody Moss	7	-
Carter Wright	5	-
Gavin Miller	4	-
Brody Wortham	2	-

TEAM NOTES

Auburn Overall SEC Rankings			Auburn SEC-Only Rankings		
Category	Rank	No.	Category	Rank	No.
Avg.	10th	289	Avg.	13th	237
Hits	7th	363	Hits	11th	118
2B	1st	82	2B	6th	26
HR	11th	47	HR	9th	19
BB	10th	185	BB	12th	62

2023 AUBURN HOME RUNS

No.	Player (#)	Opponent (Date)	Inn.	Outs	Pitcher
1	Justin Kirby (1)	Indiana (2/17)	1	0	4 Levy (R)
2	Justin Kirby (2)	Indiana (2/19)	0	0	8 Kraft (L)
3	Bobby Peirce (1)	North Alabama (2/21)	0	1	5 Malecha (R)
4	Bryson Ware (1)	North Alabama (2/21)	1	0	6 Malecha (R)
5	Justin Kirby (3)	USC (2/24)	0	2	7 Blum (R)
6	Bryson Ware (2)	USC (2/25)	1	2	8 Wisch (R)
7	Cooper McMurray (1)	USC (2/25)	1	2	8 Wisch (R)
8	Bryson Ware (3)	USC (2/26)	0	2	1 Hammond (R)
9	Justin Kirby (4)	USC (2/26)	2	2	2 Hammond (R)
10	Justin Kirby (5)	USC (2/26)	3	0	5 Sodersten (R)
11	Justin Kirby (6)	Florida A&M (3/1)	2	0	1 Tease (R)
12	Cooper McMurray (2)	Florida A&M (3/1)	2	0	1 Tease (R)
13	Cole Foster (1)	Florida A&M (3/1)	2	0	1 Langely (R)
14	Bryson Ware (4)	Lipscomb (3/3)	0	0	4 Dunkleberger (L)
15	Bryson Ware (5)	Lipscomb (3/4)	1	0	8 Kantola (R)
16	Bryson Ware (6)	Lipscomb (3/5)	2	2	8 Thompson (L)
17	Bryson Ware (7)	UAB (3/7)	1	1	4 Haines (R)
18	Cole Foster (2)	Southeastern (3/10)	2	2	6 Robb (R)
19	Chris Stanfield (1)	Southeastern (3/11)	1	1	2 Kinzeler (R)
20	Kason Howell (1)	Southeastern (3/11)	0	0	6 Landry (R)
21	Justin Kirby (7)	Georgia Tech (3/14)	1	0	5 Finateri (R)
22	Kason Howell (2)	at Arkansas (3/17)	0	2	3 Hollan (L)
23	Bryson Ware (8)	at Arkansas (3/18)	0	0	4 McEntire (R)
24	Bryson Ware (9)	at Arkansas (3/19)	0	0	6 McEntire (R)
25	Kason Howell (3)	vs. South Alabama (3/21)	2	1	3 Knowlton (R)
26	Caden Green (1)	Georgia (3/23)	0	1	5 Rhadans (R)
27	Bryson Ware (10)	Georgia (3/23)	0	0	6 Rhadans (R)
28	Ike Irish (1)	Georgia (3/24)	0	0	5 Woods (L)
29	Justin Kirby (8)	Georgia (3/24)	2	2	6 Woods (L)
30	Bryson Ware (11)	Georgia (3/25)	2	0	6 Rhadans (R)
31	Cole Foster (3)	North Alabama (3/28)	0	0	1 Brown (R)
32	Bryson Ware (12)	North Alabama (3/28)	0	2	3 Howard (R)
33	Ike Irish (2)	North Alabama (3/28)	2	1	5 Agosto (R)
34	Ike Irish (3)	at Florida (3/31)	1	1	1 Sproat (R)
35	Bryson Ware (13)	at Florida (3/31)	0	0	9 Jameson (R)
36	Bobby Peirce (2)	at Florida (4/1)	1	0	3 Waldrep (R)
37	Cooper McMurray (3)	at Florida (4/2)	0	0	2 Caglianone (L)
38	Caden Green (2)	at Florida (4/2)	1	0	4 Caglianone (L)
39	Bryson Ware (14)	at Florida (4/2)	2	2	5 Fisher (L)
40	Cooper McMurray (4)	Texas A&M (4/7)	2	2	1 Lamkin (L)
41	Cooper McMurray (5)	Texas A&M (4/7)	0	0	5 Sexton (R)
42	Bryson Ware (15)	at Georgia Tech (4/11)	1	0	9 Busse (R)
43	Chris Stanfield (2)	at Alabama (4/14)	1	2	2 Holman (R)
44	Cole Foster (4)	at Alabama (4/14)	1	1	9 Banks (R)
45	Bobby Peirce (3)	at Alabama (4/15)	0	1	7 Probst (R)
46	Cole Foster (5)	Samford (4/18)	0	0	3 Newman (R)
47	Cooper McMurray (6)	Samford (4/18)	0	1	7 Sanders (R)

AUBURN CAREER HOME RUN BREAKDOWN

	1R	2R	3R	GS	Career	Home	Road	Last
Bello	1	--	--	--	1	--	1	3/26/22
Dyal	3	3	--	1	7	6	1	3/17/22
Foster	6	3	4	1	14	10	4	4/18/23
Green	1	1	--	--	2	1	1	4/2/23
Hill	2	3	--	1	6	6	--	6/4/22
Howell	6	3	3	--	12	4	8	3/21/23
Irish	1	1	1	--	3	2	1	3/31/23
Kirby	2	2	3	1	8	8	--	3/24/23
LaRue	5	3	--	--	8	6	2	6/3/22
McMurray	3	1	2	--	6	5	1	4/18/23
Peirce	9	3	1	--	13	5	8	4/15/23
Stanfield	--	2	--	--	2	1	1	4/14/23
Ware	9	9	3	1	22	14	8	4/11/23

AUBURN HITTING STREAKS

	Current	'23	Career
Mike Bello	-	1	6
Ryan Dyal	-	3	4
Cole Foster	1	11	11
Caden Green	2	4	4
Josh Hall	-	1	4
Cam Hill	-	2	8
Kason Howell	8	8	9
Ike Irish	2	10	10
Justin Kirby	-	5	5
Nate LaRue	-	5	5
C. McMurray	1	6	6
Gavin Miller	-	2	2
Brody Moss	-	1	2
Bobby Peirce	1	11	11
Chris Stanfield	-	5	5
Bryson Ware	1	18	18
Brody Wortham	-	1	1
Carter Wright	-	2	2

AUBURN REACHED BASE STREAKS

	Current	'23	Career
Mike Bello	-	2	8
Ryan Dyal	-	3	15
Cole Foster	1	15	15
Caden Green	10	10	10
Josh Hall	-	1	5
Cam Hill	-	2	8
Kason Howell	17	17	23
Ike Irish	3	11	11
Justin Kirby	2	20	20
Nate LaRue	-	6	7
C. McMurray	2	14	14
Gavin Miller	-	4	4
Brody Moss	-	3	3
Bobby Peirce	13	13	20
Chris Stanfield	5	7	7
Bryson Ware	1	34	35
Brody Wortham	-	2	2
Carter Wright	-	5	5

BUNT HITS

Player	No.
Jason Hall	2
Kason Howell	2
Ike Irish	2
Bryson Ware	2
TOTAL	8

SAC BUNTS

Player	No.
Caden Green	3
Bryson Ware	3
Cole Foster	1
Justin Kirby	1
Nate LaRue	1
Chris Stanfield	1
TOTAL	10

SAC FLIES

Player	No.
Bryson Ware	4
Ike Irish	2
Bobby Peirce	2
Mike Bello	1
Cole Foster	1
Caden Green	1
Kason Howell	1
Nate LaRue	1
Cooper McMurray	1
Brody Moss	1
Carter Wright	1
TOTAL	16

OUTFIELD ASSISTS

Player	No.
Bobby Peirce	4
Chris Stanfield	2
Josh Hall	1
Kason Howell	1
Justin Kirby	1
TOTAL	9

PINCH HITS

Player	No.
Chris Stanfield	3
Cooper McMurray	2
Gavin Miller	2
Mike Bello	1
Cam Hill	1
Brody Wortham	1
TOTAL	10

AUBURN 2023 GAME-BY-GAME STARTING LINEUPS

DATE	OPP	1	2	3	4	5	6	7	8	9	SP
2/17	Indiana	Peirce	Foster	Irish	Kirby	LaRue	McMurray	Howell	Ware	Green	Allsup
2/18	Indiana	Peirce	Foster	Irish	Kirby	LaRue	Howell	Ware	Wortham	Green	Gonzalez
2/19	Indiana	Peirce	Foster	Irish	Kirby	McMurray	Howell	Ware	LaRue	Green	Nelson
2/21	vs. North Alabama	Peirce	Moss	Kirby	Irish	Ware	Dyal	Foster	Hill	Howell	Copeland
2/24	USC	Peirce	Moss	Kirby	Irish	Ware	Foster	Hill	LaRue	Howell	Allsup
2/25	USC	Peirce	Foster	Kirby	Irish	Ware	Howell	McMurray	LaRue	Moss	Herberholz
2/26	USC	Peirce	Foster	Kirby	Irish	Ware	Howell	McMurray	LaRue	Green	Isbell
3/1	Florida A&M	Hall	Foster	Kirby	Irish	Ware	Dyal	Howell	McMurray	Moss	Vail
3/3	Lipscomb	Howell	Foster	Kirby	Irish	Ware	Stanfield	McMurray	LaRue	Green	Bauman
3/4	Lipscomb	Howell	Foster	Kirby	Irish	Ware	Dyal	Stanfield	McMurray	Green	Herberholz
3/5	Lipscomb	Howell	Foster	Kirby	Irish	Ware	Stanfield	Hill	LaRue	Green	Crotchfelt
3/7	UAB	Howell	Foster	Kirby	Irish	Ware	Peirce	Stanfield	LaRue	Moss	Vail
3/8	at Jacksonville State	Bello	Foster	Kirby	Irish	Ware	Dyal	Stanfield	Wright	Green	Copeland
3/10	Southeastern	Howell	Foster	Kirby	Irish	Ware	Stanfield	Dyal	LaRue	Green	Bauman
3/11	Southeastern	Howell	Bello	Irish	Ware	Kirby	Stanfield	Moss	LaRue	Green	Crotchfelt
3/11	Southeastern	Howell	Stanfield	Irish	Ware	Kirby	Dyal	Miller	Hill	Green	Herberholz
3/14	Georgia Tech	Howell	Stanfield	Irish	Ware	Kirby	Miller	Green	Hall	LaRue	Vail
3/17	at Arkansas*	Howell	Foster	Irish	Ware	Kirby	Stanfield	Green	Hall	LaRue	Vail
3/18	at Arkansas*	Howell	Foster	Irish	Ware	Kirby	Dyal	Stanfield	Bello	Moss	Crotchfelt
3/19	at Arkansas*	Howell	Foster	Irish	Ware	Kirby	Stanfield	Miller	LaRue	Bello	Copeland
3/21	vs. South Alabama	Howell	Foster	Irish	Ware	Kirby	Stanfield	Miller	Wortham	Wright	Nelson
3/23	Georgia*	Howell	Foster	Ware	Irish	Kirby	Peirce	Stanfield	LaRue	Green	Vail
3/24	Georgia*	Howell	Foster	Ware	Irish	Kirby	Peirce	Stanfield	Wright	Green	Bauman
3/25	Georgia*	Howell	Foster	Ware	Irish	Kirby	Peirce	Stanfield	LaRue	Green	Crotchfelt
3/28	North Alabama	Foster	Peirce	Ware	Irish	Kirby	McMurray	Howell	Wright	Green	Nelson
3/31	at Florida*	Foster	Peirce	Irish	Ware	Kirby	McMurray	Howell	LaRue	Green	Cannon
4/1	at Florida*	Foster	Peirce	Irish	Ware	Kirby	McMurray	Howell	LaRue	Green	Armstrong
4/2	at Florida*	Foster	Peirce	Irish	Ware	Kirby	McMurray	Howell	LaRue	Green	Vail
4/4	at UAB	Foster	Peirce	Irish	Ware	McMurray	Kirby	Howell	LaRue	Green	Copeland
4/6	Texas A&M*	Foster	Peirce	Irish	Ware	McMurray	Kirby	Howell	LaRue	Green	Cannon
4/7	Texas A&M*	Foster	Peirce	Irish	Ware	McMurray	Howell	Stanfield	Wright	Green	Vail
4/7	Texas A&M*	Foster	Peirce	Irish	Ware	McMurray	Howell	Stanfield	Bello	Green	Sheehan
4/11	at Georgia Tech	Foster	Peirce	Irish	Ware	McMurray	Kirby	Howell	LaRue	Green	Allsup
4/14	at Alabama*	Foster	Peirce	Irish	Ware	McMurray	Howell	Stanfield	LaRue	Green	Vail
4/15	at Alabama*	Foster	Peirce	Irish	Ware	McMurray	Kirby	Howell	LaRue	Green	Nelson
4/16	at Alabama*	Foster	Peirce	Irish	Ware	McMurray	Howell	Stanfield	LaRue	Green	Herberholz
4/18	Samford	Foster	Peirce	Irish	Ware	McMurray	Kirby	Howell	LaRue	Green	Crotchfelt
4/21	Mississippi State*										
4/22	Mississippi State*										
4/23	Mississippi State*										
4/25	Troy										
4/28	at South Carolina*										
4/29	at South Carolina*										
4/30	at South Carolina*										
5/5	LSU*										
5/6	LSU*										
5/7	LSU*										
5/9	vs. Samford										
5/11	at Ole Miss*										
5/12	at Ole Miss*										
5/13	at Ole Miss*										
5/16	Jacksonville State										
5/18	Missouri*										
5/19	Missouri*										
5/20	Missouri*										

* - SEC Game

AUBURN 2023 GAME-BY-GAME STARTERS

DATE	OPP	SP	C	1B	2B	3B	SS	LF	CF	RF	DH
2/17	Indiana	Allsup	LaRue	McMurray	Green	Ware	Foster	Peirce	Howell	Kirby	Irish
2/18	Indiana	Gonzalez	LaRue	Wortham	Green	Ware	Foster	Peirce	Howell	Kirby	Irish
2/19	Indiana	Nelson	LaRue	McMurray	Green	Ware	Foster	Peirce	Howell	Kirby	Irish
2/21	vs. North Alabama	Copeland	Dyal	Hill	Moss	Ware	Foster	Peirce	Howell	Kirby	Irish
2/24	USC	Allsup	LaRue	Hill	Moss	Ware	Foster	Peirce	Howell	Kirby	Irish
2/25	USC	Herberholz	LaRue	McMurray	Moss	Ware	Foster	Peirce	Howell	Kirby	Irish
2/26	USC	Isbell	LaRue	McMurray	Green	Ware	Foster	Peirce	Howell	Kirby	Irish
3/1	Florida A&M	Vail	Dyal	McMurray	Moss	Ware	Foster	Hall	Howell	Kirby	Irish
3/3	Lipscomb	Bauman	LaRue	McMurray	Green	Ware	Foster	Stanfield	Howell	Kirby	Irish
3/4	Lipscomb	Herberholz	Dyal	McMurray	Green	Ware	Foster	Stanfield	Howell	Kirby	Irish
3/5	Lipscomb	Crotchfelt	LaRue	Hill	Green	Ware	Foster	Stanfield	Howell	Kirby	Irish
3/7	UAB	Vail	LaRue	Irish	Moss	Ware	Foster	Stanfield	Howell	Kirby	Peirce
3/8	at Jacksonville State	Copeland	Wright	Irish	Green	Ware	Foster	Bello	Stanfield	Kirby	Dyal
3/10	Southeastern	Bauman	LaRue	Irish	Green	Ware	Foster	Stanfield	Howell	Kirby	Dyal
3/11	Southeastern	Crotchfelt	LaRue	Irish	Moss	Ware	Green	Stanfield	Howell	Kirby	Bello
3/11	Southeastern	Herberholz	Dyal	Irish	Ware	Miller	Green	Stanfield	Howell	Kirby	Hill
3/14	Georgia Tech	Vail	LaRue	Irish	Ware	Miller	Green	Stanfield	Howell	Hall	Kirby
3/17	at Arkansas*	Vail	LaRue	Irish	Green	Ware	Foster	Stanfield	Howell	Hall	Kirby
3/18	at Arkansas*	Crotchfelt	Dyal	Irish	Moss	Ware	Foster	Stanfield	Howell	Kirby	Bello
3/19	at Arkansas*	Copeland	LaRue	Irish	Ware	Miller	Foster	Stanfield	Howell	Kirby	Bello
3/21	vs. South Alabama	Nelson	Wright	Wortham	Ware	Miller	Foster	Stanfield	Howell	Kirby	Irish
3/23	Georgia*	Vail	LaRue	Irish	Green	Ware	Foster	Stanfield	Howell	Kirby	Peirce
3/24	Georgia*	Bauman	Wright	Irish	Green	Ware	Foster	Stanfield	Howell	Kirby	Peirce
3/25	Georgia*	Crotchfelt	LaRue	Irish	Green	Ware	Foster	Stanfield	Howell	Kirby	Peirce
3/28	North Alabama	Nelson	Wright	McMurray	Green	Ware	Foster	Peirce	Howell	Kirby	Irish
3/31	at Florida*	Cannon	LaRue	McMurray	Green	Ware	Foster	Peirce	Howell	Kirby	Irish
4/1	at Florida*	Armstrong	LaRue	McMurray	Green	Ware	Foster	Peirce	Howell	Kirby	Irish
4/2	at Florida*	Vail	LaRue	McMurray	Green	Ware	Foster	Peirce	Howell	Kirby	Irish
4/4	at UAB	Copeland	LaRue	McMurray	Green	Ware	Foster	Peirce	Howell	Kirby	Irish
4/6	Texas A&M*	Cannon	LaRue	McMurray	Green	Ware	Foster	Peirce	Howell	Kirby	Irish
4/7	Texas A&M*	Vail	Wright	McMurray	Green	Ware	Foster	Stanfield	Howell	Peirce	Irish
4/7	Texas A&M*	Sheehan	Irish	McMurray	Green	Ware	Foster	Stanfield	Howell	Peirce	Bello
4/11	at Georgia Tech	Allsup	LaRue	McMurray	Green	Ware	Foster	Peirce	Howell	Kirby	Irish
4/14	at Alabama*	Vail	LaRue	McMurray	Green	Ware	Foster	Stanfield	Howell	Peirce	Irish
4/15	at Alabama*	Nelson	LaRue	McMurray	Green	Ware	Foster	Peirce	Howell	Kirby	Irish
4/16	at Alabama*	Herberholz	LaRue	McMurray	Green	Ware	Foster	Stanfield	Howell	Peirce	Irish
4/18	Samford	Crotchfelt	LaRue	McMurray	Green	Ware	Foster	Peirce	Howell	Kirby	Irish
4/21	Mississippi State*										
4/22	Mississippi State*										
4/23	Mississippi State*										
4/25	Troy										
4/28	at South Carolina*										
4/29	at South Carolina*										
4/30	at South Carolina*										
5/5	LSU*										
5/6	LSU*										
5/7	LSU*										
5/9	vs. Samford										
5/11	at Ole Miss*										
5/12	at Ole Miss*										
5/13	at Ole Miss*										
5/16	Jacksonville State										
5/18	Missouri*										
5/19	Missouri*										
5/20	Missouri*										

* - SEC Game

OVERALL STATS



**2023 Auburn Baseball
Overall Statistics for Auburn (as of Apr 18, 2023)
(All games Sorted by Batting avg)**



Record: 21-15-1 Home: 16-6-1 Away: 3-9 Neutral: 2-0 SEC: 5-10

Player	avg	gp-gs	ab	r	h	2b	3b	hr	rbi	tb	slg%	bb	hp	so	gdp	ob%	sf	sh	sb-att	po	a	e	fld%	
18 Irish, Ike	.384	37-37	151	28	58	17	1	3	35	86	.570	17	3	31	7	.451	2	0	2-2	100	3	3	.972	
8 Ware, Bryson	.359	37-37	142	37	51	9	1	15	45	107	.754	14	6	28	5	.428	4	3	4-6	21	58	6	.929	
27 Peirce, Bobby	.347	25-24	95	27	33	5	2	3	17	51	.537	7	3	14	1	.402	2	0	1-1	44	4	2	.960	
7 Foster, Cole	.338	34-34	133	36	45	9	0	5	27	69	.519	23	3	25	3	.444	1	1	3-5	44	87	3	.978	
3 Stanfield, Chris	.320	29-20	75	14	24	4	2	2	16	38	.507	9	3	17	1	.414	0	1	3-3	38	2	0	1.000	
5 Howell, Kason	.266	36-36	139	28	37	18	0	3	19	64	.460	16	5	29	3	.360	1	0	3-3	93	1	0	1.000	
14 Kirby, Justin	.260	34-33	123	26	32	9	1	8	27	67	.545	27	3	42	0	.405	0	1	6-6	53	1	0	1.000	
1 Green, Caden	.258	32-29	93	19	24	4	0	2	12	34	.366	15	4	19	4	.381	1	3	2-3	48	67	3	.975	
26 McMurray, Cooper	.258	22-20	62	16	16	4	0	6	21	38	.613	22	3	28	0	.466	1	0	0-0	126	6	1	.992	
24 LaRue, Nate	.123	28-26	81	7	10	1	0	0	5	11	.136	8	1	33	0	.209	1	1	3-4	220	17	2	.992	

11 Miller, Gavin	.273	14-4	22	3	6	2	0	0	2	8	.364	4	3	8	0	.448	0	0	0-0	4	12	2	.889	
2 Hall, Josh	.267	18-3	15	4	4	0	0	0	4	4	.267	3	0	6	0	.389	0	0	1-1	5	1	0	1.000	
6 Dyal, Ryan	.240	11-7	25	4	6	0	0	0	3	6	.240	3	2	4	0	.367	0	0	0-0	43	4	1	.979	
16 Hill, Cam	.231	8-4	13	1	3	0	0	0	2	3	.231	4	0	3	2	.412	0	0	0-0	19	0	0	1.000	
31 Bello, Mike	.167	14-5	30	4	5	0	0	0	3	5	.167	2	0	8	0	.212	1	0	0-0	10	0	0	1.000	
4 Wright, Carter	.167	15-5	24	2	4	0	0	0	6	4	.167	4	2	4	2	.323	1	0	0-0	56	11	0	1.000	
9 Moss, Brody	.167	9-7	18	4	3	0	0	0	4	3	.167	5	1	4	0	.360	1	0	0-0	8	10	1	.947	
10 Wortham, Brody	.118	12-2	17	4	2	0	0	0	2	2	.118	2	1	3	0	.250	0	0	0-0	29	2	1	.969	
Totals	.289	37	1258	264	363	82	7	47	250	600	.477	185	43	306	28	.393	16	10	28-34	969	318	28	.979	
Opponents	.284	37	1276	250	362	76	3	37	235	555	.435	194	44	327	20	.393	14	11	29-38	947	314	31	.976	

LOB - Team (301), Opp (320). DPs turned - Team (27), Opp (32). IBB - Team (6), Ware, B. 3, Stanfield, C 1, Foster, C. 1, Irish, I. 1, Opp (4). Picked off - LaRue, N. 1.

(All games Sorted by Earned run avg)

Player	era	w-l	app	gs	cg	sho	sv	ip	h	r	er	bb	so	2b	3b	hr	b/avg	wp	hp	bks	sfa	sha		
33 Cannon, Will	3.72	2-1	13	2	0	0/0	3	29.0	31	14	12	18	29	9	0	2	.282	2	5	0	2	1		
21 Vail, Tommy	4.34	3-1	10	8	0	0/0	0	37.1	21	19	18	25	41	4	0	3	.164	0	2	0	0	0		
41 Armstrong, John	4.88	6-1	17	1	0	0/0	2	31.1	33	21	17	13	29	4	0	4	.262	3	6	1	1	1		
77 Crotchfelt, Zach	5.57	0-2	11	5	0	0/0	0	32.1	34	25	20	19	34	5	1	5	.268	5	1	0	0	0		
29 Herberholz, Christia	5.74	0-3	13	4	0	0/0	0	31.1	39	23	20	15	27	11	0	4	.317	4	0	0	2	3		
25 Bauman, Tanner	6.12	2-1	12	3	0	0/0	0	32.1	33	23	22	19	30	6	1	4	.264	3	8	0	2	2		

45 Gonzalez, Joseph	0.00	1-0	1	1	0	0/0	0	5.0	2	0	0	0	1	1	0	0	.125	0	0	0	0	0		
23 Carlson, Parker	3.00	1-0	13	0	0	0/0	1	12.0	14	6	4	11	16	1	0	0	.280	1	2	0	1	0		
12 Nelson, Drew	5.92	2-3	11	4	1	0/0	0	24.1	17	17	16	16	24	9	0	1	.198	4	4	0	3	0		
43 Isbell, Chase	7.50	2-1	15	1	0	0/0	2	18.0	19	15	15	9	26	1	0	4	.268	1	2	0	0	1		
46 Allsup, Chase	8.02	0-0	13	3	0	0/0	2	21.1	33	20	19	18	24	6	1	4	.355	5	3	0	1	2		
17 Horne, Trevor	8.68	0-0	8	0	0	0/0	0	9.1	10	9	9	6	9	0	0	1	.263	1	0	0	0	0		
22 Murphy, Hayden	10.05	1-0	9	0	0	0/0	0	14.1	26	16	16	6	7	6	0	3	.394	2	2	0	1	1		
54 Copeland, Konner	10.53	1-1	10	4	0	0/0	0	19.2	34	23	23	9	20	11	0	2	.395	0	3	0	1	0		
20 Sheehan, Tommy	13.50	0-1	4	1	0	0/0	0	2.2	3	4	4	6	6	0	0	0	.273	1	3	0	0	0		
44 Olson, Ryan	21.60	0-0	3	0	0	0/0	0	1.2	6	4	4	2	3	0	0	0	.600	0	0	0	0	0		
47 Keshock, Cameron	99.00	0-0	3	0	0	0/0	0	1.0	7	11	11	2	1	2	0	0	.700	1	3	0	0	0		
Totals	6.41	21-15	37	37	1	0/0	10	323.0	362	250	230	194	327	76	3	37	.284	33	44	1	14	11		
Opponents	7.07	15-21	37	37	0	1/1	8	315.2	363	264	248	185	306	82	7	47	.289	35	43	2	16	10		

PB - Team (7), LaRue, N. 4, Wright, C. 3, Opp (3). Pickoffs - Team (7), LaRue, N. 4, Crotchfelt, Z 1, Copeland, K. 1, Cannon, W. 1, Opp (1). SBA/ATT - LaRue, N. (19-25), Nelson, D. (5-5), Irish, I. (5-5), Crotchfelt, Z (3-5), Herberholz, C (1-4), Allsup, C. (2-3), Wright, C. (2-3), Dyal, R. (3-3), Carlson, P. (3-3), Cannon, W. (2-3), Horne, T. (3-3), Bauman, T. (3-3), Olson, R. (2-2), Vail, T. (1-2), Isbell, C. (2-2), Copeland, K. (0-1), Sheehan, T. (1-1), Murphy, H. (1-1).

SEC STATS



**2023 Auburn Baseball
Conference statistics for Auburn (as of Apr 16, 2023)
(SEC games only Sorted by Batting avg)**



Record: 5-10 Home: 3-3 Away: 2-7 SEC: 5-10

Player	avg	gp-gs	ab	r	h	2b	3b	hr	rbi	tb	slg%	bb	hp	so	gdp	ob%	sf	sh	sb-att	po	a	e	fld%	
26 McMurray, Cooper	.310	11-9	29	5	9	3	0	3	12	21	.724	10	1	14	0	.488	1	0	0-0	52	4	0	1.000	
8 Ware, Bryson	.295	15-15	61	15	18	2	0	6	17	38	.623	2	3	13	3	.348	0	1	1-2	10	24	4	.895	
1 Green, Caden	.263	13-13	38	7	10	1	0	2	8	17	.447	6	0	8	2	.356	1	2	1-1	25	25	1	.980	
27 Peirce, Bobby	.261	12-12	46	12	12	2	1	2	5	22	.478	6	2	10	1	.370	0	0	1-1	22	3	1	.962	
5 Howell, Kason	.246	15-15	57	11	14	6	0	1	3	23	.404	6	2	11	3	.338	0	0	3-3	35	1	0	1.000	
18 Irish, Ike	.241	15-15	58	6	14	3	0	2	9	23	.397	7	2	15	3	.338	1	0	1-1	60	1	3	.953	
14 Kirby, Justin	.233	12-11	43	2	10	1	0	1	5	14	.326	5	1	20	0	.327	0	0	3-3	21	0	0	1.000	
7 Foster, Cole	.224	15-15	58	13	13	5	0	1	5	21	.362	10	2	13	1	.357	0	0	0-0	25	36	1	.984	
3 Stanfield, Chris	.222	14-10	36	6	8	1	0	1	6	12	.333	6	0	11	0	.333	0	1	1-1	15	2	0	1.000	
24 LaRue, Nate	.194	11-11	31	3	6	1	0	0	1	7	.226	2	1	11	0	.265	0	1	0-1	84	6	1	.989	

6 Dyal, Ryan	.200	3-1	5	0	1	0	0	0	0	1	.200	0	1	1	0	.333	0	0	0-0	12	0	0	1.000	
4 Wright, Carter	.167	5-2	6	0	1	0	0	0	3	1	.167	2	1	0	0	.400	1	0	0-0	18	5	0	1.000	
11 Miller, Gavin	.111	8-1	9	0	1	1	0	0	0	2	.222	0	2	4	0	.273	0	0	0-0	1	3	0	1.000	
31 Bello, Mike	.077	5-3	13	0	1	0	0	0	0	1	.077	0	0	4	0	.077	0	0	0-0	1	0	0	1.000	
2 Hall, Josh	.000	3-1	4	0	0	0	0	0	0	0	.000	0	0	1	0	.000	0	0	0-0	2	0	0	1.000	
10 Wortham, Brody	.000	2-0	2	0	0	0	0	0	0	0	.000	0	0	1	0	.000	0	0	0-0	0	1	0	1.000	
9 Moss, Brody	.000	2-1	2	0	0	0	0	0	0	0	.000	0	0	1	0	.000	0	0	0-0	2	0	0	1.000	
Totals	.237	15	498	80	118	26	1	19	74	203	.408	62	18	138	13	.340	4	5	11-13	387	121	12	.977	
Opponents	.308	15	516	128	159	31	2	16	121	242	.469	106	24	124	12	.443	6	4	10-16	401	131	8	.985	

LOB - Team (106), Opp (141). DPs turned - Team (15), Opp (16). IBB - Team (2), Irish, I. 1, Stanfield, C 1, Opp (1). Picked off - LaRue, N. 1.

(SEC games only Sorted by Earned run avg)

Player	era	w-l	app	gs	cg	sho	sv	ip	h	r	er	bb	so	2b	3b	hr	b/avg	wp	hp	bks	sfa	sha		
33 Cannon, Will	2.35	1-0	5	2	0	0/0	0	15.1	14	4	4	9	13	4	0	0	.255	1	3	0	1	0		
29 Herberholz,Christia	3.52	0-1	6	1	0	0/0	0	15.1	14	7	6	8	13	3	0	1	.259	0	0	0	0	2		
41 Armstrong, John	6.35	2-1	5	1	0	0/0	0	11.1	21	12	8	6	8	3	0	1	.389	1	3	1	1	0		
21 Vail, Tommy	6.65	1-1	5	5	0	0/0	0	23.0	19	18	17	19	23	3	0	3	.229	0	2	0	0	0		
77 Crotchfelt, Zach	7.20	0-2	6	2	0	0/0	0	15.0	21	17	12	8	15	3	1	4	.323	1	1	0	0	0		
25 Bauman, Tanner	9.37	1-1	6	1	0	0/0	0	16.1	17	17	17	12	14	3	0	3	.270	3	5	0	1	0		

23 Carlson, Parker	3.38	0-0	5	0	0	0/0	1	5.1	6	2	2	6	4	0	0	0	.286	0	0	0	0	0		
46 Allsup, Chase	7.36	0-0	5	0	0	0/0	0	3.2	7	4	3	7	4	1	1	0	.368	2	1	0	0	1		
43 Isbell, Chase	7.94	0-0	7	0	0	0/0	1	5.2	5	5	5	5	7	1	0	1	.250	1	2	0	0	1		
12 Nelson, Drew	8.10	0-2	5	1	0	0/0	0	6.2	4	6	6	10	10	4	0	0	.190	1	1	0	2	0		
54 Copeland, Konner	16.62	0-1	3	1	0	0/0	0	4.1	10	8	8	2	4	2	0	1	.476	0	2	0	0	0		
22 Murphy, Hayden	19.29	0-0	3	0	0	0/0	0	4.2	11	10	10	4	5	3	0	2	.478	2	0	0	1	0		
20 Sheehan, Tommy	36.00	0-1	2	1	0	0/0	0	1.0	2	4	4	4	2	0	0	0	.400	1	2	0	0	0		
17 Horne, Trevor	47.25	0-0	2	0	0	0/0	0	1.1	4	7	7	5	2	0	0	0	.500	0	0	0	0	0		
47 Keshock, Cameron	99.00	0-0	1	0	0	0/0	0	0.0	4	7	7	1	0	1	0	0	1.000	1	2	0	0	0		
Totals	8.09	5-10	15	15	0	0/0	2	129.0	159	128	116	106	124	31	2	16	.308	14	24	1	6	4		
Opponents	5.12	10-5	15	15	0	1/1	6	133.2	118	80	76	62	138	26	1	19	.237	14	18	0	4	5		

PB - Team (3), LaRue, N. 2, Wright, C. 1, Opp (1). Pickoffs - Team (3), LaRue, N. 2, Cannon, W. 1, Opp (1). SBA/ATT - LaRue, N. (5-9), Irish, I. (5-5), Crotchfelt,Z (2-3), Herberholz,C (0-3), Nelson, D. (3-3), Bauman, T. (2-2), Horne, T. (2-2), Vail, T. (0-1), Carlson, P. (1-1), Cannon, W. (0-1), Wright, C. (0-1).

GAME SUMMARY



**2023 Auburn Baseball
Games Summary for Auburn (as of Apr 19, 2023)
(All games)**



Score by innings	1	2	3	4	5	6	7	8	9	EX	Total
Auburn	41	24	44	31	28	35	19	21	19	2	264
Opponents	36	20	30	32	23	26	21	40	18	4	250

Record when ...

Overall	21-15-1	After 6 leading	16-2-1
Conference	5-10 trailing	4-11
Non-Conference	16-5-1 tied	1-2
Home games	16-6-1	After 7 leading	14-1
Away games	3-9 trailing	3-13
Neutral site	2-0 tied	1-1-1
Day games	6-10-1	After 8 leading	14-0
Night games	15-5 trailing	1-13
vs Left starter	5-3 tied	2-1-1
vs Right starter	16-12-1		
1-Run games	6-2	Hit 0 home runs	2-5
2-Run games	1-1	... 1 home run	9-8
5+Run games	8-10	... 2+ home runs	10-2-1
Extra innings	2-1		
Shutouts	0-1	Opponent 0 home runs	12-5
	 1 home run	5-6
	 2+ HRs	4-4-1
Scoring 0-2 runs	0-5	Made 0 errors	12-5
..... 3-5 runs	3-5 1 error	7-6-1
..... 6-9 runs	9-5 2+ errors	2-4
..... 10+ runs	9-0-1		
Opponent 0-2 runs	6-0	Opp. made 0 errors	8-9
..... 3-5 runs	9-2 1 error	6-5
..... 6-9 runs	4-7 2+ errors	7-1-1
..... 10+ runs	2-6-1		
Scored in 1st inning	8-3-1	Out-hit opponent	16-2
Opp. scored in 1st	4-9-1	Out-hit by opponent	4-13
Scores first	12-5	Hits are tied	1-0-1
Opp. scores first	9-10-1		

Record when team scores:

Runs	0	1	2	3	4	5	6	7	8	9	10+
W-L	0-1	0-1	0-3	0-2	2-0	1-3	4-1	3-2	2-2	0-0	9-0

Record when opponent scores:

Runs	0	1	2	3	4	5	6	7	8	9	10+
W-L	0-0	6-0	0-0	6-0	2-1	1-1	2-2	0-1	1-2	1-2	2-6

Record when leading after:

Inn.	1	2	3	4	5	6	7	8
W-L	8-0	9-1	12-3	14-4	14-3	16-2	14-1	14-0

Record when trailing after:

Inn.	1	2	3	4	5	6	7	8
W-L	3-9	4-11	4-11	5-10	5-11	4-11	3-13	1-13

Record when tied after:

Inn.	1	2	3	4	5	6	7	8
W-L	10-6	8-3	5-1	2-1	2-1	1-2	1-1	2-1

Current winning streak: 1
 Longest winning streak: 10
 Longest losing streak: 4

Home attendance : 81514 (23 dates avg = 3544)
 Away attendance : 80183 (14 dates avg = 5727)
 Total attendance: 161697 (37 dates avg = 4370)

CAREER vs. MISSISSIPPI STATE



**Individual Career History
vs Mississippi State**

Bello, Mike

Year	avg	gp-gs	ab	r	h	2b	3b	hr	rbi	tb	slg%	bb	hbp	so	gdp	ob%	sf	sh	sb-att	po	a	e	fld%
2022	.000	3-3	9	1	0	0	0	0	1	0	.000	1	0	4	0	.100	0	0	0-0	2	0	0	1.000
TOTAL	.000	3-3	9	1	0	0	0	0	1	0	.000	1	0	4	0	.100	0	0	0-0	2	0	0	1.000

Copeland, Konner

Year	era	w-l	app	gs	cg	sho	sv	ip	h	r	er	bb	so	2b	3b	hr	bf	bavg	wp	hbp	bk	sfa	sha
2022	0.00	0-0	1	0	0	0/0	0	0.1	0	0	0	0	1	0	0	0	1	.000	0	0	0	0	0
TOTAL	0.00	0-0	1	0	0	0/0	0	0.1	0	0	0	0	1	0	0	0	1	.000	0	0	0	0	0

Dyal, Ryan

Year	avg	gp-gs	ab	r	h	2b	3b	hr	rbi	tb	slg%	bb	hbp	so	gdp	ob%	sf	sh	sb-att	po	a	e	fld%
2021	.000	2-2	4	2	0	0	0	0	0	0	.000	2	0	2	0	.333	0	0	0-0	11	1	1	.923
TOTAL	.000	2-2	4	2	0	0	0	0	0	0	.000	2	0	2	0	.333	0	0	0-0	11	1	1	.923

Foster, Cole

Year	avg	gp-gs	ab	r	h	2b	3b	hr	rbi	tb	slg%	bb	hbp	so	gdp	ob%	sf	sh	sb-att	po	a	e	fld%
2021	1.000	1-0	1	1	1	1	0	0	0	2	2.000	0	0	0	0	1.000	0	0	0-0	0	3	0	1.000
2022	.333	3-3	12	3	4	1	0	1	3	8	.667	0	0	5	0	.308	1	0	0-0	4	3	2	.778
TOTAL	.385	4-3	13	4	5	2	0	1	3	10	.769	0	0	5	0	.357	1	0	0-0	4	6	2	.833

Hall, Josh

Year	avg	gp-gs	ab	r	h	2b	3b	hr	rbi	tb	slg%	bb	hbp	so	gdp	ob%	sf	sh	sb-att	po	a	e	fld%
2021	.000	1-0	1	0	0	0	0	0	1	0	.000	0	0	1	0	.000	1	0	0-0	2	0	0	1.000
TOTAL	.000	1-0	1	0	0	0	0	0	1	0	.000	0	0	1	0	.000	1	0	0-0	2	0	0	1.000

Hill, Cam

Year	avg	gp-gs	ab	r	h	2b	3b	hr	rbi	tb	slg%	bb	hbp	so	gdp	ob%	sf	sh	sb-att	po	a	e	fld%
2021	.125	2-2	8	2	1	0	0	1	1	4	.500	1	0	3	0	.222	0	0	0-0	0	0	0	.000
2022	.500	1-1	4	0	2	1	0	0	1	3	.750	0	0	0	0	.500	0	0	0-0	0	0	0	.000
TOTAL	.250	3-3	12	2	3	1	0	1	2	7	.583	1	0	3	0	.308	0	0	0-0	0	0	0	.000

Howell, Kason

Year	avg	gp-gs	ab	r	h	2b	3b	hr	rbi	tb	slg%	bb	hbp	so	gdp	ob%	sf	sh	sb-att	po	a	e	fld%
2019	.375	4-4	16	3	6	0	0	0	2	6	.375	0	1	2	0	.412	0	0	0-1	15	0	1	.938
2021	.444	3-3	9	2	4	0	0	1	1	7	.778	1	0	2	0	.500	0	0	0-0	6	1	1	.875
2022	.400	3-3	15	2	6	1	0	0	2	7	.467	0	0	2	0	.400	0	0	0-0	4	0	0	1.000
TOTAL	.400	10-10	40	7	16	1	0	1	5	20	.500	1	1	6	0	.429	0	0	0-1	25	1	2	.929

CAREER vs. MISSISSIPPI STATE



**Individual Career History
vs Mississippi State**

Isbell, Chase

Year	avg	gp-gs	ab	r	h	2b	3b	hr	rbi	tb	slg%	bb	hbp	so	gdp	ob%	sf	sh	sb-att	po	a	e	fld%
2022	0.00	0-0	1	0	0	0/0	0	1.0	1	0	0	1	2	1	0	0	6	.250	0	1	0	0	0
TOTAL	0.00	0-0	1	0	0	0/0	0	1.0	1	0	0	1	2	1	0	0	6	.250	0	1	0	0	0

LaRue, Nate

Year	avg	gp-gs	ab	r	h	2b	3b	hr	rbi	tb	slg%	bb	hbp	so	gdp	ob%	sf	sh	sb-att	po	a	e	fld%
2021	.000	1-0	2	1	0	0	0	0	0	0	.000	1	0	1	0	.333	0	0	0-0	1	0	0	1.000
2022	.091	3-3	11	1	1	0	0	1	2	4	.364	1	0	7	0	.167	0	1	0-0	28	2	0	1.000
TOTAL	.077	4-3	13	2	1	0	0	1	2	4	.308	2	0	8	0	.200	0	1	0-0	29	2	0	1.000


Peirce, Bobby

Year	avg	gp-gs	ab	r	h	2b	3b	hr	rbi	tb	slg%	bb	hbp	so	gdp	ob%	sf	sh	sb-att	po	a	e	fld%
2022	.250	3-3	12	3	3	1	0	0	0	4	.333	1	0	2	0	.308	0	0	0-0	6	1	0	1.000
TOTAL	.250	3-3	12	3	3	1	0	0	0	4	.333	1	0	2	0	.308	0	0	0-0	6	1	0	1.000

Ware, Bryson

Year	avg	gp-gs	ab	r	h	2b	3b	hr	rbi	tb	slg%	bb	hbp	so	gdp	ob%	sf	sh	sb-att	po	a	e	fld%
2021	.333	3-3	9	4	3	0	0	2	3	9	1.000	2	1	5	0	.500	0	0	0-0	6	0	0	1.000
2022	.000	2-0	1	0	0	0	0	0	0	0	.000	0	0	1	0	.000	0	0	0-0	0	1	0	1.000
TOTAL	.300	5-3	10	4	3	0	0	2	3	9	.900	2	1	6	0	.462	0	0	0-0	6	1	0	1.000

TV/RADIO ROSTER



1 CADEN GREEN



2 JOSH HALL




3 CHRIS STANFIELD



4 CARTER WRIGHT




5 KASON HOWELL



6 RYAN DYAL



7 COLE FOSTER



8 BRYSON WARE




9 BRODY MOSS



10 BRODY WORTHAM




11 GAVIN MILLER




12 DREW NELSON




14 JUSTIN KIRBY




16 CAM HILL



17 TREVOR HORNE



18 IKE IRISH



20 TOMMY SHEEHAN



21 TOMMY VAIL




22 HAYDEN MURPHY



23 PARKER CARLSON



24 NATE LARUE



25 TANNER BAUMAN




26 COOPER MCMURRAY




27 BOBBY PEIRCE




28 ELLIOT BRAY




29 CHRISTIAN HERBERHOLZ



31 MIKE BELLO



33 WILL CANNON




41 JOHN ARMSTRONG



43 CHASE ISBELL



44 RYAN OLSON



45 JOSEPH GONZALEZ



46 CHASE ALLSUP



47 CAMERON KESHOCK



51 TY MAULDIN



54 KONNER COPELAND



77 ZACH CROTCHFELT



30 BUTCH THOMPSON



36 KARL NONEMAKER



39 GABE GROSS



40 DARON SCHOENROCK