## 2022 23 AUBURN MEN'S BASKETBALL GAME NOT

### SCHEDULE I RESULTS

### Overall: 18-9 | Home: 12-2 | Away: 4-6 | Neutral: 2-1 SEC: 8-6 | Home: 5-2 | Away: 3-4

DATE	OPPONENT (TV)	TIME (CT)/RESULT
Nov. 2	UAH (exh.)	W, 87-69
Nov.7	GEORGE MASON (SEC Netwo	ork+) W, 70-52
Nov. 11	USF (SEC Network+)	W, 67-59
Nov. 15	WINTHROP \$ (SEC Network)	W, 89-65
Nov. 18	TEXAS SOUTHERN (SEC Netw	ork+) W, 72-56
Nov. 22	vs. Bradley \$ (CBS Sports Netwo	ork) W, 85-64
Nov. 23	vs. Northwestern	W, 43-42
Nov. 27	SAINT LOUIS (SEC Network)	W, 65-60
Dec. 2	COLGATE (SEC Network+)	W, 93-66
Dec. 10	vs. Memphis ! (ESPN2)	L, 73-82
Dec. 14	GEORGIA STATE (SEC Networ	k+) W, 72-64
Dec. 18	at USC (ESPN)	L, 71-74
Dec. 21	at Washington (Pac-12 Network	(s) W, 84-61
Dec. 28	FLORIDA* (ESPN2)	W, 61-58
Jan. 4	at Georgia* (SEC Network)	L, 64-76
Jan.7	#13/13 ARKANSAS* (SEC Netw	ork) W, 72-59
Jan. 10	at Ole Miss* (ESPNU)	W, 82-73
Jan. 14	MISSISSIPPI STATE* (SEC Netv	vork) W, 69-63
Jan. 18	at LSU* (ESPN2)	W, 67-49
Jan. 21	at South Carolina* (SEC Netwo	rk) W, 81-66
Jan. 25	TEXAS A&M (ESPN2)	L, 63-79
Jan. 28	at West Virginia% (ESPN)	L, 77-80
Feb.1	GEORGIA* (SEC Network)	W, 94-73
Feb. 4	at #2/2 Tennessee* (ESPN)	L, 43-46
Feb.7	at Texas A&M* (ESPN2)	L, 78-83
Feb. 11	#3/3 ALABAMA* (ESPN)	L, 69-77
Feb. 14	MISSOURI* (ESPN2)	W, 89-56
Feb. 18	at Vanderbilt* (SEC Network)	L, 65-67
Feb. 22	OLE MISS* (SEC Network)	8:00 p.m.
Feb. 25	at Kentucky* (CBS)	3:00 p.m.
Mar. 1	at Alabama* (ESPN2)	6:00 p.m.
Mar. 4	TENNESSEE* (ESPN)	1:00 p.m.
Mar. 8-12	at SEC Tournament (Nashville,	Tenn.) TBA

\$ - Cancun Challenge (Cancun, Mexico)

! - Holiday Hoopsgiving (Atlanta, Ga.)

% - Big 12/SEC Challenge \* - Southeastern Conference Game

### GAME 28

## IBURN TIGERS (18–9, 8–6 SEC)

Head Coach: Bruce Pearl, 28th Season (632-252), 9th Season at Auburn (170-107)

## OLE MISS REBELS (10-17. 2-12 SEC)

Head Coach: Kermit Davis, 28th Season (543-341), 5th Season at Ole Miss (74-78)

VS

+2 0	Date   Time	Feb. 22, 2023   8:00 p.m. (CT)		ISTORY
56	Venue   Site	Neville Arena (9,121)   Auburn, Ala.	Overall Aubu	rn Leads 80-64
32	TV	SEC Network	at Auburn, Ala.	52-17
54 74	Play-By-Play	Dave Neal	at Oxford, Miss.	27-43
61	Color Analyst	Jon Sundvold	Neutral Site	1-4
58	Radio		Last Meeting	AU 82, UM 73
76	Play-By-Play	Andy Burcham	on Jan. 10, 2023	
59	Color Analyst	Sonny Smith		Auburn, 3
73				

» Auburn (18-9, 8-6 SEC) returns home to the friendly confines of Neville Arena to host a rematch with Ole Miss (10-17, 2-12 SEC) on Wednesday night in a "must win" game. The Tigers have lost four of their last five, but only by a margin of 4.5 points including a close two-point loss (67-65) at Vanderbilt.

» The Tigers are currently tied for fifth place in the latest SEC standings with Vanderbilt. Three of their last four contests are against the Top 4 teams in the league in Kentucky (Tied for 3rd), Alabama (1st) and Tennessee (Tied for 3rd).

» Auburn and Arkansas have the toughest last four-game stretch in conference play. Both the Tigers and Razorbacks will play Alabama, Tennessee and Kentucky in its last three contests of the regular season.

» Senior forward Jaylin Williams registered 12 of his 17 points in the first half of play at Vanderbilt. He has now scored in double figures in three of the team's last four SEC games. It was his 14th double-figure game this season.

» Sophomore big man Johni Broome (20 at Vanderbilt and 20 vs. Missouri) is the second Auburn player this season to record back-to-back 20-point games in SEC play next to Wendell Green Jr. (20 at Texas A&M and 24 vs. Alabama). Broome scored 11-straight points to start the second half against the Commodores.

» Auburn has compiled a 54-32 winning record (.628) in conference play over the last five years and have finished fourth or higher three of the last four seasons winning the regularseason championship title outright in 2022.

Pos.	No.	Name	Ht.	Wt.	CI.	Hometown (Last School)	PPG	RPG	APG	Stl	Blk	FG%	FT%
G	1	Wendell Green Jr.	5-11	175	Jr.	Detroit, Mich. (Eastern Kentucky)	13.6	3.6	4.3	1.7	0.0	.361	.810
G	12	Zep Jasper	6-1	185	Gr.	Augusta, Ga. (College of Charleston)	3.1	1.0	0.4	0.5	0.0	.333	.636
G	22	Allen Flanigan	6-6	220	Sr.	Little Rock, Ark. (Parkview Magnet HS)	9.5	4.8	1.3	0.9	0.3	.444	.788
F	2	Jaylin Williams	6-8	230	Sr.	Nahunta, Ga. (Brantley County HS)	10.9	5.2	2.3	1.1	0.9	.475	.746
F	4	Johni Broome	6-10	235	So.	Plant City, Fla. (Morehead State)	14.0	8.9	1.3	1.0	2.3	.524	.607
G	0	K.D. Johnson	6-0	185	Jr.	Atlanta, Ga. (Georgia)	8.4	2.0	1.3	1.2	0.0	.364	.716
F	5	Chris Moore	6-6	230	Jr.	West Memphis, Ark. (West Memphis HS)	4.3	2.2	0.6	0.5	0.3	.514	.759
С	44	Dylan Cardwell	6-11	256	Jr.	Augusta, Ga. (McEachern HS)	4.0	4.1	1.2	0.3	1.5	.754	.300
G	24	Lior Berman	6-4	215	Sr.	Birmingham, Ala. (Mountain Brook HS)	2.6	0.9	0.2	0.3	0.0	.486	.600
G	3	Tre Donaldson	6-2	190	Fr.	Tallahassee, Fla. (Florida State Univ. School)	2.0	1.5	1.4	0.8	0.0	.315	.563
F	21	Yohan Traore	6-10	225	Fr.	Tours, France (Dream City Christian School)	2.4	1.5	0.2	0.0	0.1	.408	.348

#### PRORARI F OI F MISS STARTERS PPG RPG APG FG% FT% W/t CI. Hometown (Last School) Stl Blk Pos No Name Ht G 11 Matthew Murrell 6-4 200 Jr Memphis, Tenn. (IMG Academy) 144 36 2.6 12 02 .363 846 G 190 0.7 394 .773 1 Amaree Abram 6-4 Fr. Port Arthur, Texas (Southern California Academy) 8.0 2.1 2.1 0.1 F 3 Myles Burns 210 Sr Houston, Texas (Loyola New Orleans) 74 1.2 2.2 0.5 .413 667 6-6 61 F 4 Jaemyn Brakefield 220 Jackson, Miss. (Duke) 10.5 1.5 0.7 .538 .667 6-8 Jr. 5.6 0.2 F Orlando, Fla. (Samford) 21 **Robert Allen** 6-8 230 Sr. 4.2 3.2 0.9 0.5 0.4 .433 .648

# 2022 23 TV / RADIO ROSTER



K.D. JOHNSON G • 6-0 • 185 • Jr. Atlanta, Ga.



WENDELL GREEN JR. G • 5-10 • 175 • Jr. Detroit, Mich.



2 JAYLIN WILLIAMS F • 6-8 • 230 • Sr. Nahunta, Ga.

TD

D

**ZEP JASPER** 

G•6-1•190•Gr.

Augusta, Ga.



**TRE DONALDSON** G • 6-2 • 190 • Jr. Tallahassee, Fla.



JOHNI BROOMEF • 6-10 • 235 • So.<br/>Plant City, Fla.



5 CHRIS MOORE F • 6-6 • 230 • Jr. West Memphis, Ark.



**21 YOHAN TRAORE** F • 6-10 • 225 • Fr. Tours, France



42 HASTON ALEXANDER C · 6-10 · 230 · Fr. Tuscumbia, Ala.



**CHANCE WESTRY** G • 6-6 • 190 • Fr. Harrisburg, Pa.

10

12

48



**22** ALLEN FLANIGAN G • 6 - 6 • 220 • Sr. Little Rock, Ark.



44 DYLAN CARDWELL C • 6-11 • 256 • Jr. Augusta, Ga.



**BABATUNDE AKINGBOLA** 

C • 6-10 • 245 • Sr.

Ogun, Nigeria

55 JALEN HARPER G • 6-0 • 175 • Sr. Mableton, Ga.



G • 5-11 • 175 • Fr. Knoxville, Tenn.



24 LIOR BERMAN G • 6-4 • 215 • Sr. Birmingham, Ala.



**BRUCE PEARL** Head Coach Ninth Season

HC



20 CARTER SOBERA G • 6-5 • 200 • Jr. Birmingham, Ala.



25 CHANDLER LEOPARD G • 6 - 3 • 195 • Sr. Athens, Ala.

## 2022 23 TV / RADIO PLAYER NOTES

0	GP-GS         PPG         RPG         APG         FG%         FT%           2022-23         26-0         8.4         2.0         1.3         .364         .716           Career         76-31         11.2         2.5         1.4         .388         .690	JR.   G   6-0   185   Atlanta, Ga.   Georgia • Preseason All-SEC Second Team. • Fifth-leading scorer on the team averaging 8.4 ppg off the bench. • Has recorded 48 career double- figure games, 11 this season including last 5-of-7 games for the Tigers.	Career Highs           Pts         27           Reb         8           Ast         7           Stl         5 (2x)           Min         37
1	WENDELL GREEN JR.           GP-GS         PPG         APG         FG%         FT%           2022-23         27-27         13.6         3.6         4.3         .361         .810           Career         90-57         13.7         3.6         4.8         .375         .805	JR.   G   5-11   175   Detroit, Mich.   Eastern Kentucky • Preseason All-SEC Second Team and Bob Cousy Award Watch List. • 435 career assists including back-to-back 100+ assist seasons at AU. • Nicknamed "Logo Wen" for his long-range ability.	Career Highs           Pts        30           Reb        10 (2x)           Ast        15           Stl        6           Min        39
2	JAYLIN WILLIAMS           GP-GS         PPG         RPG         APG         FG%         FT%           2022-23         26-26         10.9         5.2         2.3         .475         .746           Career         100-53         8.0         3.7         1.4         .494         .729	<b>SR.   F   6-8   230   Nahunta, Ga.   Brantley County</b> • Averaging 11.1 ppg and 4.8 rpg in conference play also going 24-of-29 from charity stripe. • An inside-outside threat. • Registered 3rd double- figure game in last 4 contests including 17 points and 6 rebs at Vanderbilt.	Career Highs           Pts         24           Reb         11           Ast         8           Stl         4           Min         37
3	TRE DONALDSON           GP-GS         PPG         RPG         APG         FG%         FT%           2022-23         25-0         2.0         1.5         1.4         .315         .563           Career         25-0         2.0         1.5         1.4         .315         .563	<ul> <li>FR.   G   6-2   190   Tallahassee, Fla.   Florida St. Univ. School</li> <li>Averaging 10.7 minutes per game as a true frosh/back-up point guard.</li> <li>Had monster dunk (his second career slam as a Tiger) vs. Missouri.</li> <li>Top football prospect in high school coached by Charlie Ward.</li> </ul>	Career Highs           Pts         12           Reb         5           Ast         7           Stl         4           Min         18 (2x)
4	GP-GS         PPG         RPG         APG         FG%         FT%           2022-23         26-26         14.0         8.9         1.3         .524         .607           Career         90-87         15.0         9.5         1.0         .550         .623	<ul> <li>SO.   F   6-10   235   Plant City, Fla.   Morehead State</li> <li>Ranks second in the SEC behind Kentucky's Oscar Tshiebwe with nine double-doubles this season including 20 points and 10 rebs vs. Mizzou.</li> <li>2nd AU player this year to turn in back-to-back 20 pt games in SEC play.</li> </ul>	Career Highs           Pts         32           Reb         18 (2x)           Ast         5 (3x)           Stl         4           Min         37
5	GP-GS         PPG         RPG         APG         FG%         FT%           2022-23         24-16         4.3         2.2         0.6         .514         .759           Career         74-16         2.9         1.9         0.4         .510         .683	JR.   F   6-6   230   West Memphis, Ark.   West Memphis • Made career-high 4 assists vs. Mizzou. • Missed 3 games due to injury. • Had started the first 16 games of the season averaging the most points of his career (6.0). • Back on court this summer after having shin surgery.	Career Highs           Pts         16           Reb         7           Ast         4           StI         3 (2x)           Min         25
10	GP-GS         PPG         APG         FG%         FT%           2022-23         11-0         2.5         0.7         1.0         .316         .429           Career         11-0         2.5         0.7         1.0         .316         .429	FR.   G   6-6   190   Harrisburg, Pa.   AZ Compass Prep (Ariz.) • Scored a career-high 8 points with 2 rebounds, 2 assists and 2 steals in 17 minutes of action vs. Colgate. • Can play all guard spots. • Missed preseason and first two games, due to arthroscopic knee surgery.	Career Highs           Pts         8           Reb         2 (2x)           Ast         3 (2x)           Stl         3           Min         17 (2x)
12	ZEP JASPER           GP-GS         PPG         RPG         APG         FG%         FT%           2022-23         27-27         3.1         1.0         0.4         .333         .636           Career         142-122         6.7         1.8         1.6         .395         .828	<ul> <li>GR.   G   6-1   190   Augusta, Ga.   College of Charleston</li> <li>Scored conference season-best 6 pts three times including vs. Mizzou.</li> <li>One of the best defenders in the country and in the SEC. • One of the oldest players (25 years old) in Division I. • Nicknamed "Honey Badger."</li> </ul>	Career Highs           Pts         38           Reb         7 (2x)           Ast         6 (3x)           Stl         5           Min         42
21	<b>YOHAN TRAORE</b> GP-GS         PPG         RPG         APG         FG%         FT%           2022-23         22-0         2.4         1.5         0.2         4.08         .348           Career         22-0         2.4         1.5         0.2         .408         .348	FR.   F   6-10   225   Tours, France   Dream City School (Ariz.) • Averaged 16.0 ppg and 4.7 rpg on the team's foreign tour to Israel. • 2nd-highest ranked 5-star recruit (No. 8) to sign w/ Auburn in program history behind Jabari Smith (No. 6). • Notched 8 pts at South Carolina.	Career Highs           Pts         11           Reb         5           Ast         2           StI            Min        21
22	ALLEN FLANIGAN           GP-GS         PPG         RPG         APG         FG%         FT%           2022-23         27-12         9.5         4.8         1.3         .444         .788           Career         107-62         8.2         4.1         1.5         .433         .713	<ul> <li>SR.   G   6-6   220   Little Rock, Ark.   Parkview Magnet</li> <li>Invited to the NBA G-League Elite Camp this summer in Chicago.</li> <li>Son of Auburn legend and current assistant coach Wes Flanigan.</li> <li>Reached double figures in 11 games this season including 16 vs. Mizzou.</li> </ul>	Career Highs           Pts        24           Reb        10 (3x)           Ast        6 (2x)           Stl        4           Min        37
23	BABATUNDE AKINGBOLA           GP-GS         PPG         RPG         APG         FT%           2022-23         4-0         0.3         0.5         0.0         .000         .500           Career         50-0         1.1         1.6         0.2         .390         .360	<ul> <li>SR.   C   6-10   245   Ogun, Nigeria   McEachern (Ga.)</li> <li>Went home to Nigeria this summer for the first time since coming to the U.S. to play basketball and attend high school in Georgia.</li> <li>Great shot blocker.</li> <li>Got engaged over the holiday break.</li> </ul>	Career Highs           Pts         7           Reb         8           Ast         2           StI         2 (2x)           Min         26
24	LIOR BERMAN           GP-GS         PPG         RPG         APG         FG%         FT%           2022-23         18-0         2.6         0.9         0.2         .486         .600           Career         51-0         2.0         0.6         0.2         .420         .571	<ul> <li>SR.   G   6-4   215   Birmingham, Ala.   Mountain Brook</li> <li>Won Gold with Team USA at the 2022 World Maccabi Games in Israel, the fourth-straight Gold medal for the U.S. at the Games.</li> <li>Honored on Academic All-District Team with cumulative 3.83 GPA.</li> </ul>	Career Highs           Pts         8 (4x)           Reb         4 (2x)           Ast         1 (9x)           Stl         1 (10x)           Min         19
44	DYLAN CARDWELL           GP-GS         PPG         RPG         APG         FG%         FT%           2022-23         26-1         4.0         4.1         1.2         .754         .300           Career         87-1         3.6         3.5         0.7         .716         .448	<ul> <li>JR.   C   6-11   256   Augusta, Ga.   McEachern</li> <li>Honored on Academic All-District Team with cumulative 3.8 GPA.</li> <li>Shooting team-best 75.4% (49-of-65) from the floor this season.</li> <li>Made his first career start vs. Texas Southern on Nov. 18.</li> <li>Super diverse defender who can defend with his size at all five spots.</li> </ul>	Career Highs           Pts         10 (2x)           Reb         10           Ast         3 (3x)           St1         4           Min         29

### (probable starters in orange)

## 2022 23 QUICK FACTS | GAME NOTES

### University Information

Location	Auburn, Ala.
Founded	1856
Enrollment	31,764
Nickname	Tigers
Colors	_ Burnt Orange and Navy Blue
Conference	Southeastern (SEC)

### Administration

President	Dr. Christopher B. Roberts
Director of Athletic	s John Cohen
Athletics Phone	855-282-2010

### **Coaching Staff**

oouciiii	
Head Coach	Bruce Pearl Boston College '82
Alma Mater	Boston College '82
Career Record	632-252
Seasons	28
Record at Auburn_	170-107
Seasons	
Assistant Coach	Wes Flanigan
Alma Mater	Auburn '97
Assistant Coach	Ira Bowman
Alma Mater	Penn '96
Assistant Coach	Steven Pearl
Alma Mater	Tennessee '10
Director of Operations/	Chief of Staff
	Chad Prewett
Alma Mater	Troy State '94
Recruiting Coordinator	
Alma Mater	Miami '16
Athletic Trainer	Clark Pearson
Alma Mater	Kentucky '96
Strength & Conditioning	
	Western Illinois ′03
Director of Player Develop	
	Áuburn '03
Video Coordinator	
Alma Mater	

### **Program History**

First Year of Basketball	1905-06
All-Time Record	1439-1241-1 (.537)
All-Time SEC Record	646-768 (.457)
SEC Championships	4
(1960, <sup>-</sup>	1999, 2018, 2022)
SEC Tournament Titles	2 (1985, 2019)
NCAA Tournament Appeara	nces 11
NCAA Tournament Record _	18-11
All-Americans	15
All-SEC Selections	95

### **Team Information**

2021-22 Record	28-6
SEC Record (Finish)	15-3 (1st)
Associated Press Final Ranking	8
USA TODAY/Coaches Final Ranking	14
Letterwinners Returning/Lost	11/5
Starters Returning/Lost	3/2
Newcomers	4

#### Athletics Communications

Director (MBB Contac	t) Marlene Navor
Alma Mater	_Washington State '00
Cell	334-750-2381
E-Mail	_ mnavor@auburn.edu

### TALE OF THE TAPE

A	OleMiss
---	---------

Scoring Offense	72.5	67.1
Scoring Defense	64.8	68.5
Scoring Margin	+7.7	-1.4
Field Goal Pct	439	.418
Field Goal Pct. Def	392	.433
3-pt. FG Per Game	6.3	5.7
3-pt. FG Pct	300	.288
3-pt. FG Pct. Def	275	.349
Free Throw Pct		.692
Free Throws Made		12.1
Rebounds	37.8	36.3
Rebound Margin	+3.3	+1.7
Assists	14.5	12.8
Assist/Turnover Ratio	1.2	1.1
Turnover Margin	_+0.7	+0.2
Steals	8.2	7.1
Blocks	5.4	4.3

## SERIES HISTORY (LAST 10 GAMES)

Date	H/A/N	Result
Jan. 30, 2018	А	W, 79-70
Jan. 9, 2019	А	L, 67-82
Feb. 13, 2019	Н	L, 55-60
Jan. 28, 2020	А	W, 83-82 (2OT)
Feb. 25, 2020	Н	W, 67-58
Jan. 6, 2021	А	L, 61-72
Feb. 6, 2021	Н	L, 84-86 (OT)
Jan. 15, 2022	А	W, 80-71
Feb. 23, 2022	Н	W, 77-64
Jan. 10, 2023	А	W, 82-73

## **SERIES HISTORY**

» Auburn leads 80-64 in the all-time series with Ole Miss. The Tigers have won the last threestraight games versus the Rebels including an 82-73 road victory on Jan. 10 in Oxford.

» It marked the first time for AU to win multiple games in the series since four-straight from Feb. 2002 to Jan. 2004.

» The Tigers are 52-17 when the Rebels travel to the Plains. Ole Miss last beat AU on its home court in an 86-84 overtime thriller on Feb. 6, 2021 at then Auburn Arena.

### AUBURN IN THE NATIONAL POLLS

» The Tigers are receiving votes in this week's USA TODAY Coaches Poll. They were previously ranked a program-best 32-consecutive weeks in the AP Poll. The previous school record was 30 weeks from Dec. 19, 1998 to Feb. 29, 2000 under then head coach Cliff Ellis. The alltime school record (AP Poll or Coaches Poll) is 33-consecutive weeks from Dec. 8, 1998 to March 14, 2000 in the Coaches Poll. AU is the 41st program to have two-or-more streaks of at least 30-consecutive AP Poll appearances.

» AU was one of 10 schools to be ranked in the AP Top 25 throughout the 2022 calendar year - one of the goals Auburn Head Coach Bruce Pearl hoped the program and team would achieve as it continues to "Make History."

#### 2021-22 Season

Preseason	No. 22	
Week 2		No. 21
Week 3		No. 19
Week 4		No. 21
Week 5		No. 18
Week 6		No. 13
Week 7		No. 12
Week 8		No. 11
Week 9		No. 9
Week 10		No. 4
Week 11		No. 2
Week 12		No.1
Week 13		No.1
Week 14		No.1
Week 15		No. 2
Week 16		No. 3
Week 17		No. 5
Week 18		No. 4
Final		No. 8
2022-23 S	eason	

No. 15
No. 13
No. 13
No. 15
No. 11
No. 19
No. 23
No. 20
No. 22
No. 21
No. 16
No. 15
No. 25

## SCOUTING OLE MISS

» Ole Miss is looking to snap a three-game losing skid after falling 69-61 in overtime to archrival Mississippi State in its last outing on Feb. 18. Three of its last five contests have been decided by four points or less.

» The Rebels rank No. 31 nationally averaging 12.2 offensive rebounds per game behind 63 offensive boards this season from senior forward Myles Burns.

» The team's two wins in conference play have occurred on the road at South Carolina (W, 70-58) on Jan. 17 and at Georgia (W, 78-74) on Feb. 7.

» Junior guard Matthew Murrell is the second-best free throw shooter in the league with an 84.6 percent accuracy from the charity stripe this season.

## GAME NOTES

## PEARL AMONG THE DEANS OF COLLEGE BASKETBALL

» Auburn Head Coach Bruce Pearl (15th, 632) ranks among the Top 15 NCAA Division I active coaches with most career wins - one of three coaches in the SEC to top the list next to Kentucky Head Coach John Calipari (4th, 786) and Tennessee Head Coach Rick Barnes (6th, 774).

» Pearl is a three-time SEC Coach of the Year honoree and is the fourth-winningest coach in program history with 70 victories behind Joel Eaves (213), Cliff Ellis (186) and Sonny Smith (173).

» Pearl also ranks eighth amongst the winningest coaches all-time in the SEC having coached at Tennesse (145) and Auburn (170) for 315 victories combined.

#### Top 15 NCAA Division I Active Coaches With Most Career Wins 1. Jim Boeheim, Syracuse 1.014

Top 15 HEAA DIVISION FACTIVE COucine	3 4410
1. Jim Boeheim, Syracuse	1,014
2. Bob Huggins, West Virginia	932
3. Cliff Ellis, Coastal Carolina	828
4. John Calipari, Kentucky	786
5. Bill Self, Kansas	782
6. Rick Barnes, Tennessee	774
7. Dana Altman, Oregon	725
8. Kelvin Sampson, Houston	724
9. Jim Larranaga, Miami (Fla.)	718
10. Rick Pitino, Iona	704
11. Tom Izzo, Michigan State	682
12. Mark Few, Gonzaga	680
13. Greg Kampe, Oakland	674
14. Steve Alford, Nevada	655
15. Bruce Pearl, Auburn	632

#### Auburn Men's Basketball Career Coaching Wins

1. Joel Eaves (1949-1963)	213
2. Cliff Ellis (1994-2004)	186
3. Sonny Smith (1978-1989)	173
4. Bruce Pearl (2014-Present)	170
5. Bill Lynn (1963-1973)	130

### Winningest SEC Coaches (All Games - SEC Schools Only)

1. Adolph Rupp, Kentucky	875	
2. Billy Donovan, Florida	467	
3. Dale Brown, LSU	448	
4. John Calipari, Kentucky	383	
5T. C.M. Newton, Alabama/Vanderbilt	340	
5T. Harry Rabenhorst, LSU	340	
7. Kevin Stallings, Vanderbilt	332	
8. Bruce Pearl, Tennessee/Auburn	315	

## **CELEBRATING BLACK HISTORY MONTH**

» Auburn will celebrate Black History Month during the Ole Miss game on Wednesday night. The Tigers will don their Black History Month shooting shirts during pre-game warmups.

» Auburn's first Black scholarship player was Henry Harris (1969-1972), who played on the freshman team in 1968-69 and later three years on the varsity team from 1969-1972. He was a former high school All-American at Greene County Training School scoring 3,000 points in his four years there. Auburn freshman walk-on Haston Alexander's grandfather, William (Bill) Haston Alexander, played with Harris Jr. on the 1969-70 squad along with All-American John Mengelt.

» Auburn's first Black assistant coach was Herman Williams, who coached under Head Coach Sonny Smith for three seasons from 1978-81. He helped recruit Charles Barkley to Auburn. In 1969, Williams coached the first all-Black high school in Alabama to the state championship in basketball.

» The first fully-integrated Auburn men's basketball game occurred on Dec. 6, 1969, in Auburn. It was the third game of the 1969-70 season under Head Coach Bill Lynn, featuring Harris, Auburn's first Black scholarship player, and Norwood Todmann, Wake Forest's first Black scholarship player. Harris was a sophomore for the Tigers, while Todmann was a senior for the Demon Deacons, who prevailed with a 95-81 victory at Beard-Eaves Memorial Coliseum.

## NO REST FOR THE WEARY

» In its last eight-game stretch, Auburn will play half of its games on the road where it is 33-157 lifetime at Texas A&M (3-5), Vanderbilt (18-51), Kentucky (2-50) and Alabama (10-51) combined.

 $\ensuremath{\mathsf{w}}$  Coach Pearl has called it one of the toughest stretches he can remember in his career.



## GAME NOTES

### TIGERS IN THE NBA

» Auburn has six former players currently playing in the NBA or NBA G League including No. 3 overall draft pick Jabari Smith, who recorded his first career double-double with 13 points and 11 rebounds with the Houston Rockets versus the Milwaukee Bucks on Oct. 22. Meanwhile, Utah Jazz big man Walker Kessler tallied 20 points, 21 rebounds and two blocks against the Minnesota Timberwolves on Jan. 16 to become the first rookie in franchise history to record a 20-20 double-double. Kessler is also the first rookie in the NBA to achieve that feat since 2014.

» Jabari Smith and Walker Kessler recently played in the Jordan Rising Stars Game during NBA All-Star Weekend in Salt Lake City, Utah.

## LAST TIME OUT

» Vanderbilt made 20-of-26 attempts from the free throw line, while the Tigers went 5-for-10.

» The Tigers shot 43.5 percent from the field against the Commodores (35.7%) – only the third time this season (16-3) they shot better than an opponent and lost. It was the first time on four occasions, Vandy made 25-or-less field goals (20 vs. Auburn) and still won.

» Lior Berman had another career outing coming off the bench and pouring in a

career-high tying 8 points including two big 3-pointers against the Commodores. He was the team's third-leading scorer in the first half (5) behind Jaylin Williams (12) and Johni Broome (7).

### TOP OF THE PACK

» Over the last six years, Auburn has won the most games of any SEC school with 140 victories against non-conference and conference opponents combined. Tennessee (138) and Kentucky (134) are second and third.

1. Auburn	140-53
2. Tennessee	138-53
3. Kentucky	134-57
4. Arkansas	132-65
5. Alabama	129-72

## TOP WINS IN THE BRUCE PEARL ERA

» The Tigers' upset of No. 13-ranked Arkansas on Jan. 7 was among the top home wins against a Top 25 opponent in the Bruce Pearl Era. It was also the largest margin of victory (+13) of those victories against Top 15 opposition.

W, 80-71 (+9) vs. No. 12 Kentucky on 1/22/22 W, 88-82 (+6) vs. No. 12 Missouri on 1/26/21 W, 72-59 (+13) vs. No. 13 Arkansas on 1/7/23 W, 75-66 (+9) vs. No. 13 Kentucky on 2/1/20 W, 75-70 (+5) vs. No. 13 Kentucky on 1/16/16

## SWEET HOME ALABAMA ... AND AUBURN

» The state of Alabama is not only known for football, but also basketball. Over the last four years, Auburn has compiled an impressive 84-35 overall record, 42-26 SEC mark under Bruce Pearl and was ranked as high as No.1 in the nation in 2021-22. Meanwhile, Alabama has posted an 84-40 overall record, 46-22 SEC mark and has been ranked as high as No.1 this season under Nate Oats.

» The Tigers and Crimson Tide have won a combined four SEC Championship titles over the last five years – Auburn in 2018 (co-regular season champions), 2019 (tournament champions) and 2022 (regular season champions). Alabama in 2021 (regular season and tournament champions).

» Minus the COVID 2019-20 season, both teams have gone dancing twice in the last five years including a memorable 2019 Final Four run for the Tigers and 2021 Sweet 16 appearance for the Crimson Tide.





## **BLOCK PARTY**

» Auburn ranks No. 9 nationally and second in the SEC in blocks per game (5.4) behind its two-headed monster: Johni Broome (11th, 2.4 bpg) and Dylan Cardwell (66th, 1.5 bpg).

» The Tigers finished the 2020-21 (163) and 2021-22 seasons (272) as the NCAA Division I statistical leaders in the category. They are looking to defend that title in 2022-23.

» AU has made a blocked shot in 80-consecutive games.

## HOME SWEET HOME

» Auburn has had 14-straight capacity crowds of 9,121 this season. The Tigers also boast 37-consecutive regular-season capacity crowds (minus the COVID season in 2020-21).

» The Tigers have sold out season tickets every season under Coach Pearl making a seat in Neville Arena the toughest and hottest ticket in town.

» For the first time in Neville Arena history, Auburn sold out 16-of-16 regular-season home games during the 2021-22 season. The Tigers were one of only nine schools to sell out all of its home games next to Arkansas, Dayton, Duke, Gonzaga, Grand Canyon, Michigan State, Purdue and Villanova.

## AGAINST THE TOP 25

» Auburn is 76-221 all-time against teams ranked in the Associated Press Top 25 Poll. The Tigers last beat a team ranked inside of the Top 5 during their 2019 NCAA Final Four Run – No. 7 Kentucky (77-71) in overtime in the Elite Eight on March 31, 2019.

» The program's highest win over a ranked opponent was an upset of No. 1 Kentucky (W, 53-52) on Jan. 9, 1988.

## MAKING CHARITY COUNT

» Junior guard Wendell Green Jr. (81.0%) is one of five players shooting 70 percent or better when going to the line this season along with Allen Flanigan (78.8%), Chris Moore (75.9%), Jaylin Williams (74.6%) and K.D. Johnson (71.6%).

» The Tigers shot a season-best 84.6 percent from the charity stripe versus No. 3 Alabama (22-of-26) on Feb. 11 - their best percentage of the season next to the Ole Miss (81.8%), Missouri (80.0%), Memphis (79.2%), USC and Arkansas (77.3%) games.

## PLAYER TO WATCH: JAYLIN WILLIAMS

» Jaylin Williams is currently averaging 11.1 points and 4.8 rebounds per game in conference play. He is also shooting 45.3 percent from the field and 82.8 percent from the free throw line in those contests. Williams is making every second of his senior year count scoring in double digits in three of the team's last four ballgames including 17 on 8-of-12 shooting at Vanderbilt on Feb. 18. He is one of three Tigers on the roster who have played in 100 career games (100) along with fellow seniors Zep Jasper (142) and Allen Flanigan (107).



## GAME NOTES

## DENY THE THREE

» Auburn held Mississippi State to 0-for-18 shooting from beyond the arc on Jan. 14. It was the first time this season to hold an opponent to zero threes made.

» The Tigers currently rank No. 4 nationally in 3-point field-goal percentage defense holding opponents to 27.5% from beyond the arc behind Tennessee (24.9%), Alabama (26.4%) and Houston (27.0%).

» They also denied No. 13-ranked Arkansas to just 2-of-16 from three (12.5%) on Jan. 7 as well as USF (2-of-14, 14.3%) and Texas Southern (1-of-11, 9.1%) in non-conference play.

## COLLEGE GAMEDAY COMES TO THE PLAINS AGAIN

» For the third time in program history, Auburn hosted ESPN's College GameDay on The Plains for its in-state rivalry game versus Alabama on Feb. 11

» Auburn, Duke and Kansas are the only three basketball schools to host College GameDay the last three seasons of the show in 2020, 2022 and 2023. The show did not air during the 2020-21 COVID season.

» The Tigers are now 2-1 in their College GameDay campus visits which include victories over then No. 13-ranked Kentucky (W, 75-66) on Feb. 1, 2020, and Texas A&M (W, 75-58) on Feb. 12, 2022, as the No. 1 team in the land.

» Auburn is tied for ninth all-time with UConn, Arizona, Memphis, Notre Dame and Baylor, as a College GameDay host school (3) in basketball.

## **BEST OF THE BEST**

» Auburn is the winningest program, by wins and percentage, over the last six years in the SEC with an impressive 74-15 overall record (.831) versus nonconference opponents. AU (tied for 13th) is among an elite list of schools that have won the most games (84) over the last four seasons.

### Top of the SEC (by wins and winning percentage since 2017-18)

Auburn	74-15 (.831)
Arkansas	74-20 (.787)
Mississippi State	70-22 (.761)
Tennessee	69-21 (.767)

### Most Wins Last Four Seasons

Baylor101Arizona95USC92Arkansas91UCLA91Duke90Purdue87Creighton87Illinois86Iowa85Auburn84Alabama84	Kansas	106
USC 92 Arkansas 91 UCLA 91 Duke 90 Purdue 87 Creighton 87 Illinois 86 Iowa 85 Villanova 85 <b>Auburn 84</b>	Baylor	101
Arkansas91UCLA91Duke90Purdue87Creighton87Illinois86Iowa85Villanova85Auburn84	Arizona	95
UCLA 91 Duke 90 Purdue 87 Creighton 87 Illinois 86 Iowa 85 Villanova 85 <b>Auburn 84</b>	USC	92
Duke90Purdue87Creighton87Illinois86Iowa85Villanova85Auburn84	Arkansas	91
Purdue87Creighton87Illinois86Iowa85Villanova85Auburn84	UCLA	91
Creighton 87 Illinois 86 Iowa 85 Villanova 85 <b>Auburn 84</b>	Duke	90
Illinois 86 Iowa 85 Villanova 85 <b>Auburn 84</b>	Purdue	87
lowa 85 Villanova 85 <b>Auburn 84</b>	Creighton	87
Villanova 85 Auburn 84	Illinois	86
Auburn 84	lowa	85
	Villanova	85
Alabama 84	Auburn	84
	Alabama	84

## FREQUENT FLYERS

» The Tigers have racked up lots of frequent flyer miles this year including Cancun (880 miles), Los Angeles (1,946 miles) and Seattle (2,182 miles). The Cancun Challenge was the team's second international trip after taking a preseason foreign tour to Israel in August (6,437 miles).

» Auburn is one of only six Power 5 schools to play three true road games on campus of a non-conference opponent this season (USC, Washington and West Virginia). AU the only school of those six to play against another Power 5 foe in each of those three contests.

## ATLANTA A HOTBED FOR AUBURN TALENT

» If you build it, they will come ... from Atlanta. Since 2019 and Auburn's Final Four run, Atlanta has been a recruiting hotbed for the Tigers with five being developed into next-level players. It all started with Chuma Okeke, currently a power forward with the Orlando Magic, who was drafted 16th overall in the 2019 NBA Draft. He signed with Auburn out of Westlake High School in Atlanta.



## TIGERS INK HOLLOWAY

Charlotte, North Carolina, native Aden Holloway became the first recruit in the Class of 2023 to sign his NLI continuing the five-star recruiting pipeline that Head Coach Bruce Pearl and his staff have successfully installed on the Plains. The Tigers have consistently nabbed top-rated talent on the recruiting trail including NBA Lottery picks in the 2019 and 2021 classes, three ESPN 100 prospects in the 2020 class and two ESPN 100 prospects in the 2022 class. The 6-foot-1, 165-pound point guard currently attends Prolific Prep in Napa, Calif. He is ranked No. 21 overall in the Class of 2023 by ESPN and No. 33 overall by Rivals.

## STRENGTH IN NUMBERS

» With an 11-to-12 player rotation, the Tigers are one of the top teams in the nation in bench points per game (76th, 23.2 ppg) showing their depth.

» Ten players are averaging double-digit minutes, including one true freshman in Tre Donaldson (10.7 min.).

Ber	ch Points	Opponent
34	(51%)	UŠĒ
39	(44%)	Winthrop
41	(48%)	Bradley
23	(53%)	Northwestern
44	(47%)	Colgate
34	(48%)	USC

## 1,000 POINT CLUB WATCH

» Johni Broome collected his 1,000th career point versus Winthrop on Nov. 15. He also recorded his 36th career double-double with 18 points and 13 rebounds. He reached that milestone in 67 career games played for Morehead State and Auburn combined. Wendell Green Jr. joined Broome by reaching the 1,000-point benchmark against Georgia State on Dec. 14.

Name	Career Points	Auburn Career Points
Johni Broome	1,347	363
Wendell Green Jr.	1,231	774
Zep Jasper	958	247

## PRESEASON NOTABLES

» Preseason All-SEC Second Team selections K.D. Johnson and Wendell Green Jr. are the team's top two returning scorers averaging 12.3 points and 12.0 points per game respectively in 2021-22. For the second year in a row, Green Jr. is on the watch list for the Bob Cousy Point Guard of the Year Award.

» Auburn, picked to finish fourth behind Kentucky, Arkansas and Tennessee in the preseason SEC Poll, was also ranked in the Preseason Top 25 by CBS Sports (No. 14), Blue Ribbon College Yearbook (No. 15), Rothstein 45 (No. 17), The Almanac (No. 18), Andy Katz Preseason Power 36 (No. 24).

» Rookies Yohan Traore and Chance Westry were among an elite short list of Top 30 Impact Freshmen and Top 20 Under-the-Radar Freshmen selected by college basketball analyst Jon Rothstein in the preseason. Traore averaged 16.0 ppg and 4.7 rpg on the team's foreign tour to Israel, while Westry had a breakout game with 18 points and seven steals against the Israeli All-Star Select Team on that same trip.

» The Tigers went 2-1 on their preseason foreign tour to Israel become the first Power 5 school to travel on a foreign tour to Israel. Auburn was also one of only two schools next to Kentucky to have its preseason foreign tour games televised nationally on the ESPN Networks.

## 2021-22 SEASON HIGHLIGHTS

- » 2022 SEC Regular-Season Champions.
- » First-ever No. 1 ranking in the national polls.
- » Third-most wins in school history.
- » First undefeated season at home at Neville Arena (16-0).
- » 11th overall NCAA Tournament berth (No. 2 seed).
- » Finished No. 8 in the final Associated Press Poll and No. 14 in the final USA TODAY/Coaches Poll.
- » Finished No. 13 overall in the final NCAA Men's Basketball NET Rankings.
- » Two NBA First-Round Draft Picks with All-American Jabari Smith being selected No. 3 overall by the Houston Rockets and All-American Walker Kessler selected No. 22 overall by the Memphis Grizzlies (traded to Minnesota Timberwolves and Utah Jazz).
- » The Tigers have led the nation and SEC in blocked shots two years in a row: 163 in 2020-21 and 272 in 2021-22.

» Auburn one of six NCAA Division I men's basketball programs to finish in the Top 25 of the Final Associated Press Top 25 Poll and achieve a 3.0 or higher team GPA during the 2021-22 season.

» 31 Graduates (including Preston Cook and Chase Maasdorp) since 2014 - the most in the SEC.

## MISCELLANEOUS STATISTICS

## AUBURN'S RECORD IN BRUCE PEARL ERA

Overall (On-Court)	18-9	184-107
Home	12-2	110-31
Away		
Neutral		
Conference (On-Court)	8-6	82-/6
Home Away		
Non-Conference (On-Court)		
Home	7-0	55-3
Away		9-11
Neutral		32-17
Overtime		
Ranked opponents		
Unranked opponents		
Wearing white uniforms Wearing navy uniforms	13-2 1_2	108-39
Wearing orange uniforms		
Leading at half		
Trailing at half		
Tied at half	1-1	5-4
Leading with 5:00 remaining in second half	15-1	152-6
Trailing with 5:00 remaining in second half		
Tied with 5:00 remaining in second half		
Has more rebounds than opponent	12-4	110-26
Has fewer rebounds than opponent	5-5	60-43
Same rebounds as opponent Commits more turnovers than opponent	1=0 5-4	2-0
Causes more turnovers than opponent		115-43
Same turnovers as opponent		
Has more FT attempts than opponent		
Has fewer FT attempts than opponent	6-6	51-64
Same FT attempts as opponent	0-1	3-3
Shoots 40% or better from field	15-5	144-47
Shoots less than 40% from field		
Opponent shoots 40% or better from field	5-/	102-92
Opponent shoots less than 40% from field Shoots better than opponent	13-2	122-19
Opponent shoots better	10-3 2-6	123-10
Same FG percentage	2 0	4/ 00
Auburn bench outscores opponent's bench	14-4	109-33
Opponent's bench outscores Auburn bench	4-3	60-69
Same points off the bench	0-2	2-6
Auburn scores 100 or more		
Auburn scores between 90-99		
Auburn scores between 80-89 Auburn scores between 70-79	6-0	64-16
Auburn scores between 60-69		
Auburn scores less than 60		
Opponent scores 100 or more		
Opponent scores between 90-99	0-0	3-16
Opponent scores between 80-89	0-3	20-34
Opponent scores between 70-79	2-4	55-30
Opponent scores between 60-69	10-1	
Opponent scores less than 60	6-1	33-5
On Sunday	1-1	
On Monday On Tuesday	1-0 4-1	
On Wednesday		35-23
On Thursday		10-2
On Friday	3-0	
On Saturday	3-5	
In November	7-0	41-9
In December	4-2	
In January	5-3	
In February	2-4	
In March	0-0	
In April Five-plus players score in double-figures	0-0	
Five-plus players score in double-figures Four players score in double figures		40-9 61-19
Three players score in double figures		
Two players score in double figures	4-5	22-28
One player scores in double figures		1-8

### MISCELLANEOUS

Largest margin of victory	33 vs. Missouri (2/14/23)
Smallest margin of victory	1 vs. Northwestern (11/23/22)
Largest margin of defeat	16 vs. Texas A&M (1/25/23)
Smallest margin of defeat	2 at Vanderbilt (2/18/23)
Biggest rebound margin	+22 vs. Missouri (2/14/23)
Biggest rebound deficit	13 vs. Arkansas (1/7/23)
Average margin of victory/defeat	+14.9/-6.8
Largest halftime lead	+27 (45-18) vs. Missouri (2/14/23)
Largest halftime lead blown	+4 (39-35) at USC (12/18/22)
Largest halftime deficit	16 (45-29) at West Virginia (1/28/23)
Largest halftime deficit overcome to win	8 vs. USF (11/11/22)
Largest overall lead	39 vs. Missouri, 2nd Half (2/14/23)
Largest overall lead blown	12 at Texas A&M, 1st Half (2/7/23)
Largest overall deficit	17 at West Virginia, 2nd Half (1/28/23)
Largest deficit overcome to win	-9 at USF, 1st Half (11/11/22)

### TEAM EXTREMES

Most points scored	94 vs. Georgia (2/1/23)
	43 at Tennessee (2/4/23), vs. Northwestern (11/23/22)
	22 vs. Georgia (2/1/23), at Washington (12/21/22)
	5 at Tennessee (2/4/23)
	25 ut 050 (12/10/22) 5 vs. Georgia (2/1/23)
	14 vs. Texas Southern (11/18/22), vs. George Mason (11/7/22)
	6 (four times)
Most blocks	
	1 at Ole Miss (1/10/23), vs. Mississippi State (1/14/23)
	e563 (36-64) vs. Georgia (2/1/23)
	.236 (13-55) at Tennessee (2/4/23)
Morat 2 pt percentage	
	111 (3-27) at Tennessee (2/4/23)
	846 (22-26) vs. Alabama (2/11/23)
	563 (9-16) vs. Colgate (12/2/22)
	47 vs. Colgate (12/2/22)
	19 at Tennessee (2/4/23), vs. Northwestern (11/23/22)
Most points (2nd half)	53 at Washington (12/21/22)
Fewest points (2nd half)	19 at Tennessee (2/4/23), 24 vs. Northwestern (11/23/22)
Most points (OT)	
Fewest points (OT)	

## STARTING LINEUPS

### Record when starting lineup is:

11-3
5-6
1-0
1-0

#### Record when starts (Career):

18-9 (83-39)
17-9 (61-28)
18-9 (40-17)
6-6 (35-27)
17-9 (30-23)
13-3 (13-3)
1-0 (1-0)

## HEAD COACH BRUCE PEARL

#### **CAREER HONORS**

- Three-Time SEC Coach of the Year (2006, 2008 and 2022)
- Three-Time Horizon League Coach of the Year
- (2002, 2003 and 2005)
- Two-Time GLVC Coach of the Year (1993 and 1994)
- 2019 NCAA Final Four appearance
- 2009 Maccabi Games Gold Medalist (Team USA)
- 2008 Adolph Rupp Cup Award recipient
- $\cdot\,2006$  Sporting News Coach of the Year
- 1995 NABC Division II Coach of the Year
- 1995 NCAA Division II National Championship

Auburn Head Coach Bruce Pearl is in his ninth season on The Plains.

He has guided the Tigers to over 150+ wins in eight seasons, the program's first-ever No. 1 ranking in both national polls and a memorable run to the NCAA Final Four in 2019.

Pearl's accomplishments also include three Southeastern Conference Regular Season Championships, one SEC Tournament Championship and four NCAA Tournament berths with the Tigers.

Last season, Auburn posted a 28-6 overall record - the third-most wins in school history, turned in the program's first-ever undefeated season at home at Neville Arena (16-0) and earned a No. 2 seed in the NCAA Tournament.

The Tigers finished the historic campaign ranked No. 8 in the final Associated Press Poll and No. 14 in the final USA TODAY/Coaches Poll. They also finished No. 13 overall in the final NCAA Men's Basketball NET Rankings.

The postseason saw two of its very own drafted in the NBA First Round with All-American Jabari Smith being selected No. 3 overall by the Houston Rockets and All-American Walker Kessler selected No. 22 overall by the Memphis Grizzlies (traded to Minnesota Timberwolves and Utah Jazz).

Smith took home National Freshman of the Year honors, while Kessler was tabbed National Defensive Player of the Year. Both joined Chuma Okeke (No. 16 overall in 2019), Isaac Okoro (No. 5 overall in 2020), JT Thor (No. 37 overall in 2021) and Sharife Cooper (No. 48 overall in 2021) as Tigers drafted into the NBA and developed by Pearl and his coaching staff.

Off-the-court, Auburn was one of six NCAA Division I men's basketball programs to finish in the Top 25 of the Final Associated Press Top 25 Poll and achieve a 3.0 or higher team grade-point average. during the 2021-22 season.

The Tigers were among nine schools to sell out all of its home games during the 2021-22 season.

Since he arrived at Auburn for the 2014-15 season, Pearl has produced one of the biggest turnarounds in the college basketball landscape. Prior to his arrival, Auburn has an average RPI of 191.8.

In the past four seasons, the Tigers finished their campaign 16th, 13th, 27th and 11th respectively in the final RPI.

His teams have been just as successful off the court as Auburn has had 31 graduates since 2014 - the most in the SEC.

The 2018-19 season was arguably the greatest season in Auburn basketball history. The Tigers won 30 games for the first time ever en route to becoming the first team from the state of Alabama to reach the Final Four.



#### HEAD COACHING RECORD

Year	School	Record	Postseason
1992-93	Southern Indiana	22-7	NCAA Region 3rd Place
1993-94	Southern Indiana	28-4	NCAA Runner-Up
1994-95	Southern Indiana	29-4	NCAA Champions
1995-96	Southern Indiana	25-4	NCAA Sweet 16
1996-97	Southern Indiana	23-5	NCAA First Round
1997-98	Southern Indiana	27-6	NCAA Sweet 16
1998-99	Southern Indiana	26-6	NCAA Sweet 16
1999-00	Southern Indiana	25-6	NCAA Sweet 16
2000-01	Southern Indiana	26-4	NCAA First Round
	Total	231-46	
2001-02	Milwaukee	16-13	-
2002-03	Milwaukee	24-8	NCAA First Round
2003-04	Milwaukee	20-11	NIT First Round
2004-05	Milwaukee	26-6	NCAA Sweet 16
	Total	86-38	
2005-06	Tennessee	22-8	NCAA Second Round
2006-07	Tennessee	24-11	NCAA Sweet 16
2007-08	Tennessee	31-5	NCAA Sweet 16
2008-09	Tennessee	21-13	NCAA First Round
2009-10	Tennessee	28-9	NCAA Elite Eight
2010-11	Tennessee	19-15	-
	Total	145-61	
2014-15	Auburn	15-20	-
2015-16	Auburn	11-20	-
2016-17	Auburn	6-14 #	-
2017-18	Auburn	26-8	NCAA Second Round
2018-19	Auburn	30-10	NCAA Final Four
2019-20	Auburn	25-6	(Canceled)
2020-21	Auburn	13-14	
2021-22	Auburn	26-6%	NCAA Second Round
2022-23	Auburn	18-9	
	Total	170-107	
	Career	632-252 (	.715)

# denotes vacated games by the NCAA during the 2016-17 season % two wins credited to assistant coaches/then-acting head coaches Wes Flanigan and Steven Pearl during the 2021-22 season

In 27 seasons as a head coach, he has guided his teams to the NCAA Tournament 20 times (would have been 21 if not for the cancelation of 2020 season) and a 616-243 (.717) winning record.

Pearl is the only head coach (football or men's basketball) in SEC history to lead two programs to a No. 1 national ranking (Auburn in 2022 and Tennessee in 2008).

A native of Boston, Mass., Pearl received his bachelor's degree in business administration from Boston College in 1982, graduating cum laude. He has two daughters: Jacqui and Leah, two sons: Steven and Michael, one granddaughter: Chaya and one grandson: Jaden.

Pearl is married to the former Brandy Miller of Sevierville, Tenn.

## TOP PERFORMANCES UNDER BRUCE PEARL AT AUBURN

### **MOST POINTS TEAM**

- 119, vs. Northwestern State (Nov. 27, 2015) 1. 119, vs. Winthrop (Nov. 24, 2017)
- 3. 117, vs. Coastal Carolina (Dec. 15, 2016)
- 116, vs. CSUN (Nov. 15, 2019) 4. 5.
- 109, vs. UConn (Nov. 24, 2021) 109, at South Carolina (Jan. 23, 2021)

### MOST POINTS INDIVIDUAL

- 34, Bryce Brown vs. Dayton (Dec. 8, 2018)
- 2.
- 33, Samir Doughty vs. CSUN (Nov. 15, 2019) 32, Samir Doughty at Tennessee (Mar. 7, 2020) 3.
- 4. 31, Jabari Smith vs. Vanderbilt (Feb. 16, 2022
  - 31, Bryce Brown vs. Norfolk State (Nov. 10, 2017) 31, Mustapha Heron vs. Winthrop (Nov. 24, 2017) 31, Jared Harper at UAB (Dec. 15, 2018)

### **MOST REBOUNDS TEAM**

- 66, vs. Mississippi College (Nov. 14, 2018)
- 60, at Arkansas [OT] (Feb. 8, 2022) 2.
- 60, vs. Alabama (Feb. 12, 2020)
- 56, vs. Saint Joseph's (Nov. 26, 2020) 4
- 53, vs. Winthrop (Nov. 15, 2022) 5.

### MOST REBOUNDS INDIVIDUAL

- 19, Walker Kessler at Arkansas {OT} (Feb. 8, 2022)
- 19, Cinmeon Bowers at Middle Tennessee (Dec. 12, 2015) 18, Johni Broome vs. Georgia (Feb. 1, 2023) 3.
- 18, Cinmeon Bowers vs. Alabama (Jan. 19, 2016) 18, Cinmeon Bowers vs. Ole Miss (Feb. 20, 2016) 17, Cinmeon Bowers vs. Milwaukee (Nov. 14, 2014) 5.
- 17, Cinmeon Bowers vs. Winthrop (Dec. 17, 2014) 17, Cinmeon Bowers vs. Mississippi State (Jan. 21, 2015) 17, Horace Spencer vs. Mississippi College (Nov. 14, 2018) 17, Austin Wiley vs. Alabama (Feb. 12, 2020)

### **MOST 3-POINTERS TEAM**

- 22, vs. South Alabama (Dec. 4, 2020) 1
- 21, vs. Coastal Carolina (Dec. 15, 2016) 2.
- 3. 18, vs. South Alabama (Nov. 6, 2018)
- 18, vs. LSU (Feb. 8, 2020) 5. 17, vs. Northwestern State (Nov. 27, 2015)
  - 17, vs. Vanderbilt (Feb. 3, 2018)
  - 17, vs. Arkansas (Feb. 20, 2019)
  - 17, vs. North Carolina (Mar. 29, 2019) 17, vs. CSUN (Nov. 15, 2019)

### **MOST 3-POINTERS INDIVIDUAL**

- 9, Bryce Brown at Arkansas (Feb. 17, 2016)
- 8, Kareem Canty at Middle Tennessee (Dec. 12, 2015) 2. 8, Bryce Brown vs. South Carolina (Mar. 3, 2018)
  - 8, Samir Doughty at Tennessee (Mar. 7, 2020) 7, Jabari Smith vs. Vanderbilt (Feb. 16, 2022)
  - 7, KT Harrell vs. Coastal Carolina (Dec. 5, 2014) 7, Bryce Brown at Ole Miss (Jan. 9, 2019)
    - 7, Bryce Brown vs. Kansas (Mar. 23, 2019)
    - 7, Justin Powell vs. South Alabama (Dec. 4, 2020)

### **MOST FT MADE TEAM**

5.

12

- 36, vs. Missouri (Jan. 26, 2021)
- 2. 33, vs. UConn (Nov. 24, 2021)
- 33, vs. Kentucky (Feb. 1, 2020)
- 31, vs. Arkansas (Feb. 10, 2015) 4 31, at Arkansas - Feb. 27, 2018)

### MOST FT MADE INDIVIDUAL

- 18, Sharife Cooper vs. Missouri (Jan. 26, 2021)
- 15, KT Harrell vs. Georgia (Mar. 3, 2015) 2.
- 15, Jared Harper at UAB (Dec. 15, 2018) 14, Jared Harper vs. Ole Miss (Jan. 7, 2017) 4.
- 14, Samir Doughty vs. Kentucky (Feb. 1, 2020)
- 12, Jabari Smith vs. UConn (Nov. 24, 2001) 6.
  - 12, Desean Murray vs. Ole Miss (Jan. 9, 2018) 12, Jared Harper vs. South Carolina (Mar. 15, 2019)

### MOST FT ATTEMPTED TEAM

- 46, at Missouri (Feb. 15, 2020)
- 2. 44, vs. Kentucky (Feb. 1, 2020)
- 44, vs. Missouri (Jan. 26, 2021)
- 43, vs. Saint Joseph's (Nov. 26, 2020) 4.
- 42, vs. Eastern Kentucky (Nov. 17, 2016) 5. 42, vs. Alabama (Jan. 21, 2017)

### MOST FT ATTEMPTED INDIVIDUAL

- 21, Sharife Cooper vs. Missouri (Jan. 26, 2021) 1. 2. 18, Cinmeon Bowers vs. Missouri (Jan. 10, 2015)
- 18, KT Harrell vs. LSU (Mar. 13, 2015) 18, Austin Wiley vs. Alabama (Jan. 21, 2017)
- 17, Jared Harper vs. Ole Miss (Jan. 7, 2017) 5.
- 16, K.D. Johnson vs. UConn (Nov. 24, 2021) 16, Cinmeon Bowers vs. LSU (Feb. 2, 2016) 16, Jared Harper at UAB (Dec. 15, 2018)

### MOST ASSISTS TEAM

- 27, vs. CSUN (Nov. 15, 2019) 1.
- 26, vs. Nebraska (Dec. 11, 2021) 2.
- 25, vs. Saint Peter's (Nov. 28, 2018) 3.
- 24, vs. South Alabama (Nov. 6, 2018) 4.
  - 24, vs. South Alabama (Dec. 4, 2020)

### MOST ASSISTS INDIVIDUAL

- 16, J'Von McCormick vs. CSUN (Nov. 15, 2019) 1.
- 14, Jared Harper vs. Vanderbilt (Feb. 3, 2018) 2.
- 3. 13, Jared Harper vs. South Alabama (Nov. 6, 2018)
- 4. 13, Jared Harper vs. North Carolina (Mar. 29, 2019)
- 5. 12, Wendell Green Jr. at South Carolina (Jan. 21, 2023)

### MOST STEALS TEAM

- 20, vs. North Florida (Dec. 29, 2018) 1.
- 18, vs. Tennessee (Feb. 22, 2020) 16, vs. Nebraska (Dec. 11, 2021) 2.
- 3.
- 16, vs. Saint Peter's (Nov. 28, 2018)
- 14 vs. Texas Southern (Nov. 18, 2022) 14 vs. George Mason (Nov. 7, 2022) 5.
  - 14, vs. Georgia (Jan. 20, 2018)
  - 14, vs. Alabama (Feb. 21, 2018)
  - 14, vs. Mississippi College (Nov. 14, 2018)
  - 14, vs. Florida (Mar. 16, 2019)
    - 14, vs. Tennessee (Mar. 17, 2019) 14, vs. New Mexico (Nov. 25, 2019)

### MOST STEALS INDIVIDUAL

- 5, Wendell Green Jr. at Mississippi State (March 2, 2022)
- 5, Walker Kessler vs. Nebraska (Dec. 11, 2021)
- 5, Zep Jasper vs. Nebraska (Dec. 11, 2021)
- 5, K.D. Johnson vs. Syracuse (Nov. 26, 2021)
- 5, K.D. Johnson vs. UConn (Nov. 24, 2021)
- 5, K.C. Ross-Miller vs. Oregon State (Nov. 26, 2014)
- 5, K.C. Ross-Miller vs. Middle Tennessee (Dec. 29, 2014)
- 5, Antoine Mason at LSU (Feb. 5, 2015) 5, Malik Dunbar vs. UNC Asheville (Dec. 4, 2018)
- 5, Chuma Okeke vs. Murray State (Dec. 22, 2018)
- 5, Chuma Okeke vs. North Florida (Dec. 29, 2018)
- 5, J'Von McCormick vs. Tennessee (Feb. 22, 2020)

12, Walker Kessler vs. Texas A&M (Feb. 12, 2022)

8, Johni Broome vs. Saint Louis (Nov. 27, 2022)

8, Walker Kessler vs. Ole Miss (Feb. 23, 2022)

8, Walker Kessler vs. Alabama (Feb. 1, 2022)

9, Walker Kessler vs. Jacksonville State (Mar. 18, 2022)

11, Walker Kessler vs. LSU (Dec. 29, 2021)

### **MOST BLOCKS TEAM**

2.

3.

4.

14, vs. Texas A&M (Feb. 12, 2022) 14, vs. Yale (Dec. 4, 2021) 14, vs. LSU (Dec. 29, 2021)

14, at Georgia (Jan. 13, 2021)

MOST BLOCKS INDIVIDUAL

14, vs. Missouri (Jan. 26, 2021)

## IN THE NATIONAL POLLS | LAST TIME TEAM

### ASSOCIATED PRESS TOP 25 POLL

Rank	School	Record	Points
1	Houston (48)	25-2	1534
2	Alabama (7)	23-4	1448
3	Kansas (7)	22-5	1409
4	UCLA	23-4	1363
5	Purdue	24-4	1294
6	Virginia	21-4	1228
7	Arizona	24-4	1213
8	Texas	21-6	1083
9	Baylor	20-7	1013
10	Marquette	21-6	968
11	Tennessee	20-7	887
12	Gonzaga	23-5	856
13	Miami (Fla.)	22-5	833
14	Kansas State	20-7	563
15	Saint Mary's	24-5	650
16	Xavier	20-7	666
17	Indiana	19-8	539
18	UConn	20-7	440
19	Creighton	18-9	361
20	Providence	20-7	350
21	Northwestern	20-7	349
22	San Diego State	21-5	336
23	Iowa State	17-9	309
24	TCU	18-9	162
25	Texas A&M	20-7	125

**Others receiving votes:** NC State 54, Pittsburgh 34, Oral Roberts 14, Maryland 14, Kentucky 12, Boise State 12, Florida Atlantic 6, Arkansas 6, Charleston 4, Southern Miss 3, Duke 3, Missouri 3, Kent State 2, Illinois 2, Nevada 1, Oklahoma State 1

### **COACHES TOP 25 POLL**

Rank	School	Record	Points
1	Houston (24)	25-2	791
2	Alabama (6)	23-4	753
3	UCLA	23-4	716
4	Kansas (1)	22-5	693
5	Purdue	24-4	669
6	Virginia (1)	21-4	638
7	Arizona	24-4	607
8	Texas	21-6	588
9	Marquette	21-6	515
10	Baylor	20-7	512
11	Miami (Fla.)	22-5	437
12	Gonzaga	23-5	431
13	Tennessee	20-7	398
14	Saint Mary's	24-5	349
15	Xavier	20-7	309
16	Kansas State	20-7	299
17	Indiana	19-8	288
18	Providence	20-7	226
19	Creighton	18-9	225
20	San Diego State	21-5	180
21	Iowa State	17-9	174
22	Northwestern	20-7	148
23	UConn	20-7	128
24	NC State	21-7	93
25	Texas A&M	20-7	87

**Others receiving votes:** TCU 64, Florida Atlantic 14, Pittsburgh 13, Duke 13, Maryland 10, Kentucky 8, Oral Roberts 6, Boise State 6, Texas Tech 4, Iowa 4, Auburn 2, Oklahoma State 1, Rutgers 1

Defeated a ranked team at home	vs. #13 Arkansas (1/7/23)
Defeated a ranked team on the road	
Defeated a ranked team at a neutral site	evs. #7 Kentucky (3/31/19)
Defeated a top-10 team at home	
Defeated a top-10 team on the road	at #8 Arkansas (1/23/93)
Defeated a top-10 team at a neutral site	vs. #7 Kentucky (3/31/19)
Won in overtime at M	
Lost in overtime	
Won in double overtime	at Ole Miss, 83-82 (20T) (1/28/20)
Lost in double overtimevs.#	22 UConn, 115-109 (20T) (11/24/21)
Played back-to-back overtime games	
, , , , , , , , , , , , , , , , , , , ,	vs. LSU, W 91-90 (OT) (2/8/20)
V	s. Alabama, W 95-91 (OT) (2/12/20)
Played in three-straight overtime games _:	
	vs. LSU, W 91-90 (OT) (2/8/20)
V	s. Alabama, W 95-91 (OT) (2/12/20)
Played at least three overtimes	vs. Georgia (SECT) (4OT) (3/1/79)
Shot 70% for a half72.4% (21-29	9) at Washington (2nd) (12/21/22)
Shot 70% for a half (SEC)70.8% (1	
Shot 60% for a game 61	.8% (42-68) vs. Winthrop (11/24/17)
Shot 60% for a game61 Shot 60% for a game (SEC)	61.1% (33-54) at Arkansas (2/17/16)
Shot less than 30% for game 2	23.6% (13-55) at Tennessee (2/4/23)
Shot 100% from the FT line 100% (4	
Shot 60% from 3-point line	
Shot less than $30^{\circ}$ % in half 28.6% (1)	0-35) vs. Alabama (2nd) (2/11/23)
Shot less than 20% in half 18.5% (5-2	
Shot less than 10% in a half	
Attempted 50 free throws	
Attempted 40 free throws	
Attempted 30 free throws in half	30 vs. #12 Missouri (2nd) (1/26/21)
Made 30 free throws	
Made 30 free throws (SEC)	31 vs. Alabama (2/1/22)
Made at least 10 3-point field goals	
Made at least 15 3-point field goals	15 vs. Arkansas (12/30/20)
Failed to make 3-point field goal	vs. Kentucky (0-15) (1/19/13)
Had at least 60 rebounds	60 at Arkansas [OT] (2/8/22)
Had at least 50 rebounds	53 vs. Winthrop (11/15/22)
Had less than 20 rebounds	17 vs. Florida (3/16/19)
Had at least 25 assists	
Had at least 20 assists	21 vs. Missouri (2/14/23)
Had at least 15 steals	16 vs. Nebraska (12/11/21)
Had at least 10 blocks	10 vs. Texas A&M (1/25/23)
Had at least 15 blocks	17 vs. Nicholls State (11/25/11)
Had at least 25 lead changes	27 at Arkansas (1/16/13)
Scored 50 points in a half	
Scored 50 points in a half (SEC)	
Scored 60 points in a half	66 vs. CSUN (1st) (11/15/19)
Scored 60 points in a half (SEC)	64 at Tennessee (2nd) (2/15/06)
Scored 70 points in a half 72 vs.	
Scored 100 points	
Scored 100 points (SEC)	100 vs. Alabama (2/1/22)
Scored under 20 points in 1st half	
	19 at Tennessee (2/4/23),
	(11/23/22), vs. Clemson (3/18/18)
Scored under 20 points in 2nd half	
Scored under 10 points in a half	
Scored 35 or under points in a game Scored under 50 points in game	
scored under 50 points in game	43 at Tennessee (2/4/23), vs. Northwestern (11/23/22)
Scored under EQ points in game (SEC	

Scored under 50 points in game (SEC) \_\_\_\_\_ 43 at Tennessee (2/4/23)

## LAST TIME INDIVIDUAL

Conversion of the set 20 mainte	
Scored at least 30 points	
Scored at least 35 points	Toney Douglas (38) vs. Nicholls State (11/24/04)
Scored at least 40 points	
Had two players with at least 20 points	Wesley Person (44) vs. UAB (12/16/93) Jabari Smith (31), Walker Kessler (22) vs. Vanderbilt (2/16/22) Samir Doughty (26), J'Von McCormick (23), Devan Cambridge (21) vs. LSU (2/8/20)
Had three players with at least 20 points	Samir Doughty (26), J Von McCormick (23), Devan Cambridge (21) vs. LSU (2/8/20)
Had two players with 25 points	Bryce Brown (26), Jared Harper (25) vs. Xavier (OT) (11/19/18)
	Chris Denson (30), KT Harrell (26) vs. Mississippi State (2/14/14)
	Jabari Smith (20, 2nd) at Florida (2/19/22)
	Bryce Brown (20) at Texas A&M (1/16/19)
Scored 20 points in 2nd half	Jabari Smith (20, 2nd) at Florida (2/19/22)
Scored 25 points in a half	Bryce Brown (25, 2nd) vs. Kentucky (1/19/19)
A player had back-to-back 20-point games	Bryce Brown (25, 2nd) vs. Kentucky (1/19/19) Johni Broome (20) vs. Missouri (2/14/23); (20) at Vanderbilt (2/18/23)
A player three consecutive 20-point games	Jabari Smith (27) at Tennessee (2/26/22); (27) at Mississippi State [OT] (3/2/22);
A player had back-to-back 20-point SEC games	vs. South Carolina (3/5/22) Johni Broome (20) vs. Missouri (2/14/23); (20) at Vanderbilt (2/18/23)
A player had back-to-back 25-point SEC games	Jabari Smith (27) at Tennessee (2/26/22); (27) at Mississippi State [OT] (3/2/22)
	Chris Denson (29) at LSU (2/8/14); (26) vs. Kentucky (2/12/14); (30) vs. Mississippi State (2/15/14)
A player had four straight 25, paint SEC games	(20) vs. Nentdeky (2/12/14), (30) vs. Hississippi State (2/13/14) Chris Denson (25) at South Carolina (2/5/14); (29) at LSU (2/8/14);
A player had four straight 25-point SEC games	(26) vs. Kentucky (2/12/14); (30) vs. Mississippi State (2/15/14) (26) vs. Kentucky (2/12/14); (30) vs. Mississippi State (2/15/14)
A player had five straight 2E paint SEC games	(20) vs. Kentucky (2/12/14), (30) vs. Phissispipi State (2/13/14) Keenan Carpenter (44) vs. LSU (1/8/89); (28) vs. Mississippi State (2/11/89);
A should be show to be show to be shown as a fifth show	(33) at Florida (2/15/89); (32) at Ole Miss (2/18/89); (29) vs. Kentucky (2/20/89)
	ch Jamal Johnson (21) at Arkansas (12/30/20); (20) at Texas A&M (1/2/21)
Zero players scored in double figures	at Vanderbilt (1/7/12)
	Jamal Johnson (18) at UCF (11/30/20)
Five players scored in double figures	
	e (14), Wendell Green Jr. (14), K.D. Johnson (13), Allen Flanigan (12) vs. Bradley (11/22/22)
Five players scored in double figures (SEC)	
Wendell Green Jr. (23), Jal	bari Smith (17), Walker Kessler (14), K.D. Johnson (13), Allen Flanigan (10) vs. Alabama (2/1/22)
All five starters scored in double figures	Allen Flanigan (23), Devan Cambridge (15), Jamal Johnson (14), Jaylin Williams (13), JT Thor (10) vs. Tennessee (2/27/21)
	Jamal Johnson (14), Jaylin Williams (13), JT Thor (10) vs. Tennessee (2/27/21)
Six players scored in double figures	
	(15), K.D. Johnson (12), A. Flanigan (10), W. Green Jr. (12), J. Williams (13) vs. Georgia (1/19/22)
Six players scored in double figures (SEC)	
	(15), K.D. Johnson (12), A. Flanigan (10), W. Green Jr. (12), J. Williams (13) vs. Georgia (1/19/22)
	Johni Broome (18) vs. Georgia (2/1/23)
Had at least 15 rebounds (SEC)	Johni Broome (18) vs. Georgia (2/1/23)
Had at least 20 rebounds	Kelvin Ardister (20) vs. Tennessee (1/4/89)
Had at least 25 rebounds	Rex Frederick (25) at Ole Miss (1/6/58)
Had at least 25 rebounds Had at least 20 pts & 20 reb Had two players with at least 10 rebounds	Kelvin Ardister (22 pts, 20 reb) vs. Tennessee (1/4/89)
Had two players with at least 10 rebounds	Johni Broome (10), Dylan Cardwell (10) vs. Missouri (2/14/23)
Had at least three players with 10 rebounds	Korvotney Barber (13), Quantez Robertson (10), Lucas Hargrove (10) at Virginia (12/20/08)
Had a double-double	Johni Broome (20 pts, 10 reb) vs. Missouri (2/14/23)
	Johni Broome (13 pts, 12 reb) vs. Georgia (2/1/23)
	Johni Broome (22 pts, 12 reb) at Georgia (1/4/23); (10 pts, 10 reb) vs. Arkansas (1/7/23)
	Johni Broome (14 pts, 11 reb) vs. Florida (12/28/22); (22 pts, 12 reb) at Georgia (1/4/23);
	(10 pts, 10 reb) vs. Arkansas (1/7/23)
Had four straight double-doubles	_ Johni Broome (14 pts, 11 reb) vs. Florida (12/28/22); (22 pts, 12 reb) at Georgia (1/4/23);
	(10 pts, 10 reb) vs. Arkansas (1/7/23); (19 pts, 11 reb) at Ole Miss (1/10/23)
Had five straight double-doubles	Jeff Moore (26 pts, 11 reb) vs. Ole Miss (3/2/88); (20 pts, 11 reb) at LSU (3/5/88);
	Georgia (3/11/88); (13 pts, 13 reb) vs. Bradley (3/17/88); (22 pts, 11 reb) vs. Oklahoma (3/19/88)
	ohni Broome (27 pts, 11 reb); Wendell Green Jr. (16 pts, 12 ast) at South Carolina (1/21/23)
	Wendell Green Jr. (16 pts, 12 ast) at South Carolina (1/21/23) Wendell Green Jr. (16 pts, 12 ast) at South Carolina (1/21/23)
	Wendell Green Jr. (12) at South Carolina (1/21/23)
Had 15 assists	J'Von McCormick (16) vs. CSUN (11/15/19)
	Devan Cambridge (5) and Jaylin Williams (5) at Georgia (1/13/21)
Had IU blocks	
	Walker Kessler (11) vs. LSU (12/29/21)
Had five steals	Zep Jasper (5), Walker Kessler (5) vs. Nebraska (12/11/21)
Had five steals Had five steals (SEC)	Zep Jasper (5), Walker Kessler (5) vs. Nebraska (12/11/21) J'Von McCormick (5) vs. Tennessee (2/22/20)
Had five steals Had five steals (SEC) Made 25-straight free throws	Zep Jasper (5), Walker Kessler (5) vs. Nebraska (12/11/21) J'Von McCormick (5) vs. Tennessee (2/22/20) Wendell Green Jr. (25) (1/7/23-1/21/23)
Had five steals Had five steals (SEC) Made 25-straight free throws Hit buzzer-beater shot to win a game	Zep Jasper (5), Walker Kessler (5) vs. Nebraska (12/11/21) J'Von McCormick (5) vs. Tennessee (2/22/20) Wendell Green Jr. (25) (1/7/23-1/21/23) T.J. Dunans vs. Mercer (3-pt FG, 76-74) (12/18/16)
Had five steals Had five steals (SEC) Made 25-straight free throws Hit buzzer-beater shot to win a game	Zep Jasper (5), Walker Kessler (5) vs. Nebraska (12/11/21) J'Von McCormick (5) vs. Tennessee (2/22/20) Wendell Green Jr. (25) (1/7/23-1/21/23)

## TEAM GAME-BY-GAME

Opponent	PTS	FG-A	Pct.	3FG-A	Pct.	FT-A	Pct.	O-D-TOT	PF	Α	то	STL	BLK
Auburn	70	24-71	.338	4-25	.160	18-29	.621	22-26-48	16	12	9	14	10
vs. George Mason	52	21-56	.375	7-20	.350	3-8	.375	10-27-37	23	9	19	3	4
Auburn	67	21-52	.404	5-25	.200	20-32	.625	15-26-41	22	12	20	11	7
vs. USF Auburn	<u> </u>	<u>22-62</u> 34-73	.355 .466	2-14 9-23	.143 .391	13-25 12-20	.520	20-23-43 25-28-53	<u>23</u> 18	<u>7</u> 17	<u>17</u> 8	<u>10</u> 7	<u>1</u> 11
vs. Winthrop	89 65	34-73 22-61	.400 .361	9-23 6-21	.391	12-20 15-23	.600	25-28-53 16-17-33	18	9	8 11	5	3
Auburn	72	25-56	.301	7-27	.260	15-25	.750	12-25-37	21	20	20	14	8
vs. Texas Southern	56	22-61	.440	1-11	.2.37	11-16	./50	12-25-37	17	8	20	14	3
Auburn	85	31-55	.564	8-17	.471	15-20	.750	8-25-33	19	18	14	8	5
vs. Bradley	64	24-56	.429	8-24	.333	8-13	.615	9-17-26	18	14	15	6	1
Auburn	43	13-50	.260	5-21	.238	12-18	.667	13-31-44	18	7	14	4	6
vs. Northwestern	42	14-56	.250	2-24	.083	12-16	.750	9-27-36	16	4	8	8	8
Auburn	65	24-59	.407	3-16	.188	14-22	.636	7-34-41	17	10	12	6	11
vs. Saint Louis	60	25-65	.385	6-21	.286	4-14	.286	11-31-42	20	13	12	5	2
Auburn	93	37-67	.552	10-22	.455	9-16	.563	13-26-39	17	14	8	10	8
vs. Colgate	66	25-57	.439	8-18	.444	8-19	.421	11-22-33	15	11	12	6	3
Auburn	73	24-63	.381	6-24	.250	19-24	.792	11-21-32	23	11	15	6	2
vs. Memphis	82	30-60	.500	4-11	.364	18-25	.720	14-29-43	23	14	19	9	2
Auburn	72	25-49	.510	3-12	.250	19-30	.633	7-19-26	17	12	11	9	11
vs. Georgia State	64	22-58	.379	5-17	.294	15-20	.750	15-20-35	25	11	16	4	2
Auburn	71	22-47	.468	8-23	.348	19-24	.792	10-22-32	25	15	23	7	4
at USC	74	24-52	.462	4-13	.308	22-27	.815	8-11-19	15	12	12	13	1
Auburn	84	33-59	.559	8-17	.471	10-16	.625	11-31-42	19	22	15	9	2
at Washington	61	21-57	.368	5-20	.250	14-18	.778	6-18-24	13	7	14	8	4
Auburn	61	21-55	.382	3-14	.214	16-24	.667	17-23-40	16	16	15	8	3
vs. Florida	58	19-47	.404	3-19	.158	17-19	.895	5-23-28	18	9	12	9	6
Auburn	64	24-69	.348	6-28	.214	10-16	.625	21-23-44 11-28-39	20	14	11	6	4
at Georgia	76 72	24-53 24-55	.453 .436	6-15 7-21	.400 .333	22-32 17-22	<u>.688</u> .773	7-25-32	19 20	<u>11</u> 13	<u>11</u> 8	<u>10</u> 8	3
Auburn vs. Arkansas	72 59	24-55 19-56	.430 .339	2-16	.333	17-22	.773	7-25-32 17-28-45	20 21	13 9	0 14	o 4	5
Auburn	82	30-61	.337	4-14	.125	18-22	.818	12-26-38	17	19	14	8	
at Ole Miss	73	24-55	.436	9-25	.360	16-18	.889	6-22-28	17	14	10	6	8
Auburn	69	24-55	.436	11-25	.440	10-13	.769	10-22-32	22	11	20	10	1
vs. Mississippi State	63	21-56	.375	0-18	.000	21-28	.750	15-23-38	14	7	16	9	4
Auburn	67	26-59	.441	8-24	.333	7-11	.636	11-30-41	16	11	10	8	7
at LSU	49	17-58	.293	4-20	.200	11-17	.647	14-24-38	13	7	11	5	5
Auburn	81	30-60	.500	3-17	.176	18-25	.720	10-25-35	16	20	9	8	4
at South Carolina	66	20-56	.357	7-28	.250	19-24	.792	12-23-35	23	8	14	6	2
Auburn	63	21-49	.429	3-16	.188	18-24	.750	7-21-28	18	14	13	3	10
vs. Texas A&M	79	26-55	.473	7-19	.368	20-24	.833	9-24-33	18	11	9	8	1
Auburn	77	29-59	.492	6-19	.316	13-18	.722	9-22-31	21	15	13	7	3
at West Virginia	80	25-54	.463	9-20	.450	21-25	.840	8-22-30	13	16	12	9	2
Auburn	94	36-64	.563	9-25	.360	13-21	.619	13-24-37	16	22	5	8	3
vs. Georgia	73	23-53	.434	14-34	.412	13-19	.684	11-17-28	20	14	13	4	0
Auburn	43	13-55	.23.6	3-27	.111	14-19	.737	8-34-42	18	5	12	9	4
at Tennessee	46	17-63	.270	2-21	.095	10-17	.588	15-32-47	14	11	9	5	3
Auburn	78	30-64	.469	9-24	.375	9-14	.643	11-23-34	27	16	10	10	5.
at Texas A&M	83	23-54	.426	6-18	.333	31-39	.795	13-25-38	17	12	12	5	4
Auburn	69	20-62	.323	7-24	.292	22-26	.846	16-20-36	20	11	11	9	2
vs. Alabama	77	29-49	.592	6-21	.286	13-23	.565	6-28-34	16	14	14	7	5
Auburn	89	32-66	.485	9-18 5-22	.500	16-20	.800	16-32-48	19	21	15	9	5
vs. Missouri	56	18-57	.316	5-22	.227	15-18	.833	7-19-26	16	10	16	6	4
Auburn	65 47	27-62	.435	6-19	.316	5-10	.500	10-25-35	18	13	9	6	2
at Vanderbilt	67	20-56	.357	7-18	.389	20-27	.741	13-28-41	11	14	10	6	6
Auburn													
<u>vs. Ole Miss</u> Auburn													
at Kentucky													
Auburn													
at Alabama													
Auburn													

vs. Tennessee

## TEAM GAME-BY-GAME | SPECIALTY STATISTICS

Opponent	P.O.T.	PAINT	2ND CH PTS	FTBRK	BENCH	DUNKS	TIME LEADING	TIME TRAILING	TIME TIED
Auburn	25	32	25	5	25	1	38:50	1:10	0
vs. George Mason	9	28	10	4	21	3	1:10	38:50	0
Auburn	16	30	15	6	34	3	14:20	23:57	0
vs. USF Auburn	<u>16</u> 12	<u> </u>	<u>19</u> 19	<u>16</u> 17	<u>18</u> 39	4 3	<u>23:57</u> 39:14	14:20 00:26	0
vs. Winthrop	12	50 32	19	3	39 35	3 0	00:26	39:14	0
Auburn	13	36	4	28	26	5	36:28	0:53	3
vs. Texas Southern	25	36	16	7	16	2	0:53	36:28	3
Auburn	17	46	13	7	41	4	39:30	0:00	1
vs. Bradley	12	26	12	13	12	4	0:00	39:30	1
Auburn	9	14	10	4	23	2	26:51	7:15	4
vs. Northwestern	9	14	11	4	13	1	7:15	26:51	4
Auburn	8	36	10	10	18	2	23:43	7:23	11
vs. Saint Louis	12	32	8	11	14	2	7:23	23:43	11
Auburn	17	48	24	18	44	8	37:28	1:05	1
vs. Colgate	6	32	17	3	9	0	1:05	37:28	1
Auburn	11	24	9	18	26	3	5:49	33:05	2
vs. Memphis	19	50	11	10	19	4	33:05	5:49	2
Auburn	19	44	11	7	19	3	25:14	8:49	5
vs. Georgia State	15	28	15	8	20	1	8:49	25:14	5
Auburn	15	20	16	13	34	1	9:04	27:44	6
at USC	23	34	9	13	13	3	27:44	9:04	6
Auburn	16	48	15	12	22	7	38:43	0:00	1
at Washington	15	28	3	4	21	1	0:00	38:43	1
Auburn	13	30	12	6	12	4	20:47	12:30	10
vs. Florida	16	28	8	4	27	5	12:30	20:47	10
Auburn	10	28	19	4	18	2	00:14	38:28	1
at Georgia	10	36	17	10	18	6	38:28	00:14	1
Auburn	25	32	11	5	27	3	39:46	0:00	0
vs. Arkansas	6	32	8	5	8	5	0:00	39:46	0
Auburn	13	46	7	11	25	5	23:00	13:54	4
at Ole Miss	9	26	10	11	27	4	13:54	23:00	4
Auburn	14	24	9	11	12	2	37:55	00:56	0
vs. Mississippi State	17	40	17	3	11	4	00:56	37:55	õ
Auburn	15	32	7	5	22	3	39:47	0:00	0
at LSU	2	20	9	3	17	Ő	0:00	39:47	õ
Auburn	22	46	12	27	14	8	38:40	0:00	1
at South Carolina	5	20	7	9	10	1	0:00	38:40	1
Auburn	6	34	6	9	9	2	9:33	29:42	2
vs. Texas A&M	16	34	8	5	13	1	29:42	9:33	2
Auburn	13	42	10	13	22	2	0:00	38:52	0
at West Virginia	17	24	11	9	17	1	38:52	0:00	õ
Auburn	20	48	12	6	31	1	37:33	1:07	2
vs. Georgia	10	18	8	9	39	0	1:07	37:33	2
Auburn	8	20	2	13	10	0	10:17	27:14	2
at Tennessee	6	20	10	0	10	Õ	27:14	10:17	2
Auburn	12	38	12	8	10	4	22:38	13:26	7
at Texas A&M	6	32	13	1	22	0	13:26	22:38	7
Auburn	17	20	8	7	14	4	24:55	10:11	7
vs. Alabama	9	44	7	14	25	7	10:11	24:55	7
Auburn	23	42	17	8	33	6	38:21	0:00	0
vs. Missouri	21	24	8	5	21	1	0:00	38:21	õ
Auburn	11	40	13	8	18	0	12:42	21:14	12
at Vanderbilt	10	22	9	4	13	Õ	21:14	12:42	12
Auburn			,						
vs. Ole Miss									
Auburn									
at Kentucky									
Auburn									
at Alabama									
Auburn									

<u>vs. Tennessee</u>

K.U. JUHNS G | 6-0 | 185 | Jr. Atlanta, Ga. (Hargrave Military Academy (Va.))



PTS

) 12

0

6

16

13

12

9

16

### PERSONAL

Op

Ge

US

Wi

Tex

VS.

VS. Sai

Co

Son of Jada Johnson ... Born on May 25, 2001 ... Goes by the nickname, K.D., which is short for Kadarius ... Enrolled in the College of Liberal Arts.

**GAME-BY-GAME STATISTICS** 

### **CAREER HONORS**

- · 2022-23 Preseason All-SEC Second Team
- · 2020-21 SEC All-Freshman Team
- SEC Freshman of the Week (Jan. 18, 2021)

#### **SOPHOMORE (2021-22)**

Played in all 34 games of the season with 31 starts ... Averaged 12.3 points per game, which was second most on the team ... Led the Tigers in steals (64) ... Ranked eighth in the SEC in steals (1.88) and 18th in scoring (12.3) ... Scored in double figures on 24 occasions ... Had a nine-game doubledigit scoring streak from Jan. 8 to Feb. 5 ... Scored Auburn's last five points including the go-ahead bucket in a 55-54 road win at Missouri (1/25/22) ... Made his first career start and registered a career-high 27 points versus No. 21 UConn at the Battle 4 Atlantis (11/24/21) ... Emotional leader of team ... Notched a team-high 20 points at Georgia to mark his third 20-point game of season (2/5/22) ... Knocked down 18 points on 13 shooting from the field at Tennessee (2/26/22) ... Tallied 12 of points in overtime to spark the Tigers to a big road win at Mississippi to clinch the SEC regular-season championship title (3/2/22) ... H points in overtime was the most by a Tiger since Jared Harper's 12 v Kentucky in the 2019 NCAA Elite Eight ... Registered 10 points, a ca high seven assists and five rebounds in the team's NCAA Tournal first-round win over Jacksonville State (3/18/22).

### CARFER SUPERIAT

Points: 27 vs. UConn (11/24/21) Field Goals Made: 9 at Tennessee (2/10/21), vs. Auburn (1/13/21) Field Goals Attempted: 22 at Georgia (2/5/22) 3-Point Field Goals Made: 4 (four times) 3-Point Field Goals Attempted: 9 vs. George Mason (11/7/22) Free Throws Made: 11 vs. UConn (11/24/21) Free Throws Attempted: 16 vs. UConn (11/24/21) Rebounds: 8 at Alabama (1/11/22) Assists: 7 vs. Jacksonville State (3/18/22) Blocks: 2 vs. Auburn (1/13/21) Steals: 5 vs. UConn (11/24/21), vs. Syracuse (11/26/21) Minutes Played: 37 vs. UConn (11/24/21) Double-Figure Games: 48 20-Point Games: 7 10-Rebound Games: None 5-Steal Games: 2 s: None

5	Stear Games.	4
D	ouble-Double	•
D	unks: 6	

pp.	GS	Min.	FG-A	3FG-A	FT-A	O-D-T	PF	Α	TO	STL	BLK
orge Mason		22	4-13	2-9	2-4	0-3-3	3	3	2	4	0
F		19	0-4	0-2	0-0	1-0-1	4	0	2	1	0
inthrop		19	2-6	1-3	1-1	1-3-4	2	3	1	0	0
kas Southern		22	4-8	2-5	6-7	1-1-2	3	1	3	1	0
Bradley		19	5-8	1-2	2-3	0-2-2	2	0	2	1	0
Northwester	'n	25	2-8	1-5	7-7	0-1-1	3	1	1	1	0
int Louis		24	3-7	0-2	3-4	0-1-1	1	2	1	0	0
lgate		18	5-9	4-5	2-2	0-0-0	1	2	0	0	0
Memphis		25	5-15	1-7	3-4	1-1-2	2	0	3	2	0
eorgia State		DNP									
USC		26	0-5	0-3	6-7	0-3-3	4	4	6	1	1
Washington		14	2-4	1-1	0-0	0-1-1	3	1	0	2	0
orida		23	2-8	0-3	4-7	0-1-1	2	3	1	0	0
Georgia		18	1-5	1-2	0-0	1-1-2	2	1	1	1	0
kansas		20	2-10	0-4	0-0	1-1-2	1	1	0	1	0
Ole Miss		20	2-5	0-1	0-2	0-1-1	2	1	0	1	0
ss. State		17	2-5	1-2	0-0	0-0-0	1	0	1	1	0
LSU		22	2-7	2-4	2-2	0-1-1	1	1	0	2	0

stnira	va Maranhia	25	5-15	1-7	3-4	1-1-2	2	0	3	2	0	14	
n 7-of-	vs. Memphis		5-15	1-7	3-4	1-1-2	2	0	3	2	0	14	
his 14	Georgia State	DNP	0.5						,			,	
	at USC	26	0-5	0-3	6-7	0-3-3	4	4	6	1	1	6	
i State	at Washington	14	2-4	1-1	0-0	0-1-1	3	1	0	2	0	5	
His 12	Florida	23	2-8	0-3	4-7	0-1-1	2	3	1	0	0	8	
versus	at Georgia	18	1-5	1-2	0-0	1-1-2	2	1	1	1	0	3	
	Arkansas	20	2-10	0-4	0-0	1-1-2	1	1	0	1	0	4	
areer-	at Ole Miss	20	2-5	0-1	0-2	0-1-1	2	1	0	1	0	4	
ament	Miss. State	17	2-5	1-2	0-0	0-0-0	1	0	1	1	0	5	
	at LSU	22	2-7	2-4	2-2	0-1-1	1	1	0	2	0	8	
	at S. Carolina	17	1-4	0-1	0-0	0-1-1	4	0	0	0	0	2	
	Texas A&M	18	2-6	0-2	1-1	2-1-3	3	1	3	0	0	5	
	at West Va.	24	4-9	1-5	1-3	1-2-3	3	1	2	3	0	10	
	Georgia	25	4-7	1-3	4-5	0-1-1	2	1	1	2	0	13	
	at Tennessee	23	2-6	0-3	6-8	0-2-2	2	0	2	0	0	10	
	at Texas A&M	18	2-5	1-2	0-0	1-2-3	3	2	1	0	0	5	
	Alabama	26	3-9	0-3	6-6	2-5-7	2	3	0	2	0	12	
	Missouri	20	5-9	4-6	1-4	1-3-4	3	0	2	3	0	15	
	at Vanderbilt	23	2-5	1-3	1-4	0-1-1	3	2	0	1	0	6	
	Ole Miss												
	at Kentucky												
	at Alabama												
	Tennessee												

				Field G	oals	3-Poir	nt	F-Thro	ws		Rebo	unds							Sco	ring
SEASON	TEAM	GP-GS	MIN/AVG	FG-FGA	FG%	3FG-3FGA	3FG%	FT-FTA	FT%	OFF	DEF	тот	AVG	PF-FO	Α	то	BLK	STL	PTS	AVG
2020-21	UGa	16-0	362/22.6	68-161	.422	24-62	.387	56-91	.615	11	33	44	2.8	45-0	19	34	3	29	216	13.5
2021-22	AUB	34-31	941/27.7	133-345	.386	45-155	.290	106-147	.721	19	78	97	2.9	87-0	53	62	2	64	417	12.3
2022-23	AUB	26-0	555/21.3	68-187	.364	25-88	.284	58-81	.716	13	39	52	2.0	62-0	34	35	1	30	219	8.4
TOTAL FO	OR AUB	60-31	1496/24.9	201-532	.378	70-243	.288	164-228	.719	32	117	149	2.5	149-0	87	97	3	94	636	10.6
тоти	AL	76-31	1858/24.4	269-693	.388	94-305	.308	220-319	.690	43	150	193	2.5	194-0	106	131	6	123	852	11.2

G | 5-11 | 175 | Jr. Detroit, Mich. (La Lumiere School (Ind.))



### CAREER HONORS

- 2022-23 Preseason All-SEC Second Team
- 2022-23 Preaseason Bob Cousy Award Watch List
- 2021-22 Bob Cousy Point Guard of the Year Award Candidate
- SEC Player of the Week (Feb. 7, 2022)
- 2020-21 All-Ohio Valley Conference First Team
- 2020-21 OVC All-Newcomer Team
- 2020-21 OVC All-Tournament Team
- Five-Time OVC Freshman of the Week

### **SOPHOMORE (2021-22)**

Played in all 34 games of the season with five starts ... Team's third-leading scorer averaging 12.0 points per game ... Dished out a team-leading 172 assists, the eighth most in a single season in program history ... Ranked No. 35 nationally and No. 3 in the SEC in assists per game (5.1) ... Also ranked in the Top 50 with a 2.26 assist-to-turnover ratio ... Was third on the team in rebounding with 3.7 per contest, while being the shortest player on team ... In SEC play, led Auburn in assists (5.4 apg) and was second in scoring (12.7 ppg) ... Averaged 12.9 ppg while coming off the bench during an 18-game stretch from Nov. 24-Feb. 1 ... Turned in 23 doubledigit efforts including two double-doubles ... Made a season-high 11 assists to along with 12 points against Georgia (1/19/22) ... Ranked second in the conference in assists (5.4), third in assist-to-turnover ratio (2.3) and fourth in free-throw percentage (.860) in conference only games ... His 98 assists in SEC play was the most by an AU player in league play over the last 22 years ... Had a 17-consecutive game streak with a 3-pointer during the season ... Registered 23 points, eight rebounds, six assists including 13 points and five boards in the second half against Alabama (2/3/22) ... Named SEC Player of the Week (2/7/22) ... Hit the game-winning layup with three seconds left in the Tigers' 74-72 road win at Georgia (2/5/22) ... Had one of his most complete games of season with 12 points, nine assists, seven rebounds and two steals in 31 minutes off the bench versus Vanderbilt (2/16/22) ... Ranked first nationally in assists off the bench with 155 and seventh in points off the bench with 335 ... In the last 22 years of Auburn Basketball, he had more bench points than any other player, passing Chuma Okeke, (255 pts, 2017-18) ... Hit 76 of his 90 free-throw attempts (.844) - the 11th-best percentage in a single season in program history ... Had three-or-more assists in 33-of-34 games ... AD Honor Roll student.

#### PERSONAL

Son of Wendell Green Sr. and Rhonda Dalton-Green ... Born on August 7, 2002 ... Enrolled in the College of Liberal Arts.

### **CAREER SUPERLATIVES**

Points: 30 at Austin Peay (1/2/21)

Field Goals Made: 12 vs. Morehead State (3/5/21) Field Goals Attempted: 22 at Eastern Illinois (1/16/21) 3-Point FG Made: 5 vs. Texas A&M (3/11/12), at Austin Peay (1/2/21) 3-Point FG Attempted: 10 at Alabama (1/11/12), at Jacksonville St. (2/2/21) Free Throws Made: 12 vs. Tennessee State (2/27/21) Free Throws Attempted: 15 vs. Georgia State (12/14/22) Rebounds: 10 vs. Northwestern (11/23/22), vs. Murray State (12/22/21) Assists: 15 vs. Tennessee Tech (1/9/21) Blocks: 1 (four times) Steals: 6 at Austin Peay (1/2/21) Minutes Played: 39 at Austin Peay (1/2/21) Double-Figure Games: 62 20-Point Games: 17 10-Rebound Games: 2 10-Assist Games: 3 Double-Doubles: 4


### <u>GAME-BY-GAME STATISTICS</u>

Opp.	GS	Min.	FG-A	3FG-A	FT-A	O-D-T	PF	А	ТО	STL	BLK	PTS
George Mason	*	26	5-14	1-4	5-6	0-4-4	2	4	3	1	0	16
USF	*	23	5-11	1-5	9-11	1-3-4	2	4	3	1	0	20
Winthrop	*	22	6-10	4-6	0-0	0-4-4	0	5	0	0	0	16
Texas Southern	*	19	2-6	0-2	0-0	0-3-3	3	3	5	0	0	4
vs. Bradley	*	24	5-10	2-4	2-3	0-3-3	1	6	4	3	0	14
vs. Northwester	'n *	30	1-9	0-3	0-0	0-10-10	2	3	4	1	0	2
Saint Louis	*	33	7-14	2-6	6-8	0-4-4	2	1	3	1	0	22
Colgate	*	21	5-8	2-4	1-1	1-1-2	3	4	2	1	1	13
vs. Memphis	*	32	3-9	0-4	8-9	0-2-2	5	5	4	1	0	14
Georgia State	*	27	3-9	0-2	11-15	0-3-3	1	3	2	2	0	17
at USC	*	12	0-4	0-2	2-2	0-2-2	1	2	3	1	0	2
at Washington	*	21	2-9	1-5	6-7	0-3-3	2	4	5	1	0	11
Florida	*	27	3-8	2-4	6-8	2-3-5	2	2	3	1	0	14
at Georgia	*	25	2-12	0-6	3-3	1-2-3	1	3	4	3	0	7
Arkansas	*	28	5-8	2-4	7-9	0-3-3	1	5	3	3	0	19
at Ole Miss	*	32	5-15	2-5	11-11	2-3-5	0	7	2	3	0	23
Miss. State	*	31	4-11	2-6	7-7	0-0-0	3	3	3	4	0	17
at LSU	*	29	5-14	1-6	3-3	0-4-4	0	4	0	2	0	14
at S. Carolina	*	31	5-11	1-4	5-7	0-2-2	1	12	4	2	0	16
Texas A&M	*	33	4-10	1-4	7-9	0-1-1	4	5	4	2	0	16
at West Va.	*	29	2-10	1-5	4-4	0-2-2	2	5	4	1	0	9
Georgia	*	25	6-11	3-5	3-4	0-2-2	2	6	2	2	0	18
at Tennessee	*	33	2-10	2-9	3-5	0-7-7	1	3	3	4	0	9
at Texas A&M	*	32	8-18	1-5	3-6	1-3-4	3	6	2	1	0	20
Alabama	*	32	7-19	4-9	6-8	2-1-3	1	2	2	2	0	24
Missouri	*	24	0-4	0-1	5-5	0-4-4	3	9	0	1	0	5
at Vanderbilt	*	30	2-14	0-3	1-2	1-7-8	2	1	2	3	0	5
Ole Miss												
at Kentucky												
at Alabama												
Tennessee												

				Field Go	als	3-Poir	nt	F-Thro	ws		Rebo	ounds							Sco	ring
SEASON	TEAM	GP-GS	MIN/AVG	FG-FGA	FG%	3FG-3FGA	3FG%	FT-FTA	FT%	OFF	DEF	тот	AVG	PF-FO	Α	то	BLK	STL	PTS	AVG
2020-21	EKU	29-25	882/30.4	158-399	.396	48-132	.364	93-121	.769	18	81	99	3.4	57-0	146	80	3	47	457	15.8
2021-22	AUB	34-5	906/26.6	136-373	.365	59-186	.317	76-90	.844	19	108	127	3.7	69-1	172	76	0	50	407	12.0
2022-23	AUB	27-27	743/27.5	104-288	.361	35-123	.285	124-153	.810	11	86	97	3.6	50-1	117	76	1	47	367	13.6
TOTAL FO	R AUB	61-32	1649/27.0	240-661	.363	94-309	.304	200-243	.823	30	194	224	3.7	119-2	289	152	1	97	774	12.7
ΤΟΤΑ	L	90-57	2531/28.1	398-1060	.375	142-441	.322	293-364	.805	48	275	323	3.6	176-2	435	232	4	144	1231	13.7



F | 6-8 | 230 | Sr. Nahunta, Ga. (Brantley County HS)



### **CAREER HONORS**

Two-Time SEC Academic Honor Roll (2020-21 and 2021-22)

### JUNIOR (2021-22)

One of the team's top reserves seeing action in 31 games of the season averaging 5.6 points, 2.7 rebounds and 0.5 blocks per game ... Connected on 27-of-33 free-throw attempts (.818) ... Had six double-digit scoring efforts including a season-high 14 points against Florida (1/8/22) ... Snagged nine points and seven boards in a win over Syracuse in the Battle 4 Atlantis (11/26/21) ... Tallied 4.4 points and 2.6 rebounds per game in SEC play ... Turned in 13 points and five rebounds in 16 minutes of play in the team's first meeting with Georgia (1/19/22) ... Tied his career high with 11 rebounds in just 16 minutes versus Texas A&M (2/12/22) ... Netted eight points in just 12 minutes off the bench against Vanderbilt (2/16/22) ... Scored eight points including two 3-pointers before suffering a mouth injury early in the second half versus Jacksonville State in the NCAA First Round (3/18/22) ... Recorded a team-high 12 points on 5-of-8 shooting from the field before fouling out against Miami (Fla.) in the NCAA Second Round (3/20/22) ... Named to the SEC Academic Honor Roll.

### PERSONAL

Son of Shantel Williams ... Is an only child ... Enrolled in the College of Education.

## **CAREER SUPERLATIVES**

Points: 24 at Ole Miss (1/6/21) Field Goals Made: 9 vs. Georgia (2/2/21) Field Goals Attempted: 15 vs. Mississippi State (1/14/23) 3-Point Field Goals Made: 6 at Ole Miss (1/6/21) 3-Point Field Goals Attempted: 10 at Ole Miss (1/6/21) Free Throws Made: 8 vs. Tennessee (2/27/21) Free Throws Attempted: 10 vs. Tennessee (2/27/21) Rebounds: 11 vs. Texas A&M (2/12/22), vs. Saint Joseph's (11/26/20) Assists: 8 vs. Memphis (12/12/20) Blocks: 5 at Georgia (1/13/21) Steals: 4 vs. Texas Southern (11/18/22) Minutes Played: 37 vs. Saint Joseph's (11/26/20) Double-Figure Games: 36 20-Point Games: 4 10-Rebound Games: 3 Double-Doubles:1 Dunks: 42

Opp.	GS	Min.	FG-A	3FG-A	FT-A	O-D-T	PF	А	то	STL	BIK	PTS
George Mason	*	23	2-5	0-2	3-4	2-4-6	1	1	1	3	0	7
USF	*	27	1-5	0-4	1-2	2-6-8	4	3	1	1	1	3
Winthrop	*	23	2-7	0-1	0-0	2-1-3	2	3	1	0	2	4
Texas Southern	*	25	4-8	2-5	4-6	3-5-8	1	4	2	4	2	14
vs. Bradley	*	18	4-6	2-3	1-2	1-3-4	3	3	1	0	0	11
vs. Northwester	n *	28	4-10	3-6	0-0	1-3-4	0	0	1	1	2	11
Saint Louis	*	32	4-9	0-1	1-3	2-5-7	3	2	2	3	1	9
Colgate		DNP	. ,			207		-	-			,
vs. Memphis	*	20	2-6	1-1	0-0	1-4-5	3	2	1	1	0	5
Georgia State	*	27	8-11	2-3	2-2	0-8-8	0	1	0	1	3	20
at USC	*	27	3-5	1-2	1-2	1-0-1	3	1	1	0	0	8
at Washington	*	30	6-10	2-3	4-5	2-6-8	3	1	1	1	0	18
Florida	*	30	5-11	1-3	2-2	0-2-2	2	1	4	1	0	13
at Georgia	*	30	1-9	1-5	2-2	2-5-7	2	4	0	0	1	5
Arkansas	*	20	2-4	1-2	4-4	1-0-1	3	2	0	0	1	9
at Ole Miss	*	30	5-8	0-2	2-3	1-2-3	3	5	3	2	0	12
Miss. State	*	30	8-15	5-7	0-0	3-4-7	5	2	1	1	0	21
at LSU	*	32	6-13	1-4	1-1	3-4-7	2	2	2	0	3	14
at S. Carolina	*	30	5-11	0-2	2-3	4-2-6	3	1	1	1	0	12
Texas A&M	*	27	3-5	0-2	2-3	1-2-3	2	7	0	0	1	8
at West Va.	*	32	7-11	1-3	3-4	1-4-5	2	1	1	1	1	18
Georgia	*	25	2-6	0-1	0-0	2-3-5	2	4	0	0	1	4
at Tennessee	*	32	1-10	0-4	2-2	1-8-9	3	1	1	1	1	4
at Texas A&M	*	31	4-8	3-5	1-2	0-4-4	3	4	1	3	2	12
Alabama	*	28	5-8	3-6	3-4	0-0-0	4	0	1	2	0	16
Missouri	*	25	3-8	0-2	3-3	2-5-7	2	3	2	1	0	9
at Vanderbilt	*	30	8-12	1-3	0-0	0-6-6	1	2	0	0	1	17
Ole Miss												
at Kentucky												
at Alabama												
Tennessee												

				Field G	oals	3-Poi	nt	F-Thro	ows		Rebo	unds							Sco	ring
SEASON	TEAM	GP-GS	MIN/AVG	FG-FGA	FG%	3FG-3FGA	3FG%	FT-FTA	FT%	OFF	DEF	тот	AVG	PF-FO	Α	то	BLK	STL	PTS	AVG
2019-20	AUB	14-0	100/7.1	15-28	.536	1-9	.111	3-3	1.000	8	17	25	1.8	12-0	6	6	5	6	34	2.4
2020-21	AUB	27-27	713/26.4	116-224	.518	32-94	.340	31-49	.633	36	91	127	4.7	66-0	54	49	39	18	295	10.9
2021-22	AUB	33-0	462/14.0	72-151	.477	15-51	.294	27-33	.818	33	55	88	2.7	57-1	27	30	16	8	186	5.6
2022-23	AUB	26-26	720/27.7	105-221	.475	30-82	.366	44-59	.746	38	96	134	5.2	62-1	60	29	23	28	284	10.9
тоти	4L	100-53	1995/20.0	308-624	.494	78-236	.331	105-144	.729	115	259	374	3.7	197-2	147	114	83	60	799	8.0

G | 6-2 | 190 | Fr. Tallahassee, Fla. (Florida State University School)



"Tre is like having another coach on the floor. He has a very high basketball IQ and is a great communicator. He brings a football toughness and mentality to the game and is a great leader." - Head Coach Bruce Pearl

### **HIGH SCHOOL**

One of the top two-sport athletes in the Class of 2022 ... Played quarterback and defensive back for Florida State University High School in Tallahassee, Fla. ... Coached by former Heisman Trophy winner Charlie Ward ... The No. 20-ranked safety and No. 33 overall football prospect in the state of Florida ... Completed 68 percent of his passes for 1,765 yards with 15 touchdowns ... Earned Tallahassee Democrat Big Bend Offensive Player of the Year honors following the 2020 football season ... On the hardwood, averaged 11.1 points, 3.9 rebounds and 3.6 assists and led his team to a 19-2 overall record during his junior campaign ... A four-star recruit by 247 Sports and ESPN ... The No. 133 overall prospect in the nation in the 247 Sports Composite Rankings and No. 18 point guard in the country ... Named the 2022 Florida Dairy Farmers Association Player of the Year after leading the Seminoles to a state championship title as a senior ... Honored on the Class 3A All-State First Team ... Averaged 16.4 points, 5.3 rebounds, 3.7 assists and 2.4 steals per game.

## **CAREER SUPERLATIVES**

Points: 12 at USC (12/18/22) Field Goals Made: 4 at USC (12/18/22) Field Goals Attempted: 8 at USC (12/18/22) 3-Point Field Goals Made: 2 at USC (12/18/22) 3-Point Field Goals Attempted: 4 at USC (12/18/22) Free Throws Made: 2 vs. Texas A&M (1/25/23), at USC (12/18/22) Free Throws Attempted: 3 at USC (12/18/22) Rebounds: 5 vs. Winthrop (11/15/22) Assists: 7 at Washington (12/21/22) Blocks: None Steals: 4 at USC (12/18/22) Minutes Played: 18 at Washington (12/21/22), vs. Georgia State (12/14/22) Double-Figure Games:1 20-Point Games: None 10-Rebound Games: None Double-Doubles: None Dunks: 2

### PERSONAL

Son of Rhodney Donaldson and Stacie Symonds ... Goes by the nickname, Tre, which is short for Rhodney Donaldson III ... Has five sisters: McKenzie Woodard, Preslee Donaldson, Jordan Rosier, Chelsey Rosier and Taylor Rosier ... His father played basketball at Troy University from 1993-97 and ranks 11th all-time in career scoring (1,363 points) for the Trojans ... His uncle, Duke Donaldson, played football at Auburn from 1984-87 and led the team in receptions his senior year ... Enjoys working out and hanging out with his teammates and friends ... Enrolled in the Harbert College of Business.

Орр.	GS	Min.	FG-A	3FG-A	FT-A	O-D-T	PF	А	ТО	STL	BLK	PTS
George Mason		13	0-4	0-2	1-2	0-3-3	1	1	0	0	0	1
USF		10	2-3	0-1	0-0	0-2-2	1	2	0	1	0	4
Winthrop		12	2-4	0-0	1-2	0-5-5	1	1	1	2	0	5
Texas Southern		11	0-3	0-2	0-0	1-0-1	1	2	2	1	0	0
vs. Bradley		5	0-0	0-0	0-0	0-0-0	2	0	1	0	0	0
vs. Northwester	m	3	0-0	0-0	0-0	0-0-0	0	0	1	0	0	0
Saint Louis		DNP										
Colgate		3	0-0	0-0	0-0	0-1-1	0	0	0	0	0	0
vs. Memphis		DNP										
Georgia State		18	2-3	1-1	1-2	0-2-2	3	3	1	3	0	6
at USC		16	4-8	2-4	2-3	1-1-2	5	1	2	4	0	12
at Washington		18	1-2	0-1	0-0	1-3-4	1	7	1	1	0	2
Florida		12	0-1	0-0	0-0	0-2-2	1	1	1	0	0	0
at Georgia		14	0-3	0-3	1-2	0-2-2	1	1	0	1	0	1
Arkansas		11	1-3	1-1	0-0	0-0-0	1	0	0	0	0	3
at Ole Miss		7	0-0	0-0	0-0	0-0-0	1	0	0	0	0	0
Miss. State		8	0-2	0-1	0-0	0-0-0	0	1	0	0	0	0
at LSU		10	0-1	0-1	0-0	0-4-4	0	1	0	1	0	0
at S. Carolina		9	0-1	0-1	1-2	0-1-1	2	1	1	1	0	1
Texas A&M		7	0-0	0-0	2-2	0-0-0	0	0	0	0	0	2
at West Va.		10	3-4	1-1	0-1	0-2-2	0	1	0	0	0	7
Georgia		14	1-3	1-1	0-0	0-1-1	0	5	0	0	0	3
at Tennessee		6	0-1	0-1	0-0	0-1-1	0	0	0	0	0	0
at Texas A&M		11	0-3	0-1	0-0	0-0-0	0	1	1	3	0	0
Alabama		7	0-1	0-0	0-0	0-2-2	1	1	1	0	0	0
Missouri		16	1-3	0-0	0-0	0-1-1	3	2	1	2	0	2
at Vanderbilt		9	0-1	0-0	0-0	0-2-2	2	2	1	0	0	0
Ole Miss												
at Kentucky												
at Alabama												
Tennessee												

				Field G	ioals	3-Poir	nt	F-Thr	ows		Rebo	und	5						Sco	ring
SEASON	TEAM	GP-GS	MIN/AVG	FG-FGA	FG%	3FG-3FGA	3FG%	FT-FTA	FT%	OFF	DEF	тот	AVG	PF-FO	Α	то	BLK	STL	PTS	AVG
2022-23	AUB	25-0	267/10.7	17-54	.315	6-22	.273	9-16	.563	3	35	38	1.5	27-1	34	15	0	20	49	2.0
тоти	AL	25-0	267/10.7	17-54	.315	6-22	.273	9-16	.563	3	35	38	1.5	27-1	34	15	0	20	49	2.0



F | 6-10 | 235 | So. Plant City, Fla. (Morehead State)



### CAREER HONORS

- 2022-23 Preseason Karl Malone Award Watch List
- Two-Time CollegeInsider.com Lou Henson All-America Team
- Two-Time NABC All-District 18 First Team (2020-21 and 2021-22)
- 2021-22 CollegeInsider.com Lefty Driesell Defensive All-American
- $\cdot$  2021-22 Ohio Valley Conference Defensive Player of the Year
- 2020-21 OVC Freshman of the Year
- Two-Time All-OVC First Team (2020-21 and 2021-22)
- Two-Time OVC All-Tournament Team (2020-21 and 2021-22)
- 2020-21 OVC Tournament MVP
- 2020-21 OVC All-Newcomer Team
- Two-Time OVC Player of the Week
- Nine-Time OVC Freshman of the Week
- Morehead State's single-season record holder for blocks (131)

### MOREHEAD STATE (2021-22)

Named Ohio Valley Conference Defensive Player of the Year becoming only the second player in program history to earn that award ... All-OVC First Team and NABC All-District 18 First Team selection ... Lefty Driesell National Defensive Player of the Year finalist .... Named to the Lou Henson All-American Team and was a finalist for Lou Henson Mid-Major National Player of the Year ... Honored on the OVC All-Tournament Team ... Set the school's single-season blocked shot record with 131 ... Played in all 34 games of season averaging 28.3 minutes per game ... One of seven players in program history to have more than 500 points and 300 rebounds in one season ... Led the OVC with 358 rebounds and ranked in the Top 5 nationally in rebounds ... Finished with a .555 fieldgoal shooting percentage ... Led the OVC in blocked shots averaging 3.9 per game, which ranked No. 3 nationally ... Led the team in scoring (16.0) and rebounding (10.5) ... Finished in the Top 5 nationally with 23 doubledoubles - the second most in program history behind the school record of 28 ... Knocked down a career-high 32 points versus Murray State in the OVC Championship Game (3/5/22) ... Set a career high of 18 rebounds versus Belmont (1/20/22) ... Turned in a near triple-double performance with 19 points, 12 blocks and nine rebounds at UT Martin (2/16/22) ... COVID year as a true freshman in 2020-21.

#### PERSONAL

Son of John and Julie Broome ... First name, Johni, pronounced JUH-Nye (like Dye) ... Has one older brother, John Broome Jr., who played football at FIU, and one older sister, Jade'a ... Enjoys hanging out with friends, going to the beach and playing video games ... Enrolled in the College of Liberal Arts.

### **CAREER SUPERLATIVES**

Points: 32 vs. Murray State (3/5/22) Field Goals Made: 13 vs. Murray State (3/5/22) Field Goals Attempted: 21 at Xavier (12/15/21) 3-Point FG Made: 2 at Georgia (1/4/23) 3-Point FG Att: 5 at Georgia (1/4/23) Free Throws Made: 9 vs. Presbyterian (12/6/21) Free Throws Attempted: 14 at SIUE (2/22/21) Rebounds: 18 vs. Georgia (2/1/23), vs. Belmont (1/20/22) Assists: 5 (three times) Blocks: 12 vs. UT Martin (2/16/22) Steals: 4 vs. Colgate (12/2/22) Minutes Played: 37 at Murray State (1/29/22) Double-Figure Games: 76 20-Point Games: 22 10-Rebound Games: 45 Double-Doubles: 44 Dunks: 67

Opp.	GS	Min.	FG-A	3FG-A	FT-A	O-D-T	PF	А	то	STL I	BLK	PTS
George Mason	*	24	5-11	0-1	2-4	4-2-6	2	1	1	2	4	12
USF	*	22	0-6	0-1	3-7	2-6-8	3	1	3	2	0	3
Winthrop	*	19	9-17	0-0	0-0	8-5-13	2	0	0	2	5	18
Texas Southern		DNP										
vs. Bradley	*	17	5-8	0-1	4-5	2-7-9	2	2	1	1	3	14
vs. Northweste	rn *	24	1-3	0-0	3-4	2-6-8	2	0	3	1	2	5
Saint Louis	*	23	4-14	0-1	3-4	2-6-8	3	0	1	0	8	11
Colgate	*	22	6-13	0-1	1-4	2-7-9	3	0	1	4	2	13
vs. Memphis	*	23	5-9	0-0	1-3	3-3-6	2	0	2	0	0	11
Georgia State	*	27	6-8	0-0	1-4	4-3-7	3	1	2	0	4	13
at USC	*	30	7-8	1-1	1-2	3-5-8	5	1	4	0	2	16
at Washington	*	28	9-17	0-0	0-0	0-8-8	3	5	3	1	1	18
Florida	*	27	6-13	0-0	2-3	5-6-11	3	4	1	0	1	14
at Georgia	*	29	9-17	2-5	2-4	6-6-12	3	0	4	1	1	22
Arkansas	*	30	5-12	0-1	0-1	1-9-10	3	2	2	1	6	10
at Ole Miss	*	30	8-13	0-0	3-4	3-8-11	4	3	1	1	1	19
Miss. State	*	24	2-5	0-1	2-4	1-3-4	4	1	4	2	0	6
at LSU	*	22	2-5	0-0	0-2	1-5-6	3	0	3	2	2	4
at S. Carolina	*	30	12-17	0-0	3-3	2-9-11	1	0	1	0	2	27
Texas A&M	*	33	6-12	0-0	4-7	2-5-7	3	0	2	0	7	16
at West Va.	*	27	7-12	0-0	1-1	1-6-7	5	5	1	0	1	15
Georgia	*	21	8-11	0-2	3-3	7-11-18	0	1	0	1	1	19
at Tennessee	*	31	5-13	0-1	1-2	3-6-9	4	0	0	2	3	11
at Texas A&M	*	28	8-11	0-0	2-2	5-5-10	5	1	1	0	3	18
Alabama	*	28	3-11	0-0	2-2	3-6-9	4	2	0	1	1	8
Missouri	*	20	8-13	0-0	4-5	5-5-10	2	2	4	0	1	20
at Vanderbilt	*	29	8-15	1-3	3-4	2-4-6	4	2	4	1	0	20
Ole Miss												
at Kentucky												
at Alabama												
Tennessee												

				Field Go	bals	3-Poi	int	F-Thro	ws		Rebo	unds							Scor	ring
SEASON	TEAM	GP-GS	MIN/AVG	FG-FGA	FG%	3FG-3FGA	A 3FG%	FT-FTA	FT%	OFF	DEF	тот	AVG	PF-FO	Α	то	BLK	STL	PTS	AVG
2020-21	More	30-27	776/25.9	172-302	.570	0-0	.000	68-110	.618	91	179	270	9.0	61-0	20	57	56	18	412	13.7
2021-22	More	34-34	961/28.3	244-440	.555	0-5	.000	84-132	.636	112	246	358	10.5	84-1	41	81	131	24	572	16.8
2022-23	AUB	26-26	676/26.0	154-294	.524	4-19	.211	51-84	.607	79	152	231	8.9	78-3	34	49	61	25	363	14.0
TOTAL FO	R AUB	26-26	676/26.0	154-294	.524	4-19	.211	51-84	.607	79	152	231	8.9	78-3	34	49	61	25	363	14.0
тоти	AL.	90-87	2412/26.8	570-1036	.550	4-24	.167	203-326	.623	282	577	859	9.5	223-4	95	187	248	67	1347	15.0



F | 6-6 | 230 | Jr. West Memphis, Ark. (West Memphis HS)



### **SOPHOMORE (2021-22)**

Saw action in 25 contests averaging 1.7 points and 1.4 rebounds per game as a reserve ... Registered a season-and career-high 16 points in the team's win over ULM (12/12/21) ... Tied his career high with six rebounds versus Yale (12/4/21) ... Played in 11 SEC games with his best outing scoring five points and four rebounds on the road at South Carolina (1/4/22) ... Tallied two points and an assist versus Vanderbilt (2/16/22) ... Nine of his 13 boards in SEC play were on the offensive end ... Played in all three postseason games against Texas A&M (3/11/22) in the SEC Tournament and Jacksonville State (3/18/22) and Miami (3/20/22) in the

### PERSONAL

Son of Chris and Shirley Moore ... Goes by the nickname, CMo ... Has one brother, Alvin Hawkins ... Enjoys playing NBA 2K and riding scooters ... Enrolled in the College of Liberal Arts.


## **CAREER SUPERLATIVES**

Points: 16 vs. ULM (11/12/21) Field Goals Made: 5 at Washington (12/21/22), vs. ULM (11/12/21) Field Goals Attempted: 9 vs. ULM (11/12/21) 3-Point Field Goals Made: 3 vs. Texas Southern (11/18/22), vs. Missouri (1/26/21) 3-Point Field Goals Attempted: 4 vs. Georgia (2/1/23), vs. Texas Southern (11/18/22) Free Throws Made: 6 vs. ULM (11/12/21) Free Throws Attempted: 6 at USC (12/18/22), vs. ULM (11/12/21) Rebounds: 7 vs. Texas Southern (11/18/22) Assists: 4 vs. Missouri (2/14/23) Blocks: 2 vs. Yale (12/4/21) Steals: 3 vs. Florida (12/28/22), vs. Troy (12/19/20) Minutes Played: 25 vs. Florida (12/28/22) Double-Figure Games: 5 20-Point Games: None 10-Rebound Games: None Double-Doubles: None Dunks: 8

Opp.	GS	Min.	FG-A	3FG-A	FT-A	O-D-T	PF	А	то	STL	BLK	PTS
George Mason	*	18	3-5	1-1	1-1	2-1-3	1	0	0	2	0	8
USF	*	15	3-3	0-0	1-2	3-2-5	1	0	2	1	0	7
Winthrop	*	11	1-2	0-1	2-2	2-2-4	1	0	0	0	0	4
Texas Southern	*	22	4-7	3-4	3-3	1-6-7	2	3	2	1	1	14
vs. Bradley	*	17	1-2	0-1	0-0	0-0-0	3	1	0	0	1	2
vs. Northwester	'n *	15	0-4	0-1	0-0	1-0-1	3	0	1	0	0	0
Saint Louis	*	13	1-2	0-0	1-2	0-0-0	1	0	0	0	0	3
Colgate	*	21	3-6	0-1	2-3	2-1-3	1	0	1	0	0	8
vs. Memphis	*	20	3-6	2-2	4-4	2-1-3	3	0	0	1	0	12
Georgia State	*	18	2-2	0-0	0-0	0-0-0	3	2	2	1	1	4
at USC	*	19	0-1	0-0	5-6	2-1-3	2	0	1	1	0	5
at Washington	*	17	5-6	2-2	0-1	1-1-2	3	0	0	1	1	12
Florida	*	25	3-6	0-1	2-3	2-1-3	0	2	0	3	1	8
at Georgia	*	22	3-7	0-2	1-2	2-3-5	1	1	0	0	0	7
Arkansas	*	21	1-2	0-0	0-0	2-2-4	4	0	1	0	0	2
at Ole Miss	*	2	0-1	0-0	0-0	0-0-0	1	0	0	1	0	0
Miss. State		DNP										
at LSU		DNP										
at S. Carolina		DNP										
Texas A&M		12	0-0	0-0	0-0	0-1-1	1	0	1	0	0	0
at West Va.		8	0-0	0-0	0-0	2-0-2	1	0	1	0	1	0
Georgia		13	2-5	1-4	0-0	0-0-0	2	1	0	0	0	5
at Tennessee		11	0-1	0-1	0-0	0-1-1	2	0	1	1	0	0
at Texas A&M		8	0-0	0-0	0-0	0-1-1	2	0	1	0	0	0
Alabama		12	0-1	0-1	0-0	1-0-1	1	0	3	0	1	0
Missouri		12	0-0	0-0	0-0	0-2-2	2	4	2	0	0	0
at Vanderbilt		9	1-1	0-0	0-0	1-0-1	0	1	0	0	1	2
Ole Miss												
at Kentucky												
at Alabama												
Tennessee												

				Field G	oals	3-Poir	nt	F-Thr	ows		Rebo	ounds	5						Sco	ring
SEASON	TEAM	GP-GS	MIN/AVG	FG-FGA	FG%	3FG-3FGA	3FG%	FT-FTA	FT%	OFF	DEF	тот	AVG	PF-FO	Α	то	BLK	STL	PTS	AVG
2020-21	AUB	25-0	281/11.3	27-48	.563	6-15	.400	11-19	.579	28	23	51	2.0	28-0	12	18	6	8	71	2.8
2021-22	AUB	25-0	185/7.4	16-37	.432	0-5	.000	10-15	.667	20	15	35	1.4	19-0	6	15	4	8	42	1.7
2022-23	AUB	24-16	369/15.4	36-70	.514	9-22	.409	22-29	.759	26	26	52	2.2	41-0	15	19	8	13	103	4.3
тот	4L	74-16	836/11.3	79-155	.510	15-42	.357	43-63	.683	74	64	138	1.9	88-0	33	52	18	29	216	2.9

CHANCE WEST G | 6-6 | 190 | Fr. Harrisburg, Pa. (AZ Compass Prep School [Ariz.])



**I R** IS

5

8

"Chance is a long, active defender with a really high basketball IQ. He can get downhill and score through traffic, but is a really willing passer. Chance has tremendous upside and wants to be great." - Head Coach **Bruce Pearl** 

### **HIGH SCHOOL**

A consensus four-star prospect ranked No. 26 overall by Rivals, No. 32 by ESPN and No. 38 by 247Sports ... Averaged 13.8 points, 3.4 rebounds, 3.3 assists and 1.3 steals for No. 3 nationally-ranked AZ Compass Prep School in Phoenix, Ariz. ... Led the Dragons to the quarterfinals of the GEICO High School Nationals ... Transferred from Sierra Canyon School in Chatsworth, Calif., where he averaged 14.2 points per game as a junior ... Previously began his career at Trinity High School in Camp Hill, Penn. ... Averaged 24.1 points, 5.3 rebounds and 3.1 assists per game and earned Class 3A Player of the Year honors during his sophomore campaign ... Surpassed 1,000 career points in just two seasons at Trinity, leading the Shamrocks to a 22-3 overall record as a freshman ... One of 50 high school players nationally to be named to the 2022 Jersey Mike's Naismith High School Trophy Boys Watch List ... Received an invitation to play for the USA Basketball Junior National Team.

### PERSONAL

Son of Ersell Westry and Carolyn Wallace ... Has four siblings: China, Cody, Chakka and Trenton ... Enjoys cooking, fashion and music ... Enrolled in the College of Liberal Arts.

### CAREER SUPERLATIVES

Points: 8 vs. Colgate (12/2/22) Field Goals Made: 4 vs. Colgate (12/2/22) Field Goals Attempted: 10 vs. Colgate (12/2/22) 3-Point Field Goals Made: None 3-Point Field Goals Attempted: 3 vs. Memphis (12/10/22), Colgate (12/2/22) Free Throws Made: 1 (three times) FT Attempted: 2 vs. Northwestern (11/23/22) Rebounds: 2 vs. Colgate (12/2/22), vs. Winthrop (11/15/22) Assists: 3 vs. Memphis (12/10/22), vs. Texas Southern (11/18/22) Blocks: 1 vs. Colgate (12/2/22), vs. Texas Southern (11/18/22) Steals: 3 vs. Texas Southern (11/18/22) Minutes Played: 17 vs. Colgate (12/2/22), vs. Bradley (11/22/22) Double-Figure Games: None 20-Point Games: None 10-Rebound Games: None Double-Doubles: None Dunks<sup>1</sup>

#### FG-A 3FG-A FT-A O-D-T PF A TO STL BLK PTS Орр GS Min. George Mason DNP USF DNP Winthrop 2-6 0-2 0-2-2 16 1-1 3 2 Texas Southern 16 2-5 0-0-0 vs. Bradley 2-4 0-1 0-0-0 0-1 0 17 vs. Northwestern 0-3 0-2 0-0-0 0 0-2 0 1-1 0-0 0-1 0-1-1 0 0 0 2 Saint Louis 7 1 4-10 2-0-2 Colgate 0-3 0-1 vs. Memphis 0-5 0-3 0-0 0-0-0 3 3 3 0 0 0 8 1-0-1 0 Georgia State 0-3 0-1 0-0 0 at USC 0-0 0-0 0-1-1 0 0 0 0-0 2 0 0 at Washington 1-1 0-0 0-0 1-0-1 0 Florida DNP at Georgia 0-0 0-0 0-0 0-0-0 1 0 0 0 0 0 Arkansas DNP at Ole Miss DNP Miss. State DNP atISU DNP at S. Carolina DNP Texas A&M DNP DNP at West Va. DNP Georgia DNP at Tennessee at Texas A&M DNP Alabama DNP Missouri DNP

GAME-BY-GAME STAT

			Field G	ioals	3-Poii	nt	F-Thr	ows	F	Rebo	unds						Sco	ring
SEASON TEA	M GP-GS	MIN/AVG	FG-FGA	FG%	3FG-3FGA	3FG%	FT-FTA	FT%	OFF	DEF	TOT AVG	PF-FO	Α	то	BLK	STL	PTS	AVG
2022-23 AU	3 11-0	105/9.5	12-38	.316	0-14	.000	3-7	.429	4	4	8 0.7	17-0	11	9	2	8	27	2.5
TOTAL	11-0	105/9.5	12-38	.316	0-14	.000	3-7	.429	4	4	8 0.7	17-0	11	9	2	8	27	2.5

at Vanderbilt

at Kentucky at Alabama Tennessee

Ole Miss

DNP



G | 6-1 | 190 | Gr. Augusta, Ga. (College of Charleston)



... Registered 11 points on 3-of-4 shooting from three with three assists, three rebounds and two steals in an overtime win at Mississippi State (3/2/22) ... Tallied six points and four assists against Jacksonville State in the NCAA First Round (3/18/22).

### PERSONAL

Son of William and Sandra Jasper ... Goes by the nickname, Zep, which is short for Zephaniah ... Has one brother, Vonte, and one sister, Latoya ... Nicknamed the "Honey Badger" for his on-ball defense ... Graduated from College of Charleston in Summer of 2021 with a bachelor's degree in general studies with minors in leadership, change and social responsibility and coaching ... Enrolled in the College of Liberal Arts.

### GAME-BY-GAME STATISTICS

Орр.	GS	Min.	FG-A	3FG-A	FT-A	O-D-T	PF	А	ТО	STL	BLK	PTS
George Mason	*	16	1-7	0-2	0-0	1-0-1	2	0	0	1	0	2
USF	*	23	0-4	0-3	0-0	0-0-0	2	0	0	3	0	0
Winthrop	*	18	3-6	2-4	0-0	1-0-1	3	0	1	0	0	8
Texas Southern	*	16	4-7	0-2	0-1	0-0-0	1	1	0	0	0	8
vs. Bradley	*	16	1-1	1-1	0-0	0-0-0	1	0	1	0	0	3
vs. Northwester	rn *	15	0-2	0-1	2-3	0-1-1	1	0	1	0	0	2
Saint Louis	*	16	1-2	0-1	0-0	0-0-0	1	1	0	1	0	2
Colgate	*	19	1-3	1-2	0-0	1-1-2	0	0	0	0	0	3
vs. Memphis	*	15	2-4	1-3	0-0	1-2-3	1	0	0	0	0	5
Georgia State	*	20	0-3	0-3	0-0	0-0-0	1	1	0	0	0	0
at USC	*	24	2-5	2-4	0-0	0-2-2	2	0	0	0	0	6
at Washington	*	19	1-2	1-2	0-0	0-1-1	0	1	0	1	0	3
Florida	*	16	0-2	0-2	0-0	0-0-0	2	1	0	3	0	0
at Georgia	*	18	2-3	1-2	0-1	2-0-2	5	2	0	0	0	5
Arkansas	*	20	2-5	0-2	1-2	0-1-1	4	1	0	1	0	5
at Ole Miss	*	19	1-2	1-2	0-0	0-1-1	3	1	1	0	0	3
Miss. State	*	23	1-4	1-3	0-0	0-2-2	1	0	0	0	0	3
at LSU	*	18	2-4	1-2	0-0	2-0-2	0	1	1	0	0	5
at S. Carolina	*	22	0-1	0-1	4-4	0-1-1	0	1	0	1	0	4
Texas A&M	*	21	2-4	2-4	0-0	0-1-1	2	0	0	0	0	6
at West Va.	*	16	0-1	0-0	0-0	0-0-0	0	0	0	1	0	0
Georgia	*	13	0-3	0-2	0-0	0-0-0	1	0	0	0	0	0
at Tennessee	*	16	0-1	0-1	0-0	0-0-0	2	0	0	0	0	0
at Texas A&M	*	18	2-6	2-5	0-0	0-2-2	1	0	0	1	0	6
Alabama	*	14	0-2	0-2	0-0	0-0-0	1	0	0	0	0	0
Missouri	*	17	2-5	2-3	0-0	0-0-2	2	0	0	0	1	6
at Vanderbilt	*	16	0-1	0-1	0-0	1-1-2	1	1	2	0	0	0
Ole Miss												
at Kentucky												
at Alabama												
Tennessee												

				Field G	oals	3-Poir	nt	F-Thro	ws		Rebo	unds							Sco	ring
SEASON	TEAM	GP-GS	MIN/AVG	FG-FGA	FG%	3FG-3FGA	3FG%	FT-FTA	FT%	OFF	DEF	тот	AVG	PF-FO	Α	то	BLK	STL	PTS	AVG
2018-19	CC	33-14	836/25.3	55-139	.396	36-90	.400	32-42	.762	12	59	71	2.2	60-0	42	25	1	24	178	5.4
2019-20	CC	31-30	943/30.4	76-189	.402	36-99	.364	49-55	.891	15	38	53	1.7	64-1	53	26	1	28	237	7.6
2020-21	CC	19-19	623/32.8	108-247	.437	38-110	.345	42-48	.875	15	56	71	3.7	40-1	50	25	2	15	296	15.6
2021-22	AUB	32-32	736/23.0	51-145	.352	26-71	.366	34-42	.810	13	27	40	1.3	58-0	68	25	2	23	162	5.1
2022-23	AUB	27-27	493/18.3	30-90	.333	18-60	.300	7-11	.636	9	18	27	1.0	40-1	12	7	1	13	85	3.1
TOTAL FO	R AUB	59-59	1229/20.8	81-235	.345	44-131	.336	41-53	.774	22	45	67	1.1	98-1	80	32	3	36	247	4.2
TOTA	4L	142-122	3631/25.6	320-810	.395	154-430	.358	164-198	.828	64	198	262	1.8	262-3	225	108	7	103	958	6.7

### **CAREER HONORS**

- 2020-21 All-Colonial Athletic Association Second Team
- 2020-21 CAA All-Defensive Team
- 2020-21 NABC All-District 10 Second Team
- CAA Player of the Week (Feb. 8, 2021)

#### **SENIOR (2021-22)**

One of the top on-ball defenders in the country ... Played and started in 32 games of the season averaging 5.1 points per game ... Shot .810 percent from the free throw line (34-42) and was tied for second on the team in assists per game (2.1) ... Had a team-best 2.72 assist-to-turnover ratio and led the nation in the category during the season ... Had no turnovers in 14 contests ... Committed just 25 turnovers in 736 minutes, which is one turnover every 29.4 minutes ... Missed two games during conference play due to a non-COVID illness ... Returned to the starting lineup against Texas A&M (2/12/22) ... Recorded double figures in five games including 13 points in road wins at South Florida (11/19/21) and at South Carolina (1/4/22) ... Equaled his career high dishing out six assists versus ULM (11/12/21) and Loyola Chicago (11/25/21) at the Battle 4 Atlantis ... Turned in six points, five steals and five assists in a win over Nebraska (12/11/22) ... Poured in nine points along with three rebounds and two steals versus Oklahoma in the Big 12/SEC Challenge (1/29/22) ... Had a streak of eightconsecutive SEC games without a turnover ... Scored a season-high 15 points on 4-of-5 shooting from long range against Ole Miss (2/23/22)

### **CAREER SUPERLATIVES**

Points: 38 vs. Columbus State (2/20/21) Field Goals Made: 13 vs. Columbus State (2/20/21) Field Goals Attempted: 21 vs. Drexel (3/7/21) 3-Point FG Made: 5 vs. Drexel (3/7/21), vs. Limestone (11/28/20) 3-Point Field Goals Attempted: 10 vs. Drexel (3/7/21) Free Throws Made: 10 vs. Towson (1/2/20) Free Throws Attempted: 10 vs. Towson (1/2/20) Rebounds: 7 vs. Towson (2/7/21), at Towson (2/1/20) Assists: 6 (three times) Blocks: 1 (seven times) Steals: 5 vs. Nebraska (12/11/21) Minutes Played: 42 vs. Columbus State (2/20/21) Double-Figure Games: 40 30-Point Games: 1 20-Point Games: 4 10-Rebound Games: None 10-Assist Games: None Double-Doubles: None Dunks: 1



G | 6-5 | 200 | Jr. Birmingham, Ala. (Mountain Brook HS)



### GAME-BY-GAME STATISTICS

### **CAREER HONORS**

• 2021-22 SEC Academic Honor Roll

### SOPHOMORE (2021-22)

Member of the scout team ... Played in four games of the season including minutes against Nebraska (12/11/21) ... Made his collegiate debut grabbing one rebound versus UCF (12/1/21) ... Brought down a career-high two boards and went to the free throw line against Yale (12/4/21) ... Scored his first career points against rival Alabama (2/1/22) ... AD Honor Roll student ... Named to the SEC Academic Honor Roll.

### FRESHMAN (2020-21)

Did not see any game action.

### **HIGH SCHOOL**

Played at Mountain Brook High School ... Won a state championship during his junior year ... Team was runner-up during his senior year ... Honored on the all-metro, all-regional and all-state tournament team ... Played on the AAU circuit with the Birmingham Raptors.

### PERSONAL

Son of Scott and Jenny Sobera ... Enrolled in the Harbert College of Business.

## **CAREER SUPERLATIVES**

Points: 3 vs. Alabama (2/1/22) Field Goals Made: 1 vs. Alabama (2/1/22) Field Goals Attempted: 1 vs. Alabama (2/1/22) 3-Point Field Goals Made: None 3-Point Field Goals Attempted: None Free Throws Made: 1 vs. Alabama (2/1/22) Free Throws Attempted: 2 vs. Yale (12/4/21) Rebounds: 2 vs. Yale (12/4/21) Assists: None Blocks: None Steals: 1 vs. Yale (12/4/21) Minutes Played: 2 vs. Yale (12/4/21) Double-Figure Games: None 20-Point Games: None 10-Rebound Games: None Double-Doubles: None Dunks: None

Opp.	GS	Min.	FG-A	3FG-A	FT-A	O-D-T	PF	Α	TO	STL	BLK	PTS
George Mason		1	0-0	0-0	0-0	0-0-0	0	0	0	0	0	0
USF		DNP										
Winthrop		DNP										
Texas Southern		DNP										
vs. Bradley		DNP										
vs. Northweste	rn	DNP										
Saint Louis		DNP										
Colgate		1	0-0	0-0	0-0	0-0-0	0	0	0	0	0	0
vs. Memphis		DNP										
Georgia State		DNP										
at USC		DNP										
at Washington		DNP										
Florida		DNP										
at Georgia		DNP										
Arkansas		DNP										
at Ole Miss		DNP										
Miss. State		DNP										
at LSU		DNP										
at S. Carolina		DNP										
Texas A&M		DNP										
at West Va.		DNP										
Georgia		1	0-0	0-0	0-0	0-0-0	0	0	0	0	0	0
at Tennessee		DNP										
at Texas A&M		DNP										
Alabama		DNP										
Missouri		DNP										
at Vanderbilt		DNP										
Ole Miss												
at Kentucky												
at Alabama												
Tennessee												

				Field (	Goals	3-Poir	nt	F-Thr	ows	R	ebo	unds						Sco	oring
SEASON	TEAM	GP-GS	MIN/AVG	FG-FGA	FG%	3FG-3FGA	3FG%	FT-FTA	FT%	OFF C	DEF	TOT AV	G PF-FC	) A	то	BLK	STL	PTS	AVG
2021-22	AUB	4-0	6/1.6	1-1	1.000	0-0	.000	1-3	.333	0	4	4 1.0	1-0	0	1	0	1	3	0.8
2022-23	AUB	3-0	2/0.6	0-0	.000	0-0	.000	0-0	.000	0	0	0 0.0	0-0	0	0	0	0	0	0.0
тот	AL	7-0	8/1.1	1-1	1.000	0-0	.000	1-3	.333	0	4	4 0.6	5 1-0	0	1	0	1	3	0.4

F | 6-10 | 225 | Fr. Tours, France (Dream City Christian School [Ariz.])



"I have great respect for players like Yohan, who come to the U.S. to pursue their academic and athletic dreams, far away from their families. Talk about a cultural fit to our program. Yohan is humble and hungry. He is incredibly disciplined, a hard worker and wants to be coached. He has tremendous upside because of his effort, his attitude, his size and his skill level." – Head Coach Bruce Pearl

### **HIGH SCHOOL**

One of the nation's top prospects out of Dream City Christian School in Glendale, Ariz ... Ranked No. 8 overall in the Class of 2022 by Rivals and Sports Illustrated and No. 15 by 247Sports ...The top-ranked player in the state of Arizona ... Previously starred at Prolific Prep of Napa Christian High School in Napa, Calif. ... Played AAU Basketball with Dream Vision averaging 25 points and 14 rebounds per game as the team went on to win the adidas Boys 3SSB Championship in Summer of 2021... Member of the U15 and U16 French National Teams ... Received invitations to participate in the Nike Hoop Summit (2022), Allen Iverson Roundball Classic (2022), Pangos All-American Camp (2021) and NBPA Top 100 Camp (2021).

### PERSONAL

Son of Mah Bana Traore ... Has three brothers, Marvynn, Aymerick and Christ Layvinn ... Has one sister, Yvanna ... Second-highest ranked recruit to sign with Auburn behind All-American Jabari Smith ... Moved to the U.S. in 2020 ... Enjoys hanging out with his friends and drawing ... Enrolled in the Harbert College of Business.

## **CAREER SUPERLATIVES**

Points: 11 vs. Winthrop (11/15/22) Field Goals Made: 3 (four times) Field Goals Attempted: 7 vs. Winthrop (11/15/22) 3-Point Field Goals Made: 2 at South Carolina (1/21/23) 3-Point Field Goals Attempted: 5 at South Carolina (1/21/23) Free Throws Made: 4 vs. Winthrop (11/15/22) Free Throws Attempted: 8 vs. Winthrop (11/15/22) Rebounds: 5 vs. Colgate (12/2/22) Assists: 2 vs. Colgate (12/2/22) Blocks: 1 at Georgia (1/4/23), vs. Colgate (12/2/22) Steals: None Minutes Played: 21 vs. Bradley (11/22/22) Double-Figure Games:1 20-Point Games: None 10-Rebound Games: None Double-Doubles: None Dunks: 6

Opp.	GS	Min.	FG-A	3FG-A	FT-A	O-D-T	PF	А	то	STL	BLK	PTS
George Mason	1	17	3-6	0-2	0-2	3-1-4	2	0	0	0	0	6
USF		13	2-4	1-3	0-2	1-2-3	0	0	1	0	0	5
Winthrop		16	3-7	1-4	4-8	2-1-3	0	0	0	0	0	11
Texas Southern	۱	12	0-1	0-1	0-0	0-1-1	4	0	3	0	0	0
vs. Bradley		21	2-5	0-1	1-2	0-2-2	0	1	0	0	0	5
vs. Northweste	rn	11	0-1	0-1	0-0	1-2-3	0	0	1	0	0	0
Saint Louis		7	0-0	0-0	0-0	1-1-2	0	1	1	0	0	0
Colgate		17	3-4	0-1	2-3	2-3-5	0	2	1	0	1	8
vs. Memphis		11	0-1	0-1	0-0	0-1-1	0	0	0	0	0	0
Georgia State		11	0-2	0-0	1-2	0-0-0	1	0	0	0	0	1
at USC		9	1-1	1-1	0-0	0-0-0	0	0	0	0	0	3
at Washington		10	1-2	0-1	0-2	2-0-2	0	0	0	0	0	2
Florida		7	0-0	0-0	0-0	0-1-1	0	0	0	0	0	0
at Georgia		8	0-0	0-0	0-0	0-0-0	0	0	0	0	1	0
Arkansas		6	0-1	0-1	0-0	0-0-0	1	0	1	0	0	0
at Ole Miss		9	1-2	0-1	0-0	0-0-0	1	0	1	0	0	2
Miss. State		5	0-0	0-0	0-0	1-0-1	1	0	1	0	0	0
at LSU		7	1-2	0-1	0-0	0-0-0	0	0	1	0	0	2
at S. Carolina		9	3-6	2-5	0-2	0-1-1	0	0	0	0	0	8
Texas A&M		DNP										
at West Va.		DNP										
Georgia		DNP										
at Tennessee		8	0-1	0-1	0-0	0-1-1	1	0	0	0	0	0
at Texas A&M		2	0-0	0-0	0-0	0-0-0	2	0	0	0	0	0
Alabama		DNP										
Missouri		5	0-3	0-1	0-0	1-2-3	0	0	0	0	0	0
at Vanderbilt		DNP										
Ole Miss												
at Kentucky												
at Alabama												
Tennessee												

		Field Goa	als	3-Point	F-Thro	ows	R	ebound	5					Sco	ring
SEASON TEAM	GP-GS MIN/A	G FG-FGA F	G% 3FG	-3FGA 3FG%	FT-FTA	FT%	OFF I	DEF TOT	AVG	PF-FO	<b>▲ то</b>	BLK	STL	PTS	AVG
2022-23 AUB	22-0 229/1	.4 20-49 .4	408 5	-26 .192	8-23	.348	14	19 33	1.5	13-0	4 11	2	0	53	2.4
TOTAL	22-0 229/10	.4 20-49 .4	108 5·	-26 .192	8-23	.348	14	19 33	1.5	13-0	4 11	2	0	53	2.4



ALLEN FLANIGAN G | 6-6 | 220 | Sr. Little Rock, Ark. (Parkview Magnet HS)



### PERSONAL

Son of Wes and Katrina Flanigan ... Has two siblings, Collin and Mike ... His father, Wes, was a four-year starting point guard at Auburn from 1993-97 and ranks in the Top 25 in program history in career scoring with 1,228 points ... He was also an All-SEC selection in 1996 and is currently an assistant coach on Bruce Pearl's staff at Auburn ... Enrolled in the College of Liberal Arts.

## **GAME-BY-GAME STATISTICS**

Opp.	GS	Min.	FG-A	3FG-A	FT-A	O-D-T	PF	А	то	STL E	BLK	PTS
George Mason		22	0-5	0-2	3-4	1-1-2	0	0	1	1	1	3
USF		25	6-10	3-6	3-4	1-3-4	4	1	5	0	1	18
Winthrop		19	1-3	1-2	3-4	2-3-5	2	1	1	0	0	6
Texas Southerr	า	22	2-5	0-3	1-2	1-4-5	0	3	1	3	0	5
vs. Bradley		21	3-7	2-3	4-4	1-2-3	1	1	3	1	1	12
vs. Northweste	rn	21	3-6	1-2	0-2	0-4-4	3	2	0	0	0	7
Saint Louis		27	3-9	1-5	0-0	1-9-10	2	2	1	0	1	7
Colgate	*	27	5-7	2-3	0-0	2-5-7	3	3	1	1	0	12
vs. Memphis		27	1-5	1-3	2-2	0-5-5	1	0	1	1	0	5
Georgia State		23	2-5	0-1	2-3	0-2-2	2	1	4	0	1	6
at USC		25	3-8	1-6	2-2	0-3-3	2	5	3	0	1	9
at Washington		18	1-2	0-1	0-1	1-3-4	1	0	4	0	0	2
Florida		17	1-4	0-1	0-0	2-1-3	2	0	3	0	0	2
at Georgia		18	5-10	0-2	1-2	2-1-3	2	1	1	0	0	11
Arkansas		32	5-9	3-6	5-6	1-7-8	0	2	1	2	0	18
at Ole Miss		34	6-12	1-3	2-2	0-5-5	1	2	0	0	0	15
Miss. State	*	31	4-8	2-4	0-0	0-7-7	3	3	7	2	1	10
at LSU	*	23	3-6	2-3	0-0	0-7-7	5	0	1	1	0	8
at S. Carolina	*	32	3-7	0-2	2-2	2-8-10	1	3	0	2	0	8
Texas A&M	*	29	3-10	0-3	2-2	1-3-4	1	0	0	0	0	8
at West Va.	*	30	4-9	1-4	4-5	2-2-4	4	0	4	1	0	13
Georgia	*	29	8-10	3-5	3-5	0-1-1	2	1	0	2	0	22
at Tennessee	*	28	3-11	1-6	2-2	1-7-8	2	1	3	1	0	9
at Texas A&M	*	33	4-8	1-3	3-3	1-5-6	2	1	2	2	0	12
Alabama	*	30	1-9	0-2	5-6	2-4-6	4	0	1	1	0	7
Missouri	*	24	6-7	1-2	3-3	0-3-3	1	0	2	2	0	16
at Vanderbilt	*	26	2-6	1-2	0-0	0-1-1	1	2	0	0	0	5
Ole Miss												
at Kentucky												
at Alabama												
Tennessee												

CAPEED	HONORS
CANEEN	

- 2021-22 Preseason All-SEC First Team
- 2019-20 First-Year SEC Academic Honor Roll

### JUNIOR (2021-22)

Played in 22 games of the season with 20 starts averaging the fifth-most minutes on the team (24.4) ... Coaches' Preseason All-SEC First Team selection ... Had successful procedure in early September to repair his right Achilles after suffering a non-basketball related trauma ... Made a return to the lineup versus Murray State (12/22/21) and started against No. 16 LSU (12/29/21) ... Averaged 6.6 points, 3.2 rebounds and 1.2 assists per game in SEC play ... Recorded 10 points and three assists in 24 minutes of action versus Georgia (1/19/22) ... Turned in six double-figure scoring games in 20 starts ... Registered a season-high 16 points with four rebounds and two assists against Texas A&M (2/12/22) ... Tallied 10 points, five rebounds and one assist in the team's NCAA Tournament First Round win over Jacksonville State (3/18/22) ... Grabbed a season-best eight boards including three on the offensive glass versus Miami (3/20/22).

## **CAREER SUPERLATIVES**

Points: 24 at South Carolina (1/23/21) Field Goals Made: 8 vs. Georgia (2/1/23), at Kentucky (2/13/21) Field Goals Attempted: 14 (four times) 3-Point Field Goals Made: 4 (four times) 3-Point Field Goals Attempted: 7 (five times) Free Throws Made: 8 vs. Kentucky (1/16/21) Free Throws Attempted: 11 vs. Tennessee (2/27/21) Rebounds: 10 (three times) Assists: 6 at Baylor (1/30/21), vs. Appalachian State (12/22/20) Blocks: 1 (18 times) Steals: 4 at Arkansas (1/20/21) Minutes Played: 37 vs. Tennessee (2/27/21) Double-Figure Games: 38 20-Point Games: 6 10-Rebound Games: 3 Double-Doubles:1

Dunks: 27

			Field G	oals	3-Poir	nt	F-Thro	ws		Rebo	ounds							Sco	ring
SEASON TEAI	1 GP-GS	MIN/AVG	FG-FGA	FG%	3FG-3FGA	3FG%	FT-FTA	FT%	OFF	DEF	тот	AVG	PF-FO	Α	то	BLK	STL	PTS	AVG
2019-20 AUB	31-3	424/13.7	39-99	.394	5-35	.143	17-37	.459	24	59	83	2.7	52-0	11	25	4	8	100	3.2
2020-21 AUB	27-27	821/30.4	122-268	.455	44-130	.338	97-125	.776	27	122	149	5.5	62-0	78	89	5	24	385	14.3
2021-22 AUB	22-20	537/24.4	49-124	.395	8-39	.205	33-51	.647	14	64	78	3.5	42-0	28	47	2	14	139	6.3
2022-23 AUB	27-12	702/26.0	88-198	.444	28-85	.329	52-66	.788	24	106	130	4.8	52-1	35	50	7	23	256	9.5
TOTAL	107-62	2484/23.2	298-689	.433	85-289	.294	199-279	.713	89	351	440	4.1	208-1	152	211	18	69	880	8.2



C | 6-10 | 245 | Sr. Ogun, Nigeria (McEachern HS [Ga.])



### **CAREER HONORS**

- Two-Time SEC Basketball Leadership Council (2021-22 and 2022-23)
- 2020-21 SEC Academic Honor Roll
- 2019-20 First-Year SEC Academic Honor Roll

#### JUNIOR (2021-22)

Saw action in six games of the season with limited minutes off the bench ... Scored two points against Nebraska (12/11/21) ... Checked into the Tigers' NCAA Tournament First Round win over Jacksonville State (3/18/22) after not having played since December ... Represented Auburn as a member of the 2021-22 Southeastern Conference Basketball Leadership Council.

### PERSONAL

Son of Akintayo and Temitayo Akingbola ... Has four sisters: Yinka, Laide, Kemi and Lola ... Goes by the nickname, "Stretch" ... Enrolled in the Harbert College of Business.

## **CAREER SUPERLATIVES**

Points: 7 vs. Saint Joseph's (11/26/20) Field Goals Made: 2 (five times) Field Goals Attempted: 4 vs. Tennessee (2/27/21), at UCF (11/30/20) 3-Point Field Goals Made: 1 vs. Saint Joseph's (11/26/20) 3-Point Field Goals Attempted: 2 vs. Yale (12/4/21) Free Throws Made: 2 (three times) Free Throws Attempted: 5 vs. Saint Joseph's (11/26/20) Rebounds: 8 vs. Saint Joseph's (11/26/20) Assists: 2 vs. Appalachian State (12/22/20) Blocks: 5 vs. Missouri (1/26/21) Steals: 2 vs. Saint Joseph's (11/26/20), vs. Memphis (12/12/10) Minutes Played: 26 vs. Saint Joseph's (11/26/20) Double-Figure Games: None 20-Point Games: None 10-Rebound Games: None Double-Doubles: None Dunks: 11

Opp.	GS			3FG-A	FT-A	O-D-T	PF	A		STL		
George Mason		1	0-0	0-0	1-2	1-0-1	0	0	0	0	0	1
USF		DNP										
Winthrop		4	0-2	0-0	0-0	1-0-1	0	0	0	1	0	0
Texas Southern	1	8	0-3	0-1	0-0	0-0-0	1	0	0	0	1	0
vs. Bradley		1	0-0	0-0	0-0	0-0-0	0	0	0	0	0	0
vs. Northweste	rn	DNP										
Saint Louis		DNP										
Colgate		DNP										
vs. Memphis		DNP										
Georgia State		DNP										
at USC		DNP										
at Washington		DNP										
Florida		DNP										
at Georgia		DNP										
Arkansas		DNP										
at Ole Miss		DNP										
Miss. State		DNP										
at LSU		DNP										
at S. Carolina		DNP										
Texas A&M		DNP										
at West Va.		DNP										
Georgia		DNP										
at Tennessee		DNP										
at Texas A&M		DNP										
Alabama		DNP										
Missouri		DNP										
at Vanderbilt		DNP										
Ole Miss												
at Kentucky												
at Alabama												
Tennessee												

GAMF-RY-GAMF STATISTICS

SEASON	TEAM	GP-GS	MIN/AVG	FG-FGA	FG%	3FG-3FGA	3FG%	FT-FTA	FT%	OFF	DEF	тот	AVG	PF-FO	A	то	BLK	STL	PTS	AVG
2019-20	AUB	13-0	29/2.3	1-4	.250	0-1	.000	0-0	.000	1	3	4	0.3	7-0	2	3	5	0	2	0.2
2020-21	AUB	27-0	295/10.9	21-44	.477	1-4	.250	8-23	.348	35	34	69	2.6	49-0	5	16	25	9	51	1.9
2021-22	AUB	6-0	20/3.3	1-6	.167	0-3	.000	0-0	.000	0	5	5	0.8	2-0	1	2	3	0	2	0.3
2022-23	AUB	4-0	15/3.7	0-5	.000	0-1	.000	1-2	.500	2	0	2	0.5	1-0	0	0	1	1	1	0.3
ΤΟΤΑ	۱L	50-0	359/7.2	23-59	.390	1-9	.111	9-25	.360	38	42	80	1.6	59-0	8	21	34	10	56	1.1



IOR BE G | 6-4 | 215 | Sr. Birmingham, Ala. (Mountain Brook HS)

### **CAREER HONORS**

- 2022-23 Academic All-District Team
- Two-Time SEC Academic Honor Roll (2020-21 and 2021-22)
- 2021 NABC Honors Court
- 2019-20 First-Year SEC Academic Honor Roll

#### JUNIOR (2021-22)

Played in 20 games of the season averaging 2.0 points and 0.7 rebounds per game ... Increased his role off the bench in the first half of the season, before missing seven games due to injury ... First action since early January came against Texas A&M (2/12/22) ... Connected on 8-of-17 three pointers (.471), the best percentage from long range on the team ... Reset his career high with eight points on 3-of-6 shooting from the field against Nebraska (12/11/21) ... Played 16 minutes with a crucial 3-pointer to lift the Tigers to a second-half comeback at Saint Louis (12/18/21) ... Hit multiple 3-pointers in three games ... Named to the SEC Academic Honor Roll ... AD Honor Roll student.

### PERSONAL

Son of Elan and Jennifer Berman ... Has two siblings, Josie and Lev ... His grandfather, Floyd Berman, ran track and played lacrosse at Virginia ... His uncle, Dan Berman, played baseball at Brandeis ... His grandfather, Eddie Phillips, played football at East Mississippi ... Enrolled in the College of Architecture, Design and Construction.

### **CAREER SUPERLATIVES**

Points: 8 (four times) Field Goals Made: 3 (four times)
Field Goals Attempted: 6 vs. Nebraska (12/11/21)
3-Point Field Goals Made: 2 (six times)
3-Point Field Goals Attempted:
4 at Vanderbilt (2/18/23), at South Carolina (1/23/21)
Free Throws Made: 1 (four times)
Free Throws Attempted: 2 at South Carolina (1/21/23),
vs. Mississippi State (1/14/23)
Rebounds: 4 vs. Texas A&M (1/25/23), vs. North Alabama (12/14/21)
Assists: 1 (eight times)
Blocks: 1 vs. North Alabama (12/14/21)
Steals: 1 (nine times)
Minutes Played: 19 vs. Nebraska (12/11/21)
Double-Figure Games: None
20-Point Games: None
10-Rebound Games: None
Double-Doubles: None
Dunks: None

				Field G	oals	3-Poir	nt	F-Thr	ows		Rebo	unds	5						Scor	ring
SEASON T	EAM G	P-GS	MIN/AVG	FG-FGA	FG%	3FG-3FGA	3FG%	FT-FTA	FT%	OFF	DEF	тот	AVG	PF-FO	Α	то	BLK	STL	PTS	AVG
2019-20	AUB	2-0	3/1.4	0-1	.000	0-0	.000	0-0	.000	0	0	0	0.0	0-0	0	0	0	0	0	0.0
2020-21	AUB 🛛	11-0	29/2.7	4-12	.333	4-11	.364	1-1	1.000	0	2	2	0.2	1-0	0	0	0	0	13	1.2
2021-22	AUB 2	20-0	166/8.3	16-40	.400	8-17	.471	0-1	.000	8	6	14	0.7	18-0	6	3	1	5	40	2.0
2022-23	AUB 2	18-0	159/8.9	17-35	.486	10-23	.435	3-5	.600	9	8	17	0.9	21-0	3	5	0	5	47	2.6
TOTAL	L 5	51-0	357/7.0	37-88	.420	22-51	.431	4-7	.571	17	16	33	0.6	40-0	9	8	1	10	100	2.0




### GAMF-RY-GAMF STATISTICS

Орр.	GS	Min.		3FG-A	FT-A	O-D-T	PF	A	ТО		BLK	
George Mason		2	0-0	0-0	0-0	0-0-0	0	0	0	0	0	0
USF		DNP										_
Winthrop		DNP										
Texas Southern	۱	2	0-0	0-0	0-0	0-1-1	1	0	0	0	0	0
vs. Bradley		DNP										
vs. Northweste	rn	DNP										_
Saint Louis		DNP										
Colgate		11	1-3	1-2	0-0	0-0-0	0	0	0	1	0	3
vs. Memphis		DNP										
Georgia State		5	0-1	0-1	0-0	0-0-0	0	0	0	1	0	0
at USC		DNP										
at Washington		9	1-1	1-1	0-0	0-0-0	2	1	0	0	0	3
Florida		DNP										
at Georgia		3	1-1	1-1	0-0	0-1-1	1	0	0	0	0	3
Arkansas		DNP										
at Ole Miss		3	0-0	0-0	0-0	0-0-0	1	0	0	0	0	0
Miss. State		12	1-2	0-1	1-2	1-2-3	2	0	1	0	0	3
at LSU		16	3-4	1-2	1-1	1-0-1	2	0	0	0	0	8
at S. Carolina		8	0-1	0-1	1-2	2-0-2	2	0	1	0	0	1
Texas A&M		10	1-2	0-1	0-0	0-4-4	0	1	0	1	0	2
at West Va.		9	1-2	1-1	0-0	0-0-0	1	0	0	0	0	3
Georgia		11	1-3	0-2	0-0	1-0-1	1	0	1	1	0	2
at Tennessee		8	0-1	0-0	0-0	2-0-2	1	0	0	0	0	0
at Texas A&M		7	1-4	1-3	0-0	0-0-0	2	0	1	0	0	3
Alabama		9	0-1	0-1	0-0	0-0-0	2	1	0	1	0	0
Missouri		15	3-4	2-2	0-0	1-0-1	1	0	1	0	0	8
at Vanderbilt		13	3-5	2-4	0-0	1-0-1	2	0	0	0	0	8
Ole Miss												
at Kentucky												
at Alabama												
Tennessee												



G | 6-3 | 195 | Sr. Athens, Ala. (Athens HS)



### **GAME-BY-GAME STATISTICS**

### **CAREER HONORS**

- Two-Time SEC Academic Honor Roll (2020-21 and 2021-22)
- 2021 NABC Honors Court

### JUNIOR (2021-22)

Member of the scout team ... Played in nine games of the season including minutes against Yale (12/4/21) and North Alabama (12/14/21) ... Tied his career high with 3-pointers versus ULM (11/12/21) and Ole Miss (2/23/22) ... AD Honor Roll student ... Named to the SEC Academic Honor Roll.

### **SOPHOMORE (2020-21)**

Appeared in three games off the bench ... Made his collegiate debut against Texas Southern (12/15/20) ... Scored his first career points on a 3-pointer versus Troy (12/19/20) ... Also added an offensive rebound ... Saw action versus Appalachian State (12/22/20) ... Named to the SEC Academic Honor Roll and NABC Honors Court.

### PERSONAL

Son of Larry and Shane and Leopard ... Has one sister, Emily ... Enrolled in the Ginn College of Engineering.

### **CAREER SUPERLATIVES**

Points: 3 (three times) Field Goals Made: 1 (three times) Field Goals Attempted: 2 (three times) 3-Point Field Goals Made: 1 (three times) 3-Point Field Goals Attempted: 2 vs. Troy (12/19/20), vs. Yale (12/4/21) Free Throws Made: None Free Throws Attempted: None Rebounds: 1 (three times) Assists: None Blocks: None Steals: None Minutes Played: 3 vs. Troy (12/19/20) Double-Figure Games: None 20-Point Games: None 10-Rebound Games: None Double-Doubles: None Dunks: None

Орр.	GS	Min.	FG-A	3FG-A	FT-A	O-D-T	PF	А	то	STL	BLK	PTS
George Mason		1	0-0	0-0	0-0	0-0-0	0	0	0	0	0	0
USF		DNP										
Winthrop		DNP										
Texas Southerr	۱	1	0-0	0-0	0-0	0-0-0	0	0	0	0	0	0
vs. Bradley		DNP										
vs. Northweste	rn	DNP										
Saint Louis		DNP										
Colgate		1	0-0	0-0	0-0	0-0-0	0	0	0	0	0	0
vs. Memphis		DNP										
Georgia State		DNP										
at USC		DNP										
at Washington		DNP										
Florida		DNP										
at Georgia		DNP										
Arkansas		DNP										
at Ole Miss		DNP										
Miss. State		DNP										
at LSU		DNP										
at S. Carolina		DNP										
Texas A&M		DNP										
at West Va.		DNP										
Georgia		1	0-0	0-0	0-0	0-0-0	0	0	0	0	0	0
at Tennessee		DNP										
at Texas A&M		DNP										
Alabama		DNP										
Missouri		2	0-2	0-1	0-0	1-0-1	0	0	0	0	0	0
at Vanderbilt		DNP										
Ole Miss												
at Kentucky												
at Alabama												
Tennessee												

				Field G	ioals	3-Poii	nt	F-Thr	ows	I	Rebo	unds						Sco	ring
SEASON	TEAM	GP-GS	MIN/AVG	FG-FGA	FG%	3FG-3FGA	3FG%	FT-FTA	FT%	OFF	DEF	ΤΟΤ Ανα	i PF-FC	) A	то	BLK	STL	PTS	AVG
2020-21	AUB	3-0	4/1.4	1-2	.500	1-2	.500	0-0	.000	1	0	1 0.3	0-0	0	0	0	0	3	1.0
2021-22	AUB	9-0	13/1.5	2-5	.400	2-5	.400	0-0	.000	0	1	1 0.1	0-0	0	0	0	0	6	0.7
2022-23	AUB	5-0	4/0.9	0-2	.000	0-1	.000	0-0	.000	1	0	1 0.2	0-0	0	0	0	0	0	0.0
ΤΟΤΑ	۱L	17-0	22/1.3	3-9	.333	3-8	.375	0-0	.000	2	1	3 0.2	0-0	0	0	0	0	9	0.5



C | 6-11 | 256 | Jr. Augusta, Ga. (McEachern HS)



### **GAME-BY-GAME STATISTICS**

#### **CAREER HONORS**

- 2022-23 Academic All-District Team
- 2021-22 SEC Community Service Team
- 2021-22 SEC Academic Honor Roll
- 2020-21 First-Year SEC Academic Honor Roll

### **SOPHOMORE (2021-22)**

Played in all 34 games of the season averaging 11.6 minutes off the bench ... Also averaged 3.0 points, 3.0 rebounds and 1.2 blocks per game ... Ranked second on the team in blocked shots (42) and third in offensive rebounds (53) ... Shot .735 (25-of-34) from the field in his last 14 contests ... Brought down a season-high seven rebounds against ULM (11/12/21) and Florida (1/8/22) ... Recorded four points, four boards and three blocks in the team's first meeting of the season versus Georgia (1/19/22) ... Streak of 14-consecutive games with a blocked shot snapped at Missouri ... Tallied six points, two assists and two steals in overtime win at Mississippi State (3/2/22) ... Named to the SEC Community Service Team and SEC Academic Honor Roll ... AD Honor Roll student.

### PERSONAL

Enrolled in the Harbert College of Business.

## **CAREER SUPERLATIVES**

Points: 10 vs. Ole Miss (2/6/21), vs. Yale (12/4/21) Field Goals Made: 5 vs. Ole Miss (2/6/21), vs. Yale (12/4/21) Field Goals Attempted: 8 vs. Missouri (2/14/23) 3-Point Field Goals Made: 1 vs. Mississippi State (3/6/21) 3-Point Field Goals Attempted: 1 (three times) Free Throws Made: 6 vs. Missouri (1/26/21) Free Throws Attempted: 7 vs. Missouri (1/26/21) Rebounds: 10 vs. Missouri (2/14/23) Assists: 3 (three times) Blocks: 5 vs. USF (11/11/22), vs. George Mason (11/7/22) Steals: 4 at South Carolina (1/4/22) Minutes Played: 29 vs. Ole Miss (2/6/21) Double-Figure Games: 2 20-Point Games: None 10-Rebound Games: 1 Double-Doubles: None Dunks: 64

Орр.	GS	Min.	FG-A	3FG-A	FT-A	O-D-T	PF	А	ТО	STL	BLK	PTS
George Mason	1	14	1-1	0-0	0-0	5-4-9	2	2	1	0	5	2
USF		18	2-2	0-0	3-4	1-1-2	1	1	1	1	5	7
Winthrop		16	3-3	0-0	0-2	4-2-6	2	2	0	2	4	6
Texas Southerr	า *	20	3-3	0-0	0-0	1-2-3	3	0	1	1	3	6
vs. Bradley		20	3-4	0-0	0-0	3-5-8	1	3	0	0	0	6
vs. Northweste	rn	15	2-4	0-0	0-0	3-2-5	2	1	1	0	2	4
Saint Louis		17	0-1	0-0	0-0	1-4-5	3	1	2	1	1	0
Colgate		18	4-4	0-0	1-2	0-6-6	3	1	1	1	3	9
vs. Memphis		16	3-3	0-0	1-2	3-2-5	2	1	1	0	2	7
Georgia State		12	2-2	0-0	1-2	2-1-3	3	0	0	0	2	5
at USC		10	2-2	0-0	0-0	2-3-5	1	1	0	0	0	4
at Washington		12	3-3	0-0	0-0	2-2-4	1	2	1	1	0	6
Florida		13	1-2	0-0	0-1	1-2-3	2	2	1	0	1	2
at Georgia		8	0-2	0-0	0-0	0-2-2	1	1	0	0	1	0
Arkansas		10	1-1	0-0	0-0	1-0-1	2	0	0	0	0	2
at Ole Miss		10	2-3	0-0	0-0	1-3-4	0	0	1	0	0	4
Miss. State		15	2-3	0-0	0-0	2-0-2	2	1	0	0	0	4
at LSU		17	2-3	0-1	0-2	3-4-7	3	2	0	0	2	4
at S. Carolina		9	1-1	0-0	0-0	0-0-0	2	2	0	1	2	2
Texas A&M		6	0-0	0-0	0-0	0-0-0	2	0	3	0	2	0
at West Va.		12	1-1	0-0	0-0	0-3-3	3	2	0	0	0	2
Georgia		18	4-5	0-0	0-4	1-4-5	4	3	1	0	1	8
at Tennessee		DNP										
at Texas A&M		9	1-1	0-0	0-1	3-0-3	4	1	0	0	0	2
Alabama		11	1-1	0-0	0-0	3-0-3	0	2	2	0	0	2
Missouri		16	4-8	0-0	0-0	5-5-10	0	1	1	0	3	8
at Vanderbilt		11	1-2	0-0	0-0	1-1-2	2	0	0	1	0	2
Ole Miss												
at Kentucky												
at Alabama												
Tennessee												

				Field G	oals	3-Poir	nt	F-Thr	ows		Rebo	unds							Sco	ring
SEASON	TEAM	GP-GS	MIN/AVG	FG-FGA	FG%	3FG-3FGA	3FG%	FT-FTA	FT%	OFF	DEF	тот	AVG	PF-FO	Α	то	BLK	STL	PTS	AVG
2020-21	AUB	27-0	409/15.1	43-61	.705	1-1	1.000	16-28	.571	49	49	98	3.6	57-1	13	41	17	12	103	3.8
2021-22	AUB	34-0	394/11.6	49-71	.690	0-1	.000	4-10	.400	53	49	102	3.0	60-0	18	9	42	18	102	3.0
2022-23	AUB	26-1	360/13.9	49-65	.754	0-1	.000	6-20	.300	48	58	106	4.1	51-0	32	18	39	9	104	4.0
тот	AL	87-1	1163/13.4	141-197	.716	1-3	.333	26-58	.448	150	156	306	3.5	168-1	63	68	98	39	309	3.6

## 2022 23 OVERALL STATISTICS

Game Records					Score by Periods				
Record	Overall	Home	Away	Neutral	Team	1st	2nd	ОТ	тот
ALL GAMES	18-9	12-2	4-6	2-1		886	1072	0	1958
CONFERENCE	8-6	5-2	3-4	0-0	Auburn			0	
NON-CONFERENCE	10-3	7-0	1-2	2-1	Opponents	799	951	0	1750

### **Team Box Score**

	<b>N</b>				Tota		3-Poi	nt	F-Thre	w		Reb	ounds									
NO.	Player	GP-GS	MIN	AVG	FG-FGA	FG%	3FG-3FGA	3FG%	FT-FTA	FT%	OFF	DEF	тот	AVG	PF	DQ	Α	то	BLK	STL	PTS	AVG
4	BROOME, Johni	26-26	675:35	26.0	154-294	.524	4-19	.211	51-84	.607	79	152	231	8.9	78	3	34	49	61	25	363	14.0
1	GREEN JR., Wendell	27-27	743:10	27.5	104-288	.361	35-123	.285	124-153	.810	11	86	97	3.6	50	1	117	76	1	47	367	13.6
2	WILLIAMS, Jaylin	26-26	720:27	27.7	105-221	.475	30-82	.366	44-59	.746	38	96	134	5.2	62	1	60	29	23	28	284	10.9
22	FLANIGAN, Allen	27-12	701:47	26.0	88-198	.444	28-85	.329	52-66	.788	24	106	130	4.8	52	1	35	50	7	23	256	9.5
0	JOHNSON, K.D.	26-0	555:00	21.3	68-187	.364	25-88	.284	58-81	.716	13	39	52	2.0	62	0	34	35	1	30	219	8.4
5	MOORE, Chris	24-16	368:50	15.4	36-70	.514	9-22	.409	22-29	.759	26	26	52	2.2	41	0	15	19	8	13	103	4.3
44	CARDWELL, Dylan	26-1	360:21	13.9	49-65	.754	0-1	.000	6-20	.300	48	58	106	4.1	51	0	32	18	39	9	104	4.0
12	JASPER, Zep	27-27	492:54	18.3	30-90	.333	18-60	.300	7-11	.636	9	18	27	1.0	40	1	12	7	1	13	85	3.1
24	BERMAN, Lior	18-0	159:24	8.9	17-35	.486	10-23	.435	3-5	.600	9	8	17	0.9	21	0	3	5	0	5	47	2.6
10	WESTRY, Chance	11-0	104:53	9.5	12-38	.316	0-14	.000	3-7	.429	4	4	8	0.7	17	0	11	9	2	8	27	2.5
21	TRAORE, Yohan	22-0	228:38	10.4	20-49	.408	5-26	.192	8-23	.348	14	19	33	1.5	13	0	4	11	2	0	53	2.4
3	DONALDSON, Tre	25-0	267:07	10.7	17-54	.315	6-22	.273	9-16	.563	3	35	38	1.5	27	1	34	15	0	20	49	2.0
23	AKINGBOLA, Babatunde	4-0	14:56	3.7	0-5	.000	0-1	.000	1-2	.500	2	0	2	0.5	1	0	0	0	1	1	1	0.3
55	HARPER, Jalen	2-0	00:55	0.5	0-0	.000	0-0	.000	0-0	.000	0	0	0	0.0	0	0	0	0	0	0	0	0.0
20	SOBERA, Carter	3-0	01:45	0.6	0-0	.000	0-0	.000	0-0	.000	0	0	0	0.0	0	0	0	0	0	0	0	0.0
25	LEOPARD, Chandler	5-0	04:20	0.9	0-2	.000	0-1	.000	0-0	.000	1	0	1	0.2	0	0	0	0	0	0	0	0.0
Теа	am										51	42	93					17				
Tot	tal	27	5400		700-1596	.439	170-567	.300	388-556	.698	332	689	1021	37.8	515	8	391	340	146	222	1958	72.5
Op	ponents	27	5420		597-1523	.392	145-528	.275	411-586	.701	305	628	933	34.6	471	9	286	359	92	190	1750	64.8

### **Team Statistics**

### Team Results

	AUB	OPP	Date
Scoring	1958	1750	11/07/2022
Points per game	72.5	64.8	11/11/2022
Scoring margin	+7.7	-	11/15/2022
Field goals-att	700-1596	597-1523	11/18/2022
Field goal pct	.439	.392	11/22/2022
3 point fg-att	170-567	145-528	11/23/2022
3-point FG pct	.300	.275	11/27/2022
3-pt FG made per game	6.3	5.4	12/02/2022
Free throws-att	388-556	411-586	12/10/2022
Free throw pct	.698	.701	12/14/2022
F-Throws made per game	14.4	15.2	12/18/2022
Rebounds	1021	933	12/21/2022
Rebounds per game	37.8	34.6	12/28/2022
Rebounding margin	+3.3	-	01/04/2023
Assists	391	286	01/07/2023
Assists per game	14.5	10.6	01/10/2023
Turnovers	340	359	01/14/2023
Turnovers per game	12.6	13.3	01/18/2023
Turnover margin	+0.7	-	01/21/2023
Assist/turnover ratio	1.2	0.8	01/25/2023
Steals	222	190	01/28/2023
Steals per game	8.2	7.0	02/01/2023
Blocks	146	92	02/04/2023
Blocks per game	5.4	3.4	02/07/2023
Winning streak	0	5.4	02/11/2023
Home win streak	1	-	02/14/2023
Attendance	127694	112311	02/18/2023
Home games-Avg/Game	14-9121	10-112311	
5 5.	14-9121	3-3301	
Neutral site-Avg/Game	-	3-3301	

1 Results				
e	Opponent		Score	Att.
07/2022	George Mason	W	70-52	9121
11/2022	South Fla.	w	67-59	9121
15/2022	Winthrop	w	89-65	9121
18/2022	Texas Southern	w	72-56	9121
22/2022	vs Bradley	w	85-64	951
23/2022	vs Northwestern	w	43-42	1156
27/2022	Saint Louis	w	65-60	9121
02/2022	Colgate	w	93-66	9121
10/2022	vs Memphis	L	73-82	7795
14/2022	Georgia St.	W	72-64	9121
18/2022	at Southern California	L	71-74	4517
21/2022	at Washington	W	84-61	8502
28/2022	Florida	w	61-58	9121
04/2023	at Georgia	L	64-76	10232
07/2023	Arkansas	w	72-59	9121
10/2023	at Ole Miss	w	82-73	5973
14/2023	Mississippi St.	w	69-63	9121
18/2023	at LSU	w	67-49	9967
21/2023	at South Carolina	w	81-66	13048
25/2023	Texas A&M	L	63-79	9121
28/2023	at West Virginia	L	77-80	14116
01/2023	Georgia	W	94-73	9121
04/2023	at Tennessee	L	43-46	21678
07/2023	at Texas A&M	L	78-83	10248
11/2023	Alabama	L	69-77	9121
14/2023	Missouri	w	89-56	9121
18/2023	at Vanderbilt	L	65-67	14030

## 2022 23 CONFERENCE STATISTICS

Game Records					Score by Periods				
Record	Overall	Home	Away	Neutral	Team	1st	2nd	ОТ	тот
ALL GAMES	8-6	5-2	3-4	0-0		460	-	0	-
CONFERENCE	8-6	5-2	3-4	0-0	Auburn		537	0	997
NON-CONFERENCE	0-0	0-0	0-0	0-0	Opponents	403	522	0	925

#### **Team Box Score**

	II BOX SCOLE																					
No	Player				Tota	I	3-Poir	nt	F-Thre	ow		Rebo	ounds	6								
NO.	riayei	GP-GS	MIN	AVG	FG-FGA	FG%	3FG-3FGA	3FG%	FT-FTA	FT%	OFF	DEF	тот	AVG	PF	DQ	Α	то	BLK	STL	PTS	AVG
4	BROOME, Johni	14-14	386:58	27.6	90-168	.536	3-13	.231	31-46	.674	46	88	134	9.6	43	1	18	27	29	12	214	15.3
1	GREEN JR., Wendell	14-14	418:05	29.9	58-165	.352	21-71	.296	70-87	.805	9	42	51	3.6	24	0	68	34	0	33	207	14.8
2	WILLIAMS, Jaylin	14-14	406:15	29.0	58-128	.453	16-48	.333	24-29	.828	20	47	67	4.8	37	1	38	16	11	12	156	11.1
22	FLANIGAN, Allen	14-10	391:13	27.9	54-117	.462	15-44	.341	28-33	.848	12	60	72	5.1	27	1	16	21	1	15	151	10.8
0	JOHNSON, K.D.	14-0	294:44	21.1	32-91	.352	11-39	.282	25-39	.641	8	21	29	2.1	31	0	16	12	0	14	100	7.1
24	BERMAN, Lior	12-0	118:59	9.9	14-28	.500	7-18	.389	3-5	.600	9	7	16	1.3	17	0	2	5	0	3	38	3.2
44	CARDWELL, Dylan	13-0	157:07	12.1	20-32	.625	0-1	.000	0-8	.000	21	21	42	3.2	24	0	15	9	12	2	40	3.1
12	JASPER, Zep	14-14	256:17	18.3	14-43	.326	10-32	.313	5-7	.714	5	11	16	1.1	25	1	8	4	1	6	43	3.1
5	MOORE, Chris	11-4	151:12	13.7	10-24	.417	1-9	.111	3-5	.600	8	11	19	1.7	16	0	9	9	3	5	24	2.2
21	TRAORE, Yohan	10-0	69:04	6.9	5-15	.333	2-10	.200	0-2	.000	2	5	7	0.7	6	0	0	4	1	0	12	1.2
3	DONALDSON, Tre	14-0	145:32	10.4	3-23	.130	2-10	.200	4-6	.667	0	16	16	1.1	12	0	16	6	0	8	12	0.9
20	SOBERA, Carter	1-0	00:50	0.8	0-0	.000	0-0	.000	0-0	.000	0	0	0	0.0	0	0	0	0	0	0	0	0.0
25	LEOPARD, Chandler	2-0	02:51	1.4	0-2	.000	0-1	.000	0-0	.000	1	0	1	0.5	0	0	0	0	0	0	0	0.0
10	WESTRY, Chance	1-0	00:55	0.9	0-0	.000	0-0	.000	0-0	.000	0	0	0	0.0	1	0	0	0	0	0	0	0.0
Теа	m										28	24	52					11				
Tot	al	14	2800		358-836	.428	88-296	.297	193-267	.723	169	353	522	37.3	263	4	206	158	58	110	997	71.2
Ор	ponents	14	2820		300-768	.391	78-294	.265	247-337	.733	154	344	498	35.6	237	2	151	172	56	90	925	66.1

### **Team Statistics**

**Team Results** 

			realli Results				
	AUB	OPP	Date	Opponent		Score	Att.
Scoring	997	925	12/28/2022	Florida	W	61-58	9121
Points per game	71.2	66.1	01/04/2023	at Georgia	L	64-76	10232
Scoring margin	+5.1	-	01/07/2023	Arkansas	W	72-59	9121
Field goals-att	358-836	300-768	01/10/2023	at Ole Miss	W	82-73	5973
Field goal pct	.428	.391	01/14/2023	Mississippi St.	w	69-63	9121
3 point fg-att	88-296	78-294	01/18/2023	at LSU	W	67-49	9967
3-point FG pct	.297	.265	01/21/2023	at South Carolina	W	81-66	13048
3-pt FG made per game	6.3	5.6	01/25/2023	Texas A&M	L	63-79	9121
Free throws-att	193-267	247-337	02/01/2023	Georgia	W	94-73	9121
Free throw pct	.723	.733	02/04/2023	at Tennessee	L	43-46	21678
F-Throws made per game	13.8	17.6	02/07/2023	at Texas A&M	L	78-83	10248
Rebounds	522	498	02/11/2023	Alabama	L	69-77	9121
Rebounds per game	37.3	35.6	02/14/2023	Missouri	W	89-56	9121
Rebounding margin	+1.7	-	02/18/2023	at Vanderbilt	L	65-67	14030
Assists	206	151					
Assists per game	14.7	10.8					
Turnovers	158	172					
Turnovers per game	11.3	12.3					
Turnover margin	+1.0	-					
Assist/turnover ratio	1.3	0.9					
Steals	110	90					
Steals per game	7.9	6.4					
Blocks	58	56					
Blocks per game	4.1	4.0					
Winning streak	0	-					
Home win streak	1	-					
Attendance	63847	85176					
Home games-Avg/Game	7-9121	7-12168					
Neutral site-Avg/Game	_	0-0					

## TEAM AND OPPONENT SUPERLATIVES

## AUBURN GAME HIGHS

POINTS	94		Georgia (02/01/2023)
	93		Colgate (12/02/2022)
	89		Missouri (02/14/2023)
	89		Winthrop (11/15/2022)
	85		vs Bradley (N) (11/22/2022)
FIELD GOALS MADE	37		Colgate (12/02/2022)
	36		Georgia (02/01/2023)
FIELD GOAL ATTEMPTS	73		Winthrop (11/15/2022)
	71		George Mason (11/07/2022)
FIELD GOAL PERCENTAGE	.564	(31-55)	vs Bradley (N) (11/22/2022)
	.563	(36-64)	Georgia (02/01/2023)
3 PT FG MADE	11		Mississippi St. (01/14/2023)
	10		Colgate (12/02/2022)
3 PT FG ATTEMPTS	28		at Georgia (01/04/2023)
	27		at Tennessee (02/04/2023)
	27		Texas Southern (11/18/2022)
3 PT FG PERCENTAGE	.500	(9-18)	Missouri (02/14/2023)
	.471	(8-17)	at Washington (12/21/2022)
	.471	(8-17)	vs Bradley (N) (11/22/2022)
FREE THROWS MADE	22		Alabama (02/11/2023)
	20		South Fla. (11/11/2022)
FREE THROW ATTEMPTS	32		South Fla. (11/11/2022)
	30		Georgia St. (12/14/2022)
FREE THROW PERCENTAGE	.846	(22-26)	Alabama (02/11/2023)
	.818	(18-22)	at Ole Miss (01/10/2023)
REBOUNDS	53		Winthrop (11/15/2022)
	48		Missouri (02/14/2023)
	48		George Mason (11/07/2022)
ASSISTS	22		Georgia (02/01/2023)
	22		at Washington (12/21/2022)
STEALS	14		Texas Southern (11/18/2022)
	14		George Mason (11/07/2022)
BLOCKED SHOTS	11		Georgia St. (12/14/2022)
	11		Saint Louis (11/27/2022)
	11		Winthrop (11/15/2022)
TURNOVERS	23		at Southern California (12/18/2022)
	20		Mississippi St. (01/14/2023)
	20		Texas Southern (11/18/2022)
	20		South Fla. (11/11/2022)
FOULS	27		at Texas A&M (02/07/2023)
	25		at Southern California (12/18/2022)

	OPPONENT (	GAME	HIGHS
POINTS	83		at Texas A&M (02/07/2023)
	82		vs Memphis (N) (12/10/2022)
	80		at West Virginia (01/28/2023)
	79		Texas A&M (01/25/2023)
	77		Alabama (02/11/2023)
FIELD GOALS MADE	30		vs Memphis (N) (12/10/2022)
	29		Alabama (02/11/2023)
FIELD GOAL ATTEMPTS	65		Saint Louis (11/27/2022)
	63		at Tennessee (02/04/2023)
FIELD GOAL PERCENTAGE	.592	(29-49)	Alabama (02/11/2023)
	.500	(30-60)	vs Memphis (N) (12/10/2022)
3 PT FG MADE	14	(30 00)	Georgia (02/01/2023)
	9		at West Virginia (01/28/2023)
	9		at Ole Miss (01/10/2023)
PT FG ATTEMPTS	34		Georgia (02/01/2023)
FTTG ATTEMPTS	28		at South Carolina (01/21/2023)
3 PT FG PERCENTAGE	.450	(9-20)	at West Virginia (01/28/2023)
S PT FG PERCENTAGE			
	.444	(8-18)	Colgate (12/02/2022)
REE THROWS MADE	31		at Texas A&M (02/07/2023)
			at Georgia (01/04/2023)
	22		at Southern California (12/18/2022)
REE THROW ATTEMPTS	39		at Texas A&M (02/07/2023)
	32		Arkansas (01/07/2023)
	32		at Georgia (01/04/2023)
REE THROW PERCENTAGE	.895	(17-19)	
	.889	(16-18)	at Ole Miss (01/10/2023)
REBOUNDS	47		at Tennessee (02/04/2023)
	45		Arkansas (01/07/2023)
ASSISTS	16		at West Virginia (01/28/2023)
	14		at Vanderbilt (02/18/2023)
	14		Alabama (02/11/2023)
	14		Georgia (02/01/2023)
	14		at Ole Miss (01/10/2023)
	14		vs Memphis (N) (12/10/2022)
	14		vs Bradley (N) (11/22/2022)
STEALS	14		Texas Southern (11/18/2022)
	13		at Southern California (12/18/2022)
BLOCKED SHOTS	8		at Ole Miss (01/10/2023)
	8		vs Northwestern (N) (11/23/2022)
TURNOVERS	20		Texas Southern (11/18/2022)
	19		vs Memphis (N) (12/10/2022)
	19		George Mason (11/07/2022)
OULS	25		Georgia St. (12/14/2022)
	23		at South Carolina (01/21/2023)
	23		vs Memphis (N) (12/10/2022)
	23		South Fla. (11/11/2022)
	23		George Mason (11/07/2022)

AU	BURN G	AME	LOWS
POINTS	43		at Tennessee (02/04/2023)
	43		vs Northwestern (N) (11/23/2022)
	61		Florida (12/28/2022)
	63		Texas A&M (01/25/2023)
	64		at Georgia (01/04/2023)
FIELD GOALS MADE	13		at Tennessee (02/04/2023)
	13		vs Northwestern (N) (11/23/2022)
FIELD GOAL ATTEMPTS	47		at Southern California (12/18/2022)
	49		Texas A&M (01/25/2023)
	49	(40.65)	Georgia St. (12/14/2022)
FIELD GOAL PERCENTAGE	.236	(13-55)	at Tennessee (02/04/2023)
3 PT FG MADE	.260	(13-50)	
3 PT FG MADE	3		at Tennessee (02/04/2023)
	3		Texas A&M (01/25/2023) at South Carolina (01/21/2023)
	3		Florida (12/28/2022)
	3		Georgia St. (12/14/2022)
	3		Saint Louis (11/27/2022)
3 PT FG ATTEMPTS	12		Georgia St. (12/14/2022)
STITURILIPITS	14		at Ole Miss (01/10/2023)
	14		Florida (12/28/2022)
3 PT EG PERCENTAGE	.111	(3-27)	at Tennessee (02/04/2023)
	.160	(4-25)	George Mason (11/07/2022)
FREE THROWS MADE	5	(	at Vanderbilt (02/18/2023)
	7		at LSU (01/18/2023)
FREE THROW ATTEMPTS	10		at Vanderbilt (02/18/2023)
	11		at LSU (01/18/2023)
FREE THROW PERCENTAGE	.500	(5-10)	at Vanderbilt (02/18/2023)
	.563	(9-16)	Colgate (12/02/2022)
REBOUNDS	26		Georgia St. (12/14/2022)
	28		Texas A&M (01/25/2023)
ASSISTS	5		at Tennessee (02/04/2023)
	7		vs Northwestern (N) (11/23/2022)
STEALS	3		Texas A&M (01/25/2023)
	4		vs Northwestern (N) (11/23/2022)
BLOCKED SHOTS	1		Mississippi St. (01/14/2023)
	1		at Ole Miss (01/10/2023)
TURNOVERS	5		Georgia (02/01/2023)
	8		Arkansas (01/07/2023)
	8		Colgate (12/02/2022)
	8		Winthrop (11/15/2022)
FOULS	16		Georgia (02/01/2023)
	16		at South Carolina (01/21/2023)
	16		at LSU (01/18/2023)
	16		Florida (12/28/2022)
	16		George Mason (11/07/2022)

## **OPPONENT GAME LOWS**

POINTS	42		vs Northwestern (N) (11/23/2022)
	46		at Tennessee (02/04/2023)
	49		at LSU (01/18/2023)
	52		George Mason (11/07/2022)
	56		Missouri (02/14/2023)
	56		Texas Southern (11/18/2022)
FIELD GOALS MADE	14		vs Northwestern (N) (11/23/2022)
	17		at Tennessee (02/04/2023)
	17		at LSU (01/18/2023)
FIELD GOAL ATTEMPTS	47		Florida (12/28/2022)
	49		Alabama (02/11/2023)
FIELD GOAL PERCENTAGE	.250	(14-56)	
	.270	(17-63)	
3 PT FG MADE	0		Mississippi St. (01/14/2023)
	1		Texas Southern (11/18/2022)
3 PT FG ATTEMPTS	11		vs Memphis (N) (12/10/2022)
	11		Texas Southern (11/18/2022)
3 PT FG PERCENTAGE	.000	(0-18)	Mississippi St. (01/14/2023)
	.083	(2-24)	vs Northwestern (N) (11/23/2022)
FREE THROWS MADE	3		George Mason (11/07/2022)
	4		Saint Louis (11/27/2022)
FREE THROW ATTEMPTS	8		George Mason (11/07/2022)
	13		vs Bradley (N) (11/22/2022)
FREE THROW PERCENTAGE	.286	(4-14)	Saint Louis (11/27/2022)
	.375	(3-8)	George Mason (11/07/2022)
REBOUNDS	19		at Southern California (12/18/2022)
	24		at Washington (12/21/2022)
ASSISTS	4		vs Northwestern (N) (11/23/2022)
	7		at LSU (01/18/2023)
	7		Mississippi St. (01/14/2023)
	7		at Washington (12/21/2022)
	7		South Fla. (11/11/2022)
STEALS	3		George Mason (11/07/2022)
	4		Georgia (02/01/2023)
	4		Arkansas (01/07/2023)
	4		Georgia St. (12/14/2022)
BLOCKED SHOTS	0		Georgia (02/01/2023)
	1		Texas A&M (01/25/2023)
	1		at Southern California (12/18/2022)
	1		vs Bradley (N) (11/22/2022)
	1		South Fla. (11/11/2022)
TURNOVERS	8		vs Northwestern (N) (11/23/2022)
	9		at Tennessee (02/04/2023)
	9		Texas A&M (01/25/2023)
FOULS	11		at Vanderbilt (02/18/2023)
	13		at West Virginia (01/28/2023)
	13		at LSU (01/18/2023)
	13		at Washington (12/21/2022)
			Winthrop (11/15/2022)

## INDIVIDUAL AND OPPONENT SUPERLATIVES

AUBUKN	NU	IDU	AL HIGHS
POINTS	27		Johni Broome at South Carolina (01/21/2023)
	24		Wendell Green Ir. vs Alabama (02/11/2023)
	23		Wendell Green Ir. at Ole Miss (01/10/2023)
	22		Allen Flanigan vs Georgia (02/01/2023)
	22		Johni Broome at Georgia (01/04/2023)
	22		Wendell Green Ir. vs Saint Louis (11/27/2022)
FIELD GOALS MADE	12		Johni Broome at South Carolina (01/21/2023)
	9		Johni Broome at Georgia (01/04/2023)
	9		Johni Broome at Washington (12/21/2022)
	9		Johni Broome vs Winthrop (11/15/2022)
FIELD GOAL ATTEMPTS	19		Wendell Green Ir. vs Alabama (02/11/2023)
	18		Wendell Green Ir. at Texas A&M (02/07/2023)
FIELD GOAL PERCENTAGE (min 5 made)	.875	(7-8)	Iohni Broome at Southern California (12/18/2022)
FIELD GOAL PERCENTAGE (mm 5 made)	.857	(7-8)	Allen Flanigan vs Missouri (02/14/2023)
3 PT FG MADE	.037	(0-7)	Jaylin Williams vs Mississippi St. (01/14/2023)
S FI FO MADE	4		K.D. Johnson vs Missouri (02/14/2023)
	4		Wendell Green Jr. vs Alabama (02/11/2023)
	4		K.D. Johnson vs Colgate (12/02/2022)
	4		K.D. Johnson VS Colgate (12/02/2022) Wendell Green Jr. vs Winthrop (11/15/2022)
3 PT FG ATTEMPTS	4		
3 PT FG ATTEMPTS	9		Wendell Green Jr. vs Alabama (02/11/2023)
	9		Wendell Green Jr. at Tennessee (02/04/2023)
		(0.0)	K.D. Johnson vs George Mason (11/07/2022)
3 PT FG PERCENTAGE (min 2 made)	1.000	(2-2)	Lior Berman vs Missouri (02/14/2023)
	1.000	(2-2)	Chris Moore at Washington (12/21/2022)
	1.000	(2-2)	Chris Moore vs Memphis (N) (12/10/2022)
FREE THROWS MADE	11		Wendell Green Jr. at Ole Miss (01/10/2023)
	11		Wendell Green Jr. vs Georgia St. (12/14/2022)
FREE THROW ATTEMPTS	15		Wendell Green Jr. vs Georgia St. (12/14/2022)
	11		Wendell Green Jr. at Ole Miss (01/10/2023)
	11		Wendell Green Jr. vs South Fla. (11/11/2022)
FREE THROW PERCENTAGE (min 3 made)	1.000	(11-11)	Wendell Green Jr. at Ole Miss (01/10/2023)
	1.000	(7-7)	Wendell Green Jr. vs Mississippi St. (01/14/2023)
	1.000	(7-7)	K.D. Johnson vs Northwestern (N) (11/23/2022)
	1.000	(6-6)	K.D. Johnson vs Alabama (02/11/2023)
	1.000	(5-5)	Wendell Green Jr. vs Missouri (02/14/2023)
	1.000	(4-4)	Wendell Green Jr. at West Virginia (01/28/2023)
	1.000	(4-4)	Zep Jasper at South Carolina (01/21/2023)
	1.000	(4-4)	Jaylin Williams vs Arkansas (01/07/2023)
	1.000	(4-4)	Chris Moore vs Memphis (N) (12/10/2022)
	1.000	(4-4)	Allen Flanigan vs Bradley (N) (11/22/2022)
	1.000	(3-3)	Allen Flanigan vs Missouri (02/14/2023)
	1.000	(3-3)	Jaylin Williams vs Missouri (02/14/2023)
	1.000	(3-3)	Allen Flanigan at Texas A&M (02/07/2023)
	1.000	(3-3)	Johni Broome vs Georgia (02/01/2023)
	1.000	(3-3)	Johni Broome at South Carolina (01/21/2023)
	1.000	(3-3)	Wendell Green Jr. at LSU (01/18/2023)
	1.000	(3-3)	Wendell Green Jr. at Georgia (01/04/2023)
	1.000	(3-3)	Chris Moore vs Texas Southern (11/18/2022)
REBOUNDS	18		Johni Broome vs Georgia (02/01/2023)
	13		Johni Broome vs Winthrop (11/15/2022)
ASSISTS	12		Wendell Green Jr. at South Carolina (01/21/2023)
	9		Wendell Green Jr. vs Missouri (02/14/2023)

## **OPPONENT INDIVIDUAL HIGHS**

POINTS	31		Erik Stevenson at West Virginia (01/28/2023)
	30		Tyrece Radford vs Texas A&M (01/25/2023)
	30		Gregory "GG" Jackson II at South Carolina (01/21/2023)
	28		Boogie Ellis at Southern California (12/18/2022)
	27		Kendric Davis vs Memphis (N) (12/10/2022)
FIELD GOALS MADE	10		Erik Stevenson at West Virginia (01/28/2023)
	10		Gregory "GG" Jackson II at South Carolina (01/21/2023)
FIELD GOAL ATTEMPTS	21		Gregory "GG" Jackson II at South Carolina (01/21/2023)
	19		Kendric Davis vs Memphis (N) (12/10/2022)
FIELD GOAL PERCENTAGE (min 5 made)	.833	(5-6)	Jaden Bradley vs Alabama (02/11/2023)
	.714	(5-7)	Mark Sears vs Alabama (02/11/2023)
	.714	(5-7)	Rylan Griffen vs Alabama (02/11/2023)
	.714	(5-7)	Jimmy Bell Jr. at West Virginia (01/28/2023)
	.714	(5-7)	Keegan Records vs Colgate (12/02/2022)
3 PT FG MADE	7		Erik Stevenson at West Virginia (01/28/2023)
	6		Mardrez McBride vs Georgia (02/01/2023)
3 PT FG ATTEMPTS	10		Wade Taylor IV at Texas A&M (02/07/2023)
	10		Erik Stevenson at West Virginia (01/28/2023)
3 PT FG PERCENTAGE (min 2 made)	1.000	(2-2)	Kalik Brooks vs Georgia St. (12/14/2022)
	.750	(6-8)	Mardrez McBride vs Georgia (02/01/2023)
	.750	(3-4)	Tye Fagan at Ole Miss (01/10/2023)
	.750	(3-4)	Oliver Lynch-Daniels vs Colgate (12/02/2022)
FREE THROWS MADE	17		Liam Robbins at Vanderbilt (02/18/2023)
	13		Anthony Black vs Arkansas (01/07/2023)
FREE THROW ATTEMPTS	20		Liam Robbins at Vanderbilt (02/18/2023)
	16		Anthony Black vs Arkansas (01/07/2023)
FREE THROW PERCENTAGE (min 3 made)	1.000	(8-8)	DeAndre Gholston vs Missouri (02/14/2023)
	1.000	(8-8)	Matthew Murrell at Ole Miss (01/10/2023)
	1.000	(7-7)	Kendric Davis vs Memphis (N) (12/10/2022)
	1.000	(6-6)	Meechie Johnson at South Carolina (01/21/2023)
	1.000	(6-6)	Kobe Johnson at Southern California (12/18/2022)
	1.000	(5-5)	Jimmy Bell Jr. at West Virginia (01/28/2023)
	1.000	(4-4)	Solomon Washington at Texas A&M (02/07/2023)
	1.000	(4-4)	Josiah-Jordan James at Tennessee (02/04/2023)
	1.000	(4-4)	Joe Toussaint at West Virginia (01/28/2023)
	1.000	(4-4)	Colin Castleton vs Florida (12/28/2022)
	1.000	(4-4)	Kyle Lofton vs Florida (12/28/2022)
	1.000	(4-4)	Cole Bajema at Washington (12/21/2022)
	1.000	(4-4)	Ty Berry vs Northwestern (N) (11/23/2022)
	1.000	(4-4)	Brooks Barnhizer vs Northwestern (N) (11/23/2022)
	1.000	(4-4)	Malevy Leons vs Bradley (N) (11/22/2022)
	1.000	(4-4)	Davon Barnes vs Texas Southern (11/18/2022)
	1.000	(4-4)	Sin'Cere McMahon vs Winthrop (11/15/2022)
	1.000	(3-3)	Dexter Dennis at Texas A&M (02/07/2023)
	1.000	(3-3) (3-3)	Zakai Zeigler at Tennessee (02/04/2023) Andersson Garcia vs Texas A&M (01/25/2023)
REBOUNDS	1.000	(2-2)	Josiah-Jordan James at Tennessee (02/04/2023)
REBOORDS	14		Kelton Talford vs Winthrop (11/15/2022)
ASSISTS	14		Yuri Collins vs Saint Louis (11/15/2022)
A3331313	9		Wade Taylor IV at Texas A&M (02/07/2023)
STEALS	6		Kobe Johnson at Southern California (12/18/2022)
SICALS	4		Braelen Bridges at Georgia (01/04/2023)
	4		PJ Henry vs Texas Southern (11/18/2022)
	4		Keyshawn Bryant vs South Fla. (11/11/2022)
	4		

## 2022 23 BOX SCORES

## GAME ONE | NO. 15 AUBURN 70, GEORGE MASON 52

-	re Mason - 52		Ber	ord: 0-1		^	Ge	org	asketb e Ma: 22 Nev 's Bask	son rille Ar	at a	Aubur Aubur	urn	n			Offi	icials: D	oug S	hows, Wil	Game Du Attend	me: 7:00 F iration: 2: lance: 9,1: haun Seal
				FG	3P	FT	Re	bou	nds	Fo	uls					Blo	cks			Shooti	ng By Pe	riod
NO.	Name		Min	M-A	M-A	M-A	OR	DR	тот	PF	FD	TP	AS	то	ST	BS	BA	+/-	1 <sup>st</sup>	FG%	10-27	37.0%
13	Josh Oduro	F	22:24	3-7	1-1	1-3	1	3	4	4	4	8	1	3	0	0	3	-21		3PT%	3-10	30.0%
0	DeVon Cooper	G	22:28	2-9	2-6	0-0	1	2	3	1	3	6	0	2	0	0	2	-20		FT%	1-2	50%
2	Victor Bailey Jr.	G	37:16	4-17	1-5	0-0	0	5	5	2	2	9	1	4	1	0	1	-18	2 <sup>nd</sup>	FG%	11-29	37.9%
3	Davonte Gaines	G	23:28	1-4	1-4	0-0	0	4	4	4	1	3	0	3	0	1	0	-8		3PT%	4-10	40.0%
15	Saquan Singleton	G	16:06	2-3	0-0	1-2	0	2	2	2	2	5	2	3	0	0	0	-9		FT%	2-6	33.3%
1	Ronald Polite III		29:52	4-9	2-4	0-0	1	3	4	3	2	10	4	2	1	0	3	-10	GN	IFG%	21-56	37.5%
20	Ginika Ojiako		18:10	2-4	0-0	1-2	2	1	3	2	1	5	0	0	0	2	1	-6		3PT%	7-20	35.09
5	Devin Dinkins		04:43	0-0	0-0	0-1	0	1	1	1	1	0	1	1	0	0	0	-5		FT%	3-8	37.5%
4	Justyn Fernandez		03:12	0-0	0-0	0-0	0	0	0	1	0	0	0	0	0	0	0	-1		Dead	Ball Rebo	ounds: 3,
35	Malik Henry		13:57	2-2	0-0	0-0	1	1	2	2	0	4	0	0	1	1	0	7				
23	Elvis Nnaji		08:10	1-1	0-0	0-0	1	2	3	1	0	2	0	1	0	0	0	1				
12	Peter Oduro		00:14	0-0	0-0	0-0	0	0	0	0	0	0	0	0	0	0	0	0				
Tear	n						3	3	6			0		0								
Гota	ls			21-56	7-20	3-8	10	27	37	23	16	52	9	19	3	4	10	-18				
	rn - 70			ord: 1-0									Т	echr	nical	Fou	ls::N	IONE				

				FG	3P	FT	Re	bou	nds	Fo	uls	тп		то	ет	Blo	cks	+/-		Shootin	ng By Pe	riod
NO.	Name		Min	M-A	M-A	M-A	OR	DR	тот	PF	FD	110	~S	10	31	BS	BA	+/-	1 <sup>st</sup>	FG%	13-41	31.7%
2	Jaylin Williams	F	22:51	2-5	0-2	3-4	2	4	6	1	3	7	1	1	3	0	0	18		3PT%	2-17	11.8%
4	Johni Broome	F	24:35	5-11	0-1	2-4	4	2	6	2	3	12	1	1	2	4	1	6		FT%	3-9	33.3%
5	Chris Moore	F	17:58	3-5	1-1	1-1	2	1	3	1	1	8	0	0	2	0	0	10	2 <sup>nd</sup>	FG%	11-30	36.7%
1	Wendell Green Jr.	G	25:52	5-14	1-4	5-6	0	4	4	2	3	16	4	3	1	0	0	13		3PT%	2-8	25.0%
12	Zep Jasper	G	16:26	1-7	0-2	0-0	1	0	1	2	0	2	0	0	1	0	0	18		FT%	15-20	75%
0	K.D. Johnson		22:10	4-13	2-9	2-4	0	3	3	3	4	12	3	2	4	0	0	6	GN	IFG%	24-71	33.8%
22	Allen Flanigan		22:11	0-5	0-2	3-4	1	1	2	0	3	3	0	1	1	1	1	4		3PT%	4-25	16.0%
21	Yohan Traore		16:55	3-6	0-2	0-2	3	1	4	2	1	6	0	0	0	0	0	0		FT%	18-29	62.1%
44	Dylan Cardwell		14:30	1-1	0-0	0-0	5	4	9	2	3	2	2	1	0	5	0	10		Dead	Ball Rebo	unds: 8, 1
3	Tre Donaldson		12:46	0-4	0-2	1-2	0	3	3	1	1	1	1	0	0	0	2	4				
24	Lior Berman		02:09	0-0	0-0	0-0	0	0	0	0	0	0	0	0	0	0	0	-1				
23	Babatunde Akingbola		00:55	0-0	0-0	1-2	1	0	1	0	1	1	0	0	0	0	0	2				
20	Carter Sobera		00:14	0-0	0-0	0-0	0	0	0	0	0	0	0	0	0	0	0	0				
25	Chandler Leopard		00:14	0-0	0-0	0-0	0	0	0	0	0	0	0	0	0	0	0	0				
55	Jalen Harper		00:14	0-0	0-0	0-0	0	0	0	0	0	0	0	0	0	0	0	0				
Tear	n						3	3	6			0		0								
Tota	ls			24-71	4-25	18-29	22	26	48	16	23	70	12	9	14	10	4	18				
													Te	chn	ical	Foul	s::N	ONE				

	GMU	AUB	Points from	GMU	ALID				
Biggest lead	0 (1 <sup>st</sup> 20.00)	20 (2 <sup>nd</sup> 2:09)			21	Period			
Best Scoring Run		- ( )	Paint	9			1st	2nd	TOT
-	8(2"** 18:58)	7(15, 17:29)		28	32	GMU	24	28	52
Lead Changes		0	Second Chance		25	00	2.4	20	01
Times Tied		0	Fast Breaks	4	5	AUB	21	39	70
Time with Lead	00:00	38:50	Bench	21	25	700	5	3	70

## GAME THREE | NO. 13 AUBURN 89, WINTHROP 65

NC					c	W	I Bask /inth //15/22 Aub	rop	at A	Aub	urn	inal				Of	ficials	: Tony Green	Game D Atten	ime: 6:00 PM uration: 1:55 dance: 9,121 , Todd Austin
Winth	rop - 65	B	ecord: 2	-2																
			FG	3P	FT	Re	bour	nds	Fo	uls	-		-	ST	Blo	cks		Sho	oting By P	eriod
NO.	Name	Min	M-A	M-A	M-A	OR	DR	тот	PF	FD	TP	AS	то	SI	BS	ва	+/-	1 <sup>st</sup> FG%	9-29	31.0%
4	Kelton Talford	30:14	6-9	0-0	4-8	6	8	14	2	4	16	1	4	0	1	1	-22	3PT5	6 4-11	36.4%
12	Corv Hightower	18:11	0-5	0-3	0-1	2	1	3	1	1	0	1	1	0	0	0	-24	FT%	4-9	44.4%
33	Chase Claxton F	21:49	2-7	1-2	0-0	3	1	4	5	1	5	1	1	0	1	3	-22	2nd FG%	13-32	40.6%
0	Sin'Cere McMahon 0	22:42	1-6	1-5	4-4	0	1	1	0	3	7	3	1	0	0	0	-12	3PT	6 2-10	20.0%
21	Isaiah Wilson	17:58	0-3	0-0	2-4	0	1	1	1	3	2	1	3	1	0	1	-27	FT%	11-14	78.6%
1	Toneari Lane	25:17	6-13	3-7	3-4	2	2	4	2	1	18	0	0	1	0	0	2	GM FG%	22-61	36.1%
11	Kasen Harrison	24:46	5-11	1-1	0-0	1	0	1	2	1	11	0	0	1	0	4	-15	3PT		28.6%
23	Michael Moore	09:46	1-1	0-0	0-0	1	1	2	0	0	2	0	0	0	1	0	-2	FT%	15-23	65.2%
5	Howard Fleming Jr.	23:06	0-4	0-2	2-2	0	2	2	0	3	2	2	1	1	0	2	-6	De	ad Ball Reb	ounde: 3.1
2	Xavier McKelvy	06:11	1-2	0-1	0-0	0	0	0	0	0	2	0	0	1	0	0	8	00	au Dun Hee	001103.0,1
Tear						1	0	1	-	÷	0	-	0		÷					
Tota			22-61	6-21	15-23		17	33	13	17	65	9	11	5	3	11	-24			
1018	15		22-01	0-21	10-20	10	17	33	13	17	00									
												16	ecnn	ical	Fou	IS::IN	ONE			
Aubu	rn - 89	R	ecord: 3			-					-	-	_	_	1		_			
			FG	3P	FT		ebou		-	uls	TP	AS	то	ST		ocks	+/-		oting By P	
	Name	Min	M-A	M-A	M-A			TOT	PF	FD					BS	BA		1 <sup>st</sup> FG%		40.5%
2	Jaylin Williams F		2-7	0-1	0-0	2	1	3	2	0	4	3	1	0	2	0	22	3PT <sup>o</sup>		33.3%
4	Johni Broome F		9-17	0-0	0-0	8	5	13	2	0	18	0	0	2	5	2	24	FT%	5-8	62.5%
5	Chris Moore F		1-2	0-1	2-2	2	2	4	1	1	4	0	0	0	0	0	12	2 <sup>nd</sup> FG%		52.8%
1	Wendell Green Jr.		6-10	4-6	0-0	0	4	4	0	0	16	5	0	0	0	0	28	3PT <sup>o</sup>		45.5%
12	Zep Jasper C		3-6	2-4	0-0	1	0	1	3	0	8	0	1	0	0	0	6	FT%	7-12	58.3%
0	K.D. Johnson	19:14	2-6	1-3	1-1	1	3	4	2	1	6	3	1	0	0	0	17	GM FG%		46.6%
22	Allen Flanigan	19:49	1-3	1-2	3-4	2	3	5	2	2	6	1	1	0	0	0	14	3PT <sup>o</sup>		39.1%
10	Chance Westry	16:33	2-6	0-2	1-1	0	2	2	3	2	5	2	2	0	0	0	-4	FT%	12-20	60.0%
21	Yohan Traore								-											
		16:31	3-7	1-4	4-8	2	1	3	0	4	11	0	0	0	0	0	2	De	ad Ball Reb	ounds: 4, 0
44	Dylan Cardwell	16:10	3-3	0-0	0-2	4	2	6	2	2	6	0 2	0 0	2	4	0	0	Dea	ad Ball Reb	ounds: 4, 0
3	Dylan Cardwell Tre Donaldson	16:10 12:07	3-3 2-4	0-0 0-0	0-2	4 0	2	6 5	2	2	6 5	0 2 1	0 0 1	2	4	0	0 -1	Dea	ad Ball Reb	ounds: 4, 0
3 23	Dylan Cardwell Tre Donaldson Babatunde Akingbola	16:10	3-3	0-0	0-2	4 0 1	2 5 0	6 5 1	2	2	6 5 0	0 2	0 0 1	2	4	0	0	De	ad Ball Reb	ounds: 4, 0
3	Dylan Cardwell Tre Donaldson Babatunde Akingbola	16:10 12:07	3-3 2-4 0-2	0-0 0-0 0-0	0-2 1-2 0-0	4 0 1 2	2 5 0	6 5 1 2	2 1 0	2	6 5 0	0 2 1	0 1 0 1	2	4	0 0 1	0 -1 0	De	ad Ball Reb	ounds: 4, 0
3 23	Dylan Cardwell Tre Donaldson Babatunde Akingbola n	16:10 12:07	3-3 2-4	0-0 0-0	0-2	4 0 1	2 5 0	6 5 1	2	2	6 5 0	0 2 1	0 0 1	2	4	0	0 -1	Des	ad Ball Reb	ounds: 4, 0
3 23 Tear	Dylan Cardwell Tre Donaldson Babatunde Akingbola n	16:10 12:07	3-3 2-4 0-2	0-0 0-0 0-0	0-2 1-2 0-0	4 0 1 2	2 5 0	6 5 1 2	2 1 0	2 1 0	6 5 0 0 89	0 2 1 0 17	0 1 0 1 8	2 2 1 7	4 0 0	0 0 1	0 -1 0 24	De	ad Ball Reb	ounds: 4, 0
3 23 Tear	Dylan Cardwell Tre Donaldson Babatunde Akingbola n Is	16:10 12:07 04:13	3-3 2-4 0-2 34-73	0-0 0-0 0-0	0-2 1-2 0-0	4 0 1 2	2 5 0	6 5 1 2	2 1 0	2 1 0	6 5 0 0 89	0 2 1 0 17	0 1 0 1 8	2 2 1 7	4 0 0	0 0 1	0 -1 0 24	De	ad Ball Reb	ounds: 4,0
3 23 Tear Tota	Dylan Cardwell Tre Donaldson Babatunde Akingbola n Is WIN	16:10 12:07 04:13	3-3 2-4 0-2 34-73	0-0 0-0 0-0 9-23	0-2 1-2 0-0	4 0 1 2	2 5 0	6 5 1 2 53	2 1 0	2 1 0 13 Tec	6 5 0 89	0 2 1 0 17 al Fo	0 1 0 1 8 0	2 2 1 7 Joh	4 0 0	0 0 1 2 <sup>nd</sup>	0 -1 0 24	De	ad Ball Reb	ounds: 4, 0
3 23 Tear Tota Bigg	Dylan Cardwell Tre Donaldson Babatunde Akingbola Is Is WIN est lead 2 (1 <sup>st</sup> 19:40)	16:10 12:07 04:13 <b>AU</b> 84 (2 <sup>nd</sup>	3-3 2-4 0-2 34-73 <b>B</b> 8:01)	0-0 0-0 0-0 9-23	0-2 1-2 0-0 12-20	4 0 1 2	2 5 0 28	6 5 1 2 53	2 1 0 18	2 1 0 13 Tec	6 5 0 89	0 2 1 0 17 al Fo	0 1 0 1 8 0 1 8 0 0 1 8	2 2 1 7 Joh	4 0 0	0 0 1 3 2 <sup>nd</sup>	0 -1 0 24	De	ad Ball Reb	ounds: 4, 0
3 23 Tear Tota Bigg	Dylan Cardwell Tre Donaldson Babatunde Akingbola n Is WIN est lead 2 (1 <sup>st</sup> 19:40)	16:10 12:07 04:13	3-3 2-4 0-2 34-73 <b>B</b> 8:01)	0-0 0-0 0-0 9-23 Point:	0-2 1-2 0-0 12-20	4 0 1 2	2 5 0 28 WIN	6 5 1 2 53	2 1 0 18	2 1 0 13 Tec	6 5 0 89 hnic	0 2 1 0 17 cal Fo by P 1st	0 1 0 1 8 0 0 1 8 0 0 1 8 0 0 1 2 7	2 2 1 Joh d Se	4 0 11 inson	0 0 1 3 2 <sup>nd</sup>	0 -1 0 24	De	ad Ball Reb	ounds: 4, 0
3 23 Tear Tota Bigg Best	Dylan Cardwell Tre Donaldson Babatunde Akingbola Is Is WIN est lead 2 (1 <sup>st</sup> 19:40)	16:10 12:07 04:13 <b>AU</b> 84 (2 <sup>nd</sup>	3-3 2-4 0-2 34-73 <b>B</b> 8:01)	0-0 0-0 0-0 9-23 Point: Turno Paint	0-2 1-2 0-0 12-20	4 0 1 2 25	2 5 0 28 WIN 13	6 5 1 2 53	2 1 0 18 8 2	2 1 0 13 Tec	6 5 0 89	0 2 1 0 17 al Fo	0 1 0 1 8 0 1 8 0 0 1 8	2 2 1 Joh d Se	4 0 0 11 inson	0 0 1 3 2 <sup>nd</sup>	0 -1 0 24	De	ad Ball Reb	ounds: 4, 0
3 23 Tear Tota Bigg Best Lead	Dylan Cardwell Tre Donaldson Babatunde Akingbola n Is VIIN est lead 2 (1 <sup>st</sup> 19:40) Scoring Run 7(2 <sup>nd</sup> 4:24)	16:10 12:07 04:13 AU 34 (2 <sup>nd</sup> 12(1 <sup>st</sup> 1	3-3 2-4 0-2 34-73 <b>B</b> 8:01) 6:20)	0-0 0-0 0-0 9-23 Points Turno Paint Secor	0-2 1-2 0-0 12-20 s from	4 0 1 2 25	2 5 0 28 WIN 13 32	6 5 1 2 53	2 1 0 18 8 2 0	2 1 0 13 Tec W	6 5 0 89 hnic	0 2 1 0 17 cal Fo by P 1st	0 1 0 1 8 0 0 1 8 0 0 1 8 0 0 1 2 7	2 2 1 :Joh d Se 9	4 0 11 inson	0 0 1 3 2 <sup>nd</sup>	0 -1 0 24	Der	ad Ball Reb	ounds: 4,0

### GAME TWO | NO. 15 AUBURN 67. USF 59

NC	тад					c	S	outh /11/2	iketbal <b>Fla.</b> 2 Nevili Auburn	at A	ub a, Au	urn				Off	icials	: Mike I	lance	e, Garrick S		ration: 2 ance: 9,
South	h Fla 59		Re	cord: 0															_			
NO.	Name		Min	FG M-A	3P M-A	FT M-A		DR	nds TOT	Fou		ΤР	AS	то	ST	Blo	BA	+/-	15	Shooti	ng By Pe 12-30	40.0
20	Sam Hines Jr.	. F	29:29	4-11	0-0	1-3	5	5	10	4	4	9	0	1	1	0	2	3	Ľ	3PT%	2-7	28.6
23	Keyshawn Bry	yant F	26:25	4-11	0-3	2-2	4	5	9	3	1	10	2	4	4	0	0	-11		FT%	4-7	57.1
54	Russel Tchew	va C	27:48	2-5	0-0	1-4	1	2	3	4	4	5	0	1	1	0	0	-8	$2^r$	nd FG%	10-32	31.3
2	Tyler Harris	G	29:03	2-12	0-5	3-4	2	2	4	4	2	7	3	2	0	0	0	12	Г	3PT%	0-7	0.0
24	Jamir Chaplin	G	27:41	4-7	0-2	2-5	2	3	5			10	1	4	1	0	1	-3		FT%	9-18	50'
1	Selton Miguel		28:08	5-9	2-3	1-3	1	1	2			13	1	1	1	0	2	-10	G	M FG%	22-62	35.5
15	Corey Walker	Jr.	16:34	1-5	0-0	2-2	1	0	1	3	2	4	0	2	1	1	2	-11		3PT%	2-14	14.3
0	Ryan Conwell		13:39	0-1	0-1	1-2	0	2	2		1	1	0	1	1	0	0	-14		FT%	13-25	52.0
5	Jake Boggs		01:13	0-1	0-0	0-0	0	0	0	0	0	0	0	0	0	0	0	2		Dead	Ball Rebo	unds: 5
Tear	n						4	3	7			0		1								
Tota	ls			22-62	2-14	13-25	20	23			22	59	7	17	10							
ubu	ırn - 67		Re	cord: 2	-0				43			39						-8 ONE	_	Shooti	ng Py Po	riod
	rn - 67 . Name		Re			FT M-A	Re		inds	Fol PF	lls	TP					s::N		1 <sup>5</sup>	Shooti	ng By Pe 6-24	
	. Name Jaylin Williams		Min 27:04	Cord: 2 FG M-A 1-5	-0 3P M-A 0-4	FT M-A 1-2	Re OR 2	bou DR 6	Inds TOT 8	Fol PF	JIS FD 2	<b>TP</b>	Те АS 3	TO 1	ical ST	Blo BS	s::N cks BA 0	+/-	15	FG% 3PT%	6-24 2-14	25.0 14.3
NO. 2 4	Name Jaylin Williams Johni Broome	F	Min 27:04 21:51	Cord: 2 FG M-A 1-5 0-6	-0 3P M-A 0-4 0-1	FT M-A 1-2 3-7	Re OR 2	bou DR 6 6	Inds TOT 8 8	Fol PF 4 3	IIS FD 2 4	<b>TP</b> 3 3	<b>AS</b> 3	TO 1 3	ST 1 2	Foul Blc BS 1 0	s::N BA 0 0	+/- 12 -2	Ĺ	FG% 3PT% FT%	6-24	25.0 14.3
NO. 2 4 5	Name Jaylin Williams Johni Broome Chris Moore	F	Min 27:04 21:51 15:39	FG M-A 1-5 0-6 3-3	-0 3P M-A 0-4 0-1 0-0	FT M-A 1-2 3-7 1-2	Re OR 2 2 3	bou DR 6 6 2	Inds TOT 8 8 5	<b>Fol</b> PF 4 3 1	<b>JIS</b> FD 2 4 1	<b>TP</b> 3 3 7	<b>AS</b> 3 1 0	TO 1 3 2	1 2 1	Blo BS 1 0	s::N BA 0 0	+/- 12 -2 2	Ĺ	FG% 3PT% FT%	6-24 2-14	25.0 14.3 53.8 53.6
NO. 2 4 5 1	Name Jaylin Williams Johni Broome Chris Moore Wendell Greer	F F n Jr. G	Min 27:04 21:51 15:39 27:08	FG M-A 1-5 0-6 3-3 5-11	-0 3P M-A 0-4 0-1 0-0 1-5	FT M-A 1-2 3-7 1-2 9-11	Re OR 2 3 1	2 DR 6 2 3	<b>Inds</b> <b>TOT</b> 8 8 5 4	Fol PF 4 3 1 2	IIS FD 2 4 1 9	<b>TP</b> 3 3 7 20	<b>AS</b> 3 1 0 4	TO 1 3 2 3	<b>ST</b> 1 2 1	Foul Blo BS 1 0 0	s::N BA 0 0 0 0	+/- 12 -2 8	Ĺ	FG% 3PT% FT% FG% 3PT%	6-24 2-14 7-13 15-28 3-11	25.0 14.3 53.8 53.6 27.3
NO. 2 4 5 1	Name Jaylin Williams Johni Broome Chris Moore Wendell Greer Zep Jasper	F	Min 27:04 21:51 15:39 27:08 23:31	cord: 2 FG M-A 1-5 0-6 3-3 5-11 0-4	-0 3P M-A 0-4 0-1 0-0 1-5 0-3	FT M-A 1-2 3-7 1-2 9-11 0-0	Re OR 2 3 1 0	DR 6 6 2 3 0	<b>Inds</b> TOT 8 8 5 4 0	Fol PF 4 3 1 2 2	IIS FD 2 4 1 9 0	<b>TP</b> 3 3 7 20 0	<b>AS</b> 3 1 0 4 0	TO 1 3 2 3 0	ical ST 1 2 1 1 3	<b>Blo</b> BS 1 0 0 0	s::N BA 0 0 0 0 1	+/- 12 -2 2 8 4	2 <sup>r</sup>	t FG% 3PT% FT% d FG% 3PT% FT%	6-24 2-14 7-13 15-28 3-11 13-19	25.0 14.3 53.8 53.6 27.3 68.4
NO. 2 4 5 1 12 0	Name Jaylin Williams Johni Broome Chris Moore Wendell Greer Zep Jasper K.D. Johnson	F F n Jr. G G	Min 27:04 21:51 15:39 27:08 23:31 18:57	cord: 2 FG M-A 1-5 0-6 3-3 5-11 0-4 0-4	0 3P M-A 0-4 0-1 0-0 1-5 0-3 0-2	FT M-A 1-2 3-7 1-2 9-11 0-0 0-0	Re OR 2 3 1 0	2 0 0 0	<b>Inds</b> TOT 8 8 5 4 0 1	Fol PF 4 3 1 2 2 4	<b>JIS</b> FD 2 4 1 9 0	TP 3 3 7 20 0 0	<b>AS</b> 3 1 0 4 0 0	TO 1 3 2 3 0 2	1 2 1 3 1	<b>Blo</b> BS 1 0 0 0 0	s::N BA 0 0 0 0 1 0	+/- 12 -2 2 8 4 1	2 <sup>r</sup>	* FG% 3PT% FT% *********************************	6-24 2-14 7-13 15-28 3-11 13-19 21-52	25.0 14.3 53.8 53.6 27.3 68.4 40.4
NO. 2 4 5 1 12 0 22	Name Jaylin Williams Johni Broome Chris Moore Wendell Greer Zep Jasper K.D. Johnson Allen Flanigan	F F n Jr. G G	Min 27:04 21:51 15:39 27:08 23:31 18:57 24:51	<b>FG</b> M-A 1-5 0-6 3-3 5-11 0-4 0-4 6-10	0 3P M-A 0-4 0-1 0-0 1-5 0-3 0-2 3-6	FT M-A 1-2 3-7 1-2 9-11 0-0 0-0 3-4	Re OR 2 3 1 0 1 1	<b>DR</b> 6 6 2 3 0 0 3	<b>Inds</b> TOT 8 8 5 4 0 1 4	Fol PF 4 3 1 2 2 4 4 4	<b>JIS</b> FD 2 4 1 9 0 1 2	<b>TP</b> 3 7 20 0 18	<b>AS</b> 3 1 0 4 0 1	TO 1 3 2 3 0 2 5	<b>ST</b> 1 2 1 1 3 1 0	<b>Blo</b> <b>BS</b> 1 0 0 0 0 1 1	s::N BA 0 0 0 0 1 0 0	+/- 12 -2 2 8 4 1 7	2 <sup>r</sup>	* FG% 3PT% FT% d FG% 3PT% FT% M FG% 3PT%	6-24 2-14 7-13 15-28 3-11 13-19 21-52 5-25	25.0' 14.3' 53.6' 27.3' 68.4' 40.4' 20.0'
NO. 2 4 5 1 12 0 22 44	Name Jaylin Williams Johni Broome Chris Moore Wendell Greer Zep Jasper K.D. Johnson Allen Flanigan Dylan Cardwe	F F n Jr. G G	Min 27:04 21:51 15:39 27:08 23:31 18:57 24:51 17:39	Cord: 2 FG M-A 1-5 0-6 3-3 5-11 0-4 0-4 6-10 2-2	0 3P M-A 0-4 0-1 0-0 1-5 0-3 0-2 3-6 0-0	FT M-A 1-2 3-7 1-2 9-11 0-0 0-0 3-4 3-4	Re 0R 2 2 3 1 0 1 1 1	<b>BR</b> 6 6 2 3 0 0 3 1	<b>Inds</b> TOT 8 8 5 4 0 1 4 2	Fol PF 4 3 1 2 2 4 4 4 1	IIS FD 2 4 1 9 0 1 2 2	<b>TP</b> 3 3 7 20 0 0 18 7	<b>AS</b> 3 1 0 4 0 0 1 1	TO 1 3 2 3 0 2 5 1	st 1 2 1 1 3 1 0 1	<b>Blo</b> BS 1 0 0 0 0 1 5	s::N BA 0 0 0 0 1 0 0 0	+/- 12 -2 2 8 4 1 7 9	2 <sup>r</sup>	* FG% 3PT% FT% * FG% 3PT% FT% M FG% 3PT% FT%	6-24 2-14 7-13 15-28 3-11 13-19 21-52 5-25 20-32	25.0 14.3 53.8 53.6 27.3 68.4 40.4 20.0 62.5
NO. 2 4 5 1 12 0 22 44 21	Name Jaylin Williams Johni Broome Chris Moore Wendell Greer Zep Jasper K.D. Johnson Allen Flanigan Dylan Cardwe Yohan Traore	F F n Jr. G G	Min 27:04 21:51 15:39 27:08 23:31 18:57 24:51 17:39 12:56	Cord: 2 FG M-A 1-5 0-6 3-3 5-11 0-4 0-4 6-10 2-2 2-4	-0 3P M-A 0-4 0-1 0-0 1-5 0-3 0-2 3-6 0-0 1-3	FT M-A 1-2 3-7 1-2 9-11 0-0 0-0 3-4 3-4 0-2	Re OR 2 3 1 0 1 1 1 1	DR 6 6 2 3 0 0 3 1 2	Inds TOT 8 8 5 4 0 1 4 2 3	Fol PF 4 3 1 2 2 4 4 4 1 0	IIS FD 2 4 1 9 0 1 2 2 2 2 2	<b>TP</b> 3 7 20 0 18 7 5	<b>AS</b> 3 1 0 4 0 0 1 1 0	TO 1 3 2 3 0 2 5 1 1	<b>ST</b> 1 2 1 1 3 1 0 1 0	<b>Bio</b> BS 1 0 0 0 0 0 1 5 0	BA         O           0         0           0         0           1         0           0         0           0         0           0         0           0         0           0         0           0         0           0         0           0         0           0         0	+/- 12 -2 2 8 4 1 7 9 -4	2 <sup>r</sup>	* FG% 3PT% FT% * FG% 3PT% FT% M FG% 3PT% FT%	6-24 2-14 7-13 15-28 3-11 13-19 21-52 5-25	25.0 14.3 53.8 53.6 27.3 68.4 40.4 20.0 62.5
NO. 2 4 5 1 12 0 22 44 21 3	Name Jaylin Williams Johni Broome Chris Moore Wendell Greer Zep Jasper K.D. Johnson Allen Flanigan Dylan Cardwe Yohan Traore Tre Donaldsor	F F n Jr. G G	Min 27:04 21:51 15:39 27:08 23:31 18:57 24:51 17:39	Cord: 2 FG M-A 1-5 0-6 3-3 5-11 0-4 0-4 6-10 2-2	0 3P M-A 0-4 0-1 0-0 1-5 0-3 0-2 3-6 0-0	FT M-A 1-2 3-7 1-2 9-11 0-0 0-0 3-4 3-4	Re OR 2 2 3 1 0 1 1 1 1 1 0	DR 6 6 2 3 0 0 3 1 2 2	Inds TOT 8 8 5 4 0 1 4 2 3 2	Fol PF 4 3 1 2 2 4 4 4 1	IIS FD 2 4 1 9 0 1 2 2	<b>TP</b> 3 3 7 20 0 18 7 5 4	<b>AS</b> 3 1 0 4 0 0 1 1	TO 1 3 2 3 0 2 5 1 1 1 0	st 1 2 1 1 3 1 0 1	<b>Blo</b> BS 1 0 0 0 0 1 5	s::N BA 0 0 0 0 1 0 0 0	+/- 12 -2 2 8 4 1 7 9	2 <sup>r</sup>	* FG% 3PT% FT% * FG% 3PT% FT% M FG% 3PT% FT%	6-24 2-14 7-13 15-28 3-11 13-19 21-52 5-25 20-32	25.0 14.3 53.8 53.6 27.3 68.4 40.4 20.0 62.5
NO. 2 4 5 1 12 0 22 44 21 3 Tear	Name Jaylin Williams Johni Broome Chris Moore Wendell Greer Zep Jasper K.D. Johnson Allen Flanigan Dylan Cardwe Yohan Traore Tre Donaldsor m	F F n Jr. G G	Min 27:04 21:51 15:39 27:08 23:31 18:57 24:51 17:39 12:56	Cord: 2 FG M-A 1-5 0-6 3-3 5-11 0-4 0-4 0-4 6-10 2-2 2-4 2-3	0 3P M-A 0-4 0-1 0-0 1-5 0-3 0-2 3-6 0-0 1-3 0-1	FT M-A 1-2 3-7 1-2 9-11 0-0 0-0 3-4 3-4 0-2 0-0	Re OR 2 2 3 1 0 1 1 1 1 3	bou DR 6 6 2 3 0 0 3 1 2 2 1	<b>Inds</b> <b>TOT</b> 8 8 8 5 4 0 1 1 4 2 3 2 4	FoL PF 4 3 1 2 2 4 4 4 1 0 1	JIS FD 2 4 1 9 0 1 2 2 2 2 0	TP 3 3 7 20 0 18 7 5 4 0	<b>AS</b> 3 1 0 4 0 1 1 1 0 2	TO 1 3 2 3 0 2 5 1 1 0 2 2 5	<b>ST</b> 1 2 1 1 3 1 0 1 0 1 0 1	<b>Bio</b> BS 1 0 0 0 0 0 1 5 0	BA         O           0         0           0         0           1         0           0         0           0         0           0         0           0         0           0         0           0         0           0         0           0         0           0         0	+/- 12 -2 2 8 4 1 7 9 -4 3	2 <sup>r</sup>	* FG% 3PT% FT% * FG% 3PT% FT% M FG% 3PT% FT%	6-24 2-14 7-13 15-28 3-11 13-19 21-52 5-25 20-32	25.0 14.3 53.8 53.6 27.3 68.4 40.4 20.0 62.5
NO. 2 4 5 1 12 0 22 44 21 3	Name Jaylin Williams Johni Broome Chris Moore Wendell Greer Zep Jasper K.D. Johnson Allen Flanigan Dylan Cardwe Yohan Traore Tre Donaldsor m	F F n Jr. G G	Min 27:04 21:51 15:39 27:08 23:31 18:57 24:51 17:39 12:56	Cord: 2 FG M-A 1-5 0-6 3-3 5-11 0-4 0-4 6-10 2-2 2-4	0 3P M-A 0-4 0-1 0-0 1-5 0-3 0-2 3-6 0-0 1-3 0-1	FT M-A 1-2 3-7 1-2 9-11 0-0 0-0 3-4 3-4 0-2	Re OR 2 2 3 1 0 1 1 1 1 1 0	bou DR 6 6 2 3 0 0 3 1 2 2 1	Inds TOT 8 8 5 4 0 1 4 2 3 2	FoL PF 4 3 1 2 2 4 4 4 1 0 1	IIS FD 2 4 1 9 0 1 2 2 2 2 2	<b>TP</b> 3 3 7 20 0 18 7 5 4	<b>AS</b> 3 1 0 4 0 1 1 0 2 12	TO 1 3 2 3 0 2 5 1 1 0 2 20	ST 1 2 1 1 3 1 0 1 0 1 1 1 1 1	Blo BS 1 0 0 0 0 0 0 0 1 5 0 0 0 7	s::N bcks BA 0 0 0 0 0 0 0 0 0 0 0 0 0 0 0 1	+/- 12 -2 2 8 4 1 7 9 -4	2 <sup>r</sup>	* FG% 3PT% FT% * FG% 3PT% FT% M FG% 3PT% FT%	6-24 2-14 7-13 15-28 3-11 13-19 21-52 5-25 20-32	25.0 14.3 53.8 53.6 27.3 68.4 40.4 20.0 62.5
NO. 2 4 5 1 12 0 22 44 21 3 Tear	Name Jaylin Williams Johni Broome Chris Moore Wendell Greer Zep Jasper K.D. Johnson Allen Flanigan Dylan Cardwe Yohan Traore Tre Donaldsor m	F F n Jr. G G	Min 27:04 21:51 15:39 27:08 23:31 18:57 24:51 17:39 12:56	cord: 2 FG M-A 1-5 0-6 3-3 5-11 0-4 0-4 6-10 2-2 2-4 2-3 21-52	0 3P M-A 0-4 0-1 0-0 1-5 0-3 0-2 3-6 0-0 1-3 0-1 5-25	FT M-A 1-2 3-7 1-2 9-11 0-0 0-0 3-4 3-4 0-2 0-0 20-32	Re OR 2 2 3 1 0 1 1 1 1 3	<b>bbol</b> <b>DR</b> 6 6 2 3 0 0 3 1 2 2 1 26	Inds TOT 8 8 8 5 4 0 1 4 2 3 2 2 4 4 4	Fol PF 4 3 1 2 2 4 4 1 0 1 2 2 2 2 2	IIS FD 2 4 1 9 0 1 2 2 2 0 23	TP 3 3 7 20 0 18 7 5 4 0 67	AS 3 1 0 4 0 1 1 0 2 12 Te	TO 1 3 2 3 0 2 5 1 1 0 2 20 echn	ST 1 2 1 1 3 1 0 1 0 1 1 1 1 1 1 1 1 1 1 1 1 1	<b>Bio</b> <b>Bio</b> <b>Bio</b> <b>C</b> <b>Bio</b> <b>C</b> <b>C</b> <b>C</b> <b>C</b> <b>C</b> <b>C</b> <b>C</b> <b>C</b>	s::N backs baa 0 0 0 0 0 0 0 0 0 0 0 0 0 0 0 0 0 0	+/- 12 -2 2 8 4 1 7 9 -4 3 8 8	2 <sup>r</sup>	* FG% 3PT% FT% * FG% 3PT% FT% M FG% 3PT% FT%	6-24 2-14 7-13 15-28 3-11 13-19 21-52 5-25 20-32	25.0 14.3 53.8 53.6 27.3 68.4 40.4 20.0 62.5
NO. 2 4 5 1 12 0 22 44 21 3 Tear Tota	Name Jaylin Williams Johni Broome Chris Moore Wendell Greer Zep Jasper K.D. Johnson Allen Flanigan Dylan Cardwe Tre Donaldsor n als	n Jr. G G M N USF	Min 27:04 21:51 15:39 27:08 23:31 18:57 24:51 17:39 12:56 10:24	Cord: 2 FG M-A 1-5 0-6 3-3 5-11 0-4 0-4 6-10 2-2 2-4 2-3 21-52	0 3P M-A 0-4 0-4 0-1 1-5 0-3 0-2 3-6 0-0 1-3 0-1 5-25 Points	FT M-A 1-2 3-7 1-2 9-11 0-0 0-0 3-4 3-4 0-2 0-0 20-32	Re OR 2 2 3 1 0 1 1 1 1 3	DR 6 6 2 3 0 0 3 1 2 2 1 26	Inds TOT 8 8 5 4 0 1 4 2 3 2 4 41 AU	FoL PF 4 3 1 2 2 4 4 1 0 1 1 22 8	IIS FD 2 4 1 9 0 1 2 2 2 0 23	TP 3 3 7 20 0 18 7 5 4 0 67	Te AS 3 1 0 4 0 1 1 0 2 12 Te by P	TO 1 3 2 3 0 2 5 1 1 0 2 20 echn	ST 1 2 1 1 1 1 1 1 1 1 1 1 1 1 1	<b>Bio</b> <b>Bio</b> <b>Bio</b> <b>C</b> <b>Bio</b> <b>C</b> <b>C</b> <b>C</b> <b>C</b> <b>C</b> <b>C</b> <b>C</b> <b>C</b>	s::N backs baa 0 0 0 0 0 0 0 0 0 0 0 0 0 0 0 0 0 0	+/- 12 -2 2 8 4 1 7 9 -4 3 8 8	2 <sup>r</sup>	* FG% 3PT% FT% * FG% 3PT% FT% M FG% 3PT% FT%	6-24 2-14 7-13 15-28 3-11 13-19 21-52 5-25 20-32	25.0 14.3 53.8 53.6 27.3 68.4 40.4 20.0 62.5
NO. 2 4 5 1 12 0 22 44 21 3 Tear Tota Bigg	Name Jaylin Williams Johni Broome Chris Moore Wendell Greer Zep Jasper K.D. Johnson Allen Flanigan Dylan Cardwe Yohan Traore Tre Donaldsor m Is gest lead	F F n Jr. G G M N 9 (1 <sup>st</sup> 1:08) 1	Min 27:04 21:51 15:39 27:08 23:31 18:57 24:51 17:39 12:56 10:24 <b>AUE</b> 0 (2 <sup>nd</sup> C	cord: 2 FG M-A 1-5 0-6 3-3 5-11 0-4 0-4 6-10 2-2 2-4 2-3 21-52 21-52	0 3P M-A 0-4 0-1 0-0 1-5 0-3 0-2 3-6 0-0 1-3 0-1 5-25	FT M-A 1-2 3-7 1-2 9-11 0-0 0-0 3-4 3-4 0-2 0-0 20-32	Re OR 2 2 3 1 0 1 1 1 1 3	<b>bbol</b> <b>DR</b> 6 6 2 3 0 0 3 1 2 2 1 26	Inds TOT 8 8 8 5 4 0 1 4 2 3 2 2 4 4 4	FoL PF 4 3 1 2 2 4 4 1 0 1 2 2 8 8	IIS FD 2 4 1 9 0 1 2 2 0 23 Peri	TP 3 3 7 20 0 0 18 7 5 4 0 67 od	AS 3 1 0 4 0 1 1 0 2 12 Te by P 1st	TO 1 3 2 3 0 2 5 1 1 0 2 20 echn erioc	I I I I I I I I I I I I I I I I I I I	<b>Bio</b> <b>Bio</b> <b>Bio</b> <b>Bio</b> <b>C</b> <b>C</b> <b>C</b> <b>C</b> <b>C</b> <b>C</b> <b>C</b> <b>C</b>	s::N backs baa 0 0 0 0 0 0 0 0 0 0 0 0 0 0 0 0 0 0	+/- 12 -2 2 8 4 1 7 9 -4 3 8 8	2 <sup>r</sup>	* FG% 3PT% FT% * FG% 3PT% FT% M FG% 3PT% FT%	6-24 2-14 7-13 15-28 3-11 13-19 21-52 5-25 20-32	25.0 14.3 53.8 53.6 27.3 68.4 40.4 20.0 62.5
NO. 2 4 5 1 12 0 22 44 21 3 Tear Tota Bigg	Name Jaylin Williams Johni Broome Chris Moore Wendell Greer Zep Jasper K.D. Johnson Allen Flanigan Dylan Cardwe Yohan Traore Tre Donaldsor m Is gest lead	F F n Jr. G G M N 9 (1 <sup>st</sup> 1:08) 1	Min 27:04 21:51 15:39 27:08 23:31 18:57 24:51 17:39 12:56 10:24 AUB	cord: 2 FG M-A 1-5 0-6 3-3 5-11 0-4 6-10 2-2 2-4 2-3 21-52 21-52 21-52	0 3P M-A 0-4 0-1 0-0 1-5 0-3 0-2 3-6 0-0 0-1 1-3 0-1 5-25 Points Turno	FT M-A 1-2 3-7 1-2 9-11 0-0 0-0 3-4 3-4 0-2 0-0 20-32	Re OR 2 2 3 1 0 1 1 1 1 1 1 3 15	DR 6 6 2 3 0 0 3 1 2 2 1 26 USF 16	Inds TOT 8 8 8 5 4 0 1 4 2 3 2 4 4 4 4 1 6 1 6 1 1 6 1 1 1 6 1 1 1 1 1	FoL PF 4 3 1 2 2 4 4 1 0 1 22 8 8 0 1 22 8 0 1 22 4 4 1 0 1 2 2 4 4 5 1 1 2 2 4 4 5 1 1 2 2 4 4 5 1 1 2 2 4 4 5 1 1 1 2 2 2 4 4 5 1 1 1 1 1 1 1 1 1 1 1 1 1	IIS FD 2 4 1 9 0 1 2 2 2 0 23	TP 3 3 7 20 0 0 18 7 5 4 0 67 od	Te AS 3 1 0 4 0 1 1 0 2 12 Te by P	TO 1 3 2 3 0 2 5 1 1 0 2 20 echn	I I I I I I I I I I I I I I I I I I I	<b>Bio</b> <b>Bio</b> <b>Bio</b> <b>C</b> <b>Bio</b> <b>C</b> <b>C</b> <b>C</b> <b>C</b> <b>C</b> <b>C</b> <b>C</b> <b>C</b>	s::N backs baa 0 0 0 0 0 0 0 0 0 0 0 0 0 0 0 0 0 0	+/- 12 -2 2 8 4 1 7 9 -4 3 8 8	2 <sup>r</sup>	* FG% 3PT% FT% * FG% 3PT% FT% M FG% 3PT% FT%	6-24 2-14 7-13 15-28 3-11 13-19 21-52 5-25 20-32	25.0 14.3 53.8 53.6 27.3 68.4 40.4 20.0 62.5
NO. 2 4 5 1 12 0 22 44 21 3 Tear Tota Bigg Bess	Name Jaylin Williams Johni Broome Chris Moore Chris Moore Zep Jasper K.D. Johnson Allen Flanigan Dylan Cardwe Yohan Traore Tre Donaldsor m Is esst lead Scoring Run	P F F F F F F F F F F F F F F F F F F F	Min 27:04 21:51 15:39 27:08 23:31 18:57 24:51 17:39 12:56 10:24 <b>AUE</b> 0 (2 <sup>nd</sup> C	cord: 2 FG M-A 1-5 0-6 3-3 5-11 0-4 0-4 0-4 0-4 2-2 2-4 2-3 21-52 21-52	0 3P M-A 0-4 0-4 0-1 1-5 0-3 0-2 3-6 0-0 1-3 0-1 5-25 Points Turno Paint Secon	FT M-A 1-2 3-7 1-2 9-11 0-0 0-0 3-4 3-4 0-2 0-0 20-32 sfrom	Re OR 2 2 3 1 0 1 1 1 1 1 1 3 15	DR 6 6 2 3 0 0 3 1 2 2 1 26 USF 16 36	Inds TOT 8 8 5 4 0 1 4 2 3 2 4 41 16 30	Fol PF 4 3 1 2 4 4 1 0 1 2 2 4 4 1 0 1 2 2 4 4 5 0 5 0 5 0 5 0 5 0 0 0 0 0 0 0 0 0 0 0 0 0	IIS FD 2 4 1 9 0 1 2 2 0 23 Peri	TP 3 7 20 0 18 7 5 4 0 67 od F	AS 3 1 0 4 0 1 1 0 2 12 Te by P 1st	TO 1 3 2 3 0 2 5 1 1 0 2 20 echn erioc	ST 1 2 1 1 2 1 1 3 1 0 1 1 0 1 1 1 1 1 1 1 1 1 1 1 1 1	<b>Bio</b> <b>Bio</b> <b>Bio</b> <b>Bio</b> <b>C</b> <b>C</b> <b>C</b> <b>C</b> <b>C</b> <b>C</b> <b>C</b> <b>C</b>	s::N bA 0 0 0 0 0 0 0 0 0 0 0 0 0 0 0 0 0 0	+/- 12 -2 2 8 4 1 7 9 -4 3 8 8	2 <sup>r</sup>	* FG% 3PT% FT% * FG% 3PT% FT% M FG% 3PT% FT%	6-24 2-14 7-13 15-28 3-11 13-19 21-52 5-25 20-32	25.0 14.3 53.8 53.6 27.3 68.4 40.4 20.0 62.5

## GAME FOUR | NO. 13 AUBURN 72, TEXAS SOUTHERN 56

NCAA						exa	s Si	ketbal DUTh 2 Nevil -23 Me	ern le Are	at A	Aub	urn			Of	ficials	: Byron	Jarret	t. Patrick		iance: 9,1
exas Southern - 56		Re	cord: 1-	5													,				
NO. Name		Min	FG M·A	3P M-A	FT M-A		bou DB	nds	Fo		TP	AS	то	sт	Blo	CKS	+/-	.st	Shootin FG%	ng By Po 13-30	eriod 43.3%
2 Davon Barnes	s F	33:02	4-8	0-1	4-4	1	1	2	2	3	12	1	4	2	0	1	-18	1	3PT%	1-7	14.39
24 John Walker		36:16	3-9	0-2	2-4	1	2	3	4	3	8	2	2	3	1	2	-17		FT%	0-2	09
25 Gravson Cart	er F	05:24	0-0	0-0	0-0	0	1	1	2	0	0	0	0	0	0	0	-4	2nd	FG%	9-31	29.09
3 PJ Henry	G	33:19	4-18	1-6	2-2	2	1	3	1	3	11	2	4	4	0	2	-21	~	3PT%	0-4	0.09
12 Zytarious Mor	rtle G	25:50	4-6	0-0	1-2	2	4	6	4	2	9	2	4	2	0	1	-16		FT%	11-14	78.69
5 Joirdon Karl N	licholas	34:36	6-15	0-0	1-2	5	8	13	2	6	13	0	3	1	2	1	-12	GM	FG%	22-61	36.19
0 Isaiah Marin		10:54	0-1	0-0	0-0	0	0	0	0	0	0	1	0	1	0	1	1		3PT%	1-11	9.19
23 Shaqir O'Neal	I	06:58	0-2	0-2	0-0	0	0	0	1	1	0	0	1	0	0	0	2		FT%	11-16	68.89
14 Kolby Grange	n'	09:57	0-0	0-0	1-2	1	0	1	0	3	1	0	0	1	0	0	4		Dead	Ball Reb	ounds: 5,
20 Kehlin Farooq	1	03:44	1-2	0-0	0-0	1	0	1	1	0	2	0	1	0	0	0	1				
Team						1	3	4			0		1								
lotals 🛛			22-61	1-11	11-16	14	20	34	17	21	56	8	20	14	3	8	-16				
																	<sup>1</sup> 6:08				
uburn - 72		Re	cord: 4-		FT	De	hou	inde	Fo	ule	1	1	1		Blo	cke	-6:08	_	Shootir	n By P	ariod
		Re Min	FG M-A	0 3P M-A	FT M-A		bou DR	Inds TOT	Fo	uls FD	TP	AS	то	ST	Blo	cks BA	+/-	1 <sup>st</sup>	Shootir FG%	11-31	
	s F		FG	3P							<b>TP</b>	<b>AS</b> 4	<b>TO</b> 2	<b>ST</b> 4				1 <sup>st</sup>			35.5%
NO. Name	s F F	Min	FG M-A	3P M-A	M-A	OR	DR	тот	PF	FD		-		-	BS	BA	+/-	1 <sup>st</sup>	FG%	11-31	35.5%
NO. Name 2 Jaylin William	F	Min 25:22	FG M-A 4-8	3P M-A 2-5	M-A 4-6	OR 3	DR 5	тот 8	PF 1 2 3	FD 4	14	4 3 0	2 2 1	4	BS 2	ва 0	<b>+/-</b> 16	Ĺ	FG% 3PT%	11-31 3-15	35.5% 20.0% 80%
NO. Name 2 Jaylin William 5 Chris Moore	F ell C	Min 25:22 22:07	FG M-A 4-8 4-7	3P M-A 2-5 3-4	M-A 4-6 3-3	OR 3 1	DR 5 6	тот 8 7	PF 1 2	FD 4 3	14 14 6 4	4	2	4	вs 2 1	ва 0 0	+/- 16 8 26 6	Ĺ	FG% 3PT% FT%	11-31 3-15 4-5	35.5% 20.0% 80% 56.0%
NO. Name 2 Jaylin William 5 Chris Moore 44 Dylan Cardwe 1 Wendell Gree 12 Zep Jasper	F ell C in Jr. G G	Min 25:22 22:07 19:50 18:53 16:36	FG M-A 4-8 4-7 3-3 2-6 4-7	3P M-A 2-5 3-4 0-0 0-2 0-2	M-A 4-6 3-3 0-0 0-0 0-1	OR 3 1 1 0 0	DR 5 6 2 3 0	тот 8 7 3 3 0	PF 1 2 3 3 1	FD 4 3 1 0 1	14 14 6 4 8	4 3 0 3 1	2 2 1 5 0	4 1 1 0 0	BS 2 1 3 0 0	BA 0 0 1 1	+/- 16 8 26 6 17	Ĺ	FG% 3PT% FT% FG%	11-31 3-15 4-5 14-25	35.5% 20.0% 80% 56.0% 33.3%
NO. Name 2 Jaylin William 5 Chris Moore 44 Dylan Cardwe 1 Wendell Gree 12 Zep Jasper 0 K.D. Johnson	F ell C in Jr. G G	Min 25:22 22:07 19:50 18:53 16:36 22:49	FG M-A 4-8 4-7 3-3 2-6 4-7 4-8	3P M-A 2-5 3-4 0-0 0-2 0-2 2-5	M-A 4-6 3-3 0-0 0-0 0-1 6-7	OR 3 1 1 0 0 1	DR 5 6 2 3 0 1	тот 8 7 3 3 0 2	PF 1 2 3 3 1 3	FD 4 3 1 0 1 4	14 14 6 4 8 16	4 3 0 3 1 1	2 2 1 5 0 3	4 1 1 0 0 1	BS 2 1 3 0 0 0	BA 0 0 1 1 1	+/- 16 8 26 6 17 0	2 <sup>nd</sup>	FG% 3PT% FT% FG% 3PT% FT% FG%	11-31 3-15 4-5 14-25 4-12 11-15 25-56	35.59 20.09 809 56.09 33.39 73.39 44.69
NO. Name 2 Jaylin William 5 Chris Moore 44 Dylan Cardwe 1 Wendell Gree 12 Zep Jasper 0 K.D. Johnson 21 Yohan Traore	F ell C n Jr. G G	Min 25:22 22:07 19:50 18:53 16:36 22:49 11:53	FG M-A 4-8 4-7 3-3 2-6 4-7 4-8 0-1	3P M-A 2-5 3-4 0-0 0-2 0-2 2-5 0-1	M-A 4-6 3-3 0-0 0-0 0-1 6-7 0-0	OR 3 1 1 0 0 1 0	DR 5 6 2 3 0 1 1	TOT 8 7 3 3 0 2 1	PF 1 2 3 3 1 3 4	FD 4 3 1 0 1 4 0	14 14 6 4 8 16 0	4 3 0 3 1 1 0	2 2 1 5 0 3 3	4 1 1 0 0 1 0	BS 2 1 3 0 0 0 0 0	BA 0 0 1 1 1 1 0	+/- 16 8 26 6 17 0 -4	2 <sup>nd</sup>	FG% 3PT% FG% 3PT% FT% FG% 3PT%	11-31 3-15 4-5 14-25 4-12 11-15 25-56 7-27	35.59 20.09 809 56.09 33.39 73.39 44.69 25.99
NO. Name 2 Jaylin William 5 Chris Moore 44 Dylan Cardwe 1 Wendell Gree 12 Zep Jasper 0 K.D. Johnson 21 Yohan Traore 22 Allen Flanigan	F ell C in Jr. G G	Min 25:22 22:07 19:50 18:53 16:36 22:49 11:53 22:40	FG M-A 4-8 4-7 3-3 2-6 4-7 4-8 0-1 2-5	3P M-A 2-5 3-4 0-0 0-2 0-2 2-5 0-1 0-3	M-A 4-6 3-3 0-0 0-0 0-1 6-7 0-0 1-2	OR 3 1 1 0 0 1 0 1 0 1	DR 5 6 2 3 0 1 1 4	TOT 8 7 3 3 0 2 1 5	PF 1 2 3 3 1 3 4 0	FD 4 3 1 0 1 4 0 1 4 0	14 14 6 4 8 16 0 5	4 3 0 3 1 1 0 3	2 2 1 5 0 3 3 1	4 1 1 0 0 1 0 3	BS 2 1 3 0 0 0 0 0 0 0 0	BA 0 0 1 1 1 0 0	+/- 16 8 26 6 17 0 -4 6	2 <sup>nd</sup>	FG% 3PT% FG% 3PT% FT% FG% 3PT% FT%	11-31 3-15 4-5 14-25 4-12 11-15 25-56 7-27 15-20	35.59 20.09 809 56.09 33.39 73.39 44.69 25.99 75.09
NO. Name 2 Jaylin William 5 Chris Moore 44 Dylan Cardwe 1 Wendell Gree 12 Zep Jasper 0 K.D. Johnson 21 Yohan Traore 22 Allen Flanigar 10 Chance West	F ell C n Jr. G G n ry	Min 25:22 22:07 19:50 18:53 16:36 22:49 11:53 22:40 16:44	FG M-A 4-8 4-7 3-3 2-6 4-7 4-8 0-1 2-5 2-5	3P M-A 2-5 3-4 0-0 0-2 0-2 2-5 0-1 0-3 0-2	M-A 4-6 3-3 0-0 0-0 0-1 6-7 0-0 1-2 1-1	OR 3 1 1 0 0 1 0 1 0 1 0	DR 5 6 2 3 0 1 1 4 0	TOT 8 7 3 3 0 2 1 5 0	PF 1 2 3 3 1 3 4 0 1	FD 4 3 1 0 1 4 0 1 3	14 14 6 4 8 16 0 5 5	4 3 0 3 1 1 0 3 3 3	2 2 1 5 0 3 3 1 1	4 1 1 0 0 1 0 3 3	BS 2 1 3 0 0 0 0 0 0 1	BA 0 0 1 1 1 0 0 0 0	+/- 16 8 26 6 17 0 -4 6 8	2 <sup>nd</sup>	FG% 3PT% FG% 3PT% FT% FG% 3PT% FT%	11-31 3-15 4-5 14-25 4-12 11-15 25-56 7-27 15-20	35.59 20.09 809 56.09 33.39 73.39 44.69 25.99 75.09
NO. Name 2 Jaylin William 5 Chris Moore 44 Dylan Cardwe 1 Wendell Gree 12 Zep Jasper 0 K.D. Johnson 21 Yohan Traore 22 Allen Flanigan 10 Chance West 23 Babatunde Al	F ell C n Jr. G G h try kingbola	Min 25:22 22:07 19:50 18:53 16:36 22:49 11:53 22:40 16:44 08:17	FG M-A 4-8 4-7 3-3 2-6 4-7 4-8 0-1 2-5 2-5 2-5 0-3	3P M-A 2-5 3-4 0-0 0-2 2-5 0-1 0-3 0-2 0-2 0-1	M-A 4-6 3-3 0-0 0-0 0-1 6-7 0-0 1-2 1-1 0-0	OR 3 1 1 0 0 1 0 1 0 0 1 0 0	DR 5 6 2 3 0 1 1 4 0 0 0	TOT 8 7 3 3 0 2 1 5 0 0 0	PF 1 2 3 3 1 3 4 0 1 1 1	FD 4 3 1 0 1 4 0 1 4 0 1 3 0	14 14 6 4 8 16 0 5 5 0	4 3 0 3 1 1 1 0 3 3 0	2 2 1 5 0 3 3 1 1 0	4 1 1 0 1 0 3 3 0	BS 2 1 3 0 0 0 0 0 1 1	BA 0 0 1 1 1 1 0 0 0 0 0	+/- 16 8 26 6 17 0 -4 6 8 -7	2 <sup>nd</sup>	FG% 3PT% FG% 3PT% FT% FG% 3PT% FT%	11-31 3-15 4-5 14-25 4-12 11-15 25-56 7-27 15-20	35.59 20.09 809 56.09 33.39 73.39 44.69 25.99 75.09
NO. Name 2 Jaylin William 5 Chris Moore 44 Dylan Cardwe 1 Wendell Gree 12 Zep Jasper 0 K.D. Johnson 21 Yohan Traore 22 Allen Flanigan 10 Chance West 23 Babatunde Ak 3 Tre Donaldso	F ell C n Jr. G G h try kingbola	Min 25:22 22:07 19:50 18:53 16:36 22:49 11:53 22:40 16:44 08:17 11:32	FG M-A 4-8 4-7 3-3 2-6 4-7 4-8 0-1 2-5 2-5 0-3 0-3 0-3	3P M-A 2-5 3-4 0-0 0-2 2-5 0-1 0-3 0-2 0-1 0-2	M-A 4-6 3-3 0-0 0-0 0-1 6-7 0-0 1-2 1-1 0-0 0-0 0-0	OR 3 1 1 0 0 1 0 1 0 1 0 1 0 1 0 1 0 1 1 0 1 1 0 1 1 0 1 1 0 1 1 0 0 1 1 1 0 0 1 1 0 0 1 1 0 1 1 0 1 1 0 1 1 0 1 1 0 1 1 1 1 1 1 1 1 1 1 1 1 1	DR 5 6 2 3 0 1 1 4 0 0 0 0	TOT 8 7 3 3 0 2 1 5 0 0 1 5 0 1	PF 1 2 3 3 1 3 4 0 1 1 1 1	FD 4 3 1 0 1 4 0 1 3 0 0 0 0	14 14 6 4 8 16 0 5 5 0 0	4 3 0 3 1 1 0 3 3 0 2	2 2 1 5 0 3 3 1 1 0 2	4 1 0 0 1 0 3 3 0 1	BS 2 1 3 0 0 0 0 0 0 1 1 1 0	BA 0 0 1 1 1 1 0 0 0 0 0 0	+/- 16 8 26 6 17 0 -4 6 8 -7 8	2 <sup>nd</sup>	FG% 3PT% FG% 3PT% FT% FG% 3PT% FT%	11-31 3-15 4-5 14-25 4-12 11-15 25-56 7-27 15-20	35.59 20.09 809 56.09 33.39 73.39 44.69 25.99 75.09
NO. Name           2         Jaylin William           5         Chris Moore           44         Dylan Cardwd           1         Wendell Gree           12         Zep Jasper           0         K.D. Johnson           12         Yohan Tracore           22         Allen Flanigan           10         Chance West           23         Tre Donaldsco           24         Lior Berman	F ell C n Jr. G G n ry singbola n	Min 25:22 22:07 19:50 18:53 16:36 22:49 11:53 22:40 16:44 08:17 11:32 02:42	FG M-A 4-8 4-7 3-3 2-6 4-7 4-8 0-1 2-5 2-5 2-5 0-3 0-3 0-3 0-0	3P M-A 2-5 3-4 0-0 0-2 2-5 0-1 0-3 0-2 0-1 0-3 0-2 0-1 0-2 0-1 0-2 0-0	M-A 4-6 3-3 0-0 0-0 0-1 6-7 0-0 1-2 1-1 0-0 0-0 0-0 0-0 0-0 0-0	OR 3 1 1 0 0 1 0 1 0 1 0 1 0 1 0	DR 5 6 2 3 0 1 1 4 0 0 0 1	TOT 8 7 3 3 0 2 1 5 0 0 1 1 1	PF 1 2 3 1 3 1 3 4 0 1 1 1 1 1	FD 4 3 1 0 1 4 0 1 3 0 0 0 0 0	14 14 6 4 8 16 0 5 5 0 0 0 0	4 3 0 3 1 1 0 3 3 0 2 0	2 2 1 5 0 3 3 1 1 0 2 0	4 1 1 0 0 1 0 3 3 0 1 0 1 0	BS 2 1 3 0 0 0 0 0 0 0 1 1 1 0 0 0	BA 0 0 0 1 1 1 1 1 0 0 0 0 0 0 0 0 0 0 0	+/- 16 8 26 6 17 0 -4 6 8 -7 8 -3	2 <sup>nd</sup>	FG% 3PT% FG% 3PT% FT% FG% 3PT% FT%	11-31 3-15 4-5 14-25 4-12 11-15 25-56 7-27 15-20	35.59 20.09 809 56.09 33.39 73.39 44.69 25.99 75.09
NO. Name 2 Jaylin William 5 Chris Moore 44 Dylan Cardwu 1 Wendell Gree 12 Zep Jasper 0 K.D. Johnson 21 Yohan Traore 22 Allen Flanigan 10 Chance West 23 Babatunde Ak 3 Tre Donakso 24 Lior Berman 25 Chandler Leoj	F ell C n Jr. G G n ry singbola n	Min 25:22 22:07 19:50 18:53 16:36 22:49 11:53 22:40 16:44 08:17 11:32	FG M-A 4-8 4-7 3-3 2-6 4-7 4-8 0-1 2-5 2-5 0-3 0-3 0-3	3P M-A 2-5 3-4 0-0 0-2 2-5 0-1 0-3 0-2 0-1 0-2	M-A 4-6 3-3 0-0 0-0 0-1 6-7 0-0 1-2 1-1 0-0 0-0 0-0	OR 3 1 1 0 0 1 0 1 0 1 0 1 0 1 0 0 1 0 0 1 0 0 1 0 0 1 0 0 1 0 0 0 1 0 0 0 0 0 0 0 0 0 0 0 0 0	DR 5 6 2 3 0 1 1 4 0 0 0 0 1 0	TOT 8 7 3 0 2 1 5 0 0 1 1 0 1 0	PF 1 2 3 3 1 3 4 0 1 1 1 1	FD 4 3 1 0 1 4 0 1 3 0 0 0 0	14 14 6 4 8 16 0 5 5 0 0 0 0 0 0	4 3 0 3 1 1 0 3 3 0 2	2 2 1 5 0 3 3 1 1 0 2 0 0	4 1 0 0 1 0 3 3 0 1	BS 2 1 3 0 0 0 0 0 1 1 1 0	BA 0 0 1 1 1 1 0 0 0 0 0 0	+/- 16 8 26 6 17 0 -4 6 8 -7 8	2 <sup>nd</sup>	FG% 3PT% FG% 3PT% FT% FG% 3PT% FT%	11-31 3-15 4-5 14-25 4-12 11-15 25-56 7-27 15-20	35.59 20.09 809 56.09 33.39 73.39 44.69 25.99 75.09
NO. Name 2 Jaylin William 5 Chris Moore 44 Dylan Cardwd 12 Zep Jasper 0 K.D. Johnson 21 Yohan Traore 22 Allen Flanigan 10 Chance West 23 Babatunde Å 3 Tre Donaldso 24 Lior Berman 25 Chandler Leoj Team	F ell C n Jr. G G n ry singbola n	Min 25:22 22:07 19:50 18:53 16:36 22:49 11:53 22:40 16:44 08:17 11:32 02:42	FG M-A 4-8 4-7 3-3 2-6 4-7 4-8 0-1 2-5 2-5 0-3 0-3 0-0 0-0	3P M-A 2-5 3-4 0-0 0-2 2-5 0-2 2-5 0-1 0-2 0-1 0-2 0-1 0-2 0-0 0-0	M-A 4-6 3-3 0-0 0-1 6-7 0-0 1-2 1-1 0-0 0-0 0-0 0-0 0-0	OR 3 1 1 0 0 1 0 0 1 0 0 1 0 0 1 0 0 1 0 0 0 1 0 0 0 1 0 0 0 0 0 0 0 0 0 0 0 0 0	DR 5 6 2 3 0 1 1 1 4 0 0 0 1 0 0 1 0 2	TOT 8 7 3 3 0 2 1 5 0 0 1 1 0 6	PF 1 2 3 3 1 3 4 0 1 1 1 1 1 0	FD 4 3 1 0 1 4 0 1 4 0 1 3 0 0 0 0 0 0 0	14 14 6 4 8 16 0 5 5 0 0 0 0 0 0 0	4 3 0 3 1 1 1 0 3 3 0 2 0 0 0	2 2 1 5 0 3 3 1 1 1 0 2 0 0 0 0	4 1 0 0 1 0 3 3 0 1 0 0 0	BS 2 1 3 0 0 0 0 0 0 0 1 1 1 0 0 0 0	BA 0 0 0 1 1 1 1 1 0 0 0 0 0 0 0 0 0 0 0	+/- 16 8 26 6 17 0 -4 6 8 -7 8 -3 -1	2 <sup>nd</sup>	FG% 3PT% FG% 3PT% FT% FG% 3PT% FT%	11-31 3-15 4-5 14-25 4-12 11-15 25-56 7-27 15-20	35.59 20.09 809 56.09 33.39 73.39 44.69 25.99 75.09
NO. Name 2 Jaylin William 5 Chris Moore 44 Dylan Cardwd 12 Zep Jasper 0 K.D. Johnson 21 Yohan Traore 22 Allen Flanigan 10 Chance West 23 Babatunde Å 3 Tre Donaldso 24 Lior Berman 25 Chandler Leoj Team	F ell C n Jr. G G n ry singbola n	Min 25:22 22:07 19:50 18:53 16:36 22:49 11:53 22:40 16:44 08:17 11:32 02:42	FG M-A 4-8 4-7 3-3 2-6 4-7 4-8 0-1 2-5 2-5 2-5 0-3 0-3 0-3 0-0	3P M-A 2-5 3-4 0-0 0-2 2-5 0-1 0-3 0-2 0-1 0-3 0-2 0-1 0-2 0-1 0-2 0-0	M-A 4-6 3-3 0-0 0-0 0-1 6-7 0-0 1-2 1-1 0-0 0-0 0-0 0-0 0-0 0-0	OR 3 1 1 0 0 1 0 1 0 1 0 1 0 1 0 0 1 0 0 1 0 0 1 0 0 1 0 0 1 0 0 0 1 0 0 0 0 0 0 0 0 0 0 0 0 0	DR 5 6 2 3 0 1 1 4 0 0 0 0 1 0	TOT 8 7 3 0 2 1 5 0 0 1 1 0	PF 1 2 3 1 3 1 3 4 0 1 1 1 1 1	FD 4 3 1 0 1 4 0 1 3 0 0 0 0 0	14 14 6 4 8 16 0 5 5 0 0 0 0 0 0	4 3 0 3 1 1 1 0 3 3 0 2 0 0 0 2 0	2 2 1 5 0 3 3 1 1 0 2 0 0	4 1 0 0 1 0 3 3 0 1 0 0 0 1 1 0 0	BS 2 1 3 0 0 0 0 0 0 0 1 1 1 0 0 0 8	BA 0 0 1 1 1 1 1 0 0 0 0 0 0 0 0 0 0 0 3	+/- 16 8 26 6 17 0 -4 6 8 -7 8 -3 -1 16	2 <sup>nd</sup>	FG% 3PT% FG% 3PT% FT% FG% 3PT% FT%	11-31 3-15 4-5 14-25 4-12 11-15 25-56 7-27 15-20	35.59 20.09 809 56.09 33.39 73.39 44.69 25.99 75.09
NO. Name 2 Jaylin William 5 Chris Moore 44 Dylan Cardwd 12 Zep Jasper 10 K.D. Johnson 21 Yohan Traore 22 Allen Flanigan 10 Chance West 23 Babatunde Å 3 Tre Donaldso 24 Lior Berman 25 Chandler Leoj Team	F ell C n Jr. G G n ry singbola n	Min 25:22 22:07 19:50 18:53 16:36 22:49 11:53 22:40 16:44 08:17 11:32 02:42	FG M-A 4-8 4-7 3-3 2-6 4-7 4-8 0-1 2-5 2-5 0-3 0-3 0-0 0-0 25-56	3P M-A 2-5 3-4 0-0 0-2 2-5 0-1 0-2 0-1 0-2 0-1 0-2 0-0 0-0 7-27	M-A 4-6 3-3 0-0 0-1 6-7 0-0 1-2 1-1 0-0 0-0 0-0 0-0 0-0 15-20	OR 3 1 1 0 0 1 0 1 0 0 1 0 0 1 0 0 1 1 0 0 1 1 0 0 1 1 0 1 1 0 1 1 0 1 1 0 1 1 0 1 0 1 1 0 0 1 0 0 1 0 0 1 0 0 1 0 0 0 1 0 0 0 1 0 0 0 1 0 0 0 0 1 0 0 0 1 0 0 0 1 0 0 0 1 0 0 0 1 0 0 0 1 0 0 0 1 0 0 0 1 1 0 0 0 0 0 0 1 1 0 0 0 0 0 0 0 0 0 0 0 0 0	DR 5 6 2 3 0 1 1 4 0 0 0 1 0 2 25	TOT 8 7 3 3 0 2 1 5 0 0 1 1 0 6 37	PF 1 2 3 3 1 3 4 0 1 1 1 1 1 1 2 1 2 1	FD 4 3 1 0 1 4 0 1 4 0 1 3 0 0 0 0 0 0 1 17 17	14 14 6 4 8 16 0 5 5 0 0 0 0 0 0 0 72	4 3 0 3 1 1 1 0 3 3 0 2 0 0 0 0 20 Te	2 2 1 5 0 3 3 1 1 1 0 2 0 0 0 0 20	4 1 1 0 0 1 0 3 3 0 1 0 0 0 1 1 0 0 0 1 1 4 1 4 1 1 0 1 0	BS 2 1 3 0 0 0 0 0 0 0 1 1 0 0 0 0 1 1 0 0 0 8 Foul	BA 0 0 0 1 1 1 1 1 0 0 0 0 0 0 0 0 0 0 0	+/- 16 8 26 6 17 0 -4 6 8 -7 8 -3 -1 16	2 <sup>nd</sup>	FG% 3PT% FG% 3PT% FT% FG% 3PT% FT%	11-31 3-15 4-5 14-25 4-12 11-15 25-56 7-27 15-20	35.59 20.09 809 56.09 33.39 73.39 44.69 25.99 75.09
NO. Name 2 Jaylin William 5 Chris Moore 44 Dylan Cardwe 12 Zep Jasper 0 K.D. Johnson 21 Yohan Traore 22 Allen Flanigan 10 Chance West 23 Babatunde A4 3 Tre Donaldso 4 Lior Berman 25 Chandler Leoj Team Totals	F ell C n Jr. G G h ry kingbola n pard TSU	Min 25:22 22:07 19:50 18:53 16:36 22:49 11:53 22:49 11:53 22:49 11:53 22:49 16:44 08:17 11:32 02:42 00:35	FG M-A 4-8 4-7 3-3 2-6 4-7 4-8 4-7 4-8 0-1 2-5 2-5 0-3 0-0 0-0 25-56 B	3P M-A 2-5 3-4 0-0 0-2 2-5 0-1 0-2 0-1 0-2 0-0 0-0 0-0 7-27 Poin	M-A 4-6 3-3 0-0 0-1 6-7 0-0 1-2 1-1 0-0 0-0 0-0 0-0 0-0 15-20 ts from	OR 3 1 1 0 0 1 0 1 0 0 1 0 0 1 0 0 1 1 0 0 1 1 0 0 1 1 0 1 1 0 1 1 0 1 1 0 1 1 0 1 0 1 1 0 0 1 0 0 1 0 0 1 0 0 1 0 0 0 1 0 0 0 1 0 0 0 1 0 0 0 0 1 0 0 0 1 0 0 0 1 0 0 0 1 0 0 0 1 0 0 0 1 0 0 0 1 0 0 0 1 1 0 0 0 0 0 0 1 1 0 0 0 0 0 0 0 0 0 0 0 0 0	DR 5 6 2 3 0 1 1 1 4 0 0 0 1 0 2 25 75	TOT 8 7 3 0 2 1 5 0 0 1 1 0 6 37 SU A	PF 1 2 3 3 1 3 1 1 3 4 0 1 1 1 1 0 21	FD 4 3 1 0 1 4 0 1 4 0 1 3 0 0 0 0 0 0 1 17 17	14 14 6 4 8 16 0 5 5 0 0 0 0 0 0 0 72	4 3 1 1 0 3 3 0 2 0 0 0 2 0 0 0 2 0 0 0 2 0 0 0 0	2 2 1 5 0 3 3 1 1 1 0 2 0 0 0 20 20 Peri	4 1 1 0 1 0 1 0 1 0 0 1 0 0 1 1 0 0 1 1 0 0 1 1 0 0 1 1 0 0 1 0 1 0 0 1 0 0 1 0 0 1 0 0 1 0 0 1 0 0 0 1 0 0 0 0 1 0	BS           2           1           3           0           0           0           0           0           1           0	BA 0 0 1 1 1 1 1 0 0 0 0 0 0 0 0 0 0 0 0	+/- 16 8 26 6 17 0 -4 6 8 -7 8 -3 -1 16	2 <sup>nd</sup>	FG% 3PT% FG% 3PT% FT% FG% 3PT% FT%	11-31 3-15 4-5 14-25 4-12 11-15 25-56 7-27 15-20	35.59 20.09 809 56.09 33.39 73.39 44.69 25.99 75.09
NO. Name 2 Jaylin William 5 Chris Moore 4 Dylan Cardwe 1 Wendell Gree 12 Zep Jasper 0 K.D. Johnson 21 Yohan Traore 22 Allen Flanigan 10 Chance West 23 Babatunde Ak 3 Tre Donaktos 24 Lior Berman 25 Chandler Leop Team Totals Biggest lead	F all C n Jr. G G in Jr. G n rry singbola n pard 2 (2 <sup>nd</sup> 18:24)	Min 25:22 22:07 19:50 18:53 16:36 22:49 11:53 22:49 11:53 22:49 11:53 22:49 16:44 08:17 11:32 02:42 00:35	FG M-A 4-8 4-7 3-3 2-6 4-7 4-8 4-7 4-8 4-7 4-8 0-1 2-5 2-5 0-3 0-0 0-0 25-56 B 3:49)	3P M-A 2-5 3-4 0-0 0-2 2-5 0-1 0-2 0-1 0-2 0-0 0-0 0-0 7-27 Poin	M-A 4-6 3-3 0-0 0-1 6-7 0-0 1-2 1-1 0-0 0-0 0-0 0-0 0-0 0-0 15-20 ts from overs	OR 3 1 1 0 0 1 0 1 0 0 1 0 0 1 0 0 1 1 0 0 1 1 0 0 1 1 0 1 1 0 1 1 0 1 1 0 1 1 0 1 0 1 1 0 0 1 0 0 1 0 0 1 0 0 1 0 0 0 1 0 0 0 1 0 0 0 1 0 0 0 0 1 0 0 0 1 0 0 0 1 0 0 0 1 0 0 0 1 0 0 0 1 0 0 0 1 0 0 0 1 1 0 0 0 0 0 0 1 1 0 0 0 0 0 0 0 0 0 0 0 0 0	DR 5 6 2 3 0 1 1 1 4 0 0 0 1 0 2 25 25 7 5 22 25	TOT 8 7 3 3 0 2 1 5 0 0 1 1 0 6 37 5 5 0 4 5 5 5 0 0 1 1 5 5 0 0 1 5 5 5 6 6 6 7 7 5 5 6 6 7 7 7 7 7 7 7 7 7 7 7 7 7	PF 1 2 3 3 1 3 4 0 1 1 1 1 1 1 2 1 2 1	FD 4 3 1 0 1 4 0 1 3 0 0 0 0 0 1 7 P	14 14 6 4 8 16 0 5 5 0 0 0 0 0 0 72	4 3 0 3 1 1 1 0 3 3 0 2 0 0 0 2 0 0 0 2 0 0 0 7 6 0 2 0 0 0 1 1 5 1 1 1 1 0 2 0 0 0 1 1 1 1 1 1 1 1 1 1 1	2 2 1 5 0 3 3 1 1 1 0 2 0 0 0 20 echn st 2	4 1 1 0 1 0 3 3 0 1 0 0 1 0 0 1 1 0 0 0 1 1 0 0 1 1 0 0 1 0 0 1 0 1 0 0 1 0 0 1 0 0 1 0 0 1 0 0 1 0 0 1 0 0 1 0 0 1 0 0 1 0 0 0 1 0 0 0 1 0 0 0 0 1 0 0 0 0 0 1 0 0 0 0 0 1 0	BS         2           1         3           0         0           0         0           0         1           1         0           0         0           8         Foul           Foul         TC	BA 0 0 1 1 1 1 1 0 0 0 0 0 0 0 0 0 0 0 0	+/- 16 8 26 6 17 0 -4 6 8 -7 8 -3 -1 16	2 <sup>nd</sup>	FG% 3PT% FG% 3PT% FT% FG% 3PT% FT%	11-31 3-15 4-5 14-25 4-12 11-15 25-56 7-27 15-20	35.59 20.09 809 56.09 33.39 73.39 44.69 25.99 75.09
No. Name 2 Jaylin William 5 Chris Moore 4 Dylan Cardwd 1 Wendell Gree 1 Zep Jasper 0 K.D. Johnson 1 Yohan Traore 22 Allen Flanigan 10 Chance West 23 Babatunde Ab 3 Tre Donaldso 24 Lior Berman 25 Chandler Leop Team Totals Biggest lead Best Scoring Run	F all C n Jr. G G in Jr. G n rry singbola n pard 2 (2 <sup>nd</sup> 18:24)	Min 25:22 22:07 19:50 18:53 16:36 22:49 11:53 22:40 16:44 08:17 11:32 02:42 00:35 <b>AU</b> 21 (2 <sup>nd</sup>	FG M-A 4-8 4-7 3-3 2-6 4-7 4-8 4-7 4-8 4-7 4-8 0-1 2-5 2-5 0-3 0-0 0-0 25-56 B 3:49)	ЗР м-А 2-5 3-4 0-0 0-2 2-5 0-1 0-2 2-5 0-1 0-2 0-1 0-2 0-0 0-2 0-2 0-2 0-2 2-5 0-1 0-2 0-2 0-2 0-2 0-2 0-2 0-2 0-2	M-A 4-6 3-3 0-0 0-1 6-7 0-0 1-2 1-1 0-0 0-0 0-0 0-0 0-0 0-0 15-20 ts from overs	OR 3 1 1 0 0 1 0 1 0 0 1 0 0 1 0 0 4 12 0	DR 5 6 2 3 0 1 1 1 4 0 0 0 1 1 1 4 0 0 0 1 2 25 7 5 2 2 5 3 3	TOT 8 7 3 3 0 2 1 5 0 0 1 1 0 6 37 5 5 0 4 5 5 5 0 0 1 1 5 5 0 0 1 5 5 5 6 6 6 7 7 5 5 6 6 7 7 7 7 7 7 7 7 7 7 7 7 7	PF 1 2 3 3 1 3 4 0 1 1 1 1 1 1 0 21	FD 4 3 1 0 1 4 0 1 3 0 0 0 0 0 1 7 P	14 14 6 4 8 16 0 5 5 0 0 0 0 0 0 0 72	4 3 0 3 1 1 1 0 3 3 0 2 0 0 0 2 0 0 0 2 0 0 0 7 6 0 2 0 0 0 1 1 5 1 1 1 1 0 2 0 0 0 1 1 1 1 1 1 1 1 1 1 1	2 2 1 5 0 3 3 1 1 1 0 2 0 0 0 20 echn st 2	4 1 1 0 1 0 1 0 1 0 0 1 0 0 1 1 0 0 1 1 0 0 1 1 0 0 1 1 0 0 1 0 1 0 0 1 0 0 1 0 0 1 0 0 1 0 0 1 0 0 0 1 0 0 0 0 1 0	BS           2           1           3           0           0           0           0           0           1           0	BA 0 0 1 1 1 1 1 0 0 0 0 0 0 0 0 0 0 0 0	+/- 16 8 26 6 17 0 -4 6 8 -7 8 -3 -1 16	2 <sup>nd</sup>	FG% 3PT% FG% 3PT% FT% FG% 3PT% FT%	11-31 3-15 4-5 14-25 4-12 11-15 25-56 7-27 15-20	35.59 20.09 809 56.09 33.39 73.39 44.69 25.99 75.09
5 Chris Moore 44 Dylan Cardwe 1 Wendell Gree 12 Zep Jasper 0 K.D. Johnson 21 Yohan Traore 22 Allen Flanigan 10 Chance West 23 Babatunde Ak 3 Tre Donaldso 24 Lior Berman 25 Chandler Leop	F all C n Jr. G G y ry viry viry viry viry viry viry viry	Min 25:22 22:07 19:50 18:53 16:36 22:40 11:53 22:40 16:44 08:17 11:32 02:42 00:35 02:42 00:35 02:42 00:35	FG M-A 4-8 4-7 3-3 2-6 4-7 4-8 4-7 4-8 4-7 4-8 0-1 2-5 2-5 0-3 0-0 0-0 25-56 B 3:49)	3P M-A 2-5 3-4 0-0 0-2 2-5 3-4 0-2 0-2 0-1 0-2 0-1 0-2 0-1 0-2 0-1 0-2 0-1 0-2 0-1 0-2 0-1 0-2 0-2 0-1 0-2 0-2 0-2 0-1 0-2 0-2 0-2 0-2 0-1 0-2 0-2 0-2 0-2 0-2 0-2 0-2 0-2	MA           4-6           3-3           0-0           0-1           6-7           0-0           1-1           0-0           0-0           0-1           1-2           1-1           0-0           0-0           0-0           0-0           15-20           ts from           overs t	OR 3 1 1 0 0 1 0 1 0 1 0 0 1 0 0 1 0 0 1 0 1 0 0 1 0 0 1 0 1 0 0 1 0 1 0 0 1 0 0 1 0 0 1 0 0 1 0 0 1 0 0 0 1 0 0 0 1 0 0 0 1 0 0 0 0 0 1 0 0 0 0 0 0 0 0 0 0 0 0 0	DR 5 6 2 3 0 1 1 1 4 0 0 0 1 0 0 1 0 2 25 7 5 2 2 5 7 5 2 3 3 7 5 3 3 8 1	TOT 8 7 3 3 0 2 1 5 0 0 1 1 5 0 0 1 1 0 6 37 <b>SU</b> <b>A</b> <b>B</b> <b>B</b> <b>C</b> <b>C</b> <b>C</b> <b>C</b> <b>C</b> <b>C</b> <b>C</b> <b>C</b>	PF 1 2 3 3 1 3 4 0 1 1 1 1 1 1 1 1 2 3 3 1 3 4 0 1 1 1 1 1 1 1 1 1 1 1 1 1	FD 4 3 1 0 1 4 0 1 4 0 1 3 0 0 0 0 0 0 1 7 1 7 1 1 4 0 1 1 4 0 1 1 4 0 1 1 1 1 1 1 1 1 1 1 1 1 1	14 14 6 4 8 16 0 5 5 0 0 0 0 0 0 72	4 3 0 3 1 1 0 3 3 0 2 0 0 0 2 0 0 0 2 0 0 0 2 0 0 0 2 0 0 0 2 0 0 0 2 0 0 0 2 0 0 0 2 0 0 2 0 1 2 1 1 2 2 0 1 2 1 2	2 2 1 5 0 3 3 1 1 0 2 0 0 0 20 20 echn st 2 7	4 1 1 0 1 0 3 3 0 1 0 0 1 0 0 1 1 0 0 0 1 1 0 0 1 1 0 0 1 0 0 1 0 1 0 0 1 0 0 1 0 0 1 0 0 1 0 0 1 0 0 1 0 0 1 0 0 1 0 0 1 0 0 0 1 0 0 0 1 0 0 0 0 1 0 0 0 0 0 1 0 0 0 0 0 1 0	BS         2           1         3         0           0         0         0           0         0         0           1         1         0           0         0         0           1         1         0           0         0         0	BA 0 0 0 1 1 1 1 0 0 0 0 0 0 0 0 0 0 0 0	+/- 16 8 26 6 17 0 -4 6 8 -7 8 -3 -1 16	2 <sup>nd</sup>	FG% 3PT% FG% 3PT% FT% FG% 3PT% FT%	11-31 3-15 4-5 14-25 4-12 11-15 25-56 7-27 15-20	35.5% 20.0% 80% 73.3% 73.3% 73.3% 73.5% 75.0% 75.0%

# 2022 23 BOX SCORES

## GAME FIVE | NO. 13 AUBURN 85, BRADLEY 64

NC	تمم					,		Brac 22 Ha	ketba Iley i ard Ro 23 Me	at A ck Ca	ubu	urn Can								Game Du	me: 6:00 uration: 2 ndance: 9
Prodi	ey - 64		Ro	ord: 3-	,												c	Official	s: Bill Elk, Lando	in Brandes,	, Alfred Sn
sraui	ey - 64		ne	FG	2 3P	FT	Re	noc	nde	Fo	ıle					Blo	rks		Shoot	ing By P	eriod
NO.	Name		Min	M-A	M-A	M-A	OR		тот	PF		TP	AS	то	ST	BS	BA	+/-	1 <sup>st</sup> FG%	12-26	46.2
14	Malevy Leons	F	31:44	3-6	1-2	4-4	1	2	3	0	4	11	0	0	1	1	1	-24	3PT%	5-14	35.7
35	Darius Hannah	F	23:30	2-5	0-0	0-0	1	2	3	4	2	4	0	2	1	0	0	-22	FT%	3-6	50'
10	Connor Hickman	G	28:06	6-12	3-5	0-0	0	1	1	2	1	15	3	3	0	0	1	-18	2nd FG%	12-30	40.0
21	Duke Deen	G	31:44	6-15	3-9	0-0	1	0	1	3	2	15	4	3	2	0	2	-15	3PT%	3-10	30.0
23	Ville Tahvanainen	G	29:46	3-10	1-8	0-0	2	3	5	2	2	7	1	1	0	0	0	-19	FT%	5-7	71.4
34	Connor Linke		16:44	0-0	0-0	0-0	0	3	3	5	0	0	1	2	0	0	0	-10	GM EG%	24-56	42.9
1	James "Pop" Weathers		17:37	1-4	0-0	2-5	1	1	2	1	5	4	4	2	2	0	1	-9	3PT%	8-24	33.3
5	Christian Davis		08:14	2-2	0-0	0-0	0	1	1	0	0	4	0	0	0	0	0	-3	FT%	8-13	61.5
25	Goanar Biliew		10:53	1-1	0-0	2-4	0	2	2	1	3	4	1	0	0	0	0	10	Deer	Ball Reb	ounde: 3
12	Cade Hardtke		01:42	0-1	0-0	0-0	1	0	1	0	0	0	0	0	0	0	0	5	Deut	Dun noon	001103.1
-	2000.10000			• ·			2	2	4			0	-	2			-	-			
Tear																					
				24-56	8-24	8-13	_	17	26	18	19	64	14 T	15	6 ical	1 Foul	5 Is::N	-21 ONE			
Tota				24-56 cord: 5-1		8-13 FT	9	_	26	Fo	19 ouls	64	Т	15 echn	ical	Foul		ONE		ing By Pi	eriod
Tota lubu	rn - 85 Name		Min	FG M-A	3Р м-а	FT M-A	9 Re	17 ebou	26 Inds	Fc		64 TP	AS	15 echn	ical ST	Foul	IS::N DCKS BA	ONE +/-	Shoot 1 <sup>st</sup> FG%	ing By Po 17-29	
Tota	rn - 85 Name Jaylin Williams	F	Min 18:40	FG M-A 4-6	3P M-A 2-3	FT M-A 1-2	9 8 0R 1	17 ebou DR 3	26 Inds TOT 4	Fc PF 3	ouls FD	64 TP 11	AS 3	15 echn TO	ical	Foul Blc BS 0	IS::N	+/-	1 <sup>st</sup> FG% 3PT%	17-29 6-13	58.6 46.2
Tota	nr - 85 Name Jaylin Williams Johni Broome	F	Min	FG M-A 4-6 5-8	3P M-A 2-3 0-1	FT M-A	9 Re OR 1 2	17 bou DR 3 7	26 Inds TOT 4 9	Fc PF 3 2	Puls FD 1 5	64 TP 11 14	AS	15 echn 10 1	ical ST 0 1	Foul Blo BS	IS::N DCKS BA 0 0	+/- 12 9	1 <sup>st</sup> FG%	17-29	58.6 46.2
NO.	rn - 85 Name Jaylin Williams Johni Broome Chris Moore	F	Min 18:40 16:56 17:14	FG M-A 4-6 5-8 1-2	3P M-A 2-3 0-1 0-1	FT M-A 1-2 4-5 0-0	9 8 0R 1	17 bou DR 3 7 0	26 Inds TOT 4 9 0	Fc PF 3	ouls FD 1 5 0	64 11 14 2	T AS 3 2 1	15 echn 1 1 1 0	0 1 0	Foul Blc BS 0	IS::N	+/- 12 9 27	1 <sup>st</sup> FG% 3PT%	17-29 6-13	58.6 46.2 83.3
NO.	is m - 85 Name Jaylin Williams Johni Broome Chris Moore Wendell Green Jr.	F F G	Min 18:40 16:56 17:14 23:56	FG M-A 4-6 5-8	3P M-A 2-3 0-1	FT M-A 1-2 4-5 0-0 2-3	9 Re OR 1 2	17 bou DR 3 7 0 3	26 Inds TOT 4 9 0 3	Fc PF 3 2	Puls FD 1 5	64 11 14 2 14	<b>AS</b> 3 2 1 6	15 echn 1 1 1 0 4	0 1 3	Foul BIC BS 0 3 1 0	DCKS BA 0 0 0 0 0	+/- 12 9 27 15	1 <sup>st</sup> FG% 3PT% FT%	17-29 6-13 5-6	58.6 46.2 83.3 53.8
NO. 2 4 5	Is nn - 85 Jaylin Williams Johni Broome Chris Moore Wendell Green Jr. Zep Jasper	F F G	Min 18:40 16:56 17:14	FG M-A 4-6 5-8 1-2	3P M-A 2-3 0-1 0-1	FT M-A 1-2 4-5 0-0 2-3 0-0	9 9 0R 1 2 0	17 bou DR 3 7 0 3 0	26 Inds TOT 4 9 0 3 0	Fc PF 3 2 3 1	FD 1 5 0 3 0	64 11 14 2	T AS 3 2 1	15 echn 1 1 1 0 4 1	ical 5T 0 1 0 3 0	Foul Blc BS 0 3 1	DCKS BA 0 0 0	+/- 12 9 27	1 <sup>st</sup> FG% 3PT% FT% 2 <sup>nd</sup> FG%	17-29 6-13 5-6 14-26	58.6 46.2 83.3 53.8 50.0
NO. 2 4 5 1	Is nn - 85 Name Jaylin Wiliams Johni Broome Chris Moore Wendell Green Jr. Zep Jasper K.D. Johnson	F F G	Min 18:40 16:56 17:14 23:56 16:06 19:42	<b>FG</b> <b>M-A</b> 4-6 5-8 1-2 5-10 1-1 5-8	3P M-A 2-3 0-1 0-1 2-4 1-1 1-2	FT M-A 1-2 4-5 0-0 2-3	9 Re OR 1 2 0 0	17 bou DR 3 7 0 3 0 2	26 TOT 4 9 0 3 0 2	Fc PF 3 2 3 1	FD 1 5 0 3 0 3	64 <b>TP</b> 11 14 2 14 3 13	<b>AS</b> 3 2 1 6	15 echn 1 1 1 1 0 4 1 2	0 1 3	Foul BIC BS 0 3 1 0	0 0 0 0 0 0 0 0 0 0	+/- 12 9 27 15	1 <sup>st</sup> FG% 3PT% FT% 2 <sup>nd</sup> FG% 3PT%	17-29 6-13 5-6 14-26 2-4	58.6 46.2 83.3 53.8 50.0 71.4
NO. 2 4 5 1 12	Is nn - 85 Jaylin Williams Johni Broome Chris Moore Wendell Green Jr. Zep Jasper	F F G	Min 18:40 16:56 17:14 23:56 16:06	FG M-A 4-6 5-8 1-2 5-10 1-1	3P M-A 2-3 0-1 0-1 2-4 1-1	FT M-A 1-2 4-5 0-0 2-3 0-0	9 8 0 0 1 2 0 0 0 0 0	17 bou DR 3 7 0 3 0	26 Inds TOT 4 9 0 3 0	Fc PF 3 2 3 1	FD 1 5 0 3 0	64 11 14 2 14 3	<b>AS</b> 3 2 1 6 0	15 echn 1 1 1 0 4 1	ical ST 0 1 0 3 0	Foul BS 0 3 1 0 0	0 0 0 0 0 0 0 0 0	+/- 12 9 27 15 29	1 <sup>st</sup> FG% 3PT% FT% 2 <sup>nd</sup> FG% 3PT% FT%	17-29 6-13 5-6 14-26 2-4 10-14	58.6 46.2 83.3 53.8 50.0 71.4 56.4
NO. 2 4 5 1 12 0	Is nn - 85 Name Jaylin Wiliams Johni Broome Chris Moore Wendell Green Jr. Zep Jasper K.D. Johnson	F F G	Min 18:40 16:56 17:14 23:56 16:06 19:42	<b>FG</b> <b>M-A</b> 4-6 5-8 1-2 5-10 1-1 5-8	3P M-A 2-3 0-1 0-1 2-4 1-1 1-2	FT M-A 1-2 4-5 0-0 2-3 0-0 2-3	9 8 0 0 1 2 0 0 0 0 0 0	17 bou DR 3 7 0 3 0 2	26 TOT 4 9 0 3 0 2	FC PF 3 2 3 1 1 2	FD 1 5 0 3 0 3	64 <b>TP</b> 11 14 2 14 3 13	T AS 3 2 1 6 0 0	15 echn 1 1 1 1 0 4 1 2	iical ST 0 1 0 3 0 1 1	Foul BIC BS 0 3 1 0 0 0	0 0 0 0 0 0 0 0 0 0	+/- 12 9 27 15 29 -4	1 <sup>st</sup> FG% 3PT% FT% 2 <sup>nd</sup> FG% 3PT% FT% GM FG%	17-29 6-13 5-6 14-26 2-4 10-14 31-55	58.6 46.2 83.3 53.8 50.0 71.4 56.4 47.1
NO. 2 4 5 1 12 0 22	Is m - 85 Name Johni Broome Chris Moore Wendell Green Jr. Zep Jasper K.D. Johnson Allen Flanigan Dylan Cardwell Charce Westry	F F G	Min 18:40 16:56 17:14 23:56 16:06 19:42 21:05 20:48 17:12	<b>FG</b> <b>M-A</b> 4-6 5-8 1-2 5-10 1-1 5-8 3-7 3-4 2-4	3P M-A 2-3 0-1 0-1 2-4 1-1 1-2 2-3	FT M-A 1-2 4-5 0-0 2-3 0-0 2-3 4-4	9 8 0 0 0 0 0 0 0 1 1 2 0 0 0 0 1 1 2 0 0 0 1 1 2 0 0 0 1 1 2 0 0 0 1 1 2 0 0 1 1 1 2 0 0 1 1 1 2 1 1 1 1 2 1 1 1 1 1 1 1 1 1 1 1 1 1	17 2000 20 5 0 20 5 0	26 100 100 100 100 100 100 100 100 100 10	Fc PF 3 2 3 1 1 2 1 1 2 1 1 3	FD 1 5 0 3 0 3 2 0 2	64 11 14 2 14 3 12 6 5	T AS 3 2 1 6 0 1	15 echn 1 1 1 1 1 2 3 0 0 0	ical ST 0 1 0 3 0 1 1 1 0 2	Foul BIC BS 0 3 1 0 0 0 0 1	0 0 0 0 0 0 0 0 0 0 0 0 0 0 0 0 0 0 0	ONE +/- 12 9 27 15 29 -4 -1 15 -4	1 <sup>st</sup> FG% SPT% FT% 2 <sup>nd</sup> FG% 3PT% FT% GM FG% 3PT% FT%	17-29 6-13 5-6 14-26 2-4 10-14 31-55 8-17	58.6 46.2 83.3 53.8 50.0 71.4 56.4 47.1 75.0
NO. 2 4 5 1 12 0 22 44	is m - 85 Jaylin Williams Johni Broome Chris Moore Wendell Green Jr. Zep Jasper K.D. Johnson Allen Flanigan Dylan Cardwell Chance Westry Yohan Traore	F F G	Min 18:40 16:56 17:14 23:56 16:06 19:42 21:05 20:48 17:12 21:20	FG M-A 4-6 5-8 1-2 5-10 1-1 5-8 3-7 3-4	3P M-A 2-3 0-1 0-1 2-4 1-1 1-2 2-3 0-0	FT M-A 1-2 4-5 0-0 2-3 0-0 2-3 4-4 0-0	9 8 0 0 0 0 0 0 0 1 3	117 2000 200 200 200 200 200 200 2	26 Inds TOT 4 9 0 3 0 2 3 8 0 2 3 8 0 2	Fc PF 3 2 3 1 1 1 2 1 1 3 0	PDUIS FD 1 5 0 3 0 3 2 0 2 2 2	64 11 14 2 14 3 13 12 6 5 5	<b>AS</b> 3 2 1 6 0 0 1 1 3 1 1	15 echn 1 1 1 1 1 1 2 3 0	ical ST 0 1 0 3 0 1 1 1 0 2 0	Foul BIC BS 0 3 1 0 0 0 1 0 0	DCks BA 0 0 0 0 0 0 0 1 0 0 0	ONE +/- 12 9 27 15 29 -4 -1 15 -4 -1 15 -4 9 9	1 <sup>st</sup> FG% SPT% FT% 2 <sup>nd</sup> FG% 3PT% FT% GM FG% 3PT% FT%	17-29 6-13 5-6 14-26 2-4 10-14 31-55 8-17 15-20	58.6 46.2 83.3 53.8 50.0 71.4 56.4 47.1 75.0
NO. 2 4 5 1 12 0 22 44 10	rs - 85 Name Jaylin Williams Johni Broome Chris Moore Wendell Green Jr. Zep Jasper K.D. Johnson Alten Flanigan Dylan Cardwell Dylan Cardwell Dylan Cardwell Trei Donaktson	F F G	Min 18:40 16:56 17:14 23:56 16:06 19:42 21:05 20:48 17:12 21:20 05:30	Cord: 5-1 FG M-A 4-6 5-8 1-2 5-10 1-1 5-8 3-7 3-4 2-4 2-5 0-0	3P M-A 2-3 0-1 0-1 2-4 1-1 1-2 2-3 0-0 0-1	FT M-A 1-2 4-5 0-0 2-3 0-0 2-3 4-4 0-0 1-1	9 Re 0R 0 0 0 0 0 0 0 0 1 3 0	17 2000 20 5 0 20 5 0	26 Inds TOT 4 9 0 3 0 2 3 8 0	Fc PF 3 2 3 1 1 2 1 1 2 1 1 3	FD 1 5 0 3 0 3 2 0 2	64 11 14 2 14 3 12 6 5	<b>AS</b> 3 2 1 6 0 0 1 3 1	15 echn 1 1 1 1 1 1 2 3 0 0 0 0 1	ical ST 0 1 0 3 0 1 1 1 0 2	Foul Blc BS 0 3 1 0 0 0 1 0 0 0 1 0 0	00000000000000000000000000000000000000	ONE +/- 12 9 27 15 29 -4 -1 15 -4	1 <sup>st</sup> FG% SPT% FT% 2 <sup>nd</sup> FG% 3PT% FT% GM FG% 3PT% FT%	17-29 6-13 5-6 14-26 2-4 10-14 31-55 8-17 15-20	58.6 46.2 83.3 53.8 50.0 71.4 56.4 47.1 75.0
<b>NO</b> . 2 4 5 1 12 0 22 44 10 21	is m - 85 Jaylin Williams Johni Broome Chris Moore Wendell Green Jr. Zep Jasper K.D. Johnson Allen Flanigan Dylan Cardwell Chance Westry Yohan Traore	F F G	Min 18:40 16:56 17:14 23:56 16:06 19:42 21:05 20:48 17:12 21:20	<b>FG</b> <b>M-A</b> 4-6 5-8 1-2 5-10 1-1 5-8 3-7 3-4 2-4 2-5	3P M-A 2-3 0-1 0-1 2-4 1-1 1-2 2-3 0-0 0-1 0-1 0-1	FT M-A 1-2 4-5 0-0 2-3 0-0 2-3 4-4 0-0 1-1 1-2	9 8 0 0 0 0 0 0 0 0 0 0 0 0 0	117 2000 200 200 200 200 200 200 2	26 Inds TOT 4 9 0 3 0 2 3 8 0 2 3 8 0 2	Fc PF 3 2 3 1 1 1 2 1 1 3 0	PDUIS FD 1 5 0 3 0 3 2 0 2 2 2	64 11 14 2 14 3 13 12 6 5 5	<b>AS</b> 3 2 1 6 0 0 1 1 3 1 1	15 echn 1 1 1 1 1 1 2 3 0 0 0 0	ical ST 0 1 0 3 0 1 1 1 0 2 0	<b>Bic</b> <b>Bic</b> <b>Bic</b> <b>Bic</b> <b>Bic</b> <b>Bic</b> <b>Bic</b> <b>Bic</b> <b>Bic</b> <b>Bic</b> <b>Bic</b> <b>Bic</b> <b>Bic</b> <b>Bic</b> <b>Bic</b> <b>Bic</b> <b>Bic</b> <b>Bic</b> <b>Bic</b> <b>Bic</b> <b>Bic</b> <b>Bic</b> <b>Distance</b> <b>Distance</b> <b>Distance</b> <b>Distance</b> <b>Distance</b> <b>Distance</b> <b>Distance</b> <b>Distance</b> <b>Distance</b> <b>Distance</b> <b>Distance</b> <b>Distance</b> <b>Distance</b> <b>Distance</b> <b>Distance</b> <b>Distance</b> <b>Distance</b> <b>Distance</b> <b>Distance</b> <b>Distance</b> <b>Distance</b> <b>Distance</b> <b>Distance</b> <b>Distance</b> <b>Distance</b> <b>Distance</b> <b>Distance</b> <b>Distance</b> <b>Distance</b> <b>Distance</b> <b>Distance</b> <b>Distance</b> <b>Distance</b> <b>Distance</b> <b>Distance</b> <b>Distance</b> <b>Distance</b> <b>Distance</b> <b>Distance</b> <b>Distance</b> <b>Distance</b> <b>Distance</b> <b>Distance</b> <b>Distance</b> <b>Distance</b> <b>Distance</b> <b>Distance</b> <b>Distance</b> <b>Distance</b> <b>Distance</b> <b>Distance</b> <b>Distance</b> <b>Distance</b> <b>Distance</b> <b>Distance</b> <b>Distance</b> <b>Distance</b> <b>Distance</b> <b>Distance</b> <b>Distance</b> <b>Distance</b> <b>Distance</b> <b>Distance</b> <b>Distance</b> <b>Distance</b> <b>Distance</b> <b>Distance</b> <b>Distance</b> <b>Distance</b> <b>Distance</b> <b>Distance</b> <b>Distance</b> <b>Distance</b> <b>Distance</b> <b>Distance</b> <b>Distance</b> <b>Distance</b> <b>Distance</b> <b>Distance</b> <b>Distance</b> <b>Distance</b> <b>Distance</b> <b>Distance</b> <b>Distance</b> <b>Distance</b> <b>Distance</b> <b>Distance</b> <b>Distance</b> <b>Distance</b> <b>Distance</b> <b>Distance</b> <b>Distance</b> <b>Distance</b> <b>Distance</b> <b>Distance</b> <b>Distance</b> <b>Distance</b> <b>Distance</b> <b>Distance</b> <b>Distance</b> <b>Distance</b> <b>Distance</b> <b>Distance</b> <b>Distance</b> <b>Distance</b> <b>Distance</b> <b>Distance</b> <b>Distance</b> <b>Distance</b> <b>Distance</b> <b>Distance</b> <b>Distance</b> <b>Distance</b> <b>Distance</b> <b>Distance</b> <b>Distance</b> <b>Distance</b> <b>Distance</b> <b>Distance</b> <b>Distance</b> <b>Distance</b> <b>Distance</b> <b>Distance</b> <b>Distance</b> <b>Distance</b> <b>Distance</b> <b>Distance</b> <b>Distance</b> <b>Distance</b> <b>Distance</b> <b>Distance</b> <b>Distance</b> <b>Distance</b> <b>Distance</b> <b>Distance</b> <b>Distance</b> <b>Distance</b> <b>Distance</b> <b>Distance</b> <b>Distance</b> <b>Distance</b> <b>Distance</b> <b>Distance</b> <b>Distance</b> <b>Distance</b> <b>Distance</b> <b>Distance</b> <b>Distance</b> <b>Distance</b> <b>Distance</b> <b>Distance</b> <b>Distance</b> <b>Distance</b> <b>Distance</b> <b>Distance</b> <b>Distance</b> <b>Distance</b> <b>Distanc</b>	Docks BA 0 0 0 0 0 0 0 0 0 0 0 0 0 0 0 0 0 0	ONE +/- 12 9 27 15 29 -4 -1 15 -4 -1 15 -4 9 9	1 <sup>st</sup> FG% SPT% FT% 2 <sup>nd</sup> FG% 3PT% FT% GM FG% 3PT% FT%	17-29 6-13 5-6 14-26 2-4 10-14 31-55 8-17 15-20	58.6 46.2 83.3 53.8 50.0 71.4 56.4 47.1 75.0
NO. 2 4 5 1 12 0 22 44 10 21 3	is m - 85 Jaylin Williams Johni Broome Chris Moore Wendell Green Jr. Zep Jasper K.D. Johnson Allen Flanigan Dylan Cardwell Vahane Westry Yohan Traore Tre Donaidson Babatunde Akingbola	F F G	Min 18:40 16:56 17:14 23:56 16:06 19:42 21:05 20:48 17:12 21:20 05:30	Cord: 5-1 FG M-A 4-6 5-8 1-2 5-10 1-1 5-8 3-7 3-4 2-4 2-5 0-0	3P M-A 2-3 0-1 0-1 2-4 1-1 1-2 2-3 0-0 0-1 0-1 0-1 0-0	FT M-A 1-2 4-5 0-0 2-3 0-0 2-3 4-4 0-0 1-1 1-2 0-0	9 8 0 0 0 0 0 0 0 0 0 0 0 0 0	117 2000 200 200 200 200 200 200 2	26 TOT 4 9 0 3 0 2 3 8 0 2 0 2 0	Fc PF 3 2 3 1 1 2 1 1 3 0 2	Puls FD 1 5 0 3 0 3 2 0 2 2 0 2 2 0	64 <b>TP</b> 111 14 2 14 3 13 12 6 5 5 0	<b>AS</b> 321160011331100	15 echn 1 1 1 1 1 1 2 3 0 0 0 0 1	ical ST 0 1 0 3 0 1 1 0 2 0 0 0	<b>Bic</b> <b>Bic</b> <b>Bic</b> <b>Bic</b> <b>Bic</b> <b>Bic</b> <b>Bic</b> <b>Bic</b> <b>Bic</b> <b>Bic</b> <b>Bic</b> <b>Bic</b> <b>Bic</b> <b>Bic</b> <b>Bic</b> <b>Bic</b> <b>Bic</b> <b>Bic</b> <b>C</b> <b>C</b> <b>C</b> <b>C</b> <b>C</b> <b>C</b> <b>C</b> <b>C</b>	00000000000000000000000000000000000000	+/- 12 9 27 15 29 -4 -1 15 -4 9 2	1 <sup>st</sup> FG% SPT% FT% 2 <sup>nd</sup> FG% 3PT% FT% GM FG% 3PT% FT%	17-29 6-13 5-6 14-26 2-4 10-14 31-55 8-17 15-20	58.6 46.2 83.3 53.8 50.0 71.4 56.4 47.1 75.0

	BRD	AUB							
Biggest lead	o (181 oo oo)	26 (2 <sup>nd</sup> 2:04)			AUB	Period	by Pe	eriod S	coring
	- ( )	26 (2 2:04)	Turnovers	12	17		1st	2nd	TOT
Best Scoring Run	7(1st 2:10)	10(1st 17:38)	Paint	26	46	BRD	32	32	
Lead Changes		0	Second Chance	12	13	BRD	32	32	64
Times Tied		1	Fast Breaks	13	7	AUB	45	40	85
Time with Lead	00:00	39:30	Bench	12	41	AUB	40	40	85

## GAME SIX | NO. 13 AUBURN 43, NORTHWESTERN 42

N	таа						11/23	22 H	at N ard Roc 23 Mer	k Ca	ncun,	Cano								Game Du Attend	lance: 1, Offici
\ubu	rn - 43		Re	cord: 6-	0																
				FG	3P	FT	Re	bou	Inds		uls	TP	AS	то	ST	Blo	ocks	+/-		ng By Pe	eriod
	Name		Min	M·A	M-A	M-A	OR		TOT		FD					BS	BA	<b>T</b> /-	1 <sup>st</sup> FG%	5-27	18.5
2	Jaylin Williams	F	28:23	4-10	3-6	0-0	1	3	4	0	1	11	0	1	1	2	1	4	3PT%	2-11	18.2
4	Johni Broome	F	24:18	1-3	0-0	3-4	2	6	8	2	4	5	0	3	1	2	0	4	FT%	7-11	63.6
5	Chris Moore	F	15:17	0-4	0-1	0-0	1	0	1	3	0	0	0	1	0	0	0	-3	2nd FG%	8-23	34.8
1	Wendell Green J	lr. G	30:16	1-9	0-3	0-0	0	10	10	2	0	2	3	4	1	0	1	2	3PT%	3-10	30.0
12	Zep Jasper	G		0-2	0-1	2-3	0	1	1	1	1	2	0	1	0	0	1	-4	FT%	5-7	71.4
0	K.D. Johnson		25:05	2-8	1-5	7-7	0	1	1	3	8	12	1	1	1	0	2	5	GM FG%	13-50	26.0
22	Allen Flanigan		21:13	3-6	1-2	0-2	0	4	4	3	1	7	2	0	0	0	1	7	3PT%	5-21	23.4
44	Dylan Cardwell		15:42	2-4	0-0	0-0	3	2	5	2	0	4	1	1	0	2	0	-3	FT%	12-18	66.
10	Chance Westry		10:23	0-3	0-2	0-2	0	0	0	2	1	0	0	0	0	0	2	-2	Dead	Ball Rebo	ounds:
21	Yohan Traore		11:37	0-1	0-1	0-0	1	2	3	0	0	0	0	1	0	0	0	-3			
3	Tre Donaldson		02:51	0-0	0-0	0-0	0	0	0	0	0	0	0	1	0	0	0	-2			
Tea	m						5	2	7			0		0							
Tota	lls			13-50	5-21	12-18	13	31	44	18	16	43	7	14	4	6	8	1			
													Τe	chn	ical	Foul	s::N	ONE			
lorth	western - 42		Re	cord: 5-	1																
				FG	3P	FT	Re	bou	inds	Fo	uls	ΤР	AS	то	ST	Blo	ocks	+/-	Shooti	ng By Pe	eriod
NO.	Name		Min	M-A	M-A	M-A	OR	DR	тот	PF	FD		~5	10	51	BS	BA	<b>T</b> /-	1 <sup>st</sup> FG%	4-24	16.
10	Tydus Verhoeve	n F	20:51	1-2	0-1	0-2	0	4	4	2	1	2	0	0	1	2	0	-3	3PT%	0-12	0.0
31	Robbie Beran	F	36:58	1-9	0-5	0-0	2	6	8	2	4	2	0	1	1	1	1	-1	FT%	11-14	78.6
0	Boo Buie	G	37:05	3-13	0-6	0-0	1	4	5	2	1	6	3	3	2	0	3	-3	2 <sup>nd</sup> FG%	10-32	31.3
1	Chase Audige	G	31:32	4-14	1-4	1-2	1	2	3	3	1	10	0	1	2	3	0	-5	3PT%	2-12	16.
3	Ty Berry	G	26:07	2-9	1-6	4-4	1	2	3	2	3	9	0	1	1	0	1	-3	FT%	1-2	5
13	Brooks Barnhize	r	28:20	1-6	0-2	4-4	1	5	6	2	4	6	1	0	0	0	0	8	GM FG%	14-56	25.
34	Matthew Nichols	on	19:07	2-3	0-0	3-4	2	2	4	з	4	7	0	2	1	2	1	2	3PT%	2-24	8.3
Tear	n					•	1	2	3			0		0					FT%	12-16	75.0
Fota	ls			14-56	2-24	12-16	9	27	36	16	18	42	4	8	8	8	6	-1	Dead	Ball Rebo	ounds:
				•		•						-	Te	chn	ical	Foul	s::N	ONE			
		AUB	NW							_											
Diag	est lead 9	AUB (1 <sup>st</sup> 11:55) 6	NW		Point	s from		AU 9	BN		Pe	riod	by F	erio	d Sc	orin	g				

	AUB	NW							
			Points from	AUB	NW	Period	by Pr	ariod S	coring
Biggest lead	9 (1 <sup>st</sup> 11:55)	6 (2 <sup>nd</sup> 12:02)	Turnovers	9	9		1st	2nd	TOT
Best Scoring Run	10(2 <sup>nd</sup> 9:23)	7(1 <sup>st</sup> 2:35)	Paint	14	18				
Lead Changes		6	Second Chance	10	11	AUB	19	24	43
Times Tied		4	Fast Breaks	4	4	NW	19	23	42
Time with Lead	26:51	07:15	Bench	23	13	NW	19	23	42

## GAME SEVEN | NO. 13 AUBURN 65, SAINT LOUIS 60

N	Louis - 60		Ba	cord: 5-	2	c	Sa	aint L	ketbal Loui: 2 Nevill 23 Me	s at	Au ma, A	bur	n				Officia	als: Do	ug Sho		Game Du Attend	me: 2:00 PM iration: 2:02 lance: 9,121 Ron Groover
				FG	3P	FT	Re	bour	ahe	Foi	ule			1		Blo	cks		т	Shootir	ng By Pe	eriod
NO	Name		Min	M-A	M-A		OR		тот		FD	TP	AS	то	ST	BS	BA	+/-	1st	EG%	13-33	39.4%
3	Javonte Perkins	F	19:32	2-8	0-2	0-2	0	1	1	2	3	4	0	0	0	0	1	-10	ŧĽ	3PT%	4-10	40.0%
5	Francis Okoro	F	28:51	1-5	0-0	2-2	1	6	7	3	2	4	Ō	5	1	0	1	-5		FT%	3-3	100%
1	Yuri Collins	G	33:54	5-13	0-3	0-2	0	2	2	2	3	10	9	4	0	0	3	-1	200	FG%	12-32	37.5%
4	Javon Pickett	G	31:51	7-14	2-4	0-2	1	4	5	5	1	16	0	0	0	0	3	-8	2	3PT%	2-11	18.2%
24	Gibson Jimerson	G	33:19	4-11	4-9	0-0	0	6	6	1	1	12	0	0	1	0	0	-10		FT%	1-11	9.1%
10	Jake Forrester		08:23	2-3	0-0	1-3	2	2	4	4	2	5	1	2	0	2	0	-2	GN	IFG%	25-65	38.5%
20	Fred Thatch Jr.		24:13	2-6	0-1	0-2	2	5	7	2	2	4	2	0	3	0	2	-1	Giv	3PT%	6-21	28.6%
21	Sincere Parker		09.02	1-3	0-1	1-1	0	0	0	1	3	3	0	0	0	0	1	7		ET%	4-14	28.6%
22	Terrence Hargrove Jr.		10:55	1-2	0-1	0-0	1	1	2	0	0	2	1	1	0	0	0	5				unds: 4. 0
Tea		_	10.00			00	4	4	8	<u> </u>	Ů	0	·	0	<u> </u>	v		Ŭ	ł	Deau	ball Hebu	101105.4,0
Tota				25-65	6-21	4-14	11		42	20	17	60	13	12	5	2	11	-5	ł			
101	13	_		25-05	0-21	4-14		51	42	20	17	00		echn					1			
			-											ecnn	Ical	FOU	ISTIN	UNE	-			
Aubu	ım - 65	_	Re	cord: 7-	-							-			-			-	. —			
				FG M·A	3P M-A	FT		ebou	TOT	PF	FD	TP	AS	то	ST	BI	DCKS	+/-			ng By Pe	
	Name		Min			M-A													1 <sup>51</sup>	FG%	14-30	46.7%
2	Jaylin Williams	F	32:39	4-9	0-1	1-3	2	5	7	3	2	9 11	2	2	3	1	0	6		3PT%	3-10 5-6	30.0%
4	Johni Broome	F	23:04	4-14	0-1	3-4	2	6	8													83.3%
5														1	0	8	0	7		FT%		
	Chris Moore	F	13:01	1-2	0-0	1-2	0	0	0	1	1	3	0	0	0	0	0	-3	2 <sup>n0</sup>	FG%	10-29	34.5%
1	Wendell Green Jr.	G	32:55	7-14	2-6	1-2 6-8	0	0 4	0 4	1 2	1 6	3 22	0	0 3	0	0	0	-3 9	2 <sup>n0</sup>	FG% 3PT%	10-29 0-6	0.0%
12	Wendell Green Jr. Zep Jasper		32:55 15:52	7-14 1-2	2-6 0-1	1-2 6-8 0-0	0 0 0	0 4 0	0 4 0	1 2 1	1 6 1	3 22 2	0 1 1	0 3 0	01	0 0 0	0 1 0	-3 9 2	-	FG% 3PT% FT%	10-29 0-6 9-16	0.0%
12 22	Wendell Green Jr. Zep Jasper Allen Flanigan	G	32:55 15:52 26:59	7-14 1-2 3-9	2-6 0-1 1-5	1-2 6-8 0-0 0-0	0 0 0	0 4 0 9	0 4 0 10	1 2 1 2	1 6 1	3 22 2 7	0 1 1 2	0 3 0 1	0 1 1 0	0 0 0	0 1 0 0	-3 9 2 8	-	FG% 3PT% FT% FG%	10-29 0-6 9-16 24-59	0.0% 56.3% 40.7%
12 22 0	Wendell Green Jr. Zep Jasper Allen Flanigan K.D. Johnson	G	32:55 15:52 26:59 24:08	7-14 1-2 3-9 3-7	2-6 0-1 1-5 0-2	1-2 6-8 0-0 0-0 3-4	0 0 1 0	0 4 0 9	0 4 0 10	1 2 1 2 1	1 6 1 1 5	3 22 2 7 9	0 1 1	0 3 0 1	0 1 1 0 0	0 0 0 1	0 1 0 0	-3 9 2 8 3	-	FG% 3PT% FT% FG% 3PT%	10-29 0-6 9-16 24-59 3-16	0.0% 56.3% 40.7% 18.8%
12 22 0 44	Wendell Green Jr. Zep Jasper Allen Flanigan K.D. Johnson Dylan Cardwell	G	32:55 15:52 26:59 24:08 16:56	7-14 1-2 3-9 3-7 0-1	2-6 0-1 1-5 0-2 0-0	1-2 6-8 0-0 0-0 3-4 0-0	0 0 1 0 1	0 4 0 9 1 4	0 4 0 10 1 5	1 2 1 2 1 3	1 6 1 1 5 0	3 22 2 7 9 0	0 1 1 2 2 1	0 3 0 1 1 2	0 1 1 0 0 1	0 0 1 0	0 1 0 0 1 0	-3 9 2 8 3 -2	-	FG% 3PT% FT% FG% 3PT% FT%	10-29 0-6 9-16 24-59 3-16 14-22	0.0% 56.3% 40.7% 18.8% 63.6%
12 22 0 44 10	Wendell Green Jr. Zep Jasper Allen Flanigan K.D. Johnson Dylan Cardwell Chance Westry	G	32:55 15:52 26:59 24:08 16:56 07:05	7-14 1-2 3-9 3-7 0-1 1-1	2-6 0-1 1-5 0-2 0-0 0-0	1-2 6-8 0-0 0-0 3-4 0-0 0-1	0 0 1 0 1 0	0 4 0 9 1 4 1	0 4 0 10 1 5 1	1 2 1 2 1 3 1	1 6 1 5 0	3 22 7 9 0 2	0 1 1 2 2 1 0	0 3 0 1 1 2 0	0 1 1 0 0 1 0	0 0 1 0 1 0	0 1 0 0 1 0 0	-3 9 2 8 3 -2 -4	-	FG% 3PT% FT% FG% 3PT% FT%	10-29 0-6 9-16 24-59 3-16 14-22	0.0% 56.3% 40.7% 18.8%
12 22 0 44 10 21	Wendell Green Jr. Zep Jasper Allen Flanigan K.D. Johnson Dylan Cardwell Chance Westry Yohan Traore	G	32:55 15:52 26:59 24:08 16:56	7-14 1-2 3-9 3-7 0-1	2-6 0-1 1-5 0-2 0-0	1-2 6-8 0-0 0-0 3-4 0-0	0 0 1 0 1 0 1 0	0 4 0 9 1 4 1 1	0 4 0 10 1 5 1 2	1 2 1 2 1 3	1 6 1 1 5 0	3 22 7 9 0 2 0	0 1 1 2 2 1	0 3 1 1 2 0 1	0 1 1 0 0 1	0 0 1 0	0 1 0 0 1 0	-3 9 2 8 3 -2	-	FG% 3PT% FT% FG% 3PT% FT%	10-29 0-6 9-16 24-59 3-16 14-22	0.0% 56.3% 40.7% 18.8% 63.6%
12 22 0 44 10	Wendell Green Jr. Zep Jasper Allen Flanigan K.D. Johnson Dylan Cardwell Chance Westry Yohan Traore	G	32:55 15:52 26:59 24:08 16:56 07:05	7-14 1-2 3-9 3-7 0-1 1-1 0-0	2-6 0-1 1-5 0-2 0-0 0-0 0-0 0-0	1-2 6-8 0-0 3-4 0-0 0-1 0-0	0 0 1 0 1 0 1 0 1 0	0 4 0 9 1 4 1 1 3	0 4 0 10 1 5 1 2 3	1 2 1 2 1 3 1 0	1 6 1 5 0 1	3 22 7 9 0 2 0	0 1 1 2 2 1 0 1	0 3 0 1 1 2 0 1 1	0 1 1 0 0 1 0 0	0 0 1 0 1 0	0 1 0 1 0 0 0 0	-3 9 2 8 3 -2 -4 -1	-	FG% 3PT% FT% FG% 3PT% FT%	10-29 0-6 9-16 24-59 3-16 14-22	0.0% 56.3% 40.7% 18.8% 63.6%
12 22 0 44 10 21	Wendeil Green Jr. Zep Jasper Allen Flanigan K.D. Johnson Dylan Cardwell Chance Westry Yohan Traore n	G	32:55 15:52 26:59 24:08 16:56 07:05	7-14 1-2 3-9 3-7 0-1 1-1 0-0	2-6 0-1 1-5 0-2 0-0 0-0 0-0 0-0	1-2 6-8 0-0 0-0 3-4 0-0 0-1	0 0 1 0 1 0 1 0	0 4 0 9 1 4 1 1	0 4 0 10 1 5 1 2	1 2 1 2 1 3 1	1 6 1 5 0 1	3 22 7 9 0 2 0	0 1 1 2 2 1 0	0 3 1 1 2 0 1	0 1 1 0 0 1 0	0 0 1 0 1 0	0 1 0 0 1 0 0	-3 9 2 8 3 -2 -4	-	FG% 3PT% FT% FG% 3PT% FT%	10-29 0-6 9-16 24-59 3-16 14-22	0.0% 56.3% 40.7% 18.8% 63.6%
12 22 0 44 10 21 Tea	Wendeil Green Jr. Zep Jasper Allen Flanigan K.D. Johnson Dylan Cardwell Chance Westry Yohan Traore n	G	32:55 15:52 26:59 24:08 16:56 07:05	7-14 1-2 3-9 3-7 0-1 1-1 0-0	2-6 0-1 1-5 0-2 0-0 0-0 0-0 0-0	1-2 6-8 0-0 3-4 0-0 0-1 0-0	0 0 1 0 1 0 1 0 1 0	0 4 0 9 1 4 1 1 3	0 4 0 10 1 5 1 2 3	1 2 1 2 1 3 1 0	1 6 1 5 0 1	3 22 7 9 0 2 0	0 1 1 2 2 1 0 1 1 10	0 3 0 1 1 2 0 1 1	0 1 1 0 0 1 0 0	0 0 1 0 1 0 0	0 1 0 1 0 0 0 0 2	-3 9 2 8 3 -2 -4 -1 5	GN	FG% 3PT% FT% FG% 3PT% FT%	10-29 0-6 9-16 24-59 3-16 14-22	0.0% 56.3% 40.7% 18.8% 63.6%
12 22 0 44 10 21 Tea	Wendeil Green Jr. Zep Jasper Allen Flanigan K.D. Johnson Dylan Cardwell Chance Westry Yohan Traore n	G	32:55 15:52 26:59 24:08 16:56 07:05	7-14 1-2 3-9 3-7 0-1 1-1 0-0 24-59	2-6 0-1 1-5 0-2 0-0 0-0 0-0 0-0 3-16	1-2 6-8 0-0 0-0 3-4 0-0 0-1 0-0 14-22	0 0 1 0 1 0 1 0 7	0 4 0 9 1 4 1 1 3 34	0 4 0 10 1 5 1 2 3 41	1 2 1 2 1 3 1 0 17	1 6 1 5 0 1 1 20	3 22 2 7 9 0 2 0 0 65	0 1 2 2 1 0 1 10 <b>T</b>	0 3 0 1 1 2 0 1 1 1 2 0 1 1 12 echn	0 1 1 0 0 1 0 0 0 6 ical	0 0 1 0 1 0 1 0 0 1 1 0 0 7	0 1 0 1 0 0 0 2 <b>Is:</b> :N	-3 9 2 8 3 -2 -4 -1 5	GN	FG% 3PT% FT% FG% 3PT% FT%	10-29 0-6 9-16 24-59 3-16 14-22	0.0% 56.3% 40.7% 18.8% 63.6%
12 22 0 44 10 21 Tear <b>Tota</b>	Wendell Green Jr. Zep Jasper Allen Flanigan K.D. Johnson Dylan Cardwell Chance Westry Yohan Traore m Its	GG	32:55 15:52 26:59 24:08 16:56 07:05 07:21 AUB	7-14 1-2 3-9 3-7 0-1 1-1 0-0 24-59	2-6 0-1 1-5 0-2 0-0 0-0 0-0 0-0 3-16	1-2 6-8 0-0 0-0 3-4 0-0 0-1 0-0 14-22 from	0 0 1 0 1 0 1 0 7	0 4 0 9 1 4 1 1 3 34 <b>SLU</b>	0 4 0 10 1 5 1 2 3 41 <b>AU</b>	1 2 1 2 1 3 1 0 17	1 6 1 5 0 1 1 20	3 22 2 7 9 0 2 0 0 65	0 1 2 2 1 0 1 10 <b>T</b>	0 3 0 1 1 2 0 1 1 1 12	0 1 1 0 0 1 0 0 0 6 ical	0 0 1 0 1 0 1 0 0 1 1 0 0 7	0 1 0 1 0 0 0 2 <b>Is:</b> :N	-3 9 2 8 3 -2 -4 -1 5	GN	FG% 3PT% FT% FG% 3PT% FT%	10-29 0-6 9-16 24-59 3-16 14-22	0.0% 56.3% 40.7% 18.8% 63.6%
12 22 0 44 10 21 Tear Tota	Wendell Green Jr. Zep Jaspor Allen Flanigan K.D. Johnson Dylan Cardwell Chance Westry Yohan Traore m Is SLU gest lead 5 (2 <sup>nd</sup> 4:43)	G G 9	32:55 15:52 26:59 24:08 16:56 07:05 07:21 <b>AUB</b> (1 <sup>st</sup> 14:	7-14 1-2 3-9 3-7 0-1 1-1 0-0 24-59 39) <b>P</b>	2-6 0-1 1-5 0-2 0-0 0-0 0-0 3-16	1-2 6-8 0-0 0-0 3-4 0-0 0-1 0-0 14-22 from	0 0 1 0 1 0 1 0 7	0 4 0 9 1 4 1 1 3 34 <b>SLU</b> 12	0 4 0 10 1 5 1 2 3 41 <b>AU</b> 8	1 2 1 2 1 3 1 0 17 <b>B</b>	1 6 1 5 0 1 1 20	3 22 2 7 9 0 2 0 0 65	0 1 2 2 1 0 1 10 <b>T</b>	0 3 0 1 1 2 0 1 1 1 2 0 1 1 12 echn	0 1 1 0 0 1 0 0 6 ical	0 0 1 0 1 0 1 0 0 1 1 0 0 7	0 1 0 1 0 0 0 2 <b>Is:</b> :N	-3 9 2 8 3 -2 -4 -1 5	GN	FG% 3PT% FT% FG% 3PT% FT%	10-29 0-6 9-16 24-59 3-16 14-22	0.0% 56.3% 40.7% 18.8% 63.6%
12 22 0 44 10 21 Teal Tota Bigg Bes	Wendoll Green Jr.           Zep Jasper           Allen Flanigan           K.D. Johnson           Dylan Cardwell           Chance Westry           Yohan Traore           m           Js           Scring Run (6) (15 1320)           L Scring Run (6) (15 1320)	G G 9	32:55 15:52 26:59 24:08 16:56 07:05 07:21 AUB	7-14 1-2 3-9 3-7 0-1 1-1 0-0 24-59 39) <b>P</b> <b>T</b> 30) <b>P</b>	2-6 0-1 1-5 0-2 0-0 0-0 0-0 0-0 3-16	1-2 6-8 0-0 0-0 3-4 0-0 0-1 0-0 14-22 from	0 0 1 0 1 0 1 0 7	0 4 0 9 1 4 1 1 1 3 3 4 <b>SLU</b> 32	0 4 0 10 1 5 1 2 3 41 <b>AU</b> 8 8 36	1 2 1 2 1 3 1 0 17 <b>B</b>	1 6 1 5 0 1 1 1 20	3 22 7 9 0 2 0 0 65	0 1 1 2 2 1 0 1 1 0 1 1 0 1 1 0 7 0 1 1 0 1 1 0 1 1 1 0 1 1 1 0 1 1 1 0 1 1 1 0 1 1 0 1 1 1 1 0 1	0 3 0 1 1 2 0 1 1 12 echn erioc 2nc	0 1 1 0 0 1 0 0 1 0 0 1 0 0 1 0 0 1 1 0 0 0 1 1 0 0 1 1 0 0 0 1 1 0 0 0 1 1 0 0 0 1 1 0 0 0 0 1 1 0 0 0 0 1 1 0 0 0 0 1 1 0 0 0 0 1 1 0	0 0 1 0 1 0 1 0 0 1 1 0 0 0 1 1 0 0 0 7 1 0 0 0	0 1 0 1 0 0 0 2 <b>Is:</b> :N	-3 9 2 8 3 -2 -4 -1 5	GN	FG% 3PT% FT% FG% 3PT% FT%	10-29 0-6 9-16 24-59 3-16 14-22	0.0% 56.3% 40.7% 18.8% 63.6%
12 22 0 44 10 21 Tean Tota Bigg Bes	Wendell Green Jr.           Zep Jaspor           Allen Flangan           K.D. Johnson           Dylan Cardwell           Chance Westry           Yohan Traore           m           Is           SLU           gest lead           5 (2 <sup>nd</sup> 4.43)           I Scoring Run <sub>6</sub> (1st 13.20)           I Ghanges	G G 9 11 8	32:55 15:52 26:59 24:08 16:56 07:05 07:21 <b>AUB</b> (1 <sup>st</sup> 14:	7-14 1-2 3-9 3-7 0-1 1-1 0-0 24-59 39) <b>P</b> <b>T</b> <b>S</b> <b>S</b>	2-6 0-1 1-5 0-2 0-0 0-0 0-0 0-0 3-16 3-16	1-2 6-8 0-0 0-0 3-4 0-0 0-1 0-0 14-22 from rers	0 0 1 0 1 0 1 0 7	0 4 0 9 1 4 1 1 3 4 1 1 3 3 4 <b>SLU</b> 12 32 8	0 4 0 10 1 5 1 2 3 41 41 <b>AU</b> 8 8 366 10	1 2 1 2 1 3 1 0 17 <b>B</b>	1 6 1 5 0 1 1 20	3 22 7 9 0 2 0 0 65	0 1 2 2 1 0 1 10 To by Po	0 3 0 1 1 2 0 1 1 12 echn	0 1 1 0 0 1 0 0 1 0 0 1 0 0 1 0 0 1 1 0 0 0 1 1 0 0 1 1 0 0 0 1 1 0 0 0 1 1 0 0 0 1 1 0 0 0 0 1 1 0 0 0 0 1 1 0 0 0 0 1 1 0 0 0 0 1 1 0	0 0 1 1 0 1 0 0 1 1 0 0 7 1 1 0 0 7 1 1 0 0 7 1 0 0	0 1 0 1 0 0 0 2 <b>Is:</b> :N	-3 9 2 8 3 -2 -4 -1 5	GN	FG% 3PT% FT% FG% 3PT% FT%	10-29 0-6 9-16 24-59 3-16 14-22	0.0% 56.3% 40.7% 18.8% 63.6%
12 22 0 44 10 21 Tean Tota Bigg Bes	Wendell Green Jr.           Zep Jaspor           Allen Flangan           K.D. Johnson           Dylan Cardwell           Chance Westry           Yohan Traore           m           Is           SLU           gest lead           5 (2 <sup>nd</sup> 4.43)           I Scoring Run <sub>6</sub> (1st 13.20)           I Ghanges	G G 9	32:55 15:52 26:59 24:08 16:56 07:05 07:21 <b>AUB</b> (1 <sup>st</sup> 14:	7-14 1-2 3-9 3-7 0-1 1-1 0-0 24-59 39) <b>P</b> <b>T</b> <b>S</b> <b>S</b>	2-6 0-1 1-5 0-2 0-0 0-0 0-0 0-0 3-16	1-2 6-8 0-0 0-0 3-4 0-0 0-1 0-0 14-22 from rers	0 0 1 0 1 0 1 0 7	0 4 0 9 1 4 1 1 1 3 3 4 <b>SLU</b> 32	0 4 0 10 1 5 1 2 3 41 <b>AU</b> 8 8 36	1 2 1 2 1 3 1 0 17 <b>B</b>	1 6 1 5 0 1 1 1 20	3 22 2 7 9 0 2 0 0 65 65	0 1 1 2 2 1 0 1 1 0 1 1 0 1 1 0 7 0 1 1 0 1 1 0 1 1 1 0 1 1 1 0 1 1 1 0 1 1 1 0 1 1 0 1 1 1 1 0 1	0 3 0 1 1 2 0 1 1 12 echn erioc 2nc	0 1 1 0 0 1 0 0 6 ical	0 0 1 0 1 0 1 0 0 1 1 0 0 0 1 1 0 0 0 7 1 0 0 0	0 1 0 1 0 0 0 2 <b>Is:</b> :N	-3 9 2 8 3 -2 -4 -1 5	GN	FG% 3PT% FT% FG% 3PT% FT%	10-29 0-6 9-16 24-59 3-16 14-22	0.0% 56.3% 40.7% 18.8% 63.6%

## GAME EIGHT | NO. 15 AUBURN 93, COLGATE 66

NC	ал					c		al Basi Colg 2/02/22 2022-	ate a	at A e Arei	ubu 1a, A	irn Jburn					04	ficiale	Don P	baily K P I	Game Du Attend	me: 7:00 Pf ration: 1:5 lance: 9,12
Colas	ate - 66		R	cord: 5-	5												01	licials.	DOIL	Jany, K.D. I	buldett 31.	, wii Howai
	110 - 00			FG	3P	FT	Re	bour	nds	Fou	ls					Blo	cks			Shootir	ng By Pe	eriod
NO.	Name		Min	M-A	M-A	M-A		DR			FD	TP	AS	то	ST	BS	BA	+/-	1 <sup>st</sup>	FG%	12-24	50.0%
4	Ryan Moffatt	F	25:03	3-4	1-1	0-0	1	1	2	1	0	7	1	1	1	0	1	-12		3PT%	4-7	57.1%
14	Keegan Recor	rds F	22:26	5-7	0-0	3-7	5	1	6	3	5	13	1	1	0	0	0	-10		FT%	5-9	55.6%
2	Braeden Smith	n G	35:53	7-10	1-2	2-3	0	7	7	2	6	17	1	1	2	0	0	-23	2 <sup>nd</sup>	FG%	13-33	39.4%
15	Tucker Richar	dson G	32:06	3-14	1-7	2-4	0	3	3	1	2	9	1	1	1	0	2	-20		3PT%	4-11	36.4%
33	Oliver Lynch-E	Daniels G	28:45	4-10	3-4	0-0	0	3	3	4	1	11	2	1	1	0	2	-16		FT%	3-10	30%
12	Sam Thomson	ı	15:34	0-0	0-0	0-2	0	0	0	1	1	0	0	0	0	1	0	-15	GN	FG%	25-57	43.9%
55	Jeff Woodward	d	20:27	1-6	0-0	1-3	3	4	7	1	2	3	5	3	0	2	2	-17		3PT%	8-18	44.4%
10	Chandler Bake	er	14:11	1-3	1-2	0-0	0	1	1	1	0	3	0	3	1	0	1	-21		FT%	8-19	42.1%
1	Brady Cummin	ns	02:27	0-0	0-0	0-0	0	0	0	1	0	0	0	1	0	0	0	-2		Dead	Ball Rebo	ounds: 6,0
5	Nicolas Louis-	Jacques	02:27	1-2	1-1	0-0	0	1	1	0	0	3	0	0	0	0	0	-2				
34	Alex Capitano		00:41	0-1	0-1	0-0	0	0	0	0	0	0	0	0	0	0	0	3				
Tear	n						2	1	3			0		0								
Tota	ls			25-57	8-18	8-19	11	22	33	15	17	66	11	12	6	3	8	-27				
													Te	chn	ical	Foul	s::N	ONE				
Aubu	rn - 93		B	cord: 8-	'n																	
	111 - 50																					
				FG	3P	FT	R	ehou	nde	Fo	ule					Blo	ocks			Shootir	na By Pe	eriod
NO.	Name		Min	FG M-A	3P M-A	FT M-A		ebou	nds TOT	Fo PF	uls FD	ΤР	AS	то	ST	Blo	BA	+/-	1st		ng By Pe 18-32	eriod 56.3%
NO.	Name	F					OF	R DR		PF	FD		-	-	ST 4	BS	BA		1 <sup>st</sup>	Shootin FG% 3PT%		
4	Johni Broome		21:52	M-A 6-13	M-A 0-1	M-A 1-4	0F 2	R DR	тот 9	PF 3	FD 3	13	0	1	4	<b>BS</b>	ва 0	9	1 <sup>st</sup>	FG%	18-32	56.3% 58.3%
		F	21:52 21:30	M-A	M-A	M-A	OF	R DR	тот	PF	FD		-	-	-	BS	BA		ĺ	FG% 3PT% FT%	18-32 7-12	56.3%
4 5 1	Johni Broome Chris Moore Wendell Green	n Jr. G	21:52 21:30 21:45	M-A 6-13 3-6	M-A 0-1 0-1	M-A 1-4 2-3	0F 2 2 1	7 1	тот 9 3	PF 3 1	FD 3 2	13 8 13	0 0 4	1 1 2	4 0 1	BS 2 0 1	ва 0 1	9 8 14	ĺ	FG% 3PT% FT% FG%	18-32 7-12 4-7 19-35	56.3% 58.3% 57.1% 54.3%
4 5 1 12	Johni Broome Chris Moore Wendell Green Zep Jasper	F	21:52 21:30 21:45 19:20	M-A 6-13 3-6 5-8	M-A 0-1 0-1 2-4	M-A 1-4 2-3 1-1	0F 2 2 1	7 1 1 1	тот 9 3 2	PF 3 1 3 0	FD 3 2 3	13 8	0 0 4 0	1 1 2 0	4	BS 2 0 1 0	BA 0 1 0	9 8 14 9	Ĺ	FG% 3PT% FT% FG% 3PT%	18-32 7-12 4-7 19-35 3-10	56.3% 58.3% 57.1% 54.3% 30.0%
4 5 1	Johni Broome Chris Moore Wendell Greer Zep Jasper Allen Flanigan	n Jr. G	21:52 21:30 21:45 19:20	M-A 6-13 3-6 5-8 1-3	M-A 0-1 0-1 2-4 1-2	M-A 1-4 2-3 1-1 0-0	0F 2 2 1	7 1 1 1	тот 9 3 2 2	PF 3 1 3	FD 3 2 3 0	13 8 13 3	0 0 4	1 1 2	4 0 1 0	BS 2 0 1	BA 0 1 0 0	9 8 14 9 17	2 <sup>nd</sup>	FG% 3PT% FT% FG% 3PT% FT%	18-32 7-12 4-7 19-35 3-10 5-9	56.3% 58.3% 57.1% 54.3% 30.0% 55.6%
4 5 1 12 22 0	Johni Broome Chris Moore Wendell Greer Zep Jasper Allen Flanigan K.D. Johnson	F n Jr. G G	21:52 21:30 21:45 19:20 27:14 18:25	M-A 6-13 3-6 5-8 1-3 5-7	M-A 0-1 0-1 2-4 1-2 2-3	M-A 1-4 2-3 1-1 0-0 0-0	0F 2 2 1 1 2 0	7 1 1 1 5 0	TOT 9 3 2 2 7 0	PF 3 1 3 0 3 1	FD 3 2 3 0 1	13 8 13 3 12 16	0 0 4 0 3 2	1 1 2 0 1 0	4 0 1 0 1 0	BS 2 0 1 0 0 0 0	BA 0 1 0 0 0 1	9 8 14 9 17 17	2 <sup>nd</sup>	FG% 3PT% FT% FG% 3PT%	18-32 7-12 4-7 19-35 3-10 5-9 37-67	56.3% 58.3% 57.1% 54.3% 30.0% 55.6% 55.2%
4 5 1 12 22 0 10	Johni Broome Chris Moore Wendell Greer Zep Jasper Allen Flanigan	F n Jr. G G	21:52 21:30 21:45 19:20 27:14	M-A 6-13 3-6 5-8 1-3 5-7 5-9	M-A 0-1 0-1 2-4 1-2 2-3 4-5	M-A 1-4 2-3 1-1 0-0 0-0 2-2 0-1	0F 2 1 1 2 0 2	7 1 1 1 5 0	<b>TOT</b> 9 3 2 2 7	PF 3 1 3 0 3 1 3	FD 3 2 3 0 1 1 1	13 8 13 3 12 16 8	0 0 4 0 3 2 2	1 1 2 0 1 0 1	4 0 1 0 1 0 2	BS 2 0 1 0 0 0 0 1	BA 0 1 0 0 0	9 8 14 9 17 17 16	2 <sup>nd</sup>	FG% 3PT% FT% FG% 3PT% FT%	18-32 7-12 4-7 19-35 3-10 5-9	56.3% 58.3% 57.1% 54.3% 30.0% 55.6% 55.2% 45.5%
4 5 1 12 22 0	Johni Broome Chris Moore Wendell Greer Zep Jasper Allen Flanigan K.D. Johnson Chance Westr	F n Jr. G G y	21:52 21:30 21:45 19:20 27:14 18:25 17:34	M-A 6-13 3-6 5-8 1-3 5-7 5-9 4-10	M-A 0-1 2-4 1-2 2-3 4-5 0-3	M-A 2-3 1-1 0-0 0-0 2-2	0F 2 2 1 1 2 0	7 1 1 1 5 0 0 3	TOT 9 3 2 2 7 0 2	PF 3 1 3 0 3 1	FD 3 2 3 0 1 1	13 8 13 3 12 16	0 0 4 0 3 2	1 1 2 0 1 0	4 0 1 0 1 0	BS 2 0 1 0 0 0 0	BA 0 1 0 0 0 1 0	9 8 14 9 17 17	2 <sup>nd</sup>	FG% 3PT% FT% 4 FG% 3PT% FT% 3PT% 5T%	18-32 7-12 4-7 19-35 3-10 5-9 37-67 10-22 9-16	56.3% 58.3% 57.1% 54.3% 30.0% 55.6% 55.2% 45.5% 56.3%
4 5 1 12 22 0 10 21	Johni Broome Chris Moore Wendell Greer Zep Jasper Allen Flanigan K.D. Johnson Chance Westr Yohan Traore	F n Jr. G G y	21:52 21:30 21:45 19:20 27:14 18:25 17:34 17:49	M-A 6-13 3-6 5-8 1-3 5-7 5-9 4-10 3-4	M-A 0-1 2-4 1-2 2-3 4-5 0-3 0-1	M-A 1-4 2-3 1-1 0-0 0-0 2-2 0-1 2-3	0F 2 1 1 2 0 2 2 2	7 1 1 1 5 0 0 3 6	TOT 9 3 2 2 7 0 2 5	PF 3 1 3 0 3 1 3 1 3 0	FD 3 2 3 0 1 1 1 3	13 8 13 3 12 16 8 8	0 0 4 0 3 2 2 2 2	1 1 2 0 1 0 1 1 1	4 0 1 0 1 0 2 0	BS 2 0 1 0 0 0 1 1 1	BA 0 1 0 0 0 1 0 1 0 0	9 8 14 9 17 17 16 22	2 <sup>nd</sup>	FG% 3PT% FT% 4 FG% 3PT% FT% 3PT% 5T%	18-32 7-12 4-7 19-35 3-10 5-9 37-67 10-22 9-16	56.3% 58.3% 57.1% 54.3% 30.0% 55.6% 55.2% 45.5% 56.3%
4 5 1 12 22 0 10 21 44	Johni Broome Chris Moore Wendell Greer Zep Jasper Allen Flanigan K.D. Johnson Chance Westr Yohan Traore Dylan Cardwe	y	21:52 21:30 21:45 19:20 27:14 18:25 17:34 17:49 18:08	M-A 6-13 3-6 5-8 1-3 5-7 5-9 4-10 3-4 4-4	M-A 0-1 0-1 2-4 1-2 2-3 4-5 0-3 0-1 0-0	M-A 1-4 2-3 1-1 0-0 0-0 2-2 0-1 2-3 1-2	0F 2 1 1 2 0 2 2 0 2 0	7 1 1 1 5 0 0 3 6 0	TOT 9 3 2 2 7 0 2 5 6	PF 3 1 3 0 3 1 3 0 3 1 3 0 3	FD 3 2 3 0 1 1 1 3 1 3	13 8 13 3 12 16 8 9	0 0 4 0 3 2 2 2 2 1	1 1 2 0 1 0 1 1 1 1	4 0 1 0 1 0 2 0 1	BS 2 0 1 0 0 0 1 1 3	BA 0 1 0 0 0 1 0 0 0 0	9 8 14 9 17 17 16 22 18	2 <sup>nd</sup>	FG% 3PT% FT% 4 FG% 3PT% FT% 3PT% 5T%	18-32 7-12 4-7 19-35 3-10 5-9 37-67 10-22 9-16	56.3% 58.3% 57.1% 54.3% 30.0% 55.6% 55.2% 45.5% 56.3%
4 5 1 12 22 0 10 21 44 24	Johni Broome Chris Moore Wendell Greer Zep Jasper Allen Flanigan K.D. Johnson Chance Westr Yohan Traore Dylan Cardwe Lior Berman	y n Jr. G G y	21:52 21:30 21:45 19:20 27:14 18:25 17:34 17:49 18:08 10:53	M-A 6-13 3-6 5-8 1-3 5-7 5-9 4-10 3-4 4-4 1-3	M-A 0-1 0-1 2-4 1-2 2-3 4-5 0-3 0-1 0-0 1-2	M-A 1-4 2-3 1-1 0-0 0-0 2-2 0-1 2-3 1-2 0-0	0F 2 2 1 1 2 0 2 2 0 0 0 0	7 1 1 1 1 5 0 0 3 6 0	TOT 9 3 2 2 7 0 2 5 6 0	PF 3 1 3 0 3 1 3 0 3 0 3 0 3 0	FD 3 2 3 0 1 1 1 3 1 0 0	13 8 13 3 12 16 8 9 3	0 0 4 0 3 2 2 2 1 0	1 1 2 0 1 0 1 1 1 1 1 0	4 0 1 0 1 0 2 0 1 1 1	BS 2 0 1 0 0 0 1 1 3 0	BA 0 1 0 0 0 1 0 0 0 0 1	9 8 14 9 17 17 16 22 18 8 6	2 <sup>nd</sup>	FG% 3PT% FT% 4 FG% 3PT% FT% 3PT% 5T%	18-32 7-12 4-7 19-35 3-10 5-9 37-67 10-22 9-16	56.3% 58.3% 57.1% 54.3% 30.0% 55.6% 55.2% 45.5% 56.3%
4 5 1 12 22 0 10 21 44 24 3	Johni Broome Chris Moore Wendell Greer Zep Jasper Allen Flanigan K.D. Johnson Chance Westr Yohan Traore Dylan Cardwe Lior Berman Tre Donaldsor Carter Sobera	r Jr. G G G Y	21:52 21:30 21:45 19:20 27:14 18:25 17:34 17:49 18:08 10:53 03:27	M-A 6-13 3-6 5-8 1-3 5-7 5-9 4-10 3-4 4-4 1-3 0-0	M-A 0-1 0-1 2-4 1-2 2-3 4-5 0-3 0-1 0-0 1-2 0-0	M-A 1-4 2-3 1-1 0-0 0-0 2-2 0-1 2-3 1-2 0-0 0-0 0-0	0F 2 2 1 1 2 0 2 2 0 0 0 0 0 0	7 1 1 1 5 0 0 3 6 0 1	TOT 9 3 2 2 7 0 2 5 6 0 1	PF 3 1 3 0 3 1 3 0 3 0 3 0 0 0	FD 3 2 3 0 1 1 1 3 1 3 1 0 0 0 0	13 8 13 3 12 16 8 9 3 0	0 0 4 0 3 2 2 2 1 0 0	1 1 2 0 1 0 1 1 1 1 0 0	4 0 1 0 1 0 2 0 1 1 0	BS 2 0 1 0 0 0 1 1 3 0 0 0	BA 0 1 0 0 0 1 0 0 0 0 1 0 0 1 0	9 8 14 9 17 17 16 22 18 8	2 <sup>nd</sup>	FG% 3PT% FT% 4 FG% 3PT% FT% 3PT% 5T%	18-32 7-12 4-7 19-35 3-10 5-9 37-67 10-22 9-16	56.3% 58.3% 57.1% 54.3% 30.0% 55.6% 55.2% 45.5% 56.3%
4 5 1 12 22 0 10 21 44 24 3 20	Johni Broome Chris Moore Wendell Greer Zep Jasper Allen Flanigan K.D. Johnson Chance Westtr Yohan Traore Dylan Cardwe Lior Berman Tre Donaldsor	r Jr. G G G Y	21:52 21:30 21:45 19:20 27:14 18:25 17:34 17:49 18:08 10:53 03:27 00:41	M-A 6-13 3-6 5-8 1-3 5-7 5-9 4-10 3-4 4-4 1-3 0-0 0-0	M-A 0-1 2-4 1-2 2-3 4-5 0-3 0-1 0-0 1-2 0-0 0-0 0-0	M-A 1-4 2-3 1-1 0-0 0-0 2-2 0-1 2-3 1-2 0-0 0-0 0-0 0-0 0-0 0-0	0F 2 2 1 1 2 2 0 2 2 2 0 0 0 0 0 0 0 0 0 0	7 1 1 1 5 0 0 3 6 0 1 0	TOT 9 3 2 2 7 0 2 5 6 0 1 0	PF 3 1 3 0 3 1 3 0 3 0 0 0 0 0 0	FD 3 2 3 0 1 1 1 3 1 0 0 0 0 0 0	13 8 13 3 12 16 8 8 9 3 0 0	0 0 4 0 3 2 2 2 1 0 0 0	1 1 2 0 1 0 1 1 1 1 0 0 0 0	4 0 1 0 1 0 2 0 1 1 1 0 0	BS 2 0 1 0 0 0 1 1 3 0 0 0 0 0	BA 0 1 0 0 0 1 0 0 0 1 0 0 1 0 0	9 8 14 9 17 17 16 22 18 8 6 -3	2 <sup>nd</sup>	FG% 3PT% FT% 4 FG% 3PT% FT% 3PT% 5T%	18-32 7-12 4-7 19-35 3-10 5-9 37-67 10-22 9-16	56.3% 58.3% 57.1% 54.3% 30.0% 55.6% 55.2% 45.5% 56.3%
4 5 1 12 22 0 10 21 44 24 3 20 25	Johni Broome Chris Moore Wendell Greer Zep Jasper Allen Flanigan K.D. Johnson Chance Westr Yohan Traore Dylan Cardwe Lior Berman Tre Donaldsor Carter Sobera Chandler Leop Jalen Harper	r Jr. G G G Y	21:52 21:30 21:45 19:20 27:14 18:25 17:34 17:49 18:08 10:53 03:27 00:41 00:41	M-A 6-13 3-6 5-8 1-3 5-7 5-9 4-10 3-4 4-4 1-3 0-0 0-0 0-0 0-0	M-A 0-1 2-4 1-2 2-3 4-5 0-3 0-1 0-0 1-2 0-0 0-0 0-0 0-0	M-A 1-4 2-3 1-1 0-0 0-0 2-2 0-1 2-3 1-2 0-0 0-0 0-0 0-0 0-0 0-0 0-0 0	0F 2 2 1 1 2 2 0 2 2 2 0 0 0 0 0 0 0 0 0 0	7 1 1 1 5 0 0 3 6 0 1 0 0	TOT 9 3 2 2 7 0 2 5 6 0 2 5 6 0 1 0 0	PF 3 1 3 0 3 1 3 0 3 0 3 0 0 0 0 0 0 0 0	FD 3 2 3 0 1 1 1 3 1 0 0 0 0 0 0 0	13 8 13 3 12 16 8 8 9 3 0 0 0 0 0	0 0 4 0 3 2 2 2 1 0 0 0 0	1 1 2 0 1 0 1 1 1 1 0 0 0 0 0	4 0 1 0 1 0 2 0 1 1 1 0 0 0 0 0	BS 2 0 1 0 0 0 1 1 3 0 0 0 0 0 0 0	BA 0 1 0 0 0 0 1 0 0 0 0 1 0 0 0 0 0 0 0	9 8 14 9 17 17 16 22 18 8 6 -3 -3 -3	2 <sup>nd</sup>	FG% 3PT% FT% 4 FG% 3PT% FT% 3PT% 5T%	18-32 7-12 4-7 19-35 3-10 5-9 37-67 10-22 9-16	56.3% 58.3% 57.1% 54.3% 30.0% 55.6% 55.2% 45.5%
4 5 1 12 22 0 10 21 44 24 3 20 25 55	Johni Broome Chris Moore Wendell Greer Zep Jasper Allen Flanigan K.D. Johnson Chance Westr Yohan Traore Dylan Cardwe Lior Berman Tre Donaklsor Carter Sobera Chandler Leop Jalen Harper m	r Jr. G G G Y	21:52 21:30 21:45 19:20 27:14 18:25 17:34 17:49 18:08 10:53 03:27 00:41 00:41	M-A 6-13 3-6 5-8 1-3 5-7 5-9 4-10 3-4 4-4 1-3 0-0 0-0 0-0 0-0 0-0	M-A 0-1 2-4 1-2 2-3 4-5 0-3 0-1 0-0 1-2 0-0 0-0 0-0 0-0 0-0 0-0	M-A 1-4 2-3 1-1 0-0 0-0 2-2 0-1 2-3 1-2 0-0 0-0 0-0 0-0 0-0 0-0 0-0 0	0F 22 1 1 2 2 0 2 2 0 0 0 0 0 0 0 0 0 0 0	B         DR           7         1           1         1           1         1           5         0           0         3           6         0           1         0           0         0           1         1	TOT           9           3           2           7           0           2           5           6           0           1           0           0           0	PF 3 1 3 0 3 1 3 0 3 0 3 0 0 0 0 0 0 0 0	FD 3 2 3 0 1 1 1 3 1 0 0 0 0 0 0 0	13 8 13 3 12 16 8 8 9 3 0 0 0 0 0 0	0 0 4 0 3 2 2 2 1 0 0 0 0	1 1 2 0 1 1 0 1 1 1 1 1 1 0 0 0 0 0 0 0	4 0 1 0 1 0 2 0 1 1 1 0 0 0 0 0	BS 2 0 1 0 0 0 1 1 3 0 0 0 0 0 0 0	BA 0 1 0 0 0 0 1 0 0 0 0 1 0 0 0 0 0 0 0	9 8 14 9 17 17 16 22 18 8 6 -3 -3 -3	2 <sup>nd</sup>	FG% 3PT% FT% 4 FG% 3PT% FT% 3PT% 5T%	18-32 7-12 4-7 19-35 3-10 5-9 37-67 10-22 9-16	56.3% 58.3% 57.1% 54.3% 30.0% 55.6% 55.2% 45.5% 56.3%
4 5 1 12 22 0 10 21 44 24 3 20 25 55 Tear	Johni Broome Chris Moore Wendell Greer Zep Jasper Allen Flanigan K.D. Johnson Chance Westr Yohan Traore Dylan Cardwe Lior Berman Tre Donaklsor Carter Sobera Chandler Leop Jalen Harper m	r Jr. G G G Y	21:52 21:30 21:45 19:20 27:14 18:25 17:34 17:49 18:08 10:53 03:27 00:41 00:41	M-A 6-13 3-6 5-8 1-3 5-7 5-9 4-10 3-4 4-4 1-3 0-0 0-0 0-0 0-0	M-A 0-1 2-4 1-2 2-3 4-5 0-3 0-1 0-0 1-2 0-0 0-0 0-0 0-0	M-A 1-4 2-3 1-1 0-0 0-0 2-2 0-1 2-3 1-2 0-0 0-0 0-0 0-0 0-0 0-0 0-0 0	0F 22 1 1 2 2 0 2 2 0 0 0 0 0 0 0 0 0 0 0	B         DR           7         1           1         1           1         1           5         0           0         3           6         0           1         0           0         0           1         1	TOT 9 3 2 2 7 0 2 7 0 2 5 6 0 1 0 0 0 0 0 2 2	PF 3 1 3 0 3 1 3 0 3 1 3 0 3 0 0 0 0 0 0 0	FD 3 2 3 0 1 1 1 1 3 1 0 0 0 0 0 0 0 0	13 8 13 3 12 16 8 8 9 3 0 0 0 0 0 0 0 0 0	0 0 4 0 3 2 2 2 2 2 1 0 0 0 0 0 0 0 0 1 4	1 1 2 0 1 0 1 1 1 1 1 1 0 0 0 0 0 0 0 8	4 0 1 0 1 0 2 0 1 1 0 0 0 0 0 0 0 10	BS 2 0 1 0 0 0 0 0 0 0 0 0 0 0 0 0 8	BA 0 1 0 0 0 1 0 0 0 0 0 0 0 0 0 0 0 3	9 8 14 9 17 17 16 22 18 8 6 -3 -3 -3 -3 27	2 <sup>nd</sup>	FG% 3PT% FT% 4 FG% 3PT% FT% 3PT% 5T%	18-32 7-12 4-7 19-35 3-10 5-9 37-67 10-22 9-16	56.3% 58.3% 57.1% 54.3% 30.0% 55.6% 55.2% 45.5% 56.3%
4 5 1 22 0 10 21 44 24 3 20 25 55 Tear	Johni Broome Chris Moore Wendell Greer Zep Jasper Allen Flanigan K.D. Johnson Chance Westr Yohan Traore Dylan Cardwe Lior Berman Tre Donaklsor Carter Sobera Chandler Leop Jalen Harper m	F n Jr. G G Y H N ard	21:52 21:30 21:45 19:20 27:14 18:25 17:34 17:49 18:08 10:53 03:27 00:41 00:41	M-A 6-13 3-6 5-8 1-3 5-7 5-9 4-10 3-4 4-4 1-3 0-0 0-0 0-0 0-0 0-0 37-67	M-A 0-1 2-4 1-2 2-3 4-5 0-3 0-1 0-0 1-2 0-0 0-0 0-0 0-0 0-0 0-0	M-A 1-4 2-3 1-1 0-0 0-0 2-2 0-1 2-3 1-2 0-0 0-0 0-0 0-0 0-0 0-0 0-0 0	0F 22 1 1 2 2 0 2 2 0 0 0 0 0 0 0 0 0 0 0	B         DR           7         1           1         1           1         1           5         0           0         3           6         0           1         0           0         0           1         1	TOT 9 3 2 2 7 0 2 7 0 2 5 6 0 1 0 0 0 0 0 2 2	PF 3 1 3 0 3 1 3 0 3 1 3 0 3 0 0 0 0 0 0 0	FD 3 2 3 0 1 1 1 1 3 1 0 0 0 0 0 0 0 0	13 8 13 3 12 16 8 8 9 3 0 0 0 0 0 0 0 0 0	0 0 4 0 3 2 2 2 2 2 1 0 0 0 0 0 0 0 0 1 4	1 1 2 0 1 0 1 1 1 1 1 1 0 0 0 0 0 0 0 8	4 0 1 0 1 0 2 0 1 1 0 0 0 0 0 0 0 10	BS 2 0 1 0 0 0 0 0 0 0 0 0 0 0 0 0 8	BA 0 1 0 0 0 1 0 0 0 0 0 0 0 0 0 0 0 3	9 8 14 9 17 17 16 22 18 8 6 -3 -3 -3 -3	2 <sup>nd</sup>	FG% 3PT% FT% 4 FG% 3PT% FT% 3PT% 5T%	18-32 7-12 4-7 19-35 3-10 5-9 37-67 10-22 9-16	56.3% 58.3% 57.1% 54.3% 30.0% 55.6% 55.2% 45.5% 56.3%
4 5 1 22 0 10 21 44 24 3 20 25 55 Tear Tota	Johni Broome Chris Moore Wendell Greer Zep Jasper Allen Flanigan K.D. Johnson Chance Westtr Yohan Traore Dylan Cardwe Lior Berman Tre Donaldsor Carter Sobera Chandler Leog Jalen Harper n	F n Jr. G G Y M Mard COL	21:52 21:30 21:45 19:20 27:14 18:25 17:34 17:49 18:08 10:53 03:27 00:41 00:41 00:41	M-A 6-13 3-6 5-8 1-3 5-7 5-9 4-10 3-4 4-4 1-3 0-0 0-0 0-0 0-0 0-0 0-0 37-67	M-A 0-1 2-4 1-2 2-3 4-5 0-3 0-1 0-0 1-2 0-0 0-0 0-0 0-0 0-0 0-0	M-A 2-3 1-1 0-0 0-0 2-2 0-1 2-3 1-2 0-0 0-0 0-0 0-0 0-0 0-0 0-0 0-0 0-0 0	0F 22 1 1 2 2 0 2 2 0 0 0 0 0 0 0 0 0 0 0	B         DR           7         1           1         1           1         1           5         0           0         3           6         0           1         0           0         0           1         1	TOT 9 3 2 2 7 0 2 5 6 0 1 0 0 0 0 2 39	PF 3 1 3 0 3 1 3 0 3 1 3 0 3 0 0 0 0 0 0 0	FD 3 2 3 0 1 1 1 3 1 0 0 0 0 0 0 0 15	13 8 13 3 12 16 8 8 9 3 0 0 0 0 0 0 0 93	0 0 4 0 3 2 2 2 2 1 0 0 0 0 0 0 0 0 0 1 4 Te	1 1 2 0 1 0 1 1 1 1 1 0 0 0 0 0 0 0 0 0	4 0 1 0 1 0 2 0 1 1 1 0 0 0 0 0 0 0 0 0 0	BS 2 0 1 0 0 1 1 3 0 0 0 0 0 0 0 0 0 8 Foul	BA 0 1 0 0 0 0 1 0 0 0 1 0 0 0 0 1 0 0 0 1 0 0 0 1 0 0 0 1 0 0 0 0 1 0 0 0 0 0 0 0 0 0 0 0 0 0	9 8 14 9 17 17 16 22 18 8 6 -3 -3 -3 -3 27	2 <sup>nd</sup>	FG% 3PT% FT% 4 FG% 3PT% FT% 3PT% 5T%	18-32 7-12 4-7 19-35 3-10 5-9 37-67 10-22 9-16	56.3% 58.3% 57.1% 54.3% 30.0% 55.6% 55.2% 45.5% 56.3%
4 5 1 22 0 10 21 44 24 3 20 25 55 Tear Tota	Johni Broome Chris Moore Wendell Greer Zep Jasper Allen Flanigan K.D. Johnson Chance Westtr Yohan Traore Dylan Cardwe Lior Berman Tre Donaldsor Carter Sobera Chandler Leog Jalen Harper n	F n Jr. G G Y H N ard	21:52 21:30 21:45 19:20 27:14 18:25 17:34 17:49 18:08 10:53 03:27 00:41 00:41 00:41	M-A 6-13 3-6 5-8 1-3 5-7 5-9 4-10 3-4 4-4 1-3 0-0 0-0 0-0 0-0 0-0 0-0 0-0 0-0 0-0 0	M-A 0-1 2-4 1-2 2-3 4-5 0-3 0-1 0-0 1-2 0-0 0-0 0-0 0-0 0-0 10-22	M-A 2-3 1-1 0-0 0-0 2-2 0-1 2-3 1-2 0-0 0-0 0-0 0-0 0-0 0-0 0-0 0-0 0-0 0	0F 22 1 1 2 2 0 2 2 0 0 0 0 0 0 0 0 0 0 0	B         DR           7         1           1         1           1         1           5         0           0         3           6         0           1         0           0         1           0         0           1         3           26	TOT 9 3 2 2 7 0 2 5 6 0 1 0 0 0 0 2 39	PF 3 1 3 0 3 1 3 0 3 0 0 0 0 0 0 0 0 1 1 7 JB	FD 3 2 3 0 1 1 1 3 1 0 0 0 0 0 0 0 15	13 8 13 3 12 16 8 8 9 3 0 0 0 0 0 0 0 93	0 0 4 0 3 2 2 2 2 1 0 0 0 0 0 0 0 0 14 Te	1 1 2 0 1 0 1 1 1 1 1 0 0 0 0 0 0 0 0 0	4 0 1 0 2 0 1 1 0 0 1 1 0 0 0 0 0 0 0 0 0	BS 2 0 1 0 0 1 0 0 1 1 3 0 0 0 0 0 0 0 0 0 0	BA 0 1 0 0 0 0 1 0 0 0 1 0 0 0 0 1 0 0 0 1 0 0 0 1 0 0 0 1 0 0 0 1 0 0 0 0 0 1 0 0 0 0 0 0 0 0 0 0 0 0 0	9 8 14 9 17 17 16 22 18 8 6 -3 -3 -3 -3 27	2 <sup>nd</sup>	FG% 3PT% FT% 4 FG% 3PT% FT% 3PT% 5T%	18-32 7-12 4-7 19-35 3-10 5-9 37-67 10-22 9-16	56.3% 58.3% 57.1% 54.3% 30.0% 55.6% 55.2% 45.5% 56.3%
4 5 1 12 22 0 10 21 44 24 3 20 25 55 Tear Tota Bigg	Johni Broome Chris Moore Wendell Greer Zep Jasper Allen Flanigan K.D. Johnson Chance Westtr Yohan Traore Dylan Cardwe Lior Berman Tre Donaldsor Carter Sobera Chandler Leog Jalen Harper n	F Jr. C G Y II Nard 2 (1 <sup>st</sup> 19:14)	21:52 21:30 21:45 19:20 27:14 18:25 17:34 17:49 18:08 10:53 03:27 00:41 00:41 00:41	M-A 6-13 3-6 5-8 1-3 5-7 5-9 4-10 3-4 4-4 1-3 0-0 0-0 0-0 0-0 0-0 37-67 B 0:41)	M-A 0-1 0-1 2-4 1-2 2-3 4-5 0-3 0-1 0-0 1-2 0-0 0-0 0-0 0-0 0-0 0-0 0-0 0-0	M-A 2-3 1-1 0-0 0-0 2-2 0-1 2-3 1-2 0-0 0-0 0-0 0-0 0-0 0-0 0-0 0-0 0-0 0	0F 22 1 1 2 2 0 2 2 0 0 0 0 0 0 0 0 0 0 0	B DR           7           1           1           1           5           0           3           6           0           1           0           0           1           3           6           0           1           3           26	TOT 9 3 2 2 7 0 2 5 6 0 1 0 0 0 2 39 4 4 4 4 4 4 4 4 4 4 4 4 4	PF 3 1 3 0 3 1 3 0 3 0 0 0 0 0 0 0 0 0 1 7 JB	FD 3 2 3 0 1 1 1 3 1 0 0 0 0 0 1 5 Per	13 8 13 3 12 16 8 9 3 0 0 0 0 0 0 0 0 93	0 0 4 0 3 2 2 2 2 1 0 0 0 0 0 0 0 0 0 1 4 14 Te <b>by F</b>	1 1 2 0 1 0 1 1 1 1 0 0 0 0 0 0 0 0 0 8 8 echn Perio	4 0 1 0 2 0 1 1 0 0 0 0 0 0 0 0 0 0 0 0 0	BS         2           0         1           0         0           1         1           3         0           0         0	BA 0 1 0 0 0 0 1 0 0 0 1 0 0 0 0 1 0 0 0 1 0 0 0 1 0 0 0 1 0 0 0 1 0 0 0 0 0 1 0 0 0 0 0 0 0 0 0 0 0 0 0	9 8 14 9 17 17 16 22 18 8 6 -3 -3 -3 -3 27	2 <sup>nd</sup>	FG% 3PT% FT% 4 FG% 3PT% FT% 3PT% 5T%	18-32 7-12 4-7 19-35 3-10 5-9 37-67 10-22 9-16	56.3% 58.3% 57.1% 54.3% 30.0% 55.6% 55.2% 45.5% 56.3%
4 5 1 22 0 10 21 44 24 3 20 25 55 55 Tear Tota Bigg	Johni Broome Chris Moore Wendell Green Zep Jasper Alten Flanigan K.D. Johnson Chance Westr Yohan Traore Dylan Cardwe Lior Berman Tre Donaktor Chandler Leop Jalen Harper m Is	F Jr. C G Y II Nard 2 (1 <sup>st</sup> 19:14)	21:52 21:30 21:45 19:20 27:14 18:25 17:34 17:34 17:34 17:34 17:49 18:08 10:53 03:27 00:41 00:41 00:41 00:41 00:41	M-A 6-13 3-6 5-8 1-3 5-7 5-9 4-10 3-4 4-4 1-3 0-0 0-0 0-0 0-0 0-0 37-67 B 0:41)	M-A 0-1 0-1 2-4 1-2 2-3 4-5 0-3 0-1 0-0 0-0 0-0 0-0 0-0 0-0 0-0 0-0 0-0	M-A 1-4 2-3 1-1 0-0 0-0 2-2 0-1 2-3 1-2 0-0 0-0 0-0 0-0 0-0 0-0 0-0 0	000 2 2 2 1 1 2 2 0 0 2 2 0 0 0 0 0 0 0	B         DR           7         1           1         1           5         0           0         3           6         0           1         0           0         1           0         0           1         1           3         26           COI         6           32	TOT 9 3 2 2 7 0 2 5 6 0 1 0 0 0 2 39 L AL 1	PF 3 1 3 0 3 1 3 0 3 1 3 0 3 0 0 0 0 0 0 0 0 0 0 0 0 0	FD 3 2 3 0 1 1 1 3 1 0 0 0 0 0 1 5 Per	13 8 13 3 12 16 8 8 9 3 0 0 0 0 0 0 0 93	0 0 4 0 3 2 2 2 2 1 0 0 0 0 0 0 0 0 14 Te	1 1 2 0 1 0 1 1 1 1 1 0 0 0 0 0 0 0 0 0	4 0 1 0 2 0 1 1 0 0 0 0 0 0 0 0 0 0 0 0 0	BS 2 0 1 0 0 1 0 0 1 1 3 0 0 0 0 0 0 0 0 0 0	BA 0 1 0 0 0 0 1 0 0 0 1 0 0 0 0 1 0 0 0 1 0 0 0 1 0 0 0 1 0 0 0 1 0 0 0 0 0 1 0 0 0 0 0 0 0 0 0 0 0 0 0	9 8 14 9 17 17 16 22 18 8 6 -3 -3 -3 -3 27	2 <sup>nd</sup>	FG% 3PT% FT% 4 FG% 3PT% FT% 3PT% 5T%	18-32 7-12 4-7 19-35 3-10 5-9 37-67 10-22 9-16	56.3% 58.3% 57.1% 54.3% 30.0% 55.6% 55.2% 45.5% 56.3%
4 5 1 12 22 0 10 21 44 24 3 20 25 55 55 Tear Tota Bigg	Johni Broome Chris Moore Wendell Gree Zep Jasper Allen Fanigan K.D. Johnson Chance Westr Vylan Tracer Dylan Cardwe Lior Berman Tre Donaldsor Cartler Sobera Chandler Loop Jalen Harper n Is	F n Jr. C C y ill n vard <u>COL</u> 2 (1 <sup>s1</sup> 19:14) 6(1 <sup>s1</sup> 1:58)	21:52 21:30 21:45 19:20 27:14 18:25 17:34 17:34 17:34 17:34 17:49 18:08 10:53 03:27 00:41 00:41 00:41 00:41 00:41	MA           6-13           3-6           5-8           1-3           5-7           5-9           4-10           3-4           4-44           4-4           4-4           4-4           4-4           4-4           3-4           4-3           0-0           0-0           0-0           0-0           37-67           8           0:411           :00)	M-A 0-1 0-1 2-4 1-2 2-3 2-3 2-3 2-3 0-1 0-0 0-0 0-0 0-0 0-0 0-0 0-0 0-0 0-0	M-A 1-4 2-3 1-1 0-0 0-0 2-2 0-0 0-0 2-2 2-3 1-2 2-3 1-2 2-3 1-2 2-3 1-2 0-0 0-0 0-0 0-0 0-0 0-0 0-0 0-0 0-0 0	000 2 2 2 1 1 2 2 0 0 2 2 0 0 0 0 0 0 0	B         DR           7         1           1         1           5         0           0         3           6         0           1         0           0         1           3         26           6         32	TOT 9 3 2 2 7 7 0 2 5 6 0 1 0 0 0 2 39 L AL 1 4	PF 3 1 3 0 3 1 3 0 3 1 3 0 3 0 0 0 0 0 0 0	FD 3 2 3 0 1 1 1 3 1 0 0 0 0 0 0 0 0 0 0 0 0 0	13 8 13 3 12 16 8 9 3 0 0 0 0 0 0 0 0 93	0 0 4 0 3 2 2 2 2 1 0 0 0 0 0 0 0 0 0 1 4 14 Te <b>by F</b>	1 1 2 0 1 0 1 1 1 1 0 0 0 0 0 0 0 0 0 8 8 echn Perio	4 0 1 0 2 0 1 1 0 0 0 1 0 0 0 0 0 0 0 0 0	BS         2           0         1           0         0           1         1           3         0           0         0	BA 0 1 0 0 0 0 1 0 0 0 1 0 0 0 0 1 0 0 0 1 0 0 0 1 0 0 0 1 0 0 0 1 0 0 0 0 0 1 0 0 0 0 0 0 0 0 0 0 0 0 0	9 8 14 9 17 17 16 22 18 8 6 -3 -3 -3 -3 27	2 <sup>nd</sup>	FG% 3PT% FT% 4 FG% 3PT% FT% 3PT% 5T%	18-32 7-12 4-7 19-35 3-10 5-9 37-67 10-22 9-16	56.3% 58.3% 57.1% 54.3% 30.0% 55.6% 55.2% 45.5% 56.3%

# 2022 | 23 BOX SCORES

						-	fficio	l Bask	otholl	Pou	e		lool							Game Tir	ne: 5:01 P
10								lemp					inai								ration: 2:2
	- <b>7</b> ,7,7						12/1	0/22 St	ate Fa	ırm A	rena,	Atlan	ta							Attend	ance: 7,79
								2022-2	3 Men	i's Ba	sketi	al							s: Chuck Jones.		
/em	ohis - 82		Re	cord: 8-	2												c	official	s: Chuck Jones,	Pat Evans	, Hob Hork
				FG	3P	FT	Re	boun	nds	Fo	uls	TP	AS	то	ст	Blo	cks	+/-	Shooti	ng By Pe	riod
NO.	Name		Min	M-A	M-A	M-A	OR	DR 1	гот	PF	FD		AS	10	31	BS	BA	+/*	1 <sup>st</sup> FG%	15-31	48.4%
4	Chandler Lawson	F	14:40	0-1	0-0	2-2	1	1	2	3	1	2	1	3	1	0	1	-17	3PT%	3-7	42.9%
12	DeAndre Williams	F	25:04	7-13	0-1	2-5	4		11	4	5	16	3	3	2	0	0	8	FT%	5-8	62.5%
2	Alex Lomax	G	28:40	4-8	0-0	5-6	1	3	4	3	3	13	1	3	1	0	0	0	2nd FG%	15-29	51.7%
3	Kendric Davis	G	37:44	9-19	2-6	7-7	0	9	9	2	7	27	6	5	2	0	1	13	3PT%	1-4	25.0%
25	Jayden Hardaway	G	24:01	2-10	1-3	0-1	2	0	2	0	1	5	0	0	0	1	0	6	FT%	13-17	76.5%
1	Keonte Kennedy		31:30	4-4	1-1	0-0	0	3	3	4	1	9	1	4	2	0	0	16	GM FG%	30-60	50.0%
0	Elijah McCadden		20:37	2-3	0-0	0-2	4	2	6	2	3	4	1	1	1	0	0	5	3PT%	4-11	36.4%
23	Malcolm Dandridge		08:26	2-2	0-0	2-2	1	1	2	5	1	6	1	0	0	1	0	7	FT%	18-25	72.0%
5	Kaodirichi Akobundu- Ehiogu		09:18	0-0	0-0	0-0	0	1	1	0	0	0	0	0	0	0	0	7	Dead	Ball Rebo	unds: 2, 1
Tea							1	2	3			0		0							
Tota	ls			30-60	4-11	18-25	14	29	43	23	22	82	14	19	9	2	2	9			
										1	[ech	nica	al Fo	uls:	Dano	drida	e 1 <sup>st</sup>	13:33			
b.:	rn - 73		Re	cord: 8-	1								-				-				
							De	bour	nds	Fo	ulo				ST	Blo	cks		Shooti	ng By Pe	riod
1000				FG	3P	FT	ne			FU	uis	TD									
	Name		Min	FG M-A	3P M-A	FT M-A		DR 1			FD	TP	AS	то	51	BS	BA	+/-	1 <sup>st</sup> FG%	10-28	35.7%
		F	Min 20:02									<b>TP</b>	<b>AS</b> 2	то 1	1	BS 0	<b>BA</b>	+/-	1 <sup>st</sup> FG% 3PT%	10-28 4-14	35.7% 28.6%
NO. 2 4	Name Jaylin Williams Johni Broome	F	20:02 23:31	M-A 2-6 5-9	M-A 1-1 0-0	M-A 0-0 1-3	OR 1 3	DR 1 4 3	тот 5 6	PF 3 2	FD 0 4	5 11	2	1	1	0	0	0	3PT% FT%		
NO. 2	Name Jaylin Williams Johni Broome Chris Moore	F	20:02 23:31 20:31	M-A 2-6 5-9 3-6	M-A 1-1 0-0 2-2	M-A 0-0 1-3 4-4	OR 1 3 2	DR 1 4 3 1	тот 5 6 3	PF 3 2 3	FD 0 4 3	5 11 12	2 0 0	1	1 0 1	0 0 0	0 0 1	0 -1 7	3PT%	4-14	28.6%
NO. 2 4	Name Jaylin Williams Johni Broome	F F G	20:02 23:31 20:31 32:05	M-A 2-6 5-9 3-6 3-9	M-A 1-1 0-0 2-2 0-4	M-A 0-0 1-3 4-4 8-9	0R 1 3 2 0	DR 1 4 3 1 2	5 6 3 2	PF 3 2 3 5	FD 0 4 3 5	5 11 12 14	2 0 0 5	1	1 0 1	0 0 0	0 0 1	0 -1 7 -2	3PT% FT%	4-14 8-10	28.6% 80%
NO 2 4 5 1 12	Name Jaylin Williams Johni Broome Chris Moore Wendell Green Jr. Zep Jasper	F	20:02 23:31 20:31 32:05 15:08	M-A 2-6 5-9 3-6 3-9 2-4	M-A 1-1 0-0 2-2 0-4 1-3	M-A 0-0 1-3 4-4 8-9 0-0	OR 1 3 2 0	DR 1 4 3 1 2 2	5 6 3 2 3	PF 3 2 3 5 1	FD 0 4 3 5 2	5 11 12 14 5	2 0 5 0	1 2 0 4 0	1 0 1 1 0	0 0 0 0	0 0 1 1 0	0 -1 7 -2 2	3PT% FT% 2 <sup>nd</sup> FG%	4-14 8-10 14-35	28.6% 80% 40.0% 20.0% 78.6%
NO 2 4 5 1 12 22	Name Jaylin Williams Johni Broome Chris Moore Wendell Green Jr. Zep Jasper Allen Flanigan	F F G	20:02 23:31 20:31 32:05 15:08 27:43	M-A 2-6 5-9 3-6 3-9 2-4 1-5	M-A 1-1 0-0 2-2 0-4 1-3 1-3	M-A 0-0 1-3 4-4 8-9 0-0 2-2	OR 1 3 2 0 1 0	DR 1 4 3 1 2 2 5	5 6 3 2 3 5	PF 3 2 3 5 1 1	FD 0 4 3 5 2 2	5 11 12 14 5 5	2 0 0 5 0	1 2 0 4 0	1 0 1 1 0 1	0 0 0 0 0	0 0 1 1 0 0	0 -1 7 -2 2 -9	3PT% FT% 2 <sup>nd</sup> FG% 3PT% FT% GM FG%	4-14 8-10 14-35 2-10 11-14 24-63	28.6% 80% 40.0% 20.0% 78.6% 38.1%
NO 2 4 5 1 12 22 0	Name Jaylin Williams Johni Broome Chris Moore Wendell Green Jr. Zep Jasper Allen Flanigan K.D. Johnson	F F G	20:02 23:31 20:31 32:05 15:08 27:43 24:52	M-A 2-6 5-9 3-6 3-9 2-4 1-5 5-15	M-A 1-1 0-0 2-2 0-4 1-3 1-3 1-7	M-A 0-0 1-3 4-4 8-9 0-0 2-2 3-4	OR 1 3 2 0 1 0 1	DR 1 4 3 1 2 2 5 1	5 6 3 2 3 5 2	PF 3 2 3 5 1 1 2	FD 0 4 3 5 2 2 3	5 11 12 14 5 5 14	2 0 0 5 0 0 0	1 2 0 4 0 1 3	1 0 1 1 0 1 2	0 0 0 0 0 0	0 1 1 0 0	0 -1 7 -2 2 -9 -11	3PT% FT% 2 <sup>nd</sup> FG% 3PT% FT%	4-14 8-10 14-35 2-10 11-14 24-63 6-24	28.6% 80% 40.0% 20.0% 78.6% 38.1% 25.0%
NO 2 4 5 1 12 22 0 44	Name Jaylin Williams Johni Broome Chris Moore Wendell Green Jr. Zep Jasper Allen Flanigan K.D. Johnson Dylan Cardwell	F F G	20:02 23:31 20:31 32:05 15:08 27:43 24:52 16:29	M-A 2-6 5-9 3-6 3-9 2-4 1-5 5-15 3-3	M-A 1-1 0-0 2-2 0-4 1-3 1-3 1-7 0-0	M-A 0-0 1-3 4-4 8-9 0-0 2-2 3-4 1-2	OR 1 3 2 0 1 0 1 3	DR 1 4 3 1 2 2 5 1 2	5 6 3 2 3 5 2 5 5	PF 3 2 3 5 1 1 2 2 2	FD 0 4 3 5 2 3 2 3 2	5 11 12 14 5 5 14 7	2 0 5 0 0 0 1	1 2 0 4 0 1 3 1	1 0 1 1 0 1 2 0	0 0 0 0 0 0 0 0 2	0 1 1 0 0 0 0	0 -1 7 -2 2 -9 -11 -8	3PT% FT% 2 <sup>nd</sup> FG% 3PT% FT% GM FG% 3PT% FT%	4-14 8-10 14-35 2-10 11-14 24-63 6-24 19-24	28.6% 80% 40.0% 20.0% 78.6% 38.1% 25.0% 79.2%
NO 2 4 5 1 12 22 0 44 10	Name Jaylin Williams Johni Broome Chris Moore Wendell Green Jr. Zep Jasper Allen Flanigan K.D. Johnson Dylan Cardwell Chance Westry	F F G	20:02 23:31 20:31 32:05 15:08 27:43 24:52 16:29 07:55	M-A 2-6 5-9 3-6 3-9 2-4 1-5 5-15 3-3 0-5	M-A 1-1 0-0 2-2 0-4 1-3 1-3 1-7 0-0 0-3	M-A 0-0 1-3 4-4 8-9 0-0 2-2 3-4 1-2 0-0	OR 1 3 2 0 1 0 1 3 0 1 3 0	DR 1 4 3 1 2 2 5 1 2 0	5 6 3 2 3 5 2 5 0	PF 3 2 3 5 1 1 2 2 3	FD 0 4 3 5 2 2 3 2 1	5 11 12 14 5 5 14 7 0	2 0 5 0 0 0 1 3	1 2 0 4 0 1 3 1 3	1 0 1 1 0 1 2 0 0	0 0 0 0 0 0 0 0 2 0	0 1 1 0 0 0 0 0	0 -1 7 -2 2 -9 -11 -8 -7	3PT% FT% 2 <sup>nd</sup> FG% 3PT% FT% GM FG% 3PT% FT%	4-14 8-10 14-35 2-10 11-14 24-63 6-24 19-24	28.6% 80% 40.0% 20.0% 78.6% 38.1% 25.0%
NO 2 4 5 1 12 22 0 44 10 21	Name Jaylin Williams Johni Broome Chris Moore Wendell Green Jr. Zep Jasper Allen Flanigan K.D. Johnson Dylan Cardwell Chance Westry Yohan Trace	F F G	20:02 23:31 20:31 32:05 15:08 27:43 24:52 16:29	M-A 2-6 5-9 3-6 3-9 2-4 1-5 5-15 3-3	M-A 1-1 0-0 2-2 0-4 1-3 1-3 1-7 0-0	M-A 0-0 1-3 4-4 8-9 0-0 2-2 3-4 1-2	0R 1 3 2 0 1 0 1 3 0 0 0	DR 1 4 3 1 2 2 5 1 2 0 1	TOT 5 6 3 2 3 5 2 5 0 1	PF 3 2 3 5 1 1 2 2 2	FD 0 4 3 5 2 3 2 3 2	5 11 12 14 5 5 14 7 0 0	2 0 5 0 0 0 1	1 2 0 4 0 1 3 1 3 0	1 0 1 1 0 1 2 0	0 0 0 0 0 0 0 0 2	0 1 1 0 0 0 0	0 -1 7 -2 2 -9 -11 -8	3PT% FT% 2 <sup>nd</sup> FG% 3PT% FT% GM FG% 3PT% FT%	4-14 8-10 14-35 2-10 11-14 24-63 6-24 19-24	28.6% 80% 40.0% 20.0% 78.6% 38.1% 25.0% 79.2%
NO 2 4 5 1 12 22 0 44 10	Name Jaylin Williams Johni Broome Chris Moore Wendell Green Jr. Zep Jasper Allen Flanigan K.D. Johnson Dylan Cardwell Chance Westry Yohan Traore n	F F G	20:02 23:31 20:31 32:05 15:08 27:43 24:52 16:29 07:55	M-A 2-6 5-9 3-6 3-9 2-4 1-5 5-15 3-3 0-5	M-A 1-1 0-0 2-2 0-4 1-3 1-3 1-7 0-0 0-3	M-A 0-0 1-3 4-4 8-9 0-0 2-2 3-4 1-2 0-0	OR 1 3 2 0 1 0 1 3 0 1 3 0	DR 1 4 3 1 2 2 5 1 2 0 1 0	TOT 5 6 3 2 3 5 2 5 0 1 0	PF 3 2 3 5 1 1 2 2 3	FD 0 4 3 5 2 2 3 2 1	5 11 12 14 5 5 14 7 0	2 0 5 0 0 0 1 3	1 2 0 4 0 1 3 1 3	1 0 1 1 0 1 2 0 0	0 0 0 0 0 0 0 0 2 0	0 1 1 0 0 0 0 0	0 -1 7 -2 2 -9 -11 -8 -7	3PT% FT% 2 <sup>nd</sup> FG% 3PT% FT% GM FG% 3PT% FT%	4-14 8-10 14-35 2-10 11-14 24-63 6-24 19-24	28.6% 80% 40.0% 20.0% 78.6% 38.1% 25.0% 79.2%

	MEM	AUB							
		-	Points from	MEM	AUB	Period	by Pe	eriod S	corina
Biggest lead	15 (2 <sup>nd</sup> 7:55)	3 (1 <sup>st</sup> 19:08)	Turnovers	19	11		1st	2nd	TOT
Best Scoring Run	9(1 <sup>st</sup> 1:40)	8(1 <sup>st</sup> 9:35)	Paint	50	24				
Lead Changes	g	9	Second Chance	11	9	MEM	38	44	82
Times Tied	2	2	Fast Breaks	19	18	ALLE	22	44	73
Time with Lead	33:05	05:49	Bench	19	26	AUB	32	*1	13
Times Tied	33:05	05:49	Fast Breaks	19	18	AUB	32	41	

## GAME 10 | NO. 18 AUBURN 72, GEORGIA STATE 64

NC	raa					L.	Ge	org	ketbal ia St Nevill 23 Me	at Arer	Aut	burn								Game D Atten	ime: 7:00 uration: 3 dance: 9,
ieor	gia St 64		Re	cord: 5-	5											Off	icials:	Bart Le	nox, Bharat Ra	amnanan, I	Doug Sirm
			1	FG	3P	FT	Re	bou	nds	Fou	ıls	TP	AS	то	ST	Blo	cks	+/-	Shoot	ing By P	eriod
NO.	Name		Min	M-A	M-A	M-A	OR	DR	тот	PF	FD		AS	10	31	BS	BA	+/-	1 <sup>st</sup> FG%	13-29	44.8
15	Ja'Heim Huds			3-12	0-4	2-2	5	6	11	2	1	8	2	2	1	0	2	-5	3PT%	4-8	50.0
4	Edward Nnam			2-3	0-0	1-2	1	2	3	3	1	5	0	0	0	0	0	-1	FT%	1-2	50
1	Dwon Odom	G		4-16	1-3	4-6	3	2	5	1	4	13	5	3	1	0	3	-8	2nd FG%	9-29	31.0
5	Brenden Tuck			4-10	1-1	1-2	0	3	3	4	1	10	0	1	0	0	4	1	3PT%	1-9	11.1
21	Kalik Brooks	G		3-4	2-2	0-0	1	2	3	5	1	8	1	5	1	0	1	-3	FT%	14-18	77.8
23	Joe Jones III		04:00	0-0	0-0	0-0	0	0	0	3	0	0	0	0	0	1	0	-5	GM FG%	22-58	37.9
0	Evan Johnson	1	28:07	3-10	1-7	7-8	1	1	2	4	6	14	2	2	1	0	1	-10	3PT%	5-17	29.4
30	Kaleb Scott		16:59	3-3	0-0	0-0	1	1	2	2	2	6	1	0	0	1	0	-2	FT%	15-20	75.0
20	Danny Stubbs	1	08:23	0-0	0-0	0-0	0	0	0	1	0	0	0	0	0	0	0	-7	Dead	Ball Reb	ounds: 6
Tear	n						3	3	6			0		3							
Tota	ls			22-58	5-17	15-20	15	20	35	25	16	64	11	16	4	2	11	-8			
ubu	rn - 72		Po	cord: 9-	4								те	echn	ical	Foul	Is::N	ONE			
ubu				FG	3P	FT	Re	ebou	nds	Fo	uls	TD		70		Blo	ocks		Shoot	ing By P	eriod
	Name		Min	FG M-A	3P M-A	FT M-A			nds тот	Fo PF		ΤР	AS	то	ST	Blo BS	BA	+/-	Shoot 1 <sup>st</sup> FG%	ing By P 7-22	
	. Name Jaylin Williams	s F	26:53	-	-				тот 8			<b>TP</b> 20	<b>AS</b> 1	0	<b>ST</b>	-		+/- 6			31.8
NO. 2 4	Jaylin Williams Johni Broome	s F	26:53 27:19	M-A 8-11 6-8	M-A 2-3 0-0	M-A 2-2 1-4	ов 0 4	DR 8 3	тот 8 7	PF 0 3	FD 1 5	20 13	1	0	1	вs 3 4	ва 0 1	6 6	1 <sup>st</sup> FG%	7-22	31.8 16.7
NO. 2	Jaylin Williams Johni Broome Chris Moore	F	26:53 27:19 18:26	M-A 8-11 6-8 2-2	M-A 2-3 0-0 0-0	M-A 2-2 1-4 0-0	0 0 4 0	DR 8 3 0	тот 8 7 0	PF 0 3 3	FD 1 5 1	20 13 4	1 1 2	0 2 2	1 0 1	BS 3 4 1	BA 0 1 0	6 6 13	1 <sup>st</sup> FG% 3PT%	7-22 1-6	31.8 16.7 68.4
NO. 2 4	Jaylin Williams Johni Broome	F F n Jr. G	26:53 27:19 18:26 27:39	M-A 8-11 6-8	M-A 2-3 0-0 0-0 0-2	M-A 2-2 1-4	ов 0 4	DR 8 3 0 3	тот 8 7	PF 0 3	FD 1 5	20 13 4 17	1	0 2 2 2 2	1 0 1 2	BS 3 4 1 0	ва 0 1	6 6 13 5	1 <sup>st</sup> FG% 3PT% FT%	7-22 1-6 13-19	31.8 16.7 68.4 66.7
NO. 2 4 5	Jaylin Williams Johni Broome Chris Moore	F F n Jr. G	26:53 27:19 18:26 27:39 20:32	M-A 8-11 6-8 2-2 3-9 0-3	M-A 2-3 0-0 0-0 0-2 0-3	M-A 2-2 1-4 0-0	0R 4 0 0 0	DR 8 3 0 3 0	<b>TOT</b> 8 7 0 3 0	PF 0 3 3 1 1	FD 1 5 1	20 13 4 17 0	1 1 2	0 2 2 2 0	1 0 1 2 0	BS 3 4 1 0 0	BA 0 1 0 0 0	6 6 13 5 8	1 <sup>st</sup> FG% 3PT% FT% 2 <sup>nd</sup> FG%	7-22 1-6 13-19 18-27	31.8 16.7 68.4 66.7 33.3
NO. 2 4 5 1 12 22	Jaylin Williams Johni Broome Chris Moore Wendell Green Zep Jasper Allen Flanigan	F F n Jr. G G	26:53 27:19 18:26 27:39 20:32 22:52	M-A 8-11 6-8 2-2 3-9 0-3 2-5	M-A 2-3 0-0 0-0 0-2 0-3 0-1	M-A 2-2 1-4 0-0 11-15 0-0 2-3	0R 4 0 0 0 0	DR 8 3 0 3 0 2	TOT 8 7 0 3 0 2	PF 0 3 3 1 1 2	FD 1 5 1 9 1 4	20 13 4 17 0 6	1 1 2 3 1 1	0 2 2 2 0 4	1 0 1 2 0 0	BS 3 4 1 0 0 1	BA 0 1 0 0 0 0 0	6 6 13 5 8 -6	1 <sup>st</sup> FG% 3PT% FT% 2 <sup>nd</sup> FG% 3PT%	7-22 1-6 13-19 18-27 2-6	31.8' 16.7' 68.4' 66.7' 33.3' 54.5'
NO. 2 4 5 1 12 22 44	Jaylin Williams Johni Broome Chris Moore Wendell Green Zep Jasper Allen Flanigan Dylan Cardwe	F F n Jr. G G	26:53 27:19 18:26 27:39 20:32 22:52 12:41	M-A 8-11 6-8 2-2 3-9 0-3 2-5 2-2	M-A 2-3 0-0 0-0 0-2 0-3 0-1 0-0	M-A 2-2 1-4 0-0 11-15 0-0 2-3 1-2	0R 0 4 0 0 0 0 2	DR 8 3 0 3 0 2 1	TOT 8 7 0 3 0 2 3	PF 0 3 1 1 2 3	FD 1 5 1 9 1 4 1	20 13 4 17 0 6 5	1 1 2 3 1 1 0	0 2 2 2 0 4 0	1 0 1 2 0 0 0	BS 3 4 1 0 0 1 2	BA 0 1 0 0 0 0 0	6 6 13 5 8 -6 2	1 <sup>st</sup> FG% 3PT% FT% 2 <sup>nd</sup> FG% 3PT% FT% GM FG% 3PT%	7-22 1-6 13-19 18-27 2-6 6-11 25-49 3-12	31.8 16.7 68.4 66.7 33.3 54.5 51.0 25.0
NO. 2 4 5 1 12 22 44 10	Jaylin Williams Johni Broome Chris Moore Wendell Green Zep Jasper Allen Flanigan Dylan Cardwe Chance Westr	F F n Jr. G G	26:53 27:19 18:26 27:39 20:32 22:52 12:41 07:42	M-A 8-11 6-8 2-2 3-9 0-3 2-5 2-2 0-3	M-A 2-3 0-0 0-2 0-3 0-1 0-0 0-1	M-A 2-2 1-4 0-0 11-15 0-0 2-3 1-2 0-0	0R 4 0 0 0 0 2 1	DR 8 3 0 3 0 2 1 0	TOT 8 7 0 3 0 2 3 1	PF 0 3 3 1 1 2 3 0	FD 1 5 1 9 1 4 1 0	20 13 4 17 0 6 5 0	1 1 2 3 1 1 0 0	0 2 2 2 0 4 0 0	1 0 1 2 0 0 0 1	BS 3 4 1 0 0 1 2 0	BA 0 1 0 0 0 0 0 0 0 0	6 6 13 5 8 -6 2 3	1 <sup>st</sup> FG% 3PT% FT% 2 <sup>nd</sup> FG% 3PT% FT% GM FG%	7-22 1-6 13-19 18-27 2-6 6-11 25-49	31.8 16.7 68.4 66.7 33.3 54.5 51.0 25.0
NO. 2 4 5 1 12 22 44 10 21	Jaylin Williams Johni Broome Chris Moore Wendell Green Zep Jasper Allen Flanigan Dylan Cardwe Chance Westr Yohan Traore	F F n Jr. G G NI Y	26:53 27:19 18:26 27:39 20:32 22:52 12:41 07:42 11:49	M-A 8-11 6-8 2-2 3-9 0-3 2-5 2-2 0-3 0-2	M-A 2-3 0-0 0-2 0-3 0-1 0-0 0-1 0-0	M-A 2-2 1-4 0-0 11-15 0-0 2-3 1-2 0-0 1-2	08 0 0 0 0 0 2 1 0	DR 8 3 0 3 0 2 1 0 0 0	TOT 8 7 0 3 0 2 3 1 0	PF 0 3 1 1 2 3 0 1	FD 1 5 1 9 1 4 1 0 1	20 13 4 17 0 6 5 0 1	1 1 2 3 1 1 0 0 0	0 2 2 2 0 4 0 0 0	1 0 1 2 0 0 0 1 0	BS 3 4 1 0 0 1 2 0 0	BA 0 1 0 0 0 0 0 0 0 0 0	6 6 13 5 8 -6 2 3 3	1 <sup>st</sup> FG% 3PT% FT% 2 <sup>nd</sup> FG% 3PT% FT% GM FG% 3PT% FT%	7-22 1-6 13-19 18-27 2-6 6-11 25-49 3-12	31.8' 16.7' 68.4' 66.7' 33.3' 54.5' 51.0' 25.0' 63.3'
NO. 2 4 5 1 12 22 44 10 21 3	Jaylin Williams Johni Broome Chris Moore Wendell Green Zep Jasper Allen Flanigan Dylan Cardwe Chance Westr Yohan Traore Tre Donaldsor	F F n Jr. G G NI Y	26:53 27:19 18:26 27:39 20:32 22:52 12:41 07:42 11:49 18:39	M-A 8-11 6-8 2-2 3-9 0-3 2-5 2-2 0-3 0-2 2-3	M-A 2-3 0-0 0-2 0-3 0-1 0-0 0-1 0-0 1-1	M-A 2-2 1-4 0-0 11-15 0-0 2-3 1-2 0-0 1-2 1-2	08 0 4 0 0 0 0 2 1 0 0 0	DR 8 3 0 3 0 2 1 0 0 2	TOT 8 7 0 3 0 2 3 1 0 2 3 1 0 2	PF 0 3 1 1 2 3 0 1 3 0	FD 1 5 1 9 1 4 1 0 1 2	20 13 4 17 0 6 5 0 1 6	1 1 2 3 1 1 0 0 0 3	0 2 2 2 0 4 0 0 0 0 1	1 0 1 2 0 0 0 1 0 1 0 3	BS 3 4 1 0 0 1 2 0 0 0 0 0	BA 0 1 0 0 0 0 0 0 0 0 0 1	6 6 13 5 8 -6 2 3 3 1	1 <sup>st</sup> FG% 3PT% FT% 2 <sup>nd</sup> FG% 3PT% FT% GM FG% 3PT% FT%	7-22 1-6 13-19 18-27 2-6 6-11 25-49 3-12 19-30	31.8' 16.7' 68.4' 66.7' 33.3' 54.5' 51.0' 25.0' 63.3'
NO. 2 4 5 1 12 22 44 10 21 3 24	Jaylin Williams Johni Broome Chris Moore Wendell Green Zep Jasper Allen Flanigan Dylan Cardwe Chance Westr Yohan Traore Tre Donaldsor Lior Berman	F F n Jr. G G NI Y	26:53 27:19 18:26 27:39 20:32 22:52 12:41 07:42 11:49	M-A 8-11 6-8 2-2 3-9 0-3 2-5 2-2 0-3 0-2	M-A 2-3 0-0 0-2 0-3 0-1 0-0 0-1 0-0	M-A 2-2 1-4 0-0 11-15 0-0 2-3 1-2 0-0 1-2	08 0 4 0 0 0 2 1 0 0 0 0 0 0	DR 8 3 0 3 0 2 1 0 0 2 0 2 0	TOT 8 7 0 3 0 2 3 1 0 2 0 2 0 2 0 2 0 2 0 2 0 2 0 1 0 2 0 0 2 0 0 0 0 0 0 0 0 0 0 0 0 0	PF 0 3 1 1 2 3 0 1	FD 1 5 1 9 1 4 1 0 1	20 13 4 17 0 6 5 0 1 6 0	1 1 2 3 1 1 0 0 0	0 2 2 2 0 4 0 0 0 1 0	1 0 1 2 0 0 0 1 0	BS 3 4 1 0 0 1 2 0 0	BA 0 1 0 0 0 0 0 0 0 0 0	6 6 13 5 8 -6 2 3 3	1 <sup>st</sup> FG% 3PT% FT% 2 <sup>nd</sup> FG% 3PT% FT% GM FG% 3PT% FT%	7-22 1-6 13-19 18-27 2-6 6-11 25-49 3-12 19-30	31.8' 16.7' 68.4' 66.7' 33.3' 54.5' 51.0' 25.0' 63.3'
NO. 2 4 5 1 12 22 44 10 21 3 24 Tear	Jaylin Williams Johni Broome Chris Moore Wendell Greet Zep Jasper Allen Flanigan Dylan Cardwe Chance Westr Yohan Traore Lior Berman m	F F n Jr. G G NI Y	26:53 27:19 18:26 27:39 20:32 22:52 12:41 07:42 11:49 18:39	M-A 8-11 6-8 2-2 3-9 0-3 2-5 2-2 0-3 0-2 2-3 0-1	M-A 2-3 0-0 0-2 0-3 0-1 0-0 0-1 0-0 1-1 0-1	M-A 2-2 1-4 0-0 11-15 0-0 2-3 1-2 0-0 1-2 1-2 0-0	0R 0 4 0 0 0 2 1 0 0 0 0 0 0 0 0	DR 8 3 0 3 0 2 1 0 0 2 0 0 0 0	TOT 8 7 0 3 0 2 3 1 0 2 3 1 0 2 0 0	PF 0 3 3 1 1 2 3 0 1 3 0 1 3 0	FD 1 5 1 9 1 4 1 0 1 2 0	20 13 4 17 0 6 5 0 1 6 0 1 6 0 0	1 1 2 3 1 1 0 0 0 3 0	0 2 2 2 0 4 0 0 0 1 0 0	1 0 1 2 0 0 0 0 1 0 1 0 3 1	BS 3 4 1 0 0 1 2 0 0 0 0 0 0 0	BA 0 1 0 0 0 0 0 0 0 0 0 0 1 0	6 6 13 5 8 -6 2 3 3 1 -1	1 <sup>st</sup> FG% 3PT% FT% 2 <sup>nd</sup> FG% 3PT% FT% GM FG% 3PT% FT%	7-22 1-6 13-19 18-27 2-6 6-11 25-49 3-12 19-30	31.8' 16.7' 68.4' 66.7' 33.3' 54.5' 51.0' 25.0' 63.3'
NO. 2 4 5 1 12 22 44 10 21 3 24	Jaylin Williams Johni Broome Chris Moore Wendell Greet Zep Jasper Allen Flanigan Dylan Cardwe Chance Westr Yohan Traore Lior Berman m	F F n Jr. G G NI Y	26:53 27:19 18:26 27:39 20:32 22:52 12:41 07:42 11:49 18:39	M-A 8-11 6-8 2-2 3-9 0-3 2-5 2-2 0-3 0-2 2-3	M-A 2-3 0-0 0-2 0-3 0-1 0-0 0-1 0-0 1-1 0-1	M-A 2-2 1-4 0-0 11-15 0-0 2-3 1-2 0-0 1-2 1-2	08 0 4 0 0 0 2 1 0 0 0 0 0 0	DR 8 3 0 3 0 2 1 0 0 2 0 2 0	TOT 8 7 0 3 0 2 3 1 0 2 0 2 0 2 0 2 0 2 0 2 0 2 0 1 0 2 0 0 2 0 0 0 0 0 0 0 0 0 0 0 0 0	PF 0 3 3 1 1 2 3 0 1 3 0 1 3 0 1 7 7	FD 1 5 1 9 1 4 1 0 1 2 0 25	20 13 4 17 0 6 5 0 1 6 0 1 6 0 72	1 1 2 3 1 1 1 0 0 0 3 0 1 2	0 2 2 2 0 4 0 0 0 0 1 0 0 1 1 0 0	1 0 1 2 0 0 0 0 1 1 0 3 1 9	BS 3 4 1 0 0 1 2 0 0 0 0 0 1 1 1 1 1 1 1 1 1 1 1 1 1	BA 0 1 0 0 0 0 0 0 0 0 0 0 0 0 0 0 1 0 0 2	6 6 13 5 8 -6 2 3 3 1 -1 8	1 <sup>st</sup> FG% 3PT% FT% 2 <sup>nd</sup> FG% 3PT% FT% GM FG% 3PT% FT%	7-22 1-6 13-19 18-27 2-6 6-11 25-49 3-12 19-30	31.8' 16.7' 68.4' 66.7' 33.3' 54.5' 51.0' 25.0' 63.3'
NO. 2 4 5 1 12 22 44 10 21 3 24 Tear	Jaylin Williams Johni Broome Chris Moore Wendell Greet Zep Jasper Allen Flanigan Dylan Cardwe Chance Westr Yohan Traore Lior Berman m	F F n Jr. G M I I Y Y	26:53 27:19 18:26 27:39 20:32 22:52 12:41 07:42 11:49 18:39 05:28	M-A 8-11 6-8 2-2 3-9 0-3 2-5 2-2 0-3 0-2 2-3 0-1	M-A 2-3 0-0 0-2 0-3 0-1 0-0 0-1 0-0 1-1 0-1	M-A 2-2 1-4 0-0 11-15 0-0 2-3 1-2 0-0 1-2 1-2 0-0	0R 0 4 0 0 0 2 1 0 0 0 0 0 0 0 0	DR 8 3 0 3 0 2 1 0 0 2 0 0 0 0	TOT 8 7 0 3 0 2 3 1 0 2 3 1 0 2 0 0	PF 0 3 3 1 1 2 3 0 1 3 0 1 3 0 1 7 7	FD 1 5 1 9 1 4 1 0 1 2 0 25	20 13 4 17 0 6 5 0 1 6 0 1 6 0 72	1 1 2 3 1 1 1 0 0 0 3 0 1 2	0 2 2 2 0 4 0 0 0 0 1 0 0 1 1 0 0	1 0 1 2 0 0 0 0 1 1 0 3 1 9	BS 3 4 1 0 0 1 2 0 0 0 0 0 1 1 1 1 1 1 1 1 1 1 1 1 1	BA 0 1 0 0 0 0 0 0 0 0 0 1 0	6 6 13 5 8 -6 2 3 3 1 -1 8	1 <sup>st</sup> FG% 3PT% FT% 2 <sup>nd</sup> FG% 3PT% FT% GM FG% 3PT% FT%	7-22 1-6 13-19 18-27 2-6 6-11 25-49 3-12 19-30	31.8 16.7 68.4 66.7 33.3 54.5 51.0 25.0 63.3
NO. 2 4 5 1 12 22 44 10 21 3 24 Tear Tota	Jaylin Williams Johni Broome Chris Moore Wendell Greer Zep Jasper Allen Flanigan Dylan Cardwe Chance Wests Yohan Traore Lior Berman m Ms	F F F G M I Y Y S S S U	26:53 27:19 18:26 27:39 20:32 22:52 12:41 07:42 11:49 18:39 05:28	M-A 8-11 6-8 2-2 3-9 0-3 2-5 2-2 0-3 0-2 2-3 0-1 25-49	M-A 2-3 0-0 0-2 0-3 0-1 0-0 0-1 0-0 1-1 0-1 3-12	M-A 2-2 1-4 0-0 11-15 0-0 2-3 1-2 0-0 1-2 1-2 0-0	0R 0 4 0 0 0 2 1 0 0 0 0 0 0 0 0	DR 8 3 0 2 1 0 0 2 0 0 0 19 <b>GSI</b>	TOT 8 7 0 3 0 2 3 1 0 2 0 0 26 J AL	PF 0 3 3 1 1 2 3 0 1 3 0 1 3 0 1 7 7 <b>JB</b>	FD 1 5 1 9 1 4 1 0 1 2 0 25 Tec	20 13 4 17 0 6 5 0 1 6 0 1 6 0 72 hnic	1 1 2 3 1 1 0 0 0 3 0 0 12	0 2 2 2 0 4 0 0 0 0 1 0 0 1 1 0 0	1 0 1 2 0 0 0 1 0 3 1 9 Flar	BS 3 4 1 0 0 1 2 0 0 0 0 0 1 1 1 1 1 1 1 1 1 1 1 1 1	BA 0 1 0 0 0 0 0 0 0 0 0 0 0 0 0 0 0 0 0	6 6 13 5 8 -6 2 3 3 1 -1 8	1 <sup>st</sup> FG% 3PT% FT% 2 <sup>nd</sup> FG% 3PT% FT% GM FG% 3PT% FT%	7-22 1-6 13-19 18-27 2-6 6-11 25-49 3-12 19-30	31.8 16.7 68.4 66.7 33.3 54.5 51.0 25.0 63.3
NO. 2 4 5 1 12 22 44 10 21 3 24 Tear Tota Bigg	Jaylin Williams Johni Broome Chris Moore Wendell Greer Zep Jasper Allen Flanigan Dylan Cardwe Chance Wests Yohan Tracre Lior Berman m als	F F n Jr. G M f y f 6 (1 <sup>st</sup> 0:38) 1(	26:53 27:19 18:26 27:39 20:32 22:52 12:41 07:42 11:49 18:39 05:28 <b>AUB</b>	M-A 8-11 6-8 2-2 3-9 0-3 2-5 2-2 0-3 0-2 2-3 0-1 25-49	M-A 2-3 0-0 0-2 0-3 0-1 0-0 0-1 0-0 1-1 0-1 3-12 Points Turno	M-A 2-2 1-4 0-0 11-15 0-0 2-3 1-2 0-0 1-2 1-2 0-0 1-2 1-2 0-0	0R 0 4 0 0 0 2 1 0 0 0 0 0 0 0 0	DR 8 3 0 2 1 0 0 2 1 0 0 2 0 0 19 <b>GSI</b> 15	TOT 8 7 0 3 0 2 3 1 0 2 0 0 2 0 0 2 0 1 1 1 1 1	PF 0 3 3 1 1 2 3 0 1 3 0 1 3 0 1 3 0 1 7 8	FD 1 5 1 9 1 4 1 0 1 2 0 25 Tec	20 13 4 17 0 6 5 0 1 6 0 1 6 0 72 hnic	1 1 2 3 1 1 0 0 0 3 0 0 12	0 2 2 2 0 4 0 0 0 1 0 0 1 1 0 0 11 0 0 11 2 2 2 2 0 4 0 0 1 1 0 0 1 1 1 0 0 1 1 1 1 1 1 1	1 0 1 2 0 0 0 1 0 1 0 3 1 9 : Flar d So	BS 3 4 1 0 0 1 2 0 0 0 0 0 1 1 1 1 1 1 1 1 1 1 1 1 1	BA 0 1 0 0 0 0 0 0 0 0 0 0 0 0 0 0 0 0 0	6 6 13 5 8 -6 2 3 3 1 -1 8	1 <sup>st</sup> FG% 3PT% FT% 2 <sup>nd</sup> FG% 3PT% FT% GM FG% 3PT% FT%	7-22 1-6 13-19 18-27 2-6 6-11 25-49 3-12 19-30	31.8 16.7 68.4 66.7 33.3 54.5 51.0 25.0 63.3
NO. 2 4 5 1 12 22 44 10 21 3 24 Tear Tota Bigg	Jaylin Williams Johni Broome Chris Moore Wendell Greet Zep Jasper Allen Flanigan Dylan Cardwe Chance Westt Allen Flanigan Dylan Cardwe Chance Westt Lior Berman m als gest lead & Scoring Run	F F n Jr. G M f ry 6 (1 <sup>st</sup> 0.38) 10 5(1 <sup>st</sup> 0.38) s	26:53 27:19 18:26 27:39 20:32 22:52 12:41 07:42 11:49 18:39 05:28 0.05:28	M-A 8-11 6-8 2-2 3-9 0-3 2-5 2-2 0-3 0-2 2-3 0-1 25-49 25-49	M-A 2-3 0-0 0-0 0-2 0-3 0-1 0-0 0-1 0-0 0-1 0-0 1-1 0-1 3-12 Points Turno Paint	M-A 2-2 1-4 0-0 11-15 0-0 2-3 1-2 0-0 1-2 1-2 1-2 0-0 1-2 1-2 0-0	0R 0 4 0 0 0 2 1 0 0 0 0 7	DR 8 3 0 2 1 0 0 2 0 0 0 19 <b>GSI</b> 15 28	TOT 8 7 0 3 0 2 3 1 0 2 3 1 0 2 3 1 0 2 3 1 0 2 3 1 0 2 3 1 0 2 3 1 0 2 3 1 0 2 3 1 0 2 3 1 0 2 3 1 0 2 3 1 0 2 3 1 0 2 3 1 0 2 3 1 1 0 2 3 1 1 1 1 1 1 1 1 1 1 1 1 1	PF 0 3 3 1 1 2 3 0 1 3 0 1 3 0 1 3 0 1 1 7 <b>JB</b> 8 4	FD 1 5 1 9 1 4 1 0 1 2 0 25 Tec	20 13 4 17 0 6 5 0 1 6 0 1 6 0 72 hnic	1 1 2 3 1 1 1 0 0 0 3 0 0 12 cal F	0 2 2 2 0 4 0 0 0 1 0 0 1 1 0 0 11 0 0 11 2 2 2 2 0 4 0 0 1 1 0 0 1 1 1 0 0 1 1 1 1 1 1 1	1 0 1 2 0 0 0 1 0 1 0 3 1 9 :Flar ed	BS 3 4 1 0 0 1 2 0 0 0 0 0 0 1 1 1 1 1 1 1 1 0 0 0 0 0 0 0 0 0 0 0 0 0	BA 0 1 0 0 0 0 0 0 0 0 0 0 0 0 0 0 0 0 0	6 6 13 5 8 -6 2 3 3 1 -1 8	1 <sup>st</sup> FG% 3PT% FT% 2 <sup>nd</sup> FG% 3PT% FT% GM FG% 3PT% FT%	7-22 1-6 13-19 18-27 2-6 6-11 25-49 3-12 19-30	31.8 16.7 68.4 66.7 33.3 54.5 51.0 25.0 63.3
NO. 2 4 5 1 12 22 44 10 21 3 24 Tear Tota Bigg Bess	Jaylin Williams Johni Broome Chris Moore Wendell Greer Zep Jasper Allen Flanigan Dylan Cardwe Chance Wests Yohan Tracre Lior Berman m als	F F n Jr. G M f y f 6 (1 <sup>st</sup> 0:38) 1(	26:53 27:19 18:26 27:39 22:52 12:41 07:42 11:49 18:39 05:28 <b>AUB</b> 0 (2 <sup>nd</sup> 10	MA 8-11 6-8 2-2 3-9 0-3 2-5 2-2 0-3 0-2 2-3 0-1 25-49 25-49 (13)	M-A 2-3 0-0 0-2 0-3 0-1 0-0 0-1 0-0 0-1 0-1 0-1 0-1 1-1 0-1 3-12 Points Turno Paint Secor	M-A 2-2 1-4 0-0 11-15 0-0 2-3 1-2 0-0 1-2 1-2 0-0 1-2 1-2 0-0	0R 0 4 0 0 0 2 1 0 0 0 0 7	DR 8 3 0 2 1 0 0 2 1 0 0 2 0 0 19 <b>GSI</b> 15	TOT 8 7 0 3 0 2 3 1 0 2 0 0 2 0 0 2 0 1 1 1 1 1	PF 0 3 1 1 2 3 0 1 3 0 1 3 0 1 3 0 1 7 17 <b>JB</b> 8 4 1	FD 1 5 1 9 1 4 1 0 1 2 0 25 Tec	20 13 4 17 0 6 5 0 1 6 0 1 6 0 72 hnic	1 1 2 3 1 1 1 0 0 0 3 0 0 12 2 2 12 5 5 9 7 5 7 5 7 7 12 7 7 7 7 7 7 7 7 7 7 7 7 7 7 7 7	0 2 2 2 0 4 0 0 1 0 0 1 1 0 0 11 0 0 11 0 0 11 0 0 11 0 0 1 0	1 0 1 2 0 0 0 1 0 1 0 1 0 3 1 1 9 : Flar ed	BS 3 4 1 0 0 1 2 0 0 0 0 0 0 0 1 1 2 0 0 0 0 0 0 0 0 0 0 0 0 0	BA 0 1 0 0 0 0 0 0 0 0 0 0 0 0 0 0 0 0 0	6 6 13 5 8 -6 2 3 3 1 -1 8	1 <sup>st</sup> FG% 3PT% FT% 2 <sup>nd</sup> FG% 3PT% FT% GM FG% 3PT% FT%	7-22 1-6 13-19 18-27 2-6 6-11 25-49 3-12 19-30	31.8' 16.7' 68.4' 66.7' 33.3' 54.5' 51.0' 25.0' 63.3'

## GAME 11 | USC 74, NO. 18 AUBURN 71

N	aa,					c	12/18	Au	iketbal I <b>burr</b> Salen C -23 Me	at ienter	US Los	C Angel									Game Du	ne: 2:30 PN ration: 2:0 ance: 4,51
Aubu	m - 71		Re	cord: 9-	2												Offic	ials: Jo	hn Higg	ins, Tony	Padilla, R	andy McCa
				FG	3P	FT	Re	bou	inds	Fo	uls					Blo	cks		1	Shooti	ng By Pe	eriod
NO.	Name		Min	M-A	M-A	M-A	OR	DR	тот	PF		TP	AS	то	ST	BS	BA	+/-		FG%	15-28	53.6%
2	Javlin Williams	F	26:50	3-5	1-2	1-2	1	0	1	3	1	8	1	1	0	0	0	8		3PT%	5-13	38.5%
4	Johni Broome	F	30:05	7-8	1-1	1-2	3	5	8	5	1	16	1	4	0	2	0	-8		FT%	4-5	80%
5	Chris Moore	E	18:46	0-1	0-0	5-6	2	1	3	2	3	5	0	1	1	0	0	-5	ond	FG%	7-19	36.8%
1	Wendell Green Jr.	G	12:00	0-4	0-2	2-2	0	2	2	1	3	2	2	3	1	0	0	-10	Ē.,	3PT%	3-10	30.0%
12	Zep Jasper	G	24:10	2-5	2-4	0-0	0	2	2	2	1	6	0	0	0	0	0	-3		FT%	15-19	78.9%
22	Allen Flanigan		24:53	3-8	1-6	2-2	0	3	3	2	1	9	5	3	0	1	0	1	GM	FG%	22-47	46.8%
0	K.D. Johnson		26:20	0-5	0-3	6-7	0	3	3	4	4	6	4	6	1	1	0	0		3PT%	8-23	34.8%
3	Tre Donaldson		16:03	4-8	2-4	2-3	1	1	2	5	1	12	1	2	4	0	1	9		FT%	19-24	79.2%
44	Dylan Cardwell		09:55	2-2	0-0	0-0	2	3	5	1	0	4	1	0	0	0	0	5	-	Dead	Ball Rebo	unds: 6. 0
21	Yohan Traore		09:31	1-1	1-1	0-0	0	0	0	0	0	3	0	0	0	0	0	-10				
10	Chance Westry		01:27	0-0	0-0	0-0	0	1	1	0	0	0	0	2	0	0	0	-2				
Tea	n						1	1	2			0		1								
Tota	ls			22-47	8-23	19-24	10	22	32	25	15	71	15	23	7	4	1	-3				
													Te	echn	ical	Fou	s::N	ONE				
usc	. 74		Ro	cord: 9-	3																	
000	14		110	FG	3P	FT	Be	bou	inds	Fo	uls					Blo	cks			Shooti	na By Pe	riod
NO.	Name		Min	M-A	M-A	M-A	OR	DR	тот	PF	FD	TP	AS	то	ST	BS	BA	+/-		FG%	15-28	53.6%
24	Joshua Morgan	F	30.42	3-4	0-0	4-6	1	3	4	1	5	10	0	1	0	0	0	17	· .	3PT%	3-6	50.0%
0	Kobe Johnson	G	34:30	2-3	0-1	6-6	1	4	5	2	4	10	4	3	6	0	0	3		FT%	2-2	100%
5	Boogie Ellis	G	35:24	9-15	2-5	8-10	0	1	1	4	10	28	2	2	2	0	1	11	ond	FG%	9-24	37.5%
13	Drew Peterson	G	37:17	2-10	0-2	2-2	0	1	1	1	4	6	4	2	2	0	0	6	Ξ.	3PT%	1-7	14.3%
22	Tre White	G	26:09	2-7	1-2	2-2	3	1	4	5	1	7	1	1	1	1	0	6		FT%	20-25	80%
33	Kijani Wright		09:17	1-3	0-0	0-0	2	1	3	1	0	2	0	0	0	0	0	-13	GM	FG%	24-52	46.2%
2	Reese Dixon-Waters		19:19	2-6	0-1	0-0	1	0	1	1	0	4	1	0	2	0	3	-5		3PT%	4-13	30.8%
1	Malik Thomas		07:22	3-4	1-2	0-1	0	0	0	0	1	7	0	2	0	0	0	-10		FT%	22-27	81.5%
T	n						0	0	0			0		1					-	Dead	Ball Rebo	unds: 3. 3
Tear																						
Tota	ls			24-52	4-13	22-27	8	11	19	15	25	74	12	12	13	1	4	3				

	AUB	USC							
Biggest lead			Points from	AUB	USC	Period	by Pe	eriod S	coring
55	6 (2 <sup>nd</sup> 18:28)	- ( /	Turnovers	18	23		1st	2nd	TOT
Best Scoring Run	12(2nd 18:28)	9(2nd 14:21)	Paint	24	34				
Lead Changes	8		Second Chance	16	9	AUB	39	32	71
Times Tied	6		Fast Breaks	13	14		0.5		74
Time with Lead	09:04	27:44	Bench	34	13	USC	35	39	74

## GAME 12 | NO. 23 AUBURN 84, WASHINGTON 61

NC	ад						Au	burr <sub>Naska</sub>	ketbal 1 at Airline 23 Mer	Nas s Aren	hin 1a, Se	gto:	n	L		Offici	ials: N	fichael	Irving	, Verne Har		ance: 8,5
\ubu	rn - 84		Re	cord: 1															_			
				FG	3P	FT		bou		Foi		тр	AS	то	ST		cks	+/-			ng By Pe	
	Name		Min	M-A	M-A	M-A	OR		TOT	PF			-	-	-	BS	BA		1 <sup>s</sup>		12-30	40.09
2	Jaylin Williams		29:52	6-10	2-3	4-5	2	6	8	3	3	18	1	1	1	0	0	24		3PT%	3-8	37.59
4	Johni Broome	F	27:55	9-17	0-0	0-0	0	8	8	3	0	18	5	3	1	1	2	15		FT%	4-9	44.49
5	Chris Moore	F	17:44	5-6	2-2	0-1	1	1	2	3	1	12	0	0	1	1	0	11	2 <sup>n</sup>	d FG%	21-29	72.4%
1	Wendell Green		20:55	2-9	1-5	6-7	0	3	3	2	6	11	4	5	1	0	0	19		3PT%	5-9	55.69
12	Zep Jasper	G	19:17	1-2	1-2	0-0	0	1	1	0	0	3	1	0	1	0	0	3		FT%	6-7	85.7%
0	K.D. Johnson		14:34	2-4	1-1	0-0	0	1	1	3	0	5	1	0	2	0	1	3	GI	M FG%	33-59	55.9%
44	Dylan Cardwe		12:05	3-3	0-0	0-0	2	2	4	1	1	6	2	1	1	0	0	8		3PT%	8-17	47.19
3	Tre Donaldson	1	17:56	1-2	0-1	0-0	1	3	4	1	0	2	7	1	1	0	1	9		FT%	10-16	62.5%
22	Allen Flanigan		18:46	1-2	0-1	0-1	1	3	4	1	1	2	0	4	0	0	0	13	-	Dead	Ball Rebo	unds: 2,
21	Yohan Traore		10:08	1-2	0-1	0-2	2	0	2	0	1	2	0	0	0	0	0	-1				
24	Lior Berman		09:25	1-1	1-1	0-0	0	0	0	2	0	3	1	0	0	0	0	12				
10	Chance Westr	У	01:23	1-1	0-0	0-0	1	0	1	0	0	2	0	0	0	0	0	-1				
Tear	n						1	3	4			0		0								
Tota	ls			33-59	8-17	10-16	11	31	42	19	13	84	22	15	9	2	4	23				
										Т	ech	nica	l Fou	uls:D	onal	dsor	n 1 <sup>st.</sup>	13:12				
Vash	ington - 61		Re	cord: 9	-4					Т	echi	nica	l Foi	uls:D	Ional	ldsor	n 1 <sup>st.</sup>	13:12				
Vash	ington - 61		Re	cord: 9 FG	-4 3P	FT	Re	bou	nds	To						dsor Blo			Г		ng By Pe	riod
	ington - 61 Name		Re Min			FT M-A			nds тот	Fou		nica TP	I Fou		ional ST			+/-	1 <sup>5</sup>	Shootii	ng By Pe 7-33	
	-	Jr. F		FG	3P					Fou	ıls					Blo	cks		1 <sup>5</sup>			21.2%
NO.	Name		Min	FG M-A	3P M-A	M-A	OR	DR	тот	Fou	IIS FD	тр	AS	то	ST	Blo BS	CKS BA	+/-	1 <sup>5</sup>	t FG%	7-33	21.2% 15.4%
NO. 1	Name Keion Brooks		Min 35:22	FG M-A 6-16	3P M-A 1-5	M-A 2-2	OR 1	DR 4	тот 5	Fou PF	IIS FD 2	<b>TP</b>	<b>AS</b> 1	<b>TO</b> 4 2 3	<b>ST</b>	Blo BS	CKS BA 0	+/-	Ĺ	<sup>4</sup> FG% 3PT%	7-33 2-13	21.2% 15.4% 87.5%
NO. 1 34	Name Keion Brooks Braxton Meah	C	Min 35:22 24:35	FG M-A 6-16 2-5	3P M-A 1-5 0-0	M-A 2-2 4-6	OR 1 3	DR 4 6	тот 5 9	Fol PF 1 3	IIS FD 2 6	<b>TP</b> 15 8	<b>AS</b> 1 0	<b>TO</b> 4 2	<b>ST</b> 0 2	Blo BS 1	Cks BA 0 1	+/- -18 -13	Ĺ	<sup>4</sup> FG% 3PT% FT%	7-33 2-13 7-8	21.2% 15.4% 87.5% 58.3%
NO. 1 34 4	Name Keion Brooks - Braxton Meah PJ Fuller II	C	Min 35:22 24:35 24:10	FG M-A 6-16 2-5 2-6	3P M-A 1-5 0-0 0-3	M-A 2-2 4-6 2-3	0R 1 3 0	DR 4 6 2	тот 5 9 2	<b>Fou</b> PF 1 3 1	<b>JIS</b> FD 2 6 4	<b>TP</b> 15 8 6	AS 1 0 0	<b>TO</b> 4 2 3	<b>ST</b> 0 2 2	Blo BS 1 1 1	<b>cks</b> BA 0 1	+/- -18 -13 -25	Ĺ	f FG% 3PT% FT%	7-33 2-13 7-8 14-24	21.2% 15.4% 87.5% 58.3% 42.9%
NO. 1 34 4 5	Name Keion Brooks Braxton Meah PJ Fuller II Jamal Bey	G G G	Min 35:22 24:35 24:10 23:39	FG M-A 6-16 2-5 2-6 1-5	3P M-A 1-5 0-0 0-3 1-3	M-A 2-2 4-6 2-3 1-2	OR 1 3 0 1	DR 4 6 2 1	TOT 5 9 2 2	Fol PF 1 3 1 1	IIS FD 2 6 4 2	<b>TP</b> 15 8 6 4	AS 1 0 0 0	<b>TO</b> 4 2 3 2	<b>ST</b> 0 2 2 0	Blo BS 1 1 1 1 0	<b>Cks</b> BA 0 1 0 0	+/- -18 -13 -25 -9	2 <sup>n</sup>	<sup>4</sup> FG% 3PT% FT% <sup>d</sup> FG% 3PT%	7-33 2-13 7-8 14-24 3-7	21.29 15.49 87.59 58.39 42.99 709
NO 1 34 4 5 22	Name Keion Brooks Braxton Meah PJ Fuller II Jamal Bey Cole Bajema	G G G G	Min 35:22 24:35 24:10 23:39 32:55	FG M-A 6-16 2-5 2-6 1-5 1-5	3P M-A 1-5 0-0 0-3 1-3 1-4	M-A 2-2 4-6 2-3 1-2 4-4	OR 1 3 0 1 0	DR 4 6 2 1 4	TOT 5 9 2 2 4	Fol PF 1 3 1 1 2	IIS FD 2 6 4 2 2	<b>TP</b> 15 8 6 4 7	AS 1 0 0 0	<b>TO</b> 4 2 3 2 1	<b>ST</b> 0 2 2 0 1	Blo BS 1 1 1 0 0	Cks BA 0 1 0 0 0 0	+/- -18 -13 -25 -9 -21	2 <sup>n</sup>	* FG% 3PT% FT% ** FG% 3PT% FT%	7-33 2-13 7-8 14-24 3-7 7-10	21.2% 15.4% 87.5% 58.3% 42.9% 70% 36.8%
NO 1 34 4 5 22 23	Name Keion Brooks - Braxton Meah PJ Fuller II Jamal Bey Cole Bajema Keyon Menifie	C G G Id n	Min 35:22 24:35 24:10 23:39 32:55 25:00	FG M-A 6-16 2-5 2-6 1-5 1-5 4-9	3P M-A 1-5 0-0 0-3 1-3 1-4 1-2	M-A 2-2 4-6 2-3 1-2 4-4 0-0	OR 1 3 0 1 0 0	DR 4 6 2 1 4 1	TOT 5 9 2 2 4 1	Fol PF 1 3 1 1 2 0	<b>JIS</b> FD 2 6 4 2 2 0	<b>TP</b> 15 8 6 4 7 9	AS 1 0 0 0 0 3	<b>TO</b> 4 2 3 2 1 0	ST 0 2 0 1 2	Blo BS 1 1 1 0 0 0	Cks BA 0 1 0 0 0 0 1	+/- -18 -13 -25 -9 -21 -18	2 <sup>n</sup>	* FG% 3PT% FT% d FG% 3PT% FT% M FG%	7-33 2-13 7-8 14-24 3-7 7-10 21-57	21.29 15.49 87.59 58.39 42.99 709 36.89 25.09
NO. 1 34 4 5 22 23 0	Name Keion Brooks - Braxton Meah PJ Fuller II Jamal Bey Cole Bajema Keyon Menifie Koren Johnson	C G G Id Id t	Min 35:22 24:35 24:10 23:39 32:55 25:00 21:42	FG M-A 6-16 2-5 2-6 1-5 1-5 1-5 4-9 5-9	3P M-A 1-5 0-0 0-3 1-3 1-4 1-2 1-3	M-A 2-2 4-6 2-3 1-2 4-4 0-0 1-1	OR 1 3 0 1 0 0 0 0	DR 4 6 2 1 4 1 0	TOT 5 9 2 2 4 1 0	Fol PF 1 3 1 1 2 0 4	2 6 4 2 0 2	<b>TP</b> 15 8 6 4 7 9	AS 1 0 0 0 0 3 2	<b>TO</b> 4 2 3 2 1 0 2	ST 0 2 2 0 1 2 1	Blo BS 1 1 1 0 0 0 0 0	<b>cks</b> <b>BA</b> 0 1 0 0 0 1 0	+/- -18 -13 -25 -9 -21 -18 -5	2 <sup>n</sup>	* FG% 3PT% FT% d FG% 3PT% FT% M FG% 3PT% FT%	7-33 2-13 7-8 14-24 3-7 7-10 21-57 5-20	21.2% 15.4% 87.5% 58.3% 42.9% 70% 36.8% 25.0% 77.8%
NO. 1 34 4 5 22 23 0 12 13	Name Keion Brooks of Braxton Meah PJ Fuller II Jamal Bey Cole Bajema Keyon Menifie Koren Johnson Jackson Gran Langston Wils	C G G Id Id t	Min 35:22 24:35 24:10 23:39 32:55 25:00 21:42 04:51	FG M-A 6-16 2-5 2-6 1-5 1-5 1-5 4-9 5-9 0-0	3P M-A 1-5 0-0 0-3 1-3 1-4 1-2 1-3 0-0	M-A 2-2 4-6 2-3 1-2 4-4 0-0 1-1 0-0	OR 1 3 0 1 0 0 0 0 0	DR 4 6 2 1 4 1 0 0	TOT 5 9 2 2 4 1 0 0	For PF 1 3 1 1 2 0 4 0	IIS FD 2 6 4 2 2 0 2 0 2 0	TP 15 8 6 4 7 9 12 0	AS 1 0 0 0 3 2 0	<b>TO</b> 4 2 3 2 1 0 2 0	ST 0 2 2 0 1 2 1 0	Blo BS 1 1 1 0 0 0 0 0 0 0	Cks BA 0 1 0 0 0 1 0 0 0	+/- -18 -13 -25 -9 -21 -18 -5 -1	2 <sup>n</sup>	* FG% 3PT% FT% d FG% 3PT% FT% M FG% 3PT% FT%	7-33 2-13 7-8 14-24 3-7 7-10 21-57 5-20 14-18	21.2% 15.4% 87.5% 58.3% 42.9% 70% 36.8% 25.0% 77.8%
NO 1 34 4 5 22 23 0 12	Name Keion Brooks Braxton Meah PJ Fuller II Jamal Bey Cole Bajema Keyon Menifie Koren Johnsou Jackson Gran Langston Wilson	C G G Id Id t	Min 35:22 24:35 24:10 23:39 32:55 25:00 21:42 04:51	FG M-A 6-16 2-5 2-6 1-5 1-5 1-5 4-9 5-9 0-0	3P M-A 1-5 0-0 0-3 1-3 1-4 1-2 1-3 0-0 0-0 0-0	M-A 2-2 4-6 2-3 1-2 4-4 0-0 1-1 0-0	OR 1 3 0 1 0 0 0 0 0 0 0	DR 4 6 2 1 4 1 0 0 0 0	TOT 5 9 2 2 4 1 0 0 0	For PF 1 3 1 1 2 0 4 0	IIS FD 2 6 4 2 2 0 2 0 1	<b>TP</b> 15 8 6 4 7 9 12 0 0	AS 1 0 0 0 3 2 0	<b>TO</b> 4 2 3 2 1 0 2 0 0	ST 0 2 2 0 1 2 1 0	Blo BS 1 1 1 0 0 0 0 0 0 0	Cks BA 0 1 0 0 0 1 0 0 0	+/- -18 -13 -25 -9 -21 -18 -5 -1	2 <sup>n</sup>	* FG% 3PT% FT% d FG% 3PT% FT% M FG% 3PT% FT%	7-33 2-13 7-8 14-24 3-7 7-10 21-57 5-20 14-18	21.2% 15.4% 87.5% 58.3% 42.9% 70% 36.8% 25.0% 77.8%
NO. 1 34 4 5 22 23 0 12 13 Teal	Name Keion Brooks Braxton Meah PJ Fuller II Jamal Bey Cole Bajema Keyon Menifie Koren Johnsou Jackson Gran Langston Wilson	C G G Id Id t	Min 35:22 24:35 24:10 23:39 32:55 25:00 21:42 04:51	FG M-A 6-16 2-5 2-6 1-5 1-5 1-5 4-9 5-9 0-0 0-2	3P M-A 1-5 0-0 0-3 1-3 1-4 1-2 1-3 0-0 0-0 0-0	M-A 2-2 4-6 2-3 1-2 4-4 0-0 1-1 0-0 0-0	OR 1 3 0 1 0 0 0 0 0 1 1 0 1 0 0 0 0 1 1 0 1 0 0 0 0 0 0 0 0 0 0 0 0 0	DR 4 6 2 1 4 1 0 0 0 0 0	TOT 5 9 2 2 4 1 0 0 0 1	Fot PF 1 3 1 1 2 0 4 0 1	IIS FD 2 6 4 2 2 0 2 0 1	<b>TP</b> 15 8 6 4 7 9 12 0 0 0	AS 1 0 0 0 0 3 2 0 1 7	<b>TO</b> 4 2 3 2 1 0 2 0 0 0 0 14	ST 0 2 2 0 1 2 1 0 0 0	Blo BS 1 1 1 0 0 0 0 0 0 1 4	cks BA 0 1 0 0 0 1 0 0 0 0 0 2	+/- -18 -13 -25 -9 -21 -18 -5 -1 -5	2 <sup>n</sup>	* FG% 3PT% FT% d FG% 3PT% FT% M FG% 3PT% FT%	7-33 2-13 7-8 14-24 3-7 7-10 21-57 5-20 14-18	21.29 15.49 87.59 58.39 42.99 709 36.89 25.09 77.89
NO. 1 34 4 5 22 23 0 12 13 Tear Tota	Name Keion Brooks . Braxton Meah PJ Fuller II Jamal Bey Cole Bajema Keyon Menifie Koren Johnsou Jackson Gran Langston Wils n IIs	C G G Id Id t	Min 35:22 24:35 24:10 23:39 32:55 25:00 21:42 04:51	FG M-A 6-16 2-5 2-6 1-5 1-5 1-5 4-9 5-9 0-0 0-2 21-57	3P M-A 1-5 0-0 0-3 1-3 1-4 1-2 1-3 0-0 0-0 0-0 5-20	M-A 2-2 4-6 2-3 1-2 4-4 0-0 1-1 0-0 0-0 14-18	OR 1 3 0 1 0 0 0 0 0 1 1 0 1 0 0 0 0 1 1 0 1 0 0 0 0 0 0 0 0 0 0 0 0 0	DR 4 6 2 1 4 1 0 0 0 0 0 18	<b>TOT</b> 5 9 2 2 4 1 0 0 0 1 24	For PF 1 3 1 1 2 0 4 0 1 1 3 1 1 1 1 1 1 1 1 1 1 1 1 1 1 1 1	IIS FD 2 6 4 2 2 0 2 0 1	TP 15 8 6 4 7 9 12 0 0 0 61	AS 1 0 0 0 3 2 0 1 7 Te	TO 4 2 3 2 1 0 2 0 0 0 14 echn	ST 0 2 2 0 1 2 1 0 0 0 8 ical	Blo BS 1 1 1 0 0 0 0 0 1 4 Foul	Cks BA 0 1 0 0 0 1 0 0 0 0 2 (s::N	+/- -18 -25 -9 -21 -18 -5 -1 -5 -1 -5 -23	2 <sup>n</sup>	* FG% 3PT% FT% d FG% 3PT% FT% M FG% 3PT% FT%	7-33 2-13 7-8 14-24 3-7 7-10 21-57 5-20 14-18	21.2% 15.4% 87.5% 58.3% 42.9% 70% 36.8% 25.0% 77.8%
NO. 1 34 4 5 22 23 0 12 13 Teal Tota	Name Keion Brooks . Braxton Meah PJ Fuller II Jamal Bey Cole Bajema Keyon Menifie Koren Johnsou Jackson Gran Langston Wils- n Is	C G G Id n t t	Min 35:22 24:35 24:10 23:39 32:55 25:00 21:42 04:51 07:46	FG M-A 6-16 2-5 2-6 1-5 1-5 1-5 4-9 5-9 0-0 0-2 21-57	3P M-A 1-5 0-0 0-3 1-3 1-4 1-2 1-3 0-0 0-0	M-A 2-2 4-6 2-3 1-2 4-4 0-0 1-1 0-0 0-0 14-18 14-18	OR 1 3 0 1 0 0 0 0 0 1 1 0 1 0 0 0 0 1 1 0 1 0 0 0 0 0 0 0 0 0 0 0 0 0	DR 4 6 2 1 4 1 0 0 0 0 0	TOT 5 9 2 2 4 1 0 0 0 1 24 8 W/	Fot PF 1 3 1 1 2 0 4 0 1	IIS FD 2 6 4 2 2 0 2 0 1	TP 15 8 6 4 7 9 12 0 0 0 61	AS 1 0 0 0 3 2 0 1 7 Te d by	TO 4 2 3 2 1 0 2 0 0 0 0 14 Peri	ST 0 2 2 0 1 2 1 0 0 0 8 ical	Blo BS 1 1 1 1 0 0 0 0 1 4 Foul	cks BA 0 1 0 0 0 1 0 0 0 0 2 8::N	+/- -18 -25 -9 -21 -18 -5 -1 -5 -1 -5 -23	2 <sup>n</sup>	* FG% 3PT% FT% d FG% 3PT% FT% M FG% 3PT% FT%	7-33 2-13 7-8 14-24 3-7 7-10 21-57 5-20 14-18	21.2% 15.4% 87.5% 58.3% 42.9% 70% 36.8% 25.0% 77.8%
NO. 1 34 4 5 22 23 0 12 13 Tear Tota Bigg	Name Keion Brooks . Braxton Meah PJ Fuller II Jamal Bey Cole Bajema Keyon Menifie Koren Johnsou Jackson Gran Langston Wils n IIs	C G G G Id n t t on AUB	Min 35:22 24:35 24:10 23:39 32:55 25:00 21:42 04:51 07:46	FG M-A 6-16 2-5 2-6 1-5 1-5 1-5 4-9 5-9 0-0 0-2 21-57 21-57	3P M-A 1-5 0-0 0-3 1-3 1-4 1-2 1-3 0-0 0-0 0-0 5-20	M-A 2-2 4-6 2-3 1-2 4-4 0-0 1-1 0-0 0-0 14-18 14-18	OR 1 3 0 1 0 0 0 0 0 1 1 0 1 0 0 0 0 1 1 0 1 0 0 0 0 0 0 0 0 0 0 0 0 0	DR 4 6 2 1 4 1 0 0 0 0 18 AUE	TOT 5 9 2 2 4 1 0 0 0 1 24 3 WA	For PF 1 3 1 1 2 0 4 0 1 1 1 3 1 3	IIS FD 2 6 4 2 2 0 2 0 1	TP 15 8 6 4 7 9 12 0 0 0 61	AS 1 0 0 0 3 2 0 1 7 Te d by	TO 4 2 3 2 1 0 2 0 0 0 0 14 Peri	ST 0 2 2 0 1 2 1 0 0 0 8 ical	Blo BS 1 1 1 1 0 0 0 0 1 4 Foul	Cks BA 0 1 0 0 0 1 0 0 0 0 2 (s::N	+/- -18 -25 -9 -21 -18 -5 -1 -5 -1 -5 -23	2 <sup>n</sup>	* FG% 3PT% FT% d FG% 3PT% FT% M FG% 3PT% FT%	7-33 2-13 7-8 14-24 3-7 7-10 21-57 5-20 14-18	21.2% 15.4% 87.5% 58.3% 42.9% 70% 36.8% 25.0% 77.8%

Lead Changes	(	)		Second Chance	15	3	-			
Times Tied	1			Fast Breaks	12	4	WASH	23	38	~
Time with Lead	38:43	00:00	٦	Bench	22	21	WASH	23	38	61

# 2022 23 BOX SCORES

## GAME 13 | NO. 20 AUBURN 61, FLORIDA 58

	а - 58		Re	cord: 7-	6 (0-1)	c	12	Flor 28/22	ketbal ida a 2 Nevili 23 Mer	t Are	ubu na, Ar	rn aburn	inal				Offici	als: Pa	t Adams, Terry	Game Du Attend	me: 6:00 Pf ration: 2:0 lance: 9,12 Byron Jarre
				FG	3P	FT						ΤР	AS	то	ST		cks	+/-		ng By Pe	
	Name		Min	M-A	M-A	M-A	OR		TOT		FD					BS	BA		1 <sup>st</sup> FG%	8-22	36.4%
3	Alex Fudge	F	33:01	4-6	1-1	0-0	1	3	4	3	0	9	1	1	1	1	0	-6	3PT%	1-8	12.5%
12	Colin Castleton	F	32:41	1-6	0-0	4-4	0	8	8	2	4	6	4	3	2	4	2	-2	FT%	9-10	90%
2	Trey Bonham	G	21:56	2-5	0-3	2-3	0	4	4	3	3	6	0	2	2	0	0	-5	2 <sup>nd</sup> FG%	11-25	44.0%
5	Will Richard	G	15:07	0-5	0-4	2-2	1	1	2	1	1	2	1	2	1	0	0	-8	3PT%	2-11	18.2%
11	Kyle Lofton	G	28:58	2-4	0-1	4-4	0	1	1	1	3	8	2	1	1	0	0	-8	FT%	8-9	88.9%
0	Myreon Jones		27:43	2-5	1-4	5-6	0	1	1	2	5	10	1	0	2	0	0	8	GM FG%	19-47	40.4%
14	Kowacie Reeves		26:16	7-14	1-5	0-0	2	2	4	2	0	15	0	2	0	0	1	4	3PT%	3-19	15.8%
1	CJ Felder		06:59	1-2	0-1	0-0	1	1	2	2	0	2	0	0	0	0	0	3	FT%	17-19	89.5%
33	Jason Jitoboh		07:19	0-0	0-0	0-0	0	0	0	2	0	0	0	1	0	1	0	-1	Dead	Ball Rebo	ounds: 2, 0
Tear	n						0	2	2			0		0							
Tota	ls			19-47	3-19	17-19	5	23	28	18	16	58	9	12	9	6	3	-3			
													Te	chn	ical	Foul	s::N	ONE			

Aubu	m - 61		Re	cord: 11	-2 (1-0	)															
				FG	3P	FT	Re	bou	nds	Fo	uls	TD	AS	то	от	Blo	cks	+/-	Shoo	ting By P	eriod
NO.	Name		Min	M-A	M-A	M-A	OR	DR	тот	PF	FD	IP	AS	10	51	BS	BA	+/-	1 <sup>st</sup> FG%	8-28	28.6%
2	Jaylin Williams	F	30:12	5-11	1-3	2-2	0	2	2	2	2	13	1	4	1	0	0	8	3PT%	2-6	33.39
4	Johni Broome	F	26:51	6-13	0-0	2-3	5	6	11	3	3	14	4	1	0	1	2	10	FT%	5-8	62.59
5	Chris Moore	F	24:56	3-6	0-1	2-3	2	1	3	0	2	8	2	0	3	1	1	9	2nd FG%	13-27	48.19
1	Wendell Green Jr.	G	27:42	3-8	2-4	6-8	2	3	5	2	4	14	2	3	1	0	1	5	3PT9	1-8	12.59
12	Zep Jasper	G	16:28	0-2	0-2	0-0	0	0	0	2	0	0	1	0	3	0	0	9	FT%	11-16	68.89
0	K.D. Johnson		23:32	2-8	0-3	4-7	0	1	1	2	5	8	3	1	0	0	1	-6	GM FG%	21-55	38.29
3	Tre Donaldson		12:18	0-1	0-0	0-0	0	2	2	1	0	0	1	1	0	0	0	-2	3PT9	3-14	21.49
22	Allen Flanigan		17:31	1-4	0-1	0-0	2	1	3	2	1	2	0	3	0	0	1	-9	FT%	16-24	66.7%
44	Dylan Cardwell		13:09	1-2	0-0	0-1	1	2	3	2	1	2	2	1	0	1	0	-7	Dea	d Ball Reb	ounds: 2,
21	Yohan Traore		07:21	0-0	0-0	0-0	0	1	1	0	0	0	0	0	0	0	0	-2			
Tear	n						5	4	9			0		1							
Tota	ils			21-55	3-14	16-24	17	23	40	16	18	61	16	15	8	3	6	3			
													Te	chn	ical	Foul	s::N	ONE			

1	FLA	AUB							
			Points from	FLA	AUB	Period	hy Pr	priod S	coring
Biggest lead	6 (1 <sup>st</sup> 0:23)	7 (1 <sup>st</sup> 17:20)	Turnovers	16	13		1st	2nd	TOT
Best Scoring Run	8(1 <sup>st</sup> 0:23)	7(1st 17:20)	Paint	28	30	-			
Lead Changes		12	Second Chance	8	12	FLA	26	32	58
Times Tied	1	10	Fast Breaks	4	6	AUB	23	38	61
Time with Lead	12:30	20:47	Bench	27	12	AUB	23	30	01

## GAME 14 | GEORGIA 76, NO. 20 AUBURN 64

N	244						<b>/</b> 01/04	ubu 23 Ste	vetbal <b>Irn a</b> Igemai 23 Mer	t G	eorg	dia Athe									Game Tir Game Du Attenda	ration: nce: 10
Aubu	rm - 64		Ro	cord: 1	1.3 (1.1	, ,										Offici	ials: D	oug Sh	ow:	s, Rob Rorke,	, Vladimir V	oyard-
1000				FG	3P	FT	Re	boui	nds	Fo	uls	-		-		Blo	cks		Г	Shootir	ng By Pe	riod
NO.	Name		Min	M-A	M-A	M-A	OR	DR	тот	PF	FD	TP	AS	то	ST	BS	BA	+/-		1 <sup>st</sup> FG%	10-33	30.3
2	Javlin Williams	F	30:28	1-9	1-5	2-2	2	5	7	2	4	5	4	0	0	1	0	-8		3PT%	3-11	27.
4	Johni Broome	F	29:24	9-17	2-5	2-4	6	6	12	3	3	22	0	4	1	1	0	-18		FT%	7-11	63.
41	Chris Moore	F	22:38	3-7	0-2	1-2	2	3	5	1	2	7	1	0	0	0	1	0		ond FG%	14-36	38.
1	Wendell Green Jr			2-12	0-6	3-3	1	2	3	1	5	7	3	4	3	0	1	-10	1	3PT%	3-17	17.
12	Zep Jasper	. G		2-3	1-2	0-1	2	0	2	5	1	5	2	0	0	0	0	-4		FT%	3-5	6
0	K.D. Johnson		18:39	1-5	1-2	0-0	1	1	2	2	0	3	1	1	1	0	0	-6		GM FG%	24-69	34.
3	Tre Donaldson		14:18	0-3	0-3	1-2	0	2	2	1	3	1	1	0	1	0	0	-2		3PT%	6-28	21.
22	Allen Flanigan		18:46	5-10	0-2	1-2	2	1	3	2	1	11	1	1	0	0	1	-9		FT%	10-16	62.
44	Dylan Cardwell		08:36	0-2	0-2	0-0	0	2	2	1	0	0	1	0	0	1	0	1	L		Ball Rebo	
21	Yohan Traore		08:06	0-2	0-0	0-0	0	0	0	0	0	0	0	0	0	1	0	-3		Dead	ball Hebo	unds
24	Lior Berman		03:39	1-1	1-1	0-0	0	1	1	1	0	3	0	0	0	0	0	-3				
10	Chance Westry		00:55	0-0	0-0	0-0	0	0	0	1	0	0	0	0	0	0	0	-1				
			00.55	0.0	0.0	0.0	5	0	5		U	0	U	1	U	U	U	-1				
Tea								÷						•								
Tota	lis			24-69	6-28	10-16	21	23	44	20	19	64	14	11	6	4	3	-12				
	qia - 76			cord: 1							Тес	chni	cal F	ouls	s:Fla	iniga	n 1 <sup>st</sup>	10:08				
ieor	gia - 76		ne		1-3 (1-0																	
				FG	3P	FT	Br	bou	nds	Fo	uls					Blo	ocks		Г	Shootir	na By Pe	riod
NO.	Name		Min	FG M-A	3P M·A	FT M-A		bou DR		Fo PF		TΡ	AS	то	ST	Blo	BA	+/-	[	Shootir 1 <sup>st</sup> FG%	ng By Pe 13-31	
-	Name Matthew-Alexand	ler	Min	M-A	M·A	M-A	OR	DR	тот	PF	FD		_	-	-	BS	BA		-		ng By Pe 13-31 4-9	41.
NO. 12		ler F	Min 31:21									<b>TP</b> 9	<b>AS</b> 3	то 2	<b>ST</b> 2			+/- 15	[	1 <sup>st</sup> FG%	13-31	41. 44.
-	Matthew-Alexand	ler F C	31:21	M-A	M·A	M-A	OR	DR	тот	PF	FD		_	-	-	BS	BA			1 <sup>st</sup> FG% 3PT% FT%	13-31 4-9 7-8	41. 44. 87.
12	Matthew-Alexand Moncrieffe	F	31:21	M-A 3-5	M-A	м-а 3-4	OR 3	DR 6	тот 9	PF 4	FD 3	9	3	2	2	BS 0	ва 0	15		1 <sup>st</sup> FG% 3PT% FT% 2 <sup>nd</sup> FG%	13-31 4-9 7-8 11-22	41. 44. 87. 50.
12 23	Matthew-Alexand Moncrieffe Braelen Bridges	F C	31:21 18:43	M-A 3-5 2-8	M-A 0-0 0-0	M-A 3-4 0-0	оя 3 2	DR 6 2	тот 9 4	PF 4 3	FD 3 0	9 4	3	2	2	вs 0 0	ва 0 0	15 2		1 <sup>st</sup> FG% 3PT% FT% 2 <sup>nd</sup> FG% 3PT%	13-31 4-9 7-8 11-22 2-6	41. 44. 87. 50. 33.
12 23 0	Matthew-Alexand Moncrieffe Braelen Bridges Terry Roberts	F C G G	31:21 18:43 29:45 30:56	M-A 3-5 2-8 8-16	M-A 0-0 0-0 1-4	M-A 3-4 0-0 9-12	OR 3 2 0	DR 6 2 0	тот 9 4 0	PF 4 3 2	FD 3 0 8	9 4 26	3 1 2	2 0 2	2 4 3	BS 0 0	BA 0 0	15 2 15		1 <sup>st</sup> FG% 3PT% FT% 2 <sup>nd</sup> FG% 3PT% FT%	13-31 4-9 7-8 11-22 2-6 15-24	41. 44. 87. 50. 33. 62.
12 23 0 3	Matthew-Alexand Moncrieffe Braelen Bridges Terry Roberts Kario Oquendo	F C G G	31:21 18:43 29:45 30:56	M-A 3-5 2-8 8-16 6-10	M-A 0-0 0-0 1-4 3-5	M-A 3-4 0-0 9-12 2-2	0R 3 2 0 0	DR 6 2 0 4	9 4 0 4	PF 4 3 2 0	FD 3 0 8 2	9 4 26 17	3 1 2 1	2 0 2 1	2 4 3 1	BS 0 0 0 1	BA 0 0 1	15 2 15 14		1 <sup>st</sup> FG% 3PT% FT% 2 <sup>nd</sup> FG% 3PT% FT% GM FG%	13-31 4-9 7-8 11-22 2-6 15-24 24-53	41. 44. 87. 50. 33. 62. 45.
12 23 0 3 13	Matthew-Alexand Moncrieffe Braelen Bridges Terry Roberts Kario Oquendo Mardrez McBride	G G G	31:21 18:43 29:45 30:56 17:04	M-A 3-5 2-8 8-16 6-10 1-2	M-A 0-0 0-0 1-4 3-5 0-1	M-A 3-4 0-0 9-12 2-2 0-0	OR 3 2 0 0 0	DR 6 2 0 4 0	9 4 0 4 0	PF 4 3 2 0 2	FD 3 0 8 2 0	9 4 26 17 2	3 1 2 1 1	2 0 2 1 2	2 4 3 1 0	BS 0 0 0 1 0	BA 0 0 0 1 0	15 2 15 14 -9		1 <sup>st</sup> FG% 3PT% FT% 2 <sup>nd</sup> FG% 3PT% FT% GM FG% 3PT%	13-31 4-9 7-8 11-22 2-6 15-24 24-53 6-15	41. 44. 87. 50. 33. 62. 45. 40.
12 23 0 3 13 5	Matthew-Alexand Moncrieffe Braelen Bridges Terry Roberts Kario Oquendo Mardrez McBride Frank Anselem	G G G	31:21 18:43 29:45 30:56 17:04 20:04	M-A 3-5 2-8 8-16 6-10 1-2 2-3	M-A 0-0 1-4 3-5 0-1 0-0	M-A 3-4 0-0 9-12 2-2 0-0 0-4	OR 3 2 0 0 0 2	DR 6 2 0 4 0 3	<b>TOT</b> 9 4 0 4 0 5	PF 4 3 2 0 2 2	FD 3 0 8 2 0 3	9 4 26 17 2 4	3 1 2 1 1 1	2 0 2 1 2 0	2 4 3 1 0 0	BS 0 0 1 0 2	BA 0 0 1 0 0	15 2 15 14 -9 10		1 <sup>st</sup> FG% 3PT% FT% 2 <sup>nd</sup> FG% 3PT% FT% GM FG% 3PT% FT%	13-31 4-9 7-8 11-22 2-6 15-24 24-53 6-15 22-32	41. 44. 87. 50. 33. 62. 45. 40. 68.
12 23 0 3 13 5 1	Matthew-Alexand Moncrieffe Braelen Bridges Terry Roberts Kario Oquendo Mardrez McBride Frank Anselem Jabri Abdur-Rahir	G G G	31:21 18:43 29:45 30:56 17:04 20:04 14:32	M-A 3-5 2-8 8-16 6-10 1-2 2-3 1-2	M-A 0-0 1-4 3-5 0-1 0-0 1-2	M-A 3-4 0-0 9-12 2-2 0-0 0-4 5-6	OR 3 2 0 0 0 2 1	DR 6 2 0 4 0 3 2	TOT 9 4 0 4 0 5 3	PF 4 3 2 0 2 3	FD 3 0 8 2 0 3 2	9 4 26 17 2 4 8	3 1 2 1 1 1 1 0	2 0 2 1 2 0 1	2 4 3 1 0 0 0	BS 0 0 1 0 2 0	BA 0 0 1 0 0 0 0 0	15 2 15 14 -9 10 13		1 <sup>st</sup> FG% 3PT% FT% 2 <sup>nd</sup> FG% 3PT% FT% GM FG% 3PT% FT%	13-31 4-9 7-8 11-22 2-6 15-24 24-53 6-15	41. 44. 87. 50. 33. 62. 45. 40. 68.
12 23 0 3 13 5 1 4 11	Matthew-Alexand Moncrieffe Braelen Bridges Terry Roberts Kario Oquendo Mardrez McBride Frank Anselem Jabri Abdur-Rahin Jusaun Holt	G G G	31:21 18:43 29:45 30:56 17:04 20:04 14:32 09:04	M-A 3-5 2-8 8-16 6-10 1-2 2-3 1-2 0-1	M-A 0-0 1-4 3-5 0-1 0-0 1-2 0-0	M-A 3-4 0-0 9-12 2-2 0-0 0-4 5-6 0-0	OR 3 2 0 0 0 2 1 0	DR 6 2 0 4 0 3 2 3 3	<b>TOT</b> 9 4 0 4 0 5 3 3 3	PF 4 3 2 0 2 3 2 3 2	FD 3 0 8 2 0 3 2 0	9 4 26 17 2 4 8 0	3 1 2 1 1 1 1 0 0	2 0 2 1 2 0 1 0	2 4 3 1 0 0 0 0 0	BS 0 0 1 0 2 0 0 0	BA 0 0 1 0 0 0 0 0	15 2 15 14 -9 10 13 -2		1 <sup>st</sup> FG% 3PT% FT% 2 <sup>nd</sup> FG% 3PT% FT% GM FG% 3PT% FT%	13-31 4-9 7-8 11-22 2-6 15-24 24-53 6-15 22-32	41. 44. 87. 50. 33. 62. 45. 40. 68.
12 23 0 3 13 5 1 4 11	Matthew-Alexand Moncrieffe Braelen Bridges Terry Roberts Kario Oquendo Mardrez McBride Frank Anselem Jabri Abdur-Rahii Jusaun Holt Justin Hill Jailyn Ingram	G G G	31:21 18:43 29:45 30:56 17:04 20:04 14:32 09:04 19:52	M-A 3-5 2-8 8-16 6-10 1-2 2-3 1-2 0-1 1-3	M-A           0-0           1-4           3-5           0-1           0-0           1-2           0-0           1-1	M-A 3-4 0-0 9-12 2-2 0-0 0-4 5-6 0-0 3-4	OR 3 2 0 0 0 2 1 0 0 0 2	DR 6 2 0 4 0 3 2 3 5	TOT 9 4 0 4 0 5 3 3 5	PF 4 3 2 0 2 3 2 1	FD 3 0 8 2 0 3 2 0 2	9 4 26 17 2 4 8 0 6	3 1 2 1 1 1 0 0 0	2 0 2 1 2 0 1 0 1 0 2	2 4 3 1 0 0 0 0 0 0	BS 0 0 1 0 2 0 0 0 0 0	BA 0 0 1 0 0 0 0 1 1 1	15 2 15 14 -9 10 13 -2 5		1 <sup>st</sup> FG% 3PT% FT% 2 <sup>nd</sup> FG% 3PT% FT% GM FG% 3PT% FT%	13-31 4-9 7-8 11-22 2-6 15-24 24-53 6-15 22-32	41. 44. 87. 50. 33. 62. 45. 40. 68.
12 23 0 3 13 5 1 4 11 15	Matthew-Alexanc Moncrieffe Bradelen Bridges Terry Roberts Kario Oquendo Mardrez McBride Frank Anselem Jabri Abdur-Rahii Jusaun Holt Justin Hill Justin Hill Jailyn Ingram	G G G	31:21 18:43 29:45 30:56 17:04 20:04 14:32 09:04 19:52	M-A 3-5 2-8 8-16 6-10 1-2 2-3 1-2 0-1 1-3	M-A 0-0 1-4 3-5 0-1 0-0 1-2 0-0 1-1 0-2	M-A 3-4 0-0 9-12 2-2 0-0 0-4 5-6 0-0 3-4	OR 3 2 0 0 0 2 1 0 0 0 2 1 0 0 0 0	DR 6 2 0 4 0 3 2 3 5 1	TOT 9 4 0 4 0 5 3 3 5 1	PF 4 3 2 0 2 3 2 1	FD 3 0 8 2 0 3 2 0 2 0 2 0	9 4 17 2 4 8 0 6 0	3 1 2 1 1 1 0 0 0	2 0 2 1 2 0 1 0 2 0	2 4 3 1 0 0 0 0 0 0	BS 0 0 1 0 2 0 0 0 0 0	BA 0 0 1 0 0 0 0 1 1 1	15 2 15 14 -9 10 13 -2 5		1 <sup>st</sup> FG% 3PT% FT% 2 <sup>nd</sup> FG% 3PT% FT% GM FG% 3PT% FT%	13-31 4-9 7-8 11-22 2-6 15-24 24-53 6-15 22-32	41. 44. 87. 50. 33. 62. 45. 40. 68.
12 23 0 3 13 5 1 4 11 15 Tear	Matthew-Alexanc Moncrieffe Bradelen Bridges Terry Roberts Kario Oquendo Mardrez McBride Frank Anselem Jabri Abdur-Rahii Jusaun Holt Justin Hill Justin Hill Jailyn Ingram	G G G	31:21 18:43 29:45 30:56 17:04 20:04 14:32 09:04 19:52	M-A 3-5 2-8 8-16 6-10 1-2 2-3 1-2 0-1 1-3 0-3	M-A 0-0 1-4 3-5 0-1 0-0 1-2 0-0 1-1 0-2	M-A 3-4 0-0 9-12 2-2 0-0 0-4 5-6 0-0 3-4 0-0	OR 3 2 0 0 0 2 1 0 0 2 1 0 0 0 3	DR 6 2 0 4 0 3 2 3 5 1 2	TOT 9 4 0 4 0 5 3 3 5 1 5	PF 4 3 2 0 2 2 3 2 1 0	FD 3 0 8 2 0 3 2 0 2 0 2 0	9 4 26 17 2 4 8 0 6 0 0 0	3 1 2 1 1 1 1 1 0 0 0 2 2 11	2 0 2 1 2 0 1 0 2 0 1 0 2 0 1 1 11	2 4 3 1 0 0 0 0 0 0 0 0 10	BS 0 0 1 0 2 0 0 0 0 0 0 0 3	BA 0 0 1 0 0 0 1 1 1 1 1	15 2 15 14 -9 10 13 -2 5 -3		1 <sup>st</sup> FG% 3PT% FT% 2 <sup>nd</sup> FG% 3PT% FT% GM FG% 3PT% FT%	13-31 4-9 7-8 11-22 2-6 15-24 24-53 6-15 22-32	41. 44. 87. 50. 33. 62. 45. 40. 68.
12 23 0 3 13 5 1 4 11 15 Tear	Matthew-Alexanc Moncrieffe Braelen Bridges Terry Roberts Kario Oquendo Mardrez McBride Frank Anselem Jabri Abdur-Rahi Jusaun Holt Jusaun Holt Jusaun Holt Jusaun Holt Jusaun Holt Jusaun Holt Jusaun Holt	F C G G m	31:21 18:43 29:45 30:56 17:04 20:04 14:32 09:04 19:52 08:39	M-A 3-5 2-8 8-16 6-10 1-2 2-3 1-2 0-1 1-3 0-3 24-53	M-A 0-0 1-4 3-5 0-1 0-0 1-2 0-0 1-1 0-2 6-15	M-A 3-4 0-0 9-12 2-2 0-0 0-4 5-6 0-0 3-4 0-0 22-32	OR 3 2 0 0 0 2 1 0 0 0 2 1 0 0 0 3 11	DR 6 2 0 4 0 3 2 3 5 1 2 28	<b>TOT</b> 9 4 0 4 0 5 3 3 5 1 5 39	PF 4 3 2 0 2 2 3 2 1 0 19	FD 3 0 8 2 0 3 2 0 2 0 2 0	9 4 26 17 2 4 8 0 6 0 0 0	3 1 2 1 1 1 1 1 0 0 0 2 2 11	2 0 2 1 2 0 1 0 2 0 1 0 2 0 1 1 11	2 4 3 1 0 0 0 0 0 0 0 0 10	BS 0 0 1 0 2 0 0 0 0 0 0 0 3	BA 0 0 1 0 0 0 1 1 1 1 1	15 2 15 14 -9 10 13 -2 5 -3 12		1 <sup>st</sup> FG% 3PT% FT% 2 <sup>nd</sup> FG% 3PT% FT% GM FG% 3PT% FT%	13-31 4-9 7-8 11-22 2-6 15-24 24-53 6-15 22-32	41. 44. 87. 50. 33. 62. 45. 40. 68.
12 23 0 3 13 5 1 4 11 15 Tear	Matthew-Alexand Moncrieffe Braelen Bridges Terry Roberts Kario Cquendo Mardrez McBride Frank Anselem Justin Hill Justin Hill Justin Hill Jailyn Ingram m	G G G	31:21 18:43 29:45 30:56 17:04 20:04 14:32 09:04 19:52 08:39	M-A 3-5 2-8 8-16 6-10 1-2 2-3 1-2 0-1 1-3 0-3 24-53	M-A 0-0 1-4 3-5 0-1 0-0 1-2 0-0 1-1 0-2	M-A 3-4 0-0 9-12 2-2 0-0 0-4 5-6 0-0 3-4 0-0 22-32 from	OR 3 2 0 0 0 2 1 0 0 0 2 1 0 0 0 3 11	DR 6 2 0 4 0 3 2 3 5 1 2 28	TOT 9 4 0 4 0 5 3 3 5 1 5	PF 4 3 2 0 2 2 3 2 1 0 19	FD 3 0 8 2 0 3 2 0 2 0 2 0 20	9 4 26 17 2 4 8 0 6 0 0 76	3 1 2 1 1 1 1 1 0 0 0 2 2 11	2 0 2 1 2 0 1 0 2 0 1 1 0 2 0 1 1 11	2 4 3 1 0 0 0 0 0 0 0 0 0 0 0 0 0 0 0 0 0 0	BS 0 0 1 0 2 0 0 0 0 0 0 5 0 0 0 7 5	BA 0 0 1 0 0 0 1 1 1 1 1 1 1 1 1 1 1 1 1	15 2 15 14 -9 10 13 -2 5 -3 12		1 <sup>st</sup> FG% 3PT% FT% 2 <sup>nd</sup> FG% 3PT% FT% GM FG% 3PT% FT%	13-31 4-9 7-8 11-22 2-6 15-24 24-53 6-15 22-32	41. 44. 87. 50. 33. 62. 45. 40. 68.

	AUB	UGA	Points from	AUB	UGA	Period	by Pe	priod S	coring
Biggest lead	1 (1 <sup>st</sup> 4:12)	13 (2 <sup>nd</sup> 6:01)	Turnovers	11	10		1st	2nd	TOT
Best Scoring Run	11(1 <sup>st</sup> 6:08)	10(1 <sup>st</sup> 10:08)	Paint	28	36	-			
Lead Changes	,	2	Second Chance	19	17	AUB	30	34	64
Times Tied		1	Fast Breaks	4	10	UGA	37	39	76
Time with Lead	00:14	38:28	Bench	18	18	UGA	3/	39	76

## GAME 15 | NO. 20 AUBURN 72, NO. 13 ARKANSAS 59

NC	ZAA.					c	<b>A</b> 01	rkar 107/23	ketbal 1888 Nevill 23 Me	at A	Aub	urn	inal			Offic	ials: To	arry Ogi	lesb	y, Steven A	Attend	me: 7:30 PM iration: 1:59 lance: 9,12 atrick Evans
Arkar	isas - 59		Re	cord: 12	2-3 (1-2	2)																
				FG	3P	FT	Re	bou	nds	Foi	uls	ΤР	AS	то	ст	Blo	ocks	+/-	Г	Shooti	ng By P	eriod
NO.	Name		Min	M-A	M-A	M-A	OR	DR	тот	PF	FD	11	AS	10	31	BS	BA	+/-	1	st FG%	8-24	33.3%
13	Jordan Walsh	F	32:01	2-10	0-3	2-4	4	6	10	4	З	6	2	2	0	1	2	-5		3PT%	1-6	16.7%
15	Makhi Mitchell	F	22:22	3-4	0-0	0-3	1	6	7	2	3	6	0	1	0	2	1	-5		FT%	8-17	47.1%
0	Anthony Black	G	30:11	5-11	0-3	13-16	3	4	7	4	7	23	4	4	1	1	0	-10	2'	nd FG%	11-32	34.4%
1	Ricky Council IV	G	36:05	5-15	2-6	2-2	1	1	2	1	1	14	1	3	0	1	1	-3		3PT%	1-10	10.0%
4	Davonte Davis	G	24:43	1-5	0-2	0-0	0	2	2	2	0	2	2	1	0	0	0	-6		FT%	11-15	73.3%
20	Kamani Johnson		19:55	0-2	0-0	1-2	3	2	5	3	2	1	0	0	2	0	2	-5	G	M FG%	19-56	33.9%
22	Makhel Mitchell		06:43	1-1	0-0	0-0	0	2	2	1	0	2	0	1	0	0	0	-8		3PT%	2-16	12.5%
5	Joseph Pinion		14:24	0-1	0-1	0-0	0	1	1	2	0	0	0	0	1	0	0	-15		FT%	19-32	59.4%
11	Jalen Graham		12:16	2-6	0-0	1-5	3	3	6	2	3	5	0	1	0	0	1	-4		Dead	Ball Reb	ounds: 8, 1
12	Barry Dunning Jr.		00:40	0-1	0-1	0-0	0	0	0	0	0	0	0	0	0	0	0	-2				
23	Derrian Ford		00:40	0-0	0-0	0-0	0	0	0	0	0	0	0	0	0	0	0	-2				
Tear	n						2	1	3			0		1								
	1-											59	9	14	4	5	7					
Tota Aubu	n - 72		Re	19-56 cord: 12			17	28	45	21		39		echn			/ ls::N	-13 ONE				
lubu	rn - 72			cord: 12	2-3 (2-1 3P	) FT	Re	bou	inds	Fo	uls	TP		TO	ical	Fou	is::N				ng By P	
Aubu NO.	rn - 72 Name	F	Min	FG M-A	2-3 (2-1 3P M-A	) FT M-A	Re	bou	Inds TOT	Fo PF	uls FD	тр	T AS	то	ical ST	Fou Ble BS	IS::N DCKS BA	ONE +/-	1'	st FG%	12-29	41.4%
NO.	rn - 72 Name Jaylin Williams	F	Min 20:22	FG M-A 2-4	2-3 (2-1 3P M-A 1-2	) FT M-A 4-4	Re OR	bou DR 0	Inds TOT	Fo PF 3	uls FD 4	<b>TP</b> 9	T ( AS 2	<b>то</b> 0	ical ST 0	Fou Blo BS	IS::N DCKS BA 0	ONE +/- 11	1*			
NO. 2 4	rn - 72 Name Jaylin Williams Johni Broome	F	Min 20:22 29:58	FG M-A 2-4 5-12	2-3 (2-1 3P M-A 1-2 0-1	) FT M-A	Re or 1	bou DR 0 9	Inds TOT	Fo PF 3 3	uls FD 4 2	<b>TP</b> 9	<b>AS</b>	то	ST 0 1	Fou Blo BS 1 6	Is::N bcks BA 0 2	+/- 11 14	Ĺ	st FG% 3PT% FT%	12-29 5-12 7-9	41.4% 41.7% 77.8%
NO.	rn - 72 Name Jaylin Williams		Min 20:22	FG M-A 2-4	2-3 (2-1 3P M-A 1-2	) FT M-A 4-4 0-1	Re OR	bou DR 0	inds тот 1 10	Fo PF 3	uls FD 4	<b>TP</b> 9	T ( AS 2	<b>TO</b> 0 2	ical ST 0	Fou Blo BS	IS::N DCKS BA 0	ONE +/- 11	Ĺ	st FG% 3PT% FT%	12-29 5-12 7-9 12-26	41.4% 41.7% 77.8% 46.2%
NO. 2 4 5	rn - 72 Name Jaylin Williams Johni Broome Chris Moore	F	Min 20:22 29:58 21:11	FG M-A 2-4 5-12 1-2	2-3 (2-1 3P M-A 1-2 0-1 0-0	FT M-A 4-4 0-1 0-0	Re or 1 2	<b>bou</b> DR 0 9 2	<b>Inds</b> TOT 1 10 4	Fo PF 3 3 4	uls FD 4 2 2	<b>TP</b> 9 10 2	<b>AS</b> 2 2 0	<b>TO</b> 0 2 1	0 1 0	Bla BS 1 6 0	Is::N BA 0 2 0	+/- 11 14 10	Ĺ	st FG% 3PT% FT%	12-29 5-12 7-9	41.4% 41.7% 77.8%
NO. 2 4 5 1	nn - 72 Name Jaylin Williams Johni Broome Chris Moore Wendell Green Jr.	F F G	Min 20:22 29:58 21:11 28:38	FG M-A 2-4 5-12 1-2 5-8	2-3 (2-1 3P M-A 1-2 0-1 0-0 2-4	FT M-A 4-4 0-1 0-0 7-9	Re or 1 2 0	<b>bou</b> DR 0 9 2 3	1 10 4 3	Fo PF 3 3 4 1	uls FD 4 2 2 7	<b>TP</b> 9 10 2 19	<b>AS</b> 2 2 0 5	0 2 1 3	0 1 3	<b>Bio</b> BS 1 6 0	DCks BA 0 2 0 1	+/- 11 14 10 15	2 <sup>r</sup>	<sup>st</sup> FG% 3PT% FT% nd FG% 3PT%	12-29 5-12 7-9 12-26 2-9	41.4% 41.7% 77.8% 46.2% 22.2%
NO. 2 4 5 1 12	nn - 72 Name Jaylin Williams Johni Broome Chris Moore Wendell Green Jr. Zep Jasper	F F G	Min 20:22 29:58 21:11 28:38 20:05	FG M-A 2-4 5-12 1-2 5-8 2-5	2-3 (2-1 3P M-A 1-2 0-1 0-0 2-4 0-2	FT M-A 4-4 0-1 0-0 7-9 1-2	Re OR 1 2 0 0	DR 0 9 2 3 1	1 10 4 3 1	Fo PF 3 3 4 1 4	uls FD 4 2 7 1	<b>TP</b> 9 10 2 19 5	<b>AS</b> 2 2 0 5 1	0 2 1 3 0	<b>ST</b> 0 1 0 3 1	Fou Bla BS 1 6 0 0 0	Docks BA 0 2 0 1 0	+/- 11 14 10 15 2	2 <sup>r</sup>	* FG% 3PT% FT% * FG% 3PT% FT%	12-29 5-12 7-9 12-26 2-9 10-13	41.4% 41.7% 77.8% 46.2% 22.2% 76.9%
NO. 2 4 5 1 12 0	rn - 72 Name Jaylin Williams Johni Broome Chris Moore Wendell Green Jr. Zep Jasper K.D. Johnson	F F G	Min 20:22 29:58 21:11 28:38 20:05 19:55	FG M-A 2-4 5-12 1-2 5-8 2-5 2-10	2-3 (2-1 3P M-A 1-2 0-1 0-0 2-4 0-2 0-4	FT M-A 4-4 0-1 0-0 7-9 1-2 0-0	Re OR 1 2 0 0 1	DR 0 9 2 3 1	1 10 4 3 1 2	Fo PF 3 4 1 4 1	uls FD 4 2 7 1 2	9 10 2 19 5 4	<b>AS</b> 2 2 0 5 1	TO 2 1 3 0 0	<b>ST</b> 0 1 0 3 1	<b>Bio</b> BS 1 6 0 0 0 0	Docks BA 0 2 0 1 0 1	+/- 11 14 10 15 2 11	2 <sup>r</sup>	** FG% 3PT% FT% *********************************	12-29 5-12 7-9 12-26 2-9 10-13 24-55	41.4% 41.7% 77.8% 46.2% 22.2% 76.9% 43.6%
NO. 2 4 5 1 12 0 22	n - 72 Jaylin Williams Johni Broome Chris Moore Wendell Green Jr. Zep Jasper K.D. Johnson Allen Flanigan	F F G	Min 20:22 29:58 21:11 28:38 20:05 19:55 32:24	FG M-A 2-4 5-12 1-2 5-8 2-5 2-10 5-9	2-3 (2-1 3P M-A 1-2 0-1 0-0 2-4 0-2 0-4 3-6	FT M-A 4-4 0-1 0-0 7-9 1-2 0-0 5-6	Re OR 1 2 0 1 1 1 2 0 1 1 1 1 2 0 1 1 1 2 0 1 1 1 2 0 1 1 1 2 0 1 1 1 1 1 2 0 1 1 1 1 1 1 1 1 1 1 1 1 1	bou DR 0 9 2 3 1 1 7	1 10 4 3 1 2 8	Fo PF 3 3 4 1 4 1 0	uls FD 4 2 7 1 2 3	<b>TP</b> 9 10 2 19 5 4 18	<b>AS</b> 2 2 0 5 1 1 2	TO 0 2 1 3 0 0 1	<b>ST</b> 0 1 0 3 1 1 2	<b>Bio</b> <b>B</b> S 1 6 0 0 0 0 0 0	DCks BA 0 2 0 1 0 1 0	+/- 11 14 10 15 2 11 3	2 <sup>r</sup>	** FG% 3PT% FT% and FG% 3PT% FT% 3PT% FT%	12-29 5-12 7-9 12-26 2-9 10-13 24-55 7-21 17-22	41.4% 41.7% 77.8% 46.2% 22.2% 76.9% 43.6% 33.3%
NO. 2 4 5 1 12 0 22 44	m - 72 Name Jaylin Williams Johni Broome Chris Moore Wendell Green Jr. Zep Jasper K.D. Johnson Allen Flanigan Dylan Cardwell	F F G	Min 20:22 29:58 21:11 28:38 20:05 19:55 32:24 10:02	FG M-A 2-4 5-12 1-2 5-8 2-5 2-10 5-9 1-1	2-3 (2-1 3P M-A 1-2 0-1 0-0 2-4 0-2 0-4 3-6 0-0	) FT M-A 4-4 0-1 0-0 7-9 1-2 0-0 5-6 0-0	Re OR 1 1 2 0 0 1 1 1 1	bou DR 0 9 2 3 1 1 7 0	1 10 4 3 1 2 8 1	Fo PF 3 3 4 1 4 1 0 2	uls FD 4 2 7 1 2 3 0	<b>TP</b> 9 10 2 19 5 4 18 2	AS 2 2 0 5 1 1 2 0	TO 2 1 3 0 0 1 0	<b>ST</b> 0 1 0 3 1 1 2 0	<b>Blue</b> BS 1 6 0 0 0 0 0 0 0 0	DCks BA 0 2 0 1 0 1 0 1 0 0	+/- 11 14 10 15 2 11 3 -1	2 <sup>r</sup>	** FG% 3PT% FT% and FG% 3PT% FT% 3PT% FT%	12-29 5-12 7-9 12-26 2-9 10-13 24-55 7-21 17-22	41.4% 41.7% 77.8% 46.2% 22.2% 76.9% 43.6% 33.3% 77.3%
NO. 2 4 5 1 12 0 22 44 21	m - 72 Name Jaylin Wilams Johni Broome Chris Moore Wendell Green Jr. Zep Jasper K.D. Johnson Allen Flanigan Dylan Cardwell Yohan Traore Tre Donaldson	F F G	Min 20:22 29:58 21:11 28:38 20:05 19:55 32:24 10:02 06:03	Cord: 12 FG M-A 2-4 5-12 1-2 5-8 2-5 2-10 5-9 1-1 0-1	2-3 (2-1 3P M-A 1-2 0-1 0-0 2-4 0-2 0-4 3-6 0-0 0-1	) FT M-A 4-4 0-1 0-0 7-9 1-2 0-0 5-6 0-0 0-0 0-0	Re OR 1 1 2 0 0 1 1 1 1 0	bou DR 0 9 2 3 1 1 7 0 0	1 10 4 3 1 2 8 1 0	Fo PF 3 3 4 1 4 1 0 2 1	uls FD 4 2 7 1 2 3 0 0	<b>TP</b> 9 10 2 19 5 4 18 2 0	AS 2 2 0 5 1 1 2 0 0 0	TO 2 1 3 0 1 0 1 0	<b>ST</b> 0 1 0 3 1 1 2 0 0	<b>Bi</b> BS 1 6 0 0 0 0 0 0 0 0 0 0	DCks BA 0 2 0 1 0 1 0 0 0 0 0	+/- 11 14 10 15 2 11 3 -1 2	2 <sup>r</sup>	** FG% 3PT% FT% and FG% 3PT% FT% 3PT% FT%	12-29 5-12 7-9 12-26 2-9 10-13 24-55 7-21 17-22	41.4% 41.7% 77.8% 46.2% 22.2% 76.9% 43.6% 33.3% 77.3%
Aubu 2 4 5 1 12 0 22 44 21 3	m - 72 Name Jaylin Williams Johni Broome Chris Moore Wendell Green Jr. Zep Jasper K.D. Johnson Allen Flanigan Dylan Cardwell Yohan Traore Tre Donaldson n	F F G	Min 20:22 29:58 21:11 28:38 20:05 19:55 32:24 10:02 06:03	Cord: 12 FG M-A 2-4 5-12 1-2 5-8 2-5 2-10 5-9 1-1 0-1	2-3 (2-1 3P M-A 1-2 0-1 0-0 2-4 0-2 0-4 3-6 0-0 0-1	) FT M-A 4-4 0-1 0-0 7-9 1-2 0-0 5-6 0-0 0-0 0-0	Re OR 1 1 2 0 0 1 1 1 1 0 0 0 1 1 1 0 0 0 1 1 1 1 2 0 0 0 1 1 1 1 2 0 0 0 0 1 1 1 1 2 0 0 0 0 1 1 1 1 2 0 0 0 0 1 1 1 1 2 0 0 0 0 0 0 0 0 0 0 0 0 0	bou DR 0 9 2 3 1 1 7 0 0 0 0	nds TOT 1 10 4 3 1 2 8 1 0 0 0	Fo PF 3 3 4 1 4 1 0 2 1	uls FD 4 2 7 1 2 3 0 0	<b>TP</b> 9 10 2 19 5 4 18 2 0 3	AS 2 2 0 5 1 1 2 0 0 0	TO 2 1 3 0 1 0 1 0 1 0	<b>ST</b> 0 1 0 3 1 1 2 0 0	<b>Bi</b> BS 1 6 0 0 0 0 0 0 0 0 0 0	DCks BA 0 2 0 1 0 1 0 0 0 0 0	+/- 11 14 10 15 2 11 3 -1 2	2 <sup>r</sup>	** FG% 3PT% FT% and FG% 3PT% FT% 3PT% FT%	12-29 5-12 7-9 12-26 2-9 10-13 24-55 7-21 17-22	41.4% 41.7% 77.8% 46.2% 22.2% 76.9% 43.6% 33.3% 77.3%
Aubu 2 4 5 1 12 0 22 44 21 3 Tear	m - 72 Name Jaylin Williams Johni Broome Chris Moore Wendell Green Jr. Zep Jasper K.D. Johnson Allen Flanigan Dylan Cardwell Yohan Traore Tre Donaldson n	F F G	Min 20:22 29:58 21:11 28:38 20:05 19:55 32:24 10:02 06:03	FG M-A 2-4 5-12 1-2 5-8 2-5 2-10 5-9 1-1 0-1 1-3	2-3 (2-1 3P M-A 1-2 0-1 0-0 2-4 0-2 0-4 3-6 0-0 0-1 1-1	FT M-A 4-4 0-1 0-0 7-9 1-2 0-0 5-6 0-0 5-6 0-0 0-0 0-0	Re OR 1 1 2 0 1 1 1 1 0 0 0 0 0 0 0 0 0 0 0 0 0	bou DR 0 9 2 3 1 1 7 7 0 0 0 0 2	nds TOT 1 10 4 3 1 2 8 1 0 0 2	Fo PF 3 3 4 1 4 1 0 2 1 1	UIS FD 4 2 2 7 1 2 3 0 0 0 0 0	<b>TP</b> 9 10 2 19 5 4 18 2 0 3 0 72	AS 2 2 2 0 5 1 1 2 0 0 0 0 0 1 3	TO 0 2 1 3 0 0 1 0 1 0 0 8	ST 0 1 0 3 1 1 2 0 0 0 0 8	Fou Bla BS 1 6 0 0 0 0 0 0 0 0 0 0 7	Jis::N           ocks           BA           0           2           0           1           0           1           0           1           0           1           0           1           0           1           0           1	+/- 111 14 10 15 2 111 3 -1 2 -2 13	2 <sup>r</sup>	** FG% 3PT% FT% and FG% 3PT% FT% 3PT% FT%	12-29 5-12 7-9 12-26 2-9 10-13 24-55 7-21 17-22	41.4% 41.7% 77.8% 46.2% 22.2% 76.9% 43.6% 33.3% 77.3%
NO. 2 4 5 1 12 0 22 44 21 3 Tear Tota	m - 72 Name Johni Broome Chris Moore Wandell Green Jr. Zep Jasper K.D. Johnson Allen Flanigan Dylan Cardwell Yohan Traore Tre Dnaidson n Is AR	F G G	Min 20:22 29:58 21:11 28:38 20:05 19:55 32:24 10:02 06:03 11:22 AUI	Cord: 12 FG M-A 2-4 5-12 1-2 5-8 2-5 2-10 5-9 1-1 0-1 1-3 24-55 8	2-3 (2-1 3P M-A 1-2 0-1 0-0 2-4 0-2 0-4 3-6 0-0 0-1 1-1 7-21	FT M-A 4-4 0-1 0-0 7-9 1-2 0-0 5-6 0-0 5-6 0-0 0-0 0-0	Re OR 1 1 2 0 0 1 1 1 0 0 0 7	bou DR 0 9 2 3 1 1 7 0 0 0 2 25	Inds TOT 1 10 4 3 1 2 8 1 0 0 2 32	Fo PF 3 3 4 1 4 1 0 2 1 1	uls FD 4 2 7 1 2 3 0 0 0 0 21	<b>TP</b> 9 10 2 19 5 4 18 2 0 3 0 72	AS 2 2 0 5 1 1 2 0 0 0 0 1 1 3 iical	TO 2 1 3 0 1 0 1 0 1 0 8 Foul	ST 0 1 0 3 1 1 2 0 0 0 0 8 8 8	<b>Bl</b> BS 1 6 0 0 0 0 0 0 0 0 0 7 7	Is::N           Docks         BA           0         2           0         1           0         1           0         0           1         0           0         1           0         1           0         0           1         0           0         1           0         0           1         0           0         1	+/- 111 14 10 15 2 111 3 -1 2 -2 13	2 <sup>r</sup>	** FG% 3PT% FT% and FG% 3PT% FT% 3PT% FT%	12-29 5-12 7-9 12-26 2-9 10-13 24-55 7-21 17-22	41.4% 41.7% 77.8% 46.2% 22.2% 76.9% 43.6% 33.3% 77.3%
NO. 2 4 5 1 12 0 22 44 21 3 Tear Tota	m - 72 Name Johni Broome Chris Moore Wendel Green Jr. Zep Jaspër K.D. Johnson Allen Flanigan Dylan Cardwell Yohan Traore Tre Donaldson n	F G G	Min 20:22 29:58 21:11 28:38 20:05 19:55 32:24 10:02 06:03 11:22	Cord: 12 FG M-A 2-4 5-12 1-2 5-8 2-5 2-10 5-9 1-1 0-1 1-3 24-55 8	2-3 (2-1 3P M-A 1-2 0-1 0-0 2-4 0-2 0-4 3-6 0-0 0-1 1-1 7-21 Poin	FT           M-A           4-4           0-1           0-0           7-9           1-2           0-0           5-6           0-0           0-0           0-0           17-22	Re OR 1 1 2 0 0 1 1 1 0 0 0 7	bou DR 0 9 2 3 1 1 7 0 0 0 2 25	Inds TOT 1 10 4 3 1 2 8 1 0 0 2 32 RK A	Fo PF 3 3 4 1 4 1 0 2 1 1 20	uls FD 4 2 7 1 2 3 0 0 0 0 21	<b>TP</b> 9 10 2 19 5 4 18 2 0 3 0 72	AS 2 2 0 5 1 1 2 0 0 0 0 0 1 3 13 13 13	TO 2 1 3 0 1 0 1 0 1 0 8 Foul	ST 0 1 0 3 1 1 2 0 0 0 0 8 8 8 8 8 8 8 8 8 8 8 8 8 8 8	<b>Bid</b> <b>BS</b> 1 6 0 0 0 0 0 0 0 0 0 0 0 0 0	Is::N BA 0 2 0 1 0 1 0 1 0 1 0 1 0 1 0 1 0 1 0 1 0 1 0 1 0 1 0 1 0 1 0 1 1 0 1 1 0 1 1 0 1 1 1 1 1 1 1 1 1 1 1 1 1	+/- 111 14 10 15 2 111 3 -1 2 -2 13	2 <sup>r</sup>	** FG% 3PT% FT% and FG% 3PT% FT% 3PT% FT%	12-29 5-12 7-9 12-26 2-9 10-13 24-55 7-21 17-22	41.4% 41.7% 77.8% 46.2% 22.2% 76.9% 43.6% 33.3% 77.3%
Aubu 2 4 5 1 12 0 22 44 21 3 Tear Tota Bigg	m - 72 Name Johni Broome Chris Moore Wandell Green Jr. Zep Jasper K.D. Johnson Allen Flanigan Dylan Cardwell Yohan Traore Tre Dnaidson n Is AR	F G G K 0:00) 1	Min 20:22 29:58 21:11 28:38 20:05 19:55 32:24 10:02 06:03 11:22	Cord: 12 FG MA 2-4 5-12 1-2 5-8 2-5 2-10 5-9 1-1 1-3 24-55 24-55 3 7.7:26)	2-3 (2-1 3P M-A 1-2 0-1 0-0 2-4 0-2 0-4 3-6 0-0 0-1 1-1 7-21 Poin	) FT M-A 4-4 0-1 0-0 7-9 1-2 0-0 5-6 0-0 0-0 0-0 17-22 ts from overs	Re OR 1 1 2 0 0 1 1 1 0 0 0 7	bou DR 0 9 2 3 1 1 7 0 0 0 2 25 25	Inds TOT 1 10 4 3 1 2 8 1 0 0 2 32 RK A 3	Fo PF 3 3 4 1 4 1 1 2 1 1 1 20	UIS FD 4 2 2 7 1 2 3 0 0 0 0 21 Te	TP 9 10 2 19 5 4 18 2 0 3 0 72 echr	AS 2 2 0 5 1 1 2 0 0 0 0 0 1 3 1 3 1 1 2 0 0 0 0 1 3 1 1 2 1 1 2 0 5 1 1 1 2 0 5 1 1 1 2 0 5 1 1 1 2 0 5 1 1 1 1 2 0 5 1 1 1 1 2 1 1 1 1 1 1 1 1 1 1 1 1 1 1	TO 2 1 3 0 0 1 0 1 0 1 0 8 Foul St 2	ST 0 1 0 3 1 1 2 0 0 0 0 8 8 8 8 8 8 8 8 8 8 8 8 8 8 8	Fou Bla BS 1 6 0 0 0 0 0 0 0 0 0 0 0 0 0	Js:::N           Docks           BA           0           2           0           1           0           1           0           1           0           1           0           1           0           1           0           1           0           0           1           0 <td< td=""><td>+/- 111 14 10 15 2 111 3 -1 2 -2 13</td><td>2<sup>r</sup></td><td>** FG% 3PT% FT% and FG% 3PT% FT% 3PT% FT%</td><td>12-29 5-12 7-9 12-26 2-9 10-13 24-55 7-21 17-22</td><td>41.4% 41.7% 77.8% 46.2% 22.2% 76.9% 43.6% 33.3% 77.3%</td></td<>	+/- 111 14 10 15 2 111 3 -1 2 -2 13	2 <sup>r</sup>	** FG% 3PT% FT% and FG% 3PT% FT% 3PT% FT%	12-29 5-12 7-9 12-26 2-9 10-13 24-55 7-21 17-22	41.4% 41.7% 77.8% 46.2% 22.2% 76.9% 43.6% 33.3% 77.3%
Aubu 2 4 5 1 12 0 22 44 21 3 Tear Tota Bigg Bess	m - 72 Name John Broome Chris Moore Wendel Green Jr. Zop Jasper K.D. Johnson Allen Flangan Dylan Cardwell Yohan Trave Tre Donaldson n Is Setted 0 (1 <sup>eff</sup> 2	F G G K 0:00) 1	Min 20:22 29:58 21:11 28:38 20:05 19:55 32:24 10:02 06:03 11:22 06:03 11:22 5 (2 <sup>nd</sup> 1 6(1 <sup>st</sup> 10	Cord: 12 FG MA 2-4 5-12 1-2 5-8 2-5 2-10 5-9 1-1 1-3 24-55 24-55 3 7.7:26)	2-3 (2-11 3P M-A 1-2 0-1 0-0 2-4 0-2 0-4 3-6 0-0 0-1 1-1 7-21 Poin Turn Pain	) FT M-A 4-4 0-1 0-0 7-9 1-2 0-0 5-6 0-0 0-0 0-0 17-22 ts from overs	Re OR 1 1 2 0 0 1 1 1 0 0 0 7 1 1 1 0 0 0 7	bou DR 0 9 2 3 1 1 7 0 0 0 2 25 AF 6 3	Inds TOT 1 10 4 3 1 2 8 1 0 0 2 32 RK A 5 2	Fo PF 3 3 4 1 4 1 4 1 0 2 1 1 1 20	UIS FD 4 2 2 7 1 2 3 0 0 0 0 21 Te	<b>TP</b> 9 10 2 19 5 4 18 2 0 3 0 72	AS 2 2 0 5 1 1 2 0 0 0 0 0 1 3 1 3 1 1 2 0 0 0 0 1 3 1 1 2 1 1 2 0 5 1 1 1 2 0 5 1 1 1 2 0 5 1 1 1 2 0 5 1 1 1 1 2 0 5 1 1 1 1 2 1 1 1 1 1 1 1 1 1 1 1 1 1 1	TO 2 1 3 0 0 1 0 1 0 1 0 8 Foul St 2	ST 0 1 0 3 1 1 2 0 0 0 0 8 8 8 8 8 8 8 8 8 8 8 8 8 8 8	<b>Bid</b> <b>BS</b> 1 6 0 0 0 0 0 0 0 0 0 0 0 0 0	Js:::N           Docks           BA           0           2           0           1           0           1           0           1           0           1           0           1           0           1           0           1           0           0           1           0 <td< td=""><td>+/- 111 14 10 15 2 111 3 -1 2 -2 13</td><td>2<sup>r</sup></td><td>** FG% 3PT% FT% and FG% 3PT% FT% 3PT% FT%</td><td>12-29 5-12 7-9 12-26 2-9 10-13 24-55 7-21 17-22</td><td>41.4% 41.7% 77.8% 46.2% 22.2% 76.9% 43.6% 33.3% 77.3%</td></td<>	+/- 111 14 10 15 2 111 3 -1 2 -2 13	2 <sup>r</sup>	** FG% 3PT% FT% and FG% 3PT% FT% 3PT% FT%	12-29 5-12 7-9 12-26 2-9 10-13 24-55 7-21 17-22	41.4% 41.7% 77.8% 46.2% 22.2% 76.9% 43.6% 33.3% 77.3%
NO.           2           4           5           1           22           44           21           3           Tear           Bigg           Best	m - 72 Name John Broome Chris Moore Wendel Green Jr. Zep Jaspir KD, Johnson Allen Flanigan Dylan Cardwell Yohan Tracre Tre Donaldson n Is Execting Run () (1 <sup>th</sup> /2 Scoring Run () (1 <sup>th</sup> /2 Scoring Run () (1 <sup>th</sup> /2 Storing Ru	F G G S (0:00) 1 3:56)	Min 20:22 29:58 21:11 28:38 20:05 32:24 10:02 06:03 11:22 AUI 5 (2 <sup>nd</sup> 1 6(1 <sup>st</sup> 10)	Cord: 12 FG MA 2-4 5-12 1-2 5-8 2-5 2-10 5-9 1-1 1-3 24-55 24-55 3 7.7:26)	2-3 (2-1 3P M-A 1-2 0-1 0-0 2-4 0-2 0-4 3-6 0-0 0-1 1-1 7-21 Poin Turn Pain Secc	) FT M-A 4-4 0-1 0-0 7-9 1-2 0-0 5-6 0-0 0-0 0-0 17-22 ts from overs t	Re OR 1 1 2 0 0 1 1 1 0 0 0 7 1 1 0 0 0 7 1 1 1 0 0 0 0 1 1 1 1 1 1 1 0 0 0 1 1 1 1 1 1 1 1 1 1 1 1 1	bou DR 0 9 2 3 1 1 7 0 0 0 2 25 AF 6 3	Inds           TOT           1           10           4           3           1           2           8           1           0           2           32           32           32           32           32	Fo PF 3 3 4 1 4 1 2 1 1 2 2 1 1 2 0 2 2 5 32	uls FD 4 2 2 7 1 2 3 0 0 0 0 21	TP 9 10 2 19 5 4 18 2 0 3 0 72 echr	AS 2 2 0 5 1 1 2 0 0 0 0 0 1 3 1 3 1 1 2 0 0 0 0 1 3 1 1 2 1 1 2 0 5 1 1 1 2 0 5 1 1 1 2 0 5 1 1 1 2 0 5 1 1 1 1 2 0 5 1 1 1 1 2 1 1 1 1 1 1 1 1 1 1 1 1 1 1	TO 0 2 1 3 0 0 1 0 1 0 8 Foul St 2 5	ST 0 1 0 3 1 1 2 0 0 0 0 8 8 8 8 8 8 8 8 8 8 8 8 8 8 8	Fou Bla BS 1 6 0 0 0 0 0 0 0 0 0 0 0 0 0	Js::N           Docks           BA           0           2           0           1           0           1           0           1           0           1           0           1           0           1           0           1           0           1           0           0           1           0           0           1           0           1           0           0           0           0           0           0           1           0           0           0           0           0           1           1           1           1           1           1           1           1           1           1           1           1    <	+/- 111 14 10 15 2 111 3 -1 2 -2 13	2 <sup>r</sup>	** FG% 3PT% FT% and FG% 3PT% FT% 3PT% FT%	12-29 5-12 7-9 12-26 2-9 10-13 24-55 7-21 17-22	41.4% 41.7% 77.8% 46.2% 22.2% 76.9% 43.6% 33.3% 77.3%

## GAME 16 | NO. 21 AUBURN 82, OLE MISS 73

N	CAA				01/10/2	O 3 The San	A dy an	ubu Id Joh	ketbal Jrn a In Blaci 23 Mer	t Ol k Pav	e N	liss at Ole		Dxforc	l, Mis:	£.	Of	icials:	Joe L	indsay, Pa	Game Du Attend	me: 8:00 F iration: 2: lance: 5,9 Byron Jarr
۱ubu	Jm - 82		Re	cord: 13	-3 (3-1	)																
				FG	3P	FT			Inds	Fo		TP	AS	то	ST		cks	+/-			ng By Pe	
	. Name		Min	M-A	M-A	M-A			TOT		FD		-	-	-	BS	BA		151	FG%	13-33	39.49
2	Jaylin William		30:42	5-8	0-2	2-3	1	2	3	3	3	12	5	3	2	0	0	0		3PT%	1-8	12.5%
4	Johni Broome		30:08	8-13	0-0	3-4	3	8	11	4	3	19	3	1	1	1	2	3		FT%	7-8	87.59
5	Chris Moore	F	02:24	0-1	0-0	0-0	0	0	0	1	0	0	0	0	1	0	1	-4	2 <sup>n</sup>	d FG%	17-28	60.79
1	Wendell Gree		32:32	5-15	2-5	11-11	2	3	5	0	8	23	7	2	3	0	2	4		3PT%	3-6	50.09
12		G	19:40	1-2	1-2	0-0	0	1	1	3	0	3	1	1	0	0	0	8		FT%	11-14	78.69
22		I	34:06	6-12	1-3	2-2	0	5	5	1	1	15	2	0	0	0	2	11	GN	/ FG%	30-61	49.2%
0	K.D. Johnson		20:20	2-5	0-1	0-2	0	1	1	2	1	4	1	0	1	0	0	1		3PT%	4-14	28.6%
3	Tre Donaldsor		07:28	0-0	0-0	0-0	0	0	0	1	1	0	0	0	0	0	0	5		FT%	18-22	81.89
44	Dylan Cardwe	əll	09:52	2-3	0-0	0-0	1	3	4	0	0	4	0	1	0	0	1	6		Dead	Ball Rebo	ounds: 1,
21	Yohan Traore		09:18	1-2	0-1	0-0	0	0	0	1	0	2	0	1	0	0	0	9				
24	Lior Berman		03:30	0-0	0-0	0-0	0	0	0	1	0	0	0	0	0	0	0	2				
Tea	m						5	3	8			0		1								
Tota	als			30-61	4-14	18-22	12	26	38	17	17	82	19	10	8	1	8	9				
													Те	chn	ical	Foul	s::N	ONE				
)le I	Miss - 73		Re	cord: 8- FG	8 (0-4) 3P	FT	Re	bou	inds	Fo	uls	70		-			s::N	_	Г	Shooti	ng By Pe	eriod
	Miss - 73 . Name		Re Min			FT M-A	Re		Inds TOT	Fo	uls FD	ТР	Te AS	-	st		-	-/+	1 <sup>51</sup>	Shooti	ng By Pe 12-31	
		F	Min 20:10	FG M-A 3-5	3P M-A 0-0	M-A 0-0	OR 1	DR 2		PF 0		6	<b>AS</b> 2	-		Blo	BA 0	*/- 3	1 <sup>51</sup>			38.79
ΝΟ	. Name		Min	FG M-A	3P M-A	M-A	OR	DR	тот	PF	FD		AS	то	ST	Blo	icks BA	+/-	1 <sup>51</sup>	FG%	12-31	38.79 30.89
NO 3 4 10	. Name Myles Burns Jaemyn Brake Theo Akwuba	efield F	Min 20:10 32:08 25:47	FG M-A 3-5 4-9 1-3	3P M-A 0-0 2-5 0-0	M-A 0-0 2-2 0-2	0R 1 0	DR 2 4 3	тот 3 4 4	PF 0 2 4	FD 3	6 12 2	<b>AS</b> 2 3 0	<b>TO</b> 2 1	<b>ST</b> 2 1 0	Blc BS 1 1 5	BA 0 0 0	+/- 3 -6 -9	Ĺ	FG% 3PT%	12-31 4-13	38.79 30.89 1009
NO 3 4	Name Myles Burns Jaemyn Brake Theo Akwuba TJ Caldwell	efield F F G	Min 20:10 32:08 25:47 22:40	FG M-A 3-5 4-9 1-3 1-4	3P M-A 0-0 2-5 0-0 0-2	M-A 0-0 2-2 0-2 0-0	0R 1 0	DR 2 4 3 1	тот 3 4 4 1	PF 0 2 4 3	FD 3 1 1 0	6 12 2 2	<b>AS</b> 2 3 0	<b>TO</b>	2 1 2 2	Blc BS 1 1 5 0	BA 0 0 0 0	+/- 3 -6 -9 -3	Ĺ	FG% 3PT% FT%	12-31 4-13 7-7	38.79 30.89 1009 50.09
NO 3 4 10 2 11	. Name Myles Burns Jaemyn Brake Theo Akwuba TJ Caldwell Matthew Murr	efield F F G	Min 20:10 32:08 25:47 22:40 38:52	FG M-A 3-5 4-9 1-3 1-4 7-16	3P M-A 0-0 2-5 0-0 0-2 2-8	M-A 0-0 2-2 0-2 0-0 8-8	OR 1 0 1 0	DR 2 4 3 1 5	тот 3 4 4 1 6	PF 0 2 4 3 0	FD 3 1 1 0 8	6 12 2 2 24	<b>AS</b> 2 3 0 1 4	<b>TO</b> 2 1 1 1 1	2 1 0 2 0	Blc BS 1 1 5 0 0	0 0 0 0 0 0	+/- 3 -6 -9 -3 -9	Ĺ	FG% 3PT% FT% FG%	12-31 4-13 7-7 12-24	38.79 30.89 1009 50.09 41.79
NO 3 4 10 2 11 12	. Name Myles Burns Jaemyn Brake Theo Akwuba TJ Caldwell Matthew Murr Malique Ewin	efield F F G rell G	Min 20:10 32:08 25:47 22:40 38:52 10:13	FG M-A 3-5 4-9 1-3 1-4 7-16 0-1	3P M-A 0-0 2-5 0-0 0-2 2-8 0-0	M-A 0-0 2-2 0-2 0-0 8-8 2-2	OR 1 0 1 0 1 1	DR 2 4 3 1 5 2	TOT 3 4 4 1 6 3	PF 0 2 4 3 0 0	FD 3 1 1 0 8 1	6 12 2 2 24 2	AS 2 3 0 1 4 0	<b>TO</b> 2 1 1 1 1 1 0	2 1 0 2 0	Blc BS 1 1 5 0 0 0	BA 0 0 0 0 0 0 0	+/- 3 -6 -9 -3 -9 0	2 <sup>n</sup>	FG% 3PT% FT% d FG% 3PT% FT% M FG%	12-31 4-13 7-7 12-24 5-12	38.79 30.89 1009 50.09 41.79 81.89
NO 3 4 10 2 11	Name Myles Burns Jaemyn Brake Theo Akwuba TJ Caldwell Matthew Murr Malique Ewin Amaree Abrar	efield F F G rell G	Min 20:10 32:08 25:47 22:40 38:52 10:13 12:04	FG M-A 3-5 4-9 1-3 1-4 7-16 0-1 2-5	3P M-A 0-0 2-5 0-0 0-2 2-8	M-A 0-0 2-2 0-2 0-0 8-8	OR 1 0 1 0	DR 2 4 3 1 5 2 3	тот 3 4 4 1 6	PF 0 2 4 3 0 0 4	FD 3 1 1 0 8	6 12 2 24 2 5	AS 2 3 0 1 4 0 1	TO 2 1 1 1 1 2 2	2 1 0 2 0	Blc BS 1 1 5 0 0 0 1	0 0 0 0 0 0 0 0 0 0	+/- 3 -6 -9 -3 -9 -3 -9 0 -8	2 <sup>n</sup>	FG% 3PT% FT% FG% 3PT% FT%	12-31 4-13 7-7 12-24 5-12 9-11	38.7% 30.8% 100% 50.0% 41.7% 81.8% 43.6%
NO 3 4 10 2 11 12	. Name Myles Burns Jaemyn Brake Theo Akwuba TJ Caldwell Matthew Murr Malique Ewin Amaree Abrar Robert Allen	efield F F G rell G	Min 20:10 32:08 25:47 22:40 38:52 10:13 12:04 08:30	FG M-A 3-5 4-9 1-3 1-4 7-16 0-1 2-5 1-2	3P M-A 0-0 2-5 0-0 0-2 2-8 0-0 1-3 0-0	M-A 0-0 2-2 0-2 0-0 8-8 2-2 0-0 0-0 0-0	OR 1 0 1 0 1 1 0 1 1 0 1 1 0 1 1 0 1 1 0 1 1 0 1 0 1 0 1 0 1 0 1 1 0 1 1 1 1 1 1 1 1 1 1 1 1 1	DR 2 4 3 1 5 2 3 0	TOT 3 4 4 1 6 3 3 3 1	PF 0 2 4 3 0 0 4 1	FD 3 1 1 0 8 1	6 12 2 24 2 5 2	AS 2 3 0 1 4 0 1 2	TO 2 1 1 1 1 2 0 2 0	ST 2 1 0 2 0 0 1 0	Blc BS 1 1 5 0 0 0 1 0	0 0 0 0 0 0 0 0 0 0 1	+/- 3 -6 -9 -3 -9 -3 -9 0 -8 -2	2 <sup>n</sup>	FG% 3PT% FT% d FG% 3PT% FT% M FG%	12-31 4-13 7-7 12-24 5-12 9-11 24-55	38.7% 30.8% 100% 50.0% 41.7% 81.8% 43.6% 36.0%
NO 3 4 10 2 11 12 1 21 24	Name Myles Burns Jaemyn Brakk Theo Akwuba TJ Caldwell Matthew Murr Malique Ewin Amaree Abrar Robert Allen Daeshun Ruff	efield F F G vell G n	Min 20:10 32:08 25:47 22:40 38:52 10:13 12:04 08:30 10:39	FG M-A 3-5 4-9 1-3 1-4 7-16 0-1 2-5 1-2 1-2 1-4	3P M-A 0-0 2-5 0-0 0-2 2-8 0-0 1-3 0-0 1-3	M-A 0-0 2-2 0-2 0-0 8-8 2-2 0-0 0-0 0-0 2-2	OR 1 0 0 0 0 0 1 0 1 0 1 0 0 0 1 0 1 0 1 0 0 0 0 0 1 0 1 0 0 0 0 0 0 0 0 0 0 0 0 0	DR 2 4 3 1 5 2 3 0 0	TOT 3 4 4 1 6 3 3 1 0	PF 0 2 4 3 0 0 4 1 2	FD 3 1 1 0 8 1 0 0 1 0	6 12 2 24 2 5 2 5	AS 2 3 0 1 4 0 1 2 0	TO 2 1 1 1 1 2 0 2 0 2	ST 2 1 0 2 0 0 1 0 0	Blc BS 1 1 5 0 0 0 0 1 0 0 0	0 0 0 0 0 0 0 0 0 0 0 0 0 0 0 0 0 0 0	+/- 3 -6 -9 -3 -9 -3 -9 -9 -3 -9 0 -8 -2 -9	2 <sup>n</sup>	FG% 3PT% FT% d FG% 3PT% FT% 3PT% FT%	12-31 4-13 7-7 12-24 5-12 9-11 24-55 9-25	38.7% 30.8% 100% 50.0% 41.7% 81.8% 43.6% 36.0% 88.9%
NO 3 4 10 2 11 12 1 21 21 24 00	Name Myles Burns Jaemyn Brak Theo Akwuba TJ Caldwell Matthew Murr Malique Ewin Amaree Abrar Robert Allen Daeshun Ruff Jayveous Mcl	efield F F G vell G n	Min 20:10 32:08 25:47 22:40 38:52 10:13 12:04 08:30 10:39 04:00	FG M-A 3-5 4-9 1-3 1-4 7-16 0-1 2-5 1-2 1-4 0-1	3P M-A 0-0 2-5 0-0 0-2 2-8 0-0 1-3 0-0 1-3 0-0 1-3 0-0	M-A 0-0 2-2 0-2 0-0 8-8 2-2 0-0 0-0 2-2 0-0	OR 1 0 1 1 0 1 1 1 1 1 1 1 1 1 1 1 1 1	DR 2 4 3 1 5 2 3 0 0 0 0	TOT 3 4 4 1 6 3 3 1 0 1	PF 0 2 4 3 0 0 4 1 2 1	FD 3 1 1 0 8 1 0 0 1 0 1 0	6 12 2 2 2 4 2 5 2 5 0	AS 2 3 0 1 4 0 1 2 0 0 0	TO 2 1 1 1 1 1 2 0 2 0 2 0	ST 2 1 0 2 0 0 1 0 0 1 0 0 0	Blc BS 1 1 5 0 0 0 0 1 0 0 0 0 0 0 0	BA 0 0 0 0 0 0 0 0 0 0 1 0 0	+/- 3 -6 -9 -3 -9 -3 -9 0 -8 -2 -9 0	2 <sup>n</sup>	FG% 3PT% FT% d FG% 3PT% FT% 3PT% FT%	12-31 4-13 7-7 12-24 5-12 9-11 24-55 9-25 16-18	38.79 30.89 1009 50.09 41.79 81.89 43.69 36.09 88.99
NO 3 4 10 2 11 12 1 21 21 24 00 14	Name Myles Burns Jaemyn Brakt Theo Akwuba TJ Caldwell Mathew Murr Malique Ewin Amaree Abrar Robert Allen Daeshun Ruff Jayveous McI Tye Fagan	efield F F G vell G n	Min 20:10 32:08 25:47 22:40 38:52 10:13 12:04 08:30 10:39 04:00 13:06	FG M-A 3-5 4-9 1-3 1-4 7-16 0-1 2-5 1-2 1-4 0-1 4-5	3P M-A 0-0 2-5 0-0 0-2 2-8 0-0 1-3 0-0 1-3 0-0 1-3 0-0 3-4	M-A 0-0 2-2 0-2 0-0 8-8 2-2 0-0 0-0 2-2 0-0 2-2	0R 1 0 1 0 1 1 0 1 0 1 0 1 0 1 0	DR 2 4 3 1 5 2 3 0 0 0 0 2	TOT 3 4 4 1 6 3 3 1 0 1 2	PF 0 2 4 3 0 0 4 1 2 1 0	FD 3 1 1 0 8 1 0 0 1 0 1 0 2	6 12 2 2 2 2 2 2 2 2 2 5 2 5 0 13	AS 2 3 0 1 4 0 1 2 0 0 0 1	TO 2 1 1 1 1 1 0 2 0 2 0 1 1 1 1 1 1 1 1 1 1 1 1 1	ST 2 1 0 2 0 0 1 0 0 1 0 0 0 0 0 0 0	Blc BS 1 1 5 0 0 0 0 1 0 0 0 0 0 0 0 0 0 0	BA 0 0 0 0 0 0 0 0 0 0 0 0 0	+/- 3 -6 -9 -3 -9 0 -8 -2 -9 0 -2	2 <sup>n</sup>	FG% 3PT% FT% d FG% 3PT% FT% 3PT% FT%	12-31 4-13 7-7 12-24 5-12 9-11 24-55 9-25 16-18	38.7% 30.8% 100% 50.0% 41.7% 81.8% 43.6% 36.0% 88.9%
NO 3 4 10 2 11 12 1 21 21 24 00	Name Myles Burns Jaemyn Brak Theo Akwuba TJ Caldwell Matthew Murr Malique Ewin Amaree Abrar Robert Allen Daeshun Ruff Jayveous Mcl	efield F F G vell G n	Min 20:10 32:08 25:47 22:40 38:52 10:13 12:04 08:30 10:39 04:00	FG M-A 3-5 4-9 1-3 1-4 7-16 0-1 2-5 1-2 1-4 0-1	3P M-A 0-0 2-5 0-0 0-2 2-8 0-0 1-3 0-0 1-3 0-0 1-3 0-0	M-A 0-0 2-2 0-2 0-0 8-8 2-2 0-0 0-0 2-2 0-0	OR 1 0 1 1 0 1 1 1 1 1 1 1 1 1 1 1 1 1	DR 2 4 3 1 5 2 3 0 0 0 0 0 0 2 0 0	TOT 3 4 4 1 6 3 3 1 0 1 2 0	PF 0 2 4 3 0 0 4 1 2 1	FD 3 1 1 0 8 1 0 0 1 0 1 0	6 12 2 2 2 4 2 5 2 5 0 13 0	AS 2 3 0 1 4 0 1 2 0 0 0	TO 2 1 1 1 1 1 0 2 0 2 0 1 0 1 0	ST 2 1 0 2 0 0 1 0 0 1 0 0 0	Blc BS 1 1 5 0 0 0 0 1 0 0 0 0 0 0 0	BA 0 0 0 0 0 0 0 0 0 0 1 0 0	+/- 3 -6 -9 -3 -9 -3 -9 0 -8 -2 -9 0	2 <sup>n</sup>	FG% 3PT% FT% d FG% 3PT% FT% 3PT% FT%	12-31 4-13 7-7 12-24 5-12 9-11 24-55 9-25 16-18	38.7% 30.8% 100% 50.0% 41.7% 81.8% 43.6% 36.0% 88.9%
NO 3 4 10 2 11 12 1 21 21 24 00 14	Name Myles Burns Jaemyn Brakt Theo Akwuba TJ Caldwell Matthew Murr Malique Ewin Amaree Abrar Robert Allen Daeshun Ruff Jayveous Mcti Jayeous Mcti Tye Fagan James White	efield F F G vell G n	Min 20:10 32:08 25:47 22:40 38:52 10:13 12:04 08:30 10:39 04:00 13:06	FG M-A 3-5 4-9 1-3 1-4 7-16 0-1 2-5 1-2 1-4 0-1 4-5	3P M-A 0-0 2-5 0-0 0-2 2-8 0-0 1-3 0-0 1-3 0-0 1-3 0-0 3-4	M-A 0-0 2-2 0-2 0-0 8-8 2-2 0-0 0-0 2-2 0-0 2-2	0R 1 0 1 0 1 1 0 1 0 1 0 1 0 1 0	DR 2 4 3 1 5 2 3 0 0 0 0 2	TOT 3 4 4 1 6 3 3 1 0 1 2	PF 0 2 4 3 0 0 4 1 2 1 0	FD 3 1 1 0 8 1 0 0 1 0 1 0 2	6 12 2 2 2 2 2 2 2 2 2 5 2 5 0 13	AS 2 3 0 1 4 0 1 2 0 0 0 1	TO 2 1 1 1 1 1 0 2 0 2 0 1 1 1 1 1 1 1 1 1 1 1 1 1	ST 2 1 0 2 0 0 1 0 0 1 0 0 0 0 0 0 0	Blc BS 1 1 5 0 0 0 0 1 0 0 0 0 0 0 0 0 0 0	BA 0 0 0 0 0 0 0 0 0 0 0 0 0	+/- 3 -6 -9 -3 -9 0 -8 -2 -9 0 -2	2 <sup>n</sup>	FG% 3PT% FT% d FG% 3PT% FT% 3PT% FT%	12-31 4-13 7-7 12-24 5-12 9-11 24-55 9-25 16-18	38.79 30.89 1009 50.09 41.79 81.89 43.69 36.09 88.99
NO 3 4 10 2 11 12 1 21 21 21 24 00 14 5 Tea	Name Myles Burns Jaemyn Brakk Theo Akwuba TJ Caldwell Matthew Murr Malique Ewin Amaree Abrar Robert Allen Daeshun Ruff Jayveous McI Tye Fagan James White m	efield F F G vell G n	Min 20:10 32:08 25:47 22:40 38:52 10:13 12:04 08:30 10:39 04:00 13:06	FG M-A 3-5 4-9 1-3 1-4 7-16 0-1 2-5 1-2 1-4 0-1 4-5	3P M-A 0-0 2-5 0-0 0-2 2-8 0-0 1-3 0-0 1-3 0-0 1-3 0-0 3-4	M-A 0-0 2-2 0-2 0-0 8-8 2-2 0-0 0-0 2-2 0-0 2-2	OR 1 0 1 0 1 0 1 0 1 0 1 0 1 0 1 0 0 1 0 0 0 0 0 0 0 0 0 0 0 0 0	DR 2 4 3 1 5 2 3 0 0 0 0 0 0 2 0 0	TOT 3 4 4 1 6 3 3 1 0 1 2 0	PF 0 2 4 3 0 0 4 1 2 1 0	FD 3 1 1 0 8 1 0 0 1 0 2 0	6 12 2 2 2 4 2 5 2 5 0 13 0	AS 2 3 0 1 4 0 1 2 0 0 0 1	TO 2 1 1 1 1 1 0 2 0 2 0 1 0 1 0	ST 2 1 0 2 0 0 1 0 0 1 0 0 0 0 0 0 0	Blc BS 1 1 5 0 0 0 0 1 0 0 0 0 0 0 0 0 0 0	BA 0 0 0 0 0 0 0 0 0 0 0 0 0	+/- 3 -6 -9 -3 -9 0 -8 -2 -9 0 -2	2 <sup>n</sup>	FG% 3PT% FT% d FG% 3PT% FT% 3PT% FT%	12-31 4-13 7-7 12-24 5-12 9-11 24-55 9-25 16-18	38.7% 30.8% 100% 50.0% 41.7% 81.8% 43.6% 36.0% 88.9%
NO 3 4 10 2 11 12 1 21 21 21 24 00 14 5 Tea	Name Myles Burns Jaemyn Brakk Theo Akwuba TJ Caldwell Matthew Murr Malique Ewin Amaree Abrar Robert Allen Daeshun Ruff Jayveous McI Tye Fagan James White m	efield F G G n n Kinnis	Min 20:10 32:08 25:47 22:40 38:52 10:13 12:04 08:30 10:39 04:00 13:06 01:51	FG M-A 3-5 4-9 1-3 1-4 7-16 0-1 2-5 1-2 1-4 0-1 4-5 0-0 24-55	3P M-A 0-0 2-5 0-0 0-2 2-8 0-0 1-3 0-0 1-3 0-0 1-3 0-0 3-4 0-0 3-4	M-A 0-0 2-2 0-2 0-0 8-8 2-2 0-0 0-0 2-2 0-0 2-2 0-0 2-2 0-0	08 1 0 1 0 1 1 0 1 0 1 0 1 0 0 0 0 0	DR 2 4 3 1 5 2 3 0 0 0 0 0 2 0 0 0	TOT 3 4 4 1 6 3 3 1 0 1 2 0 0	PF 0 2 4 3 0 0 4 1 2 1 0 0 0	FD 3 1 1 0 8 1 0 0 1 0 2 0	6 12 2 2 2 4 2 5 2 5 0 13 0 0	AS 2 3 0 1 4 0 1 2 0 0 1 2 0 1 0 1 1 4	TO 2 1 1 1 1 2 0 2 0 2 0 1 0 0 1 0 0 1 1	ST 2 1 0 2 0 0 1 0 0 0 0 0 0 0 0 0 0 0 0 0	Blc BS 1 1 5 0 0 0 0 0 0 0 0 0 0 0 0 8	BA 0 0 0 0 0 0 0 0 0 0 0 0 0 0 0 0 0 0 0	+/- 3 -6 -9 -9 -9 -9 -9 -9 -2 -9 -9 -9 -2 0 -9 -9 -9 -9 -9 -9 -9 -9 -9 -9	2 <sup>n</sup>	FG% 3PT% FT% d FG% 3PT% FT% 3PT% FT%	12-31 4-13 7-7 12-24 5-12 9-11 24-55 9-25 16-18	38.7% 30.8% 100% 50.0% 41.7% 81.8% 43.6% 36.0% 88.9%
NO 3 4 10 2 11 12 1 21 24 00 14 5 Tea Tota	Name Myles Burns Jaemyn Brakk Theo Akwuba TJ Caldweil Matthew Murr Malique Ewin Amaree Abrar Robert Allen Daeshun Ruff Jayveous McI Tye Fagan James White m als	efield F F G C ell G m Kinnis Kinnis	Min 20:10 32:08 25:47 22:40 38:52 10:13 12:04 08:30 10:39 04:00 13:06 01:51	FG M-A 3-5 4-9 1-3 1-4 7-16 0-1 2-5 1-2 1-4 0-1 4-5 0-0 24-55	3P M-A 0-0 2-5 0-0 0-2 2-8 0-0 1-3 0-0 1-3 0-0 1-3 0-0 3-4 0-0 9-25	M-A 0-0 2-2 0-2 0-0 8-8 2-2 0-0 0-0 2-2 0-0 2-2 0-0 2-2 0-0	08 1 0 1 0 1 0 1 0 1 0 1 0 0 0 6	DR 2 4 3 1 5 2 3 0 0 0 0 0 2 0 0 0	TOT 3 4 4 1 6 3 1 0 1 2 0 0 28	PF 0 2 4 3 0 0 4 1 2 1 0 0 0	FD 3 1 1 0 8 1 0 1 0 1 0 2 0 17 17	6 12 2 2 2 2 2 2 2 2 2 2 2 5 2 5 0 13 0 0 73	AS 2 3 0 1 4 0 1 2 0 0 1 0 1 1 0 1 1 1 2 0 1 1 4 0 1 1 4 0 1 1 4 0 1 1 4 0 1 1 4 0 1 1 4 0 1 1 4 0 1 1 4 0 1 1 4 0 1 1 4 0 1 1 4 0 0 1 1 4 0 1 1 1 4 0 0 1 1 1 4 0 0 1 1 1 1 1 1 1 1 1 1 1 1 1	TO 2 1 1 1 1 0 2 0 1 0 0 1 0 0 11 chn	ST 2 1 0 2 0 0 1 0 0 0 0 0 0 0 0 0 0 0 0 0	Blc BS 1 1 5 0 0 0 0 1 0 0 0 0 0 0 0 0 0 8 Foul	BA 0 0 0 0 0 0 0 0 0 0 0 0 0 0 0 0 0 0 0	+/- 3 -6 -9 -9 -9 -9 -9 -9 -2 -9 -9 -9 -2 0 -9 -9 -9 -9 -9 -9 -9 -9 -9 -9	2 <sup>n</sup>	FG% 3PT% FT% d FG% 3PT% FT% 3PT% FT%	12-31 4-13 7-7 12-24 5-12 9-11 24-55 9-25 16-18	38.7% 30.8% 100% 50.0% 41.7% 81.8% 43.6% 36.0% 88.9%
NO 3 4 10 2 11 12 1 21 24 00 14 5 Tea Bigg	Name Myles Burns Jaemyn Braki Theo Akwuba Ti Catkivell Matthew Murr Jal Catkivell Matthew Murr Malique Ewin Amaree Abra Amaree Abra Daashun Ruft Jayveous McI Tye Fagan James White m as set lead	efield F G ell G n Kinnis Auburn 14 (2 <sup>nd</sup> 9:29)	Min 20:10 32:08 25:47 22:40 38:52 10:13 12:04 08:30 10:39 04:00 13:06 01:51 OM 7 (1 <sup>st</sup> 13	FG M-A 3-5 4-9 1-3 1-4 7-16 0-1 2-5 1-2 1-4 0-1 4-5 0-0 24-55 3:27)	3P M-A 0-0 2-5 0-0 0-2 2-8 0-0 1-3 0-0 1-3 0-0 1-3 0-0 3-4 0-0 9-25	MA 0-0 2-2 0-2 0-0 8-8 2-2 0-0 0-0 2-2 0-0 2-2 0-0 16-18 s from	08 1 0 1 0 1 0 1 0 1 0 1 0 0 0 6	DR 2 4 3 1 5 2 3 0 0 0 0 2 0 0 22 22	TOT 3 4 4 1 6 3 3 1 0 1 2 0 0 28 Durn	PF 0 2 4 3 0 0 4 1 2 1 0 0 17	FD 3 1 1 0 8 1 0 1 0 1 0 2 0 17 17	6 12 2 2 2 2 2 2 2 2 2 2 2 5 2 5 0 13 0 0 73	AS 2 3 0 1 4 0 1 2 0 0 1 2 0 1 0 1 1 4	TO 2 1 1 1 1 1 2 0 2 0 1 0 0 1 0 0 1 1 1 1 1 1 1 1 1 1 1 1 1	ST 2 1 0 2 0 0 1 0 0 0 0 0 0 0 0 0 0 0 0 0	Blc BS 1 1 5 0 0 0 1 0 0 0 0 0 0 0 0 0 0 0 8 Foul	BA 0 0 0 0 0 0 0 0 0 0 0 0 0 0 0 0 0 0 0	+/- 3 -6 -9 -9 -9 -9 -9 -9 -2 -9 -9 -9 -2 0 -9 -9 -9 -9 -9 -9 -9 -9 -9 -9	2 <sup>n</sup>	FG% 3PT% FT% d FG% 3PT% FT% 3PT% FT%	12-31 4-13 7-7 12-24 5-12 9-11 24-55 9-25 16-18	38.7% 30.8% 100% 50.0% 41.7% 81.8% 43.6% 36.0% 88.9%
NO 3 4 10 2 11 12 1 21 24 00 14 5 Tea Bigg	Name Myles Burns Jaemyn Brakk Theo Akwuba TJ Caldweil Matthew Murr Malique Ewin Amaree Abrar Robert Allen Daeshun Ruff Jayveous McI Tye Fagan James White m als	efield F F G ell G n Kinnis Auburn 14 (2 <sup>nd</sup> 9:29)	Min 20:10 32:08 25:47 22:40 38:52 10:13 12:04 08:30 10:39 04:00 13:06 01:51	FG M-A 3-5 4-9 1-3 1-4 7-16 0-1 2-5 1-2 1-4 0-1 4-5 0-0 24-55 3:27)	3P M-A 0-0 2-5 0-0 0-2 2-8 0-0 1-3 0-0 1-3 0-0 3-4 0-0 9-25 Point:	MA 0-0 2-2 0-2 0-0 8-8 2-2 0-0 0-0 2-2 0-0 2-2 0-0 16-18 s from	08 1 0 1 0 1 0 1 0 1 0 1 0 0 0 6	DR 2 4 3 1 5 2 3 0 0 0 0 2 2 0 0 0 22 0 0 22 0 0 22 4 4 3 1 5 2 3 0 0 0 0 2 2 4 3 0 0 0 0 2 4 4 3 1 2 4 3 1 1 5 2 4 3 1 1 5 1 2 1 1 1 1 1 1 1 1 1 1 1 1 1 1 1	TOT 3 4 4 1 6 3 3 1 0 1 2 0 0 0 28 Durn 3	PF 0 2 4 3 0 0 4 1 2 1 0 0 17 0 0	FD 3 1 1 0 8 1 0 1 0 1 0 2 0 17 17	6 12 2 2 2 4 2 2 2 4 2 5 2 5 0 13 0 0 73 Perio	AS 2 3 0 1 4 0 1 2 0 1 0 1 0 1 1 0 1 1 0 1 1 2 0 1 1 5 1 1 4 0 1 1 2 0 1 1 5 1 1 5 1 1 5 1 1 5 1 1 1 1 1 1 1 1 1 1 1 1 1	TO 2 1 1 1 1 1 2 0 2 0 1 0 1 1 0 1 1 0 2 0 1 1 1 0 2 0 1 1 1 1 1 0 2 0 1 1 1 1 1 0 2 0 1 1 1 1 1 1 0 2 0 1 1 1 1 0 2 0 1 1 1 1 1 0 2 0 1 1 1 1 1 1 0 2 0 1 1 1 1 1 1 1 1 1 1 1 1 1	ST 2 1 0 2 0 0 1 0 0 0 0 0 0 0 0 0 0 0 0 0	Blo BS 1 1 5 0 0 0 0 0 0 0 0 0 0 0 0 0 8 Foul Scool d 1	BA         BA           0         0           0         0           0         0           0         0           0         0           0         0           0         0           0         0           0         0           0         0           0         0           0         0           0         0           0         0           0         0           0         0           0         0           0         0           0         0	+/- 3 -6 -9 -9 -9 -9 -9 -9 -2 -9 -9 -9 -2 0 -9 -9 -9 -9 -9 -9 -9 -9 -9 -9	2 <sup>n</sup>	FG% 3PT% FT% d FG% 3PT% FT% 3PT% FT%	12-31 4-13 7-7 12-24 5-12 9-11 24-55 9-25 16-18	38.7% 30.8% 100% 50.0% 41.7% 81.8% 43.6% 36.0% 88.9%
NO 3 4 10 2 11 12 1 21 24 00 14 5 Tea Tota Bigg	Name Nyles Burns Jaemyn Brak TJ Caldwell Matthew Murr Malique Ewin Amaree Abrar Robert Allen Caeshun Ruff Jayveous Mci Tye Fagan Janes White m Jas gest lead t Scoring Run	efield F G ell G n Kinnis Auburn 14 (2 <sup>nd</sup> 9:29)	Min 20:10 32:08 25:47 22:40 38:52 10:13 12:04 08:30 10:39 04:00 13:06 01:51 OM 7 (1 <sup>st</sup> 13	FG M-A 3-5 4-9 1-3 1-4 7-16 0-1 2-5 1-2 1-4 0-1 4-5 0-0 24-55 227) 229	3P M-A 0-0 2-5 0-0 0-2 2-8 0-0 1-3 0-0 1-3 0-0 1-3 0-0 1-3 0-0 9-25 9-25 Points Turno Paint	MA 0-0 2-2 0-2 0-0 8-8 2-2 0-0 0-0 2-2 0-0 2-2 0-0 16-18 s from	OR 1 0 1 0 1 0 1 0 1 0 1 0 0 0 6 0 0 0	DR 2 4 3 1 5 2 3 0 0 0 0 2 0 0 22 Aub 1	TOT 3 4 4 1 6 3 1 0 1 2 0 0 28 0 0 28 0 0 28 0 0 0 28 0 0 0 0 0 0 0 0 0 0 0 0 0	PF 0 2 4 3 0 4 1 2 1 0 4 1 2 1 0 0 17 0 0 9	FD 3 1 1 0 8 1 0 1 0 1 0 2 0 17 17	6 12 2 2 2 4 2 2 2 4 2 5 2 5 0 13 0 0 73 Perio	AS 2 3 0 1 4 0 1 2 0 0 1 0 1 1 0 1 1 1 2 0 1 1 4 0 1 1 4 0 1 1 4 0 1 1 4 0 1 1 4 0 1 1 4 0 1 1 4 0 1 1 4 0 1 1 4 0 1 1 4 0 1 1 4 0 0 1 1 4 0 1 1 1 4 0 0 1 1 1 4 0 0 1 1 1 1 1 1 1 1 1 1 1 1 1	TO 2 1 1 1 1 1 2 0 2 0 1 0 0 1 0 0 1 1 1 1 1 1 1 1 1 1 1 1 1	ST 2 1 0 2 0 0 1 0 0 0 0 0 0 0 0 0 0 0 0 0	Blo BS 1 1 5 0 0 0 0 0 0 0 0 0 0 0 0 0 8 Foul Scool d 1	Cks BA 0 0 0 0 0 0 0 0 0 0 0 0 0 0 0 0 0 0	+/- 3 -6 -9 -9 -9 -9 -9 -9 -2 -9 -9 -9 -2 0 -9 -9 -9 -9 -9 -9 -9 -9 -9 -9	2 <sup>n</sup>	FG% 3PT% FT% d FG% 3PT% FT% 3PT% FT%	12-31 4-13 7-7 12-24 5-12 9-11 24-55 9-25 16-18	38.7% 30.8% 100% 50.0% 41.7% 81.8% 43.6% 36.0% 88.9%
NO 3 4 10 2 11 12 11 21 21 24 00 14 5 Tea Bige Bes Lea	Name Myles Burns Jaemyn Braki Theo Akwuba Ti Catkivell Matthew Murr Jal Catkivell Matthew Murr Malique Ewin Amaree Abra Amaree Abra Daashun Ruft Jayveous McI Tye Fagan James White m as set lead	efield         F           G         G           eell         G           m         Kinnis           14 (2 <sup>nd</sup> 9:29)         9(2 <sup>nd</sup> 17:16)	Min 20:10 32:08 25:47 22:40 38:52 10:13 12:04 08:30 10:39 04:00 13:06 01:51 OM 7 (1 <sup>st</sup> 13	FG M-A 3-5 4-9 1-3 1-4 1-4 1-4 2-5 1-2 1-4 4-5 0-0 24-55 1-2 24-55 1-2 1-2 1-4 4-5 0-1 1-2 1-2 1-2 1-2 1-4 1-5 1-2 1-2 1-2 1-2 1-2 1-2 1-2 1-2	3P M-A 0-0 2-5 0-0 0-2 2-8 0-0 1-3 0-0 1-3 0-0 1-3 0-0 1-3 0-0 1-3 0-0 1-3 0-0 1-3 0-0 1-3 0-0 1-3 0-0 1-3 0-0 1-3 1-3 0-0 1-3 1-3 1-3 1-3 1-3 1-3 1-3 1-3	M-A 0-0 2-2 0-2 0-2 0-0 8-8 2-2 0-0 2-2 0-0 2-2 0-0 2-2 0-0 16-18 s from	OR 1 0 1 0 1 0 1 0 1 0 1 0 0 0 6 0 0 0	DR 2 4 3 1 5 2 3 0 0 0 0 2 0 0 22 Aub 1 4 4 4 4 4 4 4 4 4 4 4 4 4	TOT 3 4 4 1 6 3 3 1 0 1 2 0 0 28 0 0 28 0 0 7	PF 0 2 4 3 0 4 1 2 1 0 4 1 2 1 0 0 17 0 9 26	FD 3 1 1 0 8 1 0 1 0 1 0 2 0 17 17	6 12 2 2 24 2 5 2 5 0 13 0 0 73 Perio	AS 2 3 0 1 4 0 1 2 0 1 0 1 0 1 1 0 1 1 0 1 1 2 0 1 1 5 1 1 4 0 1 1 2 0 1 1 5 1 1 5 1 1 5 1 1 5 1 1 1 1 1 1 1 1 1 1 1 1 1	TO 2 1 1 1 1 1 2 0 2 0 1 0 1 1 0 1 1 0 2 0 1 1 1 0 2 0 1 1 1 1 1 0 2 0 1 1 1 1 1 0 2 0 1 1 1 1 1 1 0 2 0 1 1 1 1 0 2 0 1 1 1 1 1 0 2 0 1 1 1 1 1 1 0 2 0 1 1 1 1 1 1 1 1 1 1 1 1 1	ST 2 1 0 2 0 0 1 0 0 0 0 0 0 0 0 0 0 0 0 0	Blc BS 1 1 5 0 0 0 0 1 0 0 0 0 0 0 0 0 0 0 0 0	BA         BA           0         0           0         0           0         0           0         0           0         0           0         0           0         0           0         0           0         0           0         0           0         0           0         0           0         0           0         0           0         0           0         0           0         0           0         0           0         0	+/- 3 -6 -9 -9 -9 -9 -9 -9 -2 -9 -9 -9 -2 0 -9 -9 -9 -9 -9 -9 -9 -9 -9 -9	2 <sup>n</sup>	FG% 3PT% FT% d FG% 3PT% FT% 3PT% FT%	12-31 4-13 7-7 12-24 5-12 9-11 24-55 9-25 16-18	38.7% 30.8% 100% 50.0% 41.7% 81.8% 43.6% 36.0% 88.9%

## 2022 | 23 BOX SCORES

## GAME 17 | NO. 21 AUBURN 69, MISSISSIPPI STATE 63

## GAME 18 | NO. 16 AUBURN 67, LSU 49

NC	aa.						Miss	siss /14/2	iketbal <b>ippi \$</b> 3 Nevill -23 Mer	St. a e Are	at A	ubu uburn									Game Du	ne: 7:30 P ration: 2:0 ance: 9,12
Nissi	ssippi St 63		Re	cord: 12		-												Don Da				.,
NO.	Name		Min	FG M-A	3P M-A	FT M-A			INds TOT	Fo	uls FD	TΡ	AS	то	sт	Blo	BA	+/-	Sh 1 <sup>st</sup> FC		ng By Pe 11-28	riod 39.3%
0	D.J. Jeffries	F	36:27	4-13	0-4	4-5	5	3	8	5	3	12	0	1	3	2	0	1		T%	0-6	0.0%
1	Tolu Smith	F	32:18	8-13	0-0	4-6	5	5	10	2	7	20	1	5	0	0	0	-7	FI	1%	0-0	0%
4	Cameron Matthews	F	20:57	3-4	0-0	1-2	1	4	5	3	2	7	0	1	0	0	1	1	2 <sup>nd</sup> FC	3%	10-28	35.7%
10	Dashawn Davis	G	32:45	1-5	0-3	11-13	0	3	3	1	6	13	4	4	2	0	0	-4	3P	т%	0-12	0.0%
11	Eric Reed, Jr.	G	19:10	0-4	0-3	0-0	2	1	3	1	0	0	0	1	0	0	0	-10	FI	1%	21-28	75%
12	KeShawn Murphy		11:20	1-3	0-2	0-0	0	0	0	1	0	2	1	0	0	0	0	-12	GM FC	3%	21-56	37.5%
3	Shakeel Moore		24:58	3-10	0-5	1-2	1	3	4	1	3	7	1	1	2	1	0	0	3P	'T%	0-18	0.09
13	Will McNair Jr.		07:01	1-1	0-0	0-0	0	0	0	0	0	2	0	1	0	1	0	-1	FT	%	21-28	75.0%
30	Shawn Jones, Jr.		05:42	0-1	0-1	0-0	0	1	1	0	1	0	0	1	2	0	0	-1		Dead	Ball Rebo	unds: 5,
14	Tyler Stevenson		08:56	0-2	0-0	0-0	1	1	2	0	0	0	0	0	0	0	0	2				
21	Martavious Russell		00:26	0-0	0-0	0-0	0	0	0	0	0	0	0	0	0	0	0	1				
Tear	n						0	2	2			0		1								
Tota	ls			21-56	0-18	21-28	15	23	38	14	22	63	7	16	9	4	1	-6				
Aubu	m - 69		Re	cord: 14	1-3 (4-1	)							Te	chn	ical	Fou	ls::N	ONE				
				FG	3P	FT	R	ebo	unds	F	ouls	то	40	то	ст	Bl	ocks		Sh	iooti	ng By Pe	riod

			FG	3P	FT	Re	bou	nds	Fo	uls	тп		то	ет	Blo	cks	+/-	Shooti	ng By Pe	riod
NO.	Name	Min	M-A	M-A	M-A	OR	DR	тот	PF	FD	110	~5	10	31	BS	BA	+/-	1 <sup>st</sup> FG%	12-29	41.4%
2	Jaylin Williams F	30:30	8-15	5-7	0-0	3	4	7	5	2	21	2	1	1	0	0	10	3PT%	6-14	42.9%
4	Johni Broome F	24:43	2-5	0-1	2-4	1	3	4	4	4	6	1	4	2	0	0	7	FT%	0-0	0%
1	Wendell Green Jr. G	31:45	4-11	2-6	7-7	0	0	0	3	6	17	3	3	4	0	2	4	2 <sup>nd</sup> FG%	12-26	46.2%
12	Zep Jasper G	23:06	1-4	1-3	0-0	0	2	2	1	0	3	0	0	0	0	0	5	3PT%	5-11	45.5%
22	Allen Flanigan G	31:18	4-8	2-4	0-0	0	7	7	3	0	10	3	7	2	1	0	4	FT%	10-13	76.9%
0	K.D. Johnson	16:54	2-5	1-2	0-0	0	0	0	1	1	5	0	1	1	0	0	1	GM FG%	24-55	43.6%
44	Dylan Cardwell	15:17	2-3	0-0	0-0	2	0	2	2	0	4	1	0	0	0	1	-1	3PT%	11-25	44.0%
3	Tre Donaldson	08:15	0-2	0-1	0-0	0	0	0	0	0	0	1	0	0	0	1	2	FT%	10-13	76.9%
21	Yohan Traore	05:42	0-0	0-0	0-0	1	0	1	1	0	0	0	1	0	0	0	-5	Dead	Ball Rebo	unds: 1, 0
24	Lior Berman	12:30	1-2	0-1	1-2	1	2	3	2	1	3	0	1	0	0	0	3			
Tear	m					2	4	6			0		2							
Tota	lls		24-55	11-25	10-13	10	22	32	22	14	69	11	20	10	1	4	6			

24-55 11-25 10-13 10 22 32 22 14 69 11 20 10 1 4 6 Technical Fouls::NONE

	MSU	AUB	Points from	MOU	AUB	+			
Biggest lead	0 (451 40-54)	13 (2 <sup>nd</sup> 13:12)		MSU	-	Period	by Pe	eriod S	coring
	,	13 (2 13:12)	Turnovers	17	14		1st	2nd	TOT
Best Scoring Run	6(1st 5:26)	7(1st 15:02)	Paint	40	24				-
Lead Changes		3	Second Chance	17	9	MSU	22	41	63
Times Tied		0	Fast Breaks	3	11	AUB	30	39	69
Time with Lead	00:56	37:55	Bench	11	12	AUB	30	39	69

NC	аа					01/18	'23 M	2022-	-23 Me				on Ro	uge		Officia	uls: Do	un Sho	vs, Steven And	erson Coi	urtnev G
Aubur	rn - 67		Re	cord: 15	5-3 (5-1)	)												-9			, .
				FG	3P	FT	Re	bou	nds	Fo	uls	ΤР				Blo	cks		Shooti	ng By Pe	eriod
NO.	Name		Min	M-A	M-A	M-A	OR	DR	тот	PF	FD	IP	AS	то	ST	BS	BA	+/-	1 <sup>st</sup> FG%	12-25	48.0
2	Jaylin William	s F	32:44	6-13	1-4	1-1	3	4	7	2	1	14	2	2	0	3	0	14	3PT%	5-11	45.5
4	Johni Broome	F	22:41	2-5	0-0	0-2	1	5	6	3	3	4	0	3	2	2	0	5	FT%	3-7	42.9
1	Wendell Greet	n Jr. G	29:12	5-14	1-6	3-3	0	4	4	0	3	14	4	0	2	0	2	13	2 <sup>nd</sup> FG%	14-34	41.2
12	Zep Jasper	G	18:05	2-4	1-2	0-0	2	0	2	0	0	5	1	1	0	0	0	4	3PT%	3-13	23.1
22	Allen Flanigan	G	23:27	3-6	2-3	0-0	0	7	7	5	0	8	0	1	1	0	1	10	FT%	4-4	100
0	K.D. Johnson		21:55	2-7	2-4	2-2	0	1	1	1	1	8	1	0	2	0	2	14	GM FG%	26-59	44.1
44	Dylan Cardwe	əll	17:19	2-3	0-1	0-2	3	4	7	3	2	4	2	0	0	2	0	13	3PT%	8-24	33.3
21	Yohan Traore		07:16	1-2	0-1	0-0	0	0	0	0	0	2	0	1	0	0	0	4	FT%	7-11	63.6
3	Tre Donaldson	n	10:48	0-1	0-1	0-0	0	4	4	0	2	0	1	0	1	0	0	5	Dead	Ball Rebo	ounds: 2
24	Lior Berman		16:33	3-4	1-2	1-1	1	0	1	2	1	8	0	0	0	0	0	8			
Tean	n						1	1	2			0		2							
Tota	ls			26-59	8-24	7-11	11	30	41	16	13	67	11	10							
.SU -	49		Re	FG	2-6 (1-5 3P	) FT		ebou		Fo			т	echni		7 Foul Blo	5  s::N0 cks	_	Shooti	ng By Pe	eriod
	49 Name		Re Min				Re		nds	Fo		TP	_	echni			Is::N	_	Shootin 1st FG%	ng By Pe 7-27	
		F	Min	FG	3P	FT	Re	bou	nds	Fo	uls		т	echni	ical	Blo	cks BA	ONE			25.9
NO. 12	Name		Min	FG M-A	3P M-A	FT M-A	Re	bou	nds TOT	Fo	uls FD	TP	T AS	echni TO	ical ST	Blo	cks	>NE +/-	1 <sup>st</sup> FG%	7-27	25.9 18.2
NO. 12 20	Name KJ Williams		Min 35:32	FG M-A 7-15	3P M-A 2-5	FT M-A 0-1	Re OR 3	bou DR 5	nds TOT 8	Fo PF 0	uls FD 2	<b>TP</b> 16	т АS 0	TO 3	ST 2	Blo BS 2	cks BA 2	+/- -12	1 <sup>st</sup> FG% 3PT%	7-27 2-11	25.9 18.2 71.4
NO. 12 20 1	Name KJ Williams Derek Fountai	in F G	Min 35:32 25:47	FG M-A 7-15 1-6	3P M-A 2-5 0-1	FT M-A 0-1 0-0	Re OR 3 4	bou DR 5	nds TOT 8 5	Fo PF 0 2	uls FD 2 1	<b>TP</b>	<b>AS</b> 0 0	TO 3 2	ST 2 1	Blo BS 2 1	cks BA 2 2 1	+/- -12 -17	1 <sup>st</sup> FG% 3PT% FT%	7-27 2-11 5-7	25.9 18.2 71.4 32.3
NO. 12 20 1 11	Name KJ Williams Derek Fountai Cam Hayes	in F G	Min 35:32 25:47 26:25	FG M-A 7-15 1-6 1-6	3P M-A 2-5 0-1 0-3	FT M-A 0-1 0-0 0-0	Re OR 3 4 0	bou DR 5 1 3	nds TOT 8 5 3	Fo PF 0 2 0 3 3	uls FD 2 1 0	<b>TP</b> 16 2 2	<b>AS</b> 0 2	<b>TO</b> 3 2 0	<b>ST</b> 2 1 0	Blo BS 2 1 0	cks BA 2 2 1	+/- -12 -17 -3	1 <sup>st</sup> FG% 3PT% FT% 2 <sup>nd</sup> FG%	7-27 2-11 5-7 10-31	eriod 25.9 18.2 71.4 32.3 22.2 60
NO. 12 20 1 11 44 0	Name KJ Williams Derek Fountai Cam Hayes Justice Willian Adam Miller Trae Hannibal	in F G ns G G	Min 35:32 25:47 26:25 31:33 36:34 23:26	FG M-A 7-15 1-6 1-6 3-7 2-11 3-11	3P M-A 2-5 0-1 0-3 1-1 1-8 0-1	FT M-A 0-1 0-0 0-0 0-0 0-0 10-12	Re OR 3 4 0 1 1	DR 5 1 3 5 2 1	nds TOT 8 5 3 6 3 2	F0 PF 0 2 0 3 3 2	uls FD 2 1 0 1 1 8	<b>TP</b> 16 2 7 5 16	<b>AS</b> 0 2 1 3 1	<b>TO</b> 3 2 0 1 4 1	<b>ST</b> 2 1 0 1 0 1 0	Blo BS 2 1 0 0 0 1	cks BA 2 1 1 1 0	+/- -12 -17 -3 -14 -17 -16	1 <sup>st</sup> FG% 3PT% FT% 2 <sup>nd</sup> FG% 3PT%	7-27 2-11 5-7 10-31 2-9	25.9 18.2 71.4 32.3 22.2
NO. 12 20 1 11 44 0 4	Name KJ Williams Derek Fountai Cam Hayes Justice Willian Adam Miller Trae Hannibal Kendal Colem	in F G ns G G	Min 35:32 25:47 26:25 31:33 36:34 23:26 05:40	FG M-A 7-15 1-6 1-6 3-7 2-11 3-11 0-0	3P M-A 2-5 0-1 0-3 1-1 1-8 0-1 0-0	FT M-A 0-1 0-0 0-0 0-0 0-0 10-12 1-2	Re OR 3 4 0 1 1 1 1 0	2000 DR 5 1 3 5 2 1 1 1	nds TOT 8 5 3 6 3 2 1	Fo PF 0 2 0 3 3 2 1	uls FD 2 1 0 1 1 8 1	<b>TP</b> 16 2 7 5 16	AS 0 0 2 1 3 1 0	TO 3 2 0 1 4 1 0	2 1 0 1 0 1 0	Blo BS 2 1 0 0 0 1 0	cks BA 2 1 1 1 0 0	+/- -12 -17 -3 -14 -17 -16 -1	1 <sup>st</sup> FG% 3PT% FT% 2 <sup>nd</sup> FG% 3PT% GM FG% 3PT%	7-27 2-11 5-7 10-31 2-9 6-10 17-58 4-20	25.9 18.2 71.4 32.3 22.2 60 29.3 20.0
NO. 12 20 1 11 44 0 4 15	Name KJ Williams Derek Fountai Cam Hayes Justice Willian Adam Miller Trae Hannibal Kendal Colem Tyrell Ward	in F G ns G G	Min 35:32 25:47 26:25 31:33 36:34 23:26 05:40 03:21	FG M-A 7-15 1-6 1-6 3-7 2-11 3-11 0-0 0-1	3P M-A 2-5 0-1 0-3 1-1 1-8 0-1 0-0 0-1	FT M-A 0-1 0-0 0-0 0-0 10-12 1-2 0-0	Re OR 3 4 0 1 1 1 0 0	DR 5 1 3 5 2 1 1 0	nds TOT 8 5 3 6 3 2 1 0	Fo PF 0 2 0 3 3 2 1 1	uls FD 2 1 0 1 1 8 1 0	<b>TP</b> 16 2 7 5 16 1 0	AS 0 0 2 1 3 1 0 0	TO 3 2 0 1 4 1 0 0	<b>ST</b> 2 1 0 1 0 1 0 0 0 0	Blo BS 2 1 0 0 0 1 0 0 0 0	cks BA 2 2 1 1 1 0 0 0	+/- -12 -17 -3 -14 -17 -16 -1 -1 -6	1 <sup>st</sup> FG% 3PT% FT% 2 <sup>nd</sup> FG% 3PT% FT% GM FG% 3PT% FT%	7-27 2-11 5-7 10-31 2-9 6-10 17-58 4-20 11-17	25.9 18.2 71.4 32.3 22.2 60 29.3 20.0 64.7
NO. 12 20 1 11 44 0 4 15 13	Name KJ Williams Derek Fountai Cam Hayes Justice Willian Adam Miller Trae Hannibal Kendal Colem Tyrell Ward Jalen Reed	in F G ns G G an	Min 35:32 25:47 26:25 31:33 36:34 23:26 05:40 03:21 08:46	FG M-A 7-15 1-6 1-6 3-7 2-11 3-11 0-0 0-1 0-1	3P M-A 2-5 0-1 0-3 1-1 1-8 0-1 0-0 0-1 0-0 0-1 0-0	FT M-A 0-1 0-0 0-0 0-0 0-0 10-12 1-2 0-0 0-2	Re OR 3 4 0 1 1 1 0 0 1 1	bou DR 5 1 3 5 2 1 1 0 4	nds TOT 8 5 3 6 3 2 1 0 5	Fo PF 0 2 0 3 3 2 1 1 1	uls FD 2 1 0 1 1 8 1 0 2 2	<b>TP</b> 16 2 7 5 16 1 0 0	AS 0 0 2 1 3 1 0 0 0 0	TO 3 2 0 1 4 1 0 0 0 0	<b>ST</b> 2 1 0 0 1 0 0 0 1 0 0	Blo BS 2 1 0 0 0 1 0 0 1 0 1 0 1	cks BA 2 2 1 1 1 0 0 0 0	+/- -12 -17 -3 -14 -17 -16 -1 -1 -6 -1	1 <sup>st</sup> FG% 3PT% FT% 2 <sup>nd</sup> FG% 3PT% FT% GM FG% 3PT% FT%	7-27 2-11 5-7 10-31 2-9 6-10 17-58 4-20	25.9 18.2 71.4 32.3 22.2 60 29.3 20.0 64.7
NO. 12 20 1 11 44 0 4 15 13 34	Name KJ Williams Derek Fountai Cam Hayes Justice Willian Adam Miller Trae Hannibal Kendal Colem Tyrell Ward Jalen Reed Shawn Phillips	in F G ns G G an	Min 35:32 25:47 26:25 31:33 36:34 23:26 05:40 03:21	FG M-A 7-15 1-6 1-6 3-7 2-11 3-11 0-0 0-1	3P M-A 2-5 0-1 0-3 1-1 1-8 0-1 0-0 0-1	FT M-A 0-1 0-0 0-0 0-0 10-12 1-2 0-0	Re OR 3 4 0 1 1 1 0 0 1 0 0 1 0	bbou DR 5 1 3 5 2 1 1 1 0 4 0	nds <u>TOT</u> 8 5 3 6 3 2 1 0 5 0	Fo PF 0 2 0 3 3 2 1 1	uls FD 2 1 0 1 1 8 1 0	<b>TP</b> 16 2 7 5 16 1 0 0 0	AS 0 0 2 1 3 1 0 0	TO 3 2 0 1 4 1 0 0 0 0 0	<b>ST</b> 2 1 0 1 0 1 0 0 0 0	Blo BS 2 1 0 0 0 1 0 0 0 0	cks BA 2 2 1 1 1 0 0 0	+/- -12 -17 -3 -14 -17 -16 -1 -1 -6	1 <sup>st</sup> FG% 3PT% FT% 2 <sup>nd</sup> FG% 3PT% FT% GM FG% 3PT% FT%	7-27 2-11 5-7 10-31 2-9 6-10 17-58 4-20 11-17	25.9 18.2 71.4 32.3 22.2 60 29.3 20.0 64.7
NO. 12 20 1 11 44 0 4 15 13 34 Tean	Name KJ Williams Derek Fountai Cam Hayes Justice Willian Adam Miller Trae Hannibal Kendal Colem Tyrell Ward Jalen Reed Shawn Phillips	in F G ns G G an	Min 35:32 25:47 26:25 31:33 36:34 23:26 05:40 03:21 08:46	FG M-A 7-15 1-6 1-6 3-7 2-11 3-11 0-0 0-1 0-1 0-1 0-0	3P M-A 2-5 0-1 0-3 1-1 1-8 0-1 0-0 0-1 0-0 0-0 0-0	FT M-A 0-1 0-0 0-0 0-0 10-12 1-2 0-0 0-2 0-0	Re OR 3 4 0 1 1 1 0 0 1 0 3 3	bou DR 5 1 3 5 2 1 1 0 4 0 2	nds TOT 8 5 3 6 3 2 1 0 5 0 5	Fo PF 0 2 0 3 3 2 1 1 1 1 0	uls FD 2 1 0 1 1 8 1 0 2 0	<b>TP</b> 16 2 7 5 16 1 0 0 0 0	AS 0 0 2 1 3 1 0 0 0 0	TO 3 2 0 1 4 1 0 0 0 0	<b>ST</b> 2 1 0 0 1 0 0 1 0 0 1 0	Blo BS 2 1 0 0 0 1 0 0 1 0 0 1 0 0	cks         BA           2         2           1         1           0         0           0         0           0         0	+/- -12 -17 -3 -14 -17 -16 -1 -1 -3	1 <sup>st</sup> FG% 3PT% FT% 2 <sup>nd</sup> FG% 3PT% FT% GM FG% 3PT% FT%	7-27 2-11 5-7 10-31 2-9 6-10 17-58 4-20 11-17	25.9 18.2 71.4 32.3 22.2 60 29.3 20.0 64.7
NO. 12 20 1 11 44 0 4 15 13 34	Name KJ Williams Derek Fountai Cam Hayes Justice Willian Adam Miller Trae Hannibal Kendal Colem Tyrell Ward Jalen Reed Shawn Phillips	in F G ns G G an	Min 35:32 25:47 26:25 31:33 36:34 23:26 05:40 03:21 08:46	FG M-A 7-15 1-6 1-6 3-7 2-11 3-11 0-0 0-1 0-1	3P M-A 2-5 0-1 0-3 1-1 1-8 0-1 0-0 0-1 0-0 0-1 0-0	FT M-A 0-1 0-0 0-0 0-0 10-12 1-2 0-0 0-2	Re OR 3 4 0 1 1 1 0 0 1 0 0 1 0	bou DR 5 1 3 5 2 1 1 0 4 0 2	nds <u>TOT</u> 8 5 3 6 3 2 1 0 5 0	Fo PF 0 2 0 3 3 2 1 1 1	uls FD 2 1 0 1 1 8 1 0 2 2	<b>TP</b> 16 2 7 5 16 1 0 0 0	AS 0 0 2 1 3 1 0 0 0 0 0 7	TO 3 2 0 1 4 1 0 0 0 0 0 0 1 1 1 1 1 1 0 0 0 0 0 1 1 1 1 1 1 1 1 1 1 1 1 1	<b>ST</b> 2 1 0 0 1 0 0 1 0 0 1 0 5	Blo BS 2 1 0 0 0 1 0 0 1 0 0 1 0 5	cks         BA           2         2           1         1           0         0           0         0           0         0           7         7	+/- -12 -17 -14 -17 -16 -1 -1 -3 -18	1 <sup>st</sup> FG% 3PT% FT% 2 <sup>nd</sup> FG% 3PT% FT% GM FG% 3PT% FT%	7-27 2-11 5-7 10-31 2-9 6-10 17-58 4-20 11-17	25.9 18.2 71.4 32.3 22.2 60 29.3 20.0 64.7
NO. 12 20 1 11 44 0 4 15 13 34 Tean	Name KJ Williams Derek Fountai Cam Hayes Justice Willian Adam Miller Trae Hannibal Kendal Colem Tyrell Ward Jalen Reed Shawn Phillips	in F G Ins G an s Jr.	Min 35:32 25:47 26:25 31:33 36:34 23:26 05:40 03:21 08:46 02:56	FG M-A 7-15 1-6 1-6 3-7 2-11 3-11 0-0 0-1 0-1 0-1 0-0 17-58	3P M-A 2-5 0-1 0-3 1-1 1-8 0-1 0-0 0-1 0-0 0-0 0-0	FT M-A 0-1 0-0 0-0 0-0 10-12 1-2 0-0 0-2 0-0	Re OR 3 4 0 1 1 1 0 0 1 0 3 3	bou DR 5 1 3 5 2 1 1 0 4 0 2	nds TOT 8 5 3 6 3 2 1 0 5 0 5	Fo PF 0 2 0 3 3 2 1 1 1 1 0	uls FD 2 1 0 1 1 8 1 0 2 0	<b>TP</b> 16 2 7 5 16 1 0 0 0 0	AS 0 2 1 3 1 0 0 0 0 0 7	TO 3 2 0 1 4 1 0 0 0 0 0 0 1 1 1 1 1 1 0 0 0 0 0 1 1 1 1 1 1 1 1 1 1 1 1 1	<b>ST</b> 2 1 0 0 1 0 0 1 0 0 1 0 5	Blo BS 2 1 0 0 0 1 0 0 1 0 0 1 0 5	cks         BA           2         2           1         1           0         0           0         0           0         0	+/- -12 -17 -14 -17 -16 -1 -1 -3 -18	1 <sup>st</sup> FG% 3PT% FT% 2 <sup>nd</sup> FG% 3PT% FT% GM FG% 3PT% FT%	7-27 2-11 5-7 10-31 2-9 6-10 17-58 4-20 11-17	25.9 18.2 71.4 32.3 22.2 60 29.3 20.0 64.7
NO. 12 20 1 11 44 0 4 15 13 34 Tean Total	Name KJ Williams Derek Fountai Cam Hayes Justice William Adam Miller Trae Hannibal Kendal Colem Tyrell Ward Jalen Reed Shawn Phillips n Is	in F G ns G an s Jr. AUB	Min 35:32 25:47 26:25 31:33 36:34 23:26 05:40 03:21 08:46 02:56	FG M-A 7-15 1-6 1-6 3-7 2-11 3-11 0-0 0-1 0-1 0-1 0-0 17-58	3P M-A 2-5 0-1 0-3 1-1 1-8 0-1 0-0 0-1 0-0 0-0 0-0	FT M-A 0-1 0-0 0-0 0-0 10-12 1-2 0-0 0-2 0-0 11-17	Re OR 3 4 0 1 1 1 0 0 1 0 3 14 14	bou DR 5 1 3 5 2 1 1 0 4 0 2	nds TOT 8 5 3 6 3 2 1 0 5 0 5 38	Fo PF 0 2 0 3 3 2 1 1 1 1 0	uls FD 2 1 0 1 1 8 1 0 2 0 1 6	<b>TP</b> 16 2 7 5 16 1 0 0 0 49	AS 0 0 2 1 3 1 0 0 0 0 0 7 7	<b>TO</b> 3 2 0 1 4 1 0 0 0 0 0 0 11 1 1 1 1 1 1 1 1 1 1 1 1	ST 2 1 0 1 0 0 0 1 0 0 0 1 0 0 5 ical	Blo BS 2 1 0 0 0 1 0 0 1 0 0 1 0 5 Foul	cks         BA           2         2           1         1           0         0           0         0           0         0           0         0           0         0           0         0           0         0           0         0           0         0           0         0	+/- -12 -17 -14 -17 -16 -1 -1 -3 -18	1 <sup>st</sup> FG% 3PT% FT% 2 <sup>nd</sup> FG% 3PT% FT% GM FG% 3PT% FT%	7-27 2-11 5-7 10-31 2-9 6-10 17-58 4-20 11-17	25.9 18.2 71.4 32.3 22.2 60 29.3 20.0 64.7
NO. 12 20 1 11 44 0 4 15 13 34 Tean Total	Name KJ Williams Derek Fountai Cam Hayes Justice William Adam Miller Trae Hannibal Kendal Colem Tyrell Ward Jalen Reed Shawn Phillips n Is	in F G Ins G an s Jr.	Min 35:32 25:47 26:25 31:33 36:34 23:26 05:40 03:21 08:46 02:56	FG M-A 7-15 1-6 1-6 3-7 2-11 3-11 0-0 0-1 0-1 0-1 0-0 17-58	3P M-A 2-5 0-1 0-3 1-1 1-8 0-1 0-0 0-1 0-0 0-1 0-0 0-0 4-20	FT M-A 0-1 0-0 0-0 0-0 10-12 1-2 0-0 0-2 0-0 11-17 s from	Re OR 3 4 0 1 1 1 0 0 1 0 3 14 14	DR 5 1 3 5 2 1 1 0 4 0 2 24	nds TOT 8 5 3 6 3 2 1 0 5 3 8 8 8 8 8 8 8 8 8 8 8 8 8	Fo PF 0 2 0 3 3 2 1 1 1 0 13	uls FD 2 1 0 1 1 8 1 0 2 0 1 6	<b>TP</b> 16 2 7 5 16 1 0 0 0 49	AS 0 0 2 1 3 1 0 0 0 0 0 7 7	TO 3 2 0 1 4 1 0 0 0 0 0 0 1 1 2 Perio	ST 2 1 0 0 1 0 0 1 0 0 1 0 0 1 0 5 ical	Blo BS 2 1 0 0 0 1 0 0 1 0 0 1 0 5 Foul	cks BA 2 2 1 1 1 1 0 0 0 0 0 0 0 0 5 5::NO	+/- -12 -17 -14 -17 -16 -1 -1 -3 -18	1 <sup>st</sup> FG% 3PT% FT% 2 <sup>nd</sup> FG% 3PT% FT% GM FG% 3PT% FT%	7-27 2-11 5-7 10-31 2-9 6-10 17-58 4-20 11-17	25.9 18.2 71.4 32.3 22.2 60 29.3 20.0 64.7
NO. 12 20 1 11 44 0 4 15 13 34 Tean Total Bigg	Name KJ Williams Derek Fountai Cam Hayes Justice William Adam Miller Trae Hannibal Kendal Colem Tyrell Ward Jalen Reed Shawn Phillips n Is	in F G ns G an s Jr. 19 (2 <sup>nd</sup> 6:44)	Min 35:32 25:47 26:25 31:33 36:34 23:26 05:40 03:21 08:46 02:56	FG M-A 7-15 1-6 1-6 3-7 2-11 3-11 0-0 0-1 0-1 0-0 17-58 J D:00)	3P M-A 2-5 0-1 0-3 1-1 1-8 0-1 0-0 0-1 0-0 0-0 4-20 Points	FT M-A 0-1 0-0 0-0 0-0 10-12 1-2 0-0 0-2 0-0 11-17 s from	Re OR 3 4 0 1 1 1 0 0 1 0 3 14 14	DR 5 1 3 5 2 1 1 0 4 0 2 24	nds TOT 8 5 3 6 3 2 1 0 5 3 8 8 1 0 5 3 8 8 1 0 5 3 8 1 0 5 3 8 8 1 1 0 5 5 8 8 1 1 1 1 1 1 1 1 1 1 1 1 1	Fo PF 0 2 0 3 2 1 1 1 0 13 SU 2	uls FD 2 1 0 1 1 8 1 0 2 0 1 6	TP 16 2 7 5 16 1 0 0 0 49 riod	AS 0 0 2 1 3 1 0 0 0 0 7 To by F	TO 3 2 0 1 4 1 0 0 0 0 0 0 11 Perio 2 1 2 1 2 1 2 1 4 1 2 1 1 2 1 2 1 2 1 2 1 2 1 2 1 2 1 2 1 2 1 2 1 2 1 2 1 1 1 1 1 1 1 1 1 1 1 1 1	ST 2 1 0 0 1 0 0 1 0 0 1 0 0 1 0 0 1 0 0 5 ical d Sc d d	Blo BS 2 1 0 0 0 1 0 0 1 0 0 1 0 0 5 Foul	cks BA 2 2 1 1 1 1 0 0 0 0 0 0 0 0 5 5::NO	+/- -12 -17 -14 -17 -16 -1 -1 -3 -18	1 <sup>st</sup> FG% 3PT% FT% 2 <sup>nd</sup> FG% 3PT% FT% GM FG% 3PT% FT%	7-27 2-11 5-7 10-31 2-9 6-10 17-58 4-20 11-17	25.9 18.2 71.4 32.3 22.2 60 29.3 20.0 64.7
NO. 12 20 1 11 44 0 4 15 13 34 Tean Total Bigg Best	Name KJ Williams Derek Fountai Cam Hayes Justice William Adam Miller Trae Hannibal Kendal Colem Tyrell Ward Jalen Reed Shawn Phillips n Is est lead	in F G ns G an s Jr. 19 (2 <sup>nd</sup> 6:44)	Min 35:32 25:47 26:25 31:33 36:34 23:26 05:40 03:21 08:46 02:56 LSL 0(1 <sup>st</sup> 20)	FG M-A 7-15 1-6 1-6 3-7 2-11 3-11 0-0 0-1 0-1 0-0 17-58 J J ::00) 5:50)	3P M-A 2-5 0-1 0-3 1-1 1-8 0-1 0-0 0-1 0-0 0-1 0-0 0-0 4-20 Points Turno	FT M-A 0-1 0-0 0-0 0-0 0-0 10-12 1-2 0-0 0-2 0-0 0-2 0-0 11-17 5 from vers	Re OR 3 4 0 1 1 1 0 0 1 0 3 14 14 14	DR 5 1 3 5 2 1 1 0 4 0 2 2 4 <b>AU</b> 1 5 5 2 1 1 1 0 4 0 2 2 4	nds TOT 8 5 3 6 3 2 1 0 5 5 3 8 8 5 3 6 3 2 1 0 5 5 3 8 5 3 6 3 2 1 0 5 5 5 8 8 5 5 5 3 6 5 5 5 5 5 5 5 5 5 5 5 5 5	Fo PF 0 2 0 3 2 1 1 1 0 13 SU 2	uls FD 2 1 0 1 1 8 1 0 2 0 1 6	<b>TP</b> 16 2 7 5 16 1 0 0 0 49	AS 0 0 2 1 3 1 0 0 0 0 7 To by F	TO 3 2 0 1 4 1 0 0 0 0 0 0 11 Perio 2 1 2 1 2 1 2 1 4 1 2 1 1 2 1 2 1 2 1 2 1 2 1 2 1 2 1 2 1 2 1 2 1 2 1 2 1 1 1 1 1 1 1 1 1 1 1 1 1	ST 2 1 0 0 1 0 0 1 0 0 1 0 0 1 0 0 1 0 0 5 ical d Sc d d	Blo BS 2 1 0 0 0 1 0 0 1 0 0 1 0 0 5 Foul	cks BA 2 2 1 1 1 1 0 0 0 0 0 0 0 0 5 5::NO	+/- -12 -17 -14 -17 -16 -1 -1 -3 -18	1 <sup>st</sup> FG% 3PT% FT% 2 <sup>nd</sup> FG% 3PT% FT% GM FG% 3PT% FT%	7-27 2-11 5-7 10-31 2-9 6-10 17-58 4-20 11-17	25.9 18.2 71.4 32.3 22.2 60 29.3 20.0 64.7
NO. 12 20 1 11 44 0 4 15 13 34 Tean Total Bigg Best Lead	Name KJ Williams Derek Fountai Cam Hayes Justico William Adam Miller Trae Hannibal Kendal Colem Tyrell Ward Jalen Reed Shawn Phillipe n Is est lead Scoring Run	in F G ns G an s Jr. 19 (2 <sup>nd</sup> 6:44) 12(1 <sup>st</sup> 2:29)	Min 35:32 25:47 26:25 31:33 36:34 23:26 05:40 03:21 08:46 02:56 LSL 0(1 <sup>st</sup> 20)	FG M-A 7-15 1-6 1-6 3-7 2-11 3-11 0-0 0-1 0-1 0-1 0-0 17-58	3P M-A 2-5 0-1 0-3 1-1 1-8 0-1 0-0 0-1 0-0 0-1 0-0 0-0 4-20 4-20 Points Turno Paint	FT M-A 0-1 0-0 0-0 0-0 0-0 10-12 1-2 0-0 0-2 0-0 0-2 0-0 11-17 1-17 1-17 1-17 1-17 1-17 1-17	Re OR 3 4 0 1 1 1 0 0 1 0 1 0 3 14 0 0 1 1 0 0 1 1 0 0 1 1 0 0 1 1 0 0 0 1 1 0 0 0 1 1 0 0 0 0 0 0 0 0 0 0 0 0 0	<b>B</b> <b>D</b> <b>B</b> <b>C</b> <b>C</b> <b>C</b> <b>C</b> <b>C</b> <b>C</b> <b>C</b> <b>C</b>	nds TOT 8 5 3 6 3 2 1 0 5 3 8 5 3 2 1 0 5 3 8 5 3 2 1 0 5 3 8 5 3 2 1 0 5 3 8 5 3 2 1 0 5 5 3 8 5 3 6 3 2 1 1 0 5 5 3 8 5 5 3 8 5 5 5 5 5 5 5 5 5 5 5 5 5	Fo PF 0 2 0 3 3 2 1 1 1 1 0 13 13 5U 2 2	uls FD 2 1 0 1 1 8 1 0 2 0 1 6 Pe	TP 16 2 7 5 16 1 0 0 0 49 riod	AS 0 0 2 1 3 1 0 0 0 0 7 To by F	TO 3 2 0 1 4 1 0 0 0 0 0 0 11 Perio 2 1 2 1 2 1 2 1 4 1 2 1 1 2 1 2 1 2 1 2 1 2 1 2 1 2 1 2 1 2 1 2 1 2 1 2 1 1 1 1 1 1 1 1 1 1 1 1 1	ST 2 1 0 0 1 0 0 1 0 0 1 0 0 1 0 0 1 0 0 1 0 5 ical 5 1 5	Blo BS 2 1 0 0 0 1 0 0 1 0 0 1 0 0 5 Foul	cks BA 2 2 1 1 1 1 0 0 0 0 0 0 0 0 5 5::NO	+/- -12 -17 -14 -17 -16 -1 -1 -3 -18	1 <sup>st</sup> FG% 3PT% FT% 2 <sup>nd</sup> FG% 3PT% FT% GM FG% 3PT% FT%	7-27 2-11 5-7 10-31 2-9 6-10 17-58 4-20 11-17	25.9 18.2 71.4 32.3 22.2 60 29.3 20.0 64.7

## GAME 19 | NO. 16 AUBURN 81, SOUTH CAROLINA 66

NC	ад					#16/1	7 A	23 Co	ketbal urn a Ionial L 23 Mer	it So ife Ar	outh ena, i	n Ca	rolir	na			01	ficials	: Bart Le	nox, Ro	Game Du Attenda	me: 3:30 PM iration: 1:58 ince: 13,048 ucas Santos
#16/1	7 Auburn - 81		R	ecord: 16															_			
				FG	3P	FT		bou		Fo		ΤР	AS	то	ST	Blo		+/-			ng By P	
	Name		Min	M-A	M-A	M-A		DR	TOT	PF	FD					BS	BA		1 <sup>st</sup> F		16-28	57.1%
2	Jaylin Williams			5-11	0-2	2-3	4	2	6	3	4	12	1	1	1	0	1	16		BPT%	2-9	22.2%
4	Johni Broome	F		12-17	0-0	3-3	2	9	11	1	4	27	0	1	0	2	1	16		FT%	5-8	62.5%
1	Wendell Green				1-4	5-7	0	2	2	1	5	16	12	4	2	0	0	23	2 <sup>nd</sup> F		14-32	43.8%
	Zep Jasper	G		0-1	0-1	4-4	0	1	1	0	4	4	1	0	1	0	0	12		BPT%	1-8	12.5%
	Allen Flanigan	G		3-7	0-2	2-2	2	8	10	1	1	8	3	0	2	0	0	22	F	FT%	13-17	76.5%
0	K.D. Johnson		17:31	1-4	0-1	0-0	0	1	1	4	1	2	0	0	0	0	0	3	GM F	G%	30-60	50.0%
44	Dylan Cardwel		09:39	1-1	0-0	0-0	0	0	0	2	1	2	2	0	1	2	0	-1	3	BPT%	3-17	17.6%
3	Tre Donaldson	1	08:58	0-1	0-1	1-2	0	1	1	2	1	1	1	1	1	0	0	-8	F	<b>-T%</b>	18-25	72.0%
24	Lior Berman		07:56	0-1	0-1	1-2	2	0	2	2	1	1	0	1	0	0	0	-7		Dead	Ball Reb	ounds: 4, 2
21	Yohan Traore		09:41	3-6	2-5	0-2	0	1	1	0	1	8	0	0	0	0	0	-1				
Tear	n						0	0	0			0		1								
Tota	ils			30-60	3-17	18-25	10	25	35	16	23	81	20	9	8	4	2	15				
South	n Carolina - 66		R	ecord: 8-	11 (1-5	9							Те	chni	ical	Foul						
				FG	3P	FT		bou	nds	Foi		ТР		-	ical ST	Blo	s::N cks				ng By Pe	
NO.	Name		Min	FG M-A	3P M-A	FT M-A	OR	DR	nds тот	PF	FD		AS	то	ST	Blo	S::N cks BA	+/•	1 <sup>st</sup> F	G%	8-31	25.8%
NO. 10	Name Hayden Brown		Min 19:29	FG M-A 1-4	3P M-A 1-3	FT M-A 4-6	OR 1	DR 2	nds TOT 3	PF 4	FD 3	7	<b>AS</b> 2	<b>то</b> 5	<b>ST</b> 3	Blo BS 0	s::N cks BA 0	+/- -1	1 <sup>st</sup> F 3	FG% BPT%	8-31 2-14	25.8% 14.3%
NO. 10 23	Name Hayden Brown Gregory "GG"	Jackson II	Min 19:29 33:37	FG M-A 1-4 10-21	3P M-A 1-3 4-8	FT M-A 4-6 6-8	0R 1 3	DR 2 5	nds TOT 3 8	PF 4 2	FD 3 4	7 30	<b>AS</b> 2 0	<b>TO</b> 5 2	<b>ST</b> 3	Blo BS 0 2	s::N cks BA 0 1	+/- -1 -25	1 <sup>st</sup> F 3 F	FG% BPT% FT%	8-31 2-14 4-6	25.8% 14.3% 66.7%
NO. 10 23 1	Name Hayden Brown Gregory "GG" Jacobi Wright	Jackson II F	Min 19:29 33:37 19:18	FG M-A 1-4 10-21 0-1	3P M-A 1-3 4-8 0-0	FT M-A 4-6 6-8 0-0	0R 1 3 0	DR 2 5 2	nds ToT 3 8 2	PF 4 2 1	FD 3 4 1	7 30 0	<b>AS</b> 2 0 0	<b>TO</b> 5 2 1	<b>ST</b> 3 1 0	Blo BS 0 2 0	s::N cks BA 0 1 1	+/- -1 -25 -21	1 <sup>st</sup> F 3 F 2 <sup>nd</sup> F	FG% 8PT% FT% FG%	8-31 2-14 4-6 12-25	25.8% 14.3% 66.7% 48.0%
NO. 10 23 1 2	Name Hayden Brown Gregory "GG" Jacobi Wright Chico Carter,	Jackson II F G Jr. G	Min 19:29 33:37 3 19:18 3 38:22	FG M-A 1-4 10-21 0-1 3-8	3P M-A 1-3 4-8 0-0 1-6	FT M-A 4-6 6-8 0-0 1-2	0R 1 3 0	DR 2 5 2 2	nds ToT 3 8 2 2	PF 4 2 1 5	FD 3 4 1	7 30 0 8	AS 2 0 0 0	<b>TO</b> 5 2 1 0	<b>ST</b> 3 1 0 2	Blo BS 0 2 0 0	s::No ba 0 1 1 0	+/- -1 -25 -21 -13	1 <sup>st</sup> F 3 F 2 <sup>nd</sup> F 3	FG% 8PT% FT% FG% 8PT%	8-31 2-14 4-6 12-25 5-14	25.8% 14.3% 66.7% 48.0% 35.7%
NO. 10 23 1	Name Hayden Brown Gregory "GG" Jacobi Wright	Jackson II F G Jr. G	Min 19:29 33:37 3 19:18 3 38:22 3 37:57	FG M-A 1-4 10-21 0-1	3P M-A 1-3 4-8 0-0 1-6 1-9	FT M-A 4-6 6-8 0-0	OR 1 3 0 0 0	DR 2 5 2 2 6	nds ToT 3 8 2 2 6	PF 4 2 1 5 3	FD 3 4 1 1 3	7 30 0 8 11	AS 2 0 0 0 5	<b>TO</b> 5 2 1	ST 3 1 0 2 0	Blo BS 0 2 0 0 0 0	Cks BA 0 1 1 0 1	+/- -1 -25 -21 -13 -19	1 <sup>st</sup> F 3 F 2 <sup>nd</sup> F 3	FG% 8PT% FT% FG%	8-31 2-14 4-6 12-25	25.8% 14.3% 66.7% 48.0%
NO. 10 23 1 2 5	Name Hayden Brown Gregory "GG" Jacobi Wright Chico Carter,	Jackson II F G Jr. G	Min 19:29 33:37 3 19:18 3 38:22	FG M-A 1-4 10-21 0-1 3-8	3P M-A 1-3 4-8 0-0 1-6 1-9 0-0	FT M-A 4-6 6-8 0-0 1-2	0R 1 3 0	DR 2 5 2 2	nds ToT 3 8 2 2	PF 4 2 1 5 3 1	FD 3 4 1 3 2	7 30 0 8 11 6	AS 2 0 0 0 5 0	<b>TO</b> 5 2 1 0	<b>ST</b> 3 1 0 2	Blo BS 0 2 0 0	s::No ba 0 1 1 0	+/- -1 -25 -21 -13 -19 12	1 <sup>st</sup> F 3 F 2 <sup>nd</sup> F 3	FG% 8PT% FT% FG% 8PT% FT%	8-31 2-14 4-6 12-25 5-14	25.8% 14.3% 66.7% 48.0% 35.7%
NO. 10 23 1 2 5 33	Name Hayden Brown Gregory "GG" Jacobi Wright Chico Carter, John Josh Gray Zachary Davis	Jackson II F G Jr. G son G	Min 19:29 33:37 3 19:18 3 38:22 3 37:57	FG M-A 1-4 10-21 0-1 3-8 2-11	3P M-A 1-3 4-8 0-0 1-6 1-9	FT M-A 4-6 6-8 0-0 1-2 6-6	OR 1 3 0 0 0	DR 2 5 2 2 6	nds ToT 3 8 2 2 6	PF 4 2 1 5 3	FD 3 4 1 1 3	7 30 0 8 11	AS 2 0 0 0 5	<b>TO</b> 5 2 1 0 1	ST 3 1 0 2 0	Blo BS 0 2 0 0 0 0	Cks BA 0 1 1 0 1	+/- -1 -25 -21 -13 -19	1 <sup>st</sup> F 3 F 2 <sup>nd</sup> F 3 F GM F	FG% 8PT% FT% FG% 8PT% FT%	8-31 2-14 4-6 12-25 5-14 15-18 20-56 7-28	25.8% 14.3% 66.7% 48.0% 35.7% 83.3%
NO. 10 23 1 2 5 33	Name Hayden Brown Gregory "GG" Jacobi Wright Chico Carter, « Meechie Johns Josh Gray	Jackson II F G Jr. G son G	Min 19:29 33:37 19:18 38:22 37:57 21:02	FG M-A 1-4 10-21 0-1 3-8 2-11 2-4	3P M-A 1-3 4-8 0-0 1-6 1-9 0-0	FT M-A 4-6 6-8 0-0 1-2 6-6 2-2	OR 1 3 0 0 0 5	DR 2 5 2 2 6 3	nds ToT 3 8 2 2 6 8	PF 4 2 1 5 3 1	FD 3 4 1 3 2	7 30 0 8 11 6	AS 2 0 0 0 5 0	<b>TO</b> 5 2 1 0 1 1	<b>ST</b> 3 1 0 2 0 0	Blo BS 0 2 0 0 0 0 0 0	cks BA 0 1 1 0 1 0	+/- -1 -25 -21 -13 -19 12	1 <sup>st</sup> F 3 F 2 <sup>nd</sup> F 3 F GM F 3	FG% 8PT% FG% 8PT% FT% FG% 8PT% FT%	8-31 2-14 4-6 12-25 5-14 15-18 20-56 7-28 19-24	25.8% 14.3% 66.7% 48.0% 35.7% 83.3% 35.7% 25.0% 79.2%
NO. 10 23 1 2 5 33 12	Name Hayden Brown Gregory "GG" Jacobi Wright Chico Carter, , Meechie Johns Josh Gray Zachary Davis Beniamin Bosr	Jackson II F G Jr. G son G mans-	Min 19:29 33:37 19:18 38:22 37:57 21:02 19:05	FG M-A 1-4 10-21 0-1 3-8 2-11 2-4 1-4	3P M-A 1-3 4-8 0-0 1-6 1-9 0-0 0-2	FT M-A 4-6 6-8 0-0 1-2 6-6 2-2 0-0	0R 1 3 0 0 0 5 0	DR 2 2 2 6 3 0	nds <u>TOT</u> 3 8 2 2 6 8 0	PF 4 2 1 5 3 1 4	FD 3 4 1 3 2 0	7 30 8 11 6 2	AS 2 0 0 5 0 1	<b>TO</b> 5 2 1 0 1 1 1	ST 3 1 0 2 0 0 0	Blo BS 0 2 0 0 0 0 0 0 0	s::No BA 0 1 1 0 1 0 1	+/- -1 -25 -21 -13 -19 12 3	1 <sup>st</sup> F 3 F 2 <sup>nd</sup> F 3 F GM F 3	FG% 8PT% FG% 8PT% FT% FG% 8PT% FT%	8-31 2-14 4-6 12-25 5-14 15-18 20-56 7-28 19-24	25.8% 14.3% 66.7% 48.0% 35.7% 83.3% 35.7% 25.0%
NO. 10 23 1 2 5 33 12 31	Name Hayden Brown Gregory "GG" Jacobi Wright Chico Carter, " Meechie Johns Josh Gray Zachary Davis Benjamin Bosr Verdonk Daniel Hankins	Jackson II F G Jr. G son G mans-	Min 19:29 33:37 3 19:18 38:22 37:57 21:02 19:05 06:13	FG M-A 1-4 10-21 0-1 3-8 2-11 2-4 1-4 0-0	3P M-A 1-3 4-8 0-0 1-6 1-9 0-0 0-2 0-0	FT M-A 4-6 6-8 0-0 1-2 6-6 2-2 0-0 0-0	0R 1 3 0 0 0 5 0 0	DR 2 5 2 2 6 3 0 2	nds ToT 3 8 2 2 6 8 0 2	PF 4 2 1 5 3 1 4 2	FD 3 4 1 3 2 0 1	7 30 8 11 6 2 0	AS 2 0 0 0 5 0 1 0	<b>TO</b> 5 2 1 0 1 1 1 2 2	ST 3 1 0 2 0 0 0 0 0	Blo BS 0 2 0 0 0 0 0 0 0 0 0 0	Cks BA 0 1 1 0 1 0 1 0	+/- -1 -25 -21 -13 -19 12 3 -3	1 <sup>st</sup> F 3 F 2 <sup>nd</sup> F 3 F GM F 3	FG% 8PT% FG% 8PT% FT% FG% 8PT% FT%	8-31 2-14 4-6 12-25 5-14 15-18 20-56 7-28 19-24	25.8% 14.3% 66.7% 48.0% 35.7% 83.3% 35.7% 25.0% 79.2%
NO. 10 23 1 2 5 33 12 31 30	Name Hayden Brown Gregory "GG" Jacobi Wright Chico Carter, s Meechie Johns Josh Gray Zachary Davis Benjamin Bosr Verdonk Daniel Hankins m	Jackson II F G Jr. G son G mans-	Min 19:29 33:37 3 19:18 38:22 37:57 21:02 19:05 06:13	FG M-A 1-4 10-21 0-1 3-8 2-11 2-4 1-4 0-0	3P M-A 1-3 4-8 0-0 1-6 1-9 0-0 0-2 0-0	FT M-A 4-6 6-8 0-0 1-2 6-6 2-2 0-0 0-0	0R 1 3 0 0 0 5 0 0 0 1 2	DR 2 5 2 2 6 3 0 2	nds ToT 3 8 2 2 6 8 0 2 1	PF 4 2 1 5 3 1 4 2 1 1 1 4 2 1 1 1 1 1 1 1 1 1 1 1 1	FD 3 4 1 3 2 0 1	7 30 8 11 6 2 0 2	AS 2 0 0 0 5 0 1 0	<b>TO</b> 5 2 1 0 1 1 1 2 2	ST 3 1 0 2 0 0 0 0 0	Blo BS 0 2 0 0 0 0 0 0 0 0 0 0	Cks BA 0 1 1 0 1 0 1 0	+/- -1 -25 -21 -13 -19 12 3 -3	1 <sup>st</sup> F 3 F 2 <sup>nd</sup> F 3 F GM F 3	FG% 8PT% FG% 8PT% FT% FG% 8PT% FT%	8-31 2-14 4-6 12-25 5-14 15-18 20-56 7-28 19-24	25.8% 14.3% 66.7% 48.0% 35.7% 83.3% 35.7% 25.0% 79.2%
NO. 10 23 1 2 5 33 12 31 30 Tear	Name Hayden Brown Gregory "GG" Jacobi Wright Chico Carter, s Meechie Johns Josh Gray Zachary Davis Benjamin Bosr Verdonk Daniel Hankins m	Jackson II F G Jr. G son G mans-	Min 19:29 33:37 3 19:18 38:22 37:57 21:02 19:05 06:13	FG M-A 1-4 10-21 0-1 3-8 2-11 2-4 1-4 0-0 1-3	<b>3P</b> <b>M-A</b> 1-3 4-8 0-0 1-6 1-9 0-0 0-2 0-0 0-0 0-0	FT M-A 4-6 6-8 0-0 1-2 6-6 2-2 0-0 0-0 0-0 0-0	0R 1 3 0 0 0 5 0 0 0 1 2	DR 2 5 2 2 6 3 0 2 0 2 0 1	nds TOT 3 8 2 2 6 8 0 2 1 3	PF 4 2 1 5 3 1 4 2 1	FD 3 4 1 1 3 2 0 1 1 1 1 1 1 1 1 1 1 1 1 1 1 1 1 1 1	7 30 8 11 6 2 0 2 0	AS 2 0 0 5 0 1 0 0 1 8	<b>TO</b> 5 2 1 0 1 1 1 1 2 0 1	ST 3 1 0 2 0 0 0 0 0 0 0 0 0 0 0 0 0	Blo BS 0 2 0 0 0 0 0 0 0 0 0 0 0 0 0	s::No basic	+/- -1 -25 -21 -13 -19 12 3 -3 -3 -8 -15	1 <sup>st</sup> F 3 F 2 <sup>nd</sup> F 3 F GM F 3	FG% 8PT% FG% 8PT% FT% FG% 8PT% FT%	8-31 2-14 4-6 12-25 5-14 15-18 20-56 7-28 19-24	25.8% 14.3% 66.7% 48.0% 35.7% 83.3% 35.7% 25.0% 79.2%
NO. 10 23 1 2 5 33 12 31 30 Tear	Name Hayden Brown Gregory "GG" Jacobi Wright Chico Carter, s Meechie Johns Josh Gray Zachary Davis Benjamin Bosr Verdonk Daniel Hankins m	Jackson II F G Jr. G son G mans-	Min 19:29 33:37 19:18 38:22 37:57 21:02 19:05 06:13 04:57	FG M-A 1-4 10-21 0-1 3-8 2-11 2-4 1-4 0-0 1-3	3P M-A 1-3 4-8 0-0 1-6 1-9 0-0 0-2 0-0 0-0 0-0 7-28	FT M-A 4-6 6-8 0-0 1-2 6-6 2-2 0-0 0-0 0-0 0-0 19-24	0R 1 3 0 0 0 5 0 0 1 2 12	DR 2 5 2 2 6 3 0 2 0 2 0 1 23	nds TOT 3 8 2 2 6 8 0 2 6 8 0 2 1 3 35	PF 4 2 1 5 3 1 4 2 1 2 2	FD 3 4 1 3 2 0 1 1 16	7 30 8 11 6 2 0 2 0 66	AS 2 0 0 0 5 0 1 0 0 0 8 Te	TO 5 2 1 0 1 1 1 2 0 1 1 1 4 wchn	ST 3 1 0 2 0 0 0 0 0 0 0 0 0 0 0 0 0	Blo BS 0 2 0 0 0 0 0 0 0 0 0 0 0 0 0	s::No ba 0 1 1 0 1 0 1 0 0 0 4 5::No	+/- -1 -25 -21 -13 -19 12 3 -3 -3 -8 -15	1 <sup>st</sup> F 3 F 2 <sup>nd</sup> F 3 F GM F 3	FG% 8PT% FG% 8PT% FT% FG% 8PT% FT%	8-31 2-14 4-6 12-25 5-14 15-18 20-56 7-28 19-24	25.8% 14.3% 66.7% 48.0% 35.7% 83.3% 35.7% 25.0% 79.2%
NO. 10 23 1 2 5 33 12 31 30 Tear Tota	Name Hayden Browr Gregory "GG" Jacobi Wright Chico Carter, Meechie Johns Josh Gray Zachary Davis Benjamin Bosr Verdonk Daniel Hankins n Is	Jackson II 6 G Jr. G son G mans- s-Sanford AUB 26 (2 <sup>nd</sup> 15:16	Min 19:29 33:37 19:18 38:22 37:57 21:02 19:05 06:13 04:57 U U 0 (1 <sup>st</sup>	FG M-A 1-4 10-21 0-1 3-8 2-11 2-4 1-4 0-0 1-3 20-56 SC 20:00)	3P M-A 1-3 4-8 0-0 1-6 1-9 0-0 0-2 0-0 0-0 0-0 7-28 Poin	FT M-A 4-6 6-8 0-0 1-2 6-6 2-2 0-0 0-0 0-0 0-0	0R 1 3 0 0 0 5 0 0 1 2 12	DR 2 5 2 2 6 3 0 2 0 2 0 1	nds TOT 3 8 2 2 6 8 0 2 1 3 35	PF 4 2 1 5 3 1 4 2 1	FD 3 4 1 3 2 0 1 1 16	7 30 8 11 6 2 0 2 0 66	AS 2 0 0 5 0 1 0 0 1 8	TO 5210011112200111122001111122001111111111	ST 3 1 0 2 0 0 0 0 0 0 0 0 0 0 0 0 0	Blo BS 0 2 0 0 0 0 0 0 0 0 0 0 0 0 0	s::No ba 0 1 1 0 1 0 1 0 1 0 0 4 s::No ba ba 0 1 0 0 0 0 0 0 0 0 0 0 0 0 0 0 0 0 0	+/- -1 -25 -21 -13 -19 12 3 -3 -3 -8 -15	1 <sup>st</sup> F 3 F 2 <sup>nd</sup> F 3 F GM F 3	FG% 8PT% FG% 8PT% FT% FG% 8PT% FT%	8-31 2-14 4-6 12-25 5-14 15-18 20-56 7-28 19-24	25.8% 14.3% 66.7% 48.0% 35.7% 83.3% 35.7% 25.0% 79.2%
NO. 10 23 1 2 5 33 12 31 30 Tear Tota Bigg	Name Hayden Browr Gregory "GG" Jacobi Wright Chico Carter, Meechie Johns Josh Gray Zachary Davis Benjamin Bosr Verdonk Daniel Hankins n Is	Jackson II F G Jr. G son G mans- s-Sanford AUB	Min 19:29 33:37 19:18 38:22 37:57 21:02 19:05 06:13 04:57 U U 0 (1 <sup>st</sup> )	FG M-A 1-4 10-21 0-1 3-8 2-11 2-4 1-4 0-0 1-3 20-56 SC	3P M-A 1-3 4-8 0-0 1-6 1-9 0-0 0-2 0-0 0-0 0-0 7-28 Poin	FT M-A 4-6 6-8 0-0 1-2 6-6 2-2 0-0 0-0 0-0 0-0 0-0 19-24 ts from	0R 1 3 0 0 0 5 0 0 1 2 12	DR 2 5 2 2 6 3 0 2 0 2 0 1 23 4	nds TOT 3 8 2 2 6 8 0 2 1 3 35 JB U 2 JB U	PF 4 2 1 5 3 1 4 2 1 2 3 SC	FD 3 4 1 1 3 2 0 1 1 16 P	7 30 8 11 6 2 0 2 0 66	AS 2 0 0 5 0 1 0 0 8 Te d by 1s	TO 5 2 1 0 1 1 1 2 0 1 1 1 4 echni 8 Periotat 2	ST 3 1 0 2 0 0 0 0 0 0 0 0 0 0 0 0 0	Blo BS 0 2 0 0 0 0 0 0 0 0 0 0 0 0 0	S::NO Cks BA 0 1 1 0 1 0 1 0 1 0 0 4 S::NO <b>ng</b> T	+/- -1 -25 -21 -13 -19 12 3 -3 -3 -8 -15	1 <sup>st</sup> F 3 F 2 <sup>nd</sup> F 3 F GM F 3	FG% 8PT% FG% 8PT% FT% FG% 8PT% FT%	8-31 2-14 4-6 12-25 5-14 15-18 20-56 7-28 19-24	25.8% 14.3% 66.7% 48.0% 35.7% 83.3% 35.7% 25.0% 79.2%
NO. 10 23 1 2 5 33 12 31 30 Tear Tota Bigg Besl	Name Hayden Browr Gregory "GG" Jacobi Wright Chico Carter, Meechie Johns Josh Gray Zachary Davis Benjamin Bosr Verdonk Daniel Hankins n Is	Jackson II F G Jr. G son G mans- s-Sanford AUB 26 (2 <sup>nd</sup> 15:16 7(1 <sup>st</sup> 17:09)	Min 19:29 33:37 19:18 38:22 37:57 21:02 19:05 06:13 04:57 U U 0 (1 <sup>st</sup> )	FG M-A 1-4 10-21 0-1 3-8 2-11 2-4 1-4 0-0 1-3 20-56 SC 20:00)	3P M-A 1-3 4-8 0-0 1-6 1-9 0-0 0-2 0-0 0-0 0-0 7-28 <b>Poin</b> Turn Pain	FT M-A 4-6 6-8 0-0 1-2 6-6 2-2 0-0 0-0 0-0 0-0 0-0 19-24 ts from	OR 1 3 0 0 0 5 0 0 1 2 12 12	DR 2 5 2 2 6 3 0 2 0 1 23 1 23 4	nds TOT 3 8 2 6 8 0 2 1 3 35 JB U 2 6 3	PF 4 2 1 5 3 1 4 2 1 2 3 5 5 5	FD 3 4 1 1 3 2 0 1 1 16 P	7 30 8 11 6 2 0 2 0 66	AS 2 0 0 5 0 1 0 0 8 Te d by	TO 5 2 1 0 1 1 1 2 0 1 1 1 4 echni 8 Periotat 2	ST 3 1 0 2 0 0 0 0 0 0 0 0 0 0 0 0 0	Bloo BS 0 2 0 0 0 0 0 0 0 0 0 0 0 0 0	S::NO Cks BA 0 1 1 0 1 0 1 0 1 0 0 4 S::NO <b>ng</b> T	+/- -1 -25 -21 -13 -19 12 3 -3 -3 -8 -15	1 <sup>st</sup> F 3 F 2 <sup>nd</sup> F 3 F GM F 3	FG% 8PT% FG% 8PT% FT% FG% 8PT% FT%	8-31 2-14 4-6 12-25 5-14 15-18 20-56 7-28 19-24	25.8% 14.3% 66.7% 48.0% 35.7% 83.3% 35.7% 25.0% 79.2%
NO. 10 23 1 2 5 33 12 31 30 Tear Tota Bigg Best	Name Hayden Browr Gregory "GG" Jacobi Wright Chico Carter, . Meechie Johns Josh Gray Zachary Davis Benjamin Bosr Verdonk Daniel Hankins n s gest lead I Scoring Run	Jackson II f G Jr. C son C son C s-Sanford AUB 26 (2 <sup>nd</sup> 15:16 7(1 <sup>st</sup> 17:09)	Min 19:29 33:37 19:18 38:22 19:05 06:13 04:57 U 0 (1 <sup>st</sup> 8(2 <sup>nd</sup>	FG M-A 1-4 10-21 0-1 3-8 2-11 2-4 1-4 0-0 1-3 20-56 SC 20:00)	3P M-A 1-3 4-8 0-0 1-6 1-9 0-0 0-2 0-0 0-0 0-0 7-28 7-28 Poin Turn Pain Secco	FT M-A 4-6 6-8 0-0 1-2 6-6 2-2 0-0 0-0 0-0 0-0 19-24 ts from iovers t	0R 1 3 0 0 0 5 0 0 1 2 12 12 12	DR 2 5 2 2 6 3 0 2 0 1 23 1 23 4	nds TOT 3 8 2 6 8 0 2 1 3 35 JB U 2 6 3 2 2 1 3 3 3 5 2 2 6 8 0 2 2 6 8 0 2 2 6 8 0 2 2 6 8 0 2 2 6 8 0 2 2 6 8 0 2 2 6 8 0 2 2 6 8 0 2 2 6 8 0 2 2 6 8 0 2 2 6 8 0 2 2 6 8 0 2 2 6 8 0 2 2 6 8 0 2 2 1 1 1 1 1 1 1 1 1 1 1 1 1	PF 4 2 1 5 3 1 4 2 1 2 3 1 2 3 5 5 2 0	FD 3 4 1 1 3 2 0 1 1 16	7 30 8 11 6 2 0 2 0 66	AS 2 0 0 5 0 1 0 0 8 Te d by 1s	TO 5 2 1 0 1 1 1 2 0 1 1 1 2 0 1 1 1 1 2 0 1 1 1 1 2 0 1 1 1 2 0 1 1 1 1 2 0 1 1 1 1 2 0 1 1 1 1 2 0 1 1 1 1 2 0 1 1 1 1 2 0 1 1 1 1 2 0 1 1 1 1 2 0 1 1 1 1 2 0 1 1 1 1 2 0 1 1 1 1 1 2 0 1 1 1 1 1 2 0 1 1 1 1 1 1 1 1 2 0 0 1 1 1 1 1 1 1 1 1 1 1 1 1	ST 3 1 0 2 0 0 0 0 0 0 0 0 0 0 0 0 0	Blo BS 0 2 0 0 0 0 0 0 0 0 0 0 0 0 0	S::No BA 0 1 1 0 1 0 1 0 0 4 8 5::No BA 0 1 0 0 4 5 5::No BA 0 1 1 0 0 1 1 0 1 0 1 0 1 1 0 1 0 1 1 0 1 1 0 1 1 0 1 1 0 1 1 0 1 1 0 1 1 0 1 1 0 1 1 0 1 1 0 1 1 0 1 1 1 0 1 1 1 0 1	+/- -1 -25 -21 -13 -19 12 3 -3 -3 -8 -15	1 <sup>st</sup> F 3 F 2 <sup>nd</sup> F 3 F GM F 3	FG% 8PT% FG% 8PT% FT% FG% 8PT% FT%	8-31 2-14 4-6 12-25 5-14 15-18 20-56 7-28 19-24	25.8% 14.3% 66.7% 48.0% 35.7% 83.3% 35.7% 25.0% 79.2%

## GAME 20 | TEXAS A&M 79, NO. 15 AUBURN 63

	-777					c	Tex	xas	ketbal A&N Neville	l at	Aul	burr								Gar	me Du	ne: 8:00 F ration: 2: ance: 9,1
-								2022-	23 Mer	n's Ba	skett	ball				Of	ficials	: Joe L	indsay, Chi	ick Jone	s, Mich	ael Robe
exas	s A&M - 79		Re	cord: 14																		
				FG	3P	FT		bou		Fo		тр	AS	то	ST	Blo		+/-		oting I		
	. Name		Min	M-A	M-A	M-A	OR		тот	PF			-	-	-	BS	BA		1 <sup>st</sup> FG		7-29	58.6%
15	Henry Coleman II			2-5	0-0	3-4	0	5	5	4	2	7	1	1	2	0	3	10	3P1		-11	54.5%
34	Julius Marble	F		4-7	0-0	1-2	1	2	3	3	1	9	0	2	1	0	1	-3	FT?		5-6	83.3%
0	Dexter Dennis	G	25:42	2-7	1-4	0-0	2	2	4	4	0	5	1	0	1	0	2	-5	2nd FG	6 9	-26	34.6%
4	Wade Taylor IV	G		6-9	3-5	0-0	0	2	2	4	0	15	4	4	1	0	1	10	3P1	% 1	1-8	12.5%
23	Tyrece Radford	G		8-17	3-7	11-12	3	6	9	1	7	30	2	1	1	0	2	9	FT	6 15	5-18	83.3%
11	Andersson Garcia	a	25:59	2-3	0-0	3-3	2	4	6	2	3	7	0	0	1	1	1	21	GM FG		6-55	47.3%
20	Andre Gordon		22:19	1-4	0-1	2-3	0	1	1	0	3	4	2	0	1	0	0	14	3P1		-19	36.8%
2	Hayden Hefner		13:48	1-3	0-2	0-0	0	1	1	0	2	2	1	1	0	0	0	21	FT?	6 20	)-24	83.3%
1	Khalen Robinson		01:01	0-0	0-0	0-0	0	0	0	0	0	0	0	0	0	0	0	3	D	ad Ball	Rebo	unds: 2,
Tear	m						1	1	2			0		0								
Tota	als			26-55	7-19	20-24	9	24	33	19	18	79	11	9	8	1	10	16				
. 0.0							Ţ		00	10	10		Te	chni	cal	Foul	-					
	ırn - 63		Re	cord: 16	5-4 (6-2 3P		Be	bou		For							s::N	ONE	Shi	otina I	By Pe	riod
Aubu			Re			2)				Foi		тр			cal ST	Blog	s::N		Sho	oting I	By Pe	riod 47.8%
lubu	ırn - 63 . Name	F	Min	FG	ЗP	2) FT			nds	Foi	JIS					Blog	s::N	ONE		6 11		
Aubu NO.	ırn - 63	F	Min 27:35	FG M-A	3P M-A	2) FT M-A	OR	DR	nds TOT	Fo	uls FD	ТР	AS	то	sт	Bloo	s::N cks BA	-/+	1 <sup>st</sup> FG	6 11 % 3	1-23	47.8% 27.3%
NO.	<b>Irn - 63</b> . <b>Name</b> Jaylin Williams	F	Min 27:35	FG M-A 3-5	3P M-A 0-2	FT M-A 2-3	OR 1	DR 2	nds TOT 3	For PF	uls FD 2	<b>TP</b>	<b>AS</b> 7	<b>то</b> 0	<b>ST</b> 0	Bloo BS	s::N ks BA 0	-/+	1 <sup>st</sup> FG 3P1	6 11 % 3 6 5	1-23 -11	47.8%
NO. 2 4	irn - 63 . Name Jaylin Williams Johni Broome	F	Min 27:35 33:26	FG M-A 3-5 6-12	3P M-A 0-2 0-0	FT M-A 2-3 4-7	OR 1 2	DR 2 5	nds TOT 3 7	For PF 2 3	JIS FD 2 6	<b>TP</b> 8 16	<b>AS</b> 7	<b>TO</b> 0 2	ST 0 0	Bloo BS 1 7	s::N ba 0 1	+/- -8 -11	1 <sup>st</sup> FG 3P1 FT	6 11 % 3 6 5 6 10	1-23 -11 5-8	47.8% 27.3% 62.5% 38.5%
NO. 2 4 1	rrn - 63 . Name Jaylin Williams Johni Broome Wendell Green Jr.	F G	Min 27:35 33:26 33:00 21:37	FG M-A 3-5 6-12 4-10	3P M-A 0-2 0-0 1-4	FT M-A 2-3 4-7 7-9	OR 1 2 0	DR 2 5 1	nds <u>тот</u> 3 7 1	For PF 2 3 4	<b>JIS</b> FD 2 6 5	<b>TP</b> 8 16 16	AS 7 0 5	<b>TO</b> 0 2 4	ST 0 2	Bloc BS 1 7 0	s::N bA 0 1 0	+/- -8 -11 -13	1 <sup>st</sup> FG 3P1 FT 2 <sup>nd</sup> FG	6 11 % 3 6 5 6 10 % 0	1-23 -11 5-8 0-26	47.8% 27.3% 62.5% 38.5% 0.0%
NO. 2 4 1 12	rrn - 63 Jaylin Williams Johni Broome Wendell Green Jr. Zep Jasper	F G G	Min 27:35 33:26 33:00 21:37	FG M-A 3-5 6-12 4-10 2-4	3P M-A 0-2 0-0 1-4 2-4	FT M-A 2-3 4-7 7-9 0-0	OR 1 2 0 0	DR 2 5 1	nds TOT 3 7 1 1	For PF 2 3 4 2	<b>JIS</b> FD 2 6 5 1	<b>TP</b> 8 16 16 6	AS 7 0 5 0	<b>TO</b> 0 2 4 0	ST 0 2 0	Bloc BS 1 7 0 0	s::N BA 0 1 0 0	+/- -8 -11 -13 -7	1 <sup>st</sup> FG 3P1 FT 2 <sup>nd</sup> FG 3P1	6 11 % 3 6 5 6 10 % 0 6 13	1-23 -11 5-8 0-26 0-5	47.8% 27.3% 62.5% 38.5% 0.0% 81.3%
NO. 2 4 1 12 22	rn - 63 Jaylin Williams Johni Broome Wendell Green Jr. Zep Jasper Allen Flanigan	F G G	Min 27:35 33:26 33:00 21:37 29:42	FG M-A 3-5 6-12 4-10 2-4 3-10	3P M-A 0-2 0-0 1-4 2-4 0-3	FT M-A 2-3 4-7 7-9 0-0 2-2	OR 1 2 0 0 1	DR 2 5 1 1 3	nds <u>TOT</u> 3 7 1 1 4	Foi PF 2 3 4 2 1	<b>JIS</b> FD 2 6 5 1 2	<b>TP</b> 8 16 16 6 8	AS 7 0 5 0 0	<b>TO</b> 2 4 0 0	ST 0 2 0 0	Bloc BS 1 7 0 0 0	s::N BA 0 1 0 0 0	+/- -8 -11 -13 -7 -16	1 <sup>st</sup> FG 3P1 FT 2 <sup>nd</sup> FG 3P1 FT	6 11 % 3 6 5 6 10 % 0 6 13 6 21	1-23 -11 5-8 0-26 0-5 3-16	47.8% 27.3% 62.5% 38.5% 0.0% 81.3% 42.9%
NO. 2 4 1 12 22 0	Irn - 63 Jaylin Williams Johni Broome Wendell Green Jr. Zep Jasper Allen Flanigan K.D. Johnson	F G G	Min 27:35 33:26 33:00 21:37 29:42 18:23	FG M-A 3-5 6-12 4-10 2-4 3-10 2-6	3P M-A 0-2 0-0 1-4 2-4 0-3 0-2	<b>FT</b> M-A 2-3 4-7 7-9 0-0 2-2 1-1	OR 1 2 0 0 1 2	DR 2 5 1 1 3 1	nds TOT 3 7 1 1 4 3	Foi PF 2 3 4 2 1 3	<b>FD</b> 2 6 5 1 2 1	<b>TP</b> 8 16 16 6 8 5	AS 7 0 5 0 0 1	TO 2 4 0 3	ST 0 2 0 0 0	Bloc BS 1 7 0 0 0 0 0	s::N ba 0 1 0 0 0 0 0 0	+/- -8 -11 -13 -7 -16 -9	1 <sup>st</sup> FG 3PT FT 2 <sup>nd</sup> FG 3PT FT GM FG	6 11 % 3 6 5 6 10 % 0 6 13 6 21 % 3	1-23 -11 5-8 0-26 0-5 3-16 1-49	47.8% 27.3% 62.5% 38.5% 0.0% 81.3% 42.9%
NO. 2 4 1 12 22 0 44	Irn - 63 Jaylin Williams Johni Broome Wendell Green Jr. Zep Jasper Allen Flanigan K.D. Johnson Dylan Cardwell	F G G	Min 27:35 33:26 33:00 21:37 29:42 18:23 06:34	FG M-A 3-5 6-12 4-10 2-4 3-10 2-6 0-0	3P M-A 0-2 0-0 1-4 2-4 0-3 0-2 0-0	FT M-A 2-3 4-7 7-9 0-0 2-2 1-1 0-0	OR 1 2 0 0 1 2 0	DR 2 5 1 1 3 1 0	nds <u>TOT</u> 3 7 1 1 4 3 0	For PF 2 3 4 2 1 3 2	uls FD 2 6 5 1 2 1 0	<b>TP</b> 8 16 16 6 8 5 0	AS 7 0 5 0 0 1 0	TO 2 4 0 3 3	ST 0 2 0 0 0 0	Bloc BS 1 7 0 0 0 0 0 2	s::N ba 0 1 0 0 0 0 0 0 0 0	+/- -8 -11 -13 -7 -16 -9 -5	1 <sup>st</sup> FG' 3P1 FT' 2 <sup>nd</sup> FG' 3P1 FT' GM FG' 3P1 FT'	6 11 % 3 6 5 6 10 % 0 6 13 6 21 % 3 6 18	1-23 -11 5-8 0-26 0-5 3-16 1-49 -16 3-24	47.8% 27.3% 62.5% 38.5% 0.0% 81.3% 42.9% 18.8% 75.0%
NO. 2 4 12 22 0 44 5	rm - 63 Jaylin Williams Johni Broome Wendell Green Jr. Zep Jasper Allen Flanigan K.D. Johnson Dylan Cardwell Chris Moore	F G G	Min 27:35 33:26 33:00 21:37 29:42 18:23 06:34 12:25	FG M-A 3-5 6-12 4-10 2-4 3-10 2-6 0-0 0-0 0-0	3P M-A 0-2 0-0 1-4 2-4 0-3 0-2 0-0 0-0 0-0	FT M-A 2-3 4-7 7-9 0-0 2-2 1-1 0-0 0-0	OR 1 2 0 1 2 0 1 2 0 0 0	DR 2 5 1 1 3 1 0 1	nds TOT 3 7 1 1 4 3 0 1	For PF 2 3 4 2 1 3 2 1 3 2	uls FD 2 6 5 1 2 1 0 0	<b>TP</b> 8 16 16 6 8 5 0	AS 7 0 5 0 0 1 0 0	TO 2 4 0 3 3 1	ST 0 2 0 0 0 0 0 0 0	Bloc BS 1 7 0 0 0 0 0 2 0	<pre>s::N base: ba</pre>	+/- -8 -11 -13 -7 -16 -9 -5 -8	1 <sup>st</sup> FG' 3P1 FT' 2 <sup>nd</sup> FG' 3P1 FT' GM FG' 3P1 FT'	6 11 % 3 6 5 6 10 % 0 6 13 6 21 % 3 6 18	1-23 -11 5-8 0-26 0-5 3-16 1-49 -16 3-24	47.8% 27.3% 62.5% 38.5% 0.0% 81.3% 42.9% 18.8% 75.0%
NO. 2 4 1 12 22 0 44 5 3	rm - 63 Jaylin Williams Johni Broome Wendell Green Jr. Zep Jasper Allen Flanigan Dylan Cardwell Chris Moore Tre Donaldson Lior Berman	F G G	Min 27:35 33:26 33:00 21:37 29:42 18:23 06:34 12:25 07:00	FG M-A 3-5 6-12 4-10 2-4 3-10 2-6 0-0 0-0 0-0 0-0 0-0	3P M-A 0-2 0-0 1-4 2-4 0-3 0-2 0-0 0-0 0-0 0-0	FT M-A 2-3 4-7 7-9 0-0 2-2 1-1 0-0 0-0 2-2	OR 1 2 0 0 1 2 0 0 0 0 0 0	DR 2 5 1 1 3 1 0 1 0 1 0	nds <u>ToT</u> 3 7 1 1 4 3 0 1 0	For PF 2 3 4 2 1 3 2 1 0	uls FD 2 6 5 1 2 1 0 0 1	<b>TP</b> 8 16 16 6 8 5 0 0 2	AS 7 0 5 0 0 1 0 0 0	TO 2 4 0 3 3 1 0	ST 0 2 0 0 0 0 0 0 0 0 0 0 0	Bloc BS 1 7 0 0 0 0 0 2 0 0 0 0	CKS BA 0 1 0 0 0 0 0 0 0 0 0 0 0 0	+/- -8 -11 -13 -7 -16 -9 -5 -5 -8 -3	1 <sup>st</sup> FG' 3P1 FT' 2 <sup>nd</sup> FG' 3P1 FT' GM FG' 3P1 FT'	6 11 % 3 6 5 6 10 % 0 6 13 6 21 % 3 6 18	1-23 -11 5-8 0-26 0-5 3-16 1-49 -16 3-24	47.8% 27.3% 62.5% 38.5% 0.0% 81.3% 42.9% 18.8% 75.0%
Aubu 2 4 12 22 0 44 5 3 24	rrn - 63 Jaylin Williams Johni Broome Wendell Green Jr. Zep Jasper Allen Flanigan K.D. Johnson Dylan Cardwell Chris Moore Tre Donaldson Lior Berman m	F G G	Min 27:35 33:26 33:00 21:37 29:42 18:23 06:34 12:25 07:00	FG M-A 3-5 6-12 4-10 2-4 3-10 2-6 0-0 0-0 0-0 0-0 0-0	3P M-A 0-2 0-0 1-4 2-4 0-3 0-2 0-0 0-0 0-0 0-0	P) FT M-A 2-3 4-7 7-9 0-0 2-2 1-1 0-0 0-0 2-2 0-0 2-2 0-0	OR 1 2 0 1 2 0 0 0 0 0 0 1 1 2 0 0 1 2 0 1 2 0 1 2 0 1 2 0 1 2 0 1 2 0 1 2 0 1 2 0 0 1 2 0 1 2 0 0 1 2 0 0 1 2 0 0 1 2 0 0 1 2 0 0 1 1 2 0 0 1 1 2 0 0 1 1 2 0 0 1 1 2 0 0 1 1 2 0 0 1 1 2 0 0 1 1 2 0 0 1 1 2 0 1 1 2 0 0 1 1 2 0 1 1 2 0 0 1 1 2 0 0 1 1 1 2 0 0 1 1 1 2 0 0 1 1 1 1 1 1 1 1 1 1 1 1 1	DR 2 5 1 1 3 1 0 1 0 4	nds TOT 3 7 1 1 4 3 0 1 0 4 0 4	For PF 2 3 4 2 1 3 2 1 0	<b>JIS</b> <b>FD</b> 2 6 5 1 2 1 0 0 1 0	TP 8 16 6 8 5 0 0 2 2	AS 7 0 5 0 0 1 0 0 0	TO 2 4 0 3 3 1 0 0	ST 0 2 0 0 0 0 0 0 0 0 0 0 0	Bloc BS 1 7 0 0 0 0 0 2 0 0 0 0	CKS BA 0 1 0 0 0 0 0 0 0 0 0 0 0 0	+/- -8 -11 -13 -7 -16 -9 -5 -5 -8 -3	1 <sup>st</sup> FG' 3P1 FT' 2 <sup>nd</sup> FG' 3P1 FT' GM FG' 3P1 FT'	6 11 % 3 6 5 6 10 % 0 6 13 6 21 % 3 6 18	1-23 -11 5-8 0-26 0-5 3-16 1-49 -16 3-24	47.8% 27.3% 62.5% 38.5% 0.0% 81.3% 42.9% 18.8%
NO. 2 4 1 12 22 0 44 5 3 24 Tear	rrn - 63 Jaylin Williams Johni Broome Wendell Green Jr. Zep Jasper Allen Flanigan K.D. Johnson Dylan Cardwell Chris Moore Tre Donaldson Lior Berman m	F G G	Min 27:35 33:26 33:00 21:37 29:42 18:23 06:34 12:25 07:00	FG M-A 3-5 6-12 4-10 2-4 3-10 2-4 3-10 2-6 0-0 0-0 0-0 0-0 1-2	3P M-A 0-2 0-0 1-4 2-4 0-3 0-2 0-0 0-0 0-0 0-0 0-1	P) FT M-A 2-3 4-7 7-9 0-0 2-2 1-1 0-0 0-0 2-2 0-0 2-2 0-0	OR 1 2 0 1 2 0 0 0 0 0 0 1 1 2 0 0 1 2 0 1 2 0 1 2 0 1 2 0 1 2 0 1 2 0 1 2 0 1 2 0 0 1 2 0 1 2 0 0 1 2 0 0 1 2 0 0 1 2 0 0 1 2 0 0 1 1 2 0 0 1 1 2 0 0 1 1 2 0 0 1 1 2 0 0 1 1 2 0 0 1 1 2 0 0 1 1 2 0 0 1 1 2 0 1 1 2 0 0 1 1 2 0 1 1 2 0 0 1 1 2 0 0 1 1 1 2 0 0 1 1 1 2 0 0 1 1 1 1 1 1 1 1 1 1 1 1 1	DR 2 5 1 1 3 1 0 1 0 4 3	nds <u>TOT</u> 3 7 1 1 4 3 0 1 0 4 4 4 4	For PF 2 3 4 2 1 3 2 1 0 0	<b>JIS</b> <b>FD</b> 2 6 5 1 2 1 0 0 1 0	<b>TP</b> 8 16 6 8 5 0 0 2 2 0	AS 7 0 5 0 0 1 0 0 0 1 1 1 1 4	TO 0 2 4 0 3 3 1 0 0 0 13	ST 0 2 0 0 0 0 0 0 0 0 1 3	Bloc BS 1 7 0 0 0 0 0 2 0 0 0 0 0 0 0	s::N baseline	+/- -8 -11 -13 -7 -16 -9 -5 -5 -8 -3 0 -16	1 <sup>st</sup> FG' 3P1 FT' 2 <sup>nd</sup> FG' 3P1 FT' GM FG' 3P1 FT'	6 11 % 3 6 5 6 10 % 0 6 13 6 21 % 3 6 18	1-23 -11 5-8 0-26 0-5 3-16 1-49 -16 3-24	47.8% 27.3% 62.5% 38.5% 0.0% 81.3% 42.9% 18.8% 75.0%
NO. 2 4 1 12 22 0 44 5 3 24 Tear	rrn - 63 Jaylin Williams Johni Broome Wendell Green Jr. Zep Jasper Allen Flanigan K.D. Johnson Dylan Cardwell Chris Moore Tre Donaldson Lior Berman m	F G G	Min 27:35 33:26 33:00 21:37 29:42 18:23 06:34 12:25 07:00	FG M-A 3-5 6-12 4-10 2-4 3-10 2-6 0-0 0-0 0-0 0-0 0-0 1-2 21-49	3P M·A 0·2 0·0 1·4 2·4 0·3 0·2 0·0 0·0 0·0 0·0 0·1 3-16	FT M-A 2-3 4-7 7-9 0-0 2-2 1-1 0-0 2-2 1-1 0-0 0-0 2-2 0-0 18-24	0R 1 2 0 0 1 2 0 0 0 0 0 0 1 7	DR 2 5 1 1 3 1 0 1 0 4 3 21	nds TOT 3 7 1 1 4 3 0 1 0 4 4 28	For PF 2 3 4 2 1 3 2 1 0 0 18	<b>JIS</b> <b>FD</b> 2 6 5 1 2 1 0 0 1 0 1 0 1 8	<b>TP</b> 8 16 6 8 5 0 2 2 0 63	AS 7 0 5 0 0 1 0 0 0 1 1 14 14	TO 0 2 4 0 3 3 1 0 0 0 13 cchn	ST 0 2 0 0 0 0 0 0 0 0 0 1 3 (cal	Bloc BS 1 7 0 0 0 0 0 2 0 0 0 0 0 0 0 5 0 0 0 0 7 0 0 0 5 7 7 0 0 0 7 7 0 0 0 7 7 0 0 7 7 0 0 7 7 9 7 7 9 7 9	s::N basic bas	+/- -8 -11 -13 -7 -16 -9 -5 -5 -8 -3 0 -16	1 <sup>st</sup> FG' 3P1 FT' 2 <sup>nd</sup> FG' 3P1 FT' GM FG' 3P1 FT'	6 11 % 3 6 5 6 10 % 0 6 13 6 21 % 3 6 18	1-23 -11 5-8 0-26 0-5 3-16 1-49 -16 3-24	47.8% 27.3% 62.5% 38.5% 0.0% 81.3% 42.9% 18.8% 75.0%
NO. 2 4 1 22 22 0 44 5 3 24 Tear Tota	rrn - 63 Name Jaylin Williams Johni Broome Wendell Green Jr. Zep Jasper Allen Flanigan Dylan Cardwell Chris Moore Tre Donaldson Lior Berman m	G G	Min 27:35 33:26 33:00 21:37 29:42 18:23 06:34 12:25 07:00 10:18 <b>AU</b>	FG M-A 3-5 6-12 4-10 2-4 3-10 2-6 0-0 0-0 0-0 1-2 21-49 8	3P M-A 0-2 0-0 1-4 2-4 0-3 0-2 0-0 0-0 0-0 0-0 0-1 3-16 Point	FT M-A 2-3 4-7 7-9 0-0 2-2 1-1 0-0 2-2 1-1 0-0 2-2 0-0 18-24 18-24 ts from	0R 1 2 0 0 1 2 0 0 0 0 0 0 1 7	DR 2 5 1 1 3 1 0 1 0 4 3 21 TA	nds TOT 3 7 1 1 4 3 0 1 0 4 4 28 M AI	For PF 2 3 4 2 1 3 2 1 0 0 18 JB	<b>JIS</b> <b>FD</b> 2 6 5 1 2 1 0 0 1 0 1 0 1 8	<b>TP</b> 8 16 6 8 5 0 2 2 0 63	AS 7 0 5 0 0 1 0 0 1 1 14 14 Te	TO 0 2 4 0 3 3 1 0 0 0 13 cchni Perio	ST 0 2 0 0 0 0 0 0 0 0 0 1 3 ical	Bloc BS 1 7 0 0 0 0 0 0 0 0 0 0 0 0 0	s::N BA 0 1 0 0 0 0 0 0 0 0 0 0 0 0 0	+/- -8 -11 -13 -7 -16 -9 -5 -5 -8 -3 0 -16	1 <sup>st</sup> FG' 3P1 FT' 2 <sup>nd</sup> FG' 3P1 FT' GM FG' 3P1 FT'	6 11 % 3 6 5 6 10 % 0 6 13 6 21 % 3 6 18	1-23 -11 5-8 0-26 0-5 3-16 1-49 -16 3-24	47.8% 27.3% 62.5% 38.5% 0.0% 81.3% 42.9% 18.8% 75.0%
NO. 2 4 1 22 2 2 2 2 2 4 5 3 24 7 6 ar Tota Bigg	rm - 63 Name Jaylin Willams Johni Broome Wendell Green Jr. Zep Jasper Alten Flanigan K.D. Johnson Dytan Cardwell Chris Moore Tre Donaldson Lior Berman m als gest lead 16	TAM (2nd 0:03)	Min 27:35 33:26 33:00 21:37 29:42 18:23 06:34 12:25 07:00 10:18 <b>AU</b>	FG M-A 3-5 6-12 4-10 2-4 3-10 2-6 0-0 0-0 0-0 1-2 21-49 8 7:41)	3P M·A 0·2 0·0 1·4 2·4 0·3 0·2 0·0 0·0 0·0 0·0 0·1 3-16	FT M-A 2-3 4-7 7-9 0-0 2-2 1-1 0-0 2-2 1-1 0-0 2-2 0-0 18-24 18-24	0R 1 2 0 0 1 2 0 0 0 0 0 0 1 7	DR 2 5 1 1 3 1 0 1 0 4 3 21	nds TOT 3 7 1 1 4 3 0 1 0 4 4 28 M AI	For PF 2 3 4 2 1 3 2 1 0 0 18	LIS FD 2 6 5 1 2 1 0 0 1 0 1 0 1 8	TP 8 16 16 6 8 5 0 0 2 2 0 63 eriod	AS 7 0 5 0 0 1 0 0 0 1 1 4 14 Te	TO 0 2 4 0 3 3 1 0 0 0 13 Chni Periot t 2r	ST 0 2 0 0 0 0 0 0 0 0 1 3 ical d S nd	Bloc BS 1 7 0 0 0 0 2 0 0 0 0 0 0 0 0 0 0 0 7 0 0 0 0	s::N BA 0 1 0 0 0 0 0 0 0 0 0 0 0 0 0	+/- -8 -11 -13 -7 -16 -9 -5 -5 -8 -3 0 -16	1 <sup>st</sup> FG' 3P1 FT' 2 <sup>nd</sup> FG' 3P1 FT' GM FG' 3P1 FT'	6 11 % 3 6 5 6 10 % 0 6 13 6 21 % 3 6 18	1-23 -11 5-8 0-26 0-5 3-16 1-49 -16 3-24	47.8% 27.3% 62.5% 38.5% 0.0% 81.3% 42.9% 18.8% 75.0%
NO. 2 4 1 22 0 44 5 3 24 5 3 24 Tear Tota Bigg	rm - 63 Name Jaylin Willams Johni Broome Wendell Green Jr. Zep Jasper Alten Flanigan K.D. Johnson Dytan Cardwell Chris Moore Tre Donaldson Lior Berman m als gest lead 16	TAM (2 <sup>nd</sup> 0:03) 1 <sup>st</sup> 8:27)	Min 27:35 33:26 33:00 21:37 29:42 18:23 06:34 12:25 07:00 10:18 AUI 8 (1 <sup>st</sup> 1 10(1 <sup>st</sup> 1	FG M-A 3-5 6-12 4-10 2-4 3-10 2-6 0-0 0-0 0-0 1-2 21-49 8 7:41)	3P M-A 0-2 0-0 1-4 2-4 0-3 0-2 0-0 0-0 0-0 0-0 0-1 3-16 Point Turne Paint	FT M-A 2-3 4-7 7-9 0-0 2-2 1-1 0-0 2-2 1-1 0-0 2-2 0-0 18-24 18-24	0R 1 2 0 0 1 2 0 0 0 0 0 0 1 7	DR 2 5 1 1 3 1 0 1 0 1 0 4 3 21 TAI 16 34	nds TOT 3 7 1 1 4 3 0 1 1 4 3 0 1 0 4 4 28 M AI	For PF 2 3 4 2 1 3 2 1 0 0 18 JB 6	LIS FD 2 6 5 1 2 1 0 0 1 0 1 0 1 8	<b>TP</b> 8 16 6 8 5 0 2 2 0 63	AS 7 0 5 0 0 1 0 0 1 1 14 14 Te	TO 0 2 4 0 3 3 1 0 0 0 13 Chni Periot t 2r	ST 0 2 0 0 0 0 0 0 0 0 0 1 3 ical	Bloc BS 1 7 0 0 0 0 0 0 0 0 0 0 0 0 0	s::N BA 0 1 0 0 0 0 0 0 0 0 0 0 0 0 0	+/- -8 -11 -13 -7 -16 -9 -5 -5 -8 -3 0 -16	1 <sup>st</sup> FG' 3P1 FT' 2 <sup>nd</sup> FG' 3P1 FT' GM FG' 3P1 FT'	6 11 % 3 6 5 6 10 % 0 6 13 6 21 % 3 6 18	1-23 -11 5-8 0-26 0-5 3-16 1-49 -16 3-24	47.8% 27.3% 62.5% 38.5% 0.0% 81.3% 42.9% 18.8% 75.0%
NO. 2 4 1 22 0 44 5 3 24 Tear Tota Bigg	rm - 63 Name Jaylin Williams Johni Broome Wendell Green Jr. Zep Jasper Allen Flanigan K.D. Johnson Dylan Cardwell Chris Moore Tre Donaldson Lior Berman m als pest lead 16-1 t Scoring Run 9	TAM (2 <sup>nd</sup> 0:03) 1 <sup>st</sup> 8:27)	Min 27:35 33:26 33:00 21:37 29:42 18:23 06:34 12:25 07:00 10:18 AUI 8 (1 <sup>st</sup> 1 10(1 <sup>st</sup> 1	FG M-A 3-5 6-12 4-10 2-4 3-10 2-6 0-0 0-0 0-0 1-2 21-49 8 7:41)	3P M-A 0-2 0-0 1-4 2-4 0-3 0-2 0-0 0-0 0-0 0-0 0-0 0-1 3-16 Point Turne Paint Seco	PT M-A 2-3 4-7 7-9 0-0 2-2 2-2 1-1 0-0 0-0 2-2 0-0 18-24 is from overs	0R 1 2 0 0 1 2 0 0 0 0 0 0 1 7 n n n n	DR 2 5 1 1 3 1 0 1 0 1 0 4 3 21 TAI 16 34	nds TOT 3 7 1 1 4 3 0 1 1 0 1 0 4 4 28 M AI	For PF 2 3 4 2 1 3 2 1 0 0 18 JB 6 14	UIS FD 2 6 5 1 2 1 0 0 1 0 1 8	TP 8 16 16 6 8 5 0 0 2 2 0 63 eriod	AS 7 0 5 0 0 1 0 0 0 1 1 4 14 Te	TO 0 2 4 0 3 3 1 0 0 0 13 echni 2 r 3 2 4 0 0 3 3 1 0 0 0 13 echni 2 1 0 0 13 13 10 10 10 10 10 10 10 10 10 10	ST 0 2 0 0 0 0 0 0 0 0 1 3 ical d S nd	Bloc BS 1 7 0 0 0 0 0 2 0 0 0 0 0 0 0 0 0 0 7 0 0 0 0	s::N BA 0 1 0 0 0 0 0 0 0 0 0 0 0 0 0	+/- -8 -11 -13 -7 -16 -9 -5 -5 -8 -3 0 -16	1 <sup>st</sup> FG' 3P1 FT' 2 <sup>nd</sup> FG' 3P1 FT' GM FG' 3P1 FT'	6 11 % 3 6 5 6 10 % 0 6 13 6 21 % 3 6 18	1-23 -11 5-8 0-26 0-5 3-16 1-49 -16 3-24	47.8% 27.3% 62.5% 38.5% 0.0% 81.3% 42.9% 18.8% 75.0%

# 2022 | 23 BOX SCORES

## GAME 21 | WEST VIRGINIA 80, NO. 15 AUBURN 77

N	ZAA						Aut 18/23	wvu	iketbal 1 <b>at V</b> Coliseu -23 Mer	Ves m, M	t Vi organ	rgin 1town,	ia				Officia	le: Ga	v Maxwell, R	Ga A	me Du ttenda	e: 12:00 ration: 2 nce: 14,
lubu	rn - 77		Re	cord: 16			-			_											,	
NO	Name		Min	FG M-A	3P M-A	FT M-A			nds TOT	Fo		ΤР	AS	то	ST	Blo	CKS	+/-	1 <sup>st</sup> FG%	oting	By Pe 1-27	40.7
2	Javlin Williams	F	32:07	M-A 7-11	1-3	M-A 3-4	1 1	4	5	2	2	18	1	1	1	в5 1	0	-5	1 <sup>34</sup> FG3		2.9	22.2
4	Johni Broome		27:33	7-12	0-0	1-1	1	6	7	5	1	15	5	1	0	1	1	8	SP1		2-9 5-8	62.5
1	Wendell Green Jr	G	29:41	2-10	1-5	4-4	0	2	2	2	2	9	5	4	1	0	0	-3	and FG%		3-32	56.3
12	Zep Jasper			0-1	0-0	0-0	0	0	0	0	0	0	0	0	1	0	0	-5	2 <sup>110</sup> PG 3		-32 -10	40.0
22	Allen Flanigan		30:18	4-9	1-4	4-5	2	2	4	4	3	13	0	4	1	0	1	-3	5PT FT%		-10	40.0
0	K.D. Johnson		24:00	4-9	1-5	1-3	1	2	3	3	3	10	1	2	3	0	0	2	GM EG%		9-59	49.2
5	Chris Moore		07:53	0-0	0-0	0-0	2	0	2	1	0	0	0	1	0	1	0	2	3PT		-19	49.4
44	Dylan Cardwell		12:21	1-1	0-0	0-0	0	3	3	3	1	2	2	0	0	0	0	-10	FT%		3-18	72.2
24	Lior Berman		09.48	1-2	1-1	0-0	0	0	0	1	0	3	0	0	0	0	0	-1	Do	ad Ball	Doho	
3	Tre Donaldson		10:19	3-4	1-1	0-1	0	2	2	0	1	7	1	0	0	0	0	0	De	au baii	nebu	unus.
Геа	n			• ·		• ·	2	1	3			0		0								
Fota	ls			29-59	6-19	13-18	9	22	31	21	13	77	15	13	7	3	2	-3				
Tota	ls			29-59	6-19	13-18	9	22	31	21	13	77	-		7 ical	÷	2 <b>ls:</b> :N	-				
			Re	29-59		13-18	9	22	31	21	13	77	-		7 ical	÷	_	-				
	lls Virginia - 80		Re			13-18 FT			31 Inds		13 uls		Te	chn	1	Fou	_	ONE	Sho	oting	By Pe	riod
/est			Re	cord: 13	3-8		Re	bou		Fo		77 TP	Te		1	Fou	- Is::N	-	Sho 1 <sup>st</sup> FG%		By Pe	riod
/est	Virginia - 80	F		cord: 13 FG	3-8 3P	FT	Re	bou	inds	Fo	uls		Te	chn	1	Fou	ls::N	ONE		. 15		
/est	Virginia - 80 Name		Min	FG M-A	3-8 3P M-A	FT M-A	Re	bou	Inds TOT	Fo	uls FD	тр	Te	TO	ST	Fou Blo BS	Is::N ocks BA	•/-	1 <sup>st</sup> FG%	5 15 % 3	5-27	55.6
Vest	Virginia - 80 Name Emmitt Matthews Jr.		Min 31:18	Cord: 13 FG M-A 2-8	3-8 M-A 0-2	FT M-A 2-2	Re OR	bou DR 2	inds TOT 3	Fo PF	uls FD	<b>TP</b>	Te AS 1	TO 1	<b>ST</b> 0	Fou Blo BS 0	Is::N ocks BA 0	ONE +/- 1	1 <sup>st</sup> FG% 3PT	5 15 % 3	5-27 3-7	55.6 42.9
/est NO. 1 3	Virginia - 80 Name Emmitt Matthews Jr. Tre Mitchell	F	Min 31:18 29:05	FG M-A 2-8 2-8	3P M-A 0-2 0-1	FT M-A 2-2 0-0	Re OR 1 0	DR 2	Inds TOT 3 1	Fo PF 1 3	uls FD 1	<b>TP</b> 6 4	<b>AS</b> 1 2	TO 1 2	ST 0 0	Fou Blo BS 0 0	Is::N DCks BA 0 2	+/- 1 4	1 <sup>st</sup> FG% 3PT FT%	5 15 % 3 12 5 10	5-27 3-7 2-13	55.6 42.9 92.3 37.0
/est NO. 1 3 15	Virginia - 80 Name Emmitt Matthews Jr. Tre Mitchell Jimmy Bell Jr.	F F G	Min 31:18 29:05 29:00	Cord: 13 FG M-A 2-8 2-8 5-7	3-8 M-A 0-2 0-1 0-0	FT M-A 2-2 0-0 5-5	Re OR 1 3	2 1 4	<b>Inds</b> TOT 3 1 7	Fo PF 1 3 1	uls FD 1 1 3	TP 6 4 15 7 31	<b>AS</b> 1 2 0	TO 1 2 1	ST 0 3	Fou Blo BS 0 0 0	DCks BA 0 2 0	+/- 1 4 4	1 <sup>st</sup> FG% 3PT FT% 2 <sup>nd</sup> FG%	5 15 % 3 12 5 10 % 6	5-27 3-7 2-13 0-27	55.6 42.9 92.3
/est 1 3 15 0	Virginia - 80 Name Emmitt Matthews Jr. Tre Mitchell Jimmy Bell Jr. Kedrian Johnson Erik Stevenson Mohamed Wague	F F G	Min 31:18 29:05 29:00 21:19	FG M-A 2-8 2-8 5-7 2-3	3P M-A 0-2 0-1 0-0 1-2	FT M-A 2-2 0-0 5-5 2-4	Re OR 1 3 1	2 1 4	unds TOT 3 1 7 2	Fo PF 1 3 1 4	uls FD 1 3 5	<b>TP</b> 6 4 15 7	<b>AS</b> 1 2 0 6	TO 1 2 1 2	ST 0 0 3 2	<b>Bio</b> Bio Bio Bio Bio Bio Bio Bio Bio Bio Bio	DCks BA 0 2 0 0	+/- 1 4 5	1 <sup>st</sup> FG% 3PT FT% 2 <sup>nd</sup> FG% 3PT	5 15 % 3 12 5 10 % 6 9	5-27 3-7 2-13 0-27 -13	55.6 42.9 92.3 37.0 46.2
/est 1 3 15 0 10	Virginia - 80 Name Emmitt Matthews Jr. Tre Mitchell Jimmy Bell Jr. Kedrian Johnson Erik Stevenson	F F G	Min 31:18 29:05 29:00 21:19 37:55	Cord: 13 FG M-A 2-8 2-8 5-7 2-3 10-17	3P M-A 0-2 0-1 0-0 1-2 7-10	FT M-A 2-2 0-0 5-5 2-4 4-5	Re OR 1 0 3 1 1 1	2 1 4 5	<b>inds</b> TOT 3 1 7 2 6	Fo PF 1 3 1 4 0	uls FD 1 1 3 5 5	TP 6 4 15 7 31	<b>AS</b> 1 2 0 6 3	TO 1 2 1 2 2	ST 0 3 2 1	Fou Blo BS 0 0 0 0 0 0 0	0 2 0 0 0 0	+/- 1 4 5 3	1 <sup>st</sup> FG% 3PT FT% 2 <sup>nd</sup> FG% 3PT FT%	5 15 % 3 12 5 10 % 6 9 9 5 25	5-27 3-7 2-13 0-27 -13 -12	55.6 42.9 92.3 37.0 46.2 75
NO. 1 3 15 0 10 11	Virginia - 80 Name Emmitt Matthews Jr. Tre Mitchell Jimmy Bell Jr. Kedrian Johnson Erik Stevenson Mohamed Wague	F F G	Min 31:18 29:05 29:00 21:19 37:55 07:11	<b>FG</b> M-A 2-8 2-8 5-7 2-3 10-17 1-1	3-8 3P M-A 0-2 0-1 0-0 1-2 7-10 0-0	FT M-A 2-2 0-0 5-5 2-4 4-5 0-0	Re OR 1 3 1 1 0	DR 2 1 4 1 5 1	<b>Inds</b> TOT 3 1 7 2 6 1	Fo PF 1 3 1 4 0	uls FD 1 3 5 5 0	TP 6 4 15 7 31 2	<b>AS</b> 1 2 0 6 3 0	TO 1 2 1 2 2 0	ST 0 0 3 2 1 0	Fou Blo BS 0 0 0 0 0 0 0 0 0	DCks BA 0 2 0 0 0 0 0	+/- 1 4 5 3 0	1 <sup>st</sup> FG% 3PT FT% 2 <sup>nd</sup> FG% 3PT FT% GM FG%	5 15 % 3 5 12 5 10 % 6 9 5 25 % 9	5-27 3-7 2-13 0-27 -13 -12 5-54	55.6 42.9 92.3 37.0 46.2 75 46.2 45.0
Vest 1 3 15 0 10 11 5	Virginia - 80 Name Emmitt Matthews Jr. Tre Mitchell Jimmy Bell Jr. Kedrian Johnson Erik Stevenson Mohamed Wague Joe Toussaint	F F G	Min 31:18 29:05 29:00 21:19 37:55 07:11 22:40	<b>FG</b> M-A 2-8 2-8 5-7 2-3 10-17 1-1 2-9	38 3P M-A 0-2 0-1 0-0 1-2 7-10 0-0 1-5	FT M-A 2-2 0-0 5-5 2-4 4-5 0-0 4-4	Re OR 1 3 1 1 0 2	2 1 4 5 1	<b>Inds</b> TOT 3 1 7 2 6 1 3	F0 PF 1 3 1 4 0 0 0	uls FD 1 1 3 5 5 0 3	TP 6 4 15 7 31 2 9	<b>AS</b> 1 2 0 6 3 0 3	TO 1 2 1 2 0 2	ST 0 3 2 1 0 3	Fou Blo BS 0 0 0 0 0 0 0 0 0 0	DCks BA 0 2 0 0 0 0 0 1	+/- 1 4 5 3 0 0	1 <sup>st</sup> FG% 3PT FT% 2 <sup>nd</sup> FG% 3PT FT% GM FG% 3PT FT%	5 15 % 3 5 12 5 10 % 6 9 25 % 9	5-27 3-7 2-13 0-27 -13 -12 5-54 -20 1-25	55.6 42.9 92.3 37.0 46.2 75 46.3 45.0 84.0
NO 1 3 15 0 10 11 5 14	Virginia - 80 Name Emmit Matthews Jr. Tre Mitchell Jimmy Bell Jr. Kedrian Johnson Erik Stevenson Mohamed Wague Joe Toussaint Setti Wilson	F F G	Min 31:18 29:05 29:00 21:19 37:55 07:11 22:40 01:00	<b>FG</b> M-A 2-8 2-8 5-7 2-3 10-17 1-1 2-9 0-0	38 3P M-A 0-2 0-1 0-0 1-2 7-10 0-0 1-5 0-0	FT M-A 2-2 0-0 5-5 2-4 4-5 0-0 4-4 0-0	Re OR 1 0 3 1 1 0 2 0	2 1 4 1 5 1 1 0	<b>Inds</b> TOT 3 1 7 2 6 1 3 0	Fo PF 1 3 1 4 0 0 0 2	uls FD 1 1 3 5 5 0 3 0	TP 6 4 15 7 31 2 9 0	AS 1 2 0 6 3 0 3 0 3 0	TO 1 2 1 2 0 2 0	ST 0 0 3 2 1 0 3 0	Fou Blc BS 0 0 0 0 0 0 0 0 0 0 0 0 0 0 0 0	BA 0 2 0 0 0 0 0 0 0 1 0	+/- 1 4 5 3 0 0 0	1 <sup>st</sup> FG% 3PT FT% 2 <sup>nd</sup> FG% 3PT FT% GM FG% 3PT FT%	5 15 % 3 12 5 10 % 6 9 5 25 % 9 21	5-3 2- 2- 1-1 5-4 1-2	27 -7 -13 -27 13 12 -54 -20 -25

0 2 2 0 1 25-54 9-20 21-25 8 22 30 13 21 80 16 12 9 2 3 3 Technical Fouls::NONE

ALID	W///11							
		Points from	AUB	wvu	Period	hy Pe	priod S	coring
. ( )	( )	Turnovers	13	17	. chida	1st	2nd	TOT
7(2 <sup>nd</sup> 5:16)	6(1 <sup>st</sup> 15:10)	Paint	42	24				-
	0	Second Chance	10	11	AUB	29	48	77
	0	Fast Breaks	13	9	W/\/11	45	25	80
00:00	38:52	Bench	22	17	***0	40	30	00
	7(2 <sup>nd</sup> 5:16)	0 (1 <sup>st</sup> 20:00) 17 (2 <sup>nd</sup> 19:37) 7(2 <sup>nd</sup> 5:16) 6(1 <sup>st</sup> 15:10) 0 0	0 (1st 20:00)         17 (2 <sup>nd</sup> 19:37)         Turnovers           7(2 <sup>nd</sup> 5:16)         6(1 <sup>st</sup> 15:10)         Paint           0         Second Chance         0           0         Fast Breaks         Fast Breaks	Points from         AUB           0.(1 <sup>st</sup> 20:00)         17 (2 <sup>nd</sup> 19:37)         Turnovers         13           7(2 <sup>nd</sup> 5:16)         6(1 <sup>st</sup> 15:10)         Paint         42           0         Second Chance         10           0         Fast Breaks         13	Points from         AUB         WVU           0 (1 <sup>st</sup> 20:00)         17 (2 <sup>nd</sup> 19:37)         Turnovers         13         17           7(2 <sup>nd</sup> 5:16)         6(1 <sup>st</sup> 15:10)         Paint         42         24           0         5econd Chance         10         11         13         9	O (1 <sup>42</sup> 20:00)         17 (2 <sup>nd</sup> 19:37)         Points from         AUB [WVU]         Period           7(2 <sup>nd</sup> 5:16)         6(1 <sup>44</sup> 15:10)         Paint         42         24           0         Fast Breaks         13         17           0         Fast Breaks         13         9	O (1 <sup>42</sup> 20:00)         17 (2 <sup>nd</sup> 19:37)         Points from         AUB (WU)         Period by P	O(1 <sup>41</sup> 20:00)         17 (2 <sup>64</sup> 19:37)         Points from AUB [WVU         Period by Period 2         Period by Period 2         T         15 2         21 2         15 2         21

Totals

## GAME 22 | NO. 23 AUBURN 94, GEORGIA 73

NCAA					0	02	Geor	ketbal r <b>gia a</b> 8 Nevill 23 Mer	at A	ubu na, A	urn uburn	inal				Offi	cials: F	Pat Adams, Ow	Attend	dance: 9,1
Georgia - 73		Re	cord: 1	4-8 (4-5)																
			FG	3P	FT		ebou			uls	ΤР	AS	то	ST	-	ocks	+/-		ing By P	
NO. Name		Min	M-A	M-A	M-A	OR	DR	TOT	PF	FD		-	-	-	BS	BA		1 <sup>st</sup> FG%	7-22	31.8%
12 Matthew-Alexa Moncrieffe	ander F	17:57	3-7	0-0	0-1	2	1	3	3	1	6	1	1	1	0	1	-15	3PT% FT%	4-15 6-9	26.7% 66.7%
5 Frank Anseler	n C	16:23	0-0	0-0	2-2	1	2	3	3	1	2	0	0	0	0	0	-15	and FG%	16-31	51.6%
0 Terry Roberts	G	19:39	2-5	2-4	1-2	1	1	2	3	1	7	2	3	0	0	0	-17	2** 1 G /8 3PT%	10-19	52.6%
3 Kario Oquenda	o G	20:49	2-8	1-7	5-6	1	2	3	1	3	10	2	2	1	0	0	-10	FT%	7-10	70%
4 Jusaun Holt	G	21:16	3-5	2-3	1-2	2	1	3	1	1	9	1	0	0	0	1	-16	GM FG%	23-53	43.4%
1 Jabri Abdur-Ra	ahim	23:36	2-6	1-4	1-2	0	2	2	4	3	6	0	1	2	0	0	-9	3PT%	14-34	41.2%
13 Mardrez McBr	ride	25:25	6-9	6-8	2-2	0	0	0	1	1	20	3	2	0	0	1	-9	FT%	13-19	68.4%
23 Braelen Bridge	es	15:17	1-3	0-0	0-0	1	1	2	0	2	2	0	1	0	0	0	-3		Ball Reb	
11 Justin Hill		20:21	2-6	0-4	1-2	0	4	4	2	1	5	4	3	0	0	0	-4	Deau	Dall Nebi	ounus. r,
15 Jailyn Ingram		16:06	2-4	2-4	0-0	0	3	3	2	2	6	1	0	0	0	0	-8			
10 Jaxon Etter		03:11	0-0	0-0	0-0	1	0	1	0	0	0	0	0	0	0	0	1			
Team						2	0	2			0		0							
Totals			23-53	14-34	13-19	11	17	0.0	20	16	73	14	13	4	0					
		Re		7-5 (7-2)	FT		bou	28 Inds		uls			chn	ical	Fou	3 Is::N	-21 ONE	Shoot	ing By P	eriod
luburn - 94		Re	cord: 1	7-5 (7-2)		Re		inds			тр	Te AS			Fou	ls::N		Shooti 1 <sup>st</sup> FG%	ing By Pi 15-33	
Auburn - 94	s f	Min	cord: 1 FG	7-5 (7-2) 3P	FT	Re	bou	inds	Fo	uls			chn	ical	Fou	ls::N			5 /	eriod 45.5% 28.6%
Auburn - 94 NO. Name	s F	Min 25:28	Cord: 1 FG M-A	7-5 (7-2) 3P M-A	FT M-A	Re	bou DR	Inds TOT	Fo	uls FD	тр	AS	TO	ical ST	Fou Blo BS	IS::N DCKS BA	ONE +/-	1 <sup>st</sup> FG%	15-33	45.5%
Auburn - 94 NO. Name 2 Jaylin Williams 4 Johni Broome 1 Wendell Gree	n Jr. G	Min 25:28 21:41 25:48	Cord: 1 FG M-A 2-6 8-11 6-11	7-5 (7-2) 3P M-A 0-1 0-2 3-5	FT M-A 0-0 3-3 3-4	Re OR 2	bou DR 3 11 2	<b>Inds</b> TOT 5 18 2	F0 PF 2 0 2	PD PD 2 4 2	<b>TP</b> 4 19 18	<b>AS</b>	<b>TO</b> 0 2	<b>ST</b> 0 1 2	Fou BIG BS 1 1 0	Is::N BA 0 0 0	+/- 12 13 18	1 <sup>st</sup> FG% 3PT%	15-33 4-14	45.5% 28.6%
Auburn - 94 NO. Name 2 Jaylin Williams 4 Johni Broome	n Jr. G	Min 25:28 21:41 25:48 13:34	Cord: 1 FG M-A 2-6 8-11	7-5 (7-2) 3P M-A 0-1 0-2 3-5 0-2	FT M-A 0-0 3-3	Re OR 2 7	bou DR 3 11	inds TOT 5 18	F0 PF 2 0 2 1	FD 2 4	<b>TP</b> 4 19 18 0	<b>AS</b> 4	<b>TO</b> 0 2 0	0 1 2 0	Fou Blo BS 1	Is::N BA 0 0 0 0	+/- 12 13	1 <sup>st</sup> FG% 3PT% FT%	15-33 4-14 8-11	45.5% 28.6% 72.7%
Auburn - 94 NO. Name 2 Jaylin Williams 4 Johni Broome 1 Wendell Greet 12 Zep Jasper 22 Allen Flanigan	n Jr. G	Min 25:28 21:41 25:48 13:34 28:59	Cord: 1 FG M-A 2-6 8-11 6-11 0-3 8-10	7-5 (7-2) 3P M·A 0-1 0-2 3-5 0-2 3-5	FT M-A 0-0 3-3 3-4 0-0 3-5	Re 0R 2 7 0 0 0	DR 3 11 2 0 1	<b>Inds</b> TOT 5 18 2 0 1	F0 PF 2 0 2 1 2	PD 2 4 2 1 4	<b>TP</b> 4 19 18 0 22	<b>AS</b> 4 1 6 0 1	<b>TO</b> 0 2 0 0	0 1 2 2	Fou Bld BS 1 1 1 0 0 0	Is::N BA 0 0 0 0 0 0	+/- 12 13 18 9 14	1 <sup>st</sup> FG% 3PT% FT% 2 <sup>nd</sup> FG%	15-33 4-14 8-11 21-31	45.5% 28.6% 72.7% 67.7%
No.         Name           2         Jaylin Williams           4         Johni Broome           1         Wendell Greee           12         Zep Jasper           22         Allen Flanigan           0         K.D. Johnson	n Jr. G G	Min 25:28 21:41 25:48 13:34 28:59 25:36	Cord: 1 FG M-A 2-6 8-11 6-11 0-3 8-10 4-7	7-5 (7-2) 3P M-A 0-1 0-2 3-5 0-2 3-5 1-3	FT M-A 0-0 3-3 3-4 0-0 3-5 4-5	Re OR 2 7 0 0 0 0	DR 3 11 2 0 1 1	<b>Inds</b> <b>TOT</b> 5 18 2 0 1 1	Fc PF 2 0 2 1 2 2	PD 2 4 2 1 4 2 2 2 2 2 2 2 2 2 2 2 2 2 2 2	<b>TP</b> 4 19 18 0 22 13	AS 4 1 6 0 1 1	TO 0 0 2 0 0 1	5T 0 1 2 0 2 2	Fou BS 1 1 0 0 0 0	Is::N DCks BA 0 0 0 0 0 0 0	+/- 12 13 18 9 14 15	1 <sup>st</sup> FG% 3PT% FT% 2 <sup>nd</sup> FG% 3PT% FT% GM FG%	15-33 4-14 8-11 21-31 5-11 5-10 36-64	45.5% 28.6% 72.7% 67.7% 45.5% 50% 56.3%
No.         Name           2         Jaylin Williams           4         Johni Broome           1         Wendell Green           12         Zep Jasper           22         Allen Flanigan           0         K.D. Johnson           3         Tre Donaldsor	n Jr. G G	Min 25:28 21:41 25:48 13:34 28:59 25:36 14:12	Cord: 1 FG M-A 2-6 8-11 6-11 0-3 8-10 4-7 1-3	7-5 (7-2) 3P M-A 0-1 0-2 3-5 0-2 3-5 1-3 1-1	FT M-A 0-0 3-3 3-4 0-0 3-5 4-5 0-0	Re OR 2 7 0 0 0 0 0 0 0	bou DR 3 11 2 0 1 1 1	<b>Inds</b> TOT 5 18 2 0 1 1 1	Fc PF 2 0 2 1 2 2 0	PD 2 4 2 1 4 2 0	TP 4 19 18 0 22 13 3	AS 4 1 6 0 1 1 5	TO 0 2 0 0 1 0	<b>ST</b> 0 1 2 0 2 2 0	Fou Blo BS 1 1 1 0 0 0 0 0 0	Is::N BA 0 0 0 0 0 0 0 0 0 0 0	+/- 12 13 18 9 14 15 3	1 <sup>st</sup> FG% 3PT% FT% 2 <sup>nd</sup> FG% 3PT% GM FG% 3PT%	15-33 4-14 8-11 21-31 5-11 5-10 36-64 9-25	45.5% 28.6% 72.7% 67.7% 45.5% 50% 56.3% 36.0%
No. Name           2 Jaylin William:           4 Johni Broome           1 Wendell Green           12 Zep Jasper           22 Allen Flanigan           0 K.D. Johnson           3 Tre Donaldsor           44 Dylan Cardwe	n Jr. G G	Min 25:28 21:41 25:48 25:48 25:48 13:34 28:59 25:36 14:12 18:19	Cord: 1 FG M-A 2-6 8-11 6-11 0-3 8-10 4-7 1-3 4-5	7-5 (7-2) 3P M-A 0-1 0-2 3-5 0-2 3-5 1-3 1-1 0-0	FT M-A 0-0 3-3 3-4 0-0 3-5 4-5 0-0 0-4	Re OR 2 7 0 0 0 0 0 1	DR 3 11 2 0 1 1 1 4	<b>Inds</b> TOT 5 18 2 0 1 1 1 5	Fc PF 2 0 2 1 2 2 0 4	FD 2 4 2 1 4 2 0 3	TP 4 19 18 0 22 13 3 8	AS 4 1 6 0 1 1 5 3	TO 0 0 2 0 0 1 0 1	5T 0 1 2 0 2 2 0 0	Fou BIC BS 1 1 1 0 0 0 0 0 0 1	Is::N DCks BA 0 0 0 0 0 0 0 0 0 0 0 0 0	+/- 12 13 18 9 14 15 3 8	1 <sup>st</sup> FG% 3PT% FT% 2 <sup>nd</sup> FG% 3PT% FT% GM FG% 3PT% FT%	15-33 4-14 8-11 21-31 5-11 5-10 36-64 9-25 13-21	45.5% 28.6% 72.7% 67.7% 45.5% 50% 56.3% 36.0% 61.9%
No.         Name           2         Jaylin Williams           4         Johni Broome           1         Vendell Greet           12         Zep Jasper           22         Allen Flanigan           0         K.D. Johnson           3         Tre Donaldsor           44         Dylan Cardwe           5         Chris Moore	n Jr. G G	Min 25:28 21:41 25:48 13:34 28:59 25:36 14:12 18:19 13:42	cord: 1' FG M-A 2-6 8-11 6-11 0-3 8-10 4-7 1-3 4-5 2-5	7-5 (7-2) 3P M-A 0-1 0-2 3-5 0-2 3-5 1-3 1-1 0-0 1-4	FT M-A 0-0 3-3 3-4 0-0 3-5 4-5 0-0 0-4 0-4 0-0	Re or 2 7 0 0 0 0 0 0 1 0	DR 3 11 2 0 1 1 1 4 0	<b>Inds</b> TOT 5 18 2 0 1 1 1 5 0	Fo PF 2 0 2 1 2 2 0 4 2	PD 2 4 2 1 4 2 0 3 0 0	TP 4 19 18 0 22 13 3 8 5	AS 4 1 6 0 1 1 5 3 1	TO 0 0 2 0 0 1 0 1 0 1 0	ical ST 0 1 2 0 2 0 0 0 0 0	Fou Bld BS 1 1 1 0 0 0 0 0 1 0 0 1 0 0 0 0 0 1 1 0 0 0 0 0 0 0 0 0 0 0 0 0	Is::N Dcks BA 0 0 0 0 0 0 0 0 0 0 0 0 0	+/- 12 13 18 9 14 15 3 8 12	1 <sup>st</sup> FG% 3PT% FT% 2 <sup>nd</sup> FG% 3PT% FT% GM FG% 3PT% FT%	15-33 4-14 8-11 21-31 5-11 5-10 36-64 9-25 13-21	45.5% 28.6% 72.7% 67.7% 45.5% 50% 56.3% 36.0% 61.9%
Wuburn - 94           NO. Name           2         Jaylin William:           4         Johni Broome           1         Wendell Greet           12         Zep Jasper           22         Allen Flanigan           0         K.D. Johnson           3         Tre Donaldsor           4         Diplan Cardwe           5         Chris Moore           24         Lior Berman	n Jr. G G n II	Min 25:28 21:41 25:48 13:34 25:48 13:34 28:59 25:36 14:12 18:19 13:42 11:01	cord: 1 FG M-A 2-6 8-11 6-11 0-3 8-10 4-7 1-3 4-5 2-5 1-3	7-5 (7-2) 3P M·A 0-1 0-2 3-5 1-3 1-1 0-0 1-4 0-2	FT M-A 0-0 3-3 3-4 0-0 3-5 4-5 0-0 0-4 0-0 0-0 0-0	Re OR 2 7 0 0 0 0 0 0 1 0 1	<b>bou</b> <b>DR</b> 3 11 2 0 1 1 1 1 4 0 0	<b>Inds</b> TOT 5 18 2 0 1 1 1 5 0 1 1 5 0	Fc PF 2 0 2 1 2 2 0 4 2 1	PUIS FD 2 4 2 1 4 2 1 4 2 0 3 0 2	TP 4 19 18 0 22 13 3 8 5 2	AS 4 1 6 0 1 1 5 3 1 0	TO 0 0 2 0 0 1 0 1 0 1 0 1	<b>ST</b> 0 1 2 0 2 2 0 0 0 1	<b>Bid</b> <b>Bid</b> <b>Bid</b> <b>Bid</b> <b>Bid</b> <b>Bid</b> <b>Bid</b> <b>Bid</b> <b>Bid</b> <b>Bid</b> <b>Bid</b> <b>Bid</b> <b>Bid</b> <b>Bid</b> <b>Bid</b> <b>Bid</b> <b>Bid</b> <b>Bid</b> <b>Bid</b> <b>Bid</b> <b>Bid</b> <b>Bid</b> <b>Bid</b> <b>Bid</b> <b>Bid</b> <b>C</b> <b>Bid</b> <b>C</b> <b>D</b> <b>C</b> <b>D</b> <b>C</b> <b>D</b> <b>C</b> <b>D</b> <b>C</b> <b>D</b> <b>C</b> <b>D</b> <b>C</b> <b>D</b> <b>C</b> <b>D</b> <b>C</b> <b>D</b> <b>C</b> <b>D</b> <b>C</b> <b>D</b> <b>C</b> <b>D</b> <b>C</b> <b>D</b> <b>C</b> <b>D</b> <b>C</b> <b>D</b> <b>C</b> <b>D</b> <b>C</b> <b>D</b> <b>C</b> <b>D</b> <b>C</b> <b>D</b> <b>C</b> <b>D</b> <b>C</b> <b>D</b> <b>C</b> <b>D</b> <b>C</b> <b>D</b> <b>D</b> <b>C</b> <b>D</b> <b>D</b> <b>D</b> <b>D</b> <b>D</b> <b>D</b> <b>D</b> <b>D</b> <b>D</b> <b>D</b>	Is::N DCks BA 0 0 0 0 0 0 0 0 0 0 0 0 0	+/- 12 13 18 9 14 15 3 8 12 7	1 <sup>st</sup> FG% 3PT% FT% 2 <sup>nd</sup> FG% 3PT% FT% GM FG% 3PT% FT%	15-33 4-14 8-11 21-31 5-11 5-10 36-64 9-25 13-21	45.5% 28.6% 72.7% 67.7% 45.5% 50% 56.3% 36.0% 61.9%
Auburn - 94           NO. Name           2         Jaylin Williams           4         Johni Broome           10         Wendell Green           12         Zep Jasper           22         Allen Flanigan           0         K.D. Johnson           3         Tre Donaldstorn           44         Dylan Cardwe           5         Chris Moore           24         Lior Berman           20         Carter Sobera	n Jr. G G G N	Min 25:28 21:41 225:48 225:48 225:36 14:12 18:19 13:42 11:01 00:50	Cord: 1 FG M-A 2-6 8-11 6-11 0-3 8-10 4-7 1-3 4-5 2-5 1-3 0-0	7-5 (7-2) 3P M-A 0-1 0-2 3-5 0-2 3-5 1-3 1-1 0-0 1-4 0-2 0-0	FT M-A 0-0 3-3 3-4 0-0 3-5 4-5 0-0 0-4 0-0 0-0 0-0 0-0	Re OR 2 7 0 0 0 0 0 1 0 1 0 1 0	2000 08 3 11 2 0 1 1 1 1 4 0 0 0 0	<b>Inds</b> TOT 5 18 2 0 1 1 1 1 5 0 1 0 1 0	Fo PF 2 0 2 1 2 2 0 4 2 0 4 2 1 0	FD 2 4 2 4 2 1 4 2 1 4 2 0 3 0 2 0	TP 4 19 18 0 22 13 3 8 5 2 0	AS 4 1 6 0 1 1 5 3 1 0 0 0	TO 0 0 2 0 0 1 0 1 0 1 0 1 0 1 0	ST 0 1 2 2 0 0 0 0 1 0 0	<b>Bld</b> <b>B</b> <b>1</b> 1 1 0 0 0 0 0 1 0 0 0 0 0 0 0 0 0 0 0 0 0	Is::N BA 0 0 0 0 0 0 0 0 0 0 0 0 0 0 0 0 0 0	+/- 12 13 18 9 14 15 3 8 12 7 -3	1 <sup>st</sup> FG% 3PT% FT% 2 <sup>nd</sup> FG% 3PT% FT% GM FG% 3PT% FT%	15-33 4-14 8-11 21-31 5-11 5-10 36-64 9-25 13-21	45.5% 28.6% 72.7% 67.7% 45.5% 50% 56.3% 36.0% 61.9%
Auburn - 94           NO. Name           2         Jaylin Williams           4         Johni Broome           1         Wendell Green           1         Zep Jasper           22         Allen Flanigan           0         K.D. Johnson           3         Tre Donaldsor           4         Dylan Cardward           5         Christ Moore           24         Lior Berman           20         Carler Sobera           25         Chandler Leop	n Jr. G G G N	Min 25:28 21:41 25:48 13:34 25:48 13:34 28:59 25:36 14:12 18:19 13:42 11:01	cord: 1 FG M-A 2-6 8-11 6-11 0-3 8-10 4-7 1-3 4-5 2-5 1-3	7-5 (7-2) 3P M·A 0-1 0-2 3-5 1-3 1-1 0-0 1-4 0-2	FT M-A 0-0 3-3 3-4 0-0 3-5 4-5 0-0 0-4 0-0 0-0 0-0	Re OR 2 7 0 0 0 0 1 0 1 0 0 0 0 0 0 0 0 0 0 0 0 0	<b>bbou</b> <b>DR</b> 3 111 2 0 1 1 1 4 0 0 0 0 0 0	<b>Inds</b> <b>TOT</b> 5 18 2 0 1 1 1 1 5 0 1 1 0 0 0	Fc PF 2 0 2 1 2 2 0 4 2 1	PUIS FD 2 4 2 1 4 2 1 4 2 0 3 0 2	TP 4 19 18 0 22 13 3 8 5 2 0 0 0	AS 4 1 6 0 1 1 5 3 1 0	TO 0 0 2 0 0 1 0 1 0 1 0 1 0 0 0	<b>ST</b> 0 1 2 0 2 2 0 0 0 1	Fou Bld BS 1 1 1 0 0 0 0 0 0 0 1 0 0 0	Is::N DCks BA 0 0 0 0 0 0 0 0 0 0 0 0 0	+/- 12 13 18 9 14 15 3 8 12 7	1 <sup>st</sup> FG% 3PT% FT% 2 <sup>nd</sup> FG% 3PT% FT% GM FG% 3PT% FT%	15-33 4-14 8-11 21-31 5-11 5-10 36-64 9-25 13-21	45.5% 28.6% 72.7% 67.7% 45.5% 50% 56.3% 36.0% 61.9%
Auburn - 94           NO. Name           2         Jaylin William:           4         Johni Broome           12         Zep Jasper           12         Zep Jasper           22         Alen Flanigan           0         K.D. Johnson           3         Tre Donaldsor           44         Dylan Cardwe           5         Chris Moore           24         Lor Berman           20         Carler Sobera           25         Chandler Leop           Team         Team	n Jr. G G G N	Min 25:28 21:41 225:48 225:48 225:36 14:12 18:19 13:42 11:01 00:50	Cord: 1 FG M-A 2-6 8-11 0-3 8-10 4-7 1-3 4-5 2-5 1-3 0-0 0-0	7-5 (7-2) 3P M-A 0-1 0-2 3-5 0-2 3-5 1-3 1-1 0-0 1-4 0-2 0-0 0-0 0-0	FT M-A 0-0 3-3 3-4 0-0 3-5 4-5 0-0 0-4 0-0 0-0 0-0 0-0 0-0 0-0	Re OR 2 7 0 0 0 0 1 0 1 0 0 2 2	DR 3 11 2 0 1 1 1 4 0 0 0 0 0 0 1	<b>Inds</b> <b>TOT</b> 5 18 2 0 1 1 1 1 5 0 1 1 0 0 0 3	F0 PF 2 0 2 1 2 2 0 4 2 1 0 4 2 1 0 0	PD 2 2 4 2 1 4 2 1 4 2 0 3 0 2 0 0 0 0	TP 4 19 18 0 22 13 3 8 5 2 0 0 0 0 0	AS 4 1 6 0 1 1 5 3 1 0 0 0 0	TO 0 0 2 0 0 1 0 1 0 1 0 0 1 0 0 0 0 0	<b>ST</b> 0 1 2 0 2 2 0 0 0 0 1 0 0	<b>Bid</b> <b>BS</b> 1 1 0 0 0 0 1 0 0 0 0 0 0 0 0 0 0 0 0 0	Is::N BA 0 0 0 0 0 0 0 0 0 0 0 0 0 0 0 0 0 0	+/- 12 13 18 9 14 15 3 8 12 7 -3 -3 -3	1 <sup>st</sup> FG% 3PT% FT% 2 <sup>nd</sup> FG% 3PT% FT% GM FG% 3PT% FT%	15-33 4-14 8-11 21-31 5-11 5-10 36-64 9-25 13-21	45.5% 28.6% 72.7% 67.7% 45.5% 50% 56.3% 36.0% 61.9%
Auburn - 94           NO. Name           2         Jaylin Williams           4         Johni Broome           1         Wendell Green           1         Zep Jasper           22         Allen Flanigan           0         K.D. Johnson           3         Tre Donaldsor           4         Dylan Cardward           5         Christ Moore           24         Lior Berman           20         Carler Sobera           25         Chandler Leop	n Jr. G G G N	Min 25:28 21:41 225:48 225:48 225:36 14:12 18:19 13:42 11:01 00:50	Cord: 1 FG M-A 2-6 8-11 6-11 0-3 8-10 4-7 1-3 4-5 2-5 1-3 0-0	7-5 (7-2) 3P M-A 0-1 0-2 3-5 0-2 3-5 1-3 1-1 0-0 1-4 0-2 0-0 0-0 0-0	FT M-A 0-0 3-3 3-4 0-0 3-5 4-5 0-0 0-4 0-0 0-0 0-0 0-0	Re OR 2 7 0 0 0 0 1 0 1 0 0 2 2	<b>bbou</b> <b>DR</b> 3 111 2 0 1 1 1 4 0 0 0 0 0 0	<b>Inds</b> <b>TOT</b> 5 18 2 0 1 1 1 1 5 0 1 1 0 0 0	Fo PF 2 0 2 1 2 2 0 4 2 0 4 2 1 0	PD 2 2 4 2 1 4 2 1 4 2 0 3 0 2 0 0 0 0	TP 4 19 18 0 22 13 3 8 5 2 0 0 0	AS 4 1 6 0 1 1 5 3 1 0 0 0 0 22	TO 0 0 2 0 0 1 0 1 0 1 0 1 0 0 1 0 0 5	ST 0 1 2 0 0 2 2 0 0 0 1 0 0 0 1 8 8	Fou Bld BS 1 1 1 0 0 0 0 0 0 0 0 0 0 0 0 0	Is::N BA 0 0 0 0 0 0 0 0 0 0 0 0 0	+/- 12 13 18 9 14 15 3 8 12 7 -3 -3 21	1 <sup>st</sup> FG% 3PT% FT% 2 <sup>nd</sup> FG% 3PT% FT% GM FG% 3PT% FT%	15-33 4-14 8-11 21-31 5-11 5-10 36-64 9-25 13-21	45.5% 28.6% 72.7% 67.7% 45.5% 50% 56.3% 36.0% 61.9%
Auburn - 94           NO. Name           2         Jaylin William:           4         Johni Broome           12         Zep Jasper           12         Zep Jasper           22         Alen Flanigan           0         K.D. Johnson           3         Tre Donaldsor           44         Dylan Cardwe           5         Chris Moore           24         Lor Berman           20         Carler Sobera           25         Chandler Leop           Team         Team	n Jr. G G n II Jard	Min 25:28 21:41 25:48 13:34 25:36 14:12 18:19 13:42 11:01 00:50 00:50	Cord: 1 FG M-A 2-6 8-11 6-11 0-3 8-10 4-7 1-3 4-5 2-5 1-3 0-0 0-0 36-64	7-5 (7-2) 3P M-A 0-1 0-2 3-5 0-2 3-5 1-3 1-1 0-0 1-4 0-2 0-0 0-0 0-0	FT M-A 0-0 3-3 3-4 0-0 3-5 4-5 0-0 0-4 0-0 0-0 0-0 0-0 0-0 0-0	Re OR 2 7 0 0 0 0 1 0 1 0 0 2 2	DR 3 11 2 0 1 1 1 4 0 0 0 0 0 0 1	<b>Inds</b> <b>TOT</b> 5 18 2 0 1 1 1 1 5 0 1 1 0 0 0 3	F0 PF 2 0 2 1 2 2 0 4 2 1 0 4 2 1 0 0	PD 2 2 4 2 1 4 2 1 4 2 0 3 0 2 0 0 0 0	TP 4 19 18 0 22 13 3 8 5 2 0 0 0 0	AS 4 1 6 0 1 1 5 3 1 0 0 0 0 22	TO 0 0 2 0 0 1 0 1 0 1 0 1 0 0 1 0 0 5	ST 0 1 2 0 0 2 2 0 0 0 1 0 0 0 1 8 8	Fou Bld BS 1 1 1 0 0 0 0 0 0 0 0 0 0 0 0 0	Is::N BA 0 0 0 0 0 0 0 0 0 0 0 0 0 0 0 0 0 0	+/- 12 13 18 9 14 15 3 8 12 7 -3 -3 21	1 <sup>st</sup> FG% 3PT% FT% 2 <sup>nd</sup> FG% 3PT% FT% GM FG% 3PT% FT%	15-33 4-14 8-11 21-31 5-11 5-10 36-64 9-25 13-21	45.5% 28.6% 72.7% 67.7% 45.5% 50% 56.3% 36.0% 61.9%
Auburn - 94 NO. Name 2 Jayin Williams 4 Johni Broome 1 Vendell Greet 1 Zep Jasper 22 Alein Flanigan 0 K.D. Johnson 3 Tre Donaldscor 4 Dylan Cardwe 5 Chris Moore 4 Lior Bernan 20 Carter Sobera 25 Chandler Leop Tean Totals	n Jr. G G n M Jaard	Min 25:28 21:41 25:48 25:48 25:36 14:12 18:19 13:42 11:01 00:50 00:50 AUI	Cord: 1' FG M-A 2-6 8-11 6-11 0-3 8-10 4-7 1-3 4-5 2-5 1-3 0-0 0-0 36-64	7-5 (7-2) 3P M-A 0-1 0-2 3-5 0-2 3-5 1-3 1-1 0-0 1-4 0-2 0-0 0-0 0-0	FT MA 0-0 3-3 3-4 0-0 3-5 4-5 0-0 0-4 0-0 0-0 0-0 0-0 0-0 13-21	Re OR 2 7 0 0 0 0 1 0 1 0 0 2 2	DR 3 11 2 0 1 1 1 4 0 0 0 0 0 0 1	Inds TOT 5 18 2 0 1 1 1 5 0 1 0 0 0 3 3 37	Fo PF 2 0 2 1 2 2 0 4 2 1 0 4 2 1 0 0 16	FD 2 4 2 1 4 2 1 4 2 0 3 0 0 2 0 0 0	TP 4 19 18 0 22 13 3 8 5 2 0 0 0 0 94	AS 4 1 6 0 1 1 5 3 1 0 0 0 0 22 Te	TO 0 0 1 0 1 0 1 0 0 1 0 0 1 0 0 5 5	ST 0 1 2 2 0 0 0 0 1 0 0 0 1 0 0 8 8 ical	Fou Bld BS 1 1 0 0 0 0 0 1 0 0 0 0 1 0 0 0 5 5 5 5 5 5 5 5 5 5 5 5 5	Is::N BA 0 0 0 0 0 0 0 0 0 0 0 0 0 0 0 0 0 0	+/- 12 13 18 9 14 15 3 8 12 7 -3 -3 21	1 <sup>st</sup> FG% 3PT% FT% 2 <sup>nd</sup> FG% 3PT% FT% GM FG% 3PT% FT%	15-33 4-14 8-11 21-31 5-11 5-10 36-64 9-25 13-21	45.5% 28.6% 72.7% 67.7% 45.5% 50% 56.3% 36.0% 61.9%
Auburn - 94 NO. Name 2 Jaylin William: 4 Johni Broome 12 Zep Jasper 12 Zep Jasper 22 Allen Flanigan 0 K.D. Johnson 3 Tre Donaldsor 44 Dylan Cardwe 5 Chris Moore 24 Lior Berman 20 Carter Sobera 25 Chandler Leop Team Totals Biggest lead	r Jr. C C C n n il i i aard 2 (1 <sup>st</sup> 19:16)	Min 25:28 21:41 25:48 13:34 28:59 25:36 14:12 18:19 13:42 11:01 00:50 00:50 AUI 29 (2 <sup>nd</sup>	cord: 1' FG M-A 2:6 8-11 6-11 0-3 8-10 4-7 1-3 8-10 4-7 1-3 8-10 4-7 1-3 8-10 0-0 0-0 36-64 8 7:54)	7-5 (7-2) 3P M-A 0-1 0-2 3-5 1-3 1-1 0-0 1-4 0-2 0-0 0-0 9-25 Points Turno	FT M-A 0-0 3-3 3-4 0-0 3-5 4-5 0-0 0-4 0-0 0-0 0-0 0-0 0-0 13-21	Re OR 2 7 0 0 0 0 1 0 1 0 0 2 2	DR 3 11 2 0 1 1 4 0 0 0 0 1 24 UG <sub>2</sub>	Inds TOT 5 18 2 0 1 1 1 5 0 1 1 1 5 0 1 0 0 3 37 A AL	Fo PF 2 0 2 1 2 0 4 2 1 0 4 2 1 0 1 0 1 0 1 0 1 0 0 1 0 0 1 0 0 0 1 0 0 0 0 0 0 0 0 0 0 0 0 0	FD 2 4 2 1 4 2 1 4 2 0 3 0 0 2 0 0 0	TP 4 19 18 0 22 13 3 8 5 2 0 0 0 0 94	AS 4 1 6 0 1 1 5 3 1 0 0 0 0 22	TO 0 0 0 1 0 1 0 1 0 1 0 0 5 sechn	ST 0 1 2 2 0 0 0 0 1 0 0 0 1 0 0 8 8 ical	Fou Bld BS 1 1 0 0 0 0 0 1 0 0 0 0 1 0 0 0 5 5 5 5 5 5 5 5 5 5 5 5 5	Docks BA 0 0 0 0 0 0 0 0 0 0 0 0 0 0 0 0 0 0	+/- 12 13 18 9 14 15 3 8 12 7 -3 -3 21	1 <sup>st</sup> FG% 3PT% FT% 2 <sup>nd</sup> FG% 3PT% FT% GM FG% 3PT% FT%	15-33 4-14 8-11 21-31 5-11 5-10 36-64 9-25 13-21	45.5% 28.6% 72.7% 67.7% 45.5% 50% 56.3% 36.0% 61.9%
Auburn - 94           NO. Name           2 Jayin Williams           4 Johni Broome           12 Zegy Jasper           12 Zegy Jasper           22 Allen Flanigan           0 K.D. Johnson           3 Tre Donaldscor           4 Dylan Cardwe           5 Chris Moore           24 Lior Berman           25 Chandler Leop           Totals           Biggest lead           Best Scoring Run	n Jr. G G n M Jaard	Min 25:28 21:41 25:48 25:48 25:36 14:12 18:19 13:42 11:01 00:50 00:50 AUI	cord: 1' FG M-A 2:6 8-11 6-11 0-3 8-10 4-7 1-3 8-10 4-7 1-3 8-10 4-7 1-3 8-10 0-0 0-0 36-64 8 7:54)	7-5 (7-2) 3P M-A 0-1 0-2 3-55 1-3 1-1 0-0 1-4 0-2 0-2 3-5 1-3 1-1 0-0 1-4 0-2 0-2 9-25 Points Turno Paint	FT M-A 0-0 3-3 3-4 0-0 3-5 4-5 0-0 0-4 0-0 0-0 0-0 0-0 0-0 13-21 ifrom vers	Re OR 2 7 0 0 0 0 0 1 0 0 1 0 2 13	DR 3 11 2 0 1 1 1 4 0 0 0 0 1 24 UGJ 18	Inds TOT 5 18 2 0 1 1 5 0 1 1 5 0 1 1 5 0 1 1 5 0 1 1 5 0 1 1 5 0 1 1 5 0 1 1 5 0 1 1 5 0 1 1 5 0 1 1 5 0 1 1 5 0 1 1 5 0 1 1 5 0 1 1 5 0 1 1 5 0 1 1 1 5 0 1 1 1 5 0 1 1 1 1 5 0 1 1 1 1 5 0 1 1 1 1 5 0 1 1 1 1 1 1 5 0 1 1 1 1 1 1 1 1 1 1 1 1 1	Fc PF 2 0 2 1 2 2 0 4 2 1 0 4 2 1 0 4 2 1 0 1 6 0 8	Pe	TP 4 19 18 0 22 13 3 8 5 2 0 0 0 94	AS 4 1 6 0 1 1 5 3 1 0 0 0 0 22 Te by F	TO 0 0 2 0 0 1 0 1 0 1 0 0 5 5 echn	ST 0 1 2 0 2 2 0 0 0 0 1 0 0 0 1 0 0 0 8 8 iical	Fou Blc BS 1 1 0 0 0 0 0 0 0 0 0 0 0 0 0	Is::N BA 0 0 0 0 0 0 0 0 0 0 0 0 0 0 0 0 0 0	+/- 12 13 18 9 14 15 3 8 12 7 -3 -3 21	1 <sup>st</sup> FG% 3PT% FT% 2 <sup>nd</sup> FG% 3PT% FT% GM FG% 3PT% FT%	15-33 4-14 8-11 21-31 5-11 5-10 36-64 9-25 13-21	45.5% 28.6% 72.7% 67.7% 45.5% 50% 56.3% 36.0% 61.9%
Auburn - 94 NO. Name 2 Jaylin William: 4 Johni Broome 12 Zeg Jasper 12 Zeg Jasper 22 Allen Flanigan 0 K.D. Johnson 3 Tre Donaldsor 45 Chris Moore 44 Drylan Cardwe 55 Chris Moore 45 Chris Moore 40 Carder Sobera 55 Chris Moore 40 Carder Sobera 55 Chris Moore 46 Drylan Cardwe 55 Chris Moore 47 Cardwe 55 Chris Moore 48 Cardwe 48	uga ugard Uga (1 <sup>st</sup> 19:16) 6(2 <sup>nd</sup> 10:41)	Min 25:28 21:41 25:48 32:54 25:36 14:12 11:01 00:50 00:50 00:50 AUI 29 (2 <sup>nd</sup>	cord: 1' FG M-A 2:6 8-11 6-11 0-3 8-10 4-7 1-3 8-10 4-7 1-3 8-10 4-7 1-3 8-10 0-0 0-0 36-64 8 7:54)	7-5 (7-2) 3P M-A 0-1 1-2 3-5 0-2 3-5 0-2 3-5 1-3 1-1 0-0 1-4 0-2 0-0 0-0 9-25 Points Points Secon	FT MA 0-0 3-3 3-3 3-4 0-0 3-5 4-5 0-0 0-4 0-0 0-0 0-0 0-0 0-0 13-21 13-21	Re OR 2 7 0 0 0 0 0 1 0 0 1 0 2 13	DR 3 11 2 0 1 1 1 1 1 1 1 1 1 1 1 1 1	Inds TOT 5 18 2 0 1 1 1 5 0 1 1 5 0 1 1 5 0 1 1 5 0 1 1 5 0 1 1 5 0 1 1 5 0 1 1 5 0 1 1 5 0 1 1 5 0 1 1 5 0 1 1 5 0 1 1 5 0 1 1 5 0 1 1 5 0 1 1 5 0 1 1 1 5 0 1 1 1 5 0 1 1 1 5 0 1 1 1 5 0 1 1 1 1 5 0 1 1 1 1 5 0 1 1 1 1 5 0 1 1 1 1 5 0 1 1 1 1 1 5 0 1 1 1 1 5 0 1 1 1 1 5 0 1 1 1 1 1 1 1 1 1 1 5 0 1 1 1 1 1 1 1 1 1 1 1 1 1	Fo PF 2 0 2 1 2 2 0 4 2 1 0 4 2 1 0 0 16 16 8 2	Pe	TP 4 19 18 0 22 13 3 8 5 2 0 0 0 0 94	AS 4 1 6 0 1 1 5 3 1 0 0 0 0 22 Te by F	TO 0 0 2 0 0 1 0 1 0 1 0 0 5 5 echn	ST 0 1 2 0 2 2 0 0 0 0 1 0 0 0 1 0 0 0 1 8 8 iical	Fou Blc BS 1 1 0 0 0 0 1 0 0 0 1 0 0 0 0 5 Fou Screener	Is::N BA 0 0 0 0 0 0 0 0 0 0 0 0 0 0 0 0 0 0	+/- 12 13 18 9 14 15 3 8 12 7 -3 -3 21	1 <sup>st</sup> FG% 3PT% FT% 2 <sup>nd</sup> FG% 3PT% FT% GM FG% 3PT% FT%	15-33 4-14 8-11 21-31 5-11 5-10 36-64 9-25 13-21	45.5% 28.6% 72.7% 67.7% 45.5% 50% 56.3% 36.0% 61.9%
Nuburn - 94           NO. Name           2 Jayin Williams           4 Johni Broome           12 Zegy Jasper           22 Allen Flanigan           0 K.D. Johnson           3 Tre Donaldscor           4 Dylan Cardwe           5 Chris Moore           24 Lior Berman           25 Chandler Leop           Totals           Biggest lead           Best Scoring Run	In Jr. C C C n iii iii iii iii iiii iiii iiiiiiii	Min 25:28 21:41 25:48 32:54 25:36 14:12 11:01 00:50 00:50 00:50 AUI 29 (2 <sup>nd</sup>	cord: 1' FG M-A 2-6 8-11 6-11 0-3 8-10 4-7 1-3 8-10 4-5 2-5 1-3 0-0 0-0 36-64 3 7.54) 5:13)	7-5 (7-2) 3P M-A 0-1 0-2 3-55 1-3 1-1 0-0 1-4 0-2 0-2 3-5 1-3 1-1 0-0 1-4 0-2 0-2 9-25 Points Turno Paint	FT MA 0-0 3-3 3-3 3-4 0-0 3-5 4-5 0-0 0-4 0-0 0-0 0-0 0-0 0-0 0-0 13-21 13-21 13-21	Re OR 2 7 0 0 0 0 0 1 0 0 1 0 2 13	DR 3 11 2 0 1 1 1 4 0 0 0 0 1 24 UGJ 18	Inds TOT 5 18 2 0 1 1 5 0 1 1 5 0 1 1 5 0 1 1 5 0 1 1 5 0 1 1 5 0 1 1 5 0 1 1 5 0 1 1 5 0 1 1 5 0 1 1 5 0 1 1 5 0 1 1 5 0 1 1 5 0 1 1 5 0 1 1 5 0 1 1 1 5 0 1 1 1 5 0 1 1 1 1 5 0 1 1 1 1 5 0 1 1 1 1 5 0 1 1 1 1 1 1 5 0 1 1 1 1 1 1 1 1 1 1 1 1 1	Fo PF 2 0 2 1 2 2 0 4 2 1 0 4 2 1 0 0 16 16	Pe	TP 4 19 18 0 22 13 3 8 5 2 0 0 0 94	AS 4 1 6 0 1 1 5 3 1 0 0 0 0 22 Te by F	TO 0 0 2 0 0 1 0 1 0 1 0 1 0 0 5 echn Perio 4 4	ST 0 1 2 0 2 2 0 0 0 0 1 0 0 0 1 0 0 0 8 8 iical	Fou Blc BS 1 1 0 0 0 0 0 0 0 0 0 0 0 0 0	Is::N BA 0 0 0 0 0 0 0 0 0 0 0 0 0 0 0 0 0 0	+/- 12 13 18 9 14 15 3 8 12 7 -3 -3 21	1 <sup>st</sup> FG% 3PT% FT% 2 <sup>nd</sup> FG% 3PT% FT% GM FG% 3PT% FT%	15-33 4-14 8-11 21-31 5-11 5-10 36-64 9-25 13-21	45.5% 28.6% 72.7% 67.7% 45.5% 50% 56.3% 36.0%

## GAME 23 | NO. 2 TENNESSEE 46, NO. 23 AUBURN 43

NC	ZAA.				02/04/2	<b>А</b> ц 23 Тh	ompsi	ketbal n at m-Bolin nnesse	Ter 1g Ari	ne ena, l	ssee Knaxv	e ille, Te	nn.			Offi	cials: D	on Daily, Ste	Game Atten	Time: 2:05 PM Duration: 2:10 dance: 21,678 on, Bart Lenox
Aubu	rn - 43	F	ecord: 1	7-6 (7-3	5)															
		1	FG	3P	FT	Re	bou	nds	Fo	uls	_				Blo	cks		Sho	oting By	Period
NO.	Name	Min	M-A	M-A	M-A	OR	DR	тот	PF	FD	TP	AS	то	ST	BS	BA	+/-	1 <sup>st</sup> FG%		23.1%
2	Jaylin Williams	32:1:	2 1-10	0-4	2-2	1	8	9	3	1	4	1	1	1	1	0	3	3PT	6 1-11	9.1%
4	Johni Broome	31:3	5-13	0-1	1-2	3	6	9	4	3	11	0	0	2	3	1	-4	FT%	6-10	60%
1	Wendell Green Jr. 0	33:4	3 2-10	2-9	3-5	0	7	7	1	3	9	3	3	4	0	1	7	2nd FG%	7-29	24.1%
12	Zep Jasper 0	16:1-	0-1	0-1	0-0	0	0	0	2	0	0	0	0	0	0	0	4	3PT	% 2-16	12.5%
22	Allen Flanigan 0	28:3	3-11	1-6	2-2	1	7	8	2	1	9	1	3	1	0	1	7	FT%	8-9	88.9%
0	K.D. Johnson	23:4	2-6	0-3	6-8	0	2	2	2	4	10	0	2	0	0	0	-7	GM FG%	13-55	23.6%
5	Chris Moore	11:0	0-1	0-1	0-0	0	1	1	2	0	0	0	1	1	0	0	-6	3PT	6 3-27	11.1%
21	Yohan Traore	08:2	2 0-1	0-1	0-0	0	1	1	1	1	0	0	0	0	0	0	1	FT%	14-19	73.7%
3	Tre Donaldson	06:1	0-1	0-1	0-0	0	1	1	0	0	0	0	0	0	0	0	-10	De	ad Ball Re	bounds: 5.1
24	Lior Berman	08:0	0-1	0.0	0-0	2	0	2	1	0	0	0	0	0	0	0	-10			
Tear	n					1	1	2			0		2							
Tota	ls		13-55	3-27	14-19	8	34	42	18	13	43	5	12	9	4	3	-3			
Tenn	essee - 46	F	ecord: 1 FG	9-4 (8-2	2) FT	Re	ebou	nds	Fo	uls					Blo	ocks		Sho	oting By	Period
NO	Name	Min	MA	M-A	M-A			тот		FD	TP	AS	то	ST	BS	BA	+/-	1 <sup>st</sup> FG%		
2		18:5		0-0	0-0	1	2	3	0	1	2	0	0	0	2	0	-2	3PT		11.1%
13		23:0		0-0	1-2	1	1	2	1	1	9	2	2	2	0	4	-1	FT%		50%
5	Zakai Zeigler (			0-7	3-3															24.1%
25	Santiago Vescovi (					2	2	4		2	3	6	3	0	0	0	-4	and EG9	7.20	
		31.4	2-7	1-6	2-3	2	2		2			6				0		2 <sup>nd</sup> FG%		
	Josiah-Jordan James (			1-6		0		4		2	3 7	6 1	3	2	0		2	3PT	% 1-12	8.3%
30	Josiah-Jordan James	31:10	5-12	1-7	2-3 4-4	0 2	3 12	4 3 14	2 2 1	2 3 4	3 7 15	6 1 1	3 1 1	2 0	0	0	2 3	3PT FT%	% 1-12 8-13	8.3% 61.5%
30 0	Josiah-Jordan James ( Jonas Aidoo	31:10 17:1	5-12 0-3		2-3	0 2 0	3 12 7	4 3 14 7	2 2	2 3 4 0	3 7 15 0	6 1 1 0	3 1 1	2 0 0	0 0 0	0 0 0	2 3 -1	3PT FT% GM FG%	% 1-12 8-13 17-63	8.3% 61.5% 27.0%
30	Josiah-Jordan James	31:10 17:11 08:50	5-12 0-3 1-2	1-7 0-0	2-3 4-4 0-0	0 2 0 0	3 12	4 3 14	2 2 1	2 3 4	3 7 15	6 1 1	3 1 1 1 0	2 0 0	0	0	2 3 -1 3	3PT FT%	% 1-12 8-13 5 17-63 % 2-21	8.3% 61.5% 27.0% 9.5%
30 0 4	Josiah-Jordan James ( Jonas Aidoo Tyreke Key	31:10 17:1	5-12 0-3 1-2 2-5	1-7 0-0 0-1	2-3 4-4 0-0 0-0	0 2 0	3 12 7 0	4 3 14 7 0	2 2 1 1	2 3 4 0 0	3 7 15 0 2	6 1 1 0	3 1 1	2 0 0	0 0 0 0 0	0 0 0 0 0	2 3 -1	3PT FT% GM FG% 3PT FT%	% 1-12 8-13 6 17-63 % 2-21 10-17	8.3% 61.5% 27.0% 9.5% 58.8%
30 0 4 15	Josiah-Jordan James ( Jonas Aidoo Tyreke Key Jahmai Mashack Tobe Awaka	31:10 17:11 08:50 07:20 15:00	5-12 0-3 1-2 2-5 1-3	1-7 0-0 0-1 0-0	2-3 4-4 0-0 0-0 0-0	0 2 0 0 3	3 12 7 0 0	4 3 14 7 0 3	2 1 1 1 2 1 2 1	2 3 4 0 0	3 7 15 0 2 4 2	6 1 1 0 1 0	3 1 1 0 0 1	2 0 1 0 0	0 0 0 0 0 0 0 0	0 0 0 0	2 3 -1 3 2	3PT FT% GM FG% 3PT FT%	% 1-12 8-13 6 17-63 % 2-21 10-17	8.3% 61.5% 27.0% 9.5%
30 0 4 15 11 33	Josiah-Jordan James ( Jonas Aidoo Tyreke Key Jahmai Mashack Tobe Awaka Uros Plavsic	31:10 17:11 08:50 07:20	5-12 0-3 1-2 2-5 1-3	1-7 0-0 0-1 0-0 0-0	2-3 4-4 0-0 0-0 0-0 0-2	0 2 0 3 2 1	3 12 7 0 0 2	4 3 14 7 0 3 4	2 2 1 1 1 2	2 3 4 0 0 1 3	3 7 15 0 2 4	6 1 1 0 1 0 0	3 1 1 0 0 1 0	2 0 1 0	0 0 0 0 0 1	0 0 0 0 0 0 0 0 0 0 0 0 0 0 0 0 0 0 0 0	2 3 -1 3 2 4	3PT FT% GM FG% 3PT FT%	% 1-12 8-13 6 17-63 % 2-21 10-17	8.3% 61.5% 27.0% 9.5% 58.8%
30 0 4 15 11	Josiah-Jordan James ( Jonas Aidoo Tyreke Key Jahmai Mashack Tobe Awaka Uros Plavsic n	31:10 17:11 08:50 07:20 15:00	5-12 0-3 1-2 2-5 1-3 5 1-2	1-7 0-0 0-1 0-0 0-0 0-0	2-3 4-4 0-0 0-0 0-0 0-2	0 2 0 3 2 1 3	3 12 7 0 2 2 1	4 3 14 7 0 3 4 3	2 1 1 2 1 2 1 3	2 3 4 0 1 3 3	3 7 15 0 2 4 2 2 0	6 1 1 0 1 0 0	3 1 1 0 0 1 0 0 0	2 0 1 0 0 0	0 0 0 0 1	0 0 0 0 0 0 0 0 0 0 0 0 0 0 0 0 0 0 0 0	2 3 -1 3 2 4 9	3PT FT% GM FG% 3PT FT%	% 1-12 8-13 6 17-63 % 2-21 10-17	8.3% 61.5% 27.0% 9.5% 58.8%
30 0 4 15 11 33 Tear	Josiah-Jordan James ( Jonas Aidoo Tyreke Key Jahmai Mashack Tobe Awaka Uros Plavsic n	31:10 17:11 08:50 07:20 15:00	5-12 0-3 1-2 2-5 1-3	1-7 0-0 0-1 0-0 0-0 0-0	2-3 4-4 0-0 0-0 0-0 0-2 0-3	0 2 0 3 2 1	3 12 7 0 2 2 1	4 3 14 7 0 3 4 3 4	2 1 1 2 1 2 1 3	2 3 4 0 1 3 3 18	3 7 15 0 2 4 2 2 0 46	6 1 0 1 0 0 0 0	3 1 1 0 0 1 0 0 9	2 0 1 0 0 0 0 5	0 0 0 0 1 0 3	0 0 0 0 0 0 0 0 0	2 3 -1 3 2 4 9	3PT FT% GM FG% 3PT FT%	% 1-12 8-13 6 17-63 % 2-21 10-17	8.3% 61.5% 27.0% 9.5% 58.8%
30 0 4 15 11 33 Tear	Josiah-Jordan James ( Jonas Aidoo Tyreke Key Jahmai Mashack Tobe Awaka Uros Plavsic n Is	31:10 17:11 08:50 07:20 15:00 11:40	5-12 0-3 1-2 2-5 1-3 1-2 1-3 1-2 1-3 1-2 17-63	1-7 0-0 0-1 0-0 0-0 0-0 2-21	2-3 4-4 0-0 0-0 0-2 0-3 10-17	0 2 0 3 2 1 3 15	3 12 7 0 2 2 1 32	4 3 14 7 0 3 4 3 4 3 4 4 7	2 2 1 1 1 2 1 3 14	2 3 4 0 1 3 3 18	3 7 15 0 2 4 2 2 0 46	6 1 0 1 0 0 0 0	3 1 1 0 0 1 0 0 9	2 0 1 0 0 0 0 5	0 0 0 0 1 0 3	0 0 0 0 0 0 0 0 0	2 3 -1 3 2 4 9	3PT FT% GM FG% 3PT FT%	% 1-12 8-13 6 17-63 % 2-21 10-17	8.3% 61.5% 27.0% 9.5% 58.8%
30 0 4 15 11 33 Tear <b>Tota</b>	Josiah-Jordan James ( Jonas Aidoo Tyreke Key Jahmai Mashack Tobe Awaka Uros Plavsic n Is AUB	31:10 17:11 08:50 07:20 15:00 11:40	0 5-12 0 -3 1 -2 2 -5 1 -3 1 -2 1 -2	1-7 0-0 0-1 0-0 0-0 0-0	2-3 4-4 0-0 0-0 0-2 0-3 10-17	0 2 0 3 2 1 3 15	3 12 7 0 2 2 1 32	4 3 14 7 0 3 4 3 4 3 4 47 <b>TEN</b>	2 2 1 1 1 2 1 3 14	2 3 4 0 1 3 3 18	3 7 15 0 2 4 2 2 0 46 Tech	6 1 1 0 1 0 0 0 1 1	3 1 1 0 0 1 0 9 9	2 0 1 0 0 0 5	0 0 0 0 1 0 3	0 0 0 0 0 0 0 0 4 sic 1 <sup>s</sup>	2 3 -1 3 2 4 9	3PT FT% GM FG% 3PT FT%	% 1-12 8-13 6 17-63 % 2-21 10-17	8.3% 61.5% 27.0% 9.5% 58.8%
30 0 4 15 11 33 Tear Tota	Josiah-Jordan James ( Jonas Aidoo Tyreke Key Jahmai Mashack Tobe Awaka Uros Plavsic m Is est lead 8 (1 <sup>et</sup> 16:27)	31:10 17:11 08:50 07:20 15:00 11:40 <b>TEN</b> 8 (2 <sup>nd</sup>	0 5-12 0 -3 1-2 2-5 1-3 1-2 1-2 1-2 1-2 1-2 1-2 1-2 1-2	1-7 0-0 0-1 0-0 0-0 0-0 2-21	2-3 4-4 0-0 0-0 0-2 0-3 10-17 from	0 2 0 3 2 1 3 15	3 12 7 0 2 2 2 1 32 32	4 3 14 7 0 3 4 3 4 3 4 4 7 7 7 8 7 8 7 8 7 8 7 8 7 8 7 8 7 8	2 1 1 2 1 3 1 1 3 1 4	2 3 4 0 1 3 3 18	3 7 15 0 2 4 2 2 0 46 Tech	6 1 1 0 1 0 0 0 1 1	3 1 1 0 0 1 0 9 9 Forerio	2 0 1 0 0 0 5	0 0 0 0 1 0 1 0 7 8	0 0 0 0 0 0 0 4 sic 1 <sup>s</sup>	2 3 -1 3 2 4 9	3PT FT% GM FG% 3PT FT%	% 1-12 8-13 6 17-63 % 2-21 10-17	8.3% 61.5% 27.0% 9.5% 58.8%
30 0 4 15 11 33 Tear Tota Bigg Best	Josai-Jordan James ( Jonas Addoo Tyroko Kog Jahmai Mashack Tobe Awaka Uros Plavsic n Is Sorring Run 8(1 <sup>st</sup> 16:27) Scoring Run 8(1 <sup>st</sup> 16:27)	31:10 17:11 08:50 07:20 15:00 11:40	0     5-12       i     0-3       i     1-2       i     2-5       i     1-3       i     1-2       i     1-2       i     1-3       i     1-2	1-7 0-0 0-1 0-0 0-0 0-0 2-21	2-3 4-4 0-0 0-0 0-2 0-3 10-17 from vers	0 2 0 3 2 1 3 15	3 12 7 0 2 2 1 32 1 32 <b>AUB</b> 8 20	4 3 14 7 0 3 4 3 4 4 7 7 7 8 7 8 7 8 7 8 7 8 7 8 7 8 7 8	2 1 1 2 1 3 14	2 3 4 0 1 3 3 18 <b>Pe</b>	3 7 15 0 2 4 2 2 0 46 7 6 7	6 1 1 0 0 0 0 11 11 11 <b>by P</b>	3 1 1 1 0 0 1 0 9 Ferio	2 0 1 0 0 0 5 uls:1 d Sc nd	0 0 0 0 1 0 1 0 3 Plavs corin	0 0 0 0 0 0 0 4 sic 1 <sup>s</sup>	2 3 -1 3 2 4 9	3PT FT% GM FG% 3PT FT%	% 1-12 8-13 6 17-63 % 2-21 10-17	8.3% 61.5% 27.0% 9.5% 58.8%
30 0 4 15 11 33 Tear Tota Bigg Best	Josia <sup>1</sup> -Jordan James (U Jonas Akbo Jonas Akbo Jahmai Mashack Tobe Awaka Uros Plavsic n Is Sooring Run 8(1 <sup>141</sup> 16:27) Sooring Run 8(1 <sup>141</sup> 16:27) (S Changes 1	31:10 17:11 08:50 07:20 15:00 11:40 <b>TEN</b> 8 (2 <sup>nd</sup>	0     5-12       10     0-3       11-2     2-5       12     1-2       13     1-2       17-63       17:63       17:09)	1-7 0-0 0-1 0-0 0-0 0-0 0-0 0-0 0-0 2-21	2-3 4-4 0-0 0-0 0-2 0-3 10-17 from /ers	0 2 0 3 2 1 3 15	3 12 7 0 2 2 1 32 32 <b>AUB</b> 8 20 2	4 3 14 7 0 3 4 3 4 4 47 <b>TEN</b> 6 20 10	2 1 1 2 1 3 14	2 3 4 0 1 3 3 18 <b>Pe</b>	3 7 15 0 2 4 2 2 0 46 Tech	6 1 1 0 1 0 0 0 1 1 1 1 1 1 1 1 1 0 0 0 0	3 1 1 1 0 0 1 0 9 Ferio	2 0 1 0 0 0 5 5 uls:1	0 0 0 0 1 0 1 0 3 Plavs	0 0 0 0 0 0 0 4 sic 1 <sup>s</sup>	2 3 -1 3 2 4 9	3PT FT% GM FG% 3PT FT%	% 1-12 8-13 6 17-63 % 2-21 10-17	8.3% 61.5% 27.0% 9.5% 58.8%
30 0 4 15 11 33 Tear Tota Bigg Best Leac Time	Josai-Jordan James ( Jonas Addoo Tyroko Kog Jahmai Mashack Tobe Awaka Uros Plavsic n Is Sorring Run 8(1 <sup>st</sup> 16:27) Scoring Run 8(1 <sup>st</sup> 16:27)	31:10 17:11 08:50 07:20 15:00 11:40 <b>TEN</b> 8 (2 <sup>nd</sup>	0     5-12       0     0-3       1-2     2-5       1-3     1-2       17-63     1-2       1000     1       1000     1	1-7 0-0 0-1 0-0 0-0 0-0 2-21	2-3 4-4 0-0 0-0 0-2 0-3 10-17 from /ers	0 2 0 3 2 1 3 15	3 12 7 0 2 2 1 32 1 32 <b>AUB</b> 8 20	4 3 14 7 0 3 4 3 4 4 7 7 7 8 7 8 7 8 7 8 7 8 7 8 7 8 7 8	2 1 1 2 1 3 14	2 3 4 0 1 3 3 18 <b>Pe</b>	3 7 15 0 2 4 2 2 0 46 7 6 7	6 1 1 0 0 0 0 11 11 11 <b>by P</b>	3 1 1 0 0 1 0 9 9 0 For 1 5 0 2 2 2 2 2	2 0 1 0 0 0 5 uls:1 d Sc nd	0 0 0 0 1 0 1 0 3 Plavs corin	0 0 0 0 0 0 0 4 sic 1 <sup>s</sup>	2 3 -1 3 2 4 9	3PT FT% GM FG% 3PT FT%	% 1-12 8-13 6 17-63 % 2-21 10-17	8.3% 61.5% 27.0% 9.5% 58.8%

## GAME 24 | TEXAS A&M 83, AUBURN 78

NC	CAA						Αı	al Basi uburi B Reed 2022-:	n at 1	Tex Brya	as A n-Colle	&M ge S	1								Game D	me: 6:00 PM uration: 2:22 ance: 10,248
			_														Offi	cials: F	Pat Adam	is, Johr	n Gaffney,	Brian Dorsey
Aubu	irn - 78		Re	cord: 1 FG	7-7 (7-4 3P	) FT	Po	boun	de	Fou	le					Blo	cke		9	Shooti	ing By P	eriod
NO.	Name		Min	M-A	M-A	M-A	OR			PF		P	AS	то	ST	BS	BA	+/-	1 <sup>st</sup> F		15-38	39.5%
2	Javlin William	s F	31:32	4-8	3-5	1-2	0	4	4	3	1 1	2	4	1	3	2	0	-10	3	PT%	5-14	35.7%
4	Johni Broome	F	28:21	8-11	0-0	2-2	5	5	10	5	3 1	8	1	1	0	3	0	6	F	т%	1-1	100%
1	Wendell Gree	n Jr. G	32:11	8-18	1-5	3-6	1	3	4	3	5 2	0	6	2	1	0	1	-5	2nd F	G%	15-26	57.7%
12	Zep Jasper	G	18:08	2-6	2-5	0-0	0	2	2	1	1	6	0	0	1	0	0	-2	- 3	PT%	4-10	40.0%
22	Allen Flanigan	G	33:15	4-8	1-3	3-3	1	5	6	2	3 1	2	1	2	2	0	0	-14	F	T%	8-13	61.5%
0	K.D. Johnson		18:05	2-5	1-2	0-0	1	2	3	3	1	5	2	1	0	0	1	-3	GM F	G%	30-64	46.9%
5	Chris Moore		08:28	0-0	0-0	0-0	0	1	1	2	0	С	0	1	0	0	0	5	3	PT%	9-24	37.5%
3	Tre Donaldson	n	11:36	0-3	0-1	0-0	0	0	0	0	1	0	1	1	3	0	1	0	F	т%	9-14	64.3%
44	Dylan Cardwe	əll	08:57	1-1	0-0	0-1	3	0	3	4	1	2	1	0	0	0	0	-7	-	Dead	Ball Reb	ounds: 2, 1
24	Lior Berman		07:03	1-4	1-3	0-0	0	0	0	2	0	3	0	1	0	0	1	8				
21	Yohan Traore		02:24	0-0	0-0	0-0	0	0	0	2	0	D	0	0	0	0	0	-3				
							0	1	1			D		0								
Tear	n																					
Tear Tota				30-64	9-24	9-14	11	23	34		16 7		16	10	10	5	4	-5				
Tota	ls				1		11	<u> </u>	34		16 7											
Tota			Re	30-64 cord: 1	7-7 (9-2		11	23	34 nical		16 7 Is:G	reen	n Jr.	1 <sup>st</sup> 5	:24F	lanig	an 1 <sup>s</sup>	<sup>it</sup> 4:37	s	Shooti	ina By P	eriod
Tota	ls		Re	cord: 1	1	)	11 1 Re	23 Techr	34 2 nical	Fou	16 7 Is:G	reen				lanig				Shooti 5G%	ing By P 13-29	eriod 44.8%
Tota	als 5 A&M - 83	an III F	Min	cord: 1	7-7 (9-2 3P	) FT	11 1 Re	23 Fechr	34 2 nical	Fou	16 7 Is:G	reen	n Jr.	1 <sup>st</sup> 5	:24F	lanig Blo	an 1 <sup>s</sup>	<sup>it</sup> 4:37	1 <sup>st</sup> F			
Tota Texas NO.	als 5 A&M - 83 . Name		Min 23:27	Cord: 1 FG M-A	7-7 (9-2 3P M-A	) FT M-A	11 1 Re OR 1	23 Fechr ebour	34 nical nds TOT	Fou PF	16 7 Is:G Is: G	reen TP	AS	1 <sup>st</sup> 5 <b>TO</b> 2	24F	Blo BS 0	an 1 <sup>s</sup> cks BA	*/- 2	1 <sup>st</sup> F 3	G%	13-29	44.8%
Tota rexas NO. 15	als a A&M - 83 . Name Henry Colema	F	Min 23:27	cord: 12 FG M-A 0-1	7-7 (9-2 3P M-A 0-0	) FT M-A 0-0	11 T Re OR	23 Fechr ebour DR 4	34 nical nds tot 5	Fou Fo	16 7 Is:G Is: FD 0 6	reen	n Jr. AS	1 <sup>st</sup> 5	24F	Blo BS	an 1 <sup>s</sup> cks BA 0	*4:37	1 <sup>st</sup> F 3	G% PT% T%	13-29 4-12	44.8% 33.3%
Tota Texas NO. 15 34	als • A&M - 83 • Name Henry Colema Julius Marble	F s G	Min 23:27 25:20 34:25	cord: 17 FG M-A 0-1 8-13	7-7 (9-2 3P M-A 0-0 0-0	FT M-A 0-0 4-9	11 1 0R 0 1 5	23 Techr bour DR 4 2	34 nical nds tot 5 7	Fou PF 1 3	16 7 Is:G Is: FD 0 6 3	reen <b>FP</b> 0 20	AS 1 0	1 <sup>st</sup> 5 <b>TO</b> 2 3	24F	Blo BS 0 0	an 1 <sup>s</sup> cks BA 0 1	+/- 2 2	1 <sup>st</sup> F 3 F 2 <sup>nd</sup> F	G% PT% T%	13-29 4-12 7-12	44.8% 33.3% 58.3%
rota exas NO. 15 34 0	A&M - 83 Name Henry Colema Julius Marble Dexter Dennis	F S G IV G	Min 23:27 25:20 34:25 35:05	Cord: 17 FG M-A 0-1 8-13 3-9	7-7 (9-2 3P M-A 0-0 0-0 0-3	FT M-A 0-0 4-9 3-3	11 1 Re OR 1 5 1	23 Techr bour DR 4 2 5	34 nical nds тот 5 7 6	Fou PF 1 3 3	16 7 Is:G FD 0 6 3 4	reen 0 20 9	AS 1 0 0	1 <sup>st</sup> 5 TO 2 3 1	24F	Blo BS 0 1	an 1 <sup>s</sup> cks BA 0 1 2	+/- 2 5	1 <sup>st</sup> F 3 F 2 <sup>nd</sup> F 3	G% PT% T% G%	13-29 4-12 7-12 10-25	44.8% 33.3% 58.3% 40.0%
Tota Texas NO. 15 34 0 4	Als A&M - 83 Name Henry Colema Julius Marble Dexter Dennis Wade Taylor I	F S G IV G rd G	Min 23:27 25:20 34:25 35:05	cord: 11 FG M-A 0-1 8-13 3-9 5-16	7-7 (9-2 3P M-A 0-0 0-0 0-3 4-10	FT M-A 0-0 4-9 3-3 8-9	11 11 1 1 1 5 1 0	23 Techr bR 4 2 5 1	аза nical nds тот 5 7 6 1	Fou PF 1 3 2	16 7 Is:G FD 0 6 3 4 2	reen 0 20 9 22	AS 1 0 7	1 <sup>st</sup> 5 TO 2 3 1 2	24F	Blo BS 0 1 0	an 1 <sup>s</sup> cks BA 0 1 2 2	+/- 2 5 12	1 <sup>st</sup> F 3 F 2 <sup>nd</sup> F 3	G% PT% T% G% PT% T%	13-29 4-12 7-12 10-25 2-6	44.8% 33.3% 58.3% 40.0% 33.3%
Tota Texas NO. 15 34 0 4 23	A&M - 83 Name Henry Colema Julius Marble Dexter Dennis Wade Taylor I Tyrece Radfo	F S G IV G rd G arcia	Min 23:27 25:20 34:25 35:05 34:05	cord: 11 FG M-A 0-1 8-13 3-9 5-16 3-6	7-7 (9-2 3P M-A 0-0 0-0 0-3 4-10 1-2	FT M-A 0-0 4-9 3-3 8-9 3-4	11 11 1 0 1 5 1 0 1 1 1 1 1 1 1 1 1 1 1 1 1	23 Fechr bour DR 4 2 5 1 3	лана nds тот 5 7 6 1 4	Fou PF 1 3 2 0	16 7 Is:G FD 0 6 3 4 2 4	reen 0 20 9 22 10	AS 1 0 7 3	1 <sup>st</sup> 5 <b>TO</b> 2 3 1 2 3	24F 1 0 2 2	Blo BS 0 1 0 0	an 1 <sup>s</sup> cks BA 0 1 2 2 0	+/- 2 5 12 8	1 <sup>st</sup> F 3 F 2 <sup>nd</sup> F 3 F GM F	G% PT% T% G% PT% T%	13-29 4-12 7-12 10-25 2-6 24-27	44.8% 33.3% 58.3% 40.0% 33.3% 88.9%
Tota NO. 15 34 0 4 23 11	als 5 A&M - 83 Name Henry Colema Julius Marble Dexter Dennis Wade Taylor I Tyrece Radfo Andersson Ga	F S G IV G rd G arcia	Min 23:27 25:20 34:25 35:05 34:05 21:19	Cord: 17 FG M-A 0-1 8-13 3-9 5-16 3-6 2-4	7-7 (9-2 3P M-A 0-0 0-0 0-3 4-10 1-2 0-1	FT M-A 0-0 4-9 3-3 8-9 3-4 7-8	11 11 1 1 1 5 1 0 1 2	23 Techr bour DR 4 2 5 1 3 4	nds TOT 5 7 6 1 4 6	Fou PF 1 3 2 0 3	16 7 Is:G FD 0 6 3 4 2 4 1	reen 0 20 9 22 10 11	AS 1 0 7 3 0	1 <sup>st</sup> 5 <b>TO</b> 2 3 1 2 3 0	24F	Blo BS 0 1 0 1 0 1	an 1 <sup>s</sup> <b>cks</b> <b>BA</b> 0 1 2 2 0 0	+/- 2 5 12 8 -1	1 <sup>st</sup> F 3 F 2 <sup>nd</sup> F 3 F GM F 3	-G% PT% -T% -G% PT% -T% -G%	13-29 4-12 7-12 10-25 2-6 24-27 23-54	44.8% 33.3% 58.3% 40.0% 33.3% 88.9% 42.6%
Tota NO. 15 34 0 4 23 11 20	A A A A A A A A A A A A A A A A A A A	F S G IV G rd G arcia 1 Pr	Min 23:27 25:20 34:25 35:05 34:05 21:19 11:29	cord: 1 FG M-A 0-1 8-13 3-9 5-16 3-6 2-4 1-2	7-7 (9-2 3P M-A 0-0 0-0 0-3 4-10 1-2 0-1 1-2	FT M-A 0-0 4-9 3-3 8-9 3-4 7-8 2-2	11 11 11 11 11 1 1 1 1 1 1 1	23 Techr DR 4 2 5 1 3 4 0	nds not 5 7 6 1 4 6 0	Fou PF 1 3 2 0 3 1	16 7 Is:G FD 0 6 3 4 2 4 1	reen 0 20 9 22 10 5	AS 1 0 7 3 0 0	1 <sup>st</sup> 5 <b>TO</b> 2 3 1 2 3 0 1	24F	Blo BS 0 0 1 0 1 0 1 0 1 0	an 1 <sup>s</sup> <b>BA</b> 0 1 2 0 0 0 0	+/- 2 5 12 8 -1 3	1 <sup>st</sup> F 3 F 2 <sup>nd</sup> F 3 F GM F 3	FG% 8PT% FG% 8PT% FT% FG% 8PT% FT%	13-29 4-12 7-12 10-25 2-6 24-27 23-54 6-18 31-39	44.8% 33.3% 58.3% 40.0% 33.3% 88.9% 42.6% 33.3%
Tota NO. 15 34 0 4 23 11 20 2	A&M - 83 A&M - 83 Henry Colema Julius Marble Dexter Dennis Wade Taylor Tyrece Radfo Andre Gordon Hayden Hefne Solomon Was	F S G IV G rd G arcia 1 Pr	Min 23:27 25:20 34:25 35:05 34:05 21:19 11:29 05:02	Cord: 17 FG M-A 0-1 8-13 3-9 5-16 3-6 2-4 1-2 0-0	7-7 (9-2 3P M-A 0-0 0-0 0-3 4-10 1-2 0-1 1-2 0-0	FT M-A 0-0 4-9 3-3 8-9 3-4 7-8 2-2 0-0	11 11 1 1 1 5 1 0 1 2 0 0 0	23 Techr bour 2 5 1 3 4 0 0	лісаі nds тот 5 7 6 1 4 6 0 0	Fou PF 1 3 2 0 3 1 1	I6         7           Is:G	reen 0 20 9 22 10 11 5 0	AS 1 0 7 3 0 0 1	1 <sup>st</sup> 5 <b>TO</b> 2 3 1 2 3 0 1 0 1 0	24F 1 0 2 2 0 0 0 0	Blo BS 0 0 1 0 1 0 0 1 0 0 0	an 1 <sup>s</sup> <b>BA</b> 0 1 2 0 0 0 0 0 0	+/- 2 5 12 8 -1 3 -12	1 <sup>st</sup> F 3 F 2 <sup>nd</sup> F 3 F GM F 3	FG% 8PT% FG% 8PT% FT% FG% 8PT% FT%	13-29 4-12 7-12 10-25 2-6 24-27 23-54 6-18 31-39	44.8% 33.3% 58.3% 40.0% 33.3% 88.9% 42.6% 33.3% 79.5%
Tota NO. 15 34 0 4 23 11 20 2 13	s A&M - 83 Name Henry Colem: Julius Marble Dexter Dennis Wade Taylor Tyrece Radfo Andersson Gr Andre Gordon Hayden Hefne Solomon Was n	F S G IV G rd G arcia 1 Pr	Min 23:27 25:20 34:25 35:05 34:05 21:19 11:29 05:02	Cord: 17 FG M-A 0-1 8-13 3-9 5-16 3-6 2-4 1-2 0-0	7-7 (9-2 3P M-A 0-0 0-3 4-10 1-2 0-1 1-2 0-0 0-0 0-0 0-0	FT M-A 0-0 4-9 3-3 8-9 3-4 7-8 2-2 0-0	11 <b>Re</b> <b>OR</b> 1 5 1 0 1 2 0 0 3 0 0	23 Fechr bour 2 5 1 3 4 0 0 2	nical            nical            nots            TOT            5            7            6         1           4            6         0           0            5	Fou PF 1 3 2 0 3 1 1	16 7 Is:G FD 0 6 3 4 2 4 1 1 1 4	reen 0 20 9 22 10 11 5 0 6 0	AS 1 0 7 3 0 0 1	1 <sup>st</sup> 5 <b>TO</b> 2 3 1 2 3 0 1 0 0 0 0	24F 1 0 2 2 0 0 0 0	Blo BS 0 0 1 0 1 0 0 1 0 0 0	an 1 <sup>s</sup> <b>BA</b> 0 1 2 0 0 0 0 0 0	+/- 2 5 12 8 -1 3 -12	1 <sup>st</sup> F 3 F 2 <sup>nd</sup> F 3 F GM F 3	FG% 8PT% FG% 8PT% FT% FG% 8PT% FT%	13-29 4-12 7-12 10-25 2-6 24-27 23-54 6-18 31-39	44.8% 33.3% 58.3% 40.0% 33.3% 88.9% 42.6% 33.3% 79.5%
Tota NO. 15 34 0 4 23 11 20 2 13 Tear	s A&M - 83 Name Henry Colem: Julius Marble Dexter Dennis Wade Taylor Tyrece Radfo Andersson Gr Andre Gordon Hayden Hefne Solomon Was n	F S G IV G rd G arcia 1 S r	Min 23:27 25:20 34:25 35:05 34:05 21:19 11:29 05:02	cord: 17 FG M-A 0-1 8-13 3-9 5-16 3-6 2-4 1-2 0-0 1-3	7-7 (9-2 3P M-A 0-0 0-3 4-10 1-2 0-1 1-2 0-0 0-0 0-0 0-0	FT M-A 0-0 4-9 3-3 8-9 3-4 7-8 2-2 0-0 4-4	11 <b>Re</b> <b>OR</b> 1 5 1 0 1 2 0 0 3 0 0	23 Techr DR 4 2 5 1 3 4 0 0 2 4	334         3           sical            nds            TOT         5           7         6           1         4           6         0           0         5           4         4	Fou PF 1 3 2 0 3 1 1 3 1 1 7	16 7 Is:G FD 0 6 3 4 2 4 1 1 4 22 4 2 1 1 22 3	reen 0 20 9 22 10 11 5 0 6 0 33	AS 1 0 7 3 0 0 1 0 12	1 <sup>st</sup> 5 <b>TO</b> 2 3 1 2 3 0 1 0 0 0 12	24F 1 0 2 2 0 0 0 0 5	Blo BS 0 0 1 0 0 1 0 0 2 4	an 1 <sup>s</sup> cks BA 0 1 2 2 0 0 0 0 0 0 0	+/- 2 5 12 8 -1 3 -12 6 5	1 <sup>st</sup> F 3 F 2 <sup>nd</sup> F 3 F GM F 3	FG% 8PT% FG% 8PT% FT% FG% 8PT% FT%	13-29 4-12 7-12 10-25 2-6 24-27 23-54 6-18 31-39	44.8% 33.3% 58.3% 40.0% 33.3% 88.9% 42.6% 33.3% 79.5%
<b>NO</b> . 15 34 0 4 23 11 20 2 13 Tear	s A&M - 83 Name Henry Colem: Julius Marble Dexter Dennis Wade Taylor Tyrece Radfo Andersson Gr Andre Gordon Hayden Hefne Solomon Was n	F G S G VV G arcia h er shington	Min 23:27 25:20 34:25 35:05 34:05 21:19 11:29 05:02 09:48	cord: 1: FG M-A 0-1 8-13 3-9 5-16 3-6 2-4 1-2 0-0 1-3 23-54	7-7 (9-2 3P M-A 0-0 0-0 0-3 4-10 1-2 0-1 1-2 0-0 0-0 0-0 0-0 1-2 0-1 1-2 0-0 0-0 0-0 0-0 1-2 0-0 0-0 0-0 0-1 1-2 0-0 0-1 0-1 1-2 0-0 0-0 1-2 0-1 1-2 0-0 0-1 1-2 0-0 0-0 0-0 0-0 0-0 0-0 0-0 0	FT M-A 0-0 4-9 3-3 8-9 3-4 7-8 2-2 0-0 4-4 31-39	11 <b>Re</b> <b>OR</b> 1 5 1 0 1 2 0 0 3 0 13	23 Techr DR 4 2 5 1 3 4 0 0 2 4	nds           norm           5           7           6           1           4           6           0           5           4           6           0           5           4           38	Fou PF 1 3 2 0 3 1 1 3 17 T	If         7           Is:G         Is:G           I:         Is:G <t< td=""><td>reen 7P 0 20 9 9 22 10 11 5 0 6 0 83 iical</td><td>AS 1 0 7 3 0 0 1 0 12 12 12</td><td>1<sup>st</sup>5 <b>TO</b> 2 3 1 2 3 0 1 0 0 1 0 0 12 uls:\</td><td>24F 1 0 2 2 0 0 0 0 0 0 0 0 0 0 0 0 0</td><td>Blo BS 0 0 1 0 0 1 0 0 1 0 0 2 4 hingt</td><td>an 1<sup>s</sup> cks BA 0 1 2 2 0 0 0 0 0 0 0 0 0 0 0 0 0</td><td>+/- 2 5 12 8 -1 3 -12 6 5</td><td>1<sup>st</sup> F 3 F 2<sup>nd</sup> F 3 F GM F 3</td><td>FG% 8PT% FG% 8PT% FT% FG% 8PT% FT%</td><td>13-29 4-12 7-12 10-25 2-6 24-27 23-54 6-18 31-39</td><td>44.8% 33.3% 58.3% 40.0% 33.3% 88.9% 42.6% 33.3% 79.5%</td></t<>	reen 7P 0 20 9 9 22 10 11 5 0 6 0 83 iical	AS 1 0 7 3 0 0 1 0 12 12 12	1 <sup>st</sup> 5 <b>TO</b> 2 3 1 2 3 0 1 0 0 1 0 0 12 uls:\	24F 1 0 2 2 0 0 0 0 0 0 0 0 0 0 0 0 0	Blo BS 0 0 1 0 0 1 0 0 1 0 0 2 4 hingt	an 1 <sup>s</sup> cks BA 0 1 2 2 0 0 0 0 0 0 0 0 0 0 0 0 0	+/- 2 5 12 8 -1 3 -12 6 5	1 <sup>st</sup> F 3 F 2 <sup>nd</sup> F 3 F GM F 3	FG% 8PT% FG% 8PT% FT% FG% 8PT% FT%	13-29 4-12 7-12 10-25 2-6 24-27 23-54 6-18 31-39	44.8% 33.3% 58.3% 40.0% 33.3% 88.9% 42.6% 33.3% 79.5%
NO. 15 34 11 20 2 13 Tear Tota	s A&M - 83 Name Henry Colem: Julius Marble Dexter Dennis Wade Taylor Tyrece Radfo Andersson Gr Andre Gordon Hayden Hefne Solomon Was n	F G S G V G rd G arcia h er shington	Min 23:27 25:20 34:25 35:05 34:05 21:19 11:29 05:02 09:48	cord: 17 FG M-A 0-1 8-13 3-9 5-16 3-6 2-4 1-2 0-0 1-3 23-54 J	7-7 (9-2 3P M-A 0-0 0-3 4-10 1-2 0-1 1-2 0-0 0-0 0-0 0-0	FT M-A 0-0 4-9 3-3 8-9 3-4 7-8 2-2 0-0 4-4 31-39 from	11 <b>Re</b> <b>OR</b> 1 5 1 0 1 2 0 0 3 0 13	23 Techr bound DR 4 2 5 1 3 4 0 0 2 4 25 	nds           nors           nors           ror           5           7           6           1           4           6           0           5           4           38	Fou PF 1 3 2 0 3 1 1 3 17 T	If         7           Is:G         Is:G           I:         Is:G <t< td=""><td>reen 7P 0 20 9 9 22 10 11 5 0 6 0 83 iical</td><td>AS 1 0 7 3 0 1 0 12 12 by F</td><td>1<sup>st</sup>5 <b>TO</b> 2 3 1 2 3 0 1 0 0 1 0 0 12 <b>Veric</b></td><td>24F 1 0 2 2 0 0 0 0 0 5 Was</td><td>Blo Bs 0 0 1 0 0 1 0 0 2 4 hingt</td><td>an 1<sup>s</sup> cks BA 0 1 2 0 0 0 0 0 0 0 0 0 0 0 0 0</td><td>+/- 2 5 12 8 -1 3 -12 6 5</td><td>1<sup>st</sup> F 3 F 2<sup>nd</sup> F 3 F GM F 3</td><td>FG% 8PT% FG% 8PT% FT% FG% 8PT% FT%</td><td>13-29 4-12 7-12 10-25 2-6 24-27 23-54 6-18 31-39</td><td>44.8% 33.3% 58.3% 40.0% 33.3% 88.9% 42.6% 33.3% 79.5%</td></t<>	reen 7P 0 20 9 9 22 10 11 5 0 6 0 83 iical	AS 1 0 7 3 0 1 0 12 12 by F	1 <sup>st</sup> 5 <b>TO</b> 2 3 1 2 3 0 1 0 0 1 0 0 12 <b>Veric</b>	24F 1 0 2 2 0 0 0 0 0 5 Was	Blo Bs 0 0 1 0 0 1 0 0 2 4 hingt	an 1 <sup>s</sup> cks BA 0 1 2 0 0 0 0 0 0 0 0 0 0 0 0 0	+/- 2 5 12 8 -1 3 -12 6 5	1 <sup>st</sup> F 3 F 2 <sup>nd</sup> F 3 F GM F 3	FG% 8PT% FG% 8PT% FT% FG% 8PT% FT%	13-29 4-12 7-12 10-25 2-6 24-27 23-54 6-18 31-39	44.8% 33.3% 58.3% 40.0% 33.3% 88.9% 42.6% 33.3% 79.5%
NO.           15           34           0           4           23           11           20           13           Tear           Tota           Bigg	IIS A&M - 83 Name Henry Colema Julius Marble Dexter Dennis Wade Taylor I Tyrece Rafdo Andersson Ga Andre Gordon Hayden Hefne Solomon Was n IIS	F S G V G arcia arcia hington MUB 12 (1 <sup>st</sup> 6:28) 7	Min 23:27 25:20 34:25 35:05 34:05 21:19 11:29 05:02 09:48	Coord: 11 FG M-A 0-1 8-13 3-9 5-16 3-6 2-4 1-2 0-0 1-3 23-54 J F 7 7 7 7 7 7 7 7 7 7 7 7 7	7-7 (9-2 3P M-A 0-0 0-0 0-3 4-10 1-2 0-1 1-2 0-0 0-0 0-0 0-0 0-3 4-10 1-2 0-1 1-2 0-0 0-0 0-0 0-0 0-0 0-0 0-0 0	FT M-A 0-0 4-9 3-3 8-9 3-4 7-8 2-2 0-0 4-4 31-39 from	11 <b>Re</b> <b>OR</b> 1 5 1 0 1 2 0 0 3 0 13	23 Techr bound DR 4 2 5 1 3 4 0 0 2 4 25 AUB	nds           norm           5           7           6           1           4           6           0           5           4           6           0           5           4           38	Fou PF 1 3 3 2 0 3 1 1 3 17 1 U	I6         7           Is:G         Is:G           FD         0           6         3           4         2           4         1           4         25           Gechr         Per	reen 0 20 9 22 10 11 5 0 6 0 83 iical iical	AS 1 0 7 3 0 0 1 0 12 by F 1s	1 <sup>st</sup> 5 <b>TO</b> 2 3 1 2 3 0 1 2 3 0 1 0 0 0 12 <b>V</b> <b>V</b> <b>V</b> <b>V</b> <b>V</b> <b>V</b> <b>V</b> <b>V</b>	24F 1 0 2 2 0 0 0 0 0 0 0 0 0 0 0 0 0	Blo Bs 0 0 1 0 0 1 0 0 1 0 0 2 4 hingt	an 1 <sup>s</sup> base of the second se	+/- 2 5 12 8 -1 3 -12 6 5	1 <sup>st</sup> F 3 F 2 <sup>nd</sup> F 3 F GM F 3	FG% 8PT% FG% 8PT% FT% FG% 8PT% FT%	13-29 4-12 7-12 10-25 2-6 24-27 23-54 6-18 31-39	44.8% 33.3% 58.3% 40.0% 33.3% 88.9% 42.6% 33.3% 79.5%
Tota NO. 15 34 0 4 23 11 20 2 13 Tear Tota Bigg	Is A&M - 83 Name Henry Colem: Julius Marble Dexter Dennis Vade Taylor Wade Taylor Wade Taylor Andre Gordon Hayden Hefin Solomon Was m Is set lead	F s G V G arcia arcia hington <b>AUB</b> 12 (1 <sup>st</sup> 6:28) 7	Min 23:27 25:20 34:25 35:05 34:05 21:19 11:29 05:02 09:48 TAMU	Coord: 11: FG M-A 0-1 8-13 3-9 5-16 3-6 2-4 1-2 0-0 1-3 23-54 J F 7 7 7 7 7 7 7 7 7 7 7 7 7	7-7 (9-2 3P M-A 0-0 0-0 0-3 4-10 1-2 0-1 1-2 0-0 0-0 0-0 0-0 0-0 0-0 0-0 0	) FT M-A 0-0 4-9 3-3 8-9 3-4 7-8 2-2 0-0 4-4 31-39 31-39 from	11 T Re OR 1 5 1 0 1 2 0 0 3 0 13 	23 Techr bound DR 4 2 5 1 3 4 0 0 2 4 25 AUB 12	nds           nots           tot           tot	Fou PF 1 3 2 0 3 1 1 3 17 1 U	I6         7           Is:G         Is:G           FD         0           6         3           4         2           4         1           4         25           Gechr         Per	reen 7P 0 20 9 9 22 10 11 5 0 6 0 83 iical	AS 1 0 7 3 0 1 0 12 12 by F	1 <sup>st</sup> 5 <b>TO</b> 2 3 1 2 3 0 1 2 3 0 1 0 0 0 12 <b>V</b> <b>V</b> <b>V</b> <b>V</b> <b>V</b> <b>V</b> <b>V</b> <b>V</b>	24F 1 0 2 2 0 0 0 0 0 5 Was	Blo Bs 0 0 1 0 0 1 0 0 2 4 hingt	an 1 <sup>s</sup> base of the second se	+/- 2 5 12 8 -1 3 -12 6 5	1 <sup>st</sup> F 3 F 2 <sup>nd</sup> F 3 F GM F 3	FG% 8PT% FG% 8PT% FT% FG% 8PT% FT%	13-29 4-12 7-12 10-25 2-6 24-27 23-54 6-18 31-39	44.8% 33.3% 58.3% 40.0% 33.3% 88.9% 42.6% 33.3% 79.5%
Tota NO. 15 34 0 4 23 11 20 2 13 Tear Tota Bigg Bess Lead	Is A&M - 83 Name Henry Colem: Julius Marble Dexter Dennis Wade Taylor i Dyrece Radlo Andre Sordor Andre Gordon Hayden Hefne Solomon Was m Is Sest lead t Scoring Run	F S G V G rd G arcia b arcia 1 2 (1 <sup>st</sup> 6:28) 7 9(1 <sup>st</sup> 8:12) 1	Min 23:27 25:20 34:25 35:05 34:05 21:19 11:29 05:02 09:48 TAMU	Coord: 11: FG M-A 0-1 8-13 3-9 5-16 3-9 5-16 2-4 1-2 0-0 1-3 23-54 J FG 0-7 T 0-7 T 0-7 FG FG FG FG FG FG FG FG FG FG	7-7 (9-2 3P M-A 0-0 0-3 4-10 1-2 0-1 1-2 0-1 1-2 0-0 0-0 0-0 0-0 0-0 0-0 1-2 0-1 1-2 0-0 0-0 0-0 0-0 0-0 0-0 0-0 0	) FT M-A 0-0 4-9 3-3 8-9 3-4 7-8 2-2 0-0 4-4 31-39 from rers d Char	11 T Re OR 1 5 1 0 1 2 0 0 3 0 13 	23 Fechr DR 4 2 5 1 3 4 0 0 2 4 25 4 25 4 25 4 25 12 38	nds            not            Tor            5         7           6         1           4         6           0         5           4         38           TAM         6           32	Fou PF 1 3 2 0 3 1 1 3 17 1 U	I6         7           Is:G         0           0         6           3         4           2         4           1         1           4         25           7         Per	reen 0 20 9 22 10 11 5 0 6 0 83 iical iical	AS 1 0 7 3 0 0 1 0 12 12 by F 15 3	1 <sup>st</sup> 5 2 3 1 2 3 0 1 0 0 0 12 0 12 0 12 0 12 0	24F 1 0 2 2 0 0 0 0 0 0 0 0 0 0 0 0 0	Blo Bs 0 0 1 0 0 1 0 0 1 0 0 2 4 hingt	an 1 <sup>s</sup> <b>BA</b> 0 1 2 2 0 0 0 0 0 0 0 0 0 0 0 0 0	+/- 2 5 12 8 -1 3 -12 6 5	1 <sup>st</sup> F 3 F 2 <sup>nd</sup> F 3 F GM F 3	FG% 8PT% FG% 8PT% FT% FG% 8PT% FT%	13-29 4-12 7-12 10-25 2-6 24-27 23-54 6-18 31-39	44.8% 33.3% 58.3% 40.0% 33.3% 88.9% 42.6% 33.3% 79.5%

# 2022 23 BOX SCORES

## GAME 25 | NO. 3 ALABAMA 77, AUBURN 69

	та - 77		Re	cord: 22	-3 (12-		A 02	laba	ketbal ama Nevili 23 Mer	at A	ub na, Ar	urn aburn	inal				Offici	als: T	arry Oç	lesby, Jo	Game Du Attend	ne: 1:00 PM ration: 2:09 ance: 9,121 Owen Shortt
				FG	3P	FT	Re	bou	inds	Fo	uls	тр	AS	то	ет	Blo	cks	+/-		Shooti	ng By Pe	riod
NO.	Name		Min	M-A	M-A	M-A	OR	DR	тот	PF	FD		AS	10	31	BS	BA	+/-	1 <sup>st</sup>	FG%	15-24	62.5%
15	Noah Clowney	F	24:18	2-3	0-1	2-2	1	6	7	3	1	6	1	1	1	0	0	-4		3PT%	3-9	33.3%
24	Brandon Miller	F	37:17	5-12	0-7	3-4	2	4	6	1	4	13	3	3	1	0	0	10		FT%	4-6	66.7%
14	Charles Bediako	С	27:55	3-4	0-0	0-2	1	4	5	3	3	6	2	1	1	2	0	4	2 <sup>nd</sup>	FG%	14-25	56.0%
0	Jaden Bradley	G	21:38	5-6	0-0	2-6	0	1	1	2	4	12	2	0	1	0	0	-3		3PT%	3-12	25.0%
1	Mark Sears	G	33:22	5-7	2-3	3-4	0	6	6	3	3	15	3	4	3	0	1	4		FT%	9-17	52.9%
5	Jahvon Quinerly		10:54	1-1	0-0	0-0	0	1	1	2	0	2	0	2	0	0	0	3	GN	FG%	29-49	59.2%
25	Nimari Burnett		16:59	2-7	1-5	0-1	2	1	3	2	2	5	2	1	0	0	0	14		3PT%	6-21	28.6%
4	Noah Gurley		02:48	0-1	0-0	0-0	0	0	0	0	0	0	0	0	0	0	0	-1		FT%	13-23	56.5%
3	Rylan Griffen		20:40	5-7	3-5	3-4	0	2	2	0	2	16	1	0	0	2	1	13	_	Dead	Ball Rebo	unds: 4, 1
23	Nick Pringle		04:09	1-1	0-0	0-0	0	2	2	0	1	2	0	0	0	1	0	0				
Tear	n						0	1	1			0		2								
Tota	ls			29-49	6-21	13-23	6	28	34	16	20	77	14	14	7	5	2	8				

Technical Fouls::NONE

\ubu	m - 69		Re	cord: 17	7-8 (7-5	5)																
				FG	3P	FT	Re	bou	nds	Fo	uls	тр	AS	то	ст	Blo	cks	+/-	S	hooti	ng By Pe	riod
NO.	Name		Min	M-A	M-A	M-A	OR	DR	тот	PF	FD		AS	10	31	BS	BA	+/-	1 <sup>st</sup> F	3%	10-27	37.0%
2	Jaylin Williams	F	28:23	5-8	3-6	3-4	0	0	0	4	4	16	0	1	2	0	0	0	3	•т%	5-13	38.5%
4	Johni Broome	F	28:16	3-11	0-0	2-2	3	6	9	4	2	8	2	0	1	1	1	-4	F	۳%	12-14	85.7%
1	Wendell Green Jr.	G	32:44	7-19	4-9	6-8	2	1	3	1	3	24	2	2	2	0	3	-2	2 <sup>nd</sup> F	3%	10-35	28.6%
12	Zep Jasper	G	13:53	0-2	0-2	0-0	0	0	0	1	0	0	0	0	0	0	0	-1	31	•т%	2-11	18.2%
22	Allen Flanigan	G	30:07	1-9	0-2	5-6	2	4	6	4	4	7	0	1	1	0	0	-12	F	۳%	10-12	83.3%
0	K.D. Johnson		26:07	3-9	0-3	6-6	2	5	7	2	3	12	3	0	2	0	1	-7	GM F	3%	20-62	32.3%
44	Dylan Cardwell		11:44	1-1	0-0	0-0	3	0	3	0	0	2	2	2	0	0	0	-4	3	•Т%	7-24	29.2%
5	Chris Moore		12:07	0-1	0-1	0-0	1	0	1	1	0	0	0	3	0	1	0	-8	F	۳%	22-26	84.6%
24	Lior Berman		09:23	0-1	0-1	0-0	0	0	0	2	0	0	1	0	1	0	0	4		Dead	Ball Rebo	ounds: 1,
3	Tre Donaldson		07:16	0-1	0-0	0-0	0	2	2	1	0	0	1	1	0	0	0	-6				
Tear	n						3	2	5			0		1								
Tota	ls			20-62	7-24	22-26	16	20	36	20	16	69	11	11	9	2	5	-8				
													Т	echn	ical	Fou	Is: N	ONE				

 ALA
 AUB
 Points from
 ALA | AUB
 Period Scoring

 Best Scoring RU102\*008)
 0(1\*1240)
 Turnovers
 9
 17

 Best Scoring RU104\*05
 9(1\*1455)
 Period 44
 10
 14L
 37
 40
 77

 Times Tide
 7
 Fast Breaks
 14
 7
 8
 ALA
 37
 40
 77

 Times With Lead
 10:11
 24:55
 Bench
 25
 14
 AUB
 37
 32
 69

## GAME 26 | AUBURN 89, MISSOURI 56

NC	ТАЛ						N	Aiss 2/14/23	ketbal ouri : 3 Nevili -23 Mer	at A	ub na, A	urn Jburn				Offici	als: D	on Dail	y, Vladimir Voya		iance: 9
Aisso	ouri - 56		Re	cord: 19						_									-		
NO	Name		Min	FG M-A	3P M-A	FT M-A		bou DR	nds TOT	Fo		ΤР	AS	то	sт	Blo	BA	+/-	shooti	ng By Pe 7-26	eriod 26.9
24	Kobe Brown	F		3.7	1-3	0-0	0	5	5	2	1	7	5	2	1	1	1	-14	3PT%	0-8	0.0
35	Noah Carter	F		1-7	0-2	2-2	2	3	5	1	2	4	0	1	0	0	0	-12	FT%	4-6	66.7
4	DeAndre Ghols	ston G		1-10	0-2	8-8	0	2	2	2	8	10	3	4	2	0	0	-18	2nd FG%	11-31	35.5
5	D'Moi Hodge	G		2-6	1-3	2-2	0	3	3	4	1	7	0	0	1	0	1	-32	2 3PT%	5-14	35.7
10	Nick Honor	G		3-7	1-4	0-0	1	0	1	2	0	7	1	1	1	0	1	-27	FT%	11-12	91.7
55	Sean East II	-	31:50	5-13	1-4	3-4	2	2	4	2	4	14	1	4	1	0	1	-25	GM EG%	18-57	31.6
0	Mohamed Diar	ra	15:41	0-2	0-1	0-2	2	1	3	1	3	0	0	3	0	2	1	-23	3PT%	5-22	22.7
23	Aidan Shaw		20:24	2-4	0-2	0-0	0	2	2	2	0	4	0	0	0	1	0	-8	FT%	15-18	83.3
	Kaleb Brown		10:13	1-1	1-1	0-0	0	0	0	0	0	3	0	0	0	0	0	-6	Dead	Ball Rebo	unde:
1								1		-		0	-	1	- 1	-	-		Deud	Dunneou	201103.1
1 Tear							0		1												
Tear Tota	n		Re	18-57 cord: 18		15-18	7	1	1 26	16	19	56	10 Te	16	6 ical	4 Foul	5 s::N	-33 ONE			
Tear Tota	m Ils		Re				7	19			19 uls	56	Te	16 echn	ical	Foul	-	ONE	Shooti	ng By Pe	eriod
Tear Tota Aubu	m Ils		Re	cord: 18	3-8 (8-5	i)	7	19 ebou	26 Inds		uls			16	ical	Foul	s::N		Shooti 1 <sup>st</sup> FG%	ng By Pe 17-34	eriod 50.0
Tear Tota Aubu	n als Irn - 89	; F	Min	cord: 18	3-8 (8-5 3P	) FT	7 Re	19 ebou	26 Inds	Fo	uls	56	Te	16 echn	ical	Foul	s::N	ONE			50.0
Tear Tota Aubu	m Ils Irn - 89 Name Jaylin Williams Johni Broome	F	Min 25:10 20:32	Cord: 18 FG M-A 3-8 8-13	3P M-A 0-2 0-0	FT M-A 3-3 4-5	7 7 0R 2 5	19 8 <b>bo</b> u	26 Inds TOT	Fo PF 2 2	uls FD	56 TP 9 20	<b>AS</b> 3 2	16 echn TO 2 4	ST 1 0	Foul Blo BS 0 1	s::N cks BA 1 2	+/- 34 14	1 <sup>st</sup> FG%	17-34	
Tear Tota Aubu NO. 2	n Ils Irn - 89 Jaylin Williams	F I Jr. G	Min 25:10 20:32 23:59	Cord: 18 FG M-A 3-8 8-13 0-4	3P M-A 0-2 0-0 0-1	5) FT M-A 3-3	7 7 0R 2 5 0	19 <b>bol</b> <b>DR</b> 5 5 4	26 Inds TOT 7 10 4	Fc PF 2 2 3	uls FD 2 4 4	56 TP 9 20 5	<b>AS</b> 3 2 9	16 schn TO 2 4 0	<b>ST</b> 1 1	Blo BS 0	s::N cks BA	+/- 34 14 20	1 <sup>st</sup> FG% 3PT%	17-34 6-12	50.0 50.0
Tear Tota NO. 2 4 1	m als Irn - 89 Jaylin Williams Johni Broome Wendell Green Zep Jasper	F	Min 25:10 20:32 23:59	Cord: 18 FG M-A 3-8 8-13 0-4 2-5	3-8 (8-5 3P M-A 0-2 0-0 0-1 2-3	FT M-A 3-3 4-5 5-5 0-0	7 7 0R 2 5	19 19 5 5 4 2	26 Inds TOT 7 10 4 2	Fo PF 2 2	FD 2 4 4 0	56 TP 9 20	<b>AS</b> 3 2	16 echn 2 4 0 0	<b>ST</b> 1 0 1 0	Foul BIC BS 0 1 0 1	s::N cks BA 1 2	+/- 34 14 20 17	1 <sup>st</sup> FG% 3PT% FT%	17-34 6-12 5-7	50.0 50.0 71.4
Tear Tota NO. 2 4 1 12 22	m als nr - 89 Jaylin Williams Johni Broome Wendell Green Zep Jasper Allen Flanigan	F I Jr. G	Min 25:10 20:32 23:59 17:45 24:32	cord: 18 FG M-A 3-8 8-13 0-4 2-5 6-7	3P M-A 0-2 0-0 0-1 2-3 1-2	5) FT M-A 3-3 4-5 5-5 0-0 3-3	7 7 2 5 0 0 0	19 5 5 4 2 3	26 Inds TOT 7 10 4 2 3	Fc PF 2 2 3 2 1	PD 2 4 4 0 3	56 <b>TP</b> 9 20 5 6 16	<b>AS</b> 3 2 9 0 0	16 chn 2 4 0 2	<b>ST</b> 1 0 1 0 2	Foul BIC BS 0 1 0 1 0	s::N cks BA 1 2 0 1 0 1 0	+/- 34 14 20 17 32	1 <sup>st</sup> FG% 3PT% FT% 2 <sup>nd</sup> FG% 3PT% FT%	17-34 6-12 5-7 15-32	50.0 50.0 71.4 46.9
Tear Tota NO. 2 4 1 12 22 0	m Ils Name Jaylin Williams Johni Broome Wendell Green Zep Jasper Allen Flanigan K.D. Johnson	F I Jr. G G	Min 25:10 20:32 23:59 17:45 24:32 20:14	Cord: 18 FG M-A 3-8 8-13 0-4 2-5 6-7 5-9	3-8 (8-5 3P M-A 0-2 0-0 0-1 2-3 1-2 4-6	<b>FT</b> <b>M-A</b> 3-3 4-5 5-5 0-0 3-3 1-4	7 0R 2 5 0 0 0 1	19 <b>abol</b> <b>b</b> <b>b</b> <b>b</b> <b>b</b> <b>c</b> <b>b</b> <b>c</b> <b>c</b> <b>c</b> <b>c</b> <b>c</b> <b>c</b> <b>c</b> <b>c</b>	26 Inds TOT 7 10 4 2 3 4	Fo PF 2 2 3 2 1 3	PUIS FD 2 4 4 0 3 3	56 <b>TP</b> 9 20 5 6 16 15	<b>AS</b> 3 2 9 0 0 0	16 schn 2 4 0 2 2 2	<b>ST</b> 1 0 1 2 3	<b>Blo</b> BS 0 1 0 1 0 0	s::N BA 1 2 0 1 0 0 0	+/- 34 14 20 17 32 21	1 <sup>st</sup> FG% 3PT% FT% 2 <sup>nd</sup> FG% 3PT%	17-34 6-12 5-7 15-32 3-6	50.0 50.0 71.4 46.9 50.0 84.6
Tear Tota NO. 2 4 1 12 22 0 5	m Is rn - 89 Jaylin Williams Johni Broome Wendell Green Zep Jasper Allen Flanigan K.D. Johnson Chris Moore	F I Jr. G G	Min 25:10 20:32 23:59 17:45 24:32 20:14 12:49	Cord: 18 FG M-A 3-8 8-13 0-4 2-5 6-7 5-9 0-0	3-8 (8-5 3P M-A 0-2 0-0 0-1 2-3 1-2 4-6 0-0	5) FT M-A 3-3 4-5 5-5 0-0 3-3 1-4 0-0	7 0R 2 5 0 0 0 1 0	19 <b>Bbol</b> <b>DR</b> 5 5 4 2 3 2 3 2	26 Inds TOT 7 10 4 2 3 4 2	Fo PF 2 2 3 2 1 3 2 1 3 2	PD 2 4 4 0 3 3 0	56 <b>TP</b> 9 20 5 6 16 15 0	<b>AS</b> 3 2 9 0 0 0 4	16 echn 2 4 0 2 2 2 2 2	<b>ST</b> 1 0 1 2 3 0	Foul BIC BS 0 1 0 1 0 0 0 0	s::N BA 1 2 0 1 0 0 0 0	+/- 34 14 20 17 32 21 4	1 <sup>st</sup> FG% 3PT% FT% 2 <sup>nd</sup> FG% 3PT% FT% GM FG% 3PT%	17-34 6-12 5-7 15-32 3-6 11-13 32-66 9-18	50.0 50.0 71.4 46.9 50.0 84.6 48.5 50.0
Tear Tota NO. 2 4 1 22 22 0 5 24	m Is Name Jaylin Williams Johni Broome Wendell Green Wendell Green K.D. Johnson Chris Moore Lior Berman	F I Jr. G G G	Min 25:10 20:32 23:59 17:45 24:32 20:14 12:49 15:28	Cord: 18 FG M-A 3-8 8-13 0-4 2-5 6-7 5-9 0-0 3-4	3-8 (8-5 3P M-A 0-2 0-0 0-1 2-3 1-2 4-6 0-0 2-2	FT M-A 3-3 4-5 5-5 0-0 3-3 1-4 0-0 0-0	7 7 0 7 2 5 0 0 0 0 1 0 1 0	19 2000 20	26 <b>Inds</b> TOT 7 10 4 2 3 4 2 1	Fo PF 2 2 3 2 1 3 2 1 3 2 1	FD 2 4 4 3 3 0 0	56 <b>TP</b> 9 20 5 6 16 15 0 8	<b>AS</b> 3 2 9 0 0 0 4 0	16 echn 2 4 0 2 2 2 2 1	ST 1 0 1 0 2 3 0 0	<b>Blo</b> <b>BS</b> 0 1 0 1 0 0 0 0 0	s::N BA 1 2 0 1 0 0 0 0 0 0	+/- 34 14 20 17 32 21 4 1	1 <sup>st</sup> FG% 3PT% FT% 2 <sup>nd</sup> FG% 3PT% FT% GM FG%	17-34 6-12 5-7 15-32 3-6 11-13 32-66	50.0 50.0 71.4 46.9 50.0 84.6 48.5
Tear Tota Aubu 2 4 1 22 24 12 22 0 5 24 44	m IIS III S IAIM Williams Johni Broome Wendell Green Zep Jasper Wendell Green Zep Jasper Allen Flanigan K.D. Johnson Chris Moore Lior Berman Dylan Cardwell Dylan Cardwell	I Jr. G G G	Min 25:10 20:32 23:59 17:45 24:32 20:14 12:49 15:28 16:38	Cord: 18 FG M-A 3-8 8-13 0-4 2-5 6-7 5-9 0-0 3-4 4-8	3-8 (8-5 3P M-A 0-2 0-0 0-1 2-3 1-2 4-6 0-0 2-2 0-0	FT M-A 3-3 4-5 5-5 0-0 3-3 1-4 0-0 0-0 0-0 0-0	7 7 0 7 2 5 0 0 0 1 0 1 5	19 <b>Bbol</b> <b>DR</b> 5 5 4 2 3 3 2 0 5	26 TOT 7 10 4 2 3 4 2 1 10	Fc PF 2 3 2 1 3 2 1 3 2 1 0	FD 2 4 4 0 3 3 0 0 0 0	56 <b>TP</b> 9 20 5 6 16 15 0 8 8	<b>AS</b> 3 2 9 0 0 0 4 0 1	16 echn 2 4 0 2 2 2 2 1 1	<b>ST</b> 1 0 1 0 2 3 0 0 0 0 0	Foul BIC BS 0 1 0 1 0 0 0 0 3	s::N BA 1 2 0 1 0 0 0 0 0 0 0	+/- 34 14 20 17 32 21 4 1 13	1 <sup>st</sup> FG% 3PT% FT% 2 <sup>nd</sup> FG% 3PT% FT% GM FG% 3PT% FT%	17-34 6-12 5-7 15-32 3-6 11-13 32-66 9-18	50.0 50.0 71.4 46.9 50.0 84.6 48.5 50.0 80.0
Tear Tota NO. 2 4 1 22 22 0 5 24 44 3	m IIS INAME Jaylin Williams Johni Broome Wendell Green Zep Jasper Allen Flanigan K.D. Johnson Chris Moore Lior Berman Dylan Cardwell Tre Donaldson	I Jr. G G G	Min 25:10 20:32 23:59 17:45 24:32 20:14 12:49 15:28 16:38 16:01	Cord: 18 FG M-A 3-8 8-13 0-4 2-5 6-7 5-9 0-0 3-4 4-8 1-3	3-8 (8-5 3P M-A 0-2 0-0 0-1 2-3 1-2 4-6 0-0 2-2 0-0 0-0 0-0	FT M-A 3-3 4-5 5-5 0-0 3-3 1-4 0-0 0-0 0-0 0-0 0-0	7 7 8 0 0 0 0 1 5 0 1 5 0 1 5 0 1 5 0 1 5 0 1 5 0 0 1 5 0 0 1 5 0 0 1 1 1 1 1 1 1 1 1 1 1 1 1	19 19 19 19 19 10 10 10 10 10 10 10 10 10 10	26 <b>Inds</b> TOT 7 10 4 2 3 4 2 3 4 2 1 10 1	Fo PF 2 2 3 2 1 3 2 1 3 2 1 0 3	FD 2 2 4 4 3 3 0 0 0 0 0 0	56 <b>TP</b> 9 20 5 6 16 15 0 8 8 2	AS 3 2 9 0 0 0 0 4 0 1 2	16 echn 2 4 0 2 2 2 2 1 1 1 1	ST 1 0 1 0 2 3 0 0 0 0 2	<b>Blo</b> <b>BS</b> 0 1 0 1 0 0 0 0 0 0 0 0 0 0 0 0 0	s::N BA 1 2 0 1 0 0 0 0 0 0 0 0 0	+/- 34 14 20 17 32 21 4 1 13 13	1 <sup>st</sup> FG% 3PT% FT% 2 <sup>nd</sup> FG% 3PT% FT% GM FG% 3PT% FT%	17-34 6-12 5-7 15-32 3-6 11-13 32-66 9-18 16-20	50.0 50.0 71.4 46.9 50.0 84.6 48.5 50.0 80.0
Tear Tota NO. 2 4 1 12 22 0 5 24 44 3 21	m In - 89 Jaylin Williams Johni Broome Wendell Green Zep Jasper Allen Flanigan K.D. Johnson Chris Moore Lior Berman Dylan Cardwel Tre Donaldson Yohan Traore	I Jr. G G G	Min 25:10 20:32 23:59 17:45 24:32 20:14 12:49 15:28 16:38 16:38 16:01 04:51	Cord: 18 FG M-A 3-8 8-13 0-4 2-5 6-7 5-9 0-0 3-4 4-8 1-3 0-3	3-8 (8-5 3P M-A 0-2 0-0 0-1 2-3 1-2 4-6 0-0 2-2 0-0 0-0 0-1 0-0 0-1 1-2 4-6 0-0 0-0 0-1 0-1 1-2 4-6 0-0 0-0 0-0 0-0 0-1 1-2 4-6 0-0 0-0 0-1 1-2 4-6 0-0 0-0 0-1 1-2 4-6 0-0 0-1 1-2 4-6 0-0 0-1 1-2 4-6 0-0 0-1 1-2 4-6 0-0 0-1 1-2 4-6 0-0 0-1 1-2 4-6 0-0 0-1 1-2 1-2 1-2 1-2 1-2 1-2 1-2 1	FT M-A 3-3 4-5 5-5 0-0 3-3 1-4 0-0 0-0 0-0 0-0 0-0 0-0 0-0	7 7 8 0 0 0 0 1 0 1 5 0 1 5 0 1 5 0 1 5 0 1 5 0 1 5 0 1 5 0 0 1 5 0 0 1 5 0 1 5 0 1 5 0 1 1 1 1 1 1 1 1 1 1 1 1 1	19 19 19 5 5 5 4 2 3 2 0 5 1 2	26 Inds TOT 7 10 4 2 3 4 2 1 10 10 1 3	Fc PF 2 2 3 2 1 3 2 1 3 2 1 0 3 0	FD 2 4 4 3 3 0 0 0 0 0 0 0 0	56 9 20 5 6 16 15 0 8 8 2 0	AS 3 2 9 0 0 0 0 4 0 1 2 0	16 echn 2 4 0 2 2 2 2 1 1 1 1 0	<b>ST</b> 1 0 1 0 2 3 0 0 0 0 2 0 0 0 2 0 0 0 0 0 0 0 0 0 0 0 0 0	<b>Blo</b> BS 0 1 0 1 0 0 0 0 0 0 0 0 0 0 0 0 0 0 0	s::N BA 1 2 0 1 2 0 1 0 0 0 0 0 0 0 0 0 0 0 0 0	+/- 34 14 20 17 32 21 4 1 13 13 13 1	1 <sup>st</sup> FG% 3PT% FT% 2 <sup>nd</sup> FG% 3PT% FT% GM FG% 3PT% FT%	17-34 6-12 5-7 15-32 3-6 11-13 32-66 9-18 16-20	50.0 50.0 71.4 46.9 50.0 84.6 48.5 50.0 80.0
Tear Tota NO. 2 4 1 12 22 0 5 24 44 3 21 25	m	I Jr. G G G	Min 25:10 20:32 23:59 17:45 24:32 20:14 12:49 15:28 16:38 16:01	Cord: 18 FG M-A 3-8 8-13 0-4 2-5 6-7 5-9 0-0 3-4 4-8 1-3	3-8 (8-5 3P M-A 0-2 0-0 0-1 2-3 1-2 4-6 0-0 2-2 0-0 0-0 0-0	FT M-A 3-3 4-5 5-5 0-0 3-3 1-4 0-0 0-0 0-0 0-0 0-0	7 7 0 8 0 0 0 0 0 1 0 1 5 0 0 1 1 1	19 19 19 19 19 10 10 10 10 10 10 10 10 10 10	26 Inds TOT 7 10 4 2 3 4 2 1 10 1 3 1 1	Fo PF 2 2 3 2 1 3 2 1 3 2 1 0 3	FD 2 2 4 4 3 3 0 0 0 0 0 0	56 <b>TP</b> 9 20 5 6 16 15 0 8 8 2 0 0 0	AS 3 2 9 0 0 0 0 4 0 1 2	16 echn 2 4 0 2 2 2 2 1 1 1 0 0 0	ST 1 0 1 0 2 3 0 0 0 0 2	<b>Blo</b> <b>BS</b> 0 1 0 1 0 0 0 0 0 0 0 0 0 0 0 0 0	s::N BA 1 2 0 1 0 0 0 0 0 0 0 0 0	+/- 34 14 20 17 32 21 4 1 13 13	1 <sup>st</sup> FG% 3PT% FT% 2 <sup>nd</sup> FG% 3PT% FT% GM FG% 3PT% FT%	17-34 6-12 5-7 15-32 3-6 11-13 32-66 9-18 16-20	50.0 50.0 71.4 46.9 50.0 84.6 48.5 50.0 80.0
Tear Tota NO. 2 4 1 12 22 0 5 24 44 3 21	m IIIIIIIIIIIIIIIIIIIIIIIIIIIIIIIIIIII	I Jr. G G G	Min 25:10 20:32 23:59 17:45 24:32 20:14 12:49 15:28 16:38 16:38 16:01 04:51	Cord: 18 FG M-A 3-8 8-13 0-4 2-5 6-7 5-9 0-0 3-4 4-8 1-3 0-3	B-8 (8-5           3P           M-A           0-2           0-0           0-1           2-3           1-2           4-6           0-0           2-2           0-0           0-1           2-2           0-0           0-1           0-1	FT           M-A           3-3           4-5           5-5           0-0           3-3           1-4           0-0           0-0           0-0           0-0           0-0           0-0           0-0           0-0           0-0           0-0           0-0	7 7 8 0 0 0 0 1 0 1 5 0 1 5 0 1 5 0 1 5 0 1 5 0 1 5 0 1 5 0 0 1 5 0 0 1 5 0 1 5 0 1 5 0 1 1 1 1 1 1 1 1 1 1 1 1 1	19 19 19 19 10 10 10 10 10 10 10 10 10 10	26 Inds TOT 7 10 4 2 3 4 2 1 10 10 1 3	Fo PF 2 2 3 2 1 3 2 1 3 2 1 0 3 0 0	FD 2 4 4 3 3 0 0 0 0 0 0 0 0	56 9 20 5 6 16 15 0 8 8 2 0	AS 3 2 9 0 0 0 0 4 0 1 2 0	16 echn 2 4 0 2 2 2 2 1 1 1 1 0	<b>ST</b> 1 0 1 0 2 3 0 0 0 0 2 0 0 0 2 0 0 0 0 0 0 0 0 0 0 0 0 0	Blo           BS           0           1           0           1           0           0           0           0           0           0           0           0           0           0           0           0           0           0           0           0	s::N BA 1 2 0 1 0 0 0 0 0 0 0 0 0 0 0 0 0 0	+/- 34 14 20 17 32 21 4 1 13 13 13 1	1 <sup>st</sup> FG% 3PT% FT% 2 <sup>nd</sup> FG% 3PT% FT% GM FG% 3PT% FT%	17-34 6-12 5-7 15-32 3-6 11-13 32-66 9-18 16-20	50.0 50.0 71.4 46.9 50.0 84.6 48.5 50.0 80.0

	MIZ										
		AUB	Points from	MIZ	AUB	Period	Period by Period Scoring				
Biggest lead	0 (1 <sup>st</sup> 20:00)	39 (2 <sup>nd</sup> 2:10)	Turnovers	21	23	Ferrou	1st	2nd	TOT		
Best Scoring Run	6(1 <sup>st</sup> 6:53)	14(1 <sup>st</sup> 13:06)	Paint	24	42						
Lead Changes		0	Second Chance	8	17	MIZ	18	38	56		
Times Tied		0	Fast Breaks 5 8		8	AUB	45	44	89		
Time with Lead	00:00	38:21	Bench	21	33	AUB	45	44	89		
					للتتعا		L				

## GAME 27 | VANDERBILT 67, AUBURN 65

NC	'AA						Au	I Baski J <b>buri</b> 3 Memo 2022-2	at ial G	Va	nde	rbil	t i							Game Ti Game Du Attenda	
Aubu	m - 65		Rei	cord: 18	-9 (8-6	a										Off	icials:	Stever	n Anderson, Ola	ndis Poole,	Todd Au
1000			1	FG	3P	FT	Rel	boun	e	Foi	ıle					Blo	cks		Shooti	ng By Pe	ariod
NO.	Name		Min	M-A	M-A	M-A	OR	DR T	т	PF	FD	TP	AS	то	ST	BS	BA	+/-	1 <sup>st</sup> FG%	11-30	36.7
2	Javlin Williams	F	30:38	8-12	1-3	0-0	0	6	3	1	0	17	2	0	0	1	0	-6	3PT%	2-10	20.0
4	Johni Broome	Ē	28:59	8-15	1-3	3-4	2		5	4	2	20	2	4	1	0	1	4	FT%	3-6	50
1	Wendell Green Jr.	G	30.07	2-14	0-3	1-2	1		3	2	3	5	1	2	3	0	4	-2	2nd FG%	16-32	50.0
12	Zep Jasper	G	16:24	0-1	0-1	0-0	1	1	5	1	1	0	1	2	0	0	0	-7	3PT%	4-9	44.4
22	Allen Flanigan	G		2-6	1-2	0-0	0	1		1	0	5	2	0	0	0	0	5	FT%	2-4	50
0	K.D. Johnson		23:47	2-5	1-3	1-4	0	1		3	4	6	2	0	1	0	0	3	GM FG%	27-62	43.5
3	Tre Donaldson		09:42	0-1	0-0	0-0	0	2	2	2	0	0	2	1	0	0	õ	2	3PT%	6-19	31.6
44	Dylan Cardwell		11:01	1-2	0-0	0-0	1	1	2	2	0	2	0	0	1	0	1	-6	FT%	5-10	50.0
24	Lior Berman		13:36	3-5	2-4	0-0	1	0	1	2	1	8	0	0	0	0	0	-7	Dead	Ball Rebo	unds:
			09:22	1-1	0-0	0-0	1	0	1	0	0	2	1	0	0	1	0	4	Deud	Dun noor	/01103.1
5	Chris Moore																				
-			09:22	1-1	0-0	0-0	3		5	0		0		0				-			
Tean	n		09:22				3	2	5	18	11	0 65	13	0 9	6	2	6	-2			
Tean Tota	ls			27-62	6-19	5-10	3	2	5		11	•		9		_	6 s::N				
Tean Tota	n			27-62	6-19	5-10 6)	3	2	5	18		•		9		Foul	s::N		Chara	0 0	-ind
Tean Tota 'ande	ls arbilt - 67		Ree	27-62 cord: 15 FG	6-19 -12 (8- 3P	5-10 6) FT	3 10 Re	2 25 3	5 5 ds	18 Fo	uls	•		9		Foul	s::N			ng By Pe	
Tean Tota 'ande	n Is erbilt - 67 Name	-	Rec	27-62 cord: 15 FG M-A	6-19 -12 (8- 3P M-A	5-10 6) FT M-A	3 10 Re OR	2 25 3 bour	5 5 ds от	18 Fo	uls FD	65 TP	AS	9 echn	ical ST	Foul Blc BS	IS::N	-/+	1 <sup>st</sup> FG%	9-30	30.0
Tean Tota 'ande NO. 10	n Is erbilt - 67 Name Myles Stute	F	Rec Min 29:01	27-62 cord: 15 FG M-A 2-8	6-19 -12 (8- 3P M-A 2-6	5-10 6) FT M-A 0-0	3 10 Re OR 1	2 25 25 25 25 25 25 25 25 25 25 25 25 25	5 5 от 6	18 Fo PF	uls FD	65 TP 6	AS 0	9 echn TO 0	ical ST 0	Foul Blc BS	ocks BA	+/- 4	1 <sup>st</sup> FG% 3PT%	9-30 5-11	30.0 45.5
Tean Tota 'ande NO. 10 21	n Is arbiit - 67 Name Myles Stute Liam Robbins	C	Rec Min 29:01 27:04	27-62 FG M-A 2-8 3-10	6-19 -12 (8- 3P M-A 2-6 1-2	5-10 6) FT M-A 0-0 17-20	3 10 Re 0R 1 8	2 25 25 25 25 25 20 25 20 20 20 20 20 20 20 20 20 20 20 20 20	5 5 0T 6 12	18 PF 1 2	uls FD 1	65 TP 6 24	<b>AS</b> 0 1	9 echn TO 0 3	sT 0 1	Foul BIC BS 1	BA 0 0	+/- 4 -4	1 <sup>st</sup> FG% 3PT% FT%	9-30 5-11 8-12	30.0 45.5 66.7
Tean Tota /ande NO. 10 21 0	n Is srbilt - 67 Name Myles Stute Liam Robbins Tyrin Lawrence	C G	Rev Min 29:01 27:04 31:55	27-62 FG M-A 2-8 3-10 4-11	6-19 -12 (8- 3P M-A 2-6 1-2 0-1	6) FT M-A 0-0 17-20 1-2	3 10 <b>Re</b> 0R 1 8 1	2 25 25 25 25 25 25 25 20 20 20 20 20 20 20 20 20 20 20 20 20	5 5 0T 6 12 6	18 PF 1 2 1	uls FD 1 11 1	65 TP 6 24 9	<b>AS</b> 0 1 3	9 echn 0 3 1	0 1	Foul Blc BS 1 1 1	ocks BA 0 1	+/- 4 -4 -2	1 <sup>st</sup> FG% 3PT% FT% 2 <sup>nd</sup> FG%	9-30 5-11 8-12 11-26	30.0 45.5 66.7 42.3
Tean Tota ande NO. 10 21 0 5	n Is Prbilt - 67 Name Myles Stute Liam Robbins Tyrin Lawrence Ezra Manjon	C G G	Rev 29:01 27:04 31:55 32:22	27-62 FG M-A 2-8 3-10 4-11 2-9	6-19 -12 (8- 3P M-A 2-6 1-2 0-1 1-1	5-10 6) FT M-A 0-0 17-20 1-2 2-4	3 10 <b>Re</b> 0R 1 8 1 1	2 25 25 2 bour 5 4 5 2	5 5 6 12 6 3	18 PF 1 2 1 2	uls FD 1 11 1 3	65 7 6 24 9 7	<b>AS</b> 0 1 3 5	9 echn 0 3 1 1	0 1 0	<b>Bio</b> BS 1 1 1 2	0 0 0 0 1 0	+/- 4 -4 -2 7	1 <sup>st</sup> FG% 3PT% FT% 2 <sup>nd</sup> FG% 3PT%	9-30 5-11 8-12 11-26 2-7	30.0 45.5 66.7 42.3 28.6
7 and 7 and 10 21 0 5 12	n Is wbit - 67 Name Myles Stute Liam Robbins Tyrin Lawrence Ezra Manjon Trey Thomas	C G	Ret 29:01 27:04 31:55 32:22 26:19	27-62 FG M-A 2-8 3-10 4-11 2-9 3-11	6-19 -12 (8- 3P M-A 2-6 1-2 0-1 1-1 2-7	5-10 6) FT M-A 0-0 17-20 1-2 2-4 0-0	3 10 0R 1 8 1 1 0	2 25 25 25 2 25 3 4 5 4 5 2 0	5 5 5 6 12 6 3 0	18 PF 1 2 1 2 1	uls FD 1 11 1 3 0	65 7 6 24 9 7 8	<b>AS</b> 0 1 3 5 2	9 echn 0 3 1 1 0	ical ST 0 1 1 0 3	<b>Blc</b> BS 1 1 1 2 0	0 0 0 0 1 0 0	+/- 4 -4 -2 7 -3	1 <sup>st</sup> FG% 3PT% FT% 2 <sup>nd</sup> FG% 3PT% FT%	9-30 5-11 8-12 11-26 2-7 12-15	30.0 45.5 66.7 42.3 28.6 80
Tean Tota 7ande NO. 10 21 0 5 12 4	n srbit - 67 Name Myles Stute Liam Robbins Tyrin Lawrence Ezra Manjon Trey Thomas Jordan Wright	C G G	Rev 29:01 27:04 31:55 32:22 26:19 21:18	27-62 FG M-A 2-8 3-10 4-11 2-9 3-11 3-4	6-19 -12 (8- 3P M-A 2-6 1-2 0-1 1-1 2-7 1-1	5-10 5-10 6) FT M-A 0-0 17-20 1-2 2-4 0-0 0-1	3 10 <b>Re</b> 0R 1 8 1 1 0 0	2 25 25 2 5 4 5 2 0 7	5 5 6 12 6 3 0 7	18 PF 1 2 1 2 1 1	uls FD 1 11 1 3 0 1	65 7 6 24 9 7 8 7 8 7	<b>AS</b> 0 1 3 5 2 1	9 echn 0 3 1 1 0 4	<b>ST</b> 0 1 1 0 3 1	<b>Bic</b> BS 1 1 1 2 0	0 0 0 0 1 0 0 1 0 0	+/- 4 -4 -2 7 -3 6	1 <sup>st</sup> FG% 3PT% FT% 2 <sup>nd</sup> FG% 3PT% FT% GM FG%	9-30 5-11 8-12 11-26 2-7 12-15 20-56	30.0 45.5 66.7 42.3 28.6 80 35.7
Vande NO. 10 21 0 5 12 4 42	n Is wrbit - 67 Name Myles Stute Liam Robbins Tyrin Lawrence Ezra Manjon Trey Thomas Jordan Wright Quentin Milora-Brown	C G G	Rev 29:01 27:04 31:55 32:22 26:19 21:18 12:56	27-62 FG M-A 2-8 3-10 4-11 2-9 3-11 3-4 2-2	6-19 -12 (8- 3P M-A 2-6 1-2 0-1 1-1 2-7 1-1 0-0	5-10 5-10 6) FT M-A 0-0 1-2 2-4 0-0 0-1 0-0 0-1 0-0	3 10 0R 1 8 1 1 0 0 0	2 25 25 25 2 0 7 2	5 5 6 12 6 3 0 7 2	18 PF 1 2 1 2 1 1 2	uls FD 1 11 1 3 0 1 0	65 65 24 9 7 8 7 4	<b>AS</b> 0 1 3 5 2 1 2	9 echn 0 3 1 1 0 4 0	<b>ST</b> 0 1 1 3 1 0 3	Foul BIC BS 1 1 1 1 2 0 1 0	0 0 0 0 1 0 0 1 0 0 1 0 0	+/- 4 -4 -2 7 -3 6 6	1 <sup>st</sup> FG% 3PT% FT% 2 <sup>nd</sup> FG% 3PT% FT% GM FG% 3PT%	9-30 5-11 8-12 11-26 2-7 12-15 20-56 7-18	30.0 45.5 66.7 42.3 28.6 80 35.7 38.9
Tean Tota NO. 10 21 0 5 12 4 42 3	n is srbiit - 67 Name Myles Stute Liam Robbins Tyrin Lawrence Ezra Manjon Trey Thomas Jordan Wright Quentin Millora-Brown Paul Lewis	C G G	Rev 29:01 27:04 31:55 32:22 26:19 21:18 12:56 02:57	27-62 FG M-A 2-8 3-10 4-11 2-9 3-11 3-4 2-2 0-0	6-19 -12 (8- 3P M-A 2-6 1-2 0-1 1-1 2-7 1-1 0-0 0-0	5-10 5-10 FT M-A 0-0 17-20 1-2 2-4 0-0 0-1 0-0 0-1 0-0 0-0	3 10 0R 0 1 8 1 1 0 0 0 0 0	2 25 25 25 2 0 7 2 1	ds 5 5 6 12 6 3 0 7 2 1	18 <b>Fo</b> <b>PF</b> 1 2 1 1 1 2 1 1 1 1 1 1 1 1 1 1 1 1 1	uls FD 1 1 1 1 3 0 1 0 1 0 0	65 65 24 9 7 8 7 4 0	AS 0 1 3 5 2 1 2 0	9 echn 0 3 1 1 0 4 0 1	<b>ST</b> 0 1 1 0 3 1 0 0 0	Foul BIC BS 1 1 1 1 2 0 1 0 1 0 0	0 0 0 0 1 0 0 1 0 0 0 0 0 0 0	+/- 4 -4 -2 7 -3 6 6 -5	1 <sup>st</sup> FG% 3PT% FT% 2 <sup>nd</sup> FG% 3PT% FT% GM FG% 3PT% FT%	9-30 5-11 8-12 11-26 2-7 12-15 20-56 7-18 20-27	30.0 45.5 66.7 42.3 28.6 80 35.7 38.9 74.1
7 Tean Tota NO. 10 21 0 5 12 4 42 3 1	n sis whit - 67 Name Myles Stute Liam Robbins Tyrin Lawrence Ezra Marijon Trey Thomas Jordan Wright Quentin Wright Quentin Wright Quentin Wright Colin Smith	C G G	Rev 29:01 27:04 31:55 32:22 26:19 21:18 12:56	27-62 FG M-A 2-8 3-10 4-11 2-9 3-11 3-4 2-2	6-19 -12 (8- 3P M-A 2-6 1-2 0-1 1-1 2-7 1-1 0-0	5-10 5-10 6) FT M-A 0-0 1-2 2-4 0-0 0-1 0-0 0-1 0-0	3 10 <b>Re</b> 0R 1 8 1 1 0 0 0 0 1	2 25 25 25 2 5 4 5 2 0 7 2 1 1	ds or 6 12 6 3 0 7 2 1 2	18 PF 1 2 1 2 1 1 2	uls FD 1 11 1 3 0 1 0	65 67 24 9 7 8 7 4 0 2	<b>AS</b> 0 1 3 5 2 1 2	9 echn 0 3 1 1 0 4 0 1 0	<b>ST</b> 0 1 1 3 1 0 3	Foul BIC BS 1 1 1 1 2 0 1 0	0 0 0 0 1 0 0 1 0 0 1 0 0	+/- 4 -4 -2 7 -3 6 6	1 <sup>st</sup> FG% 3PT% FT% 2 <sup>nd</sup> FG% 3PT% FT% GM FG% 3PT% FT%	9-30 5-11 8-12 11-26 2-7 12-15 20-56 7-18	30.0 45.5 66.7 42.3 28.6 80 35.7 38.9 74.1
Tean Tota Yande NO. 10 21 0 5 12 4 42 3 1 Tean	n Is wrbit - 67 Name Myles Stute Liam Robbins Tyrin Lawrence Ezra Marjion Jerdan Wright Quentin Millora-Brown Paul Lewis Colin Smith B	C G G	Rev 29:01 27:04 31:55 32:22 26:19 21:18 12:56 02:57	27-62 FG M-A 2-8 3-10 4-11 2-9 3-11 3-4 2-2 0-0 1-1	6-19 -12 (8- 3P M-A 2-6 1-2 0-1 1-1 2-7 1-1 0-0 0-0 0-0 0-0	5-10 5-10 6) FT M-A 0-0 17-20 1-2 2-4 0-0 0-1 0-0 0-1 0-0 0-0 0-0 0-0	3 10 <b>Re</b> 0R 1 8 1 1 0 0 0 0 1 1	2 225 25 2 25 2 2 5 4 5 2 0 7 2 2 1 1 1	<b>ds</b> <b>o</b> <b>1</b> <b>2</b> <b>1</b> <b>2</b> <b>2</b> <b>2</b> <b>2</b> <b>2</b> <b>3</b> <b>1</b> <b>2</b> <b>2</b> <b>2</b> <b>2</b> <b>3</b> <b>1</b> <b>2</b> <b>2</b> <b>2</b> <b>3</b> <b>1</b> <b>2</b> <b>2</b> <b>2</b> <b>3</b> <b>1</b> <b>1</b> <b>1</b> <b>1</b> <b>1</b> <b>1</b> <b>1</b> <b>1</b>	18 <b>Fo</b> <b>PF</b> 1 2 1 2 1 2 1 2 1 0	uls FD 1 11 1 3 0 1 0 0 1	65 65 24 9 7 8 7 4 0 2 0	AS 0 1 3 5 2 1 2 0 0 0	9 echn 0 3 1 1 0 4 0 1 0 0	5 cal	<b>Bic</b> BS 1 1 1 2 0 1 0 0 0 0	Decks BA 0 0 1 0 0 1 0 0 0 0 0	+/- 4 -4 -2 7 -3 6 6 -5 1	1 <sup>st</sup> FG% 3PT% FT% 2 <sup>nd</sup> FG% 3PT% FT% GM FG% 3PT% FT%	9-30 5-11 8-12 11-26 2-7 12-15 20-56 7-18 20-27	30.0 45.5 66.7 42.3 28.6 80 35.7 38.9 74.1
Tean Tota NO. 10 21 0 5 12 4 42 3	n Is wrbit - 67 Name Myles Stute Liam Robbins Tyrin Lawrence Ezra Marjion Jerdan Wright Quentin Millora-Brown Paul Lewis Colin Smith B	C G G	Rev 29:01 27:04 31:55 32:22 26:19 21:18 12:56 02:57	27-62 FG M-A 2-8 3-10 4-11 2-9 3-11 3-4 2-2 0-0	6-19 -12 (8- 3P M-A 2-6 1-2 0-1 1-1 2-7 1-1 0-0 0-0 0-0 0-0	5-10 5-10 6) FT M-A 0-0 17-20 1-2 2-4 0-0 0-1 0-0 0-1 0-0 0-0 0-0 0-0	3 10 <b>Re</b> 0R 1 8 1 1 0 0 0 0 1	2 25 25 25 2 25 3 2 5 4 5 2 0 7 2 2 1 1 1	ds or 6 12 6 3 0 7 2 1 2	18 <b>Fo</b> <b>PF</b> 1 2 1 2 1 2 1 2 1 0	uls FD 1 1 1 1 3 0 1 0 1 0 0	65 67 24 9 7 8 7 4 0 2	AS 0 1 3 5 2 1 2 0 0 0 1 4	9 echn 0 3 1 1 0 4 0 1 0 0 10	5 C C C C C C C C C C C C C C C C C C C	Blc BS 1 1 1 1 2 0 1 0 0 0 0 0	0 0 0 0 1 0 0 1 0 0 0 0 0 0 0	+/- 4 -4 -2 7 -3 6 6 -5 1 2	1 <sup>st</sup> FG% 3PT% FT% 2 <sup>nd</sup> FG% 3PT% FT% GM FG% 3PT% FT%	9-30 5-11 8-12 11-26 2-7 12-15 20-56 7-18 20-27	30.0 45.5 66.7 42.3 28.6 80 35.7 38.9 74.1

	AUB	Vandv	r						
Biggest lead			Points from	AUB	Vandy	Period b	y Pe	riod S	coring
Biggest lead	6 (2 <sup>nu</sup> 7:58)	9 (1 <sup>st</sup> 11:43)	Turnovers	11	10		1st	2nd	TOT
Best Scoring Run	9(2 <sup>nd</sup> 18:06)	10(1 <sup>st</sup> 11:43)	Paint	40	22				
Lead Changes	1	5	Second Chance	13	9	AUB	27	38	65
Times Tied	1	2	Fast Breaks	8	4	Manaka			67
Time with Lead	12:42	21:14	Bench	18	13	Vandy	31	36	67

# 2022 23 ROSTER & PRONUNCIATION GUIDE

<b>No.</b> 0	<b>Name</b> K.D. Johnson	Pos. G	<b>Ht.</b> 6-0	<b>Wt.</b> 185	<b>CI.</b> Jr.
1	Wendell Green Jr.	G	5-11	175	Jr.
2	Jaylin Williams	F	6-8	230	Sr.
3	Tre Donaldson	G	6-2	190	Fr.
4	Johni Broome	F	6-10	235	So.
5	Chris Moore	F	6-6	230	Jr.
10	Chance Westry	G	6-6	190	Fr.
12	Zep Jasper	G	6-1	190	Gr.
14	Presley Patterson	G	5-11	175	Fr.
20	Carter Sobera	G	6-5	200	Jr.
21	Yohan Traore	F	6-10	225	Fr.
22	Allen Flanigan	G	6-6	220	Sr.
23	Babatunde Akingbola	С	6-10	245	Sr.
24	Lior Berman	G	6-4	215	Sr.
25	Chandler Leopard	G	6-3	195	Sr.
42	Haston Alexander	С	6-10	230	Fr.
44	Dylan Cardwell	С	6-11	256	Jr.
55	Jalen Harper	G	6-1	175	Sr.

Hometown (Last School)
Atlanta, Ga. (Georgia)
Detroit, Mich. (Eastern Kentucky)
Nahunta, Ga. (Brantley County HS)
Tallahassee, Fla. (Florida State Univ. School)
Plant City, Fla. (Morehead State)
West Memphis, Ark. (West Memphis HS)
Harrisburg, Pa. (AZ Compass Prep School [Ariz.])
Augusta, Ga. (College of Charleston)
Knoxville, Tenn. (Knoxville Catholic HS)
Birmingham, Ala. (Mountain Brook HS)
Tours, France (Dream City Christian School [Ariz.])
Little Rock, Ark. (Parkview Magnet HS)
Ogun, Nigeria (McEachern HS [Ga.])
Birmingham, Ala. (Mountain Brook HS)
Athens, Ala. (Athens HS)
Tuscumbia, Ala. (Covenant Christian School)
Augusta, Ga. (McEachern HS)
Mableton, Ga. (Shelton State CC)

Head Coach: Bruce Pearl (Boston College '82) - Ninth Season Assistant Coach: Wes Flanigan (Auburn '97) - Fifth Season Assistant Coach: Ira Bowman (Penn '96) - Fifth Season Assistant Coach: Steven Pearl (Tennessee '10) - Ninth Season Director of Operations/Chief of Staff: Chad Prewett (Troy State '94) - Ninth Season Recruiting Coordinator/Assistant to the Head Coach: Mike Burgomaster (Miami '16) - Seventh Season Director of Sports Performance: Damon Davis (Western Illinois '03) - 14th Season Senior Athletic Trainer: Clark Pearson (Kentucky '96) - 14th Season Director of Player Development: Marquis Daniels (Auburn '03) - Fourth Season Video Coordinator: Ian Borders (Louisville '07) - Fifth Season Executive Assistant to the Head Coach: Bridget Graba - 12th Season Assistant Director of Operations: Maddux Jeffreys (Auburn '20) - First Season Director of Creative Content: Steven Leonard (Indiana '17) - First Season Chaplain: Jeremy Napier (West Virginia State '07) - First Season Graduate Assistant: Geoff Gray (Emerson College '19) - First Season Student Assistant: Bryant Smith - First Season

### **Pronunciation Guide**

BABATUNDE AKINGBOLA (goes by Stretch) HASTON Alexander LIOR Berman JOHNI Broome WENDELL Green Jr. YOHAN TRAORE JAYLIN Williams bah-bah-TOON-day AH-king-boh-luh HAY-stun LEE-oar JUH-nye (like dye) WEN-dull YO-WON Trey-OAR JAY-lynn