

2021 AUBURN BASEBAL

AUBURN ATHLETICS COMMUNICATIONS: 392 SOUTH DONAHUE DRIVE || AUBURN, AL 36849 || AUBURNTIGERS.COM || @AUBURN_BASEBALL

20	21 SCH	EDULE	
Day	Date		Time/Result
FRI	FEB. 19	PRESBYTERIAN	W, 14-3
SAT	FEB. 20	PRESBYTERIAN	W, 6-1
SUN	FEB. 21	PRESBYTERIAN	W, 2-1 (10)
TUE	FEB. 23	ALABAMA A&M	W, 18-2 (7)
WED	FEB. 24	ALABAMA A&M	W, 33-0
Fri	Feb. 26	vs. #25 Oklahoma	L, 3-4 (10)
Sat	Feb. 27	vs. Baylor	L, 6-12
Sun	Feb. 28	vs. Texas A&M	W, 6-1
TUE	MAR. 2	JACKSONVILLE STATE	PPD
FRI	MAR. 5	#18 BOSTON COLLEGE	L, 2-8
SAT	MAR. 6	#18 BOSTON COLLEGE	W, 16-1
SUN	MAR. 7	#18 BOSTON COLLEGE	L, 9-11 (10)
Tue	Mar. 9	at UAB	W, 6-5
FRI	MAR. 12	LITTLE ROCK	W, 7-0
SAT	MAR. 13	LITTLE ROCK	W, 6-o
SUN	MAR. 14	LITTLE ROCK	L, 6-12
Tue	Mar. 16	at Lipscomb	W, 9-7
Fri	Mar. 19	at #4 Ole Miss*	L, 0-1
Sat	Mar. 20	at #4 le Miss*	L, 5-6
Sun	Mar. 21	at #4 Ole Miss*	L, 11-19
Tue	Mar. 23	vs. South Alabama	6 pm
FRI	MAR. 26	KENTUCKY*	6 PM
SAT	MAR. 27	KENTUCKY*	6 PM
SUN	MAR. 28	KENTUCKY*	1 PM
Thu Fri	Apr. 1 Apr. 2	at Arkansas* at Arkansas*	6:30 pm
Sat	Apr. 2 Apr. 3	at Arkansas*	6:30 pm
TUE	APR. 6	KENNESAW STATE	2 pm 6 PM
FRI	APR. 9	MISSISSIPPI STATE*	6 PM
SAT	APR. 10	MISSISSIPPI STATE*	2 PM
SUN	APR. 11	MISSISSIPPI STATE*	2 PM
Tue	Apr. 13	at Georgia Tech	5 pm
Thu	Apr. 15	at Alabama*	6 pm
Fri	Apr. 16	at Alabama*	6 pm
Sat	Apr. 17	at Alabama*	1 pm
TUE	APR. 20	SAMFORD	6 PM
WED	APR. 21	JACKSONVILLE STATE	6 PM
FRI	APR. 23	FLORIDA*	6 PM
SAT	APR. 24	FLORIDA*	11 PM
SUN	APR. 25	FLORIDA*	1 PM
Thu	Apr. 29	at Georgia*	6 pm
Fri	Apr. 30	at Georgia*	6 pm
Sat	May 1	at Georgia*	11 am
TUE	MAY 4	UAB	6 PM
THU	MAY 6	LSU*	6:30 PM
FRI SAT	MAY 7 MAY 8	LSU* LSU*	7 PM 2 PM
Tue	MAY 8 May 11	at Samford	
FRI	MAY 14	TEXAS A&M*	6 pm 6 PM
SAT	MAY 14 MAY 15	TEXAS A&M*	2 PM
SUN	_	TEXAS AGM*	1 PM
TUE	MAY 18	NORTH ALABAMA	6 PM
Thu	May 20	at Missouri*	TBA
Fri	May 21	at Missouri*	TBA
Sat	May 22	at Missouri*	TBA
	,		
POST	SEASON		
May 2		SEC Tournament	TBA
June 4		NCAA Regionals	TBA
June 1		NCAA Super Regionals	TBA
June 1	9-30	NCAA College World Seri	es TBA

Home games in BOLD CAPS

All home games at Plainsman Park | All times central



GAME 20

MONTGOMERY, ALA. (Riverwalk Stadium)



AUBURN TIGERS (11-8, 0-3 SEC) Head Coach: Butch Thompson (Birmingham-Southern, 1992)

Career Record: 204-144 (7th season) | Record at Auburn: 165-123 (6th season)



SOUTH ALABAMA JAGUARS (10-9, 2-1 Sun Belt)

Head Coach: Mark Calvi (Nova Southeastern, 1991)

Career Record: 287-220 (10th season) | Record at USA: 287-220 (10th season)

>> QUICK HITTERS

- Auburn's top five hitters in Tyler Miller, Ryan Bliss, Rankin Woley, Bryson Ware and Brody Moore are hitting a combined .362 (124-for-343) this season.
- Miller enters the week as the national leader with 30 RBI. He has driven in a run in 12 of 18 games played this season and has two or more RBI in eight contests.
- Woley is riding a season high 12-game hitting streak and is hitting .417 (20-for-48) during the streak. The 12-game hitting streak is the longest by an Auburn player since 2017.
- Bliss has multiple hits in six straight contests and has two or more knocks is 37 of 73 games dating back to Apr. 1, 2019. He is hitting .342 during the 73-game span.
- Joseph Gonzalez is set to make his second start Tuesday. Gonzlaez made his first career start at UAB on Mar. 9 and retired the first 15 batters he faced with seven strikeouts and no walks.
- Auburn has utilized 16 different starting lineups through 19 games this season.
- Tuesday's game marks Auburn's fifth straight contest away from Plainsman Park.
- The Tigers have won three straight meetings with South Alabama but trail the Jaguars 50-27 in the all-time series. The teams are 1-1 in previous neutral site meetings.

PITCHING MATCHUP

AUBURN SOUTH ALABAMA

TUE | FR RHP Joseph Gonzalez (0-1, 3.18) vs. SR RHP Matt Boswell (1-0, 3.98)

GAME INFO

Date: Tuesday, Mar. 23, 2021

Game Time: 6 p.m. CT

Site: Montgomery, Ala. / Riverwalk Stadium (7,000)

TV: None

Radio: 93.9/95.9 FM | AuburnTigers.com | TuneIn

Talent: Andy Burcham, Brad Law Live Stats: StatBroadcast.com Twitter Updates: @AuburnBaseball Postgame Recap: AuburnTigers.com Series History: South Alabama leads, 50-27

Auburn: South Alabama leads, 20-14 Mobile: South Alabama leads, 26-10

Neutral: Series tied, 1-1

Last Meeting: Auburn 6, South Alabama 2 (3/12/19)

Streak: W3

AUBURN

11-8, 0-3 SEC

Team Leaders JR IF Tyler Miller (.411) Batting Average: Runs: SO IF Bryson Ware (21) 2B: GR IF Rankin Woley (7) HR. IR IF Tyler Miller (7) RBI: IR IF Tyler Miller (30) Stolen Bases: JR OF Kason Howell (5-7)

SOUTH ALABAMA

10-9, 2-1 SB

Team Leaders

Batting Average: SR OF Michael Sandle (.320) SR OF Michael Sandle (14) Runs: 2B: Two tied (6) HR: R-JR UTL Caleb Balgaard (4) R-SR IF Hunter Stokes (13) RBI: Stolen Bases: SR OF Michael Sandle (7-7)

POT	POTENTIAL STARTING LINEUP											
Pos.	#	Player	AVG	AB	R	Н	2B	3B	HR	RBI	SB-SBA	BB
С	41	Steven Williams	.221	68	16	15	4	0	3	15	0-0	13
1B	10	Tyler Miller	.411	73	19	30	3	1	7	30	2-2	4
2B	19	Brody Moore	.338	68	16	23	3	0	1	19	0-2	7
3B	4	Rankin Woley	.348	69	17	24	7	0	2	8	1-1	6
SS	9	Ryan Bliss	.366	71	17	26	3	0	6	13	3-4	6
LF	3	Brayton Brown	.250	16	6	4	1	0	2	6	0-0	3
CF	5	Kason Howell	.230	61	8	14	2	0	1	10	5-7	12
RF	8	Bryson Ware	.339	62	21	21	4	1	2	15	3-4	9
DH	16	Cam Hill	.343	35	5	12	1	1	2	16	0-0	5



AUBURN'S RECORD WHEN...

AOBORN 5 RECORD WHEN		Hudan
	2021	Under Thompson
Overall	11-8	165-123
SEC	0-3	53-69
Non-Conference	11-5	100-44
Postseason	0-0	15-13
Home	8-3	114-52
Away	2-3	<u>35-54</u>
Neutral	1-2	14-15
Current streak	L3	L3
Last 5 games	1-4	1-4
Last 10 games	5-5	<u>5-5</u>
Situational:		
AU scores first	10-3	111-41
Opp. scores first	1-5	54-82
AU scores 4+ runs	10-5	151-49
AU scores 3 runs or less	1-3	14-74
AU leads after 7 innings	8-2	134-12
8 innings	9-2	<u>154-11</u>
AU trails after 7 innings	1-5	12-93
8 innings	0-6	4-99
Game tied after 7 innings	1-1	<u>16-15</u>
8 innings	1-0	3-9
Extra Innings	1-2	7-12
1-run games	2-3 1-1	31-32 18-9
2-run games 3-run games	0-0	18-16
Games decided by 5+ runs	8-4	83-39
vs. LH Starter	3-3	51-37
vs. RH Starter	8-5	114-86
More hits than opponent	11-2	125-22
Fewer hits than opponent	0-5	25-92
Hits are tied	0-1	13-10
AU has 10+ hits	7-5	102-46
Opp. has 10+ hits	0-6	38-76
Hit a home run	7-6	105-43
Opp. hits a home run	3-5	64-75
AU quality start	2-1	56-19
Opp. quality start	2-2	21-49
AU commits no errors	5-1	72-30
Opp. commits no error	2-4	41-62
By Day:		
Sunday	2-3	26-24
Monday	0-0	1-2
Tuesday	3-0	34-15
Wednesday	1-0	13-5
Thursday	0-0	<u>5-11</u>
Friday	2-3	40-27
Saturday	3-2	43-37
Day Games (first pitch before 6 p.m.)	10-7	102-67
Night Games (first pitch after 6 p.m.)	1-1	63-56
Doubleheaders	0-0	20-10
By Month:		
February	6-2	41-12
March	5-6	61-32
April	0-0	<u>31-36</u>
May	0-0	21-35
June	0-0	10-7
By Jersey:	1.2	40.30
White	1-3	49-28
Blue	<u>4-2</u> 2-1	29-23
Orange	<u>2-1</u> 1-1	36-24
Gray	<u>1-1</u> 3-1	17-31 24-15
Pinstripes Cream Throwback	<u>3-1</u> 0-0	24-15 8-2
CIEGIII IIIIUWDACK	0-0	8-2

UNIVERSITY INFORMATION

Location Auburn, Ala. **Enrollment** 30,440 Founded October 1, 1856 Nickname Tigers Colors Burnt Orange and Navy Blue President Dr. Jay Gogue **Athletics Director** Allen Greene Southeastern (SEC West) Conference Stadium / Capacity Samford Stadium-Hitchcock Field at Plainsman Park / 4,096 **Ticket Office Phone** 855-282-2010

BASEBALL COACHING / SUPPORT STAFF

Butch Thompson (Birmingham-Southern, 1992) **Head Coach** Record at Auburn / Seasons 165-123 (.573) / 6th **Career Coaching Record / Seasons** 204-144 (.586) / 7th **Assistant Coach** Karl Nonemaker (Vanderbilt, 2002) **Assistant Coach** Gabe Gross (Auburn, 2012) Volunteer Assistant Tim Hudson (Auburn) **Student Assistant** Dan Gamache (Auburn) **Director of Operations** Greg Drye (Southern Miss, 1998) Player Development & Data Analyst Blake Logan (Auburn, 2017) **Athletic Trainer** Anthony Sandersen (South Dakota State, 2004) Strength & Conditioning Chris Joyner (Minnesota State - Mankato, 2001)

PROGRAM HISTORY

Modern Era Program Record (sin	rce 1949)	1.974-1.356-4 (.593)
College World Series Appearanc	2 .2.	5 / 2019
College World Series Record	-	3-10 (.231)
NCAA Regional Appearances/ La	ast	22 / 2019
NCAA Regional Record		51-45 (.531)
NCAA Super Regional Appearan	ces / Last	3 / 2019
NCAA Super Regional Record		3-5 (.375)
Last Postseason Opponent	Louisville / 2	019 College World Series
Result		Lost. 5-3

POSTSEASON HISTORY

College World Series Appearances: 5 (1967, 1976, 1994, 1997, 2019)

Super Regional Appearances: 3 (1999, 2018, 2019)

NCAA Regional Appearances: 22 (1963, 1967, 1976, 1978, 1987, 1989, 1993-95, 1997-2003, 2005, 2010, 2015, 2017, 2018, 2019)

NCAA Regional Titles: 7 (1967, 1976, 1994, 1997, 1999, 2018, 2019)

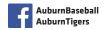
MEDIA RELATIONS

Baseball Contact: George Nunnelley, Asst. Director - Athletics Comm.

Cell: 502-609-9982

Email: gnunnelley@auburn.edu

Twitter: @gnunnelley
Associate AD: Kirk Sampson







		2	021 <i>A</i>	UBU	RN BA	SEB	ALL R	ROSTER
No.	Name	Pos.	CI.	B/T	Ht.		Exp.	Hometown (Previous School)
1	Judd Ward	OF	Sr.	L/R	6-1	195	3L	Russellville, Ala. (Russellville)
2	Josh Hall	OF	R-So		5-9	185	TR	Homewood, Ala. (Ole Miss)
3	Brayton Brown	OF	So.	R/R	5-9	190	1L	Selma, Ala. (Morgan Academy)
4	Rankin Woley	IF	Gr.	R/R	6-0	210	2L	Atlanta, Ga. (Chattahoochee Valley)
5	Kason Howell	OF	Jr.	R/R	6-0	185	2L	Argyle, Texas (Liberty Christian)
6	Bobby Peirce	OF	R-So.		6-2	195	JC	Scottsdale, Ariz. (South Mountain)
7	Cole Foster	IF	Fr.	S/R	6-1	190	HS	Plano, Texas (Plano Senior)
8	Bryson Ware	IF	So.	R/R	6-2	195	JC	Madison, Miss. (Pearl River)
9	Ryan Bliss	IF	Jr.	R/R	5-9	165	2L	LaGrange, Ga. (Troup)
10	Tyler Miller	IF/OF	Jr.	L/R	6-2	193	1L	Spanish Fort, Ala. (East Mississippi)
11	Kade Snell	LHP	Fr.	L/L	6-1	225	HS	Dothan, Ala. (Wicksburg)
12	Carter Frederick	RHP/OF		R/R	6-4	225	HS	Chelsea, Ala. (Chelsea)
13	Ben Schorr	C	Fr.	R/R	6-1	205	HS	Columbus, Ga. (Columbus)
14	Brooks Fuller	LHP	Jr.	L/L	6-2	215	2L	Auburn Ala. (Auburn)
16	Cam Hill	DH/LHP		L/L	6-3	210	HS	Madison, Ala. (Bob Jones)
17	Ryan Dyal	C	R-Fr.		6-0	190	HS	Senoia, Ga. (East Coweta)
18	Mason Barnett	RHP	So.	R/R	6-1	205	1L	Cartersville, Ga. (Cartersville)
19	Brody Moore	IF/UTL	Jr.	R/R	6-0	185	2L	Oneonta, Ala. (Oneonta)
20	Cody Greenhill	RHP	Sr.	R/R	6-4	216	3L	Russellville, Ala. (Russellville)
21	Trace Bright	RHP	So.	R/R	6-4	185	1L	Montgomery, Ala. (Trinity Presbyterian)
22	Garrett Wade	LHP	Jr.	L/L	6-2	205	2L	Hartselle, Ala. (Hartselle)
23	Peyton Glavine	LHP	R-Jr.		5-11	176	2L	Alpharetta, Ga. (Blessed Trinity)
24	Peyton Sybrandt	C	Fr.	L/R	6-3	210	HS	Baton Rouge, La. (Episcopal School)
25	Johnny Ceccoli	IF/OF	So.	L/R	6-2	210	1L	Tyler, Texas (All Saints Episcopal)
26	Hayden Mullins	LHP	So.	L/L	6-0	185	1L	Gallatin, Tenn. (Hendersonville)
27	Seb Thomas	RHP	So.	R/R	6-5	250		Brookhaven, Ga. (Marist)
28	Nate LaRue	C	So.	R/R	6-3	210	1L	Mobile, Ala. (McGill-Toolen)
29	Carson Skipper	LHP	Jr.	L/L	6-3	210	2L	Trussville, Ala. (Hewitt-Trussville)
32	Carson Swilling	RHP	Fr.	R/R	6-1	185	HS	Smiths Station, Ala. (Smiths Station)
33	Will Morrison	RHP	R-So.		6-2	190	1L	Cullman, Ala. (Cullman)
34	John Samuel Shenker		R-Jr.		6-3	250	1L	Albany, Ga. (Colquitt County)
36	Jack Sokol	RHP	Fr.	R/R	6-4	192	HS	New Albany, Ohio (New Albany)
40	Blake Burkhalter	RHP	So.	R/R	6-0	185	1L	Dothan, Ala. (Northview)
41	Steven Williams	OF	Sr.	L/R	6-3	216	3L	Albany, Ga. (Deerfield-Windsor)
43	Richard Fitts	RHP	Jr.	R/R	6-3	215	2L	Helena, Ala. (Helena)
44	Jack Owen	LHP	Sr.	L/L	6-2	204	3L	Aliso Viejo, Calif. (JSerra)
45	Joseph Gonzalez	RHP	Fr.	R/R	6-4	215	HS	Humacao, P.R. (Leadership Christian Academy)
47	Garrett Farquhar	IF	Sr.	R/R	5-11	185	1L	Hoover, Ala. (Shelton State)
	•							

COACHES & STAFF

30	Butch Thompson	Head Coach	Sixth Year
35	Karl Nonemaker	Assistant Coach	Fourth Year
39	Gabe Gross	Assistant Coach	Fourth Year
15	Tim Hudson	Volunteer Assistant Coach	Second Year
	Dan Gamache	Student Assistant Coach	Second Year
	Greg Drye	Director of Operations	Sixth Year
	Anthony Sandersen	Athletic Trainer	Fourth Year
	Blake Logan	Player Development & Data Analyst	Second Year
	Chris Joyner	Strength & Conditioning	Third Year

PRONUNCIATION GUIDE

Johnny CECCOLI	Suh-CO-lee
Ryan DYAL	DIAL
Garrett FARQUHAR	FAR-kwar
KASON Howell	KAY-son
Ben SCHORR	SHORE
John Samuel SHENKER	SHANK-er
Jack SOKOL	SOAK-ull
Peyton SYBRANDT	SIGH-brandt
Rankin WOLFY	WOE-lee





BUTCH THOMPSON

HEAD COACH

THE AUBURN SKIPPER

- Eight College World Series appearances / 17 postseason appearances
- 2013 National Runner-up (Mississippi State)
- · 2001 National Champion (Birmingham-Southern)
- 2014 Baseball America/ABCA National Assistant Coach of the Year
- 2006 FCA Coach of the Year
- · Coached 16 pitchers who went on to pitch in the Major Leagues
- Recruited and coached 32 pitchers who were drafted out of college that weren't drafted out of high school

Butch Thompson enters his sixth season at the helm of the program in 2020, posting a record of 154-115 in his first five seasons. He led the program to the first College World Series appearance in 22 years in 2019 and has taken the Tigers to three straight regionals for the first time since 2001-03.

Butch Thompson was named Auburn's head baseball coach on October 22, 2015 and enters his sixth season with the Tigers in 2021.

Thompson, who spent three seasons as an assistant coach and recruiting coordinator at Auburn from 2006-08, returned to The Plains after seven seasons at Mississippi State as both associate head coach and pitching coach.

A native of Amory, Miss., Thompson has coached 30 Division I All-Americans and 39 all-conference performers. He has seen 16 of his former pitchers make their Major League Baseball debuts, including 10 since 2014. Thompson has also turned 32 pitchers who went undrafted out of high school into MLB draft picks.

Thompson had three pitchers drafted in the first 11 rounds in 2014 and five pitchers drafted, including three in the top 10 rounds, in 2013. He added a first-round selection in the 2016 draft, a third-round pick in Keegan Thompson in 2017 and the first No. 1 overall pick in program history in Casey Mize in 2018. With Tanner Burns also going as a supplemental first round pick in 2020, Auburn became one of four programs with a pair of pitchers drafted in the first round in the last three years.

Along with his pitching pedigree, Thompson is also considered one of the top recruiters in the country. Since 2003, he has secured 13 recruiting classes that were ranked in the top 10 by either Baseball America or Perfect Game, including the No. 5 signing class in 2017 and a program record No. 4 class in 2018. His classes signed from 2006-08 at Auburn each ranked in the top 18 nationally, including the No. 5 class in 2008, which included All-American and SEC Player of the Year Hunter Morris.


In 28 years of coaching at the collegiate level, including 19 in the Southeastern Conference, Thompson has coached eight College World Series participants, including leading the Tigers to the program's first trip to the College World Series in 22 years in 2019. Thompson has also coached one national champion and a national runner-up, won nine conference championships and made 17 postseason appearances. He has also served as an assistant under three National Coach of the Year recipients.

Thompson was named the 2006 Fellowship of Christian Athletes SEC Coach of the Year while at Auburn and the 2014 Baseball America and American Baseball Coaches Association (ABCA) National Assistant Coach of the Year while at Mississippi State.

Thompson has returned the Tigers to prominence in five seasons on The Plains as he has guided the team to a 154-115 overall record and three straight NCAA Tournament appearances for the first time since 2001-03, including back-to-back super regionals for the first time in program history. After advancing to the College World Series in 2019 and a winner-take-all game three in the Gainesville Super Regional in 2018, the Tigers have finished each of the last two full seasons ranked as high as No. 8 and No. 9, respectively. It marked the third time in program history the team has finished back-to-back seasons in the top 10.

Entering the 2019 postseason as the No. 2 seed in the Atlanta Regional, Auburn became the only program to sweep a regional on the road in each of the last two potseasons before also becoming the first team to defeat North Carolina in a Chapel Hill Super Regional in 2019, punching its ticket to Omaha for the first time since 1997.

In seven seasons at MSU, Thompson made four NCAA regional trips, two Super Regionals, won the SEC Tournament and advanced to the College World Series finishing as NCAA runner-up in 2013. In three of his last four seasons in Starkville, the Bulldogs' staff ERA finished no higher than 3.06. Thompson's 2013 pitching staff was one of two nationally to finish in the top 15 in ERA, strikeouts per nine



innings and hits allowed per nine innings.

In addition to his experience at Auburn and Mississippi State, Thompson also spent four seasons at Georgia from 2002-05, including a trip to the College World Series in 2004. While there, he guided the development of future Major Leaguers Josh Fields, Mitchell Boggs and Brooks Brown.

Thompson launched his coaching career as pitching coach and top assistant at Huntingdon College (Ala.) in 1993, before returning to his alma mater in Birmingham, where he helped lead the Panthers to back-to-back Southern States Conference Championships and in 1995 coached BSC to its first NAIA World Series berth.

Thompson left BSC briefly to serve as head coach at Jefferson State Community College in Birmingham in 1997. While at JSCC, he was honored as the Regional Tournament Coach of the Year, the ABCA Alabama Junior College Coach of the Year and the Southeast Region Coach of the Year after guiding JSCC to a 39-21 mark, the AJCAA Region 22 State Championship and a thirdplace finish in the NJCAA Division II World Series.

He returned to Birmingham-Southern as top assistant the following season, beginning a four-year run during the most successful span in BSC baseball history. The Panthers won 196 games and four TranSouth Conference Championships and made three-consecutive appearances in the NAIA World Series. BSC's 2001 team posted a school-best 55-11 mark and captured the NAIA National Championship.

In 2002, Thompson joined the SEC baseball coaching fraternity as a pitching coach and recruiting coordinator at Georgia and has been a part of the league for the past 17 seasons.

Thompson currently serves as the large-school representative for the Alabama Baseball Coaches Association and is an All-American committee member representing the South region for the ABCA.

Thompson prepped at Amory (Miss.) High School and later starred as a pitcher at Itawamba (Miss.) Community College from 1989-90. On Oct. 25, 2014, Thompson was inducted into the ICC Athletic Hall of Fame.

He earned a Bachelor's Degree in History at BSC in 1992 and completed a Master's Degree in Sports Administration at UAB in 1996. He is married to the former Robin Ashe of Birmingham, Ala., and they are the parents of three daughters --- Anna, Olivia and Madelyn Gail.



• Auburn hit three or more home runs in two of four games

last week, pushing its season total to 29 home runs thru

• The Tigers 29 homers through 19 games are four shy of

the pace the 2010 team that set the single season program

• Kason Howell became the 11th player to homer in a game

with his first career long ball at Lipscomb last Tuesday. The

Tigers haven't had 11 players homer in a season since 2010.

· Last weekend at Ole Miss marked the first time Auburn

rolled out the same starting pitchers as the previous

• The Tigers have also used 16 different starting lineups

• Auburn's potential opening weekend rotation of Richard

Fitts, Cody Greenhill and Jack Owen have all missed time

• Owen made his season debut in relief at Ole Miss, while Greenhill missed a start vs. Boston College and Fitts

· The trio entered the season with 112 combined

appearances in their careers but have combined to make

• Seventeen Auburn players have earned at least one start

just nine combined appearances through five weeks.

missed his second straight start last weekend.

weekend this season - Greenhill, Barnett and Bright.

record with 131 home runs was on thru 19 games.

NATIONAL POLLS

BASEBALL AMERICA

Mar. 22

- 1. Arkansas*
- 2. Mississippi State*
- 3. Vanderbilt
- 4. Ole Miss*
- 5. Florida*
- 6. Texas Tech
- 7. Louisville
- 8. East Carolina
- 9. Texas
- 10. Georgia Tech*
- 11. North Carolina
- 12. Notre Dame
- 13. Oregon
- 14. Pittsburgh
- 15. Florida State
- 16. Tennessee
- 17. UCLA
- 18 Miami
- 19. Michigan
- 20. South Carolina
- 21 Arizona
- 22. Virginia Tech
- 23. Alabama*
- 24. TCU
- 25. Indiana State

D₁ BASEBALL

Mar. 22

- 1. Vanderbilt
- 2. Arkansas
- 3. Mississippi State*
- 4. Ole Miss
- 5. Florida*
- 6. Texas Tech
- 7. Louisville
- 8. East Carolina
- 9 Texas
- 10. UCLA
- 11. Georgia Tech*
- 12. Tennessee
- 13. TCU
- 14. Notre Dame
- 15. Pittsburgh
- 16. Oregon
- 17. Florida State
- 18. Michigan
- 19. Miami
- 20. Oklahoma State
- 21. Oregon State
- 22. I SU*
- 23. Louisiana Tech
- 24. North Carolina
- 25. South Carolina

USA TODAY

NEWS & NOTES

THE SWITCH UP

through 19 games.

MISSING PIECES

DEPTH FOR DAYS

due to injuries this season.

DIGGING THE LONG BALL

Mar. 22

- 1. Vanderbilt 2. Arkansas*
- 3. Ole Miss*
- 4. Mississippi State*
- 5. Florida*
- 6. Texas Tech
- 7. Louisville

- 11. UCLA

- 13. Georgia Tech*
- 14. Notre Dame
- 15. Oregon
- 16. LSU*

- 20. Oregon State

- 23. South Carolina
- 24. Alabama*
- 25. North Carolina

NCBWA PERFECT GAME

Mar. 15

- 1. Arkansas*
- 2. Vanderbilt 3. Mississippi State*
- 4. Texas Teh
- 5. Ole Miss*
- 6. Florida* 7. East Carolina
- 8. Miami
- 9. Louisville
- 10. UCLA
- 11 Tennessee
- 12. Oklahoma State
- 13. LSU*
- 14. Texas
- 15. South Carolina 16. Georgia Tech*
- 17. TCU 18. Oregon State
- 19. Arizona
- 19. Alabama*
- 21. Oregon 22. UC Santa Barbara
- 23. Georgia*
- 24. Notre Dame 25. Michigan

Mar. 22

- 1. Vanderbilt
- 2. Mississippi State*
- 3. Arkansas
- 4. Florida*
- 5. Ole Miss* 6. Louisville
- 7. Texas Tech
- 8. East Carolina
- 9. Indiana
- 10. Texas
- 11. Michigan
- 12. Oregon 13. Notre Dame
- 14. Tennessee
- 15. UCLA
- 16. Pittsburgh
- 17. LSU*
- 18. Florida State
- 19. TCU 20. Georgia Tech*
- 21. Louisiana Tech
- 22. North Carolina
- 23. Indiana State 24. Miami 25. Arizona

- 8. East Carolina
- 9 Tennessee
- 10. Texas
- 12 TCII

- 17. Oklahoma State
- 18. Pittsburgh
- 19. Michigan
- 21. Florida State
- 22. Miami

COLLEGIATE BASEBALL

- 2. Florida*
- 3. Ole Miss*
- 5. Arkansas*
- 7. Louisville
- 8. East Carolina
- 10. Michigan
- 12. Georgia*
- 13. Oklahoma State
- 15. Oregon
- 17. North Carolina
- 18. Pittsburgh
- 19. Georgia Tech*
- 20. Oregon State
- 22. Southern Illinois
- 23. Arizona 24. Alabama*

25. Florida State

- Mar. 22
- 1. Vanderbilt
- 4. Texas Tech
- 6. Mississippi State*
- 9. Texas
- 11. UCLA

- 14. LSU*
- 16. Arizona State

- 21. Notre Dame

• Ten players with 10 or more at-bats are hitting .300 or better and two players are hitting .400 or higher.

• Sixteen pitchers have made an appearance this season, including 14 who have made three or more.

through 19 games this season.

- **PROLIFIC OFFENSE** · Auburn finished the shortened 2020 season as the national leader in batting average (.330) and also ranked
- in the top 10 in the country in hits (210), doubles (51), runs (158) and on-base percentage (.421). • Through 19 games, the Tigers have scored 165 runs on 216
- hits and are hitting .315 with a .402 on-base percentage. • Auburn has more hits (426) than any other D1 team and

the fourth most and runs (323) since the start of 2020.

NON-CONFERENCE SUCCESS • Auburn is 63-20 (.759) against non-conference opponents in the regular season since 2018, including 38-11 (.776) on

the weekend.

- ON THE ROAD AGAIN Auburn's trip to Round Rock, Texas, for the Round Rock Classic from Feb. 26-28 marked the team's first road trip since the program's appearances in the 2019 CWS.
- · Tuesday's game marks Auburn's fifth straight contest away from Plainsman Park. • The Tigers haven't played five straight games away from Plainsman Park since the 2019 CWS run.

AuburnBaseball AuburnTigers

AUBURN IN THE POLLS


Pre. NR 23 NR 25 17 NR

2/22 NR 21 NR 22 17 N/A

3/1 NRNR NR NR 22 25 3/8 NRNRNRNRNRNRNR

3/15 NR NR NR NR NR 3/22NRNRNRNRNRNRNR

BA D1 CB NC PG USA





100 HIT CLUB

- Auburn has four players with 100+ hits in an Auburn uniform - Steven Williams (155), Judd Ward (127), Ryan Bliss (125) and Rankin Woley (123).
- The Tigers are one of two teams in the country (Wake Forest) to have four players with 100+ hits.
- Both teams have a fifth player approaching 100 career hits as Auburn center fielder Kason Howell has 87 career hits and Wake Forest infielder Michael Turnconi has 86 career hits.

IS T-MILL FOR REAL?

- Tyler Miller reached base in nine straight plate appearances from 2/27-3/5, going 8-for-8 with four runs, a double, triple, homer and four RBI during the stretch.
- Miller leads the country with 30 RBI and leads the SEC with a .411 average.
- He also ranks top five in hits (30), home runs (seven) slugging (.767) and total bases (56).
- The Spanish Fort, Alabama, native has multiple hits in 10 of 18 games and multiple RBI in eight contests this season.

BLISSTERING BASEBALLS

- Shortstop Ryan Bliss has started and played in all but two games since stepping foot on campus in 2019.
- Bliss has multiple hits in 37 of 73 games since April 1, 2019 and is hitting .342 (101-for-295) during the span.

RANKIN IS ROLLIN'

- Rankin Woley is riding a season high 12game hitting streak and is hitting .417 (20-for-48) during the span.
- His 12-game hitting streak is the longest by an Auburn player since Jonah Todd (16) and Dylan Ingram (13) in 2017.
- The graduate third baseman is hitting .380 (52-for-137) with 30 runs, 15 doubles, four home runs and 30 RBI in 35 games since the start of last season.

SWING IT, STEVEN

- Senior outfielder Steven Williams ranks second among active SEC players in hits (155), home runs (26) and RBI (114).
- Williams would enter the top 10 in program history with nine or more home runs.

GETTING IT STARTED

- Prior to Ryan Bliss missing two games against Alabama A&M, Judd Ward and Bliss had hit first and second in the Auburn lineup in 47 straight games dating back to 2019.
- During the 47-game span, the duo hit .318 (124-for-390) with 87 runs, 23 doubles, three triples, 11 home runs and 68 RBI.

PROVEN VETERANS

- Seniors Cody Greenhill and Jack Owen entered the season as two of eight SEC pitchers with a career sub-4.00 ERA and 100+ IP.
- Greenhill entered 2021 with a 2.63 ERA in 133.2 IP while Owen had turned in a 3.76 clip in 124.1 IP.

RECORD-SETTING PERFORMANCE

- Auburn set the program record with 33 runs in a win against Alabama A&M on Feb. 24, eclipsing the previous mark of 32 runs against Troy on Mar. 2, 1994.
- The Tigers also tied the program record with 27 hits in the contest, matching the previous record set in the same game against the Trojans.
- The team scored 14 runs in the fourth inning, coming up two runs shy of the program record.
- Twelve players recorded a hit in the game and 10 had two or more, including all nine in the starting lineup.
- Nine players drove in two or more runs, including four players with four or more RBI, led by Brody Moore's seven.
- The Tigers totaled 11 doubles in the game and three players had a pair of two-baggers. It marked the first time since 2010 the team hit 10 or more doubles in a game.
- Bryson Ware set the single-game program record by scoring six runs in the contest.

TOUGH TESTS AHEAD

- Last weekend at No. 4 Ole Miss marked Auburn's fifth, sixth and seventh games against ranked opponents this season.
- The Tigers are scheduled to play seven other opponents ranked in the top 25 of one of the six major polls, including four of the top five in Baseball America and D1 Baseball's latest top 25.

WEALTH OF EXPERIENCE

- The Tigers return 12 position players, including seven players who started 10 or more games, and 10 pitchers from last year's team.
- The returning position players accounted for 76 percent of the runs, 77 percent of the RBI and 79 percent of the Tigers' hits in 2020.
- Despite losing two weekend starters in Tanner Burns and Bailey Horn, the returning pitchers accounted for 62 percent of the strikeouts, 66 percent of the innings pitched and 71 percent of the team's appearances in 2020.

MR. 200

• Including a season at Jefferson State Community College, head coach Butch Thompson recorded his 200th career win in a 16-1 victory against Boston College on Mar. 6.

HOME SWEET HOME

- Thirty-one games are scheduled to be played at Plainsman Park in 2021, including 11 of the first 15, which the team just wrapped up against Little Rock last weekend.
- The Tigers are 95-37 (.720) at home since the start of the 2017 season and 72-24 (.750) at home since the start of the 2018 season.

ALL-SEC

- Ryan Bliss and Rankin Woley held down the left side of the infield on the Preseason All-SEC Team selected by the leagues head coaches earlier this month.
- The tandem are the first shortstop and third baseman teammates to both be named First Team Preseason All-SEC since Dalton Guthrie and Jonathan India of Florida in 2017.

ALL-AMERICA

- Three Tigers have been represented on Preseason All-America teams in Ryan Bliss, Richard Fitts and Rankin Woley.
- · Baseball America: Bliss and Fitts (3rd)
- Collegiate Baseball: Bliss and Woley (3rd)
- D1 Baseball: Fitts (2nd)
- NCBWA: Woley (2nd)
- · Perfect Game: Bliss (3rd)

HISTORIC RUN

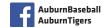
- Auburn's appearance in the 2019 College World Series was the team's fifth all-time and the first since 1997.
- The Tigers have been to three straight regionals for the first time since 2001-03 and two straight super regionals for the first time in program history.
- The team has won 118 games in the last three full seasons, marking the most wins in a three-year span since winning 124 games from 1999-2001.

MLB SUCCESS ON STAFF

- With the addition of Tim Hudson prior to the 2020 season, Auburn's coaching staff has 62 years of experience in professional baseball, including 32 years in the MLB.
- Other members of the coaching and support staff with professional experience include Gabe Gross, Karl Nonemaker, Dan Gamache, Chris Joyner and Anthony Sandersen.

AUBURN IN THE MLB DRAFT

- The 2020 MLB Draft marked the 46th consecutive year Auburn had at least one player selected, tied for the longest active streak in the SEC.
- With Tanner Burns and Bailey Horn going in the first and fifth rounds, it marked the third time in program history two pitchers were drafted in the first five rounds, including the first time since 1997.
- It also marked the first time the team has had a top-seven round pitcher in four straight drafts in program history.







THE LAST TIME...

BATTING SUPERLATIVES

5 hits in a game 6 hits in a game

Reached base 6 times

4 runs in a game 5 runs in a game 6 runs in a game

10-game hitting streak 15-game hitting streak 20-game hitting streak 25-game hitting streak 30-game hitting streak

3 doubles in a game 4 doubles in a game

2 triples in a game 3 triples in a game

2 home runs in one game 3 home runs in one game

7 RBI in a game RBI in a game 9 RBI in a game 10 RBI in a game

Grand slam home run Inside-the-park home run HR to begin game Two HR in one inning HR in consecutive at-bats

HR in three consecutive at-bats HR in consecutive games
HR in three consecutive games
HR in three consecutive SEC games HR in four consecutive games
HR in four consecutive SEC games HR in five consecutive games
Walk-off HR Pinch-hit HR Pinch-hit grand slam HR in first at-bat of season HR in both games of DH

Hit for the cycle

Hit from both sides of plate in same inning Two hits in same inning

Stole home Stole two bases in a game

Stole three bases in a game Hit by a pitch 2 times in a game

Hit by a pitch 3+ times in a game

Scored 20 or more runs Scored 25 or more runs Scored 30 or more runs

Scored 5 runs in an Inning Scored 6 runs in an Inning Scored 7 runs in an Inning Scored 8 runs in an Inning Scored 9 runs in an Inning Scored 10+ runs in an Inning Recorded 10+ hits in an Inning Scored in every inning

Recorded 15-19 hits Recorded 20 or more hits

Hit 3 or more home runs in an inning Hit 3 or more home runs in a game Hit 5 or more home runs in a game Hit 7 or more home runs in a game Hit back-to-back home runs

Hit back-to-back-to-back home runs

Had 5 doubles Had 6 doubles Had 7 doubles Had 8 doubles Had 9+ doubles

Stole 5 bases in a game Stole 6 bases in a game Stole 7 bases in a game Stole 8 bases in a game

Walked 10+ times Did not strike out in a game Anfernee Grier at Kennesaw St. [5-for-6] (4/12/16) Tyler Johnstone vs. Elon [6-for-7, 2B, 3B] (2/25/05)

Bryson Ware vs. Alabama A&M [3-5, 3 BB] (2/24/21)

Judd Ward vs. Presbyterian (2/19/21) Rankin Woley vs. #18 Boston College (3/6/21) Bryson Ware vs. Alabama A&M (2/24/21)

Rankin Woley, 12 games (2/28-pres) Jonah Todd, 16 games, (4/8-5/7/17) A. Grier, 22 games, (5/31/15-3/22/16) Justin Fradejas, 27 games (3/23-5/7/10) Casey Dunn, 31 games (2/22 [G1]-4/15/97)

> Jordan Ebert vs. Southern (2/26/16) Ken Dempsey vs. Georgia (1971)

Jay Gonzalez vs. Alabama State (2/28/12) Ryan Bliss at #4 Ole Miss (3/21/21) Tony Caldwell at Kentucky (4/9/11)

Brody Moore vs. Alabama A&M (2/24/21) Justin Bryant at Georgia (3/19/10) Hunter Morris at Georgia (3/21/10) Bob Berry vs. Huntington (4/15/82)

Cam Hill vs. #18 Boston College (3/6/21) Edouard Julien vs. Georgia Southern (2/17/19) Will Holland at #5 Ole Miss (5/12/18) Dan Glevenvak at Jacksonville State (8th) (5/7/13) Tyler Miller at Lipscomb (3/16/21) Edouard Julien vs. Alabama A&M/at UCF (2/20-22/19)

Cam Hill vs. #18 Boston College (3/6-7/21)

Conor Davis vs. Alabama A&M/Wright State (2/25-28/20)

Trent Mummey (4/17-23/10)

Joseph Sanders (5/10-15/08) Mike Bianucci (5/2-9/08 Tim Lemons (4/6-10/85) Steven Williams at # 7 Georgia Tech (6/1/19) Johnny Ceccoli vs. Oakland (2/19/20) Edouard Julien vs. BYU (G1 - 3/3/18) Steven Williams vs. Longwood (2/17/18) Dylan Ingram at #7 Mississippi St. (4/29/17)

Judd Ward [3B, 1B, HR, 2B] vs. Illinois-Chicago (G1 - 2/15/20)

Damon Haecker [5th inn.] vs. Jacksonvile St. (3/15/17 Bliss [1B, 1B] & Woley [2B, 1B] at #4 Ole Miss [8th] (3/21/21)

> Justin Hargett vs. Davidson (Gm 2) [4th] (G1 - 3/3/10) Josh Hall vs. Alabama A&M (2/23/21) Anfernee Grier vs. Southern (2/26/16)

Rankin Woley vs. #18 Boston College (3/6/21) Dan Glevenyak at Alabama (4) (4/11/14)

20 vs. Wright State (2/29/20) 25 vs. Longwood (2/17/18) 33 vs. Alabama AGM (2/24/21)

5, vs. Little Rock (5th) (3/12/21) 6, vs. Oakland (8th) (2/19/20) 7, vs. Chicago State (3rd) (3/8/20) 8, at UAB (5th) (3/19/19) 9, at #4 Ole Miss (8th) (3/21/21) 14, vs. Alabama A&M (4th) (2/24/21) 11, vs. Furman (5th) (2/12/00) vs. Coppin State (3/18/14)

> 15, at #4 Ole Miss (3/21/21) 27, vs. Alabama A&M (2/24/21)

3, vs. Northeastern (6th) (G1 - 3/10/18) 3, at #4 Ole Miss (3/21/21) 6, vs. Northeastern (G1 - 3/10/18) 7, vs. Mississippi State (5/8/10) S. Williams & R. Woley at #4 Mississippi State (6th) (3/22/19) B. Fletcher, H. Morris & K. Patterson vs. Mississippi State (5th) (5/8/10)

> 5, vs. Oakland (2/19/20) 6, vs. Georgia Tech (3/13/18) 7, vs. Chicago State (3/8/20) 8, vs. BYU (G1 - 3/3/18) 11, vs. Alabama A&M (2/24/21)

5, vs. Bethune-Cookman (5/6/14) 6, vs. #21 Tennessee (3/17/19) 7, vs. Presbyterian (5/8/12) 8, vs. Alcorn State (2/22/12)

11, vs. Alabama A&M (2/24/21) vs. Belmont (3/11/12) PITCHING SUPERLATIVES

INDIVIDUAL

Nine-inning no-hitter Casev Mize vs. Northeasterm (3/9/18) (combined)

Mike Mueller [2.0], Lee Carter [1.0],
Brandon Channell [1.0], Reid Price [1.0], Andrew Skinner [1.0], Arnold
Hughey [1.0], Ken Clayton [1.0], Cory Dueitt [0.2], Sean Jones [0.1] Nine-inning no-hitter (combined) vs. UAB (3/19/02)

Seven-inning no-hitter Jason Johnson vs. LaGrange College (4/30/91)

Nine-inning perfect game Seven-inning perfect game Eric Brandon vs. Murray State (3/2/02) Jason Johnson vs. LaGrange College (4/30/91)

Nine-inning one-hitter (individual) Nine-inning one-hitter (combined) Keegan Thompson vs. Presbyterian (3/1/14) Tanner Burns [7.0], Cody Greenhill [2.0] vs. Chicago State (3/6/20) Kevin Davis [3.2], Jacob Milliman [1.1], vs. Radford (2/22/15) Five-inning one-hitter

Tanner Burns [9.0] vs. Cincinnati (3/1/19) Nine-inning two-hitter

Complete game Jack Owen vs. UTSA (3/9/19) Jack Owen vs. UTSA (3/9/19)

K. Thompson vs. Arkansas & LSU (4/4 & 4/11/15) Complete game shutout Consecutive complete games

10 by Tanner Burns vs. Chicago State (3/6/20) 11 by Bailey Horn vs. Chicago State (3/8/20) Struck out 10 batters Struck out 11 batters Struck out 12 batters Struck out 13 batters 12 by Casey Mize at Kentucky (3/23/18) 13 by Casey Mize vs. Texas A&M (3/16/18) Struck out 15 batters 15 by Tanner Burns vs. Cincinnati (3/1/19)

TEAM Struck out 15+ batters

Struck out 20+ batters

Cody Greenhill [4], Carson Skipper [3], Garrett Wade [2] vs. #9 Arkansas (4/5/19)

zerson skipper [3], daffett wade [2] vs. #3 Afkaffsas (4/5/13) ys. Ga State, at Missouri (4/5/13) 6-0 vs. Little Rock (3/13/21) 7-0 vs. Little Rock / 6-0 vs. Little Rock (3/12-13/21) 2-0 vs. UT Martin / 6-0 vs. UTSA (5-0 vs. UTSA (3/6-9/19) 7-0 at #12 Texas A&M (4/13/19) Struck out 15 batters consecutive games Shut out an opponent Consecutive shutouts Three straight shutouts Shut out an SEC opponent Shut out an SEC opponent on the road Consecutive SEC shutouts Consecutive SEC shutouts on the road 7-0 at #12 Texas A&M (4/13/19) 5-0 and 4-0 at Miss. State (3/27-28/15) 5-0 and 4-0 at Miss. State (3/27-28/15) 1-0 at #4 Ole Miss (3/21/21) vs. #24 Missouri (4/1/18) vs. #13 Arkansas (5/25/17) Was shut out Was held to one hit

FIELDING SUPERLATIVES

Was no hit

Will Holland at #7 Georgia Tech (6/1/19) 2 errors in a game 3 errors in a game Luke Jarvis vs. Presbyterian (3/11/17) 4 errors in a game Brett Burnham at Alabama (4/5/00)

vs. Baylor (2/27/21) vs. Georgia Tech (4/4/17) **3 double plays turned in a game** 4 double plays turned in a game 5 double plays turned in a game never

Triple play (Auburn)
Triple play (Opponent) vs. Memphis (5/22/78) at Florida [4th] (3/15/08)

Will Holland vs. Presbyterian (3/12/17) Threw a runner out at HP to end game

MISC. SUPERLATIVES

Won 10 or more consecutive games 15 (2/24-3/22/19) Won 15 or more consecutive games 15 (2/24-3/22/19) Won 8 or more consecutive SEC games 9 (4/1-21/95) 7 (5/6-5/13/17) Lost 5 or more consecutive games

21 (1964-66) 14 (1967/1995) Home winning streak Road winning streak Season-opening winning streak 17 (2/7-3/5/97)

Extra-innings victory 2-1, vs. Presbyterian [10 inn] (2/21/21) Extra-innings loss 9-11, vs. #18 Boston College [10 inn] (3/7/21)

Swept a 3-game series Swept a road series Swept a road SEC series Swept a SEC series Swept a 4-game series Swent a doubleheader

Allowed 3 runs or fewer in a series Allowed 3 runs or fewer in a SEC series Allowed 4 runs or fewer in a series Allowed 4 runs or fewer in a SEC series Allowed 3 runs or fewer in a road series Allowed 3 runs or fewer in a SEC road series

Overcome a deficit of 7+ runs

Won a 1-0 game Lost a 1-0 game

Walk-off win

Walk-off loss

7 runs. [7-0, 12-8] vs. Florida A&M (2/22/17) vs. Mercer (5/30/15) [NCAA Regional]

vs. Presbyterian (2/19-21/21)

at Alabama (4/20-21/18) at Alabama (4/20-21/18) vs. #21 Tennessee (3/15-17/19)

2, vs. Chicago State (3/6-8/20)

3 vs. Miss. State (3/27-29/15) 3 vs. UTSA (3/8-9/19)

4 vs. Georgia (4/23-25/15) 3 vs. Miss. State (3/27-29/15) 3 vs. Miss. State (3/27-29/15)

vs. Ohio State (2/15/14)

Illinois-Chicago (2/14-16/20)

Illinois-Chicago (2/15/20)

vs. Presbyterian [10 inn.] (2/21/21) vs. Oklahoma [10 inn.] (2/26/21)

@AuburnBaseball



HITTER PROFILES

9 • RYAN BLISS

5-9 • 165 • JR • LaGrange, Ga. • Troup County

- · Has multiple hits in six straight games and in 37 of 73 games dating back to April 2019
- Is hitting .342 (101-for-295) during the 73 game span
- Has reached base in 27 straight games
- Rated by Baseball America as the No. 76 overall prospect for the 2021 MLB Draft

CAREER STATISTICS

YEAR	AVG	GP-GS	AB	R	н	2B	3B	HR	RBI	SB-A	
2019	.281	66-66	249	50	70	11	1	3	37	11-13	
2020	.377	18-18	77	21	29	7	2	2	17	5-7	
2021	.366	17-17	71	17	26	3	0	6	13	3-4	
TOTAL	.315	101-101	397	88	125	21	3	11	67	19-24	

CAREER HIGHS

6, at Ole Miss (3/21) At Bats: 6, two times Runs: 4, vs. Georgia (5/11/19) 2. six times Hits: 4. vs. Oakland (2/19/20) 3. vs. OU (2/26) Doubles: 2, vs. UIC (2/14/20) 1, three times HR: 2, two times 2, two times RBI: 4 four times 2. three times

3 • BRAYTON BROWN

OF 5-9 • 190 • SO • Selma, Ala. • Morgan Academy

· Hit his second HR of the year in the finale at Ole Miss

CAREER STATISTICS

YEAR	AVG	GP-GS	AB	R	Н	2B	3B	HR	RBI	SB-A	
2020	.267	14-7	30	6	8	2	0	1	4	0-0	
2021	.250	10-2	16	6	4	1	0	2	6	0-0	
TOTAL	.261	24-9	46	12	12	3	0	3	10	0-0	

CAREER HIGHS

SEASON HIGHS At Bats: 5, vs. Alabama A&M (2/26/20) 3, two times Runs: 3, vs. Oakland (2/19/20) 2. two times Hits: 2, vs. AAMU (2/24/21) 2, vs. AAMU (2/24) Doubles: 1, three times 1, vs. AAMU (2/24) HR: 1. three times 1, two times **RBI:** 3, at Ole Miss (3/21/21) 3. at Ole Miss (3/21)

17 • RYAN DYAL

6-0 • 190 • R-FR • Senoia, Ga. • East Coweta

CAREER STATISTICS

YEAR AVG GP-GS AB 2021 .105 10-5 19 R H 2B 3B HR RBI 2 2 0 0 0 **SEASON HIGHS**

At Bats: 5, vs. AAMU (2/24) Runs: 1 two times Hits: 1, two times **RBI:** 1, at Ole Miss (3/21)

47 • GARRETT FAROUHAR ΙF

5-11 • 185 • SR • Hoover, Ala. • Shelton State

CAREER STATISTICS

YEAR	AVG	GP-GS	AB	R	Н	2B	3B	HR	RBI	SB-A
2020	.263	13-10	38	15	10	2	0	0	10	1-1
2021	.385	10-2	13	5	5	2	0	0	1	1-1
TOTAL	.294	23-12	51	20	15	4	0	0	11	2-2

CAREER HIGHS SEASON HIGHS At Bats: 5, two times 4, vs. PC (2/20) 4. vs. AAMU (2/24) Runs: 4. vs. AAMU (2/24) Hits: 3, vs. AAMU (2/24) 3, vs. AAMU (2/24) Doubles: 2. vs. AAMU (2/24) 2. vs. AAMU (2/24)

7 • COLE FOSTER

6-1 • 190 • FR • Plano, Texas • Plano Senior

Made his second career start in the finale at Ole Miss

CAREER STATISTICS

RBI: 4. vs. UIC (2/16)

YEAR AVG GP-GS AB R H 2B 3B HR RBI SB-A 2021 .400 6-2 10 4 4 1 0 0

SEASON HIGHS

At Bats: 4, at Ole Miss (3/21) Runs: 3, vs. AAMU (2/23) Hits: 2, vs. AAMU (2/24) Doubles: 1. vs. AAMU (2/24) RBI: 1, vs. AAMU (2/23)

2 · JOSH HALL

5-9 • 185 • R-SO • Homewood, Ala • Ole Miss

CAREER STATISTICS

 YEAR
 AVG
 GP-GS
 AB
 R
 H
 2B
 3B
 HR
 RBI

 2021
 .342
 14-10
 38
 9
 13
 2
 2
 0
 8

SEASON HIGHS

ΙF

SEASON HIGHS

At Bats: 5, at Lipscomb (3/16) Runs: 3, vs. AAMU (2/23) Hits: 3, vs. AAMU (2/23) Doubles: 1, two times **RBI:** 3, vs. AAMU (2/23)

16 • CAM HILL

IF

0F

6-3 • 1210 • FR • Madison, Ala • Bob Jones

Has driven in multiple runs in five and has four games with 3+ RBI this season

CAREER STATISTICS

YEAR AVG GP-GS AB R H 2B 3B HR RBI 2021 .343 11-9 35 5 12 1 1 2 16

CAREER HIGHS At Bats: 4 five times

Runs: 2. vs. BC (3/7) Hits: 3, vs. AAMU (2/23) **Doubles:** 1, vs. AAMU (2/23) HR: 1, two times **RBI:** 4, vs. BC (3/7)

5 • KASON HOWELL

0F

6-0 • 185 • JR • Argyle, Texas • Liberty Christian · Hit his first career HR at Lipscomb last Tuesday

CAREER STATISTICS

YEAR	AVG	GP-GS	AB	R	Н	2B	3B	HR	RBI	SB-A
2019	.262	63-63	225	31	59	10	0	0	28	14-16
2020	.359	11-10	39	8	14	7	0	0	6	0-0
2021	.230	19-18	61	8	14	2	0	1	10	5-7
TOTAL	.268	93-91	325	47	87	19	0	1	44	19-23

CAREER HIGHS

С

1. vs. AAMU (2/24)

ΙF

At Bats: 6, at Mississippi State (3/24/19) Runs: 3, two times Hits: 3. three times Doubles: 1, 19 times HR: 1. at Lipscomb (3/16/21) RBI: 3, three times

SEASON HIGHS 5, two times 2. vs. AAMU (2/24)

2. four times 1, two times 1, at Lipscomb (3/16) 3, vs. AAMU (2/24)

 C

28 • NATE LARUE

6-3 • 210 • SO • Mobile, Ala. • McGill-Toolen

Rated by Perfect Game as the No. 71 overall prospect and No. 49 college prospect for the 2022 MLB Draft

CAREER STATISTICS YEAR AVG GP-GS AB R H 2B 3B HR RBI SB-A

CARE	ER HI	GHS							SEAS	SON HIG
TOTAL	.300	15-7	30	9	9	2	0	1	4	0-0
2021	.308	7-4	13	3	4	1	0	1	2	0-0
2020	.294	8-3	17	6	5	1	0	0	2	0-0

GHS 4, vs. PC (2/20) At Bats: 5, vs. UIC (2/15 - G1) Runs: 2, two times 2. vs. AAMU (2/23) Hits: 2. vs. PC (2/20/21) 2. vs. PC (2/20) Doubles: 1, two times 1, vs. PC (2/20) HR: 1. vs. PC (2/20/21) 1. vs. PC (2/20) RBI: 2, vs. PC (2/20/21) 2, vs. PC (2/20)

10 • TYLER MILLER

ΙF

6-2 • 193 • JR • Spanish Fort, Ala. • EMCC

- Leads nation with 30 RBI and leads the SEC in average
- Ranks top five in the league in hits, home runs. slugging and total bases
- Has multiple hits in 10 games and multiple RBI in eight
- Is hitting .452 with all seven of his home runs and 27 of his RBI in the last 15 games

CAREER STATISTICS

YEAR	AVG	GP-GS	AB	R	н	2B	3B	HR	RBI	SB-A
2020	.229	12-9	35	9	8	0	1	0	5	0-0
2021	.411	18-18	73	19	30	3	1	7	30	2-2
TOTAL	.352	30-27	108	28	38	3	2	7	35	2-2

CAREER HIGHS

At Bats: 5. five times Runs: 3. three times Hits: 4, vs. TAMU (2/28/21) Doubles: 1, three times HR: 2 at Linscomh (3/16/21) RBI: 6, vs. BC (3/6/21)

SEASON HIGHS 5. four times 3. three times 4, vs. TAMU (2/28) 1, three times 2 at Linscomh (3/16) 6, vs. BC (3/6)

19 • BRODY MOORE

ΙF

6-0 • 185 • JR • Oneonta, Ala. • Oneonta

- Has started in 17 straight games and is riding a season best six-game hitting streak
- Hit first career HR in 9th vs. Little Rock (3/14)
- Ranks second on the team with 19 RBI, more than twice as many as he hit in 17 games last year

CAREER STATISTICS

YEAR	AVG	GP-GS	AB	R	Н	2B	3B	HR	RBI	SB-A
2019	.333	13-4	27	6	9	1	1	0	4	0-1
2020	.339	17-14	56	11	19	1	1	0	9	5-5
2021	.338	18-18	68	16	23	3	0	1	19	0-2
TOTAL	.338	48-36	151	33	51	5	2	1	32	5-8

CAREER HIGHS

SEASON HIGHS At Bats: 6, vs. AAMU (2/24/21) 6, vs. AAMU (2/24) Runs: 3, vs. PC (2/19/21) 3, vs. PC (2/19) 4, vs. AAMU (2/24) Hits: 4. vs. AAMU (2/24/21) 2, vs. AAMU (2/24) Doubles: 2, vs. AAMU (2/24/21) HR: 1. vs. Little Rock (3/14/21) 1. vs. Little Rock (3/14) RRI: 7 vs AAMII (2/24/21) 7 vs AAMII (2/24)

6 • BOBBY PEIRCE

OF

6-2 • 195 • R-SO • Scottsdale, Ariz. • S. Mountain

· Hit a pinch-hit, walk-off single in the 10th vs. Presbyterian (2/21)

CAREER STATISTICS

YEAR AVG GP-GS AB R H 2B 3B HR RBI SB-A 2021 .231 7-1 13 3 3 1 0 0 4 0-0

SEASON HIGHS

At Bats: 4, vs. AAMU (2/24) Runs: 3. vs. AAMU (2/24) Hits: 1, three times Doubles: 1, vs. AAMU (2/24) **RBI:** 2, vs. AAMU (2/24)

34 • **IOHN SAMUEL SHENKER**

6-3 • 250 • R-JR • Albany, Ga. • Colquitt County

- · Collected a pair of pinch hits and drove in his second run of the season at Ole Miss
- Hauled in nine catches for 97 yards in 11 games for Auburn football last fall

CAREER STATISTICS

YEAR	AVG	GP-GS	AB	R	н	2B	3B	HR	RBI	SB-A
2020	.318	11-6	22	5	7	1	0	0	6	0-0
2021	.273	8-1	11	3	3	1	0	0	2	0-0
TOTAL	.303	19-7	33	8	10	2	0	0	8	0-0

CAREER HIGHS SEASON HIGHS At Bats: 5, vs. Wright State (2/29/20) 4, vs. PC (2/20) Runs: 2. vs. UIC (2/16/20) 1, three times Hits: 2, vs. UIC (2/16/20) Doubles: 1. two times 1, at Ole Miss (2/20) RBI: 2, two times

1, two times OF

1 • JUDD WARD

1, three

6-1 • 195 • SR • Russellville, Ala. • Russellville

- Matched a career high with four hits and four runs in the season opener, finishing a triple shy of the cycle
- Went 3-for-5 Saturday at Ole Miss (3/20)

CAREER STATISTICS

YEAR	AVG	GP-GS	AB	R	н	2B	3B	HR	RBI	SB-A
2018	.250	37-21	84	9	21	2	1	0	8	0-2
2019	.272	66-65	257	42	70	12	2	5	34	5-7
2020	.315	18-18	73	16	23	6	1	2	17	2-3
2021	.289	13-13	45	11	13	1	0	2	6	0-0
TOTAL	.277	134-117	459	78	127	21	4	9	65	7-12

CAREER HIGHS

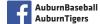
At Bats: 7, vs. Arkansas (4/5/19) Runs: 4, two times Hits: 4. three times Doubles: 2. two times HR: 1. nine times

RBI: 7, vs. Alabama A&M (2/26)

SEASON HIGHS 5, four times 4, vs. PC (2/19)

4, vs. PC (2/19) 1. vs. PC (2/19) 1, two times

2, three times





8 • BRYSON WARE

IF/OF

6-2 • 195 • SO • Madison, Miss. • Pearl River

- · Recorded multiple hits for the seventh time Sunday
- His three hits and four RBI in the season opener were the most by an Auburn newcomer in a season opener since 2010 and 2007, respectively

CAREER STATISTICS

YEAR	AVG	GP-GS	AB	R	н	2B	3B	HR	RBI	SB-A
2021	.339	18-16	62	21	21	4	1	2	15	3-4

SEASON HIGHS

At Bats: 5, three times Runs: 6, vs. AAMU (2/24) Hits: 3, two times Doubles: 1. four times HR: 1, two times RBI: 4. two times

41 • STEVEN WILLIAMS

OF

6-3 • 216 • SR • Albany, Ga. • Deerfield-Windsor

- Ranks second among active SEC players in career hits (155), home runs (26) and RBI (114)
- Started 10 games behind the plate after not starting at catcher since 2018 (nine games)

CAREER STATISTICS

YEAR	AVG	GP-GS	AB	R	Н	2B	3B	HR	RBI	SB-A
2018	.291	65-65	244	54	71	10	1	12	51	1-1
2019	.247	65-64	235	40	58	8	2	9	36	3-3
2020	.275	13-12	40	7	11	4	0	2	12	0-0
2021	.221	19-18	68	16	15	4	0	3	15	0-0
TOTAL	.264	162-159	587	117	155	26	3	26	114	4-4

CADEED HIGHS

CAREER HIGHS	SEASON HIGHS
At Bats: 6, two times	5, three times
Runs: 4, three times	3, vs. BC (3/6)
Hits: 4, four times	2, three times
Doubles: 2, two times	2, vs. AAMU (2/24)
HR : 1, 26 times	1, three times
RBI: 7, vs. Longwood (2/17/18)	4, vs. AAMU (2/24)

4 • RANKIN WOLEY

6-0 • 210 • GR • Atlanta, Ga. • Chattahoochee Valley

- Is riding a career best 12-game hitting streak and is hitting .417 (20-for-48) during the span
- His 12-game streak is the longest by an Auburn player since Jonah Todd (16) and Dylan Ingram (13) in 2017

CAREER STATISTICS

YEAR	AVG	GP-GS	AB	R	н	2B	3B	HR	RBI	SB-A
2019	.277	64-64	256	36	71	17	1	3	45	2-2
2020	.412	18-18	68	13	28	8	0	2	22	0-0
2021	.348	17-17	69	17	24	7	0	2	8	1-1
TOTAL	.313	99-99	393	66	123	32	1	7	75	3-3

CAREER HIGHS

At Bats: 7, vs. Arkansas (4/5/19) Runs: 5, vs. BC (3/6/21) Hits: 4, vs. UIC (2/15/20 - G1) Doubles: 2, four times HR: 1. seven times RBI: 4, three times

SEASON HIGHS

5, five times 5, vs. BC (3/6) 3. two times 1, seven times 1. two times 4, vs. PC (2/19)

PITCHER PROFILES

18 • MASON BARNETT

6-1 • 205 • SO • Cartersville, Ga. • Cartersville

- Hasn't allowed an earned run in three of four starts
- Rated by Perfect Gameas the No. 32 overall player and No. 20 college prospect for the 2022 MLB Draft

CAREER STATISTICS

YEAR	ERA	W-L	G/S	ΙP	н	R	ER	BB	K	BAA
2020	3.52	0-0	6/0	7.2	5	4	3	3	16	.192
2021	2.18	2-1	5/4	20.2	14	8	5	10	21	.197
TOTAL	2.54	2-1	11/4	28.1	19	12	8	13	37	.196

CAREER HIGHS	SEASON HIGHS
Innings: 7.0, vs. Little Rock (3/13/21)	7.0, vs. Little Rock (3/13)
Hits: 5, at Ole Miss (3/20/21)	5, at Ole Miss (3/20)
Runs: 6, at Ole Miss (3/20/21)	6, at Ole Miss (3/20)
Earned Runs: 4, at Ole Miss (3/20/21)	4, at Ole Miss (3/20)
Strikeouts: 9, vs. Little Rock (3/13/21)	9, vs. Little Rock (3/13)
Walks: 3, vs. OU (2/26/21)	3, vs. OU (2/26)
Pitches: 91, vs. Little Rock (3/13/21)	91, vs. Little Rock (3/13)

21 • TRACE BRIGHT

RHP

SEASON HIGHS

6-4 • 185 • SO • Montgomery, Ala. • Trinity

- Named the SEC Pitcher of the Week on Mar. 1 after throwing 6.0 scoreless innings vs. Texas A&M (2/28)
- Rated by Perfect Game as the No. 123 overall prospect and No. 84 college prospect for the 2022 MLB Draft

CAREER STATISTICS

YEAR	ERA	W-L	G/S	IP	н	R	ER	BB	K	BAA
2020	8.38	1-1	3/3	9.2	10	9	9	7	12	.278
2021	6.23	2-2	6/5	21.2	19	16	15	6	20	.235
TOTAL (6.89	3-3	9/8	31.1	29	25	24	13	32	.248

CADEED HIGHS

CARLERINGIIS	32/13/01/11/01/13
Innings: 6.0, vs. TAMU (2/28/21)	6.0, vs. TAMU (2/28)
Hits: 5, two times	5, vs. Little Rock (3/14)
Runs: 7, at Ole Miss (3/21/21)	7, at Ole Miss (3/20)
Earned Runs: 7, at Ole Miss (3/21/21)	7, at Ole Miss (3/20)
Strikeouts: 7, vs. AAMU (2/23/21)	7, vs. AAMU (2/23)
Walks: 3, three times	3, at Ole Miss (3/20)
Pitches: 85, vs. TAMU (2/28/21)	85, vs. TAMU (2/28)

40 · B. BURKHALTER RHP

6-0 • 185 • SO • Dothan, Ala. • Northview

- · Allowed his first run in 9.2 innings last Tuesday
- Struck out a career high four vs. Little Rock (3/13)

CAREER STATISTICS

YEAR	ERA	VV-L	6/5	IP	н	ĸ	ER	BB	K	RAA
2020	2.08	0-0	4/0	4.1	6	1	1	3	3	.462
2021	1.00	0-0	7/0	9.0	6	2	1	8	12	.176
TOTAL	1.35	0-0	11/0	13.1	12	3	2	11	15	.255

LAREER HIGHS	SEASUN HIGHS
Innings: 2.1, vs. BC (3/7/21)	2.1, vs. BC (3/7)
Hits: 3, vs. UCF (2/23)	2, three times
Runs: 2, at Lipscomb (3/16/21)	2, at Lipscomb (3/16)
Earned Runs: 1, two times	1, at Lipscomb (3/16)
Strikeouts: 4, vs. Little Rock (3/13/21)	4, vs. Little Rock (3/13)
Walks: 2, two times	2, two times
Pitches: 35, vs. BC (3/7/21)	35, vs. BC (3/7)

43 • RICHARD FITTS

RHP

6-3 • 215 • JR • Helena, Ala. • Helena

- Made his first appearance in 11 days and earned his first career save at Lipscomb last Tuesday
- Preseason Second Team All-America (D1) and Preseason Third Team All-America (BA)
- Rated the No. 8 college prospect by PG and No. 9 college prospect by D1

CAREER STATISTICS

YEAR	ERA	W-L	G/S	ΙP	н	R	ER	ВВ	К	BAA
2019	5.31	5-3	21/5	62.2	78	37	37	17	47	.305
2020	2.77	1-0	6/1	13.0	9	4	4	5	16	.200
2021	6.61	0-2	4/3	16.1	17	13	12	5	13	.270
ΤΩΤΔΙ	5 18	6-5	31/9	92 N	104	54	53	27	76	286

CAREER HIGHS

Innings: 6.1, vs. UNA (5/14/19) Hits: 9, vs. Baylor (2/27/21) Runs: 7, vs. Baylor (2/27/21) Earned Runs: 6. two times Strikeouts: 8, vs. UNA (5/14/19) Walks: 3, three times Pitches: 93. at North Carolina (6/10/19)

SEASON HIGHS

5.0, two times 9, vs. Baylor (2/27) 7, vs. Baylor (2/27) 6. vs. Baylor (2/27) 6, vs. PC (2/20) 2, two times 90. vs. BC (3/5)

18 • BROOKS FULLER

6-2 • 215 • IR • Auburn, Ala. • Auburn

CAREER STATISTICS

YEAR	ERA	W-L	G/S	ΙP	н	R	ER	BB	K	BAA
2019	4.50	2-2	20/8	44.0	39	30	22	35	36	.239
2020	2.25	1-1	3/2	8.0	11	3	2	1	7	.333
2021	10.24	0-0	7/0	9.2	16	12	11	10	12	.364
TOTAL	5.11	3-3	30/10	61.2	66	45	35	46	55	.275

CAREER HIGHS

Innings: 6.0, at Texas A&M (4/13/19) Hits: 5. three times Runs: 5, vs. Baylor (2/27/21) Earned Runs: 5, vs. Baylor (2/27/21) Strikeouts: 6. vs. Ole Miss (4/20/19) Walks: 4, at South Carolina (3/30/19) Pitches: 93, at Texas A&M (4/13/19)

SEASON HIGHS

2.1, two times 5. vs. Baylor (2/27) 5, vs. Baylor (2/27) 5, vs. Baylor (2/27) 3. three times 3. two times 58, vs. Baylor (2/27)

LHP

23 • PEYTON GLAVINE

5-11 • 180 • R-JR • Alpharetta, Ga. • Blessed Trinity

- Made the first start of his career at Lipscomb (3/16)
- Hasn't allowed a run in three of his five relief efforts

CAREER STATISTICS

YEAR	ERA	W-L	G/S	IP	н	R	ER	BB	K	BAA
2018	27.00	0-0	5/0	3.0	10	9	9	2	5	.526
2019	5.62	1-0	9/0	8.0	10	5	5	8	12	.294
2021	6.39	0-1	6/1	12.2	11	9	9	4	11	.234
TOTAL	8.75	1-1	20/1	23.2	31	23	23	14	28	.310

CAREER HIGHS

Innings: 3.0, two times Hits: 5. vs. Northeastern (3/10/18) Runs: 6, vs. Northeastern (3/10/18) Earned Runs: 6, vs. Northeastern (3/10/18) Strikeouts: 5. vs. Little Rock (3/12/21) Walks: 2, three times Pitches: 38, vs. Little Rock (3/12/21)

SEASON HIGHS

3.0, two times 4, at Ole Miss (3/21) 4, at Lipscomb (3/16) 4, at Lipscomb (3/16) 5 vs. Little Rock (3/12) 2, at Lipscomb (3/16) 38, vs. Little Rock (3/12)

SEASON HIGHS

45 • **IOSEPH GONZALEZ** RHP

6-4 • 215 • FR • Humacao, PR • Leadership CA

· Retired the fist 15 batters he faced and struck out seven in his first career start at UAB (3/9)

CAREER STATISTICS

YEAR	ERA	W-L	G/S	ΙP	Н	R	ER	BB	K	BAA
2021	3.18	0-1	7/1	11.1	11	4	4	0	11	.250

SEASON HIGHS

Innings: 5.0, at UAB (3/9) Hits: 4, vs. OU (2/26) Runs: 1. four times Earned Runs: 1, four times Strikeouts: 7. at UAB (3/9) Walks: 0. six times Pitches: 60, at UAB (3/9)

20 • CODY GREENHILL RHP

6-4 • 216 • SR • Russellville, Ala. • Russellville

- · Pitched a career best 7.0 scoreless innings at Ole Miss last Friday and hasn't allowed an earned run in his last two starts and 12.0 innings pitched
- Ranks fifth in the SEC with a 1.27 ERA and his 2.40 career ERA is good for sixth in Auburn history
- Is one of three SEC pitchers entering 2021 with a sub-3.00 career ERA and 100+ IP

CAREER STATISTICS

YEAR	ERA	W-L	G/S	IP	н	R	ER	BB	K	BAA
2018	2.30	6-3	21/0	58.2	53	17	15	19	55	.242
2019	3.45	2-3	28/0	57.1	53	27	22	18	44	.243
2020	0.00	0-0	4/0	12.2	5	0	0	1	17	.122
2021	1.27	2-0	4/4	21.1	13	4	3	6	18	.176
TOTAL	2.40	10-6	57/4	150.0	124	48	40	44	134	.225

CAREER HIGHS

Innings: 7.0, at Ole Miss (3/19/21) 7 ft at file Miss (3/19) Hits: 7, at Mississippi State (3/24/19) 4, at Ole Miss (3/19) Runs: 5, at Mississippi State (3/24/19) 3, vs. PC (2/19) Earned Runs: 5, at Mississippi State (3/24/19) 2. vs. PC (2/19) 6, vs. PC (2/19) Strikeouts: 6. two times Walks: 3. four times 3, vs. OU (2/26) Pitches: 94, at Ole Miss (3/19/21) 94, at Ole Miss (3/19)





16 • **CAM HILL**

LHP

6-3 • 210 • FR • Madison, Ala. • Bob Jones

· Rated by PG as the No. 36 college prospect for the 2023 MLB Draft

CAREER STATISTICS

YEAR ERA	W-L	G/S	ΙP	Н	R	ER	ВВ	К	BAA
2021 36.00	1-0	5/0	3.0	10	13	12	5	4	.556

SEASON HIGHS

Innings: 1.0, two times Hits: 4, vs. BC (3/7) Runs: 5. vs. BC (3/7) Earned Runs: 5. vs. BC (3/7) Strikeouts: 2, two times Walks: 3, at Ole Miss (3/21) Pitches: 30, vs. BC (3/7)

RHP 33 • WILL MORRISON

6-2 • 190 • R-SO • Cullman, Ala. • Cullman

• Made his first appearance of the year and since 2019 in the series finale at Ole Miss Sunday

CAREER STATISTICS

YEAR	ERA	W-L	G/S	ΙP	Н	R	ER	ВВ	К	BAA
2019	4.56	0-0	24/0	25.2	24	13	13	11	15	.264
2021	0.00	0-0	1/0	1.1	1	0	0	0	1	.200
TOTAL	4.33	0-0	25/0	27.0	25	13	13	11	16	.260

CAREER HIGHS	SEASON HIGHS
Innings: 3.0, two times	1.1, at Ole Miss (3/21)
Hits: 4, vs. Arkansas (4/6/19)	1,at Ole Miss (3/21)
Runs: 3, at GT (4/16/19)	0, at Ole Miss (3/21)
Earned Runs: 3, at GT (4/16/19)	0, at Ole Miss (3/21)
Strikeouts: 5, vs. AAMU (2/19/19)	1, at Ole Miss (3/21)
Walks: 2, vs. UAB (5/7/19)	0, at Ole Miss (3/21)
Pitches: 50, vs. Arkansas (4/6/19)	22, at Ole Miss (3/21)

26 • HAYDEN MULLINS LHP

6-0 • 185 • SO • Gallatin, Tenn. • Hendersonville

- Allowed his first earned run in 14.0 innings in the finale vs. Little Rock (3/14)
- Earned the win in a career high 4.0 innings with 8 strikeouts at UAB (3/9)
- Rated by Perfect Game as the No. 125 overall prospect and No. 86 college prospect for the 2022 MLB Draft

CAREER STATISTICS

YEAR	ERA	W-L	G/S	IΡ	Н	R	ER	BB	K	BAA
2020	3.68	1-0	5/0	7.1	4	3	3	6	10	.174
2021	0.82	2-0	6/0	11.0	8	2	1	3	19	.190
TOTAL	1.96	3-0	11/0	18.1	12	5	4	9	29	.185

CAREER HIGHS	SEASON HIGHS
nnings: 4.0, at UAB (3/9/21)	4.0, at UAB (3/9)
Hits: 3, vs. Little Rock (3/14/21)	3, vs. Little Rock (3/14)
Runs: 3, vs. UCF (2/23)	1, two times
Earned Runs: 3, vs. UCF (2/23)	1, vs. Little Rock (3/14)
Strikeouts: 8, at UAB (3/9/21)	8, at UAB (3/9)
Walks: 3, vs. Wofford (3/11)	1, three times
Pitches: 56, at UAB (3/9/21)	56, at UAB (3/9)

44 • JACK OWEN LHP

6-2 • 204 • SR • Aliso Viejo, Calif. • JSerra Catholic

- Made his season debut in relief at Ole Miss Sunday
- Is one of eight SEC pitchers entering 2021 with a sub-4.00 career ERA and 100+ IP
- · Was selected by the St. Louis Cardinals in the 21st round of the 2019 MLB Draft

CAREER STATISTICS

YEAR	ERA	W-L	G/S	IP	Н	R	ER	BB	K	BAA
2018	5.97	2-2	14/7	34.2	43	24	23	16	35	.312
2019	2.75	4-2	14/10	68.2	64	22	21	14	59	.247
2020	3.43	3-1	4/4	21.0	17	10	8	5	25	.215
2021	99.00	0-0	1/0	0.1	4	5	5	2	0	.800
TOTAL	4 11	9-5	33/21	124 2	128	61	57	37	119	266

CAREER HIGHS	SEASON HIGHS
Innings: 9.0, vs. UTSA (3/9/19)	0.1, at Ole Miss (3/21)
Hits: 9, two times	4, at Ole Miss (3/21)
Runs: 6, two times	5, at Ole Miss (3/21)
Earned Runs: 6, two times	5, at Ole Miss (3/21)
Strikeouts: 10, vs. Cincinnati (3/2/19)	0, at Ole Miss (3/21)
Walks: 3, four times	2, at Ole Miss (3/21)
Pitches: 102, vs. LSU (5/23/19)	23, at Ole Miss (3/21)

29 • CARSON SKIPPER

6-3 • 210 • JR • Trussville, Ala. • Hewitt-Trussville

- · Named to the NCBWA Stopper of the Year watch list
- Has posted a 0.61 ERA in 12 appearances and 14.2 IP the last two seasons

CAREER STATISTICS

YEAR	FRΔ	W-I	G/S	IP	н	R	FR	BB	К	BΔΔ
2019										
2020										
2021			, .							
			- , -							
TOTAL			- , -							

CAREER HIGHS	SEASON HIGHS
Innings: 4.2, vs. UTSA (3/9/19)	2.0, vs. OU (2/26)
Hits: 5, four times	1, three times
Runs: 5, two times	0, five times
Earned Runs: 5, vs. Arkansas (4/5/19)	0, five times
Strikeouts: 8, vs. Alabama A&M (2/19/19)	3, vs. OU (2/26)
Walks: 4, at Georgia Tech (4/16/19)	1, vs. OU (2/26)
Pitches: 78, vs. Arkansas (4/5/19)	39, vs. OU (2/26)

36 · JACK SOKOL

RHP

6-4 • 192 • FR • New Albany, Ohio • New Albany

- · Earned the win in his Auburn debut and first career start vs. Alabama A&M (2/24)
- Recorded the final two outs of the 8th at Ole Miss Sunday

CAREER STATISTICS

YEAR	ERA	W-L	G/S	IP	Н	R	ER	BB	К	BAA
2021	0.00	1-0	2/1	4.2	1	0	0	4	6	.083

CAREER HIGHS

Innings: 4.0, vs. AAMU (2/24) Hits: 1, vs. AAMU (2/24) Runs: 0, two times Earned Runs: 0, two times Strikeouts: 6, vs. AAMU (2/24) Walks: 3, vs. AAMU (2/24) Pitches: 52, vs. AAMU (2/24)

32 • CARSON SWILLING

RHP

6-1 • 185 • FR • Smiths Station, Ala. • Smiths

- Earned his first career win in 3.2 innings of relief at Lipscomb last Tuesday
- Surrendered his first run of the season on a solo HR
- Pitched 1.2 scoreless innings and struck out three at Ole Miss Saturday

CAREER STATISTICS

YEAR	ERA	W-L	G/S	ΙP	Н	R	ER	ВВ	К	BAA
2021	0.90	1-0	6/0	10.0	6	1	1	2	10	.162

CAREER HIGHS

Innings: 3.2. at Lipscomb (3/16) Hits: 3, at Lipscomb (3/16) Runs: 1, at Lipscomb (3/16) Earned Runs: 1, at Lipscomb (3/16) Strikeouts: 3, at Ole Miss (3/21) Walks: 1. two times Pitches: 42, at Lipscomb (3/16)

27 • SEB THOMAS

RHP

2.2, vs. PC (2/21)

6-5 • 250 • SO • Brookhaven, Ga. • Marist

· Leads the team with 14 apps in the last two seasons

CAREER STATISTICS

YEAR	ERA	W-L	G/S	IP	н	R	ER	BB	K	BAA
2020	1.17	0-0	7/0	7.2	4	1	1	4	6	.160
2021	4.50	0-1	7/0	10.0	8	5	5	4	10	.242
TOTAL	3.06	0-1	14/0	17.2	12	6	6	8	16	.207

CAREER HIGHS SEASON HIGHS Innings: 2.2, vs. PC (2/21/21)

iits: 2, rour times	z, two time
Runs: 3, vs. BC (3/7/21)	3, vs. BC (3/7
arned Runs: 3, vs. BC (3/7/21)	3, vs. BC (3/7
Strikeouts: 4, vs. BC (3/5/21)	4, vs. BC (3/5
Walks: 3, vs. Wofford (3/11)	1, four time
Pitches: 49, vs. Wofford (3/11)	39, vs. BC (3/5

AUBURN IN THE NATIONAL AND SEC RANKINGS

(as of Mar. 22)

TEAM

	TOTAL	NCAA	SEC
Runs	165	2	1
Double plays	19	3	1
Hits	216	4	2
Home runs	29	6	2
Slugging percentage	.511	8	2
Shutouts	3	9	4
Scoring	8.7	10	1
Batting average	.315	11	1
Sacrifice flies	11	16	3

21 TRACE BRIGHT	TOTAL	NCAA	SEC
Starts	5	2	1
10 TYLER MILLER	TOTAL	NCAA	SEC

10 TYLER MILLER	TOTAL	NCAA	SEC
RBI	30	1	1
Total bases	56	8	2
Hits	30	14	4
Home runs	7	18	5



PITCHING CAREERS MASON BARNETT'S CAREER APPEARANCES 2020 - FRESHMAN YEAR Date Opp (Res.) DEC QS IP H R ER BB SO HR ERA NP 2/15 ILLINOIS-CHICAGO (W, 7-3) - 1.0 4 3 3 1 2/22 UCF (L, 3-7) 1.0 4 3 3 1 2/25 ALABAMA A6M (W, 10-0) 3/1 WRIGHT STATE (W, 6-0) 2.1 0 0 0 0 3/7 CHICAGO STATE (W, 16-2) 1.0 0 0 0 0 3/1 GEORGIA TECH (L, 2-6) 2.2 2 1 1 1 3/10 GEORGIA TECH (L, 2-6)	1 0 4.50	
MASON BARNETT'S CAREER APPEARANCES 2020 - FRESHMAN YEAR Date Opp (Res.) DEC QS IP H R ER BB SO HR ERA NP 2/4F II II INDUSC CHICAGO (M. 7.2) DEC QS IP H R ER BB SO HR ERA NP 2/4F II II INDUSC CHICAGO (M. 7.2) DEC QS IP H R ER BB SO HR ERA NP 2/4F II II INDUSC CHICAGO (M. 7.2) DEC QS IP H R ER BB SO HR ERA NP 2/4F II II INDUSC CHICAGO (M. 7.2) DEC QS IP H R ER BB SO HR ERA NP 2/4F II		24
MASON BARNETT'S CAREER APPEARANCES 3/7 CHICAGO STATE (W, 16-2) 1.0 0 0 0 0 0 0 0 0 0		13 32
Date Opp (Res.) DEC QS IP H R ER BB SO HR ERA NP	1 0 2.61	6
2/15 ILLINOIS CHICAGO (M. 7.2) 1.0.4.2.2.1.2.0.27.00.22	4 1 2.77	51
2/15 ILLINOIS-CHICAGO (W, 7-3) 1.0 4 3 3 1 2 0 27.00 32 2021 - IUNIOR YEAR		
2/19 OAKLAND (W, 17-1) 1.0 0 0 0 0 0 2 0 13.50 10 Date Opp (Res.) DEC QS IP H R ER BB	SO HR ERA	NP
2/2 WDICHT STATE (W. C.O.) 10.00.01.3.0.67E 31 2/20 PRESDYTERIAN (W, 6-1) 5.0 1.1.1.2		66
3/8 CHICAGO STATE (W, 9-0) 1.0 1 0 0 0 3 0 5.40 19 3/5 *#18 BOSTON COLLEGE (L, 2-8) L - 5.0 7 5 5 1		67 90
3/10 GEORGIA TECH (L, 2-6) 2.2 0 1 0 0 5 0 3.52 35 3/16 at Lipscomb (W, 9-7) 2.0 0 0 0 2		33
2021 - SOPHOMORE YEAR BROOKS FULLER'S CAREER APPEARANCES		
Date Opp (Res.) DEC QS IP H R ER BB SO HR ERA NP *-Starter		
2/21 *PRESBYTERIAN (W, 2-1 [10]) 4.0 3 0 0 2 4 0 0.00 65 2/26 vs. #25 0klahoma (L, 3-4 [10]) 1.1 2 1 1 3 1 0 1.69 42		
2/6 *#19 POSTON COLLECE (W 16.1) W	SO HR ERA 0 1 9.00	<u>NP</u> 21
3/13 *LITTLE ROCK (W, 6-0) W X 7.0 2 0 0 1 9 0 0.51 91 2/20 *ALABAMA AGM (W. 10-2) - 3.0 2 2 0 2	3 0 2.25	46
3/20 *#4 at Ole Miss (L, 5-6) L - 3.0 5 6 4 2 4 0 2.18 72 3/2 CINCINNATI (W, 9-5) 1.2 0 0 0 0		14
TRACE PRICUTIC CAREER ARREADANCEC	0 0 1.08 0 0 0.96	42 17
*-Starter 3/16 #21 TENNESSEE (W. 5-2) W - 3.2 2 1 1 2	3 0 1.38	63
Date Opp (Dec) DEC OC ID H D ED DD CO HD EDA ND '' ''	3 0 1.62	67
2/19 *OAKLAND (W, 17-1) W - 3.0 2 1 1 1 6 1 3.00 59 4/5 *#9 ARKANSAS (L.6-9) - 3.1 3 3 2 4	4 1 2.08 4 0 2.52	88 76
2/26 *ALABAMA AFM (W, 12-6) 4.2 3 4 4 3 6 0 5.87 80 4/9 JACKSONVILLE STATE (L, 6-11) 0.0 0 1 1 2	0 0 2.88	15
3/11 *WOFFORD (L, 3-4) L - 2.0 5 4 4 3 0 0 8.38 50 4/13 *at #12 Texas AGM (W, 7-0) W X 6.0 4 0 0 3 4/20 *#17 OLE MISS (W, 6-5) - 4.2 5 3 3 2	4 0 2.32 6 2 2.78	93 79
<u>2021 - SOPHOMORE YEAR</u> 4/26 *at #4 Vanderbilt (L. 5-9) L - 1.2 4 4 2 2	6 2 2.78 1 1 3.13	79 37
2/10 DDECDVTEDIAN (N/ 14 2) 10 2 0 0 0 2 0 000 20 ' ' '	3 0 3.35	61
2/22 *ALADAMA ACM (M. 19.2 [7]) W. 4.0.2.2.1.0.7.0.190 EE 5/11 #/ GEURGIA (L, 8-10) 0.2.0.0.0.0	1 0 3.29 1 0 4.04	4 36
2/28 *vs. Texas A6M (W, 6-1) W X 6.0 3 0 0 2 1 0 0.82 86 5/17 at #20 LSU (L. 1-5) - 1.0 1 1 1 1	1 0 4.04	16
3/7 *#18 BOSTON COLLEGE (L, 9-11[10]) 5.0 3 1 1 1 3 0 1.12 69 5/18 at #20 LSU (W, 5-4) 0.1 0 0 0 0 3/14 * LITTLE ROCK (L, 6-12) L - 4.1 5 6 6 0 5 1 3.54 74 5/23 vs #3/20dorbit (L 1.11)		3
3/22 V5. #2 Valuelbitt (L, I=1) 0.1 Z Z Z U	1 0 4.50 0 0 4.50	17 2
	0 0 1.50	-
BLAKE BURKHALTER'S CAREER APPEARANCES 2020 - FRESHMAN YEAR 2020 - FRESHMAN YEAR Date One (loc)	0 110 504	ND
Date Opp (Res.) DEC QS IP H R ER BB SO HR ERA NP Date Opp (Res.) DEC QS IP H R ER BB SO HR ERA NP Date Opp (Res.) DEC QS IP H R ER BB SO HR ERA NP		<u>NP</u> 34
2/15 ILLINOIS-CHICAGO (W, 7-3) 1.0 1 0 0 1 1 0 0.00 14 2/25 *ALABAMA AGM (W, 10-0) W - 4.0 5 0 0 0	3 0 0.00	60
2/23 UCF (L, 2-12) 1.0 3 1 1 1 0 0 4.50 20 3/10 *GEORGIA TECH (L, 2-6) L - 2.0 4 3 2 1 2/26 ALABAMA A6M (W, 12-6) 1.1 1 0 0 1 2 0 2.70 23	1 0 2.25	42
3/8 CHICAGO STATE (W, 9-0) 1.0 1 0 0 0 0 0 2.08 8 2021 - JUNIOR YEAR		
2021 - SOPHOMORE YEAR DEC QS IP H R ER BB		NP
Date Opp (Doc) DEC OC ID U DED DE CO UD EDA ND Z/13 PRESBYTERIAN (W, 14-3) 1.0 2 0 0 0	1 0 0.00 3 0 2.70	15 38
2/20 PRESBYTERIAN (W, 6-1) 1.0 2 0 0 1 1 0 0.00 25 2/27 vs. Baylor (L. 6-12) 1.2 5 5 5 3		58
2/24 ALABAMA A&M (W, 33-0) 1.0 0 0 0 0 0 2 0 0.00 19 3/5 #18 BOSTON COLLEGE (L, 2-8) 1.2 1 3 2 1 2/28 vs. Texas A&M (W, 6-1) 1.0 0 0 0 0 1 0 0 0.00 11 3/9 2+UAB (W 6-5) 0.0 1 3 3 2 3		34
2/7 #10 POCTON COLLECE /L 0 11 [10]\	0 0 14.85 0 0 13.50	17 9
3/13 LITTLE ROCK (W, 6-0) 2.0 2 0 0 1 4 0 0.00 34 3/20 at #4 0le Miss (L, 5-6) 2.1 3 0 0 3		47
3/16 at Lipscomb (W, 9-7) 0.2 2 2 1 2 2 1 1.12 25 3/20 at #4 Ole Miss (L, 5-6) 1.0 0 0 0 2 0 0 1.00 18 PEYTON GLAVINE'S CAREER APPEARANCES	•	
2018 - FRESHMAN YEAR	:	
*-Starter **Starter **PECHARD FITTS' CAREER APPEARANCES Date Opp (Res.) DEC QS IP H R ER BB		
2019 - FRESHMAN YEAR 2/23 BRYANT (W. 15-7) 1.0 0 0 0 1	3 0 0.00 1 0 0.00	15 26
Date Opp (Res.) DEC QS IP H RER BB 50 HR ERA NP 3/3 BYU (W, 9-5) - 0.2 4 3 3 0	0 0 10.12	18
2/1/ GEORGIA SOUTHERN (W, 4-3) 2.1 2 1 1 1 0 0 3.86 4/ 3/10 NORTHEASTERN (W, 14-8) 0.0 5 6 6 1 2/24 at UCF (W, 13-9) 2.0 2 1 1 0 2 1 4.15 27 3/25 at #8 Kentucky (L, 13-3) 0.1 1 0 0 0	0 0 30.38	19 9
3/5 UT MARTIN (W, 15-9) W - 2.0 2 1 1 0 1 0 4.26 26	1 0 27.00	5
3/9 UTSA (W, 8-3) 0.1 2 1 1 0 1 0 5.40 9 3/17 #21 TENNESSEE (W, 5-3) 0.1 1 0 0 0 0 0 5.14 7 Data One (Oc.)		
3/19 at UAB (W, 13-5) 1.1 2 0 0 2 2 0 4.32 31 Date Opp (Res.) DEC QS IP H R ER BBS 2/16 GEORGIA SOUTHERN (L, 5-7) 0.2 0 0 0 0		<u>NP</u> 11
3/23 at #4 Mississippi State (L, 2-15) 1.0 4 3 3 0 1 1 6.75 22 2/20 ALABAMA A&M (W, 10-2) 1.0 3 0 0 2	2 0 0.00	35
3/26 vs. Alabama (L, 3-6) 3.2 3 0 0 1 1 0 4.85 65 3/9 UTSA (W, 8-3) 1.0 0 0 0 0 3/31 at South Carolina (W, 7-5) W - 5.0 3 0 0 2 2 0 3.50 64 3/47 #37 TENNESCEE (W, 8-3) - 0.1 0 0 0 0		12
4/6 *#9 ARKANSAS (L, 0-8) L - 4.1 5 5 5 3 2 1 4.84 74 3/19 at UAB (W. 13-5) 1.0 0 0 0		8 14
4/14 *at #12 Texas A6M (L, 1-4) L - 3.0 5 3 3 0 2 0 5.33 56 3/23 at #4 Mississippi State (L, 2-15) 1.2 3 1 1 1	2 0 1.59	34
4/18 #17 OLE MISS (W, 7-4) W - 4.1 4 0 0 0 4 0 4.55 57 4/23 at Jacksonville State (W, 14-2) W - 1.2 1 0 0 1		29 19
4/2C *a+ #4\/andorbil+ (I 2 F)		18 22
4/26 *at #4 Vanderbilt (L, 2-5) L - 2.1 6 4 4 1 3 1 5.34 77 4/26 at #4 Vanderbilt (L, 2-5) 0.0 1 1 1 2 5/5 *ALABAMA (W, 17-7) 3.2 7 3 3 0 3 1 5.55 64 5/22 vs. #2 Vanderbilt (L, 1-11) 0.2 2 3 3 1		
4/26 *at #4 Vanderbilt (L, 2-5) L - 2.1 6 4 4 1 3 1 5.34 77 5/5 *ALABAMA (W, 17-7) 3.2 7 3 3 0 3 1 5.55 64 5/11 *#7 GEORGIA (L, 8-10) 0.0 3 3 3 0 0 1 6.31 13		NP
4/26 *at #4 Vanderbilt (L, 2-5) L - 2.1 6 4 4 1 3 1 5.34 77 5/5 *ALABAMA (W, 17-7) 3.2 7 3 3 0 0 3 1 5.55 64 5/11 *#7 GEORGIA (L, 8-10) 0.0 3 3 3 0 0 1 6.31 13 5/14 NORTH ALABAMA (W, 8-7) - 6.1 4 1 1 2 8 0 5.57 82 0.0 1 1 1 2 5/22 vs. #2 Vanderbilt (L, 1-11) - 0.2 2 3 3 1 0.2 2 3 3 1 0.2 2 3 3 1	U HD EDV	
4/26 *at #4 Vanderbilt (L, 2-5)		19
4/26 *at #4 Vanderbilt (L, 2-5)	1 0 0.00 2 0 0.00	19 31
4/26 *at #4 Vanderbilt (L, 2-5)	1 0 0.00 2 0 0.00 0 1 3.00	19 31 28
4/26 *at #4 Vanderbilt (L, 2-5)	1 0 0.00 2 0 0.00 0 1 3.00 5 0 2.00	19 31
4/26 *at #4 Vanderbilt (L, 2-5)	1 0 0.00 2 0 0.00 0 1 3.00 5 0 2.00 1 0 5.23	19 31 28 38





2021 AUBURN BASEBALL GAME NOTES

IOSEPH GONZALEZ'S CAREER APPEARANCES

2021 AUBURN BASEBALL GAME NUTES	
JOSEPH GONZALEZ'S CAREER APPEARANCES	3/7 #18 BOSTON COLLEGE (L, 9-11 [10]) 0.2 4 5 5 0 0 0 20.25 30
<u>2021 - FRESHMAN YEAR</u> Date Opp (Res.) DEC QS IP H R ER BB SO HR ERA N	3/14 LITTLE ROCK (L, 6-12) 0.1 3 4 4 1 0 0 30.00 20 3/21 at #4 Ole Miss (L, 11-19) 0.0 2 3 2 3 0 0 36.00 22
2/20 PRESBYTERIAN (W, 6-1) 1.0 2 0 0 0 1 0 0.00	
2/24 ALABAMA A&M (W, 33-0) 1.0 0 0 0 0 2 0 0.00	
2/26 vs. #25 Oklahoma (L, 3-4 [10]) 1.1 4 1 1 0 0 0 2.70 2	2019 - FRESHMAN YEAR
3/9 *at UAB (W, 6-5) 5.0 1 1 1 0 7 0 2.16 6	
3/14 LITTLE ROCK (L, 6-12) 0.2 2 1 1 0 0 0 3.00	, , , , , , , , , , , , , , , , , , , ,
3/16 at Lipscomb (W, 9-7) - 1.1 1 0 0 0 1 0 2.61 3/19 at #4 Ole Miss (L, 0-1) L - 1.0 1 1 1 0 0 1 3.18	
5/15 dt #4 Ole MISS (L, U-1) L - 1.0 1 1 1 0 0 1 5.16	3/6 UT MARTIN (W, 2-0) 0.2 1 0 0 1 1 0 5.40 21
CODY GREENHILL'S CAREER APPEARANCES	3/19 at UAB (W, 13-5) 2.0 2 1 1 0 1 0 5.14 22
2018 - FRESHMAN YEAR	3/24 at #4 Mississippi State (L, 15-20) 0.1 0 0 0 0 0 4.91 1
Date Opp (Res.) DEC QS IP H R ER BBSO HR ERA N	
	3 4/2 GEORGIA TECH (L, 3-9) 1.1 2 0 0 1 1 0 5.29 24
• • • • • • • • • • • • • • • • • • • •	5 4/6 #9 ARKANSAS (L, 0-8) 3.0 4 2 2 1 1 0 5.40 50 3 4/9 ACKSONVILLE STATE (L, 6-11) 3.0 0 0 0 0 0 0 4.30 28
	3 4/9 JACKSONVILLE STATE (L, 6-11) 3.0 0 0 0 0 0 0 4.30 28 5 4/12 at #12 Texas A&M (L, 0-4) 1.0 0 0 0 0 1 0 4.02 9
3/3 BYU (W, 9-5) 3.1 5 1 1 1 4 0 0.77 4	
3/6 at UAB (W, 11-8) 2.0 0 0 0 3 0 0.66 2	
	4/25 at #4 Vanderbilt (L, 6-12) 1.1 1 0 0 0 2 0 5.40 17
	4/26 at #4 Vanderbilt (L, 2-5) 1.2 2 0 0 0 0 4.95 18
· · · · · · · · · · · · · · · · · · ·	3 5/4 ALABAMA (L, 6-7) 0.2 1 0 0 1 1 0 4.79 14 3 5/5 ALABAMA (W. 17-7) 1.0 1 0 0 0 1 0 4.57 14
4/15 MISSISSIPPI STATE (W, 7-5) W - 4.1 5 2 2 0 5 0 1.42 3 4/21 at Alabama (W, 5-0) 2.0 2 0 0 1 4 0 1.32 3	3 5/5 ALABAMA (W, 17-7) 1.0 1 0 0 0 1 0 4.57 14 3 5/7 UAB (L, 4-6) 1.1 0 0 0 2 0 0 4.30 20
	5/10 #7 GEORGIA (L, 2-11) 2.0 4 4 4 1 2 0 42
5/5 #17 VANDERBILT (W, 11-5) 3.1 1 0 0 2 3 0 1.51	
	5/16 at #20 LSU (L, 1-7) 0.2 0 0 0 0 0 4.62 6
	5/21 vs. #21 Tennessee (W, 5-3) 0.1 0 0 0 0 0 4.50 1
	3 5/22 vs. #2 Vanderbilt (L, 1-11) 0.0 0 0 0 1 0 0 4.56 6
5/22 vs. Kentucky (W, 4-3[11]) W - 3.0 3 0 0 0 2 0 1.49 3 5/25 vs. #4 Ole Miss (L, 7-0) 2.2 4 2 2 0 2 2 1.76	5 2021 - REDSHIRT SOPHOMORE YEAR
	Date Opp (Res.) DEC QS IP H R ER BB SO HR ERA NP
	2 3/21 at #4 Ole Miss (L, 11-19) 1.1 1 0 0 0 1 0 0.00 22
6/11 at #1 Florida (L, 3-2) L - 0.1 1 1 1 0 0 1 2.30	
	HAYDEN MULLINS' CAREER APPEARANCES
2019 - SOPHOMORE YEAR	2020 - FRESHMAN YEAR
<u>Date Opp (Res.)</u> <u>DEC QS IP H R ER BBSO HR ERA N</u> 2/16 GEORGIA SOUTHERN (L, 5-7) 2.2 4 1 1 1 0 0 3.38 :	Date Opp (Res.)
	2/18 ILEHRO13-CHICAGO (W, 14-0) 1.0 1 0 0 0 1 0 0.00 13 13 2/23 UCF (L, 2-12) 1.2 2 3 3 1 4 1 10.12 38
	7 2/26 ALABAMA A&M (W, 12-6) W - 1.1 0 0 0 0 2 0 6.75 14
	3/1 WRIGHT STATE (W, 6-0) 0.2 0 0 0 2 1 0 5.79 18
3/9 UTSA (W. 8-3) 2.0 3 2 1 0 4 0 2.45	
	5 3/11 WOFFORD (L, 3-4) 2.2 1 0 0 3 2 0 3.68 52
3/15 #21 TENNESSEE (W, 2-0) 2.0 0 0 0 4 0 2.08	i i i i i i i i i i i i i i i i i i i
3/15 #21 TENNESSEE (W, 2-0) 2.0 0 0 0 0 4 0 2.08 3 3/17 #21 TENNESSEE (W, 5-3) 2.2 3 1 1 2 0 1 2.30	7 2021 - SOPHOMORE YEAR
3/15 #21 TENNESSEE (W, 2-0) 2.0 0 0 0 0 4 0 2.08 3/17 #21 TENNESSEE (W, 5-3) 2.2 3 1 1 2 0 1 2.30 3/22 at #4 Mississippi State (W, 6-5) 2.0 1 0 0 0 2 0 2.04	7
3/15 #21 TENNESSEE (W, 2-0) 2.0 0 0 0 0 4 0 2.08 3/17 #21 TENNESSEE (W, 5-3) 2.2 3 1 1 2 0 1 2.30 3/22 at #4 Mississippi State (W, 6-5) 2.0 1 0 0 0 2 0 2.04 3/24 at #4 Mississippi State (L, 15-20) L - 2.1 7 5 5 0 2 0 4.05	2021 - SOPHOMORE YEAR Date Opp (Res.) DEC QS IP H R ER BB SO HR ERA NP 2/20 PRESBYTERIAN (W, 6-1) W - 1.0 2 0 0 1 2 0 0.00 29
3/15 #21 TENNESSEE (W, 2-0) 2.0 0 0 0 0 4 0 2.08 3/17 #21 TENNESSEE (W, 5-3) 2.2 3 1 1 2 0 1 2.30 3/22 at #4 Mississippi State (W, 6-5) 2.0 1 0 0 0 2 0 2.04	2021 - SOPHOMORE YEAR Date Opp (Res.) DEC QS IP H R ER BB SO HR ERA NP 2/20 PRESBYTERIAN (W, 6-1) W - 1.0 2 0 0 1 2 0 0.00 29 2/24 ALABAMA A&M (W, 33-0) 1.0 0 0 0 0 2 0 0.00 17
3/15 #21 TENNESSEE (W, 2-0) 2.0 0 0 0 0 4 0 2.08 3/17 #21 TENNESSEE (W, 5-3) 2.2 3 1 1 2 0 1 2.30 3/22 at #44 Mississippi State (W, 6-5) - 2.0 1 0 0 0 2 0 2.04 3/24 at #4 Mississippi State (L, 15-20) L - 2.1 7 5 5 0 2 0 4.05 4.3/29 at South Carolina (W, 4-2) - 1.0 0 0 0 0 1 0 3.86 3/3/11 at South Carolina (W, 7-5) - 1.1 2 0 0 0 0 0 3.63 3/4/5 #9 ARKANSAS (W, 6-3) 1.0 0 0 0 0 0 2 0 3.47	2021 - SOPHOMORE YEAR Date Opp (Res.) DEC OS IP H R ER BB SO HR ERA NP 2/20 PRESBYTERIAN (W, 6-1) 2/24 ALABAMA AGM (W, 33-0) 2/24 ALABAMA AGM (W, 33-0) 2/26 vs. #25 Oklahoma (L, 3-4 [10]) 3/6 #18 BOSTON COLLEGE (W, 16-1) - 2.0 0 0 0 1 4 0 0.00 31
3/15 #21 TENNESSEE (W, 2-0) 2.0 0 0 0 0 4 0 2.08 3/17 #21 TENNESSEE (W, 5-3) 2.2 3 1 1 2 0 1 2.30 3/22 at #44 Mississippi State (W, 6-5) - 2.0 1 0 0 0 2 0 2.04 3/24 at #4 Mississippi State (L, 15-20) L - 2.1 7 5 5 0 2 0 4.05 4/3/29 at South Carolina (W, 4-2) 1.0 0 0 0 0 1 0 3.63 3/31 at South Carolina (W, 7-5) - 1.1 2 0 0 0 0 0 3.63 3/4/5 #9 ARKANSAS (W, 6-3) 1.0 0 0 0 0 2 0 3.47 4/5 #9 ARKANSAS (L, 6-9) 3.0 3 0 0 2 4 0 3.08	2021 - SOPHOMORE YEAR Date Opp (Res.) DEC OS IP H R ER BB SO HR ERA NP 2/20 PRESBYTERIAN (W, 6-1) W - 1.0 2 0 0 1 2 0 0.00 29 2/24 ALABAMA A6M (W, 33-0) 1.0 0 0 0 0 2 0 0 0.00 17 2/25 vs. #25 Oklahoma (L, 3-4 [10]) 0.0 1 0 0 1 0 0 0 0.00 10 4 3/6 #18 BOSTON COLLEGE (W, 16-1) - 2.0 0 0 0 1 4 0 0.00 31 4 3/9 at UAB (W, 6-5) W - 4.0 2 1 0 0 8 0 0.00 56
3/15 #21 TENNESSEE (W, 2-0) 2.0 0 0 0 0 4 0 2.08 3/17 #21 TENNESSEE (W, 5-3) 2.2 3 1 1 2 0 1 2.30 3/22 at #44 Mississippi State (W, 6-5) - 2.0 1 0 0 0 2 0 2.04 3/24 at #4 Mississippi State (L, 15-20) L - 2.1 7 5 5 0 2 0 4.05 3/29 at South Carolina (W, 4-2) 1.0 0 0 0 0 1 0 3.86 3/3/31 at South Carolina (W, 7-5) 1.1 2 0 0 0 0 0 3.63 3/4/5 #9 ARKANSAS (W, 6-3) 1.0 0 0 0 0 2 0 3.47 4/5 #9 ARKANSAS (L, 6-9) 3.0 3 0 0 2 4 0 3.08 4/13 at #12 Texas AGM (W, 7-0) 2.1 0 0 0 1 2 0 2.83	2021 - SOPHOMORE YEAR Date Opp (Res.) DEC OS IP H R ER BB SO HR ERA NP 2/20 PRESBYTERIAN (W, 6-1) W - 1.0 2 0 0 1 2 0 0.00 29 2/24 ALABAMA A6M (W, 33-0) - 1.0 0 0 0 0 2 0 0 0 0 17 2/25 vs. #25 Oklahoma (L, 3-4 [10]) - 0.0 0 1 0 0 1 0 0 0 0 0 0 0 0 0 0 0 0 0
3/15 #21 TENNESSEE (W, 2-0) 2.0 0 0 0 0 4 0 2.08 3/17 #21 TENNESSEE (W, 5-3) 2.2 3 1 1 2 0 1 2.30 3/22 at #4 Mississippi State (W, 6-5) 2.0 1 0 0 0 2 0 2.04 3/24 at #4 Mississippi State (L, 15-20) L - 2.1 7 5 5 0 2 0 4.05 3/29 at South Carolina (W, 4-2) 1.0 0 0 0 0 1 0 3.86 3/23 at South Carolina (W, 7-5) 1.1 2 0 0 0 0 0 3.63 3/24 3/24 \$\frac{4}{3}\$ #9 ARKANSAS (W, 6-3) 1.0 0 0 0 0 2 0 3.63 3/24 4/18 #17 OLE MISS (W, 7-4) 2.0 0 0 0 0 3 0 2.64	2021 - SOPHOMORE YEAR Date
3/15 #21 TENNESSEE (W, 2-0) 2.0 0 0 0 0 4 0 2.08 3/17 #21 TENNESSEE (W, 5-3) 2.2 3 1 1 2 0 1 2.30 3/22 at #4 Mississippi State (W, 6-5) 2.0 1 0 0 0 2 0 2.04 3/24 at #4 Mississippi State (L, 15-20) L - 2.1 7 5 5 0 2 0 4.05 3/29 at South Carolina (W, 4-2) 1.0 0 0 0 0 1 0 3.86 3/3/31 at South Carolina (W, 7-5) 1.1 2 0 0 0 0 0 3.63 3/4/5 #9 ARKANSAS (W, 6-3) 1.0 0 0 0 0 2 0 3.63 3/4/5 #9 ARKANSAS (L, 6-9) 3.0 3 0 0 2 4 0 3.08 4/18 at #12 Texas A& M (W, 7-0) 2.1 0 0 0 1 2 0 2.83 4/18 #17 OLE MISS (W, 7-4) 2.0 0 0 0 0 3 0 2.64 4/20 #17 OLE MISS (W, 6-5) W - 3.0 3 2 2 0 0 1 2.94	2021 - SOPHOMORE YEAR Date Opp (Res.) DEC OS IP H R ER BB SO HR ERA NP 2/20 PRESBYTERIAN (W, 6-1) W - 1.0 2 0 0 1 2 0 0.00 29 2/24 ALABAMA A6M (W, 33-0) - 1.0 0 0 0 0 2 0 0 0 0 17 2/25 vs. #25 Oklahoma (L, 3-4 [10]) - 0.0 0 1 0 0 1 0 0 0 0 0 0 0 0 0 0 0 0 0
3/15 #21 TENNESSEE (W, 2-0)	2021 - SOPHOMORE YEAR Date
3/15 #21 TENNESSEE (W, 2-0)	2021 - SOPHOMORE YEAR Date Opp (Res.) DEC OS IP H R ER BB SO HR ERA NP
3/15 #21 TENNESSEE (W, 2-0)	2021 - SOPHOMORE YEAR DEC QS IP H R ER BB SO HR ERA NP
3/15 #21 TENNESSEE (W, 2-0)	Date Opp (Res.) DEC OS IP H R ER BB SO HR ERA NP
3/15 #21 TENNESSEE (W, 2-0)	Date Opp (Res.) DEC OS IP H R ER BB SO HR ERA NP
3/15 #21 TENNESSEE (W, 2-0)	Date Opp (Res.) DEC OS IP H R ER BB SO HR ERA NP
3/15 #21 TENNESSEE (W, 2-0)	2021 - SOPHOMORE YEAR Date Opp (Res.) DEC OS IP H R ER BB SO HR ERA NP
3/15 #21 TENNESSEE (W, 2-0)	2021 - SOPHOMORE YEAR DEC OS IP H R ER BB SO HR ERA NP
3/15 #21 TENNESSEE (W, 2-0)	2021 - SOPHOMORE YEAR DEC QS IP H R ER BB SO HR ERA NP
3/15 #21 TENNESSEE (W, 2-0)	2021 - SOPHOMORE YEAR Date Opp (Res.) DEC OS IP H R ER BB SO HR ERA NP 2/20 PRESBYTERIAN (W, 6-1) 2/24 ALABAMA AGM (W, 33-0) 3/6 #18 BOSTON COLLEGE (W, 16-1) 3/6 #18 BOSTON COLLEGE (W, 16-1) 3/9 at UAB (W, 6-5) W - 4.0 2 1 0 0 8 0 0.00 31 3/9 at UAB (W, 6-6) Mack owen's Career Appearances Mack owen's Career Appearances
3/15 #21 TENNESSEE (W, 2-0)	2021 - SOPHOMORE YEAR Date
3/15 #21 TENNESSEE (W, 2-0)	2021 - SOPHOMORE YEAR Date Opp (Res.) 2/20 PRESBYTERIAN (W, 6-1) 2/24 ALABAMA AGM (W, 33-0) 3/6 #18 BOSTON COLLEGE (W, 16-1) 3/6 #18 BOSTON COLLEGE (W, 16-1) 3/7 AL LITTLE ROCK (L, 6-12) **Starter 2018 - FRESHMAN YEAR Date Opp (Res.) DEC OS IP H R ER BB SO HR ERA NP AL LITTLE ROCK (L, 6-12) **Starter 2018 - FRESHMAN YEAR Date Opp (Res.) DEC OS IP H R ER BB SO HR O 0.00 31 3/3 BYU (W, 21-4) 3/4 BY ALABAMA AGM (W, 19-5) 4/7 AT #5 ARKANSAS (L, 13-2) 4/7 AT #5 ARKANSAS (L, 12-3) 4/7 AT #5 ARKANSAS (L, 13-2) 4/7 AT #5 ARKANSAS (L, 12-3) 4/7 AT #5 ARKANSAS (L, 12
3/15 #21 TENNESSEE (W, 2-0)	2021 - SOPHOMORE YEAR Date
3/15 #21 TENNESSEE (W, 2-0)	2021 - SOPHOMORE YEAR Date
3/15 #21 TENNESSEE (W, 2-0)	2021 - SOPHOMORE YEAR Date Opp (Res.) DEC OS IP H R ER BB SO HR ERA NP 2/20 PRESBYTERIAN (W, 6-1) 2/24 ALABAMA AGM (W, 33-0) 3/6 #18 BOSTON COLLEGE (W, 16-1) 3/6 #18 BOSTON COLLEGE (W, 16-1) 3/9 at UAB (W, 6-5) 3/14 LITTLE ROCK (L, 6-12) *-Starter 2018 - FRESHMAN YEAR Date Opp (Res.) DEC OS IP H R ER BB SO HR ERA NP 2/17 LONGWOOD (W, 25-1) 3/3 BYU (W, 21-4) 3/4 BYO (W, 21-4) 3/5 BYO (W, 21-4) 3/6 BYO (W, 21-4) 3/7 *vs. Alabama (W, 5-2) 3/8 ALABAMA AGM (W, 19-5) 4/17 at #5 Arkansas (L, 13-2) 4/17 at #5 Arkansas (L, 13-2) 4/10 *at Samford (L 12-3) 4/24 *SAMFORD (W, 7-2) 4/10 *at Samford (L 12-3) 4/24 *SAMFORD (W, 7-2) 5/8 *SOUTH ALABAMA (W, 10-4) 5/11 at #5 Ole Miss (L, 8-3) 5/15 *at Troy (L, 9-5) 5/15 *at Troy (L, 9-5) 5/22 *vs. Kentucky (W, 4-3 [11]) DEC OS IP H R R ER BB SO HR ERA NP 2 D 0 0 1 1 0 2.2 5 33 1 1 1 0 3 1 1 5.97 43
3/15 #21 TENNESSEE (W, 2-0)	2021 - SOPHOMORE YEAR Date
3/15 #21 TENNESSEE (W, 2-0)	2021 - SOPHOMORE YEAR Date
3/15 #21 TENNESSEE (W, 2-0)	2021 - SOPHOMORE YEAR Date
3/15 #21 TENNESSEE (W, 2-0)	DEC OS P H R ER BB SO HR ERA NP
3/15 #21 TENNESSEE (W, 2-0)	2021 - SOPHOMORE YEAR Date Opp (Res.) DEC OS IP H R ER BB SO HR ERA NP
3/15 #21 TENNESSEE (W, 2-0)	2021 - SOPHOMORE YEAR Date
3/15 #21 TENNESSEE (W, 2-0) 2.0 0 0 0 0 4 0 2.08 3/17 #21 TENNESSEE (W, 5-3) 2.2 3 1 1 1 2 0 1 2.30 3/22 at #4 Mississippi State (W, 6-5) 2.0 1 0 0 0 2 0 2.04 4.05 3/24 at #4 Mississippi State (L, 15-20) L - 2.1 7 5 5 0 2 0 4.05 3/29 at South Carolina (W, 4-2) 1.0 0 0 0 0 1 0 3.86 3/31 at South Carolina (W, 7-5) 1.1 2 0 0 0 0 0 3.63 3/45 #9 ARKANSAS (W, 6-3) 1.0 0 0 0 0 0 2 0 3.47 4/5 #9 ARKANSAS (W, 6-9) 3.0 3 0 0 2 4 0 3.08 4/18 #17 OLE MISS (W, 7-4) 2.1 0 0 0 1 2 0 2.83 4/18 #17 OLE MISS (W, 7-4) 2.0 0 0 0 0 1 2 0 2.83 4/18 #17 OLE MISS (W, 6-5) W - 3.0 3 2 2 0 0 1 2.94 4/27 at #4 Vanderbilt (L, 5-9) 1.2 5 3 3 0 2 0 3.57 5/3 ALABAMA (W, 5-1) 1.0 0 0 0 0 0 2 0 3.47 5/4 ALABAMA (L, 6-7) L - 1.0 3 2 0 1 0 0 3.38 5/11 #7 GEORGIA (W, 4-3) W - 4.0 1 0 0 1 5 0 3.05 4/5 5/21 vs. #21 Tennessee (W,5-3) 5.1 6 3 2 3 1 0 3.09 5/23 vs. #17 LSU (L, 3-4) L - 2.2 3 3 2 1 1 0 3.24 4/6 6/2 at #3 Georgia Tech (W, 4-1) 3.0 1 1 1 0 0 4 1 3.23 5/18 at #14 North Carolina (W, 14-7) 1.2 3 1 1 1 0 0 3.49 6/16 vs. #6 Mississippi State (L, 4-5) 0.2 1 0 0 0 1 5 0 0.00 6/2 7/21 UCF (L, 1-3) 3.2 3 0 0 0 3 0 0.00 6/2 7/21 UCF (L, 1-3) 3.0 2 0 0 0 0 0 3 0 0.00 6/2 7/21 UCF (L, 1-3) 3.0 2 0 0 0 0 0 1 0 3.60 7/22 8/21 Wrs. #25 Oklahoma (L, 3-4 [10]) 4.1 3 1 1 3 3 0 2.89 7/21 8/21 *LITTLE ROCK (W, 7-0) X 7.0 4 0 0 1 4 0 1 1 4 0 1.27 9/21 8/17 *LITTLE ROCK (W, 7-0) X 7.0 4 0 0 1 1 4 0 1.27 9/21 8/19 **at #4 0 le Miss (L, 0-1) X 7.0 4 0 0 1 1 4 0 1.27 9/21 8/17 **at #4 0 le Miss (L, 0-1) X 7.0 4 0 0 1 1 4 0 1.27 9/21 8/17 **at #4 0 le Miss (L, 0-1) X 7.0 4 0 0 1 1 4 0 1.27 9/21 8/19 **at #4 0 le Miss (L, 0-1) X 7.0 4 0 0 1 1 4 0 1.27 9/21 8/19 **at #4 0 le Miss (L, 0-1) X 7.0 4 0 0 1 1 4 0 1.27 9/21 8/19 **at #4 0 le Miss (L, 0-1) X 7.0 4 0 0 1 1 4 0 1.27 9/21 8/19 **at #4 0 le Miss (L, 0-1) X 7.0 4 0 0 1 1 4 0 1.27 9/21 8/19 **at #4 0 le Miss (L, 0-1) X 7.0 4 0 0 1 1 4 0 1.27 9/21 8/19 8/19 **at #4 0 le Miss (L, 0-1) X 7.0 4 0	2021 - SOPHOMORE YEAR Date
3/15 #21 TENNESSEE (W, 2-0)	2021 - SOPHOMORE YEAR Date
3/15 #21 TENNESSEE (W, 2-0)	Date Opp (Res.) DEC OS IP H R ER BB SO HR ER NP
3/15 #21 TENNESSEE (W, 2-0)	Date Opp (Res.) DEC OS IP H R ER BB SO HR ERA NP





						@ <i>I</i>	١U١	BUF	RNE	BAS	EB	ALL	
I	2/21	PRESBYTERIAN (W, 2-1 [10])	-	_	2.2	2	0	0	0	1	0	0.00	28
	2/24	ALABAMA A&M (W, 33-0)	-	-	1.0	1	0	0	0	1	0	0.00	9
	2/26	vs. #25 Oklahoma (L, 3-4 [10])	L	-	0.2	1	1	1	1	0	0	1.69	12
	3/5	#18 BOSTON COLLEGE (L, 2-8)	-	-	2.1	1	0	0	1	4	0	1.17	39
	3/7	#18 BOSTON COLLEGE (L, 9-11 [10])	-	-	0.1	2	3	3	1	1	1	4.50	16
	3/21	at #4 Ole Miss (L, 11-19)	-	-	2.0	1	1	1	1	1	0	4.50	29
ı													

DEC QS	5/31 6/8 6/16	*vs. Coastal Carolina (W, 16-7) *at #14 North Carolina (W, 11-7) *vs. #6 Mississippi State (L, 4-5		-	3.2 5.0 5.0	6 8 6	2 4 1	2 4 1	1 1 3	4 3 1	1 0 0	2.45 2.83 2.75	86 77 102
2/15 *ILLINOIS-CHICAGO (W, 18-1) W - 5.0 3 1 1 3 8 1 1.80 71 2/22 *UCF (L, 3-7) L - 5.0 1 3 2 1 5 1 2.70 62 2/29 *WRIGHT STATE (W, 20-6) W - 5.0 9 4 3 0 6 1 3.60 91 3/7 *CHICAGO STATE (W, 16-2) W X 6.0 4 2 2 1 6 0 3.43 74 2021 - SENIOR YEAR Date Opp (Res.) DEC QS IP H R ER BBSO HR ERA NP 3/21 at #4 Ole Miss (L, 11-19) 0.1 4 5 5 2 0 0 99.00 23	2020 -	- JUNIOR YEAR											
2/22 *UCF (L, 3-7)	Date	Opp (Res.)	DEC	QS	ΙP	Н	R	ER	BBS	0	HR	ERA	NP
2/29 *WRIGHT STATE (W, 20-6)	2/15	*ILLINOIS-CHICAGO (W, 18-1)	W	-	5.0	3	1	1	3	8	1	1.80	71
3/7 *CHICAGO STATE (W, 16-2) W X 6.0 4 2 2 1 1 6 0 3.43 74 2021 - SENIOR YEAR Date Opp (Res.) DEC QS IP H R ER BB SO HR ERA NP 3/21 at #4 Ole Miss (L, 11-19) 0.1 4 5 5 2 0 0 99.00 23 CARSON SKIPPER'S CAREER APPEARANCES	2/22	*UCF (L, 3-7)	L	-	5.0	1	3	2	1	5	1	2.70	62
2021 - SENIOR YEAR Date Opp (Res.) DEC QS IP H R ER BBSO HR ERA NP 3/21 at #4 Ole Miss (L, 11-19) - 0.1 4 5 5 2 0 0 99.00 23 CARSON SKIPPER'S CAREER APPEARANCES	2/29	*WRIGHT STATE (W, 20-6)	W	-	5.0	9	4	3	0	6	1	3.60	91
Date Opp (Res.) DEC QS IP H R ER BBSO HR ERA NP 3/21 at #4 Ole Miss (L, 11-19) 0.1 4 5 5 2 0 0 0 99.00 23 CARSON SKIPPER'S CAREER APPEARANCES	3/7	*CHICAGO STATE (W, 16-2)	W	Χ	6.0	4	2	2	1	6	0	3.43	74
3/21 at #4 Ole Miss (L, 11-19) 0.1 4 5 5 2 0 0 99.00 23 CARSON SKIPPER'S CAREER APPEARANCES	2021 -	SENIOR YEAR											
CARSON SKIPPER'S CAREER APPEARANCES	Date	Opp (Res.)	DEC	QS	ΙP	Н	R	ER	BBS	0	HR	ERA	NP
	3/21	at #4 Ole Miss (L, 11-19)	-	-	0.1	4	5	5	2	0	0	99.00	23
*-Starter		CARSON SKIPP	ER'S (AF	REER	AP	PEA	RA	NCES	5			
	*-Star	ter											

*-Star	ter											
2019 -	FRESHMAN YEAR											
Date	Opp (Res.)	DEC	QS	ΙP	Н	R	ER	BB	50	HR	ERA	NP
2/15	GEORGIA SOUTHERN (W, 11-2)	-	-	3.0	3	0	0	1	1	0	0.00	48
2/19	*ALABAMA A&M (W, 10-1)	W	-	4.0	2	1	0	0	8	0	0.00	67
2/24	at UCF (W, 13-9)	W	-	2.0	3	3	3	3	1	1	3.00	58
3/2	*CINCINNATI (W, 9-5)	-	-	3.0	5	4	3	0	4	1	4.50	59
3/6	UT MARTIN (W, 2-0)	-	-	2.1	0	0	0	0	5	0	3.77	31
3/9	*UTSA (W, 8-3)	W	-	4.2	5	0	0	0	5	0	2.84	70
3/17	*#21 TENNESSEE (W, 5-3)	-	-	3.0	3	2	1	1	1	0	2.86	46
3/23	*at #4 Mississippi State (L, 2-15)	L	-	0.2	5	5	4	2	1	0	4.37	35
3/24	at #4 Mississippi State (L, 15-20)) -	-	0.1	2	3	3	1	0	1	5.48	9
3/30	*at South Carolina (W, 7-5)	-	-	1.0	4	3	3	2	1	0	6.38	43
4/5	#9 ARKANSAS (W, 6-3)	-	-	0.2	1	0	0	0	1	0	6.20	8
4/5	#9 ARKANSAS (L, 6-9)	L	-	3.0	3	5	5	3	3	2	7.16	78
4/9	JACKSONVILLE STATE (L, 6-11)	-	-	0.0	0	0	0	2	0	0	7.16	10
4/16	*at #16 Georgia Tech (L, 6-11)	-	-	2.1	1	1	1	4	3	0	6.82	53
4/23	at Jacksonville State (W, 14-2)	-	-	1.0	0	0	0	1	0	0	6.61	17
4/25	at #4 Vanderbilt (L, 6-12)	-	-	1.1	3	2	2	3	1	0	6.89	43
5/7	*UAB (L, 4-6)	L	-	2.1	5	4	4	0	3	0	7.46	48

-,.	(-,,	_		_			_	_		
2020) - SOPHOMORE YEAR									
Date	Opp (Res.)	DEC QS	ΙP	Н	R E	R	BBS) H	R ERA	A NP
2/15	ILLINOIS-CHICAGO (W, 7-3)		1.0	0	0	0	0	2	0.00	16
2/19	OAKLAND (W, 17-1)		2.0	2	0	0	0	2	0.00	28
2/22	UCF (L, 3-7)		1.1	1	0	0	0	2	0.00	20
2/25	ALABAMA A&M (W, 10-0)		1.0	0	0	0	0	2	0.00	11
2/28	WRIGHT STATE (W, 7-2)		1.0	0	0	0	1	1	0.00	14
3/8	CHICAGO STATE (W, 9-0)		1.0	0	0	0	1	2	0.00	16
3/10	GEORGIA TECH (L, 2-6)		1.2	2	1	1	1	1	0 1.00	37

2021 -	<u>JUNIOR YEAR</u>											
Date	Opp (Res.)	DEC	QS	ΙP	Н	R	ER	BB	50	HR	ERA	NP
2/20	PRESBYTERIAN (W, 6-1)	-	-	1.0	1	0	0	0	1	0	0.00	9
2/24	ALABAMA A&M (W, 33-0)	-	-	1.0	1	0	0	0	0	0	0.00	8
2/26	vs. #25 Oklahoma (L, 3-4 [10])	-	-	2.0	1	0	0	1	3	0	0.00	39
2/28	vs. Texas A&M (W, 6-1)	-	-	1.0	0	0	0	0	1	0	0.00	15
3/7	#18 BOSTON COLLEGE (L, 9-11 [10]) -	-	0.2	0	0	0	0	1	0	0.00	13

JACK SOKOL'S CAREER APPEARANCES

2021 -	FRESHMAN YEAR											
Date	Opp (Res.)	DEC	QS	ΙP	Н	R	ER	BB	50	HR	ERA	NP
2/24	*ALABAMA A&M (W, 33-0)	W	-	4.0	1	0	0	3	6	0	0.00	52
3/21	at #4 Ole Miss (L, 11-19)	-	-	0.2	0	0	0	1	0	0	0.00	8

CARSON SWILLING'S CAREER APPEARANCES 2021 - FRESHM∆N VE^D

<u> 2021 -</u>	FRESHMAN YEAR												
Date	Opp (Res.)	DEC	QS	ΙP	Н	R	ER	BB	50	HR	ERA	NP	
2/19	PRESBYTERIAN (W, 14-3)	-	-	1.0	0	0	0	0	1	0	0.00	11	
2/23	ALABAMA A&M (W, 18-2 [7])	-	-	1.0	0	0	0	0	2	0	0.00	15	
3/6	#18 BOSTON COLLEGE (W, 16-1)	-	-	1.2	1	0	0	1	1	0	0.00	40	
3/12	LITTLE ROCK (W, 7-0)	-	-	1.0	0	0	0	0	1	0	0.00	10	
3/16	at Lipscomb (W, 9-7)	W	-	3.2	3	1	1	0	2	1	1.08	42	
3/20	at #4 Ole Miss (L, 5-6)	-	-	1.2	2	0	0	1	3	0	0.90	45	
3/20	at #4 Ole MISS (L, 3-0)	-	_	1.2		U	U	- 1	5	U	0.50	45	•

	SEB THOMAS' CAREER APPEARANCES											
2020 -	FRESHMAN YEAR											
Date	Opp (Res.)	DEC	QS	ΙP	Н	R	ER	BB	50	HR	ERA	NP
2/15	ILLINOIS-CHICAGO (W, 18-1)	-	-	1.0	0	0	0	1	1	0	0.00	14
2/19	OAKLAND (W, 17-1)	-	-	1.0	0	0	0	0	0	0	0.00	6
2/22	UCF (L, 3-7)	-	-	0.2	2	1	1	0	2	0	3.38	11
2/25	ALABAMA A&M (W, 10-0)	-	-	1.0	0	0	0	0	2	0	2.45	10
2/29	WRIGHT STATE (W, 20-6)	-	-	1.0	0	0	0	0	1	0	1.93	12
3/7	CHICAGO STATE (W, 16-2)	-	-	1.0	0	0	0	0	0	0	1.59	9
3/11	WOFFORD (L, 3-4)	-	-	2.0	2	0	0	3	0	0	1.17	49
2021 -	SOPHOMORE YEAR											
Date	Opp (Res.)	DEC	QS	ΙP	Н	R	ER	ВВ	SO	HR	ERA	NP
2/19	PRESBYTERIAN (W, 14-3)	-	-	1.0	0	0	0	0	2	0	0.00	11



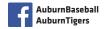


SUPERLATIVES AND MISCELLANEOUS NOTES

STARTS BY POSITION						
CTARTING DITCH						
STARTING PITCH						
Trace Bright	5	2-3				
Mason Barnett	4	3-1				
Cody Greenhill	4	3-1				
Richard Fitts	3	1-2				
Peyton Glavine	1	1-0				
Jospeh Gonzalez	1	1-0				
Jack Sokol	1	1-0				
,						
CATCHER						
Steven Williams	10	6-4				
Ryan Dyal	5	3-2				
Nate LaRue	4	2-2				
FIRST BASE						
Tyler Miller	16	8-8				
Bryson Ware	2	2-0				
J.S. Shenker	1	1-0				
SECOND BASE						
Brody Moore	17	9-8				
Garrett Farquhar	2	2-0				
THIRD BASE						
Rankin Woley	17	9-8				
Tyler Miller	2	2-0				
Tyler Willer	2	2 0				
SHORTSTOP						
Ryan Bliss	17	9-8				
Cole Foster	1	1-0				
Brody Moore	1	1-0				
2.047 1.100.0	•					
LEFT FIELD						
Judd Ward	12	7-5				
Steven Williams	3	2-1				
Josh Hall	3	2-1				
Brayton Brown	1	1-0				
CENTER FIELD						
Kason Howell	18	10-8				
Josh Hall	1	1-0				
RIGHT FIELD						
Bryson Ware	10	6-4				
Josh Hall	6	4-2				
Steven Williams	3	1-2				
DESIGNATED HIT	TFD					
Cam Hill	9	4-5				
Bryson Ware	4	3-1				
Steven Williams	2	2-0				
Brayton Brown	1	1-0				
Cole Foster	1	0-1				
	1	0-1				
Bobby Peirce Judd Ward	1					
		1-0				

2021 AUBURN & OPPONENT HIGHS								
TEAM BATTING	AUBURN	OPPONENT						
Runs in a game	33, vs. AAMU (2/24)	19, Ole Miss (3/21)						
Runs in an inning	14, vs. AAMU [4th] (2/24)	8, BC [9th] (3/7)						
Most Hits in a game	27, vs. AAMU (2/24)	16, Ole Miss (3/21)						
Fewest Hits in a game	5, at Ole Miss (3/21)	3, four times						
Hits in an inning	8, two times	6, two times						
2B in a game	11, vs. AAMU (2/24)	4, Ole Miss (3/21)						
3B in a game	2, vs. AAMU (2/24)	1, Little Rock (3/14)						
HR in a game	4, two times	4, BC (3/5)						
SB in a game	4, vs. Texas A&M (2/28)	2, UAB (3/9)						
LOB in a game	12, vs. Baylor (2/27)	15, Oklahoma (2/26)						
K in a game	14, at Ole Miss (3/19)	15, UAB (3/9)						
BB in a game	12, vs. AAMU (2/23)	9, Oklahoma (2/26)						
TEAM PITCHING	AUBURN	OPPONENT						
K in a game	15, at UAB (3/9)	14, Ole Miss (3/19)						
BB in a game	11, at Ole Miss (3/21)	12, AAMU (2/23)						
Pitchers used	7, at Ole Miss (3/21)	7, three times						
Total Quality Starts	3	4						
TEAM FIELDING	AUBURN	OPPONENT						
Errors in a game	2, two times	3, four times						
DP turned in a game	3, vs. Baylor (2/27)	3, two times						
IND. BATTING	AUBURN	OPPONENT						
Hits in a game	4, three times	3, eight times						
Runs in a game	6, Ware vs. AAMU (2/24)	3, two times						
2B in a game	2, three times	2, Morissette [BC] (3/5)						
3B in a game	1, five times	1, Williams [LR] (3/14)						
HR in a game	2, two times	2, three times						
RBI in a game	7, Moore vs. AAMU (2/24)	4, two times						
XBH in a game	2, 10 times	2, seven times						
SB in a game	2, Hall vs. AAMU (2/23)	2, Davis [UAB] (3/9)						
BB in a game	3, two times	3, four times						
HBP in a game	2, Woley vs. BC (3/6)	1, nine times						
K in a game	4, Hall at Ole Miss (3/20)	4, Floyd [UAB] (3/9)						
Hitting Streak	12, Woley (current)	3, seven times						
Consec. G w/HR	Hill vs. BC (3/6-7)							
IND. PITCHING	AUBURN							
K by a starter	9, Barnett vs. LR (3/13)	13, Hoglund [OM] (3/19)						
K by a reliever	8, Mullins at UAB (3/9)	4, five times						
BB by a starter	3, three times	5, Bohannon [UAB] (3/9)						
BB by a reliever	3, four times	5, Stewart [AAMU] (2/23)						
IP by a starter	7.0, two times	8.0, Hoglund [OM] (3/19)						
IP by a reliever	4.0 Mullins at UAB (3/9)	6.0, Godman [OU] (2/26)						
MISCELLANEOUS	AUBURN							
Biggest comeback win	3, at LIP (3/16)							
Biggest blown lead loss								
Largest margin of victor								
Largest martin of defea								
Longest game, Time	3:50, at Ole Miss (3/21)							
Longest game, Time (9								
Shortest game, Time (9								
Longest game, Innings	10, three times							
Largest crowd, Home	850, 11 times							
Largest crowd, Road	10,304, at Ole Miss (3/20)							
Largest crowd, Neutral								
]								

STARTS B	Y ORDE	R
LEADOFF		
Judd Ward Ryan Bliss Josh Hall	10 3 2	7-3 0-3 2-0
Kason Howell Steven Williams 2ND SPOT	2	1-1 1-1
Ryan Bliss	14	9-5
Josh Hall Judd Ward Brody Moore	2 2 1	2-0 0-2 0-1
3RD SPOT	0	5-3
Steven Williams Bryson Ware	8 7	5-3 5-2
Rankin Woley	2	0-2
Tyler Miller Brody Moore	1 1	0-1 1-0
CLEANUP Rankin Woley	14	9-5
Steven Williams	3	2-1
Tyler Miller	2	0-2
5TH SPOT Tyler Miller	11	7-4
Brody Moore Bryson Ware	4	2-2 1-1
Steven Williams	2 1	1-1 1-0
Rankin Woley	1	0-1
6TH SPOT Bryson Ware	7	5-2
Steven Williams	4	2-2
Tyler Miller Kason Howell	3 2	2-1 1-1
Brayton Brown	1	0-1
Cam Hill	1	1-0
7TH SPOT Cam Hill	7	3-4
Kason Howell	6 1	4-2
Ryan Dyal Tyler Miller	1	0-1 1-0
Brody Moore	1	1-0
Bobby Peirce J.S. Shenker	1 1	0-1 1-0
Judd Ward	1	1-0
8TH SPOT Brody Moore	6	4-2
Ryan Dyal	4	3-1
Kason Howell Nate LaRue	3	0-3 2-1
Josh Hall	3 2	2-1 2-0
Cam Hill	1	0-1
gTH SPOT Brody Moore	5	2-3
Kason Howell	5 2	4-1
Garrett Farquhar Iosh Hall	2 3	2-0 1-2
Cole Foster	2	1-1
Brayton Brown	1 1	1-0 0-1
Nate LaRue	ı	0-1







PITCHING NOTES

2021 BULLPEN BY N	
Total App	60
Saves/Opp	. 1/2
IR/IRS	25/1/
BA Against	.262
ERA	4.90

SAV	ES/OPP
Mason Barnett	0/1
Richard Fitts	1/1

INHERITED RUNNERS/SCO	DRED
INHERITED RUNNERS/SCO Mason Barnett Blake Burkhalter Brooks Fuller Peyton Glavine Joseph Gonzalez Cam Hill Will Morrison Hayden Mullins Carson Skipper Jack Sokol Carson Swilling Seb Thomas	2/0 2/0 5/5 1/1 4/1 1/1 2/0 4/3 1/1 2/0 4/2 7/3

CT DATTED FACED (DE	- IDED
1ST BATTER FACED/RETMason Barnett	1/0 1/0
Richard Fitts Brooks Fuller Peyton Glavine	7/7 1/1 7/4 5/2
Joseph Gonzalez	6/4 5/3 1/1 6/4
Jack Owen Carson Skipper Jack Sokol	1/0 5/4 1/0
Carson Swilling Seb Thomas	6/3 7/4

	EF ERA
Trace Bright	 0.00
Richard Fitts	 0.00
Will Morrison	0.00
Carson Skipper	 0.00
Jack Sokol	 0.00
Hayden Mullins	 0.82
Carson Swilling	 0.90
Blake Burkhalter	 1.00
Peyton Glavine	3.97
Joseph Gonzalez	 4.26
Seb Thomas	 4.50
Mason Barnett	6.75
Brooks Fuller	 10.24
Cam Hill	 36.00
Jack Owen	 99.00

BP SCORELESS IP (curre	nt/long)
Mason Barnett	0.1	7.2
Blake Burkhalter	1.0	10.0
Richard Fitts	2.0	11.1
Brooks Fuller	3.0	5.1
Peyton Glavine		5.1
Joseph Gonzalez	0.2	3.1
Cody Greenhill	14.0	14.0
Cam Hill		1.1
Will Morrison		7.0
Hayden Mullins	1.2	11.1
Jack Owen		7.1
Carson Skipper		9.0
Jack Sokol		0.2
Carson Swilling		7.2
Seb Thomas		10.1
Garrett Wade		7.1

2021 Auburn Baseball Team Game-by-Game for Auburn (as of Mar 22, 2021) Batting (All games)

Date	Opponent	ab	r	h	rbi	2b	3b	hr	tb	bb	ibb	sb	CS	hbps	sac	sf	gdp	k	ро	а	е	lob	avg
Feb 19	PRESBYTERIAN	39	14	14	14	1	1	2	23	6	0	1	1	1	0	0	0	6	27	4	1	8	.359
Feb 20	PRESBYTERIAN	35	6	11	5	2	0	3	22	0	0	1	0	1	0	0	0	7	27	7	0	6	.338
Feb 21	PRESBYTERIAN	32	2	8	2	2	0	0	10	6	0	1	1	1	1	1	0	6	30	14	2	11	.311
Feb 23	ALABAMA A&M	32	18	14	16	2	1	3	27	12	0	2	0	1	0	2	0	7	21	8	2	11	.341
Feb 24	ALABAMA A&M	48	33	27	33	11	2	1	45	11	1	3	0	4	0	4	0	5	27	10	0	10	.398
Feb 26	vs OU	38	3	11	2	1	0	2	18	3	0	0	0	0	0	0	3	7	29	10	1	8	.379
Feb 27	vs Baylor	35	6	9	6	1	1	1	15	9	0	2	0	0	0	0	1	7	27	13	1	12	.363
Feb 28	vs Texas A&M	35	6	12	5	2	0	0	14	5	0	4	2	0	1	0	1	6	27	12	0	8	.361
Mar 05	BOSTON COLLEG	35	2	7	2	1	0	0	8	4	0	0	0	0	0	1	0	6	27	6	1	11	.343
Mar 06	BOSTON COLLEG	36	16	11	16	1	0	4	24	7	0	0	0	2	0	0	0	8	27	11	1	5	.340
Mar 07	BOSTON COLLEG	40	9	13	9	2	0	1	18	5	1	2	1	0	1	0	1	8	30	12	1	7	.338
Mar 09	at UAB	31	6	6	4	2	0	0	8	8	0	0	0	1	0	1	2	5	27	7	1	8	.328
Mar 12	LITTLE ROCK	30	7	8	6	1	0	2	15	4	0	1	0	0	1	0	2	7	27	8	0	4	.324
Mar 13	LITTLE ROCK	33	6	9	6	3	0	0	12	3	0	3	1	1	0	0	0	5	27	5	0	7	.321
Mar 14	LITTLE ROCK	38	6	13	6	1	0	2	20	1	0	0	0	0	0	1	1	6	27	6	1	7	.322
Mar 16	at Lipscomb	37	9	12	9	0	0	4	24	4	0	0	1	0	0	0	1	9	27	7	1	5	.322
*Mar 19	at Ole Miss	32	0	5	0	1	0	0	6	1	0	0	0	0	0	0	0	14	24	11	0	6	.314
*Mar 20	at Ole Miss	38	5	11	5	1	0	3	21	1	0	0	0	1	0	0	0	12	24	6	1	8	.312
*Mar 21	at Ole Miss	41	11	15	11	2	0	1	20	3	0	0	0	1	0	1	1	10	24	10	1	8	.315
Totals		685	165	216	157	37	5	29	350	93	2	20	7	14	4	11	13	141	506	167	15	150	.315

AUBURN STARTING PITCHER BREAKDOWN

			_		
		Quality	Run	RS/	Auburn
Starter	GS	Starts	Support	Start	Record
T. Bright	5	1	30	6.0	2-3
M. Barnett	4	1	22	5.5	3-1
C. Greenhill	4	1	16	4.0	2-2
R. Fitts	3	0	2	0.7	1-2
P. Glavine	1	0	1	1.0	1-0
J. Gonzalez	1	0	2	2.0	1-0
J. Sokol	1	0	19	19.0	1-0

Auburn Ov	erall Ran	kings	Auburn SEC-Only Rankings							
Category	Rank	No.	Category	Rank	No.					
ERA	13th	4.48	ERA	T-13th	8.62					
Орр ВА	13th	.235	Орр ВА	13th	.310					
Hits Allowed	8th	148	Hits Allowed	T-12th	31					
Walks	9th	70	Walks	T-12th	20					
Strikeouts	13th	174	Strikeouts	T-11th	20					

	AUBURN PITCHING BREAKDOWN																				
STARTERS	7-5	4.08	86.0	63	45	39	27	80	9	.206	HOME	8-3	3.18	99.0	74	39	35	26	113	10	.208
RELIEVERS	4-3	4.90	82.2	85	49	45	43	94	7	.262	ROAD	2-3	7.07	42.0	43	38	33	28	44	4	.254
TOTALS	11-8	4.48	168.2	148	94	84	70	174	16	.235	NEUT.	1-2	5.20	27.2	31	17	16	16	17	2	.295





TEAM NOTES



HITTING NOTES

20	<u> 21 N</u>	<u>1UL</u>			<u>GAMES</u>
	2	3	4	5+	Total
Ryan Bliss	10	1	-	-	11
Tyler Miller	5	4	1	-	10
Bryson Ware	5	2	-	-	7
Rankin Woley	5	2	-	-	7
Josh Hall	4	1	-	-	5
Brody Moore	2	2	1	-	5
Cam Hill	3	1	-	-	4
Kason Howell	4	-	-	-	4
Judd Ward	1	1	1	-	3
Steven Williams	3	-	-	-	3
Garrett Farquhar	1	1	-	-	2
Brayton Brown	1	-	-	-	1
Cole Foster	1	-	-	-	1
Nate LaRue	1	-	-	-	1

ъ.		Τ.		CAME
2	3	4	5+	Total
34	7	1	-	42
26	8	4	-	38
26	8	1	-	35
21	9	3	-	33
20	3	-	-	23
8	4	1	-	13
5	4	1	-	10
5	2	-	-	7
4	1	-	-	5
4	1	-	-	5
3	1	-	-	4
1	-	-	-	1
1	-	-	-	1
1	-	-	-	1
1	-	-	-	1
1	-	-	-	1
	2 34 26 26 21 20 8 5 4 4 3 1	2 3 34 7 26 8 26 8 21 9 20 3 8 4 5 4 5 2 4 1 4 1 3 1 1 - 1 -	2 3 4 34 7 1 26 8 4 26 8 1 21 9 3 20 3 - 8 4 1 5 4 1 5 2 - 4 1 - 4 1 - 3 1 - 1 -	34 7 1 - 26 8 4 - 26 8 1 - 20 3 - 20 3 - 5 2 - 2 4 1 - 4 1 - 2 4 1 - 2 1 1 - 2 1 1 - 2 1 1 - 2 1 1 - 2 - 1 1 - 2 - 1 1 - 2 - 2

202	<u> 21 N</u>	<u> 1UL</u>	<u> II-</u>	RBL	<u>GAMES</u>
	2	3	4	5+	Total
Tyler Miller	3	2	2	1	8
Cam Hill	1	3	1	-	5
Brody Moore	4	-	-	1	5
Steven Williams	3	-	1	-	4
Ryan Bliss	3	-	-	-	3
Judd Ward	3	-	-	-	3
Bryson Ware	1	-	2	-	3
Brayton Brown	1	1	-	-	2
Josh Hall	1	1	-	-	2
Kason Howell	1	1	-	-	2
Nate LaRue	1	-	-	-	1
Bobby Peirce	1	-	-	-	1
Rankin Woley	-	-	1	-	1

CAREE	R M	IUL	TI-	RBI	GAMES
	2	3	4	5+	Total
Steven Williams	17	9	3	2	31
Rankin Woley	13	5	3	-	21
Ryan Bliss	12	2	4	-	18
Judd Ward	11	3	1	1	16
Brody Moore	7	-	-	1	8
Tyler Miller	4	2	2	1	9
Cam Hill	1	3	1	-	5
Kason Howell	2	3	-	-	5
Bryson Ware	1	-	2	-	3
Brayton Brown	1	1	-	-	2
Johnny Ceccoli	2	-	-	-	2
Garrett Farquhar	1	-	1	-	2
Josh Hall	1	1	-	-	2
J.S. Shenker	2	-	-	-	2
Nate LaRue	1	-	-	-	1
Bobby Peirce	1	-	-	-	1

	CA	REER STARTS
	Career	Consec.
Steven Williams	159	12
Judd Ward	117	4
Ryan Bliss	101	14
Rankin Woley	99	14
Kason Howell	91	15
Brody Moore	36	17
Tyler Miller	27	17
Bryson Ware	16	-
Garrett Farquhar	12	-
Josh Hall	10	-
Brayton Brown	9	-
Cam Hill	9	-
Nate LaRue	7	-
J.S. Shenker	7	-
Ryan Dyal	5	1
Johnny Ceccoli	2	-
Cole Foster	2	1

Auburn Ov	erall SEC R	ankings	Auburn S	EC-Only Ra	nkings
Category	Rank	No.	Category	Rank	No.
Avg.	1st	.315	Avg.	3rd	.279
Hits	2nd	216	Hits	T-2nd	31
2B	T-4th	37	2B	T-5th	4
HR	T-2nd	29	HR	T-2nd	4
BB	10th	93	ВВ	13th	5

	2021 AUBURN HOME RUNS					
No.	Player (#)	Opponent (Date)	On Outs Inn. Pitche			
1	Judd Ward (1)	Presbyterian (2/19)	1	2	2	Miles (R)
2	Rankin Woley (1)	Presbyterian (2/19)	2	2	7	Rorabeck (R)
3	Bryson Ware (1)	Presbyterian (2/20)	0	2	1	McDaniel (L)
4	Nate LaRue (1)	Presbyterian (2/20)	0	0	7	Flood (R)
5	Ryan Bliss (1)	Presbyterian (2/20)	0	2	7	Flood (R)
6	Judd Ward (2)	Alabama A&M (2/23)	0	0	1	Febus (R)
7	Bryson Ware (2)	Alabama A&M (2/23)	1	0	1	Febus (R)
8	Brayton Brown (1)	Alabama A&M (2/23)	0	0	5	Torres (R)
9	Tyler Miller (1)	Alabama A&M (2/24)	1	2	4	Baker (R)
10	Ryan Bliss (2)	Oklahoma (2/26)	0	1	3	Olds (R)
11	Steven Williams (1)	Oklahoma (2/26)	0	2	3	Olds (R)
12	Tyler Miller (2)	Baylor (2/27)	0	0	8	Miller (R)
13	Cam Hill (1)	Boston College (3/6)	3	2	1	Sheehan (R)
14	Steven Williams (2)	Boston College (3/6)	1	1	4	Mancini (R)
15	Tyler Miller (3)	Boston College (3/6)	2	2	5	West (R)
16	Rankin Woley (2)	Boston College (3/6)	0	2	7	Lombardi (R)
17	Cam Hill (2)	Boston College (3/7)	1	1	2	Vetrano (L)
18	Ryan Bliss (3)	Little Rock (3/12)	0	1	1	Funk (R)
19	Tyler Miller (4)	Little Rock (3/12)	2	2	5	Funk (R)
20	Steven Williams (2)	Little Rock (3/14)	0	1		DeCooman (L)
21	Brody Moore (1)	Little Rock (3/14)	1	1	9	Barkley (R)
22	Tyler Miller (5)	Lipscomb (3/16)	0	1	2	Bierman (R)
23	Kason Howell (1)	Lipscomb (3/16)	0	0	3	Bierman (R)
24	Tyler Miller (6)	Lipscomb (3/16)	2	2	3	Bierman (R)
25	Ryan Bliss (4)	Lipscomb (3/16)	0	0	5	Williams (R)
26	Ryan Bliss (5)	Ole Miss (3/20)	0	0	3	McDaniel (R)
27	Ryan Bliss (6)	Ole Miss (3/20)	0	0	7	Miller (R)
28	Tyler Miller (7)	Ole Miss (3/20)	0	2	7	Miller (R)
29	Brayton Brown (2)	Ole Miss (3/21)	2	2	8	Savell (R)

AUBURN CAREER HOME RUN BREAKDOWN								
	1R	2R	3R	GS	Career	Home	Road	Last
Bliss	10		1		11	5	6	3/20/21
Brown	2		1		3	2	1	3/21/21
Ceccoli	1				1	1		2/19/20
Hill		1		1	2	2		3/7/21
Howell	1				1		1	3/16/21
LaRue	1				1	1		2/20/21
Miller	3	1	3		7	3	4	3/20/21
Moore		1			1	1		3/14/21
Ward	4	2	3	0	9	6	3	2/23/21
Ware	1	1			2	2		2/23/21
Williams	9	8	8	1	26	14	12	3/14/21
Woley	4	1	2		7	4	3	3/6/21

	HITT	ING S	TREAKS
C	urrent	'21	Career
Ryan Bliss	7	7	10
Brayton Brown	1	2	3
Johnny Ceccoli	-	-	2
Ryan Dyal	-	2	2
Garrett Farquhar	-	1	3
Cole Foster	1	2	2
Josh Hall	-	4	4
Cam Hill	-	4	4
Kason Howell	-	5	6
Nate LaRue	1	2	2
Tyler Miller	2	5	5
Brody Moore	6	6	8
Bobby Peirce	1	1	1
J.S. Shenker	2	2	4
Judd Ward	-	4	7
Bryson Ware	1	6	6
Steven Williams	-	4	6
Rankin Woley	12	12	12


REAL	CHED B	ASE S	TREAKS
	urrent	'21	Career
Ryan Bliss	27	17	27
Brayton Brown	1	4	4
Johnny Ceccoli	-	3	3
Ryan Dyal	1	6	6
Garrett Farquhar	-	2	4
Cole Foster	1	2	2
Josh Hall	-	5	5
Cam Hill	-	8	8
Kason Howell	1	5	17
Nate LaRue	1	2	2
Tyler Miller	7	7	7
Brody Moore	6	7	10
Bobby Peirce	1	1	1
J.S. Shenker	2	3	11
Judd Ward	-	5	18
Bryson Ware	1	6	6
Steven Williams	-	13	25
Rankin Woley	12	12	17

Plaver	BUNT HITS
Josh Hall	
Judd Ward Kason Howell	2
Kason Howell	1
Brody Moore	1
TOTAL	6
	SAC BUNTS
Plaver	No.
Rvan Bliss	1

Brayton Brown Garrett Farquhar Kason Howell TOTAL	1 1
101AL	4
	SAC FLIES
Player	No.
loch Hall	2
Tyler Miller	2
Judd Ward	2
Cam Hill	
Brody Moore	
Bryson Ware	1
Steven Williams	
Rankin Woley	
TOTAL	11

OUTF	IELD ASSISTS
Player	
Kason Howell	
Josh Hall	1
judd Ward	1
TOTAL	Δ

	PINCH HITS
Player	No.
Bobby Peirce	
J.S. Shenker	2
Josh Hall	1
Cam Hill	1
Bryson Ware	1
TOTAL	7







	CAGGORITE &														
	AUBURN 2021 GAME-BY-GAME STARTING LINEUPS														
DATE	OPP	1	2	3	4	5	6	7	8	9	SP				
2/19	Presbyterian	Ward	Bliss	Ware	Woley	Miller	Williams	Howell	Hall	Moore	Greenhill				
2/20	Presbyterian	Ward	Bliss	Ware	Woley	Williams	Howell	Shenker	LaRue	Farquhar	Fitts				
2/21	Presbyterian	Ward	Bliss	Ware	Woley	Miller	Williams	Howell	Hall	Moore	Barnett				
2/23	Alabama A&M	Ward	Hall	Ware	Williams	Moore	Hill	Miller	LaRue	Foster	Bright				
2/24	Alabama A&M	Ward	Hall	Ware	Williams	Moore	Miller	Howell	Dyal	Farquhar	Sokol				
2/26	vs. Oklahoma	Ward	Bliss	Ware	Williams	Woley	Miller	Howell	Hill	Moore	Greenhill				
2/27	vs. Baylor	Ward	Bliss	Ware	Woley	Miller	Howell	Peirce	LaRue	Moore	Fitts				
2/28	vs. Texas A&M	Williams	Bliss	Moore	Woley	Ware	Miller	Howell	Dyal	Brown	Bright				
3/5	Boston College	Williams	Bliss	Miller	Woley	Ware	Hall	Howell	Dyal	Moore	Fitts				
3/6	Boston College	Howell	Bliss	Williams	Woley	Miller	Ware	Hill	Moore	Hall	Barnett				
3/7	Boston College	Howell	Bliss	Williams	Woley	Miller	Ware	Hill	Moore	Hall	Bright				
3/9	at UAB	Ward	Bliss	Williams	Woley	Miller	Ware	Moore	Dyal	Howell	Gonzalez				
3/12	Little Rock	Ward	Bliss	Williams	Woley	Miller	Ware	Hill	Moore	Howell	Greenhill				
3/13	Little Rock	Hall	Bliss	Williams	Woley	Miller	Ware	Hill	Moore	Howell	Barnett				
3/14	Little Rock	Bliss	Moore	Williams	Woley	Miller	Brown	Hill	Howell	LaRue	Bright				
3/16	Lipscomb	Hall	Bliss	Williams	Woley	Miller	Ware	Ward	Moore	Howell	Glavine				
3/19	at Ole Miss*	Ward	Bliss	Williams	Woley	Miller	Ware	Hill	Moore	Howell	Greenhill				
3/20	at Ole Miss*	Bliss	Ward	Woley	Miller	Moore	Williams	Hill	Howell	Hall	Barnett				
3/21	at Ole Miss*	Bliss	Ward	Woley	Miller	Moore	Williams	Dyal	Howell	Foster	Bright				
3/23	vs. South Alabama														
3/26	Kentucky*														
3/27	Kentucky*														
3/28	Kentucky*														
4/1	at Arkansas*														
4/2	at Arkansas*														





^{4/3} at Arkansas*

^{4/6} Kennesaw State

Mississippi State* 4/9

^{4/10} Mississippi State*

^{4/11} Mississippi State*

^{4/13} at Georgia Tech

^{4/16} at Alabama*

^{4/17} at Alabama*

^{4/18} at Alabama*

^{4/20} Samford

^{4/21} Jacksonville State

^{4/23} Florida*

^{4/24} Florida*

^{4/25} Florida*

^{4/30} at Georgia*

at Georgia* 5/1

^{5/2} at Georgia*

^{5/4} UAB

^{5/7} LSU*

LSU* 5/8

^{5/9} LSU*

^{5/11} at Samford

^{5/14} Texas A&M*

^{5/15} Texas A&M*

^{5/16} Texas A&M* 5/18 North Alabama

^{5/20} at Missouri* 5/21 at Missouri*

^{5/22} at Missouri*

^{* -} SEC Game

	2021 AUBURN BASEBALL GAME NUTES														
	AUBURN 2021 GAME-BY-GAME STARTERS														
DATE	OPP	SP	С	1B	2B	3B	SS	LF	CF	RF	DH				
2/19	Presbyterian	Greenhill	Williams	Miller	Moore	Woley	Bliss	Ward	Howell	Hall	Ware				
2/20	Presbyterian	Fitts	LaRue	Shenker	Farquhar	Woley	Bliss	Ward	Howell	Ware	Williams				
2/21	Presbyterian	Barnett	Williams	Miller	Moore	Woley	Bliss	Ward	Howell	Hall	Ware				
2/23	Alabama A&M	Bright	LaRue	Ware	Moore	Miller	Foster	Ward	Hall	Williams	Hill				
2/24	Alabama A&M	Sokol	Dyal	Ware	Farquhar	Miller	Moore	Ward	Howell	Hall	Williams				
2/26	vs. Oklahoma	Greenhill	Williams	Miller	Moore	Woley	Bliss	Ward	Howell	Ware	Hill				
2/27	vs. Baylor	Fitts	LaRue	Miller	Moore	Woley	Bliss	Ward	Howell	Ware	Peirce				
2/28	vs. Texas A&M	Bright	Dyal	Miller	Moore	Woley	Bliss	Williams	Howell	Ware	Brown				
3/5	Boston College	Fitts	Dyal	Miller	Moore	Woley	Bliss	Williams	Howell	Hall	Ware				
3/6	Boston College	Barnett	Williams	Miller	Moore	Woley	Bliss	Hall	Howell	Ware	Hill				
3/7	Boston College	Bright	Williams	Miller	Moore	Woley	Bliss	Hall	Howell	Ware	Hill				
3/9	at UAB	Gonzalez	Dyal	Miller	Moore	Woley	Bliss	Williams	Howell	Ware	Ward				
3/12	Little Rock	Greenhill	Williams	Miller	Moore	Woley	Bliss	Ward	Howell	Ware	Hill				
3/13	Little Rock	Barnett	Williams	Miller	Moore	Woley	Bliss	Hall	Howell	Ware	Hill				
3/14	Little Rock	Bright	LaRue	Miller	Moore	Woley	Bliss	Brown	Howell	Williams	Hill				
3/16	Lipscomb	Glavine	Williams	Miller	Moore	Woley	Bliss	Ward	Howell	Hall	Ware				
3/19	at Ole Miss*	Greenhill	Williams	Miller	Moore	Woley	Bliss	Ward	Howell	Ware	Hill				
3/20	at Ole Miss*	Barnett	Williams	Miller	Moore	Woley	Bliss	Ward	Howell	Hall	Hill				
3/21	at Ole Miss*	Bright	Dyal	Miller	Moore	Woley	Bliss	Ward	Howell	Williams	Foster				
3/23	vs. South Alabama	3	,			,									
3/26	Kentucky*														
3/27	Kentucky*														
3/28	Kentucky*														
4/1	at Arkansas*														
4/2	at Arkansas*														
4/3	at Arkansas*														
4/6	Kennesaw State														



Kennesaw State

Mississippi State* 4/9

^{4/10} Mississippi State*

^{4/11} Mississippi State*

^{4/13} at Georgia Tech

^{4/16} at Alabama*

^{4/17} at Alabama*

^{4/18} at Alabama*

^{4/20} Samford

^{4/21} Jacksonville State

^{4/23} Florida*

^{4/24} Florida*

^{4/25} Florida*

^{4/30} at Georgia*

^{5/1} at Georgia*

^{5/2} at Georgia*

^{5/4} UAB

^{5/7} LSU*

LSU* 5/8

^{5/9} LSU*

^{5/11} at Samford

^{5/14} Texas A&M*

^{5/15} Texas A&M*

^{5/16} Texas A&M*

^{5/18} North Alabama

^{5/20} at Missouri* 5/21 at Missouri*

^{5/22} at Missouri*

^{* -} SEC Game



OVERALL STATS



2021 Auburn Baseball Overall Statistics for Auburn (as of Mar 22, 2021) (All games Sorted by Batting avg)



Record: 11-8 Home: 8-3 Away: 2-3 Neutral: 1-2 SEC: 0-3

Player	avg	gp-gs	ab	r	h	2b	3b	hr	rbi	tb	slg%	bb	hp	so	gdp	ob%	sf	sh	sb-att	ро	а	е	fld%
10 Miller, Tyler	.411	18-18	73	19	30	3	1	7	30	56	.767	4	0	11	2	.430	2	0	2-2	124	6	1	.992
9 Bliss, Ryan	.366	17-17	71	17	26	3	0	6	13	47	.662	6	0	7	2	.416	0	1	3-4	18	46	3	.955
4 Woley, Rankin	.348	17-17	69	17	24	7	0	2	8	37	.536	6	4	14	0	.425	1	0	1-1	13	31	4	.917
16 Hill, Cam	.343	11-9	35	5	12	1	1	2	16	21	.600	5	0	6	0	.415	1	0	0-0	0	0	0	.000
2 Hall, Josh	.342	14-10	38	9	13	2	2	0	8	19	.500	3	0	9	0	.372	2	0	4-5	23	1	1	.960
8 Ware, Bryson	.339	18-16	62	21	21	4	1	2	15	33	.532	9	2	22	1	.432	1	0	3-4	31	1	0	1.000
19 Moore, Brody	.338	18-18	68	16	23	3	0	1	19	29	.426	7	0	7	3	.395	1	0	0-2	24	38	0	1.000
1 Ward, Judd	.289	13-13	45	11	13	1	0	2	6	20	.444	7	0	7	0	.370	2	0	0-0	14	1	0	1.000
5 Howell, Kason	.230	19-18	61	8	14	2	0	1	10	19	.311	12	3	12	0	.382	0	1	5-7	48	2	0	1.000
41 Williams, Steven	.221	19-18	68	16	15	4	0	3	15	28	.412	13	1	16	2	.349	1	0	0-0	91	11	0	1.000
7 Foster, Cole	.400	6-2	10	4	4	1	0	0	1	5	.500	2	1	3	0	.538	0	0	0-0	3	5	1	.889
47 Farquhar, Garrett	.385	10-2	13	5	5	2	0	0	1	7	.538	2	1	3	0	.500	0	1	1-1	6	5	1	.917
28 LaRue, Nate	.308	7-4	13	3	4	1	0	1	2	8	.615	2	0	1	1	.400	0	0	0-0	42	3	0	1.000
34 Shenker, John Sam	.273	8-1	11	3	3	1	0	0	2	4	.364	2	1	6	0	.429	0	0	0-0	11	0	0	1.000
3 Brown, Brayton	.250	10-2	16	6	4	1	0	2	6	11	.688	3	0	7	0	.368	0	1	0-0	5	0	1	.833
6 Peirce, Bobby	.231	7-1	13	3	3	1	0	0	4	4	.308	1	1	5	1	.333	0	0	0-0	1	0	0	1.000
17 Dyal, Ryan	.105	10-5	19	2	2	0	0	0	1	2	.105	9	0	5	1	.393	0	0	1-1	48	3	0	1.000
Totals	.315	19	685	165	216	37	5	29	157	350	.511	93	14	141	13	.402	11	4	20-27	506	167	15	.978
Opponents	.235	19	630	94	148	25	1	16	85	223	.354	70	11	174	15	.320	4	2	5-11	493	144	22	.967

LOB - Team (150), Opp (117). DPs turned - Team (19), Opp (14). CI - Team (0), Opp (1). IBB - Team (2), Williams, S. 1, Hill, C. 1, Opp (2). Picked off - Hall, J. 1.

(All games Sorted by Earned run avg)

Player	era	w-l	app gs	c c	sho	sv	ip	h	r	er	bb	so	2b	3b	hr	b/avg	wp	hp	bk s	sfa s	sha
20 Greenhill, Cody	1.27	2-0	4 4	(0/1	0	21.1	13	4	3	6	18	4	0	1	.176	2	1	1	0	0
18 Barnett, Mason	2.18	2-1	5 4	. (0/1	0	20.2	14	8	5	10	21	4	0	0	.197	1	3	1	2	0
21 Bright, Trace	6.23	2-2	6 5	(0/0	0	21.2	19	16	15	6	20	3	0	2	.235	0	1	0	0	0
43 Fitts, Richard	6.61	0-2	4 3	(0/0	1	16.1	17	13	12	5	13	2	0	6	.270	1	0	0	0	0
29 Skipper, Carson	0.00	0-0	5 () (0/1	0	5.2	3	0	0	1	6	0	0	0	.150	0	0	0	0	0
36 Sokol, Jack	0.00	1-0	2 1	. (0/1	0	4.2	1	0	0	4	6	1	0	0	.083	0	0	0	0	0
33 Morrison, Will	0.00	0-0	1 () (0/0	0	1.1	1	0	0	0	1	0	0	0	.200	0	0	0	0	0
26 Mullins, Hayden	0.82	2-0	6 () (0/1	0	11.0	8	2	1	3	19	0	0	0	.190	1	0	0	0	0
32 Swilling, Carson	0.90	1-0	6 () (0/1	0	10.0	6	1	1	2	10	1	0	1	.162	0	0	0	0	0
40 Burkhalter, Blake	1.00	0-0	7 () (0/2	0	9.0	6	2	1	8	12	1	0	1	.176	1	1	0	0	0
45 Gonzalez, Joseph	3.18	0-1	7 1	. (0/1	0	11.1	11	4	4	0	11	2	0	1	.250	0	0	1	0	0
27 Thomas, Seb	4.50	0-1	7 () (0/1	0	10.0	8	5	5	4	10	2	0	1	.242	0	1	0	0	1
23 Glavine, Peyton	6.39	0-1	6 1	. (0/1	0	12.2	11	9	9	4	11	3	0	2	.234	0	0	0	0	1
14 Fuller, Brooks	10.24	0-0	7 () (0/0	0	9.2	16	12	11	10	12	0	0	1	.364	5	2	0	1	0
16 Hill, Cam	36.00	1-0	5 () (0/0	0	3.0	10	13	12	5	4	1	1	0	.556	1	1	0	1	0
44 Owen, Jack	99.00	0-0	1 () (0/0	0	0.1	4	5	5	2	0	1	0	0	.800	0	1	0	0	0
Totals	4.48	11-8	19 19) (3/3	1	168.2	148	94	84	70	174	25	1	16	.235	12	11	3	4	2
Opponents	7.56	8-11	19 19) (1/1	3	164.1	216	165	138	93	141	37	5	29	.315	19	14	2	11	4

PB - Team (2), LaRue, N. 1, Williams, S. 1, Opp (2). Pickoffs - Team (2), Gonzalez, J. 1, LaRue, N. 1, Opp (1). SBA/ATT - Williams, S. (2-5), Dyal, R. (3-4), Barnett, M. (0-3), Fitts, R. (1-2), Mullins, H. (2-2), Swilling, C. (2-2), Bright, T. (0-1), LaRue, N. (0-1), Sokol, J. (0-1).







OVERALL STATS



2021 Auburn Baseball Conference statistics for Auburn (as of Mar 22, 2021) (SEC games only Sorted by Batting avg)



Record: 0-3 Home: 0-0 Away: 0-3 SEC: 0-3

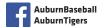
Player	avg	gp-gs	ab	r	h	2b	3b	hr	rbi	tb	slg%	bb	hp	so	gdp	ob%	sf	sh	sb-att	ро	а	e fld%
4 Woley, Rankin	.538	3-3	13	1	7	2	0	0	1	9	.692	0	1	1	0	.571	0	0	0-0	3	3	0 1.000
9 Bliss, Ryan	.400	3-3	15	4	6	0	0	2	3	12	.800	0	0	2	0	.400	0	0	0-0	1	12	0 1.000
19 Moore, Brody	.400	3-3	10	2	4	0	0	0	0	4	.400	1	0	3	0	.455	0	0	0-0	5	9	0 1.000
10 Miller, Tyler	.308	3-3	13	2	4	1	0	1	4	8	.615	1	0	4	0	.357	0	0	0-0	26	0	0 1.000
1 Ward, Judd	.273	3-3	11	1	3	0	0	0	0	3	.273	0	0	3	0	.273	0	0	0-0	4	0	0 1.000
41 Williams, Steven	.000	3-3	11	0	0	0	0	0	0	0	.000	0	0	8	0	.000	0	0	0-0	15	2	0 1.000
5 Howell, Kason	.000	3-3	7	0	0	0	0	0	0	0	.000	1	1	2	0	.222	0	0	0-0	7	0	0 1.000
2 Hall, Josh	.000	2-1	5	1	0	0	0	0	2	0	.000	0	0	4	0	.000	1	0	0-0	3	0	0 1.000
17 Dyal, Ryan	.000	3-1	4	0	0	0	0	0	1	0	.000	2	0	1	1	.333	0	0	0-0	5	1	0 1.000
6 Peirce, Bobby	1.000	1-0	1	0	1	0	0	0	1	1	1.000	0	0	0	0	1.000	0	0	0-0	0	0	0 .000
34 Shenker, John Sam	.667	2-0	3	1	2	1	0	0	1	3	1.000	0	0	1	0	.667	0	0	0-0	0	0	0 .000
8 Ware, Bryson	.400	3-1	5	2	2	0	0	0	0	2	.400	0	0	3	0	.400	0	0	0-0	2	0	0 1.000
3 Brown, Brayton	.333	1-0	3	2	1	0	0	1	3	4	1.333	0	0	1	0	.333	0	0	0-0	1	0	1 .500
7 Foster, Cole	.250	1-1	4	0	1	0	0	0	0	1	.250	0	0	2	0	.250	0	0	0-0	0	0	0 .000
16 Hill, Cam	.000	2-2	5	0	0	0	0	0	0	0	.000	0	0	1	0	.000	0	0	0-0	0	0	0 .000
47 Farquhar, Garrett	.000	2-0	1	0	0	0	0	0	0	0	.000	0	0	0	0	.000	0	0	0-0	0	0	0 .000
Totals	.279	3	111	16	31	4	0	4	16	47	.423	5	2	36	1	.319	1	0	0-0	72	27	2 .980
Opponents	.310	3	100	26	31	8	0	2	24	45	.450	20	2	20	2	.431	1	0	1-1	81	14	1 .990

LOB - Team (22), Opp (25). DPs turned - Team (3), Opp (1). IBB - Team (0), Opp (1).

(SEC games only Sorted by Earned run avg)

	ı											1									
Player	era	w-l	app gs	cg	sho	sv	ip	h	r	er	bb	so	2b	3b	hr I	o/avg	wp	hp	bk s	sfa s	<u>sha</u>
20 Greenhill, Cody	0.00	0-0	1 1	0	0/0	0	7.0	4	0	0	1	4	1	0	0	.167	0	0	0	0	0
14 Fuller, Brooks	0.00	0-0	1 0	0	0/0	0	2.1	3	0	0	3	3	0	0	0	.333	1	0	0	0	0
23 Glavine, Peyton	11.57	0-0	1 0	0	0/0	0	2.1	4	3	3	1	2	2	0	1	.364	0	0	0	0	0
18 Barnett, Mason	12.00	0-1	1 1	0	0/0	0	3.0	5	6	4	2	4	3	0	0	.357	1	1	1	1	0
32 Swilling, Carson	0.00	0-0	1 0	0	0/0	0	1.2	2	0	0	1	3	0	0	0	.286	0	0	0	0	0
33 Morrison, Will	0.00	0-0	1 0	0	0/0	0	1.1	1	0	0	0	1	0	0	0	.200	0	0	0	0	0
40 Burkhalter, Blake	0.00	0-0	1 0	0	0/0	0	1.0	0	0	0	2	0	0	0	0	.000	1	0	0	0	0
36 Sokol, Jack	0.00	0-0	1 0	0	0/0	0	0.2	0	0	0	1	0	0	0	0	.000	0	0	0	0	0
27 Thomas, Seb	4.50	0-0	1 0	0	0/0	0	2.0	1	1	1	1	1	0	0	0	.143	0	0	0	0	0
45 Gonzalez, Joseph	9.00	0-1	1 0	0	0/0	0	1.0	1	1	1	0	0	0	0	1	.250	0	0	0	0	0
21 Bright, Trace	47.25	0-1	1 1	0	0/0	0	1.1	4	7	7	3	2	1	0	0	.500	0	0	0	0	0
44 Owen, Jack	99.00	0-0	1 0	0	0/0	0	0.1	4	5	5	2	0	1	0	0	.800	0	1	0	0	0
16 Hill, Cam	99.00	0-0	1 0	0	0/0	0	0.0	2	3	2	3	0	0	0	0	1.000	0	0	0	0	0
Totals	8.62	0-3	3 3	0	0/0	0	24.0	31	26	23	20	20	8	0	2	.310	3	2	1	1	0
Opponents	3.67	3-0	3 3	0	1/1	2	27.0	31	16	11	5	36	4	0	4	.279	2	2	0	1	0

PB - Team (0), Opp (1). SBA/ATT - Swilling, C. (1-1), Williams, S. (1-1).





A

GAMES SUMMARY



2021 Auburn Baseball Games Summary for Auburn (as of Mar 22, 2021) (All games)



Score by in Auburn Opponents	nings	1 22 4	2 13 17	3 16 6	4 29 6	5 19 17	6 15 15	7 20 4	8 22 8	9 8 14	EX 1 3	T	otal 165 94
орронона	Danaud							•	Ū				
	Non-Co Hom Awa Nei Da Nigh vs Lei	Overa nference	all ce ce es es es es es	11-8 0-3 11-3 8-3 2-3 10-3 1-3 3-3 8-3	3 5 3 3 7 1				Afte	t r 7 le t r 8 le t	eadin railin tie eadin railin tie eadin railin tie	9 9 9 9 9 9 9 9 9 9 9 9 9 9 9 9 9 9 9	10-2 1-5 0-1 8-2 1-5 1-1 9-2 0-6 1-0
	1-Ru 2-Ru 5 <u>+</u> Ru	n game n game n game a innino	es es es	2-1 1-1 8-4 1-2	3 1 4				Hit 0 1 . 2+	hon	ne ru	n	4-2 1-3 6-3
	Scoring	Shutou	ts 1s	3-: 1-: 0-:	1 2		Op		ent 0 1	hon		n	8-2 2-2 1-4
	1	6-9 rur 10+ rur	is is	6-3 4-3	3 1					1	error L erro error	r	5-1 4-7 2-0
(0-2 rur 3-5 rur 6-9 rur 10+ rur	is is	8-1 2-1 1-2 0-4	1 2				. ma	1	Lerro	r	2-4 5-3 4-1
S	cored in 1 Opp. scor Sco Opp. sco	ed in 1s ores firs	st st	4-3 1-2 10-3 1-5	2				ut-hit hit by H	opp		ıţ	11-2 0-5 0-1
Record who Runs 0 W-L 0-1	1	2 1-1	3 0-1	4 0-	-	5 0-1		5 -2	7 1-0		8 -0	9 1-1	10+ 4-1
Record who Runs 0 W-L 3-0	1	ent sco 2 1-0	3 1-0	4 0-		5 1-0		5 -1	7 1-0		8 -1	9 0-0	10+ 0-4
Record who Inn. 1 W-L 4-2	2	g after 3 9-3	: 4 10-3	5 9-		6 10-2		7 -2	8 9-2				
Record who Inn. 1 W-L 0-1	2	g afte r 3 0-4	4 0-4	5 0-		6 1-5		7 -5	8 0-6				
Record who Inn. 1 W-L 7-5	2	ter: 3 2-1	4 1-1	5 2-		6 0-1	7 1-	7 -1	8 1-0				



Current losing streak: 3 Longest winning streak: 5 Longest losing streak: 3

Home attendance : 9350 (11 dates avg = 850) Away attendance : 30758 (8 dates avg = 3844) Total attendance: 40108 (19 dates avg = 2110)





TV/RADIO ROSTER



1 JUDD WARD



2 JOSH HALL





4 RANKIN WOLEY



5 KASON HOWELL



6 BOBBY PEIRCE



7 COLE FOSTER



8 BRYSON WARE



9 RYAN BLISS



10 TYLER MILLER



11 KADE SNELL




12 CARTER FREDERICK



13 BEN SCHORR



14 BROOKS FULLER



16 CAM HILL



17 RYAN DYAL



18 MASON BARNETT




19 BRODY MOORE



20 CODY GREENHILL



21 TRACE BRIGHT



22 GARRETT WADE



23 PEYTON GLAVINE



24 PEYTON SYBRANDT



25 JOHNNY CECCOLI



26 HAYDEN MULLINS



27 SEB THOMAS



28 NATE LARUE



29 CARSON SKIPPER



32 CARSON SWILLING



33 WILL MORRISON



34 JOHN SAMUEL SHENKER



36 JACK SOKOL



40 BLAKE BURKHALTER



41 STEVEN WILLIAMS



43 RICHARD FITTS



44 JACK OWEN



45 JOSEPH GONZALEZ



47 GARRETT FARQUHAR



30 BUTCH THOMPSON



35 KARL NONEMAKER



39 GABE GROSS



15 TIM HUDSON

