

2022 AUBURN BASEBALL

AUBURN ATHLETICS COMMUNICATIONS: 392 SOUTH DONAHUE DRIVE || AUBURN, AL 36849 || AUBURNTIGERS.COM || @AUBURN_BASEBALL

20	22 SCH	EDULE					
Day	Date	Opponent	Time/Result				
Fri	Feb. 18	vs. Oklahoma	L, 0-3				
Sat	Feb. 19	vs. #12 Texas Tech	W, 2-1				
Sun	Feb. 20	vs. Kansas State	W, 12-1				
WED	FEB. 23	TROY	W, 13-1				
FRI	FEB. 25	YALE	6 PM				
SAT	FEB. 26	YALE	2 PM				
SUN	FEB. 27	YALE	12 PM				
TUE	MAR. 1	ALABAMA STATE	6 PM				
WED	MAR. 2	UAB	6 PM				
FRI	MAR. 4	RHODE ISLAND	6 PM				
SAT	MAR. 5	RHODE ISLAND (DH)	2 PM				
SUN	MAR. 6	RHODE ISLAND	1 PM				
Tue	Mar. 8	vs. Tennessee Tech	6 pm				
FRI	MAR. 11	MIDDLE TENNESSEE	6 PM				
SAT	MAR. 12	MIDDLE TENNESSEE	2 PM				
SUN	MAR. 13	MIDDLE TENNESSEE	1 PM				
TUE	MAR. 15	KENNESAW STATE	6 PM				
THU	MAR. 17	#6 OLE MISS	6 PM				
FRI	MAR. 18	#6 OLE MISS	6 PM				
SAT	MAR. 19	#6 OLE MISS	2 PM				
Tue	Mar. 22	vs. South Alabama	6 pm				
Fri	Mar. 25	at Texas A&M	6:30 pm				
Sat	Mar. 26	at Texas A&M	2 pm				
Sun	Mar. 27	at Texas A&M	1 pm				
TUE	MAR. 29	JACKSONVILLE STATE					
Thu	Mar. 31	at #7 LSU	6 pm				
Fri	Apr. 1	at #7 LSU	6:30 pm				
Sat	Apr. 2	at #7 LSU	1 pm				
Tue FRI	Apr. 5 APR. 8	at UAB #2 VANDERBILT	6 pm				
SAT	APR. 8 APR. 9	#2 VANDERBILT	6 PM TBA				
SUN	APR. 9 APR. 10	#2 VANDERBILT	1 PM				
TUE	APR. 10	SAMFORD	6 PM				
Thu	Apr. 14	at #3 Miss. State	7 pm				
Fri	Apr. 15	at #3 Miss. State	6 pm				
Sat	Apr. 16	at #3 Miss. State	1 pm				
TUE	APR. 19	ALABAMA STATE	6 PM				
FRI	APR. 22	SOUTH CAROLINA	6 PM				
SAT	APR. 23	SOUTH CAROLINA	2 PM				
SUN	APR. 24	SOUTH CAROLINE	1 PM				
Tue	Apr. 26	at Jacksonville State	6 pm				
Fri	Apr. 29	at #16 Tennessee	6 pm				
Sat	Apr. 30	at #16 Tennessee	6 pm				
Sun	Apr. 31	at #16 Tennessee	1 pm				
FRI	MAY 6	#4 ARKANSAS	6 PM				
SAT	MAY 7	#4 ARKANSAS	4:30 PM				
SUN	MAY 8	#4 ARKANSAS	1 PM				
Tue	May 10	at Troy	6 pm				
FRI	MAY 13	ALABAMA	7:30 PM				
SAT	MAY 14	ALABAMA	2 PM				
SUN	MAY 15	ALABAMA	3 PM				
Tue	May 17	at Samford	6 pm				
Thu	May 19	at Kentucky	5:30 pm				
Fri	May 20	at Kentucky	5:30 pm				
Sat	May 21	at Kentucky	1 pm				
POST	SEASON						
May 2		SEC Tournament	TBA				
June 3		NCAA Regionals	TBA				
June 1		NCAA Super Regionals	TBA				
June 1		College World Series	TBA				
•		_					

Home games in **BOLD CAPS**

All home games at Plainsman Park | All times central
^ SEC Tournament



GAMES 5-7 AUBURN, ALA. (Samford Stadium-Hitchock Field at Plainsman Park)



AUBURN TIGERS (3-1, 0-0 SEC)

Head Coach: Butch Thompson (Birmingham-Southern, 1992)

Career Record: 221-164 (8th season) | Record at Auburn: 182-143 (7th season)



YALE BULLDOGS (0-0, 0-0 lvy League)

Head Coach: John Stuper (LaRoche College, 2007)

Career Record: 535-611-4 (30th season) | Record at Yale: 535-611-4 (30th season)

>> QUICK HITTERS

- Auburn's offense scored two runs on six hits in the first two games of the season and has tallied 25 runs on 26 hits in the last two contests.
- The Tigers pitching staff has allowed six runs (five earned) on 15 hits in the first four games.
- It's the second straight season Auburn has allowed six runs (five earned) through the first four.
- The 15 hits allowed in a four-game span are the fewest since 2015 (Radford, Georgia Tech).
- The staff leads the league in hits allowed and average against (.135) and his second in ERA (1.29).
- Auburn is 70-22 (.761) against non-conference opponents in the regular season since the start of the 2018 season, including 37-11 (.771) on the weekend.
- Sonny DiChiara hit his first career Auburn home run and the 42nd of his collegiate career Wednesday. He's tied for fourth among active players in the category.
- Bryson Ware hit his first career grand slam and drove in a career high six runs vs. Troy.
- This weekend marks the first time Auburn and Yale have played since 1923.

PITCHING MATCHUP		
AUBURN	YALE	
FRI SR RHP Jordan Armstrong	(0-0, 0.00) vs. SR RHP Grant Kipp	(0-0, 0.00)
SAT SO RHP Joseph Gonzalez	(1-0, 0.00) vs. JR RHP Mike Walsh	(0-0, 0.00)
SUN JR RHP Trace Bright	(1-0, 0.00) vs. TBA	

VALE

GAME INFO

Date: Friday-Sunday, Feb. 23-25, 2022 **Game Time:** 6 p.m. / 2 p.m. / 12 p.m.

Site: Auburn, Ala. / Plainsman Park (4,096)

TV: SEC Network+

Talent: Radio Passthrough

Radio: 95.9 FM | AuburnTigers.com

Talent: Brad Law (1-3), Paul Ellen (1), Andy Burcham (3)

Live Stats: StatBroadcast.com
Twitter Updates: @AuburnBaseball
Postgame Recap: AuburnTigers.com
Series History: Series tied, 1-1
Auburn: Auburn trails, 0-1

New Haven: Never met Neutral: Auburn leads. 1-0

Last Meeting: Auburn 4, Yale 0 (4/2/1923)

Streak: W1

AUBURN 3-1, 0-0 SEC Team Leaders

Batting Average: SR IF Sonny DiChiara (.636)
Runs: Two tied (6)
2B: SR IF Sonny DiChiara (4)
HR: Two tied (1)
RBI: SO OF Bryson Ware (6)
Stolen Bases: R-JR IF Blake Rambusch (3-4)

YALE	0-0, 0-0 Ivy League
Team Leaders	
Batting Average:	N/A
Runs:	N/A
2B:	N/A
HR:	N/A
RBI:	N/A
Stolen Bases:	N/A
·	

POT	POTENTIAL STARTING LINEUP											
Pos.	#	Player	AVG	AB	R	Н	2B	3B	HR	RBI	SB-SBA	BB
С	50	Jake Wyandt	.000	7	0	0	0	0	0	0	0-0	1
1B	17	Sonny DiChiara	.636	11	6	7	4	0	1	4	0-0	3
2B	7	Cole Foster	.250	12	0	3	1	0	0	5	0-0	2
3B	11	Blake Rambusch	.412	17	6	7	0	0	0	0	3-4	0
SS	4	Brody Moore	.308	13	5	4	0	0	0	0	0-0	2
LF	8	Bryson Ware	.222	9	2	2	0	0	1	6	1-1	2
CF	5	Kason Howell	.083	12	1	1	0	0	0	3	0-0	3
RF	2	Josh Hall	.400	5	1	2	0	0	0	0	1-1	0
DH	6	Ryan Dyal	.273	11	5	3	0	0	0	3	0-0	4



AUBURN'S RECORD WHEN...

AOBORN 5 RECORD WILLIAM		Under
	2022	Thompson
Overall	3-1	182-143
SEC	0-0	63-86
Non-Conference	3-1	107-46
Postseason	0-0	15-14
Home	1-0	122-63
Away	0-0	42-61
Neutral	2-1	16-17
Current streak	W3	<u>W3</u>
Last 5 games	3-1	3-1
Last 10 games		
Situational:		
AU scores first	2-0	125-48
Opp. scores first	1-1	57-95
AU scores 4+ runs	2-0	164-63
AU scores 3 runs or less	1-1	18-80
AU leads after 7 innings	3-0	148-14
8 innings	3-0	168-12
AU trails after 7 innings	0-1	12-104
8 innings	0-1	4-113
Game tied after 7 innings	0-0	18-22
8 innings	0-0	5-13
Extra Innings	0-0	9-15
1-run games	1-0	<u> 37-39</u>
2-run games	0-0	21-14
3-run games	0-1	20-19
Games decided by 5+ runs	2-0	86-43
vs. LH Starter	0-1	55-47
vs. RH Starter	3-0	128-95
More hits than opponent Fewer hits than opponent	<u>2-0</u> 0-1	136-25 29-108
Hits are tied	1-0	15-11
AU has 10+ hits	2-0	110-56
Opp. has 10+ hits	0-0	43-90
Hit a home run	1-0	118-57
Opp. hits a home run	0-1	75-90
AU quality start	0-0	61-20
Opp. quality start	0-0	25-55
AU commits no errors	2-1	79-37
Opp. commits no error	2-0	47-72
Pro Person		
By Day: Sunday	1-0	29-26
Monday	0-0	1-2
Tuesday	0-0	37-16
Wednesday	1-0	15-6
Thursday	0-0	7-14
Friday	0-1	44-33
Saturday	1-0	46-44
Day Games (first pitch before 6 p.m.)	3-1	109-76
Night Games (first pitch after 6 p.m.)	0-0	73-67
Doubleheaders	0-0	21-13
P. Marth		
By Month:	2.1	44.12
February	3-1	44-13
March	0-0	61-35
April May	<u>0-0</u> 0-0	38-46 28-41
lune	0-0	10-7
junc	0-0	10-7
By Jersey:		
White	0-0	50-30
Blue	0-1	33-30
Orange	1-0	40-29
Gray	1-0	21-35
Pinstripes	1-0	28-17
<u>Cream Throwback</u>	0-0	8-2

UNIVERSITY INFORMATION

Location	Auburn, Ala.
Enrollment	31,526
Founded	October 1, 1856
Nickname	Tigers
Colors	Burnt Orange and Navy Blue
President	Dr. Jay Gogue
Athletics Director	Allen Greene
Conference	Southeastern (SEC West)
Stadium / Capacity	Samford Stadium-Hitchcock Field
	at Plainsman Park / 4,096
Ticket Office Phone	855-282-2010

BASEBALL COACHING / SUPPORT STAFF

Head Coach	Butch Thomp	son (Birmingham-Southern, 1992)
Record at Auburn /	Seasons	182-143 (.560) / 7th
Career Coaching Rec	ord / Seasons	221-164 (.574) / 8th
Assistant Coach	K	arl Nonemaker (Vanderbilt, 2002)
Assistant Coach		Gabe Gross (Auburn, 2012)
Volunteer Assistant		Tim Hudson (Auburn, 2021)
Director of Player Deve	elopment	Aaron Everett (UT Martin, 2012)
Director of Operations		Greg Drye (Southern Miss, 1998)
Athletic Trainer	Anthony Sand	ersen (South Dakota State, 2004)
Strength & Conditionia	ng Chris Joyner	(Minnesota State - Mankato, 2001)

PROGRAM HISTORY

Modern Era Program Record (sin	ce 1949)	1,991-1,376-4 (.591)
College World Series Appearance	es / Last	5 / 2019
College World Series Record		3-10 (.231)
NCAA Regional Appearances/ La	ıst	22 / 2019
NCAA Regional Record		51-45 (.531)
NCAA Super Regional Appearance	ces / Last	3 / 2019
NCAA Super Regional Record		3-5 (.375)
Last Postseason Opponent	Louisville / 2	2019 College World Series
Result		Lost, 5-3

POSTSEASON HISTORY

College World Series Appearances: 5 (1967, 1976, 1994, 1997, 2019)

Super Regional Appearances: 3 (1999, 2018, 2019)

NCAA Regional Appearances: 22 (1963, 1967, 1976, 1978, 1987, 1989, 1993-95, 1997-2003, 2005, 2010, 2015, 2017, 2018, 2019)

NCAA Regional Titles: 7 (1967, 1976, 1994, 1997, 1999, 2018, 2019)

MEDIA RELATIONS

Baseball Contact: George Nunnelley, Asst. Director - Athletics Comm.

Cell: 502-609-9982

Email: gnunnelley@auburn.edu

Twitter: @gnunnelley
Associate AD: Kirk Sampson







2022 AUBURN BASEBALL ROSTER Wt. Exp. Ht. No. Name Pos. CI. B/T Hometown (Previous School) Blake Rambusch IF/OF R-Jr. R/R 5-9 JC Austin, Texas (Grayson College) 1 175 2 Iosh Hall 0F R-Jr. L/R 5-9 192 1L Birmingham, Ala. (Ole Miss) 3 OF 5-9 2L Brayton Brown 180 Selma, Ala. (Morgan Academy) Jr. R/R 4 **Brody Moore** IF Sr. R/R 5-11 183 3L Oneonta, Ala. (Oneonta) 5 Kason Howell OF 3L Argyle, Texas (Liberty Christian) Sr. R/R 6-0 180 6 R-So. L/R Senoia, Ga. (East Coweta) Ryan Dyal C 5-10 197 1L 7 Cole Foster IF So. 190 1L Plano, Texas (Plano Senior) S/R 6-1 8 Bryson Ware 0F Jr. R/R 6-2 193 1L Madison, Miss. (Pearl River CC) 9 RHP 6-3 220 HS Franklin, Tenn. (Brentwood) Cade Granzow Fr. R/R 11 Garrett Farguhar IF 5th R/R 5-11 187 2L Hoover, Ala. (Shelton State CC) 13 Ben Schorr C R-Fr. R/R 6-0 185 RS Columbus, Ga. (Columbus) Auburn, Ala. (Auburn) 14 Brooks Fuller LHP Sr. L/L 6-3 210 3L 16 Cam Hill IF/LHP So. L/L 6-5 214 1L Madison, Ala. (Bob Jones) 17 Sonny DiChiara IF 263 TR Hoover, Ala. (Samford) Sr. R/R 6-1 18 Mason Barnett RHP lr. R/R 6-0 218 2L Cartersville, Ga. (Cartersville) 19 IF 5-11 192 TR Mobile, Ala. (Samford) **Brooks Carlson** Gr. R/R 20 Hayden Mullins LHP Jr. L/L 6-0 194 2L Gallatin, Tenn. (Hendersonville) 21 RHP 6-4 199 2L Montgomery, Ala. (Trinity Presbyterian) Trace Bright lr. R/R 22 Garrett Wade LHP R-Jr. L/L 6-3 199 2L Hartselle, Ala. (Hartselle) 23 Parker Carlson 170 HS Mobile, Ala. (Faith Academy) RHP Fr. R/R 6-1 27 **Bobby Peirce** OF R-Jr. R/R 6-2 181 1L Scottsdale, Ariz. (South Mountain CC) 28 Nate LaRue C/RHP lr. R/R 6-3 217 2L Mobile, Ala. (McGill-Toolen) 29 6-2 3L Trussville, Ala. (Trussville) Carson Skipper LHP Sr. L/L 211 31 Mike Bello ΩF Fr. L/L 6-1 190 HS Oak Ridge, N.J. (Pope John XXIII) 32 Smiths Station, Ala. (Smiths Station) Carson Swilling RHP So. 196 1L R/R 5-11 34 Ben Bosse RHP Fr. R/R 6-1 194 HS Brenham, Texas (Brenham) 37 Mason Land IF L/R 5-10 173 JC Cantonment, Fla. (Chattahoochee Valley CC) Jr. 40 204 2L Dothan, Ala. (Northview) Blake Burkhalter RHP R/R 6-0 Jr. 41 RHP 5-11 200 HS Marietta, Ga. (Harrison) Iohn Armstrong Fr. R/R 43 Chase Isbell RHP R/R 6-2 198 TR Springville, Ala. (Samford) Jr. 44 Grant Newton RHP R-Jr. R/R 6-4 236 TR Orange County, Calif. (Santa Ana College) 45 Joseph Gonzalez RHP So. R/R 6-4 230 1L Humacao, P.R. (Leadership Christian Academy) 46 Chase Allsup RHP Fr. R/R 6-1 220 HS Dothan, Ala. (Dothan) 47 Tommy Sheehan LHP 209 TR Brielle, N.J. (Notre Dame) Gr. L/L 6-0 50 Jake Wyandt CR/R 5-11 195 TR Laurel, Md. (Presbyterian) Gr. JC 51 Luke Burk IF R/R 6-0 219 Galena, Mo. (Neosho County CC) Jr. 52 Jordan Armstrong RHP Sr. R/R 6-2 184 JC McDonough, Ga. (Chattahoochee Valley CC) 54 6-2 178 JC Mobile, Ala. (Pensacola State CC) Konner Copeland LHP So. L/L 57 Tyler Drabick TR Canton, Ohio (Lipscomb) RHP Gr. R/R 6-2 193 72 IF HS Helena, Ala. (Helena) Brody Moss Fr. L/R 5-11 173

COACHES & STAFF

30	Butch Thompson	Head Coach
35	Karl Nonemaker	Assistant Coach
39	Gabe Gross	Assistant Coach
15	Tim Hudson	Volunteer Assistant Coach
	Aaron Everett	Director of Player Development
	Greg Drye	Director of Operations
	Chris Joyner	Strength & Conditioning
	Anthony Sandersen	Athletic Trainer
	Jeremy Page	Athletic Trainer Intern

PRONUNCIATION GUIDE	
Ben BOSSE	
Sonny DICHIARA	. De-SHARE-uh
Ryan DYAL	DIAL
Garrett FARQUHAR	
Cade GRANZOW	Gran-ZO
KASON Howell	KAY-son
Chase ISBELL	IZ-bull
Ben SCHORR	SHORE
Jake WYANDT	Why-ANDT





BUTCH THOMPSON

HEAD COACH

THE AUBURN SKIPPER

- Eight College World Series appearances / 17 postseason appearances
- 2013 National Runner-up (Mississippi State)
- · 2001 National Champion (Birmingham-Southern)
- 2014 Baseball America/ABCA National Assistant Coach of the Year
- · 2006 FCA Coach of the Year
- Coached 18 pitchers who went on to pitch in the Major Leagues
- Recruited and coached 33 pitchers who were drafted out of college that weren't drafted out of high school

Butch Thompson enters his seventh season at the helm of the program in 2021, posting a record of 179-142 in his first six seasons. He led the program to the first College World Series appearance in 22 years in 2019 and took the Tigers to three straight regionals for the first time since 2001-03.

Butch Thompson was named Auburn's head baseball coach on October 22, 2015 and enters his seventh season with the Tigers in 2021.

Thompson, who spent three seasons as an assistant coach and recruiting coordinator at Auburn from 2006-08, returned to The Plains after seven seasons at Mississippi State as both associate head coach and pitching coach.

A native of Amory, Miss., Thompson has coached 31 Division I All-Americans and 40 all-conference performers. He has seen 18 of his former pitchers make their Major League Baseball debuts, including 12 since 2014, Thompson has also turned 33 pitchers who went undrafted out of high school into MLB draft picks.

Thompson had three pitchers drafted in the first 11 rounds in 2014 and five pitchers drafted, including three in the top 10 rounds, in 2013. He added a first-round selection in the 2016 draft, a third-round pick in Keegan Thompson in 2017 and the first No. 1 overall pick in program history in Casey Mize in 2018. With Tanner Burns also going as a supplemental first round pick in 2020, Auburn became one of four programs with a pair of pitchers drafted in the first round from 2018-20.

Along with his pitching pedigree, Thompson is also considered one of the top recruiters in the country. Since 2003, he has secured 14 recruiting classes that were ranked in the top 10 by either Baseball America or Perfect Game, including the No. 5 signing class in 2017 and a program record No. 4 class in 2018. His classes signed from 2006-08 at Auburn each ranked in the top 18 nationally, including the No. 5 class in 2008, which included All-American and SEC Player of the Year Hunter Morris.


In 29 years of coaching at the collegiate level, including 20 in the Southeastern Conference, Thompson has coached eight College World Series participants, including leading the Tigers to the program's first trip to the College World Series in 22 years in 2019. Thompson has also coached one national champion and a national runner-up, won nine conference championships and made 17 postseason appearances. He has also served as an assistant under three National Coach of the Year recipients.

Thompson was named the 2006 Fellowship of Christian Athletes SEC Coach of the Year while at Auburn and the 2014 Baseball America and American Baseball Coaches Association (ABCA) National Assistant Coach of the Year while at Mississippi State.

Thompson has returned the Tigers to prominence in five seasons on The Plains as he has guided the team to a 179-142 overall record and took the team to three straight NCAA Tournament appearances for the first time since 2001-03, including back-to-back super regionals for the first time in program history. After advancing to the College World Series in 2019 and a winner-take-all game three in the Gainesville Super Regional in 2018, the Tigers finished those respective seasons ranked as high as No. 8 and No. 9. It marked the third time in program history the team has finished back-to-back seasons in the top 10.

Entering the 2019 postseason as the No. 2 seed in the Atlanta Regional, Auburn became the only program to sweep a regional on the road in each of the last two potseasons before also becoming the first team to defeat North Carolina in a Chapel Hill Super Regional in 2019, punching its ticket to Omaha for the first time since 1997.

In seven seasons at MSU, Thompson made four NCAA regional trips, two Super Regionals, won the SEC Tournament and advanced to the College World Series finishing as NCAA runner-up in 2013. In three of his last four seasons in Starkville, the Bulldogs' staff ERA finished no higher than 3.06. Thompson's 2013 pitching staff was one of two nationally to finish in the top 15 in ERA, strikeouts per nine innings and hits allowed per nine innings.



In addition to his experience at Auburn and Mississippi State. Thompson also spent four seasons at Georgia from 2002-05, including a trip to the College World Series in 2004. While there, he guided the development of future Major Leaguers Josh Fields, Mitchell Boggs and Brooks Brown.

Thompson launched his coaching career as pitching coach and top assistant at Huntingdon College (Ala.) in 1993, before returning to his alma mater in Birmingham, where he helped lead the Panthers to back-to-back Southern States Conference Championships and in 1995 coached BSC to its first NAIA World Series berth.

Thompson left BSC briefly to serve as head coach at Jefferson State Community College in Birmingham in 1997. While at JSCC, he was honored as the Regional Tournament Coach of the Year, the ABCA Alabama Junior College Coach of the Year and the Southeast Region Coach of the Year after guiding ISCC to a 39-21 mark, the AJCAA Region 22 State Championship and a thirdplace finish in the NJCAA Division II World Series.

He returned to Birmingham-Southern as top assistant the following season, beginning a four-year run during the most successful span in BSC baseball history. The Panthers won 196 games and four TranSouth Conference Championships and made three-consecutive appearances in the NAIA World Series. BSC's 2001 team posted a school-best 55-11 mark and captured the NAIA National Championship.

In 2002, Thompson joined the SEC baseball coaching fraternity as a pitching coach and recruiting coordinator at Georgia and has been a part of the league for the past 17 seasons.

Thompson currently serves as the large-school representative for the Alabama Baseball Coaches Association and is an All-American committee member representing the South region for the ABCA.

Thompson prepped at Amory (Miss.) High School and later starred as a pitcher at Itawamba (Miss.) Community College from 1989-90. He is a member of both the ICC Athletic Hall of Fame (Class of 2014) and MACCC Hall of Fame (Class of 2021).

Thompson earned a Bachelor's Degree in History at BSC in 1992 and completed a Master's Degree in Sports Administration at UAB in 1996. He is married to the former Robin Ashe of Birmingham, Ala., and they are the parents of three daughters --- Anna, Olivia and Madelyn Gail.



NATIONAL POLLS

BASEBALL AMERICA

Feb. 21

- 1. Texas
- 2. Notre Dame
- 3. Oklahoma State
- 4. Virginia
- 5. Stanford
- 6. Long Beach State
- 7. Vanderbilt*
- 8. Mississippi State*
- 9. Arkansas
- 10. Ole Miss*
- 11. LSU*
- 12. Oregon State
- 13. Florida State
- 14. Arizona
- 15. Georgia 16. N.C. State
- 17. Tennessee
- 18 Liherty
- 19. Florida
- 20. Georgia Tech
- 21 LICLA
- 22. Bryant

24. Miami

- 23. Old Dominion
- 25. East Carolina

D₁ BASEBALL

Feb. 21

- 1. Texas
- 2. Arkansas*
- 3. Ole Miss*
- 4. Oklahoma State
- 5. Vanderbilt*
- 6. Stanford
- 7. Mississippi State*
- 8. LSU*
- 9. N.C. State
- 10. Florida State
- 11. Arizona
- 12. Long Beach State
- 13. Notre Dame
- 14. Oregon State
- 15. Florida
- 16. Georgia
- 17. TCU
- 18. Tennessee*
- 19. Georgia Tech
- 20. Texas Tech*
- 21 Liherty
- 22. Maryland
- 23. Duke
- 24. Miami
- 25. East Carolina

USA TODAY

Preseason

- 1. Texas
- 2. Vanderhilt*
- 3. Mississippi State*
- 4. Arkansas*
- 5. Stanford
- 6. Ole Miss*
- 7. LSU*
- 8. Oklahoma State
- 9 N C State
- 10. Florida 11. Notre Dame
- 12. Texas Tech*
- 13. East Carolina
- 14. Florida State
- 15 Arizona 16. Tennessee*
- 17. Georgia
- 18 TCII
- 19. UC Irvine
- 20. Oregon State
- 21 Virginia
- 22. Dallas Baptist
- 23. Georgia Tech
- 24. UCLĂ
- 25. Duke

NCBWA Feb. 21

Feb. 21

- 1. Texas
- 2. Ole Miss*
- 3. Arkansas*
- 4. Stanford 5. Oklahoma State
- 6. LSU*
- 7. N.C. State
- 8. Arizona
- 9. Vanderbilt*
- 10. Mississippi State*
- 11. Florida State
- 12. Oregon State
- 13. Notre Dame
- 14. Long Beach State
- 15. Tennessee*
- 16. Georgia 17. Florida
- 18. Georgia Tech
- 19. TCU
- 20. Virginia
- 21. Texas Tech*
- 22. Miami 23. UCLA
- 24. Liberty 25. Maryland

PERFECT GAME

- 1. Texas
- 2. Stanford
- 3. LSU*
- 4. Oklahoma State
- 5. Vanderbilt* 6. Notre Dame
- 7. N.C. State
- 8. TCU
- 9. Arkansas*
- 10. Ole Miss*
- 11. Georgia Tech
- 12. Arizona
- 13. Long Beach State
- 14. Florida State
- 15. Liberty
- 16. Mississippi State*
- 17. UCLA
- 18. Miami
- 19. Tennessee*
- 20. Oregon State
- 21. Texas Tech* 22. San Diego
- 23. Louisiana Tech
- 24. Fast Carolina 25. UC Irvine

COLLEGIATE BASEBALL

Feb. 21

- 1 Texas
- 2. LSU* 3. Oklahoma State
- 4. Vanderbilt*
- 5. Stanford
- 6. Notre Dame
- 7. Georgia Tech 8. Florida State
- 9. Long Beach State
- 10. Arizona
- 11. Mississippi State
- 12. Liberty
- 13. Florida
- 14. TCU
- 15. Louisiana Tech
- 16. Texas Tech*
- 17. Georgia
- 18. Tennessee*
- 19. Oregon State 20. UC Santa Barbara
- 21 LICL A
- 22. Ole Miss*
- 23. Arkansas*
- 24. Miami 25. Virginia

SCOUTING THE BULLDOGS

NEWS & NOTES

- Friday marks Yale's first game since a 3-8 loss at Jacksonville on Mar. 11, 2020.
- Head coach John Stuper begins his 30th season at the helm of the Yale baseball program.
- Prior to the shutdown in 2020, the Bulldogs were 3-7, hitting .283 as a team with a 6.35 ERA.

ROSTER AT A GLANCE

• Auburn's 2022 roster consists of 21 returners and 19 newcomers, including seven freshmen and 12 transfers (six four-year, six JUCO).

LEGACY LEADERS

· Seniors Garrett Farquhar, Kason Howell, Brody Moore and Carson Skipper have been voted by their coaches and teammates as the Legacy Group for the 2022 season.

PITCHING ON POINT

- · The Auburn pitching staff has allowed six runs (five earned) on 15 hits through four games.
- It marks the second straight season Auburn has allowed six runs (five earned) in the first four games.
- · The four earned runs allowed in the State Farm Showdown last weekend were the fewest in three games against Power 5 competition since 2019 (Tennessee).
- Auburn's 15 hits allowed through four games are the fewest since also allowing 15 hits in four games against
- Radford and Georgia Tech in 2015. • Six pitchers have made their Auburn debuts this season and have turned in a 0.71 ERA with 13 strikeouts in a combined eight appearances and 12.2 innings.

- **SOLID STARTS** • Starting pitchers Tommy Sheehan, Joseph Gonzalez and Trace Bright went 2-0 and didn't allow an earned run with
- 11 strikeouts in 11.0 innings of work in Arlington. • Senior transfer Jordan Armstrong is set to earn his first
- career start along Gonzalez and Bright this weekend. • Gonzalez and Bright turned in near identical lines in their
- starts in Arlington last weekend. - Gonzalez vs TTU: W, 5.0 IP, 3 H, 0 R, 3 BB, 5 K
 - Bright vs. KSU: W, 5.0 IP, 2 H, 1 R/0 ER, 2 BB, 5 K

- THE ARMSTRONGS • John and Jordan Armstrong made a combined three relief
- appearances and didn't allow a run in 5.2 IP in Arlington. • John was the only Auburn pitcher to make a pair of appearances and inherited two runners with one out in each of his trips to the mound, only allowing two to score.

• Jordan came out of the bullpen in the season opener and held Oklahoma scoreless and to only one hit in 4.0 IP.

- **HEATING UP** • Auburn's offense has totaled 25 runs on 26 hits in the last
- two games after scoring two runs on six hits in the first two. • Five of the team's firsr seven hitters Wednesday vs. Troy collected multiple hits - Rambusch, DiChiara, Moore, Ware, Foster.

AUBURN IN THE POLLS BA D1 CB NC PG USA Pre. NR NR NR NR NR NR


2/21 NR NR NR NR NR NR





5





A

SONNY STARTS SLUGGING

- Senior transfer Sonny DiChiara is tied for the SEC lead in doubles (4) while ranking second in average (.636) and on-base percentage (.706) and fourth in slugging (1.273).
- Five of DiChiara's first seven hits are for extra bases four doubles, one home run and he has multiple hits in three of the first four games.
- DiChiara has reached base multiple times in all four games and has reached safely in eight of his last nine trips to the plate - a sacrifice fly was his only time being putout in the last two games.

RAMBUSCH RAKES

- Junior college transfer Blake Rambusch, who ranked 11th in the NJCAA with a .444 average a season ago, has three hits in back-to-back games and has scored six runs in the last two.
- The redshirt junior has reached base in 61 of the last 62 games dating back to the final 13 games of his freshman season at Grayson College in 2019.

BIG FLY FROM B-WARE

- Junior outfielder Bryson Ware hit his first career grand slam in the first inning of Wednesday's 13-1 win against Troy.
- The grand slam was just the third by an Auburn player since 2018.
- Ware ultimately drove in a career high six runs in the contest.

SPEED KILLS

- Redshirt junior outfielder Josh Hall executed a straight steal of home in last Sunday's win vs. Kansas State.
- It marked the first time an Auburn player stole home since Justin Hargett pulled it off against Davidson on Mar. 3, 2010.

LIKE FATHER, LIKE SON

- Senior infielder Brody Moore is the son of former Auburn and All-SEC shortstop Brandon Moore (1991-94).
- After wearing No. 19 and playing second base/utility in his first three seasons on the Plains, Brody has a new number and position in 2022 - No. 4 and shortstop - just like his dad.
- Brody is 3-for-7 and has scored five runs in the last two games.
- Brandon hit .332 in four years and 242 games in an Auburn uniform. Brody is a .306 career hitter in parts of three seasons and 83 games.

BURKY AND SKIP IN THE BULLPEN

- Junior Blake Burkhalter and senior Carson Skipper were two of nine SEC relievers named to the NCBWA Stopper of the Year Watch List.
- Auburn is one of two SEC programs with multiple honorees.
- It marks the fifth straight season an Auburn pitcher has been recognized on the list, including the second straight for Skipper.

ONE-RUN AFFAIRS

- After going 6-11 one-run games last year, Auburn won its first one-run affair by defeating No. 12 Texas Tech last Saturday in Arlington, Texas.
- A year ago, thirteen of Auburn's 30 SEC games, including seven of its first 10, were decided by one run and seven more were decided by two runs.
- The Tigers went 4-9 in one-run games and 6-14 in games decided by two runs or less in league play.

BIG SHOES TO FILL

- Auburn is forced to replace its top three hitters and five everyday starters from a year ago in shortstop Ryan Bliss, third baseman Rankin Woley, first baseman Tyler Miller and outfielders Steven Williams and Judd Ward.
- The quintet combined to hit .296 with 192 runs, 50 doubles, 58 home runs and 191 RBI.

TWENTY-SIX YEARS IN THE MAKING

• Volunteer assistant and pitching coach Tim Hudson, who began his time on the Plains as a player in the fall of 1995, recently earned his degree in interdisciplinary studies with emphases on health promotion and philanthropy studies on Dec. 11, 2021.

MLB SUCCESS ON STAFF

- Auburn's coaching staff has 54 years of experience in professional baseball, including 32 years in the MLB between pitching coach Tim Hudson (17 years), hitting coach Gabe Gross (seven years), strength coach Chris lovner (eight years).
- Other members of the coaching and support staff with professional experience include assistant coach Karl Nonemaker, director of player development Aaron Everett and athletic trainer Anthony Sandersen.

AUBURN IN THE MLB DRAFT

- The 2021 MLB Draft marked the 47th consecutive year Auburn had at least one player selected, tied for the longest active streak in the SEC.
- Ryan Bliss was drafted by the Arizona Diamondbacks in the second round with the 42nd overall pick in last year's draft, becoming the fifth-highest position player and ninth-highest draft pick overall in Auburn history.
- It marked the sixth straight season Auburn had a top-five-round pick, marking the first time in program history to accomplish the feat.

AUBURN IN THE NATIONAL AND SEC RANKINGS

(as of Feb. 24)

TEAM			
Hits/9.0 IP Sacrifice flies ERA Fielding percentage WHIP Hit by pitches Double plays	TOTAL 3.86 4 1.29 0.993 0.97 10 4	NCAA 5 9 11 13 17 21 24	5EC 1 2 2 4 3 3 2
40 B. BURKHALTER Saves	TOTAL	NCAA 17	SEC 2
17 SONNY DICHIARA Doubles Sluggin percentage Average On-base percentage	TOTAL 4 1.273 .636 .706	NCAA 7 9 13 19	SEC 1 4 2 2
28 NATE LARUE Sacrifice flies	TOTAL 2	NCAA 4	SEC 1
47 TOMMY SHEEHAN Starts	TOTAL 2	NCAA 1	SEC 1





THE LAST TIME...

BATTING SUPERLATIVES 5 hits in a game 6 hits in a game Reached base 6 times 4 runs in a game 5 runs in a game 6 runs in a game 10-game hitting streak 15-game hitting streak 20-game hitting streak 25-game hitting streak 30-game hitting streak

3 doubles in a game 4 doubles in a game

2 triples in a game 3 triples in a game

7 RBI in a game

8 RBI in a game

9 RBI in a game

10 RBI in a game

2 home runs in one game

3 home runs in one game

Anfernee Grier at Kennesaw St. [5-for-6] (4/12/16) Tyler Johnstone vs. Elon [6-for-7, 2B, 3B] (2/25/05)

Bryson Ware vs. Alabama A&M [3-5, 3 BB] (2/24/21)

Blake Rambusch vs. Kansas State (2/20/22) Rankin Woley vs. #18 Boston College (3/6/21) Bryson Ware vs. Alabama A&M (2/24/21)

> Rankin Woley, 12 games (2/28-3/21/21) Jonah Todd, 16 games, (4/8-5/7/17) A. Grier, 22 games, (5/31/15-3/22/16) Justin Fradejas, 27 games (3/23-5/7/10) Casey Dunn, 31 games (2/22 [G1]-4/15/97)

> > Ryan Bliss vs. LSU (5/6/21) Ken Dempsey vs. Georgia (1971)

Jay Gonzalez vs. Alabama State (2/28/12)

Kason Howell at Missouri (5/20/21) Tony Caldwell at Kentucky (4/9/11)

Brody Moore vs. Alabama A&M (2/24/21) Justin Bryant at Georgia (3/19/10) Hunter Morris at Georgia (3/21/10) Bob Berry vs. Huntington (4/15/82)

Grand slam home run Inside-the-park home run

HR to begin game Two HR in one inning HR in consecutive at-bats HR in three consecutive at-bats HR in consecutive games HR in three consecutive games HR in three consecutive SEC games HR in four consecutive games
HR in four consecutive SEC games HR in five consecutive games
Walk-off HR Pinch-hit HR Pinch-hit grand slam HR in first at-bat of season HR in both games of DH

Bryson Ware vs. Troy (2/23/22) Rryson Ware vs. Troy (2/23/22)

Kason Howell at Alabama (4/15/21)

Ryan Bliss vs. #11 Ole Miss (5/25/21)

Dan Glevenyak at Jacksonville State (8th) (5/7/13)

Steven Williams vs. Texas A6M (5/15/21)

Edouard Julien vs. Alabama A6M/at UCF (2/20-22/19)

Rankin Woley vs. North Alabama/at Missouri (5/18-20/21)

Steven Williams at #20 GT & Alabama (4/13-16/21)

mes #20 GT & Follows (6/13-16/21)

Joseph Sanders (5/10-15/08)

Mike Bianurci (5/2-9/08) Mike Bianucci (5/2-9/08 Tim Lemons (4/6-10/85) Steven Williams at # 7 Georgia Tech (6/1/19) Cam Hill vs. Kentucky (3/26/21) Edouard Julien vs. BYU (G1 - 3/3/18) Steven Williams vs. Longwood (2/17/18) Dylan Ingram at #7 Mississippi St. (4/29/17)

Hit for the cycle Judd Ward [3B, 1B, HR, 2B] vs. Illinois-Chicago (G1 - 2/15/20)

Hit from both sides of plate in same inning Two hits in same inning

Stole home

Bliss [1B, 1B] & Woley [2B, 1B] at #4 Ole Miss [8th] (3/21/21) Josh Hall vs. Kansas State (2/20/22)

Stole two bases in a game Stole three bases in a game

Hit by a pitch 2 times in a game Hit by a pitch 3+ times in a game

Scored 20 or more runs Scored 25 or more runs Scored 30 or more runs

Scored 5 runs in an Inning Scored 6 runs in an Inning Scored 7 runs in an Inning Scored 8 runs in an Inning Scored 9 runs in an Inning Scored 10+ runs in an Inning Recorded 10+ hits in an Inning

Recorded 15-19 hits Recorded 20 or more hits

Scored in every inning

Hit 3 or more home runs in an inning Hit 3 or more home runs in a game Hit 5 or more home runs in a game Hit 7 or more home runs in a game Hit back-to-back home runs Hit back-to-back-to-back home runs

Had 5 doubles Had 6 doubles Had 7 doubles Had 8 doubles Had 9+ doubles

Stole 5 bases in a game Stole 6 bases in a game Stole 7 bases in a game Stole 8 bases in a game

Walked 10+ times Did not strike out in a game Blake Rambusch vs. Troy (2/23/22) Anfernee Grier vs. Southern (2/26/16)

Sonny DiChiara vs. Kansas State (2/20/22) Dan Glevenyak at Alabama (4) (4/11/14)

20 vs. Wright State (2/29/20) 25 vs. Longwood (2/17/18) 33 vs. Alabama A&M (2/24/21)

Damon Haecker [5th inn.]

vs. Jacksonvile St. (3/15/17)

5, vs. Kansas State (5th) (2/20/22) 6, at Missouri (8th) (5/20/21) 7, vs. Chicago State (3rd) (3/8/20) 8, at UAB (5th) (3/19/19) 9, at #4 Ole Miss (8th) (3/21/21 14, vs. Alabama A&M (4th) (2/24/21) 11, vs. Furman (5th) (2/12/00) vs. Coppin State (3/18/14)

16, vs. North Alabama (5/18/21) 27, vs. Alabama A&M (2/24/21)

3, vs. Northeastern (6th) (G1 - 3/10/18) 3, at Missouri (5/20/21) 6, vs. Texas A&M (5/15/21) 7, vs. Mississippi State (5/8/10) R. Woley & S. Williams vs. Samford (3rd) (4/20/21) R. Bliss, T. Miller & R. Woley vs. Texas A&M (1st) (5/15/21)

> 5, vs. North Alabama (5/18/21) 6, vs. Jacksonville State (4/21/21) 7, vs. Chicago State (3/8/20) 8, vs. BYU (G1 - 3/3/18) 11, vs. Alabama A&M (2/24/21)

5, vs. Bethune-Cookman (5/6/14) 6, vs. #21 Tennessee (3/17/19) 7, vs. Presbyterian (5/8/12) 8, vs. Alcorn State (2/22/12)

11. vs. Alabama A&M (2/24/21) vs. Belmont (3/11/12)

PITCHING SUPERLATIVES

INDIVIDUAL

Nine-inning no-hitter Casev Mize vs. Northeasterm (3/9/18) (combined)

Mike Mueller [2.0], Lee Carter [1.0],
Brandon Channell [1.0], Reid Price [1.0], Andrew Skinner [1.0], Arnold
Hughey [1.0], Ken Clayton [1.0], Cory Dueitt [0.2], Sean Jones [0.1] Nine-inning no-hitter (combined) vs. UAB (3/19/02)

Seven-inning no-hitter Jason Johnson vs. LaGrange College (4/30/91)

Nine-inning perfect game Seven-inning perfect game Eric Brandon vs. Murray State (3/2/02) Jason Johnson vs. LaGrange College (4/30/91)

Nine-inning one-hitter (individual) Nine-inning one-hitter (combined) Keegan Thompson vs. Presbyterian (3/1/14) Tanner Burns [7.0], Cody Greenhill [2.0] vs. Chicago State (3/6/20) Kevin Davis [3.2], Jacob Milliman [1.1], vs. Radford (2/22/15) Five-inning one-hitter

Nine-inning two-hitter Tanner Burns [9.0] vs. Cincinnati (3/1/19)

Jack Owen vs. UTSA (3/9/19) Jack Owen vs. UTSA (3/9/19) K. Thompson vs. Arkansas & LSU (4/4 & 4/11/15) Complete game Complete game shutout Consecutive complete games

10 by Tanner Burns vs. Chicago State (3/6/20) 11 by Bailey Horn vs. Chicago State (3/8/20) Struck out 10 batters Struck out 11 batters 12 by Casey Mize at Kentucky (3/23/18) 13 by Casey Mize vs. Texas A&M (3/16/18) Struck out 12 batters Struck out 13 batters Struck out 15 batters 15 by Tanner Burns vs. Cincinnati (3/1/19)

TEAM

Struck out 15+ batters 5+ batters Joseph Gonzalez [7], Hayden Mullins [8] at UAB (3/9/21) 0+ batters Brooks Fuller [4], Ryan Watson [4], Elliott Anderson [3], Cody Greenhill [4], Carson Skipper [3], Garrett Wade [2] vs. #9 Arkansas (4/5/19) Struck out 20+ batters vs. Ga State, at Missouri (4/5-7/16) 3-0 at Missouri (5/21/21) Struck out 15 batters consecutive games Shut out an opponent Consecutive shutouts 7-0 vs. Little Rock / 6-0 vs. Little Rock (3/12-13/21) 2-0 vs. UT Martin / 6-0 vs. UTSA / 5-0 vs. UTSA (3/6-9/19) 3-0 at Missouri (5/21/21) Three straight shutouts Shut out an SEC opponent
Shut out an SEC opponent on the road
Consecutive SEC shutouts
Consecutive SEC shutouts on the road 3-0 at Missouri (5/21/21) 3-0 at Missouri (5/21/21) 5-0 and 4-0 at Miss. State (3/27-28/15) 5-0 and 4-0 at Miss. State (3/27-28/15) 3-0 vs. Oklahoma (2/18/22) vs. #24 Missouri (4/1/18) vs. #13 Arkansas (5/25/17) Was shut out Was held to one hit Was no hit

FIELDING SUPERLATIVES

Rankin Woley vs. Texas A&M (5/16/21) 2 errors in a game 3 errors in a game Luke Jarvis vs. Presbyterian (3/11/17 4 errors in a game Brett Burnham at Alabama (4/5/00)

vs. Baylor (2/27/21) 3 double plays turned in a game at #1 Arkansas (4/3/21) 4 double plays turned in a game 5 double plays turned in a game never

Triple play (Auburn)
Triple play (Opponent) vs. Memphis (5/22/78) at Florida [4th] (3/15/08)

Threw a runner out at HP to end game Will Holland vs. Presbyterian (3/12/17)

MISC. SUPERLATIVES

Won 10 or more consecutive games 15 (2/24-3/22/19) Won 15 or more consecutive games 15 (2/24-3/22/19) Won 8 or more consecutive SEC games 9 (4/1-21/95) 5 (4/2-11/21) Lost 5 or more consecutive games

Home winning streak Road winning streak 21 (1964-66) 14 (1967/1995) Season-opening winning streak 17 (2/7-3/5/97)

Extra-innings victory 10-6, at #20 Georgia [14 inn] (4/30/21) Extra-innings loss 7-8, at Alabama [10 inn] (4/15/21)

Swept a 3-game series Swept a road series Swept a road SEC series Swept a SEC series Swept a 4-game series Swent a doubleheader

Allowed 3 runs or fewer in a series 2, vs. Chicago State (3/6-8/20) Allowed 3 runs or fewer in a SEC series Allowed 4 runs or fewer in a series 3 vs. Miss. State (3/27-29/15) 3 vs. UTSA (3/8-9/19) Allowed 4 runs or fewer in a SEC series 4, vs. Georgia (4/23-25/15) 3 vs. Miss. State (3/27-29/15) 3 vs. Miss. State (3/27-29/15) Allowed 3 runs or fewer in a road series Allowed 3 runs or fewer in a SEC road series

Overcome a deficit of 7+ runs 7 runs. [7-0, 12-8] vs. Florida A&M (2/22/17)

Won a 1-0 game vs. Mercer (5/30/15) [NCAA Regional] vs. Ohio State (2/15/14) Lost a 1-0 game

vs. LSU [9 inn.] (5/8/21) at Alabama [9 inn.] (4/17/21) Walk-off win Walk-off loss





vs. Presbyterian (2/19-21/21)

Illinois-Chicago (2/14-16/20)

Illinois-Chicago (2/15/20)

at Alabama (4/20-21/18) vs. #21 Tennessee (3/15-17/19)

at Alabama (4/20-21/18)

HITTER PROFILES

31 • MIKE BELLO

6-1 • 190 • FR • Oak Ridge, N.J. • Pope John XXIII Roped a single thru the right side in his first career atbat vs. K-State (2/20)

CAREER STATISTICS

YEAR AVG GP-GS AB 2022 .500 2-0 2 AB R H 2B 2 0 1 0 2B 3B HR RBI SB-A 0 0 0 0-0

SEASON HIGHS CAREER HIGHS AB: 1, two times 1, two times

H: 1. vs. Kansas State (2/20) 1. vs. Kansas State (2/20/22) HR: --

3 • BRAYTON BROWN OF

5-9 • 180 • JR • Selma, Ala. • Morgan Academy

· Matched a career high with 3 RBI vs. K-State (2/20)

CAREER STATISTICS

YEAR	AVG	GP-GS	AB	R	Н	2B	3B	HR	RBI	SB-A
2020	.267	14-7	30	6	8	2	0	1	4	0-0
2021	.200	18-4	25	7	5	1	0	2	8	0-0
2022	.143	2-2	7	0	1	0	0	0	3	0-0
TOTAL	.226	34-13	62	13	14	3	0	3	15	0-0

SEASON HIGHS CAREER HIGHS AB: 4, vs. Kansas State (2/20) 5, vs. AAMU (2/26/20) 3. vs. Oakland (2/19/20) H: 1 vs Kansas State (2/20) 2, vs. AAMU (2/24/21) 1, three times 2B: --RBI: 3. vs. Kansas State (2/20) 3 two times

51 • LUKE BURK ΙF

6-0 • 219 • JR • Galena, Mo. • Neosho County CC

CAREER STATISTICS

RBI: --

YEAR	AVG	GP-GS	AB	R	Н	2B	3B	HR	RBI	SB-A
2020*	.460	17-/	50	14	23	4	0	3	13	3-4
2021*	.270	39-/	126	31	34	6	0	5	22	0-1
2022	.000	2-0	2	0	0	0	0	0	0	0-0
ΤΩΤΔΙ	320	58-N	178	45	57	10	n	8	35	3-5

CAREER HIGHS **SEASON HIGHS** AB: 1, two times 6, at Allen County (3/7/20) 4. vs. Allen County (3/5/20) H: --2, vs. Ottawa (3/1/20) 2B: --HD: --

19 • BROOKS CARLSON ΙF

5-11 • 192 • GR • Mobile, Ala. • Samford

Rated by Baseball America as the No. 21 impact transfer

Two-time All-SoCon, 2020 All-America

CAREER STATISTICS YEAR AVG GP-GS AB R H 2B 3B HR RBI SB-A .343 62-61 230 2018* 48 79 16 10 1-3 .345 59-59 226 47 78 17 6 41 ∩-1 2020* .500 15-15 50 18 25 19 4 0 0-1 .301 50-49 186 38 56 37 2-2 TOTAL .344 186-184 692 151 238 50 4 25 144 3-7

SEASON HIGHS CAREER HIGHS 6. three times AB: --3, eight times H: --4. four times 2, five times 2B: --HD: --1. 25 times 7. at VMI (5/7/21) RBI: --

17 • SONNY DICHIARA ΙF

6-1 • 263 • SR • Hoover, Ala. • Samford

· Tied for the league lead in doubles and ranks second in average and on-base percentage (.706)

Has reached in 8 of his last 9 plate appearances Rated by Baseball America as the No. 14 impact transfer

Rated by D1 Baseball as the No. 15 first baseman

Two-time All-SoCon, 2019 Freshman All-America

CAREER STATISTICS YEAR AVG GP-GS AB 2019* .293 55-55 198 Ω

21 55 2 21 .293 55-55 198 40 58 0-0 2020* 9 20 0 0-0 .328 15-15 61 44 53 .273 56-56 194 18 11 6 0-0 TOTAL .297 130-130 464 99 138 23 42 126 0-0

SEASON HIGHS

AB: 4, vs. Oklahoma (2/18) R: 3, vs. Troy (2/23) H: 2 three times 2B: 2, vs. Oklahoma (2/18) HR: 1, vs. Troy (2/23) RBI: 4, vs. Troy (2/23)

CAREER HIGHS 6, two times

SR-A

ΠF

OF

3, vs. AAMU (2/23/21)

32 10-13

3, five times 4. at Austin Peav (2/21/21) 2, vs. Oklahoma (2/18/22) 2, eight times 6. at Wofford (4/26/21)

6 • RYAN DYAL

5-10 • 197 • R-SO • Senoia, Ga. • East Coweta

Matched a career high in hits and RBI vs. K-State (2/20) Is 3-for-4 with five runs in the last two games

CAPEED STATISTICS

YEAR	AVG	GP-GS	AB	R	Н	2B	3B	HR	RBI	SB-A
2021	.200	31-22	70	18	14	2	0	3	7	1-1
2022	.273	4-4	11	5	3	0	0	0	3	0-0
TOTAL	210	35-26	81	23	17	2	Π	3	10	1-1

SEASON HIGHS CAREER HIGHS AB: 4, vs. Oklahoma (2/18) 5, two times R: 3. vs. Trov (2/23) 3 two times H: 2, vs. Kansas State (2/20) 2, two times 1, two times HR: --1. three times RBI: 3, vs. Kansas State (2/20) 3, vs. Kansas State (2/20/22)

11 • GARRETT FARQUHAR

5-11 • 187 • 5th • Hoover, Ala. • Shelton State

CAREER STATISTICS YEAR AVG GP-GS H 2B 3B HR RBI ΔR R 52-/ 2018 .331 175 39 58 55-/ 168 263 13-10 38 15 10 Π

31 2020 0 10 1-1 2021 32 0 375 20-5 8 12 0 1-1 2022 ΔΠ 282 37-17 78 23 22 6 Λ 0 17 2-2 AII* .335 144-17 421 116 141 25 4 80 26-31

SEASON HIGHS CAREER HIGHS AB: 3, two times 5, six times 4. two times 3, seven times 2R: --2. two times HR: --1. three times 4, two times

7 • COLE FOSTER

6-1 • 190 • SO • Plano, Texas • Plano Senior

Hit a bases-clearing double against Troy (2/23)

Rated by D1 Baseball as the No. 32 second baseman and No. 19 SEC prospect for the 2023 MLB Draft

Rated by Perfect Game as the No. 58 sophomore

CAREER STATISTICS

3. five times

YEAR	AVG	GP-GS	AB	R	Н	2B	3B	HR	RBI	SB-A
2021	.292	15-4	24	5	7	3	0	0	1	0-0
2022	.250	4-4	12	0	3	1	0	0	5	0-0
TOTAL	272	19_8	36	5	10	1	Π	Π	6	0-0

SEASON HIGHS **CAREER HIGHS AB:** 4, vs. Troy (2/23) 4. three times 3, vs. AAMU (2/24/21) H: 2, vs. Troy (2/23) 2, two times 1, four times 2B: 1, vs. Troy (2/23) RBI: 3, vs. Troy (2/23) 3, vs. Troy (2/23)

2 · JOSH HALL

5-9 • 192 • R-JR • Homewood, Ala • Ole Miss

Collected two hits and became the first AU player since 2010 to steal home vs. K-State (2/20)

CAREER STATISTICS

RBI: --

YEAR	AVG	GP-GS	AB	R	Н	2B	3B	HR	RBI	SB-A
2019*	.171	54-9	35	12	6	0	1	1	7	10-11
2021	.326	20-10	43	10	14	2	2	0	9	5-6
2022	.400	2-1	5	1	2	0	0	0	0	1-1
AU	.333	22-11	48	11	16	2	2	0	9	6-7
AII*	.265	76-20	83	23	22	2	3	1	16	16-18

SEASON HIGHS **CAREER HIGHS** AB: 5, vs. Kansas State (2/20) 5. two times R: 1, vs. Kansas State (2/20) 3, vs. AAMU (2/23/21) 3, vs. AAMU (2/23/21) H: 2, vs. Kansas State (2/20) 2B: --1. two times 1, vs. Ark-Pine Bluff (3/20/19)

16 • CAM HILL

6-5 • 214 • SO • Madison, Ala • Bob Jones

• Rated by Perfect Game as the No. 88 sophomore

CAREER STATISTICS

YEAR	AVG	GP-GS	AB	R	н	2B	3B	HR	RBI	SB-A
2021	.270	35-30	111	19	30	6	1	5	22	0-0
2022	.000	3-1	5	0	0	0	0	0	0	0-0
TOTAL	.259	38-31	116	19	30	6	1	5	22	0-0

SEASON HIGHS **CAREER HIGHS** AB: 3, vs. Oklahoma (2/18) 5, two times 4. at Missouri (5/20/21) ш. ... 3. three times 2. vs. Texas A&M (5/16/21) 2B: --HR: 1, five times 4, vs. Boston College (3/6/21) RBI: --

5 • KASON HOWELL

6-0 • 180 • SR • Argyle, Texas • Liberty Christian

• Rated by D1 Baseball as the No. 116 outfielder

CAREER STATISTICS 3B 2019 .262 63-63 225 31 59 10 0 0 28 14-16 2020 .359 11-10 39 8 14 Ω Ω 0-0 29 .260 52-51 177 46 30 8-13 2022 083 4-4 12 Π Π Π n-n

TOTAL .265 130-128 453 69 120 29 22-29 Ω 8 67 **SEASON HIGHS CAREER HIGHS** AB: 4, vs. Troy (2/23) 6. three times 3, three times R: 1, vs. Troy (2/23) H: 1, vs. Troy (2/23) 3, six times 2R: --2, vs. North Alabama (5/18/21) HP. 2. two times RBI: 2, vs. Kansas State (2/20) 5, at Missouri (5/20/21)

37 • MASON LAND

SR-A

0F

5-10 • 173 • JR • Cantonment, Fla. • Chatt Valley

CAREER STATISTICS YEAR AVG GP-GS AB H 2R зΒ HR RRI 2020* .250 3-1 0 0 51-/ 166 58 61 10 .367

0 0 0-0 43 4-4 2022 nnn 2-N Π Π Π Π Π Π n-n 56-1 171 60 62 10 TOTAL .363 43 4-4 SEASON HIGHS **CAREER HIGHS**

AB: 1, vs. Troy (2/23) 5. four times R: --4, two times 2R: --2 vs. Snead State (5/9/21) 2, vs. Wallace-Dothan (4/29/21) HR: --RBI: --5, at Lurleen B. Wallace (4/7/21)

28 • NATE LARUE

6-3 • 217 • JR • Mobile, Ala. • McGill-Toolen

Matched a career high with 2 RBI vs. K-State (2/20)

Rated by D1 Baseball as the No. 66 SEC prospect

CAREER STATISTICS

YEAR	AVG	GP-GS	AB	R	Н	2B	3B	HR	RBI	SB-A
2020	.294	8-3	17	6	5	1	0	0	2	0-0
2021	.219	16-10	32	8	7	2	0	2	5	0-0
2022	.250	1-1	4	1	1	0	0	0	2	0-0
TOTAL	245	25-14	53	15	13	3	0	2	9	0-0

SEASON HIGHS **CAREER HIGHS** AB: 4, vs. Kansas State (2/20) 5, vs. UIC (2/15/20) R: 1 vs. Kansas State (2/20) 2. three times H: 1, vs. Kansas State (2/20) 2, two times 2B: --1, three times HR: 1 two times RBI: 2. vs. Kansas State (2/20) 2, two times

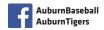
4 • BRODY MOORE

5-11 • 183 • SR • Oneonta, Ala. • Oneonta

Is 3-for-7 with five runs in the last two games

CAREE	R STA	TISTICS	•							
YEAR	AVG	GP-GS	AB	R	Н	2B	3B	HR	RBI	SB-A
2019	.333	13-4	27	6	9	1	1	0	4	0-1
2020	.339	17-14	56	11	19	1	1	0	9	5-5
2021	.292	49-49	192	25	56	11	0	2	32	1-4
2022	.308	4-4	13	5	4	0	0	0	0	0-0
ΤΩΤΔΙ	306	23-71	288	47	22	13	2	7	45	6-10

6-10 CAREER HIGHS SEASON HIGHS AB: 4, two times 6, two times R: 3, vs. Troy (2/23) 3, two times H: 2, vs. Troy (2/23) 4 two times 2B: --2, vs. AAMU (2/24/21) HD: --7. vs. AAMU (2/24/21) RBI: --







1 • BLAKE RAMBUSCH

5-9 • 175 • R-JR • Austin, Texas • Grayson

- Has 3 hits in back-to-back games (6-for-9)
- Has reached base in 61 of the last 62 games dating back to the final 13 games of 2019
- Rated by D1 Baseball as the No. 28 third baseman and No. 60 SEC prospect for the 2022 MLB Draft Ranked 11th in NJCAA with .444 average in 2021

CAREER STATISTICS

YEAR	AVG	GP-GS	AB	R	н	2B	3B	HR	RBI	SB-A
2019*	.333	55-/	174	52	58	14	2	4	46	4-4
2021*	.444	45-/	160	60	71	16	3	3	40	33-34
2022	.412	4-4	17	6	7	0	0	0	0	3-4
TOTAL	.387	104-4	351	118	136	30	5	7	86	40-42

SEASON HIGHS **CAREER HIGHS** AB: 5, vs. Kansas State (2/20) 7, at McLennan (3/18/21) R: 4. vs. Kansas State (2/20) 4. four times H: 3, two times 4, four times 2B: --3, vs. W. OK State (3/6/21) HR: --1. seven times RBI: --4, two times

8 · BRYSON WARE

OF

ΙF

6-2 • 193 • JR • Madison, Miss. • Pearl River

- Hit his first career grand slam and drove in a career
- high 6 runs vs. Troy (2/23) Turned in an outfield assist to preserve a 1-0 lead vs. Texas Tech (2/19)

CAREER STATISTICS

YEAR	AVG	GP-GS	AB	R	н	2B	3B	HR	RBI	SB-A	
2020*	.321	16-/	53	14	17	3	3	5	17	4-5	
2021	.254	43-37	138	36	35	6	1	6	26	4-5	
2022	.222	4-3	9	2	2	0	0	1	6	1-1	
AU	.252	47-40	147	38	37	6	1	7	32	5-6	
TOTAL	.270	63-40	200	52	54	9	4	12	49	9-11	

CAREER HIGHS **SEASON HIGHS** AB: 4, vs. Troy (2/23) 5, four times R: 1. two times 6. vs. AAMU (2/24/21) H: 2, vs. Troy (2/23) 3. four times 1, nine times HR: 1, vs. Troy (2/23) 1. 12 times **RBI:** 6, vs. Troy (2/23) 6. vs. Trov (2/23)

50 • JAKE WYANDT

 C

5-11 • 185 • GR • Laurel, Md. • Presbyterian

CAREE	:R ST/	ATISTICS	5							
YEAR	AVG	GP-GS	AB	R	Н	2B	3B	HR	RBI	SB-A
2018*	.208	30-/	53	22	11	2	0	2	14	11-14
2019*	.253	40-/	91	29	23	4	1	1	12	17-18
2020*	.133	10-7	15	0	2	0	0	0	0	0-0
2021*	.228	41-39	123	21	28	6	1	3	16	3-8
2022	.000	3-2	7	0	0	0	0	0	0	0-0
ΛII*	221	12/1-/18	289	72	64	17	2	6	12	31_// 0

AII	.221	124-40	200	12	04	12		0	42	31-40	
SEASO	N HIG	HS							C/	AREER I	HIGHS
AB: 4,	vs. Tro	y (2/23)							5, three	times
R:										2, five	times
H:								3, a	t Aut	ourn (2/2	20/21)
2B:							2	, at	EKU	(2/27/2	1 - G2)
HR:										1, six	times
RBI:										2, five	times

PITCHER PROFILES

46 • CHASE ALLSUP

6-1 • 220 • FR • Dothan, Ala. • Dothan

Struck out the side in his AU debut vs. K-State (2/20)

YEAR	ERA	W-L	G/S	ΙP	Н	R	ER	ВВ	K	BAA	
2022	0.00	0-0	1/0	1.0	0	0	0	0	3	.000	
SEASO	N HIG	HS							CA	REER H	ĺ

HIGHS IP: 1.0, vs. K-State (2/20) 1.0, vs. K-State (2/20/22) H: --R: --K: -- 3, vs. K-State (2/20) 3. vs. K-State (2/20/22) PC: 14, vs. K-State (2/20) 14, vs. K-State (2/20/22)

41 • J. ARMSTRONG

RHP

5-11 • 200 • FR • Marietta, Ga. • Harrison

Was the lone AU pitcher to make multiple appearances in Arlington

IP H R ER BB K BAA

CAREER STATISTICS YEAR ERA W-L G/S

2022	0.00	0-0	2/0	1.2	0	0	0	1	1	.000	
SEASO	ON HIGH	-IS							CA	REER H	HIGHS
IP: 1.0	, vs. OU	(2/18))					1.0,	VS.	OU (2/1	8/22)
H:											
R:											
ER:											
K: 1,	, vs. OU	(2/18)						1, vs. ŀ	⟨-Sta	ate (2/1	8/22)
BB: 1,	vs. Texa	s Tech	1 (2/19)			1, v	s. Tex	as Te	ech (2/1	9/22)
PC: 13,	vs. Tex	as Tec	h (2/19	3)			13, v	s. Tex	as Te	ech (2/1	9/22)

52 • J. ARMSTRONG

6-2 • 184 • SR • McDonough, Ga. • Chatt Valley

- Turned in 4.0 scoreless in his AU debut vs. OU (2/18)
- 2021 NJCAA Second Team All-America and Alabama Community College Conference Pitcher of the Year Ranked second in NJCAA in ERA in 2021

CAREER STATISTICS

YEAR	ERA	W-L	G/S	ΙP	Н	R	ER	BB	K	BAA
2019*	3.19	8-4	17/13	79.0	70	38	28	29	77	.222
2020*	2.57	2-2	6/6	35.0	34	15	10	4	41	.245
2021*	1.65	11-0	13/13	71.0	48	23	13	15	79	.179
2022	0.00	0-0	1/0	4.0	1	0	0	2	5	.083
TOTAL	2.43	21-6	37/32	189.0	153	76	51	50	202	.208

SEASON HIGHS	CAREER HIGHS
IP: 4.0, vs. OU (2/18)	8.0, at Coastal Ala-Monroeville (5/8/21)
H: 1, vs. OU (2/18)	11, at Coastal Ala-Bay Minette (3/30/19)
R:	6, three times
ER:	5, vs. Gordon State (2/2/19)
K: 5, vs. OU (2/18)	10, vs. Coastal Ala-Brewton (3/20/21)
BB: 2, vs. OU (2/18)	4, two times
PC : 64, vs. OU (2/18)	64, vs. OU (2/18/22)

18 • MASON BARNETT **RHP**

6-0 • 218 • JR • Cartersville, Ga. • Cartersville

- Rated by D1 Baseball as the No. 89 starting pitcher and No. 23 SEC prospect for the 2022 MLB Draft
- Rated by Perfect Game as the No. 48 junior

CADEED STATISTICS

YEAR	ERA	W-L	G/S	ΙP	Н	R	ER	BB	К	BAA
2020	3.52	0-0	6/0	7.2	5	4	3	3	16	.192
2021	5.40	2-4	16/6	40.0	39	28	24	21	43	.265
2022	0.00	0-0	2/0	2.0	0	0	0	1	0	.000
TOTAL	4.89	2-4	24/6	49.2	44	32	27	25	59	.246

SEASON HIGHS	CAREER HIGHS
IP: 1.0, two times	7.0, vs. Little Rock (3/13/21)
H:	6, vs. Kentucky (3/27/21)
R:	6, at Ole Miss (3/20/21)
ER:	5, vs. Kentucky (3/27/21)
K:	9, vs. Little Rock (3/13/21)
BB: 1, vs. K-State (2/20)	5, at Arkansas (4/3/21)
PC: 13, vs. K-State (2/20)	91, vs. Little Rock (3/13/21)

21 • TRACE BRIGHT

6-4 • 199 • JR • Montgomery, Ala. • Trinity

• Earned the win in 5.0 IP vs. K-State (2/20)

YEAR	ERA	W-L	G/S	ΙP	Н	R	ER	BB	K	BAA
2020	8.38	1-1	3/3	9.2	10	9	9	7	12	.278
2021	6.98	4-4	19/11	49.0	53	42	38	18	43	.276
2022	0.00	1-0	1/1	5.0	2	1	0	2	5	.125
TOTAL	6.64	6-5	23/15	63.2	65	52	47	27	60	.266

SEASON HIGHS	CAREER HIGHS
IP:	6.0, vs. Texas A&M (2/28/21)
H:	6, vs. Texas A&M (5/16/21)
R:	7, at Ole Miss (3/21/21)
ER:	7, at Ole Miss (3/21/21)
K:	7, vs. AAMU (2/23/21)
BB:	3, three times
PC:	86. vs. Texas A&M (2/28/21)

40 • B. BURKHALTER RHP

6-0 • 204 • JR • Dothan, Ala. • Northview

- Earned his first career save in 2.0 IP vs. Texas Tech (2/19)
- Rated by D1 Baseball as the No. 23 relief pitcher

ĸE	EK 5	IAI	1151	ILS
۸D	ED	^	14/	

YEAR	ERA	W-L	G/S	IΡ	н	R	ER	BB	K	BAA
2020	2.08	0-0	4/0	4.1	6	1	1	3	3	.462
2021	1.71	1-0	17/0	21.0	14	5	4	16	30	.182
2022	0.00	0-0	1/0	2.0	0	0	0	0	1	.000
TOTAL	1.65	1-0	22/0	27.1	20	6	5	19	34	.208

CAREER HIGHS SEASON HIGHS IP: 2.0, vs. Texas Tech (2/19) 2.1, two times H: --3, two times 2. at Lipscomb (3/16/21) R: --1, five times 4, three times BB: 1. vs. Texas Tech (2/19) 2. four times

48, vs. North Alabama (5/18/21) PC: 16, vs. Texas Tech (2/19)

23 • P. CARLSON

RHP

6-1 • 170 • FR • Mobile, Ala. • Faith Academy

Pitched a scoreless inning with a strikeout in his Auburn debut vs. Troy (2/23)

CAREER STATISTICS

YEAR	ERA	W-L	G/S	IP	Н	R	ER	BB	K	BAA
2022	0.00	0-0	1/0	1.0	0	0	0	0	1	.000

0-0	1/0	1.0	0	0	0	0	1	.000	
	3)					1.0, v			
2/23)						1, ν	rs. Tr	oy (2/2	(3/22)
(2/23)						8, v	rs. Tr	oy (2/2	23/22)
	IS y (2/23 2/23)	IS y (2/23)	15 y (2/23) 2/23)	45 y (2/23) 2/23)	y (2/23)	y (2/23)	15 y (2/23) 1.0, v 2/23) 1, v	15 CA 1 1.0, vs. Tr	AS CAREER I: y (2/23) 1.0, vs. Troy (2/2 2/23) 1, vs. Troy (2/2

54 • K. COPELAND LHP

6-2 • 178 • SO • Mobile, Ala. • Pensacola State

- 2021 NICAA Third Team All-America and Florida Panhandle Conference Pitcher of the Year
 - Ranked fourth in NJCAA in ERA in 2021

CAREER STATISTICS

YEAR ERA W-L G/S IP H R ER BB K BAA 1.74 7-1 12/8 57.0 43 14 11 16 81

CEACON INCIA	CAREER HIGHS
SEASON HIGHS	CAREER HIGHS
IP:	7.0, two times
H:	11, at Chipola (3/20/21)
R:	4, two times
ER:	4, vs. Miami-Dade (5/6/21)
K:	12, at NW FL State (4/30/21)
BB:	2, six times
PC:	N/A





57 • TYLER DRABICK RHP

6-2 • 193 • GR • Canton, Ohio • Lipscomb

· Rated by Baseball America as the No. 94 impact transfer

CAREER STATISTICS										
YEAR	ERA	W-L	G/S	ΙP	н	R	ER	BB	K	BAA
2018*	3.52	0-0	11/1	15.1	12	7	6	6	14	.203
2019*	3.73	1-0	14/0	31.1	20	20	13	15	29	.163
2020*	11.57	0-1	5/0	4.2	10	6	6	2	3	.435
2021*	2.81	1-0	23/0	32.0	20	11	10	13	46	.180
TOTAL	3.78	2-1	53/1	83.1	62	44	35	36	92	.196

SEASON HIGHS	CAREER HIGHS
IP:	3.2, vs. Toledo (5/3/19)
H:	5, two times
R:	5, at Northern Illinois (4/19/19)
ER:	5, at Northern Illinois (4/19/19)
K:	5, three times
BB:	2, seven times
PC:	N/A

14 • BROOKS FULLER LHP

6-3 • 210 • SR • Auburn, Ala. • Auburn

CAREER STATISTICS										
ERA	W-L	G/S	ΙP	Н	R	ER	BB	K	BAA	
4.50	2-2	20/8	44.0	39	30	22	35	36	.239	
2.25	1-1	3/2	8.0	11	3	2	1	7	.333	
8.50	0-0	16/0	18.0	24	18	17	17	20	.316	
0.00	0-0	1/0	1.0	1	0	0	1	2	.250	
5.20	3-3	40/10	71.0	75	51	41	54	65	.272	
	ERA 4.50 2.25 8.50 0.00	ERA W-L 4.50 2-2 2.25 1-1 8.50 0-0 0.00 0-0	ERA W-L G/S 4.50 2-2 20/8 2.25 1-1 3/2 8.50 0-0 16/0 0.00 0-0 1/0	ERA W-L G/5 IP 4.50 2-2 20/8 44.0 2.25 1-1 3/2 8.0 8.50 0-0 16/0 18.0 0.00 0-0 1/0 1.0	ERA W-L C/S IP H 4.50 2-2 20/8 44.0 39 2.25 1-1 3/2 8.0 11 8.50 0-0 16/0 18.0 24 0.00 0-0 1/0 1.0 1	ERA W-L G/S IP H R 4.50 2-2 20/8 44.0 39 30 2.25 1-1 3/2 8.0 11 3 8.50 0-0 16/0 18.0 24 18 0.00 0-0 1/0 1.0 1 0	ERA W-L G/S IP H R ER 4.50 2-2 20/8 44.0 39 30 22 2.25 1-1 3/2 8.0 11 3 2 8.50 0-0 16/0 18.0 24 18 17 0.00 0-0 1/0 1.0 1 0 0	ERA W-L G/S IP H R ER BB 4.50 2-2 20/8 44.0 39 30 22 35 2.25 1-1 3/2 8.0 11 3 2 17 8.50 0-0 16/0 18.0 24 18 17 17 0.00 0-0 1/0 1.0 1 0 0 1 1	R STATISTICS FERA W-L G/S IP H R ER BB K 4.50 2-2 20/8 44.0 39 30 22 35 36 2.25 1-1 3/2 8.0 11 3 2 2 1 7 8.50 0-0 16/0 18.0 24 18 17 12 5.20 3-3 40/10 71.0 75 51 41 54 65	

SEASON HIGHS	CAREER HIGHS
IP: 1.0, vs. Troy (2/23)	6.0, at Texas A&M (4/13/19)
H: 1, vs. Troy (2/23)	5, three times
R:	5, vs. Baylor (2/27/21)
ER:	5, vs. Baylor (2/27/21)
K: 2, vs. Troy (2/23)	6, vs. Ole Miss (4/20/19)
BB: 1, vs. Troy (2/23)	4, at South Carolina (3/30/19)
PC: 26, vs. Troy (2/23)	93, at Texas A&M (4/13/19)

45 • J. GONZALEZ

RHP

- 6-4 230 SO Humacao, PR Leadership CA • Earned the win in 5.0 scoreless vs. Texas Tech (2/19),
- matching a career high in IP Rated by Baseball America as the No. 41 college prospect for the 2023 MLB Draft

CAREER STATISTICS

YEAR	ERA	W-L	G/S	ΙP	н	R	ER	BB	К	BAA
2021	6.17	2-3	21/5	42.1	51	30	29	10	30	.293
2022	0.00	1-0	1/1	5.0	3	0	0	3	5	.200
TOTAL	5.51	3-3	22/6	47.1	54	30	29	13	35	.286

·	
SEASON HIGHS	CAREER HIGHS
IP: 5.0, vs. Texas Tech (2/19)	5.0, three times
H: 3, vs. Texas Tech (2/19)	8, vs. Kentucky (3/27/21)
R:	9, vs. Miss. State (4/11/21)
ER:	9, vs. Miss. State (4/11/21)
K: 5, vs. Texas Tech (2/19)	7, at UAB (3/9/21)
BB: 3, vs. Texas Tech (2/19)	5, at Arkansas (4/3/21)
PC: 81. vs. Texas Tech (2/19)	86. at Arkansas (4/3/21)

9 • CADE GRANZOW RHP

6-3 • 220 • FR • Franklin, Tenn. • Brentwood

• Turned in a scoreless IP in his AU debut vs. K-State (2/20)

CAREE	R STA	TISTIC	5								
YEAR	ERA	W-L	G/S	ΙP	Н	R	ER	ВВ	K	BAA	
2022	0.00	0-0	1/0	1.0	1	0	0	0	1	.250	
SEASON HIGHS CAREER HIGHS											
IP: 1.0,				1.0, vs. K-State (2/20/22)							
H: 1, vs				1, vs. ŀ	(-Sta	ite (2/20	/22)				

R:	
ER:	==
K: 1, vs. K-State (2/20)	1, vs. K-State (2/20/22)
BB:	
PC: 16, vs. K-State (2/20)	16, vs. K-State (2/20/22)

16 • CAM HILL LHP

6-5 • 214 • SO • Madison, Ala. • Bob Jones

CAREER STATISTICS

 YEAR
 ERA
 W-L
 G/S
 IP
 H
 R
 ER
 BB
 K
 BAA

 2021
 19.29
 2-0
 10/0
 7.0
 14
 16
 15
 11
 8
 .438

SEASON HIGHS	CAREER HIGHS
IP:	1.0, five times
H:	4, vs. Boston College (3/7/21)
R:	5, vs. Boston College (3/7/21)
ER:	5, vs. Boston College (3/7/21)
K:	2, two times
BB:	3, two times
PC:	35. vs. North Alabama (5/18/21)

28 • NATE LARUE

6-3 • 217 • JR • Mobile, Ala. • McGill-Toolen

RHP

BB: --

PC: 15. vs. K-State (2/20)

CAREE	R STA	TISTIC	S							
YEAR	ERA	W-L	G/S	IP	н	R	ER	BB	K	BAA
2021	9.00	0-0	1/0	1.0	2	1	1	0	1	.500
2022	0.00	0-0	1/0	1.0	2	0	0	0	1	.400
TOTAL	4.50	0-0	2/0	2.0	4	1	1	0	2	.444

SEASON HIGHS	CAREER HIGHS
IP: 1.0, vs. Troy (2/23)	1.0, two times
H: 2, vs. Troy (2/23)	2, two times
R:	1, vs. JSU (4/21/21)
ER:	1, vs. JSU (4/21/21)
K: 1, vs. Troy (2/23)	1, two times
BB:	
PC: 17, vs. Troy (2/23)	17, two times

20 • HAYDEN MULLINS LHP

6-0 • 194 • JR • Gallatin, Tenn. • Hendersonville

- Earned the win in 2.0 scoreless IP vs. Trov (2/23)
- Rated by D1 Baseball as the No. 72 SEC prospect

CAREE	R STA	TISTIC	:S							
YEAR	ERA	W-L	G/S	IP	н	R	ER	BB	K	BAA
2020	3.68	1-0	5/0	7.1	4	3	3	6	10	.174
2021	2.38	2-0	7/0	11.1	10	4	3	4	19	.222
2022	6.75	1-1	2/0	4.0	3	3	3	2	2	.231
TOTAL	3.57	4-1	14/0	22.2	17	10	9	12	31	.210

SEASON HIGHS	CAREER HIGHS
IP: 2.0, two times	4.0, at UAB (3/9/21)
H: 2, vs. OU (2/18)	3, vs. Little Rock (3/14/21)
R: 3, vs. OU (2/18)	3, two times
ER: 3, vs. OU (2/18)	3, two times
K: 2, vs. Troy (2/23)	8, at UAB (3/9/21)
BB: 2, vs. OU (2/18)	3, vs. Wofford (3/11/20)
PC: 36, vs. OU (2/18)	55, at UAB (3/9/21)

47 • TOMMY SHEEHAN LHP

6-0 • 209 • GR • Brielle, N.J. • Notre Dame

- Made his fourth straight Opening Day start vs. OU
- Pitched 3.0 scoreless innings in his 2nd start vs. Troy

Rated by D1 Baseball as the No. 34 impact transfer

CAREER STATISTICS

YEAR	ERA	W-L	G/S	ΙP	Н	R	ER	BB	K	BAA
2018*	5.74	2-4	14/14	62.2	62	43	40	41	27	.264
2019*	4.58	5-6	15/15	92.1	100	62	47	23	62	.268
2020*	2.70	3-0	4/4	23.1	18	7	7	5	22	.202
2021*	6.75	0-1	2/2	8.0	10	6	6	5	10	.303
2022	2.25	0-0	2/2	4.0	2	1	1	4	2	.143
TOTAL	4.78	10-11	37/37	190.1	192	119	101	78	123	.258

SEASON HIGHS	CAREER HIGHS
IP: 3.0, vs. Troy (2/23)	9.0, two times
H: 1, two times	13, vs. North Carolina (4/13/19)
R: 1, vs. Troy (2/23)	11, vs. North Carolina (4/13/19)
ER: 1, vs. Troy (2/23)	8, vs. North Carolina (4/13/19)
K: 1, two times	9, at UAB (2/14/20)
BB: 3, vs. Troy (2/23)	6, vs. Purdue (2/24/18)
PC: 43, vs. Troy (2/23)	112, vs. North Carolina (4/13/19)

29 • CARSON SKIPPER

6-2 • 211 • SR • Trussville, Ala. • Hewitt-Trussville

CAREER STATISTICS

YEAR	ERA	W-L	G/S	ΙP	Н	R	ER	BB	К	BAA
2019	7.46	3-3	17/8	35.0	45	33	29	23	38	.306
2020	1.00	0-0	7/0	9.0	5	1	1	3	12	.167
2021	4.25	2-2	19/0	29.2	29	16	14	9	37	.248
2022	0.00	0-0	1/0	1.0	0	0	0	1	1	.000
TOTAL	5.30	5-5	44/8	74.2	79	50	44	36	88	.266

CEACON UICUC

SEASUN HIGHS	LAREER HIGHS
IP: 1.0, vs. Texas Tech (2/19)	4.2, vs. UTSA (3/9/19)
H:	5, four times
R:	5, two times
ER:	5, vs. Arkansas (4/5/19)
K: 1, vs. Texas Tech (2/19)	8, vs. AAMU (2/19/19)
BB: 1, vs. Texas Tech (2/19)	4, at Georgia Tech (4/16/19)
PC: 17, vs. Texas Tech (2/19)	78, vs. Arkansas (4/5/19)

32 • CARSON SWILLING

5-11 • 196 • SO • Smiths Station, Ala. • Smiths

RHP

3, two times

67, at Georgia (5/1/21)

CAREER STATISTICS YEAR ERA W-L G/S IP H R ER BB K BAA 2021 3.34 1-2 21/0 29.2 28 15 11 14 33 .248

TOTAL 3.23	1-2 22/0	30.2	28	15	11	14	34	.241	
SEASON HIG	:HS					(CARE	ER HI	GHS
IP: 1.0, vs. K-S	tate (2/20)				3.2	, at L	ipscor	mb (3/16	5/21)
H:						5, a	at Geo	rgia (5/	1/21)
R:							3,	three ti	mes
ER:								3, two ti	mes
K: 1 vs K-Stat	e (2/20)					5 :	t Cen	rgia (5/	1/21)

2022 0.00 0-0 1/0 1.0 0 0 0 0 1 .000

22 • GARRETT WADE LHP

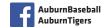
6-3 • 199 • R-JR • Hartselle, Ala. • Hartselle

· Made his first appearance since March 2020 vs. TTU

CAREER STATISTICS												
YEAR	ERA	W-L	G/S	IP	н	R	ER	BB	K	BAA		
2019	4.86	3-0	15/7	33.1	33	23	18	27	41	.260		
2020	0.00	0-0	4/0	4.0	1	0	0	4	5	.100		
2022	27.00	0.0	1/0	0.1	0	- 1	- 1	2	- 1	000		

2019	4.86	3-0	15/7	33.1	33	23	18	27	41	.260
2020	0.00	0-0	4/0	4.0	1	0	0	4	5	.100
2022	27.00	0-0	1/0	0.1	0	1	1	2	1	.000
TOTAL	L 4.54	3-0	20/7	37.2	34	24	19	33	47	.246
SEAS	ом ні	CHS							ΓΔΡΙ	FFR H

SEASON HIGHS	CAREER HIGHS
P: 0.1, vs. Texas Tech (2/19)	5.0, two times
H:	6, vs. JSU (4/9/19)
R: 1, vs. Texas Tech (2/19)	5, vs. JSU (4/9/19)
ER: 1, vs. Texas Tech (2/19)	5, vs. JSU (4/9/19)
K: 1, vs. Texas Tech (2/19)	8, two times
BB: 2, vs. Texas Tech (2/19)	5, vs. Alabama (3/26/19)
PC: 15, vs. Texas Tech (2/19)	91. at South Alabama (3/12/19)





PITCHING CAREERS

CHASE ALLSUP'S CAREER APPEARANCES

2022 -	FRESHMAN YEAR											
Date	Opp (Res.)	DEC	QS	ΙP	Н	R	ER	BB	50	HR	ERA	NP
2/20	vs. Kansas State (W, 12-1)	-	-	1.0	0	0	0	0	3	0	0.00	14

JOHN ARMSTRONG'S CAREER APPEARANCES

2022 -	FRESHMAN YEAR											
Date	Opp (Res.)	DEC	QS	ΙP	Н	R	ER	BB	50	HR	ERA	NP
2/18	vs. Oklahoma (L, 0-3)	-	-	1.0	0	0	0	0	1	0	0.00	8
2/19	vs. #12 Texas Tech (W, 2-1)	-	-	0.2	0	0	0	1	0	0	0.00	13

JORDAN ARMSTRONG'S CAREER APPEARANCES

* 6.	JONES HAND TO BE SHARED AT LEARNING STATE OF THE SHARE OF											
*-Star												
<u> 2019 -</u>	FRESHMAN YEAR AT CHATTAHO	OCHI	EE V	ALLE	Υ							
Date	Opp (Res.)	DEC	QS	ΙP	Н	R	ER	BB	SO	HR	ERA	NP
2/2	*vs. Gordon State (L, 2-6)	L	-	4.0	3	6	5	4	2	1	11.25	
2/9	*at Pensacola State (W, 9-3)	W	-	5.2	7	3	2	1	9	0	6.52	
2/15	ABRAHAM BALDWIN (W, 11-7)	-	-	2.0	2	2	2	1	2	0	6.94	
2/22	at Tallahassee (W, 6-4)	W	-	4.1	5	1	1	2	4	0	5.63	
3/5	GORDON STATE (L, 2-12)	-	-	1.0	1	0	0	0	2	0	5.29	
3/5	*at Wallace-Selma (W, 7-4)	W	Χ	7.0	4	3	3	2	5	0	4.88	
3/16	*ENTERPRISE STATE (W, 10-2)	W	-	5.0	2	1	0	1	6	0	4.03	
3/23	at Lawson State (L, 1-6)	-	-	3.0	2	1	1	0	2	0	3.94	
3/30	*at Coastal Alabama-BM (W, 9-8	3) -	-	5.0	11	3	1	2	2	0	3.65	
4/7	*at Coastal Alabama-BR (L, 2-3)	Ĺ	Χ	6.1	8	3	3	2	9	2	3.74	
4/12	*at Coastal Alabama-MO (L, 1-2)	L	Χ	6.0	2	2	1	2	7	0	3.47	
4/20	*BISHOP STATE (W, 3-2)	W	Χ	6.0	2	2	2	2	7	0	3.42	
4/27	*WALLACE-DOTHAN (W, 4-0)	W	Χ	7.0	3	0	0	3	3	0	3.03	
5/4	*LURLEEN B. WALLACE (W, 12-2) W	-	3.0	2	0	0	3	3	0	2.89	
5/10	*at Wallace State (W, 7-2)	W	Χ	6.0	5	2	2	2	7	0	2.90	
5/15	*vs. Lurleen B. Wallace (W. 9-8)	_	_	3.0	4	3	3	1	5	1	3.15	
5/27	*vs. Central Arizona (L. 2-10)	L	_	4.2	7	6	2	1	2	0	3.19	
•	, , ,											

2020 -	SUPHUMURE YEAR AT CHATTAF	<u> 100L</u>	HE /	/ALL	<u> </u>							
Date	Opp (Res.)	DEC	QS	ΙP	Н	R	ER	BB	SO	HR	ERA	NP
2/1	*at LaGrange (W, 11-5)	-	-	4.0	8	3	2	0	6	0	4.50	
2/8	*vs. St. Johns River State (L, 1-2)	L	-	5.0	6	2	2	1	8	0	4.00	
2/15	*SNEAD STATE (L, 1-4)	L	-	6.0	7	4	4	0	9	1	4.80	
2/22	*at Tallahassee (W, 7-1)	W	Χ	7.0	4	1	0	0	9	0	3.27	
2/29	*at Gordon State (L, 5-6)	-	-	6.0	6	5	2	3	3	0	3.21	
3/8	*COASTAL ALABAMA-BM (W. 1-0)	W	Χ	7.0	3	0	0	0	6	0	2.57	

2021-	JUNION TEAN AT CHATTAHOUCH	LVA		_								
Date	Opp (Res.)	DEC	QS	ΙP	Н	R	ER	BB	50	HR	ERA	NP
2/2	*GORDON STATE (W, 7-2)	-	-	1.0	0	0	0	1	2	0	0.00	
2/4	*CALHOUN (W, 10-0)	W	-	4.0	1	0	0	1	4	0	0.00	
2/19	*vs. John A. Logan (W, 8-2)	W	-	5.0	3	2	1	0	7	0	0.90	
2/25	*at Snead State (W, 13-5)	W	-	4.0	4	4	4	4	6	1	3.21	
3/6	*at Coastal Alabama-Mo (W, 1-0) W	Χ	7.0	3	0	0	1	6	0	2.14	
3/13	*at Wallace-Selma (W, 14-1)	W	-	5.0	2	1	0	2	4	0	1.73	
3/20	*COASTAL ALABAMA-BR (W, 4-1)	W	Χ	7.0	5	1	1	1	10	0	1.64	
3/27	*at Coastal Alabama-BM (L, 3-4)	-	-	5.0	6	3	2	3	3	0	1.89	
4/3	*ENTERPRISE STATE (W, 5-0)	W	Χ	7.0	4	0	0	0	8	0	1.60	
4/11	*LURLEEN B. WALLACE (W, 4-3)	W	Χ	6.0	4	3	2	0	8	0	1.76	
4/18	*vs. Bishop State (W, 10-0)	W	-	5.0	2	0	0	0	5	0	1.61	
4/29	*WALLACE-DOTHAN (W, 8-3)	W	Χ	7.0	4	3	1	1	7	0	1.57	
5/8	*at Coastal Alabama-Mo (W, 14-6)	W	-	8.0	10	6	2	1	9	0	1.65	

2022 -	SENIOR YEAR											
Date	Opp (Res.)	DEC	QS	IΡ	Н	R	ER	BB	50	HR	ERA	NP
2/18	vs. Oklahoma (L, 0-3)	-	-	4.0	1	0	0	2	5	0	0.00	64

MASON BARNETT'S CAREER APPEARANCES

*-Star	ter												
2020 -	- FRESHMAN YEAR												
Date	Opp (Res.)	DEC	QS	ΙP	Н	R	ER	BB	50	HR	ERA	NP	
2/15	ILLINOIS-CHICAGO (W, 7-3)	-	-	1.0	4	3	3	1	2	0	27.00	32	
2/19	OAKLAND (W, 17-1)	-	-	1.0	0	0	0	0	2	0	13.50	10	
2/25	ALABAMA A&M (W, 10-0)	-	-	1.0	0	0	0	1	2	0	9.00	17	
3/1	WRIGHT STATE (W, 6-0)	-	-	1.0	0	0	0	1	2	0	6.75	21	
3/8	CHICAGO STATE (W, 9-0)	-	-	1.0	1	0	0	0	3	0	5.40	19	
3/10	GEORGIA TECH (L, 2-6)	-	-	2.2	0	1	0	0	5	0	3.52	35	

2021 -	SOPHOMORE YEAR											
Date	Opp (Res.)	DEC	QS	ΙP	Н	R	ER	BB	50	HR	ERA	NP
2/21	*PRESBYTERIAN (W, 2-1 [10])	-	-	4.0	3	0	0	2	4	0	0.00	65
2/26	vs. #25 Oklahoma (L, 3-4 [10])	-	-	1.1	2	1	1	3	1	0	1.69	42
3/6	*#18 BOSTON COLLEGE (W, 16-1)	W	-	5.1	2	1	0	2	3	0	0.84	75
3/13	*LITTLE ROCK (W, 6-0)	W	Χ	7.0	2	0	0	1	9	0	0.51	91
3/20	*at #4 Ole Miss (L, 5-6)	L	-	3.0	5	6	4	2	4	0	2.18	72
3/27	*KENTUCKY (L, 6-7)	-	-	5.1	6	5	5	0	8	2	3.46	84
4/1	at #1 Arkansas (W, 2-1)	S	-	1.0	0	0	0	1	0	0	3.33	15
4/3	at #1 Arkanass (L, 5-6 [10])	-	-	1.2	2	1	1	5	0	0	3.45	45
4/11	#4 MISSISSIPPI STATE (L, 10-19)	-	-	2.0	4	2	2	0	1	0	3.82	33
4/17	at Alabama (L, 9-10)	L	-	1.1	4	2	2	2	1	0	4.22	34
4/21	*JAX STATE (W, 8-7 [10])	-	-	1.0	0	0	0	0	1	0	4.09	14
4/25	#10 FLORIDA (L, 4-6)	L	-	3.0	2	1	0	0	4	0	3.75	42
4/29	at #20 Georgia (L, 0-4)	-	-	1.0	2	2	2	1	2	1	4.14	24
5/6	LSU (L, 3-8)	-	-	1.0	2	1	1	0	2	0	4.26	18
5/15	TEXAS A&M (L, 9-11)	-	-	2.0	1	3	3	1	3	0	4.72	36
5/22	at Missouri (L, 6-7)	L	-	0.0	2	3	3	1	0	0	5.40	14



Date	Opp (Res.)	DEC	QS	ΙP	Н	R	ER	BB	50	HR	ERA	NP
2/20	vs. Kansas State (W, 12-1)	-	-	1.0	0	0	0	1	0	0	0.00	13
2/23	TROY (W, 13-1)	-	-	1.0	0	0	0	0	0	0	0.00	6

TRACE BRIGHT'S CAREER APPEARANCES

*-Star	ter											
2020 -	FRESHMAN YEAR											
Date	Opp (Res.)	DEC	QS	ΙP	Н	R	ER	BB	50	HR	ERA	NP
2/19	*OAKLAND (W, 17-1)	W	-	3.0	2	1	1	1	6	1	3.00	59
2/26	*ALABAMA A&M (W, 12-6)	-	-	4.2	3	4	4	3	6	0	5.87	80
3/11	*WOFFORD (L, 3-4)	L	-	2.0	5	4	4	3	0	0	8.38	50
2021 -	SOPHOMORE YEAR											
Date	Opp (Res.)	DEC	QS	ΙP	Н	R	ER	BB	SO	HR	ERA	NP
2/19	PRESBYTERIAN (W, 14-3)	-	-	1.0	2	0	0	0	2	0	0.00	28
2/23	*ALABAMA A&M (W, 18-2 [7])	W	-	4.0	2	2	1	0	7	0	1.80	55
2/28	*vs. Texas A&M (W, 6-1)	W	Χ		3	0	0	2		0	0.82	86
3/7	*#18 BOSTON COLLEGE (L, 9-11 [10)]) -	-	5.0	3	1	1	1	3	0	1.12	69
3/14	*LITTLE ROCK (L, 6-12)	L	-	4.1	5	6	6	0	5	2	3.54	74
3/21	*at #4 Ole Miss (L, 11-19)	L	-	1.1	4	7	7	3	2	0	6.23	53
3/26	KENTUCKY (L, 6-8 [10])	-	-	3.0	5	4	4	2	2	2	6.93	58
4/2	at #1 Arkansas (L, 5-6)	-	-	1.0	3	3	3	0	2	0	7.71	24
4/3	at #1 Arkansas (L, 5-6 [10])	L	-	٠.ـ	2	1	1	1	0	0	7.86	11
4/10	#4 MISSISSIPPI STATE (L, 2-7)	-	-	3.1	1	1	1	1	3	1	7.28	38
4/13	*at #20 Georgia Tech (W, 7-3)	W	-	4.0	3	2	2	1	1	1	6.95	39
4/17	at Alabama (L, 9-10)	-	-	1.2	2	2	2	1	3	1	7.13	38
4/20	*SAMFORD (W, 6-4)	-	-	1.0	1	2	2	1	2	1	7.43	19
4/23	#10 FLORIDA (L, 2-4)	L	-	1.1	1	2	2	2		0	7.65	32
5/1	*at #20 Georgia (W, 9-7)	W	-	2.0	2	2	2	2	2	0	7.71	42
5/7	*LSU (L, 6-9)	-	-	1.1	2	2	1	0	_	0	7.68	20
5/12	at Samford (L, 1-6)	-	-	0.2	1	2	2	1	1	1	7.99	22
5/16	*TEXAS A&M (W, 5-4)	-	-	4.0	6	3	1	0	3	1	7.49	74
5/22	*at Missouri (L, 6-7)	-	-	3.1	5	0	0	0	2	0	6.98	40
	JUNIOR YEAR											
Date	Opp (Res.)	DEC	QS		Н		ER			HR	ERA	NP
2/20	*vs. Kansas State (W, 12-1)	W	-	5.0	2	1	0	2	5	0	0.00	75

BLAKE BURKHALTER'S CAREER APPEARANCES

2020 -	FRESHMAN YEAR											
Date	Opp (Res.)	DEC	QS	ΙP	Н	R	ER	BB	50	HR	ERA	NP
2/15	ILLINOIS-CHICAGO (W, 7-3)	-	-	1.0	1	0	0	1	1	0	0.00	14
2/23	UCF (L, 2-12)	-	-	1.0	3	1	1	1	0	0	4.50	20
2/26	ALABAMA A&M (W, 12-6)	-	-	1.1	1	0	0	1	2	0	2.70	23
3/8	CHICAGO STATE (W, 9-0)	-	-	1.0	1	0	0	0	0	0	2.08	8
<u> 2021 - </u>	SOPHOMORE YEAR											
Date	Opp (Res.)	DEC	QS	ΙP	Н	R	ER	BB	50	HR	ERA	NP
2/20	PRESBYTERIAN (W, 6-1)	-	-	1.0	2	0	0	1	1	0	0.00	25
2/24	ALABAMA A&M (W, 33-0)	-	-	1.0	0	0	0	0	2	0	0.00	19
2/28	vs. Texas A&M (W, 6-1)	-	-	1.0	0	0	0	1	0	0	0.00	11

Date	Opp (Res.)	DEC	QS	ΙP	Н	R	ER	BB	50	HR	ERA	NP
2/20	PRESBYTERIAN (W, 6-1)	-	-	1.0	2	0	0	1	1	0	0.00	25
2/24	ALABAMA A&M (W, 33-0)	-	-	1.0	0	0	0	0	2	0	0.00	19
2/28	vs. Texas A&M (W, 6-1)	-	-	1.0	0	0	0	1	0	0	0.00	11
3/7	#18 BOSTON COLLEGE (L,9-11 [10])) -	-	2.1	0	0	0	1	3	0	0.00	35
3/13	LITTLE ROCK (W, 6-0)	-	-	2.0	2	0	0	1	4	0	0.00	34
3/16	at Lipscomb (W, 9-7)	-	-	0.2	2	2	1	2	2	1	1.12	25
3/20	at #4 Ole Miss (L, 5-6)	-	-	1.0	0	0	0	2	0	0	1.00	18
3/27	KENTUCKY (L, 6-7)	-	-	1.2	1	1	1	1	3	1	1.69	22
4/2	at #1 Arkansas (L, 5-6)	-	-	0.2	0	0	0	1	0	0	1.59	19
4/11	#4 MISSISSIPPI STATE (L, 10-19)	-	-	0.1	0	0	0	2	1	0	1.54	14
4/21	JAX STATE (W, 8-7 [10])	-	-	2.0	1	1	1	0	2	1	1.98	31
5/1	at #20 Georgia (W, 9-7)	-	-	1.0	1	0	0	1	1	0	1.84	21
5/7	LSU (L, 6-9)	-	-	0.2	0	0	0	0	1	0	1.76	8
5/12	at Samford ()	-	-	1.0	1	1	1	2	1	0	2.20	27
5/15	TEXAS A&M (L, 9-11)	-	-	0.2	0	0	0	0	1	0	2.12	8
5/18	NORTH ALABAMA (W, 14-6)	W	-	2.1	3	0	0	1	4	0	1.86	48
5/22	at Missouri (L, 6-7)	-	-	1.2	1	0	0	0	4	0	1.71	31

2022 - JUNIOR YEAR											
Date Opp (Res.)	DEC	QS	IΡ	Н	R	ER	BB	50	HR	ERA	NP
2/10 vs #12 Toyas Tosh (M/ 2 1)	С		2 0	0	0	0	0	1	0	0.00	10

PARKER CARLSON'S CAREER APPEARANCES

2022 -	FRESHMAN YEAR											
Date	Opp (Res.)	DEC	QS	IΡ	Н	R	ER	BB	50	HR	ERA	NP
2/23	TROY (W, 13-1)	-	-	1.0	0	0	0	0	1	0	0.00	8

KONNER COPELAND'S CAREER APPEARANCES

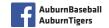
KONNER COPELAND 3 CAREER APPEARANCES												
*-Star	ter											
2021 - FRESHMAN YEAR AT PENSACOLA STATE												
Date	Opp (Res.)	DEC	QS	ΙP	Н	R	ER	BB	50	HR	ERA	NP
1/22	vs. Seminole State (L, 6-7)	-	-	3.0	2	0	0	1	2	0	0.00	
1/30	vs. Coastal Alabama - Br (W, 4-0)) S	-	1.0	0	0	0	0	0	0	0.00	
2/8	LURLEEN B. WALLACE (L, 2-3)	-	-	2.0	0	0	0	2	5	0	0.00	
2/21	at Delgado (L, 1-2)	-	-	4.2	1	0	0	1	8	0	0.00	
2/27	*COASTAL ALABAMA - BM (W, 11-0)	W	Χ	6.0	2	0	0	2	7	0	0.00	
3/6	*DELGADO (W, 2-1)	W	Χ	6.0	4	1	1	1	8	1	0.40	
3/20	*at Chipola (W, 15-5)	W	-	3.1	11	4	3	0	6	0	1.38	
4/3	*TALLAHASSEE (W, 9-0)	W	Χ	7.0	1	0	0	1	8	0	1.09	
4/11	*GULF COAST STATE (W, 5-3)	W	Χ	6.0	4	3	2	2	9	0	1.38	
4/23	*at Gulf Coast State (W, 10-2)	W	Χ	6.0	9	2	1	2	9	0	1.40	
4/30	*at NW Florida State (W, 4-0)	W	Χ	7.0	3	0	0	2	12	0	1.21	
5/6	*vs. Miami Dade (L, 5-9)	L	-	5.0	6	4	4	2	7	0	1.74	





2022 AUBURN BASEBALL GAME NOTES

	1 2/24 · · · · · · · · · · · · · · · · · · ·
*-Starter	3/21 at #4 Ole Miss (L, 11-19) 0.0 2 3 2 3 0 0 36.00 22 3/27 KENTUCKY (L, 4-6) 1.0 0 0 0 0 1 0 27.00 10
2019 - FRESHMAN YEAR	4/13 at #20 Georgia Tech (W, 7-3) 0.1 1 1 1 2 1 0 27.00 15
Date Opp (Res.) DEC QS IP H R ER BB SO HR ERA NP 2/16 GEORGIA SOUTHERN (L, 5-7) 1.0 1 1 1 1 0 1 9.00 21	4/21 JAX STATE (W, 8-7 [10]) W - 1.0 0 0 0 1 0 0 21.94 9 5/12 at Samford (L, 1-6) - 1.0 2 1 1 0 1 0 19.89 23
2/20 *ALABAMA A&M (W, 10-2) 3.0 2 2 0 2 3 0 2.25 46	5/18 NORTH ALABAMA (W, 14-6) 0.2 1 1 1 3 1 0 19.29 35
3/2 CINCINNATI (W, 9-5) - 1.2 0 0 0 0 1 0 1.59 14 3/5 UT MARTIN (W, 15-9) - 2.2 2 3 0 3 0 0 1.08 42	NATE LARUE'S CAREER APPEARANCES
3/9 UTSA (W, 8-3) 1.0 0 0 0 1 0 0 0.96 17	2021 - SOPHOMORE YEAR
3/16 #21 TENNESSEE (W, 5-2) W - 3.2 2 1 1 2 3 0 1.38 63 3/23 at #4 Mississippi State (L, 2-15) 3.2 4 1 1 3 3 0 1.62 67	Date Opp (Res.) DEC QS IP H R ER BB SO HR ERA NP 4/21 JAX STATE (W, 8-7 [10]) 1.0 1 1 0 1 1 9.00 17
3/30 *at South Carolina (L, 0-4) L - 5.0 3 2 2 4 4 1 2.08 88	
4/5 *#9 ARKANSAS (L, 6-9) 3.1 3 3 2 4 4 0 2.52 76 4/9 JACKSONVILLE STATE (L, 6-11) 0.0 0 1 1 2 0 0 2.88 15	2022 - JUNIOR YEAR Date Opp (Res.) DEC QS IP H R ER BB SO HR ERA NP
4/13 *at #12 Texas A&M (W, 7-0) W X 6.0 4 0 0 3 4 0 2.32 93	2/23 TROY (W, 13-1) 1.0 2 0 0 0 1 0 0.00 17
4/20 *#17 OLE MISS (W, 6-5) - 4.2 5 3 3 2 6 2 2.78 79 4/26 *at #4 Vanderbilt (L, 5-9) L - 1.2 4 4 2 2 1 1 3.13 37	HAYDEN MULLINS' CAREER APPEARANCES
5/4 *ALABAMA (L, 6-7) 3.0 3 2 2 2 3 0 3.35 61	2020 - FRESHMAN YEAR
5/11 #7 GEORGIA (L, 8-10) 0.2 0 0 0 0 1 0 3.29 4 5/14 *NORTH ALABAMA (W, 8-7) 1.1 3 4 4 3 1 0 4.04 36	Date Opp (Res.) DEC QS IP H R ER BB SO HR ERA NP 2/16 ILLINOIS-CHICAGO (W, 14-0) 1.0 1 0 0 0 1 0 0.00 13
5/17 at #20 LSU (L, 1-5) - 1.0 1 1 1 1 0 4.15 16	2/23 UCF (L, 2-12) - 1.2 2 3 3 1 4 1 10.12 38
5/18 at #20 LSU (W, 5-4) 0.1 0 0 0 0 0 4.12 3 5/22 vs. #2 Vanderbilt (L. 1-11) 0.1 2 2 2 0 1 0 4.50 17	2/26 ALABAMA A&M (W, 12-6) W - 1.1 0 0 0 0 2 0 6.75 14 3/1 WRIGHT STATE (W, 6-0) - 0.2 0 0 0 2 1 0 5.79 18
5/22 vs. #2 Vanderbilt (L, 1-11) - 0.1 2 2 2 0 1 0 4.50 17 5/23 vs. #17 LSU (L, 3-4) - 0.0 0 0 0 0 0 4.50 2	3/1 WRIGHT STATE (W, 6-0) 0.2 0 0 0 2 1 0 5.79 18 3/11 W0FFORD (L, 3-4) 2.2 1 0 0 3 2 0 3.68 52
2020 CORLIGMORE VEAR	2021 CORLIOMORE VEAR
<u>2020 - SOPHOMORE YEAR</u> Date Opp (Res.) DEC QS IP H R ER BBSO HR ERA NP	2021-SOPHOMORE YEAR Date Opp (Res.) DEC QS IP H R ER BB SO HR ERA NP
2/16 ILLINOIS-CHICAGO (W, 14-0) 2.0 2 0 0 0 3 0 0.00 34	2/20 PRESBYTERIAN (W, 6-1) W - 1.0 2 0 0 1 2 0 0.00 29
2/25 *ALABAMA A&M (W, 10-0) W - 4.0 5 0 0 0 3 0 0.00 60 3/10 *GEORGIA TECH (L, 2-6) L - 2.0 4 3 2 1 1 0 2.25 42	2/24 ALABAMA A&M (W, 33-0) 1.0 0 0 0 0 2 0 0.00 17 2/26 vs. #25 Oklahoma (L, 3-4 [10]) 0.0 1 0 0 1 0 0 0.00 10
	3/6 #18 BOSTON COLLEGE (W, 16-1) 2.0 0 0 0 1 4 0 0.00 31
2021 - JUNIOR YEAR Date Opp (Res.) DEC QS IP H R ER BB SO HR ERA NP	3/9 at UAB (W, 6-5) W - 4.0 2 1 0 0 8 0 0.00 56 3/14 LITTLE ROCK (L, 6-12) 3.0 3 1 1 0 3 0 0.82 34
2/19 PRESBYTERIAN (W, 14-3) 1.0 2 0 0 0 1 0 0.00 15	4/11 #4 MISSISSIPPI STATE (L, 10-19) 0.1 2 2 2 1 0 0 2.38 18
2/21 PRESBYTERIAN (W, 2-1 [10]) - 2.1 2 1 1 1 3 0 2.70 38 2/27 vs. Baylor (L, 6-12) - 1.2 5 5 5 3 2 0 10.80 58	2022 - IUNIOR YEAR
3/5 #18 BOSTON COLLEGE (L, 2-8) 1.2 1 3 2 1 3 1 10.80 34	Date Opp (Res.) DEC QS IP H R ER BB SO HR ERA NP
3/9 at UAB (W, 6-5) - 0.0 1 3 3 2 0 0 14.85 17 3/14 LITTLE ROCK (L, 6-12) - 0.2 2 0 0 0 0 13.50 9	2/18 vs. Oklahoms (L, 0-3) L - 2.0 2 3 3 2 0 1 13.50 36 2/23 TROY (W. 13-1) W - 2.0 1 0 0 0 2 0 5.75 29
3/20 at #4 Ole Miss (L, 5-6) 2.1 3 0 0 3 3 0 10.24 47	2/23 TROT (VV. 13-1)
3/27 KENTUCKY (L, 4-6) - 2.1 1 0 0 1 2 0 8.25 36 4/2 at #1 Arkansas (L, 5-6) - 0.0 0 0 0 1 0 0 8.25 5	TOMMY SHEEHAN'S CAREER APPEARANCES *-Starter
4/11 #4 MISSISSIPPI STATE (L, 10-19) 1.0 2 3 3 0 1 1 9.69 18	2018 - FRESHMAN YEAR AT NOTRE DAME
4/21 JAX STATE (W, 8-7 [10]) 1.0 1 1 1 1 0 9.64 22 5/7 LSU (L, 6-9) 0.1 0 0 0 0 0 9.42 4	Date Opp (Res.) DEC QS IP H R ER BB SO HR ERA NP 2/17 *at LSU (W, 10-5) W - 5.0 6 4 4 3 2 1 7.20 75
5/12 at Samford (L, 1-6) - 1.0 1 0 0 0 2 0 8.80 16	2/17 at L30 (W, 10-3)
5/15 TEXAS A&M (L, 9-11) 0.0 0 0 0 1 0 0 8.80 6 5/18 NORTH ALABAMA (W. 14-6) 2.0 1 0 0 1 1 0 7.79 22	3/3 *vs. Seton Hall (W, 9-8) 1.1 1 4 3 4 2 0 7.15 40 3/10 *at Miami (L, 0-9) L X 6.0 4 2 2 2 2 1 5.71 81
5/18 NORTH ALABAMA (W, 14-6) - 2.0 1 0 0 1 1 0 7.79 22 5/20 at Missouri (W, 15-6) - 0.2 2 2 2 2 1 0 8.50 30	3/10 *at Miami (L, 0-9) L X 6.0 4 2 2 2 2 1 5.71 81 3/17 *at Florida State (L, 4-6) - 4.1 2 2 1 5 1 0 4.98 85
	3/24 *WAKE FOREST (W, 7-6) 4.0 5 4 4 4 2 1 5.61 73
2022 - SENIOR YEAR Date Opp (Res.) DEC QS IP H R ER BB SO HR ERA NP	3/31 *at Duke (L, 3-6) L - 6.0 5 4 3 3 0 0 5.40 93 4/8 *CLEMSON (L, 3-6) L - 6.0 6 6 6 3 3 3 5.97 105
2/23 TROY (W, 13-1) 1.0 1 0 0 1 2 0 0.00 26	
2/25 TROT (W, 15-1) 1.0 T 0 0 T 2 0 0.00 26	4/14 *at NC State (L, 2-12) L - 4.2 8 6 6 2 1 0 6.59 95
, , , , , , , , , , , , , , , , , , , ,	4/25 *VALPARAISO (W, 6-5) W X 6.0 4 1 1 3 4 1 5.96 95
JOSEPH GONZALEZ'S CAREER APPEARANCES *-Starter	4/25 *VALPARAISO (W, 6-5) W X 6.0 4 1 1 3 4 1 5.96 95 5/1 *WESTERN MICHIGAN (W, 14-4) - 4.0 4 1 1 1 2 0 5.68 63 5/6 *PITTSBURGH (L, 7-8) - 4.0 6 4 4 2 3 0 5.91 77
JOSEPH GONZALEZ'S CAREER APPEARANCES *-Starter 2021 - FRESHMAN YEAR	4/25 *VALPARAISO (W, 6-5) W X 6.0 4 1 1 3 4 1 5.96 95 5/1 *WESTERN MICHIGAN (W, 14-4) 4.0 4 1 1 1 2 0 5.68 63 5/6 *PITTSBURGH (L, 7-8) 4.0 6 4 4 2 3 0 5.91 77 5/15 *at Northwestern (W, 19-10) 4.0 3 0 0 0 3 0 5.52 48
*-Starter 2021 - FRESHMAN YEAR Date Opp (Res.) DEC OS IP H R ER BB SO HR ERA NP 2/20 PRESBYTERIAN (W, 6-1) 1.0 2 0 0 0 1 0 0.00 12	4/25 *VALPARAISO (W, 6-5) W X 6.0 4 1 1 3 4 1 5.96 95 5/1 *WESTERN MICHIGAN (W, 14-4) - - 4.0 4 1 1 1 2 0 5.68 63 5/6 *PITTSBURGH (L, 7-8) - - 4.0 6 4 4 2 3 0 5.91 77 5/15 *at Northwestern (W, 19-10) - - 4.0 3 0 0 3 0 5.52 48 5/19 *at Louisville (L, 7-10) - - 2.1 4 3 3 0 0 5.74 58
*-Starter 2021 - FRESHMAN YEAR Date	4/25 *VALPARAISO (W, 6-5) W X 6.0 4 1 1 3 4 1 5.96 95 5/1 *WESTERN MICHIGAN (W, 14-4) 4.0 4 1 1 1 2 0 5.68 63 5/6 *PITTSBURGH (L, 7-8) 4.0 6 4 4 2 3 0 5.91 77 5/15 *at Northwestern (W, 19-10) 4.0 3 0 0 0 3 0 5.52 48 5/19 *at Louisville (L, 7-10) 2.1 4 3 3 3 0 0 5.74 58 2019 - SOPHOMORE YEAR AT NOTRE DAME
OSEPH GONZALEZ'S CAREER APPEARANCES Section Sectio	4/25 *VALPARAISO (W, 6-5) W X 6.0 4 1 1 3 4 1 5.96 95 5/1 *WESTERN MICHIGAN (W, 14-4) - - 4.0 4 1 1 1 2 0 5.68 63 5/6 *PITTSBURGH (L, 7-8) - - 4.0 6 4 4 2 3 0 5.91 77 5/15 *at Northwestern (W, 19-10) - - 4.0 3 0 0 0 3 0 0 5.52 48 5/19 *at Louisville (L, 7-10) - - 2.1 4 3 3 3 0 0 5.74 58 2019 - SOPHOMORE YEAR AT NOTRE DAME Date Opp (Res.) DEC 0S IP H R R BB 50 HR ERA NP 2/15 *at Arizona State (L, 1-10) L - 2.2 4 5 1 3 3 0 3.38 74
OSEPH GONZALEZ'S CAREER APPEARANCES STATE	4/25 *VALPARAISO (W, 6-5) W X 6.0 4 1 1 3 4 1 5.96 95 5/1 *WESTERN MICHIGAN (W, 14-4) - - 4.0 6 4 1 1 1 2 0 5.68 63 5/16 *PITTSBURGH (L, 7-8) - - 4.0 6 4 4 2 3 0 5.91 77 5/15 *at Northwestern (W, 19-10) - - 4.0 3 0 0 0 3 0 5.52 48 5/19 *at Louisville (L, 7-10) - - 2.1 4 3 3 0 0 5.74 58 2019 - SOPHOMORE YEAR AT NOTRE DAME Date Det Opp (Res.) DEC OS IP H R R B B S H R R N 215 R N 221 R N 221 *vs. Eastern Michigan (W, 11-3) W X 7.0 6 2 2 1 8 0 2.79 107
OSEPH GONZALEZ'S CAREER APPEARANCES Section Sectio	4/25 *VALPARAISO (W, 6-5) W X 6.0 4 1 1 3 4 1 5.96 95 5/1 *WESTERN MICHIGAN (W, 14-4) - - 4.0 4 1 1 1 2 0 5.68 63 5/6 *PITTSBURGH (L, 7-8) - - 4.0 6 4 4 2 3 0 5.91 77 5/15 *at Northwestern (W, 19-10) - - 4.0 3 0 0 0 3 0 0 5.52 48 5/19 *at Louisville (L, 7-10) - - 2.1 4 3 3 3 0 0 5.74 58 2019 - SOPHOMORE YEAR AT NOTRE DAME Date Opp (Res.) DEC 0S IP H R R BB 50 HR ERA NP 2/15 *at Arizona State (L, 1-10) L - 2.2 4 5 1 3 3 0 3.38 74
*-Starter *-Date Opp (Res.) *	4/25 *VALPARAISO (W, 6-5) W X 6.0 4 1 1 3 4 1 5.96 95 5/1 *WESTERN MICHIGAN (W, 14-4) - - 4.0 4 1 1 1 2 0 5.68 63 5/6 *PITTSBURGH (L, 7-8) - - 4.0 6 4 4 2 3 0 5.91 77 5/15 *at Northwestern (W, 19-10) - - 4.0 3 0 0 0 0 5.52 48 5/19 *at Louisville (L, 7-10) - - 2.1 4 3 3 0 0 5.74 58 2019 - SOPHOMORE YEAR AT NOTRE DAME Date Opp (Res.) DEC OS IP H R R R NP 2/15 *at Arizona State (L, 1-10) L - 2.2 4 5 1 3 3 0 3.38 74 2/21 *vs. Eastern Michigan (W, 11-3) W X 7.0
*-Starter 2021 - FRESHMAN YEAR Date	4/25 *VALPARAISO (W, 6-5) W X 6.0 4 1 1 3 4 1 5.96 95 5/1 *WESTERN MICHIGAN (W, 14-4) - - 4.0 4 1 1 1 2 0 5.68 63 5/6 *PITTSBURGH (L, 7-8) - - 4.0 6 4 4 2 3 0 5.91 77 5/15 *at Northwestern (W, 19-10) - - 4.0 3 0 0 0 5 5.52 48 5/19 *at Louisville (L, 7-10) - - 2.1 4 3 3 0 0 5.74 58 2019 - SOPHOMORE YEAR AT NOTRE DAME Date Opp (Res.) DEC QS IP H R R BB SO HR ERA NP 2/15 *at Arizona State (L, 1-10) L - 2.2 4 5 1 3 3 0 3.38 74 2/21 *vs. Eastern Michigan (W, 11-3) </td
*-Starter 2021 - FRESHMAN YEAR Date	4/25 *VALPARAISO (W, 6-5) W X 6.0 4 1 1 3 4 1 5.96 95 5/1 *WESTERN MICHIGAN (W, 14-4) - - 4.0 4 1 1 1 2 0 5.68 63 5/6 *PITTSBURGH (L, 7-8) - - 4.0 6 4 4 2 3 0 5.91 77 5/15 *at Northwestern (W, 19-10) - - 4.0 3 0 0 0 5.52 48 5/19 *at Louisville (L, 7-10) - - 4.0 3 0 0 5 0 5.52 48 5/19 *at Louisville (L, 7-10) - - 2.1 4 3 3 0 0 5.74 58 2019 - SOPHOMORE YEAR AT NOTRE DAME DEC QS IP H R R BB SO HR ERA NP 2/15 *at Arizona State (L, 1-10) L - 2.2 4 5 1 3 3
DSEPH GONZALEZ'S CAREER APPEARANCES	4/25 *VALPARAISO (W, 6-5) W X 6.0 4 1 1 3 4 1 5.96 95 5/1 *WESTERN MICHIGAN (W, 14-4) - - 4.0 4 1 1 1 2 0 5.68 63 5/6 *PITTSBURGH (L, 7-8) - - 4.0 6 4 4 2 3 0 5.91 77 5/15 *at Northwestern (W, 19-10) - - 4.0 3 0 0 0 0 5.52 48 5/19 *at Louisville (L, 7-10) - - 4.0 3 0 0 0 5.0 5.52 48 5/19 *at Louisville (L, 7-10) - - 2.1 4 3 3 0 0 5.72 48 5/19 *at Louisville (L, 7-10) - - 2.1 4 3 3 0 0 5.74 58 2019 - SOPHOMORE YEAR AT NOTRE DAME DEC OS IP H R R BB 50
*-Starter	4/25 *VALPARAISO (W, 6-5) W X 6.0 4 1 1 3 4 1 5.96 95 5/1 *WESTERN MICHIGAN (W, 14-4) - - 4.0 4 1 1 1 2 0 5.68 63 5/6 *PITTSBURGH (L, 7-8) - - 4.0 6 4 4 2 3 0 5.91 77 5/15 *at Northwestern (W, 19-10) - - 4.0 3 0 0 3 0 5.52 48 5/19 *at Louisville (L, 7-10) - - 4.0 3 0 0 5.74 58 2019 - SOPHOMORE YEAR AT NOTRE DAME DEC OS IP H R R BB 50 HR ERA NP 2/15 *at Airizona State (L, 1-10) L - 2.2 4 5 1 3 3 0 3.38 74 2/21 <t< td=""></t<>
*-Starter 2021 - FRESHMAN YEAR Date	4/25 *VALPARAISO (W, 6-5) W X 6.0 4 1 1 3 4 1 5.96 95 5/1 *WESTERN MICHIGAN (W, 14-4) - - 4.0 4 1 1 1 2 0 5.68 63 5/6 *PITTSBURGH (L, 7-8) - - 4.0 6 4 4 2 3 0 5.91 77 5/15 *at Northwestern (W, 19-10) - - 4.0 3 0 0 0 5.52 48 5/19 *at Louisville (L, 7-10) - - 4.0 3 0 0 5.0 5.52 48 5/19 *at Louisville (L, 7-10) - - 2.1 4 3 3 0 0 5.74 58 2019 - SOPHOMORE YEAR AT NOTRE DAME DEC QS IP H R R BR SO HR ERA NP 2/11 *vs. Eastern Michig
*-Starter	4/25 *VALPARAISO (W, 6-5) W X 6.0 4 1 1 3 4 1 5.96 95 5/1 *WESTERN MICHIGAN (W, 14-4) - - 4.0 4 1 1 1 2 0 5.68 63 5/6 *PITTSBURGH (L, 7-8) - - 4.0 6 4 4 2 3 0 5.91 77 5/15 *at Northwestern (W, 19-10) - - 4.0 3 0 0 3 0 5.52 48 5/19 *at Louisville (L, 7-10) - - 4.0 3 0 0 5.74 58 2019 - SOPHOMORE YEAR AT NOTRE DAME DEC QS IP H R R BB SO HR ERA NP 2/15 *at Airizona State (L, 1-10) L - 2.2 4 5 1 3 0 3.38 74 2/21 *at Sastern Michi
**Starter* **Starter* **Date	4/25 *VALPARAISO (W, 6-5) W X 6.0 4 1 1 3 4 1 5.96 95 5/1 *WESTERN MICHIGAN (W, 14-4) - - 4.0 4 1 1 1 2 0 5.68 63 5/6 *PITTSBURGH (L, 7-8) - - 4.0 6 4 4 2 3 0 5.91 77 5/15 *at Northwestern (W, 19-10) - - 4.0 3 0 0 0 5.91 77 58 2019 - SOPHOMORE YEAR AT NOTRE DAME DEC OS IP H R R BB 50 HR ERA NP 2/15 *at Arizona State (L, 1-10) L - 2.2 4 5 1 3 0 3.38 74 2/21 *vs. Eastern Michigan (W, 11-3) W X 7.0 6 2 2 1 8 0 2.79 107 <
DSEPH GONZALEZ'S CAREER APPEARANCES	4/25 *VALPARAISO (W, 6-5)
**Starter* **Starter* **Starter* **Date	4/25 *VALPARAISO (W, 6-5) W X 6.0 4 1 1 3 4 1 5.96 95 5/1 *WESTERN MICHIGAN (W, 14-4) - - 4.0 4 1 1 1 2 0 5.68 63 5/6 *PITTSBURGH (L, 7-8) - - 4.0 6 4 4 2 3 0 5.91 77 5/15 *at Northwestern (W, 19-10) - - 4.0 3 3 0 0 5.91 77 5/19 *at Louisville (L, 7-10) - - 4.0 3 3 0 0 5.52 48 2019 - SOPHOMORE YEAR AT NOTRE DAME DEC OS IP H R ER BB SO HR ERA NP 2/15 *at Arizona State (L, 1-10) L - 2.2 4 5 1 3 3 0 3.38 74 2/21 *vs. Eastern Michigan (W, 11-3) W X 7.0 6 2 2 1 8
DSEPH GONZALEZ'S CAREER APPEARANCES	4/25 *VALPARAISO (W, 6-5)
*-Starter *-Starter *-Starter *-Starter *-Starter *-Starter *-Date	A/25
**Starter **Starter **Starter **Date	4/25 *VALPARAISO (W, 6-5)
DSEPH GONZALEZ'S CAREER APPEARANCES Section Sectio	4/25 *VALPARAISO (W, 6-5)
*-Starter 2021 - FRESHMAN YEAR Date	4/25 *VALPARAISO (W, 6-5)
*-Starter *2021 - FRESHMAN YEAR Date Opp (Res.) DEC OS IP H R ER BB SO HR ERA NP 2/20 PRESBYTERIAN (W, 6-1) - - 1.0 2 0 0 1 0 0.00 12 2/24 ALABAMA A6M (W, 33-0) - - 1.0 0 0 0 0 2 2 0 0 0 2/25 Vs. #25 Oklahoma (L, 3-4 [10]) - - 1.1 4 1 1 0 0 0 0 2.70 25 3/9 *at UAB (W, 6-5) - - 5.0 1 1 1 0 7 0 2.16 60 3/14 LITTLE ROCK (L, 6-12) - - 0.2 2 1 1 0 0 0 3 3.00 12 3/19 at #4 Ole Miss (L, 0-1) L - 1.0 1 1 1 0 0 0 1 3.18 16 3/27 *KENTUCKY (L, 4-6) L - 4.0 8 5 5 2 4 0 5.28 71 4/31 *at #1 Arkanasa (L, 5-6 [10]) - - 5.0 2 2 2 5 1 0 0 4.87 86 4/11 *#4 MISSISSIPPI STATE (L, 10-19) L - 0.2 7 9 9 1 9 0 8.57 44 4/17 *at Alabama (L, 9-10) - - 3.1 4 3 3 0 0 0 9.27 29 4/21 JAX STATE (W, 8-7 [10]) - - 3.1 3 0 0 0 0 7.67 16 5/1 at #20 Georgia (W, 10-6 [14]) - - 1.0 2 0 0 0 0 7.67 16 5/1 at #20 Georgia (W, 9-7) - 2.2 3 2 2 0 0 7.13 51 5/12 at Samford (L, 1-6) - 1.0 0 0 0 0 0 0 0 6.75 9 5/14 TEXAS A6M (W, 5-4) - 1.0 0 0 0 0 0 0 0 6.75 9 5/15 TEXAS A6M (W, 8-5) W - 3.2 3 2 1 0 0 0 0 0 6.21 14 5/22 SOPHOMORE YEAR DEC OS IP H R ER BB SO HR ERA NP 2/29 SOPHOMORE YEAR DEC OS IP H R ER BB SO HR ERA NP 2/20 FRESHMAN YEAR DEC OS IP H R ER BB SO HR ERA NP 2/20 FRESHMAN YEAR DEC OS IP H R ER BB SO HR ERA NP 2/20 FRESHMAN YEAR DEC OS IP H R ER BB SO HR ERA NP 2/20 FRESHMAN YEAR DEC OS IP H R ER BB SO HR ERA NP 2/20 FRESHMAN YEAR DEC OS IP H R ER BB SO HR ERA NP 2/20 FRESHMAN YEAR DEC OS IP H R	4/25 *VALPARAISO (W, 6-5) W X 6.0 4 1 1 3 4 1 5.96 95 5/1 *WESTERN MICHIGAN (W, 14-4) - - 4.0 4 1 1 1 2 0 5.68 63 5/6 *PITTSBURGH (L, 7-8) - - 4.0 6 4 4 2 3 0 5.91 77 5/15 *at Northwestern (W, 19-10) - - 4.0 3 3 0 0 5.91 77 5/19 *at Louisville (L, 7-10) - - 2.1 4 3 3 0 0 5.74 58 2019 - SOPHOMORE YEAR AT NOTRE DAME DEC OS IP H R ER BB SO HR ERA NP 2/15 *at Arizona State (L, 1-10) L - 2.2 4 5 1 8 0 2.79 107 3/1 *ys. Eastern Michigan (W, 11-3) W X 7.0 6 2 2 1
DSEPH GONZALEZ'S CAREER APPEARANCES	4/25 *VALPARAISO (W, 6-5) W X 6.0 4 1 1 3 4 1 5.96 95 5/1 *WESTERN MICHIGAN (W, 14-4) - - 4.0 4 1 1 1 2 0 5.68 63 5/6 *PITTSBURGH (L, 7-8) - - 4.0 6 4 4 2 3 0 5.91 77 5/15 *at Northwestern (W, 19-10) - - 4.0 3 3 0 0 5.91 77 5/19 *at Louisville (L, 7-10) - - 2.1 4 3 3 0 0 5.91 77 2019 - SOPHOMORE YEAR AT NOTRE DAME DEC QS IP H R ER BB SO HR REA NP 2/15 *at Caristal (L, 1-10) L - 2.2 4 5 1 3 3 0 3.38 74 2/15 *at Wake Forest (W, 7-4) - - 5.2 8 4 3 2
*-Starter 2021 - FRESHMAN YEAR Date	4/25 *VALPARAISO (W, 6-5)
*-Starter 2021 - FRESHMAN YEAR DEC OS IP H R ER BB SO HR ERA NP	4/25 *VALPARAISO (W, 6-5) W X 6.0 4 1 1 3 4 1 5.96 95 5/1 *WESTERN MICHIGAN (W, 14-4) - - 4.0 4 1 1 1 2 0 5.68 63 63 5/68 *PITTSBURGCH (L, 7-8) - - 4.0 6 4 4 2 3 0 5.91 77 5/15 *at Northwestern (W, 19-10) - - 2.1 4 3 3 3 0 0 5.52 48 5/19 *at Louisville (L, 7-10) - - 2.1 4 3 3 3 0 0 5.74 58 5/19 *at Louisville (L, 7-10) - - 2.1 4 3 3 3 0 0 5.74 58
*-Starter 2021 - FRESHMAN YEAR DEC QS IP H R ER BB SO HR ERA NP	4/25
**Starter **Starter **Starter **Date	4/25 *VALPARAISO (W, 6-5) W X 6.0 4 1 1 3 4 1 5.96 95 5/1 *WESTERN MICHIGAN (W, 14-4) - - 4.0 4 1 1 1 2 0 5.68 63 63 5/68 *PITTSBURGCH (L, 7-8) - - 4.0 6 4 4 2 3 0 5.91 77 5/15 *at Northwestern (W, 19-10) - - 2.1 4 3 3 3 0 0 5.52 48 5/19 *at Louisville (L, 7-10) - - 2.1 4 3 3 3 0 0 5.74 58 5/19 *at Louisville (L, 7-10) - - 2.1 4 3 3 3 0 0 5.74 58





CARSON SKIPPER'S CAREER APPEARANCES *-Starter
DEC QS IP H R ER BB SO HR ERA NP
2020 - SOPHOMORE YEAR DEC QS IP H R ER BBSO HR ERA NP 2/15 ILLINOIS-CHICAGO (W, 7-3) 1.0 0 0 0 2 0 0.00 16 2/19 OAKLAND (W, 17-1) 2.0 2 0 0 2 0 0.00 28 2/22 UCF (L, 3-7) 1.1 1 0 0 2 0 0.00 20 2/25 ALABAMA A&M (W, 10-0) 1.0 0 0 0 2 0 0.00 11 2/28 WRIGHT STATE (W, 7-2) 1.0 0 0 0 1 1 0 0.00 14 3/8 CHICAGO STATE (W, 9-0) 1.0 0 0 0 1 2 0 0.00 16 3/10 GEORGIA TECH (L, 2-6) 1.2 2 1 1 1 0 1.00 37
Date Opp (Res.) DEC QS IP H R ER BB SO HR ERA NP
2022 - SENIOR YEAR Date Opp (Res.) DEC QS IP H R ER BB SO HR ERA NP 2/19 vs. #12 Texas Tech (W, 2-1) - - - 1.0 0 0 0 1 1 0 0.00 17
CARSON SWILLING'S CAREER APPEARANCES
DEC QS IP H R ER BB SO HR ERA NP
Date Opp (Res.) DEC QS IP H R ER BB SO HR ERA NP 2/20 vs. Kansas State (W, 12-1) - - - 1.0 0 0 0 0 1 0 0.00 15
GARRETT WADE'S CAREER APPEARANCES
*-Starter 2019 - FRESHMAN YEAR Date Opp (Res.) 2/16 GEORGIA SOUTHERN (L, 5-7) 2/20 ALABAMA A&M (W, 10-2) 3/6 *UT MARTIN (W, 2-0) 3/12 *at South Alabama (W, 6-3) **Note of the second content of

					@ <i>I</i>	۷U	BU	RNI	BA:	SEB.	ALL	
3/19	*at UAB (W, 13-5)	-	-	1.2	3	4	3	4	2	0	2.30	40
3/24	at #4 Mississippi State (L, 15-20) -	-	0.0	1	2	2	1	0	0	3.45	8
3/26	*vs. Alabama (L, 3-6)	-	-	3.2	4	3	2	5	4	0	3.72	69
4/2	*GEORGIA TECH (L, 3-9)	-	-	3.0	5	3	3	3	3	0	4.43	60
4/5	#9 ARKANSAS (L, 6-9)	-	-	1.0	1	0	0	1	2	0	4.24	17
4/9	*JACKSONVILLE STATE (L, 6-11)	-	-	3.0	6	5	5	3	2	0	5.47	66
4/18	*#17 OLE MISS (W, 7-4)	-	-	2.2	5	4	1	1	2	0	5.28	63
4/26	at #4 Vanderbilt (L, 2-5)	-	-	0.1	0	0	0	0	0	0	5.22	1
4/27	at #4 Vanderbilt (L, 5-9)	-	-	1.1	2	1	1	0	1	0	5.28	19
5/4	ALABAMA (L, 6-7)	-	-	1.2	0	0	0	2	3	0	5.01	31
5/7	UAB (L, 4-6)	-	-	1.0	0	0	00	0	1	0	4.86	15
2020 -	SOPHOMORE YEAR											
Date	Opp (Res.)	DEC	QS	ΙP	Н	R	ER	ВВ	รถ	HR	ERA	NP
2/19	OAKLAND (W, 17-1)	-	-	1.0	0	0	0	2	1	0	0.00	19
2/23	UCF (L. 2-12)	_	_	1.0	1	0	0	1	2	0	0.00	14
2/25	ALABAMA A&M (W. 10-0)	_	_	1.0	0	0	0	0	1	0	0.00	15
2/29	WRIGHT STATE (W, 20-6)	_	-	1.0	0	0	0	1	1	0	0.00	20
2022 - REDSHIRT JUNIOR YEAR												
Date	Opp (Res.)	DEC	os	ΙP	Н	R	ER	ВВ	sn	HR	ERA	NP
2/19	vs. #12 Texas Tech (W, 2-1)	-	-	0.1	0	1	1	2	1	0	27.00	15





SUPERLATIVES AND MISCELLANEOUS NOTES

STARTS BY POSITION					
STARTING PITCHE	R				
Tommy Sheehan	2	1-1			
Trace Bright	1	1-0			
Joseph Gonzalez	1	1-0			
CATCHER					
Ryan Dyal	2	1-1			
Jake Wyandt	2	2-0			
FIRST BASE					
Sonny DiChiara	4	3-1			
SECOND BASE					
Cole Foster	4	3-1			
THIRD BASE					
Garrett Farquhar	2	1-1			
Blake Rambusch	2	2-0			
SHORTSTOP					
Brody Moore	4	3-1			
LEFT FIELD					
Brayton Brown	2	2-0			
Bryson Ware	2	1-1			
CENTER FIELD					
Kason Howell	4	3-1			
RIGHT FIELD					
Blake Rambusch	2	1-1			
Josh Hall	1	1-0			
Bryson Ware	1	1-0			
DESIGNATED HITT	ER				
Ryan Dyal	2	2-0			
Cam Hill	1	0-1			
Nate LaRue	1	1-0			

2022 AUBURN & OPPONENT HIGHS					
TEAM BATTING	AUBURN	OPPONENT			
Runs in a game	13, vs. Troy (2/23)	3, Oklahoma (2/18)			
Runs in an inning	5, vs. K-State [5th] (2/20)	2, Oklahoma [7th] (2/18)			
Most Hits in a game	13, two times	5, Troy (2/23)			
Fewest Hits in a game	3, two times	3, two times			
Hits in an inning	4, vs. Troy [1st] (2/23)	2, three times			
2B in a game	2, two times	1, Oklahoma (2/18)			
3B in a game					
HR in a game	2, vs. Troy (2/23)	1, Oklahoma (2/18)			
SB in a game	2, two times	1, two times			
LOB in a game	17, vs. K-State (2/20)	8, Troy (2/23)			
K in a game	17, vs. K-State (2/20)	10, K-State (2/20)			
BB in a game	9, vs. K-State (2/20)	7, Texas Tech (2/19)			
DD 111 ~ 2~	2) taile 2000 (2): .,	// 16/100 / Carry (=, -,			
TEAM PITCHING	AUBURN	OPPONENT			
K in a game	10, vs. K-State (2/20)	17, K-State (2/20)			
BB in a game	7, vs. Texas Tech (2/19)	9, K-State (2/20)			
Pitchers used	6, vs. Troy (2/23)	7, Troy (2/23)			
Total Quality Starts					
TEAM FIELDING	AUBURN	OPPONENT			
Errors in a game	1, vs. K-State (2/20)	1, two times			
DP turned in a game	2, vs. Oklahoma (2/18)	2, Oklahoma (2/18)			
Dr tumeum a same	2, V5. Uklaliulla (2, 10,	Z, UKiailullia (Z/ 10)			
IND. BATTING	AUBURN	OPPONENT			
Hits in a game	3, Rambusch, two times	1, 15 times			
Runs in a game	4, Rambusch vs. KSU (2/20)	1, six times			
2B in a game	2, DiChiara vs. OU (2/18)	1, Muniz [OU] (2/18)			
3B in a game	<u></u>	<u></u>			
HR in a game	1, two times	1, Graham [OU] (2/18)			
RBI in a game	6, Ware vs. Troy (2/23)	2, Graham [OU] (2/18)			
XBH in a game	2, DiChiara, two times	1, two times			
SB in a game	2, Rambusch vs. Troy (2/23)	1, two times			
BB in a game	2, Dyal vs. Troy (2/23)	2, two times			
HBP in a game	2, DiChiara vs. KSU (2/20)	2, Crooks [OU] (2/18)			
K in a game	3, LaRue vs. KSU (2/20)	3, two times			
Hitting Streak	4, DiChiara				
Consec. G w/HR					
IND. PITCHING	AUBURN E two times	4, Birdsell [TTU] (2/19)			
K by a starter	5, two times				
K by a reliever	5, Armstrong vs. OU (2/18)	6, Ruebeck [KSU] (2/20)			
BB by a starter	3, two times	4, Birdsell [TTU] (2/19)			
BB by a reliever	2, three times	4, Ruebeck [KSU] (2/20)			
IP by a starter	5.0, two times	5.0, Bennett [OU] (2/18)			
IP by a reliever	4.0, Armstrong vs. OU (2/18)	4.0, Parrish [TTU] (2/19)			
MISCELLANEOUS	AUBURN				
Biggest comeback win					
Biggest blown lead loss					
Largest margin of victor	ry 12, vs. Troy (2/23)				
Largest martin of defea					

STARTS BY ORDER					
LEADOFF					
Blake Rambusch	4	3-1			
2ND SPOT					
Brody Moore	2	2-0			
Kason Howell	2	1-1			
3RD SPOT					
Sonny DiChiara	3	3-0			
Ryan Dyal	1	0-1			
CLEANUP					
Ryan Dyal	3	3-0			
Sonny DiChiara	1	0-1			
5TH SPOT					
Brody Moore	2	1-1			
Kason Howell	1	1-0			
Nate LaRue	1	1-0			
6TH SPOT					
Bryson Ware	3	2-1			
Kason Howell	1	1-0			
7TH SPOT					
Cole Foster	3	3-0			
Cam Hill	1	0-1			
8TH SPOT					
Brayton Brown	2	2-0			
Garrett Farquhar	1	1-0			
Cole Foster	1	0-1			
9TH SPOT					
Jake Wyandt	2	2-0			
Garrett Farquhar Josh Hall	1 1	0-1 1-0			
Jusii Hali	1	1-0			





3, vs. Oklahoma (2/18)

3,759, vs. Troy (2/23)

10.515, vs. Texas Tech (2/19)

9, four times

3:22, vs. K-State (2/20)

Largest martin of defeat

Shortest game, Time (9 inn) --Longest game, Innings

Longest game, Time (9 inn) 3:22, vs. K-State (2/20)

Longest game, Time

Largest crowd, Home

Largest crowd, Road

Largest crowd, Neutral



PITCHING NOTES

2022 BULLPEN BY NUM	IBERS
Total App	16
Saves/Opp	1/1
IR/IRS	4/2
BA Against	.121
ERA	1.71

SA	VES/OPP
Blake Burkhalter	. 1/1

INHERITED RUNNERS/S	CORED
John Armstrong	4/2

1ST BATTER FACED/RET	<u> CIRED</u>
Chase Allsup	1/1
John Armstrong	2/2
Jordan Armstrong	1/1
Mason Barnett	2/2
Blake Burkhalter	1/1
Parker Carlson	1/1
Brooks Fuller	1/1
Cade Granzow	1/0
Nate LaRue	1/1
Hayden Mullins	2/1
Carson Skipper	1/1
Carson Swilling	1/1
Garrett Wade	1/0

	RELIE	F ERA
Chase Allsup		0.00
John Armstrong		0.00
Jordan Armstrong		0.00
Mason Barnett		0.00
Blake Burkhalter		0.00
Parker Carlson		0.00
Brooks Fuller		0.00
Cade Granzow		0.00
Nate LaRue		0.00
Carson Skipper		0.00
Carson Swilling		0.00
Hayden Mullins		6.75
Garrett Wade		27.00

2022 Auburn Baseball Team Game-by-Game for Auburn (as of Feb 24, 2022) Pitching (All games)

Date	Opponent	ip	h	r	er	bb	SO	2b	3b	hr	wp	bk	hbp	dp	ibb	score	w-l	SV	era
Feb 18	vs Oklahoma	8.0	4	3	3	5	7	1	0	1	1	0	3	2	0	0-3	0-1	0	3.38
Feb 19	vs Texas Tech	9.0	3	1	1	7	8	0	0	0	1	0	1	1	0	2-1	1-1	1	2.12
Feb 20	vs Kansas State	9.0	3	1	0	3	10	0	0	0	0	0	0	1	0	12-1	2-1	1	1.38
Feb 23	TROY	9.0	5	1	1	4	7	0	0	0	1	0	0	0	0	13-1	3-1	1	1.29
Totals		35.0	15	6	5	19	32	1	0	1	3	0	4	4	0	27-6	3-1	1	1.29

AUBURN STARTING PITCHER BREAKDOWN

Starter	GS	Quality Starts	Run Support	RS/ Start	Auburn Record
Bright	1	0	11	11.0	1-0
Gonzalez	1	0	2	2.0	1-0
Sheehan	2	Ö	4	2.0	1-1

Auburn Ov	erall Ran	kings	Auburn SE	C-Only Ra	nkings
Category	Rank	No.	Category	Rank	No.
ERA	1.29	2nd	ERA		
Орр ВА	.135	1st	Орр ВА		
Hits Allowed	15	1st	Hits Allowed		
Walks	19	13th	Walks		
Strikeouts	32	12th	Strikeouts		

							AUI	BURN	PITC	HING B	REAKDO	NWC									
	W-L	ERA	IP	Н	R	ER	ВВ	K	HR	AVG	1	W-L	ERA	IP	Н	R	ER	ВВ	K	HR	AVG
STARTERS	2-0	0.64	14.0	7	2	1	9	12	0	.156	HOME	1-0	1.00	9.0	5	_1_	1	4	7	0	.156
RELIEVERS	1-1	1.71	21.0	8	4	4	10	20	1	.121	ROAD										
TOTALS	3-1	1.29	35.0	15	6	5	19	32	1	.135	NEUT.	2-1	1.38	26.0	10	5	4	15	25	1	.127





TEAM NOTES



HITTING NOTES

2 1	4UL	JI-	ніт	GAMES
2	3	4	5+	Total
3	-	-	-	3
-	2	-	-	2
1	-	-	-	1
1	-	-	-	1
1	-	-	-	1
1	-	-	-	1
1	-	-	-	1
	2	2 3 3 -	2 3 4 3	3

CAREER AUBUR	N M	1UL	JI-	HIT	GAME:
	2	3	4	5+	Total
Kason Howell	27	5	-	-	32
Brody Moore	17	5	2	-	24
Cam Hill	7	3	-	-	10
Bryson Ware	8	2	-	-	10
Garrett Farquhar	6	1	-	-	7
Josh Hall	5	1	-	-	6
Sonny DiChiara	3	-	-	-	3
Ryan Dyal	2	-	-	-	2
Nate LaRue	2	-	-	-	2
Brayton Brown	1	-	-	-	1
Cole Foster	2	-	-	-	2
Blake Rambusch	-	2	-	-	2

20	22 N	<u> 1UL</u>	<u> II-</u>	RBL	GAMES
	2	3	4	5+	Total
Brayton Brown	-	1	-	-	1
Sonny DiChiara	-	-	1	-	1
Ryan Dyal	-	1	-	-	1
Cole Foster	-	1	-	-	1
Kason Howell	1	-	-	-	1
Nate LaRue	1	-	-	-	1
Bryson Ware	-	-	-	1	1

CAREER AUBUR	N M	<u>IUL</u>	JI-	RBI	GAMES
	2	3	4	5+	Total
Brody Moore	10	-	-	1	11
Kason Howell	4	6	-	1	11
Bryson Ware	4	-	2	1	7
Cam Hill	2	3	1	-	6
Brayton Brown	2	2	-	-	4
Ryan Dyal	2	1	-	-	3
Garrett Farquhar	1	1	1	-	3
Josh Hall	1	1	-	-	2
Nate LaRue	2	-	-	-	2
Sonny DiChiara	-	-	1	-	1
Cole Foster	-	1	-	-	1
Bobby Peirce	1	-	-	-	1

CARE	ER AUE	URN START
	Career	Consec
Kason Howell	128	52
Brody Moore	71	8
Bryson Ware	40	•
Cam Hill	31	
Ryan Dyal	26	4
Garrett Farquhar	17	-
Nate LaRue	14	-
Brayton Brown	13	2
Josh Hall	11	•
Cole Foster	8	4
Sonny DiChiara	4	4
Blake Rambusch	4	4
Jake Wyandt	2	•

Auburn Ove	erall SEC	Rankings	Auburn S	EC-Only Ra	nkings
Category	Rank	No.	Category	Rank	No.
Avg.	.252	12th	Avg.		
Hits	32	12th	Hits		
2B	5	T-10th	2B		
HR	2	14th	HR		
BB	20	T-9th	BB		

		2022 AUBURN HOM	E RUNS			
No.	Player (#)	Opponent (Date)	On (Outs	Inn.	Pitcher
1	Ware (1)	Troy (2/23)	3 :	2	1	Fletcher (R)
2	DiChiara (1)	Troy (2/23)	2 ′	1	2	Pettys (L)

		1	1
Brayton Brown	-	1	3
Sonny DiChiara	4	4	4
Ryan Dyal	2	2	4
Garrett Farquhar	-	-	3
Cole Foster	1	1	3
Josh Hall	2	1	4
Cam Hill	-	-	4
Kason Howell	1	1	6
Nate LaRue	1	1	2
Brody Moore	3	3	8
Bobby Peirce	_	_	1
Blake Rambusch		2	1
Bryson Ware	1	1	6
AUBURN REAC	UEN B	VCE C.	TDEAKS
			Career
Mike Bello	-	1	1
Brayton Brown	2	2	4
Ryan Dyal	3	3	12
Sonny DiChiara	4	4	4
Garrett Farquhar	-	1	4
Cole Foster	3	3	5
Josh Hall	2	3 1	5 5
Cam Hill			
	-	-	8
Kason Howell	2	2	17
Mason Land	-	1	1
Nate LaRue	5	1	5
Brody Moore	4	4	11
Bobby Peirce	-	-	1
		2	2
Blake Rambusch			
Bryson Ware	1	1	6
			6 1
Bryson Ware Jake Wyandt	1	1	
Bryson Ware Jake Wyandt Player	1 -	1 1 BU	1 NT HITS No.
Bryson Ware Jake Wyandt	1 -	1 1 BU	1 NT HITS No.
Bryson Ware Jake Wyandt Player TOTAL	1 -	1 1 BU	1 <u>NT HITS</u> <u>No.</u> 0
Bryson Ware Jake Wyandt Player TOTAL	1 -	1 1 BU	1 NT HITS No o
Bryson Ware Jake Wyandt Player TOTAL	1 -	1 1 BU	1 NT HITS No o BUNTS No.
Bryson Ware Jake Wyandt Player TOTAL	1 -	1 1 BU SAC	1 NT HITS No 0 BUNTS No 0
Bryson Ware Jake Wyandt Player TOTAL	1 -	1 1 BU SAC	1 NT HITS No o BUNTS No.
Bryson Ware Jake Wyandt Player TOTAL Player TOTAL	1 -	1 1 BU SAC	1 NT HITS No. SBUNTS No. No. AC FLIES
Bryson Ware Jake Wyandt Player TOTAL Player TOTAL Player Nate LaRue	1 -	1 1 BU SAC	1 NT HITS No. SBUNTS No. AC FLIES No. 2
Bryson Ware Jake Wyandt Player TOTAL Player TOTAL Player Nate LaRue Sonny DiChiara	1 -	1 1 BU SAC	1 NT HITS No. BUNTS No. AC FLIES No.
Bryson Ware Jake Wyandt Player TOTAL Player TOTAL Player Sonny DiChiara Kason Howell	1 -	1 1 BU SAC	1 NT HITS NO 0 SBUNTS NO 0 AC FLIES NO 2 1
Bryson Ware Jake Wyandt Player TOTAL Player TOTAL Player Nate LaRue Sonny DiChiara	1 -	1 1 BU SAC	1 NT HITS NO 0 SBUNTS NO 0 AC FLIES NO 2 1
Bryson Ware Jake Wyandt Player TOTAL	OUTF	1 1 SAU	1 NT HITS No 0 S BUNTS No 0 AC FLIES No 2 1 4 ASSISTS
Bryson Ware Jake Wyandt Player TOTAL	1 -	1 1 SAC	1 NT HITS No. S BUNTS No. C FLIES No. 1 ASSISTS No.
Bryson Ware Jake Wyandt Player TOTAL Player TOTAL Nate LaRue Sonny DiChiara Kason Howell TOTAL Player Bryson Ware	OUTF	1 1 SA(1 NT HITS No 0 S BUNTS No 0 AC FLIES No 1 1 4 ASSISTS No 1
Bryson Ware Jake Wyandt Player TOTAL	OUTF	1 1 SA(1 NT HITS No 0 S BUNTS No 0 AC FLIES No 1 1 4 ASSISTS No 1
Bryson Ware Jake Wyandt Player TOTAL Player TOTAL Nate LaRue Sonny DiChiara Kason Howell TOTAL Player Bryson Ware TOTAL	OUTF	1 1 SAC	1 NT HITS NO. S BUNTS NO. AC FLIES NO. 4 ASSISTS NO. 1 CH HITS
Bryson Ware Jake Wyandt Player TOTAL Player TOTAL Nate LaRue Sonny DiChiara Kason Howell TOTAL Player Bryson Ware TOTAL	OUTF	1 1 SAC	1 NT HITS NO 0 EBUNTS NO 2 1 1 4 ASSISTS NO 1

AUBURN HITTING STREAKS

Mike Bello

Current '22 Career

	AUBURN CAREER HOME RUN BREAKDOWN														
	1R	2R	3R	GS	Career	Home	Road	Last							
Brown	2		1		3	2	1	3/21/21							
DiChiara			1		1	1	0	2/23/21							
Dyal	2	1			3	2	1	5/7/21							
Hill	2	2		1	5	5		4/25/21							
Howell	4	3	1		8	2	6	5/20/21							
LaRue	2				2	2		5/18/21							
Moore	1	1			2	1	1	4/1/21							
Ware	2	4		1	7	5	2	2/23/22							



9 Farquhar Wyandt Hall

Wyandt



SP Sheehan Gonzalez Bright Sheehan

									@At
			AUBUR	N 2022 GA	ME-BY-GA	ME STARTI	NG LINEU	PS	
DATE		1	. 2	3	4	. 5	6	7	_ 8
2/18 2/19	vs. Oklahoma vs. Texas Tech	Rambusch Rambusch	Howell Moore	Dyal DiChiara	DiChiara Dyal	Moore Howell	Ware Ware	Hill Foster	Foster Farquhar
2/20	vs. Kansas State	Rambusch	Moore	DiChiara	Dyal	LaRue	Howell	Foster	Brown
2/23	Troy	Rambusch	Howell	DiChiara	Dyal	Moore	Ware	Foster	Brown
2/25	Yale	Rambusch	HOWEH	Dicinara	Dyai	Modre	vvaic	1 03161	DIOWII
2/26	Yale								
2/27	Yale								
3/1	Alabama State								
3/2	UAB								
3/4	Rhode Island								
3/5	Rhode Island - Gm 1								
3/5	Rhode Island - Gm 2 Rhode Island								
3/6 3/8	vs. Tennessee Tech								
3/0 3/11	Middle Tennessee								
3/12	Middle Tennessee								
3/13	Middle Tennessee								
3/15	Kennesaw State								
3/17	Ole Miss*								
3/18	Ole Miss*								
3/19	Ole Miss*								
3/22 3/25	vs. South Alabama at Texas A&M*								
3/25	at Texas AGM*								
3/27	at Texas A&M*								
3/29	Jacksonville State								
3/31	at LSU*								
4/1	at LSU*								
4/2	at LSU*								
4/5	at UAB								
4/8 4/9	Vanderbilt* Vanderbilt*								
4/10	Vanderbilt*								
4/12	Samford								
4/14	at Mississippi State*								
4/15	at Mississippi State*								
4/16	at Mississippi State*								
4/19	Alabama State								
4/22	South Carolina*								
4/23	South Carolina*								
4/24 4/26	South Carolina* at Jacksonville State								
4/29	at Tennessee*								
4/30	at Tennessee*								
5/1	at Tennessee*								
5/6	Arkansas*								
5/7	Arkansas*								
5/8	Arkansas*								
5/10	at Troy								
5/19	at Kentucky*								
5/20	at Kentucky*								
5/21	at Kentucky*								
5/20	at Kentucky*								

^{* -} SEC Game





AUBURN 2021 GAME-BY-GAME STARTERS		2022 AUBURN BASE	BALL GAME	NOTES								
Mathematical Math				AU	BURN 202	1 GAME-I	BY-GAME ST	ARTERS				
2,000 2,000 3,00	DATE	NPP	SP						I F	ſF	RF	DH
2,19 Sx. Each E												
2/20 S. Kansas State Bright Dyal DiChiara Foster Rambusch Moore Brown Howell Hall LaRue LaRu												
Transport Tran		vs. Kansas State			DiChiara		Rambusch	Moore	Brown	Howell	Hall	,
2/25 Vale	2/23	Troy	Sheehan		DiChiara	Foster	Rambusch	Moore	Brown	Howell	Ware	Dyal
2/22 Vale 3/2 Labama State 3/3 Rhode Island 3/5 Rhode Island - Cm 1 3/6 Rhode Island - Cm 2 3/6 Rhode Island - Cm 2 3/7 Rhode Island - Cm 2 3/8 vs. Tennessee Teth 3/11 Middle Tennessee 3/12 Middle Tennessee 3/13 Middle Tennessee 3/13 Middle Tennessee 3/14 Middle Tennessee 3/15 Kennesse State 3/17 Le Miss* 3/18 Le Miss* 3/18 Le Miss* 3/19 Le Miss* 3/19 Le Miss* 3/10 Le Miss* 3/10 Le Miss* 3/12 at Texas A6M* 3/12 at Texas A6M* 3/13 at Texas A6M* 3/14 at LSU* 4/12 at LSU* 4/12 at LSU* 4/14 at LSU* 4/19 Vanderbilt* 4/19 Vanderbilt* 4/10 Vanderbilt* 4/10 Albama State 4/12 at Missispip State* 4/12 at Missispip State* 4/13 Albama* State 4/14 South Carolina* 4/15 Albama* State 4/15 Albama* State 4/16 Albama* State 4/19 Albama* State 4/10 Albama* State 5/11 Albama* State 5/12 Albama* State 5/13 Albama* State 5/14 Albama* State 5/15 Albama* State 5/16 Albama* State 5/17 Albama* State 5/18 Albama* State 5/18 Albama* State 5/19 Albama* State 5/10 Albama* State 5/11 Albama* State 5/12 Albama* State 5/13 Albama* State 5/14 Albama* State 5/15 Albama* State 5/16 Albama* State 5/17 Albama* State 5/18 Albama* State 5/19 Albama* State 5/10 Albama* State 5/10 Albama* State 5/11 Albama* State 5/12 Albama* State 5/13 Albama* State 5/14 Albama* State 5/15 Albama* State 5/16 Albama* State 5/17 Albama* State 5/18 Albama* State 5/19 Albama* State 5/10 Albama* State 5/10 Albama* State 5/11 Albama* State 5/12 Albama* State 5/13 Albama* State 5/14 Albama* Stat				,								,
	2/26	Yale										
JAB	2/27	Yale										
3,4 Rhode Island	3/1	Alabama State										
Shode Island - Cm 1	3/2	UAB										
Section Sect	3/4	Rhode Island										
Rhode Island	3/5	Rhode Island - Gm 1										
3/8 vs. Tennessee Tech	3/5	Rhode Island - Gm 2										
Middle Tennessee Miss* Middle Tennessee												
3/13 Middle Tennessee 3/15 Kennesaw State 3/17 Ole Miss* 3/18 Ole Miss* 3/19 Ole Miss* 3/19 Ole Miss* 3/19 Ole Miss* 3/19 Ole Miss* 3/22 vs. South Alabama 3/25 at Texas AEM* 3/26 at Texas AEM* 3/27 at Texas AEM* 3/27 at Texas AEM* 3/28 jacksonville State 4/1 at LSU* 4/1 at LSU* 4/2 at LSU* 4/3 at UAB 4/4 at Mississippi State* 4/9 Vanderbilt* 4/9 Vanderbilt* 4/10 Vanderbilt* 4/10 Vanderbilt* 4/10 Samford 4/14 at Mississippi State* 4/15 at Mississippi State* 4/16 at Mississippi State* 4/18 South Carolina* 4/22 South Carolina* 4/23 South Carolina* 4/24 at Tennessee* 4/25 at Tennessee* 4/26 at Jennessee* 4/27 Arkansas* 4/28 Alabama* 5/10 Alabama* 5/11 Alabama* 5/12 Alabama* 5/11 Alabama* 5/12 Alabama* 5/11 Alabama* 5/12 Alabama* 5/11 Alabama* 5/12 Alabama* 5/12 Alabama* 5/13 Alabama* 5/14 Alabama* 5/15 Alabama* 5/16 Alabama* 5/17 Alabama* 5/18 Alabama* 5/10 Alabama* 5/10 Alabama* 5/11 Alabama* 5/11 Alabama* 5/12 Alabama* 5/12 Alabama* 5/12 Alabama* 5/13 Alabama* 5/14 Alabama* 5/15 Alabama* 5/16 Alabama* 5/17 Alabama* 5/18 Alabama* 5/18 Alabama* 5/19 Alabama* 5/10 Alabama* 5/10 Alabama* 5/10 Alabama* 5/10 Alabama* 5/10 Alabama* 5/11 Alabama* 5/12 Alabama* 5/12 Alabama* 5/12 Alabama* 5/13 Alabama* 5/14 Alabama* 5/15 Alabama* 5/16 Alabama* 5/17 Alabama* 5/18 Alabama* 5/18 Alabama* 5/18 Alabama* 5/19 Alabama* 5/10 Alab												
3/13 Middle Tennessee 3/15 Kennesaw State 3/17 Ole Miss* 3/18 Ole Miss* 3/19 Ole Miss* 3/20 Example Miss Abma 3/21 Start Exas Abm* 3/22 at Texas Abm* 3/23 at Texas Abm* 3/24 at Texas Abm* 3/27 at Texas Abm* 3/29 Jacksonville State 3/31 at LSU* 4/1 at LSU* 4/2 at LSU* 4/3 at UAB 4/4 Vanderbilt* 4/10 Vanderbilt* 4/10 Vanderbilt* 4/10 Vanderbilt* 4/10 Vanderbilt* 4/10 Sampford 4/14 at Mississippi State* 4/15 at Mississippi State* 4/16 at Mississippi State* 4/19 South Carolina* 4/23 South Carolina* 4/24 South Carolina* 4/25 Alabama State 4/26 Arkansas* 4/30 at Tennessee* 4/30 at Tennessee* 4/30 at Tennessee* 4/31 Alabama* 5/14 Alabama* 5/15 Alabama* 5/17 at Samford 4 Intertucky* 5/20 at Kentucky* 5/20 at Kent												
3/15 Kennesaw State 3/18 Ole Miss* 3/19 Ole Miss* 3/19 Ole Miss* 3/22 vs. South Alabama 3/23 at Texas A6M* 3/25 at Texas A6M* 3/27 at Texas A6M* 3/28 at LSU* 4/1 at LSU* 4/2 at LSU* 4/3 at UAB 4/8 Vanderbilt* 4/9 Vanderbilt* 4/10 vanderbilt* 4/10 at Mississippi State* 4/1 at Mississippi State* 4/1 at Mississippi State* 4/2 at Mississippi State* 4/3 at Mississippi State* 4/4 at Mississippi State* 4/5 at Mississippi State* 4/1 at Mississippi State* 4/1 at Mississippi State* 4/2 South Carolina* 4/2 South Carolina* 4/2 South Carolina* 4/2 at Jennessee* 4/3 at Tennessee* 4/4 at Mississiphi State 4/5 Arkansa* 4/6 Arkansa* 4/7 Arkansa* 4/8 Arkansa* 5/10 Atkansa* 5/11 Alabama* 5/12 Alabama* 5/12 Alabama* 5/13 Alabama* 5/14 Alabama* 5/15 Alabama* 5/16 Atkansa* 5/17 Alabama* 5/18 Alabama* 5/19 Atkentucky* at Kentucky*												
3/17 Ole Miss* 3/18 Ole Miss* 3/19 Ole Miss* 3/20 Vis. South Alabama 3/21 At Texas AEM* 3/22 At Texas AEM* 3/23 At Texas AEM* 3/24 At Texas AEM* 3/25 At Texas AEM* 3/27 At Texas AEM* 3/28 Jacksonville State 3/29 At Texas AEM* 4/1 At LSU* 4/1 At LSU* 4/2 At LSU* 4/3 At UAB 4/4 Vanderbilt* 4/9 Vanderbilt* 4/10 At Mississippi State* 4/14 At Mississippi State* 4/15 At Mississippi State* 4/16 At Mississippi State* 4/16 At Mississippi State* 4/16 At Mississippi State* 4/10 Alabama State 4/22 South Carolina* 4/23 At Tennessee* 4/30 At Tennessee* 4/30 At Tennessee* 4/30 At Tennessee* 5/3 Atkansas* 5/4 Atkansas* 5/10 At Tennessee* 5/11 Alabama* 5/12 Alabama* 5/12 At Sourtice 4/10 At Tennessee* 5/10 At Tennessee* 5/11 Alabama* 5/12 Alabama* 5/12 Alabama* 5/13 Alabama* 5/14 Alabama* 5/15 Alabama* 5/10 At Kentucky* 6/10 At Texas AEM* 6/10 At Texas AEM* 7/20 At Kentucky*												
3/18 Ole Miss* 3/22 vs. South Alabama 3/23 at Texas AEM* 3/24 at Texas AEM* 3/27 at Texas AEM* 3/28 at Texas AEM* 3/29 at Sounville State 3/31 at LSU* 4/1 at LSU* 4/2 at LSU* 4/5 at UAB 4/8 Vanderbilt* 4/9 Vanderbilt* 4/10 Vanderbilt* 4/10 tarksissippi State* 4/10 tarksissippi												
3/19 Ole Miss* 3/25 at Texas ABM* 3/26 at Texas ABM* 3/27 at Texas ABM* 3/28 jacksonville State 3/31 at LSU* 4/1 at LSU* 4/2 at LSU* 4/3 at UAB 4/8 Vanderbilt* 4/9 Vanderbilt* 4/10 Samford 4/1 at Missispip State* 4/1 at Missispip State* 4/10 Vanderbilt* 4/10 Samford 4/10 Alabama State 4/10 Alabama State 4/10 South Carolina* 4/2 South Carolina* 4/2 South Carolina* 4/2 South Carolina* 4/2 at Tennessee* 4/3 at Tennessee* 5/6 Arkansas* 5/7 Arkansas* 5/10 at Tory 5/13 Alabama* 5/14 Alabama* 5/15 Alabama* 5/16 Alabama* 5/17 at Samford 4/18 Alabama* 5/19 at Kentucky* 5/10 at Kentucky* 5												
3/25 xs. South Alabama xs. Texas A&M* xs. Texas A												
3/25 at Texas A6M* 3/27 at Texas A6M* 3/28 at Texas A6M* 3/29 jacksonville State 3/31 at LSU* 4/1 at LSU* 4/2 at LSU* 4/5 at UAB 4/8 Vanderbilt* 4/9 Vanderbilt* 4/10 Vanderbilt* 4/10 Vanderbilt* 4/11 at Mississippi State* 4/14 at Mississippi State* 4/14 at Mississippi State* 4/15 at Mississippi State* 4/16 at Mississippi State* 4/17 Alabama State 4/28 South Carolina* 4/29 South Carolina* 4/20 at Tennessee* 4/30 at Tennessee* 4/30 at Tennessee* 4/30 at Tennessee* 5/6 Arkansas* 5/7 Arkansas* 5/8 Arkansas* 5/8 Arkansas* 5/10 at Alabama* 5/14 Alabama* 5/14 Alabama* 5/15 Alabama* 5/15 Alabama* 5/16 Alabama* 5/17 Arkansas* 5/18 Alabama* 5/17 Alabama* 5/17 Alabama* 5/18 Alabama* 5/19 Alabama* 5/19 Alabama* 5/10 Alabama* 5/10 Alabama* 5/11 Alabama* 5/11 Alabama* 5/12 Alabama* 5/13 Alabama* 5/14 Alabama* 5/15 Alabama* 5/17 Arkansas* 5/18 Alabama* 5/19 At Kentucky* 6/20 At Kentucky*												
3/26 at Texas A6M* 3/27 at Texas A6M* 3/29 jaksonville State 3/31 at LSU* 4/1 at LSU* 4/2 at LSU* 4/3 at UAB 4/8 Vanderbilt* 4/9 Vanderbilt* 4/10 Vanderbilt* 4/12 Samford 4/14 at Mississippi State* 4/15 at Mississippi State* 4/15 at Mississippi State* 4/16 at Mississippi State* 4/17 Alabama* State 4/22 South Carolina* 4/23 South Carolina* 4/24 South Carolina* 4/25 at Tennessee* 5/10 at Tennessee* 5/10 at Tennessee* 5/1 Arkansas* 5/8 Arkansas* 5/10 Alabama* 5/14 Alabama* 5/17 at Kentucky* 5/20 at Kentucky*												
3/27 at Exas ABM* 3/29 jacksonville State 3/31 at LSU* 4/1 at LSU* 4/2 at LSU 4/5 at UAB 4/8 Vanderbilt* 4/10 Vanderbilt* 4/10 Vanderbilt* 4/10 at Mississippi State* 4/11 at Mississippi State* 4/16 at Mississippi State* 4/16 at Mississippi State* 4/19 Alabama State 4/19 Alaksonville State 4/22 South Carolina* 4/23 South Carolina* 4/24 at Tennessee* 4/30 at Tennessee* 4/30 at Tennessee* 5/1 Arkansas* 5/8 Arkansas* 5/13 Alabama* 5/14 Alabama* 5/15 Alabama* 5/17 at Kentucky* 5/10 at Kentucky*												
3/33 lacksonville State 4/1 at LSU" 4/2 at LSU" 4/3 at LAB 4/4 Vanderbilt* 4/10 Vanderbilt* 4/10 Vanderbilt* 4/12 Samford 4/14 at Mississippi State* 4/15 at Mississippi State* 4/16 at Mississippi State* 4/16 at Mississippi State* 4/17 at Mississippi State* 4/18 at Mississippi State* 4/19 Alabama State 4/22 South Carolina* 4/23 South Carolina* 4/24 South Carolina* 4/25 at Jacksonville State 4/29 at Tennessee* 5/10 at Tennessee* 5/10 at Troy 5/10 at Kentucky* 5/13 Alabama* 5/17 Alabama* 5/17 Alabama* 5/17 at Kentucky*												
3/31 at LSU* 4/1 at LSU* 4/5 at UAB 4/8 Vanderbilt* 4/9 Vanderbilt* 4/10 Vanderbilt* 4/11 Vanderbilt* 4/12 Samford 4/14 4t Mississippi State* 4/15 at Mississippi State* 4/16 at Mississippi State* 4/19 Alabama State 4/23 South Carolina* 4/24 South Carolina* 4/25 South Carolina* 4/26 at Jacksonville State 4/27 at Tennessee* 4/30 at Tennessee* 5/1 at Tennessee* 5/2 Arkansas* 5/3 Arkansas* 5/4 Alabama* 5/14 Alabama* 5/15 Alabama* 5/19 at Kentucky* 5/20 at Kentucky*												
4/1 at LSU* 4/2 at LSU* 4/8 vanderbilt* 4/9 Vanderbilt* 4/10 Vanderbilt* 4/10 Vanderbilt* 4/12 Samford 4/13 at Mississippi State* 4/14 at Mississippi State* 4/16 at Mississippi State* 4/19 Alabama State 4/29 South Carolina* 4/22 South Carolina* 4/23 South Carolina* 4/24 South Carolina* 4/25 at Tennessee* 4/20 at Tennessee* 5/1 at Tennessee* 5/1 Arkansas* 5/7 Arkansas* 5/8 Arkansas* 5/10 at Troy 5/13 Alabama* 5/15 Alabama* 5/17 at Kentucky* 5/10 at Kentucky*		•										
4/2 at LSU* 4/5 at UAB 4/8 Vanderbilt* 4/9 Vanderbilt* 4/10 Vanderbilt* 4/12 Samford 4/14 at Mississippi State* 4/15 at Mississippi State* 4/16 at Mississippi State* 4/17 Alabama State 4/19 Alabama State 4/22 South Carolina* 4/23 South Carolina* 4/24 South Carolina* 4/25 at Tennessee* 4/30 at Tennessee* 5/1 at Tennessee* 5/1 Arkansas* 5/5 Arkansas* 5/8 Arkansas* 5/10 at Troy 5/13 Alabama* 5/15 Alabama* 5/17 at Samford 5/17 at Kentucky* 5/2 at Kentucky*												
4/5 at UAB 4/8 Vanderbilt* 4/10 Vanderbilt* 4/10 Vanderbilt* 4/10 Vanderbilt* 4/10 at Mississippi State* 4/15 at Mississippi State* 4/16 at Mississippi State* 4/19 Alabama State 4/22 South Carolina* 4/23 South Carolina* 4/24 South Carolina* 4/25 at Jacksonville State 4/30 at Tennessee* 4/30 at Tennessee* 5/6 Arkansas* 5/7 Arkansas* 5/8 Arkansas* 5/10 Alabama* 5/13 Alabama* 5/15 Alabama* 5/17 at Kentucky*												
4/8 Vanderbilt* 4/9 Vanderbilt* 4/10 Vanderbilt* 4/12 Samford 4/14 at Mississippi State* 4/15 at Mississippi State* 4/16 at Mississippi State* 4/17 at Mississippi State* 4/18 at Mississippi State* 4/19 Alabama State 4/22 South Carolina* 4/23 South Carolina* 4/24 South Carolina* 4/26 at Jacksonville State 4/29 at Tennessee* 4/30 at Tennessee* 4/30 at Tennessee* 5/6 Arkansas* 5/10 at Trony 5/13 Alabama* 5/14 Alabama* 5/15 Alabama* 5/15 Alabama* 5/15 Alabama* 5/16 As Samford 5/19 at Kentucky* at Kentucky*												
4/10 Vanderbilt* 4/10 Vanderbilt* 4/11 Samford 4/12 Samford 4/13 at Mississippi State* 4/15 at Mississippi State* 4/16 at Mississippi State* 4/19 Alabama State 4/22 South Carolina* 4/23 South Carolina* 4/24 South Carolina* 4/25 at Jacksonville State 4/20 at Tennessee* 4/30 at Tennessee* 5/1 at Tennessee* 5/1 at Tennessee* 5/1 at Tennessee* 5/3 Arkansas* 5/1 at Troy 5/3 Alabama* 5/10 at Troy 5/13 Alabama* 5/14 Alabama* 5/15 Alabama* 5/15 Alabama* 5/15 Alabama* 5/16 Samford 5/19 at Kentucky* 5/20 at Kentucky* 5/20 at Kentucky*												
4/10 Vanderbilt* 4/11 at Mississippi State* 4/12 at Mississippi State* 4/13 at Mississippi State* 4/16 at Mississippi State* 4/19 Alabama State 4/22 South Carolina* 4/23 South Carolina* 4/24 South Carolina* 4/26 at Jacksonville State 4/27 at Tennessee* 4/30 at Tennessee* 4/30 at Tennessee* 4/30 at Tennessee* 4/30 at Tennessee* 5/1 at Tennessee* 5/6 Arkansas* 5/7 Arkansas* 5/7 Arkansas* 5/8 Arkansas* 5/10 at Troy 5/13 Alabama* 5/14 Alabama* 5/15 Alabama* 5/17 At Samford 5/19 at Kentucky* 4 At Kentucky* 4 At Kentucky*												
4/12 Samford 4/14 at Mississippi State* 4/15 at Mississippi State* 4/16 at Mississippi State* 4/19 Alabama State 4/29 South Carolina* 4/24 South Carolina* 4/24 South Carolina* 4/25 at Jacksonville State 4/29 at Tennessee* 4/30 at Tennessee* 5/10 at Tennessee* 5/6 Arkansas* 5/7 Arkansas* 5/8 Arkansas* 5/10 at Troy 5/13 Alabama* 5/14 Alabama* 5/15 Alabama* 5/15 Alabama* 5/17 At Samford 5/18 As Samford 5/19 at Kentucky* 4 At Kentucky* 4 At Kentucky* 4 At Kentucky* 4 At Mississippi State* 4 Alabama* 5 At Mississippi State* 5 At Tennessee* 5 At Tennessee* 5 Arkansas* 5 Arkansas* 5 Arkansas* 5 Arkansas* 5 Alabama* 5 A												
4/14 at Mississippi State* 4/15 at Mississippi State* 4/16 at Mississippi State 4/22 South Carolina* 4/23 South Carolina* 4/24 South Carolina* 4/26 at Jacksonville State 4/30 at Tennessee* 4/30 at Tennessee* 5/1 at Tennessee* 5/1 at Tennessee* 5/1 at Tennessee 5/1 at Arkansas* 5/1 at Arkansas* 5/1 at Arkansas* 5/1 at Tennessee 5/1 at Tennessee 5/1 at Carolina* 4/2 at Arkansas* 5/1 at Carolina* 4/2 at Carolina*												
4/15 at Mississippi State* 4/16 at Mississippi State* 4/17 Alabama State 4/28 South Carolina* 4/24 South Carolina* 4/26 at Jacksonville State 4/29 at Tennessee* 4/30 at Tennessee* 5/1 at Tennessee* 5/6 Arkansas* 5/7 Arkansas* 5/8 Arkansas* 5/1 at Troy 5/13 Alabama* 5/14 Alabama* 5/15 Alabama* 5/15 Alabama* 5/16 Alabama* 5/17 at Samford 5/19 at Kentucky* 5/20 at Kentucky*												
4/16 at Mississippi State* 4/17 Alabama State 4/22 South Carolina* 4/23 South Carolina* 4/24 South Carolina* 4/26 at Jacksonville State 4/29 at Tennessee* 4/30 at Tennessee* 5/1 at Tennessee* 5/6 Arkansas* 5/7 Arkansas* 5/8 Arkansas* 5/1 at Troy 5/13 Alabama* 5/14 Alabama* 5/15 Alabama* 5/17 Alabama* 5/17 Alabama* 5/18 Alabama* 5/19 at Kentucky* 5/20 at Kentucky*												
4/19 Alabama State 4/22 South Carolina* 4/23 South Carolina* 4/24 South Carolina* 4/25 at Jacksonville State 4/29 at Tennessee* 4/30 at Tennessee* 5/1 at Tennessee* 5/6 Arkansas* 5/7 Arkansas* 5/8 Arkansas* 5/1 at Troy 5/13 Alabama* 5/14 Alabama* 5/14 Alabama* 5/15 Alabama* 5/14 Alabama* 5/15 Alabama* 5/17 at Samford 5/19 at Kentucky* 5/20 at Kentucky*		• • •										
4/22South Carolina*4/23South Carolina*4/24South Carolina*4/26at Jacksonville State4/29at Tennessee*4/30at Tennessee*5/1at Tennessee*5/6Arkansas*5/7Arkansas*5/8Arkansas*5/10at Troy5/13Alabama*5/14Alabama*5/15Alabama*5/17at Samford5/19at Kentucky*5/20at Kentucky*												
4/24 south Carolina* 4/25 at Jacksonville State 4/29 at Tennessee* 4/30 at Tennessee* 5/1 at Tennessee* 5/6 Arkansas* 5/7 Arkansas* 5/8 Arkansas* 5/10 at Troy 5/10 at Troy 5/11 Alabama* 5/12 Alabama* 5/13 Alabama* 5/14 Alabama* 5/15 Alabama* 5/17 at Samford 5/19 at Kentucky* 5/20 at Kentucky*												
4/26at Jacksonville State4/29at Tennessee*4/30at Tennessee*5/1at Tennessee*5/6Arkansas*5/7Arkansas*5/8Arkansas*5/10at Troy5/13Alabama*5/14Alabama*5/15Alabama*5/17at Samford5/19at Kentucky*5/20at Kentucky*	4/23	South Carolina*										
4/29 at Tennessee* 4/30 at Tennessee* 5/1 at Tennessee* 5/6 Arkansas* 5/7 Arkansas* 5/8 Arkansas* 5/10 at Troy 5/10 at Troy 5/11 Alabama* 5/12 Alabama* 5/14 Alabama* 5/15 Alabama* 5/17 at Samford 5/19 at Kentucky* 5/20 at Kentucky*	4/24	South Carolina*										
4/30 at Tennessee* 5/1 at Tennessee* 5/6 Arkansas* 5/7 Arkansas* 5/8 Arkansas* 5/10 at Troy 5/13 Alabama* 5/14 Alabama* 5/15 Alabama* 5/15 at Samford 5/17 at Kentucky* 5/20 at Kentucky*	4/26	at Jacksonville State										
5/1 at Tennessee* 5/6 Arkansas* 5/7 Arkansas* 5/8 Arkansas* 5/10 at Troy 5/13 Alabama* 5/14 Alabama* 5/15 Alabama* 5/15 Alabama* 5/17 at Samford 5/19 at Kentucky* 5/20 at Kentucky*	4/29	at Tennessee*										
5/6 Arkansas* 5/7 Arkansas* 5/8 Arkansas* 5/10 at Troy 5/13 Alabama* 5/14 Alabama* 5/15 Alabama* 5/17 at Samford 5/19 at Kentucky* 5/20 at Kentucky*	4/30	at Tennessee*										
5/7 Arkansas* 5/8 Arkansas* 5/10 at Troy 5/13 Alabama* 5/14 Alabama* 5/15 Alabama* 5/17 at Samford 5/19 at Kentucky* 5/20 at Kentucky*	5/1	at Tennessee*										
5/8 Arkansas* 5/10 at Troy 5/13 Alabama* 5/14 Alabama* 5/15 Alabama* 5/17 at Samford 5/19 at Kentucky* 5/20 at Kentucky*	5/6	Arkansas*										
5/10 at Troy 5/13 Alabama* 5/14 Alabama* 5/15 Alabama* 5/17 at Samford 5/19 at Kentucky* 5/20 at Kentucky*												
5/13 Alabama* 5/14 Alabama* 5/15 Alabama* 5/17 at Samford 5/19 at Kentucky* 5/20 at Kentucky*												
5/14 Alabama* 5/15 Alabama* 5/17 at Samford 5/19 at Kentucky* 5/20 at Kentucky*												
5/15 Alabama* 5/17 at Samford 5/19 at Kentucky* 5/20 at Kentucky*												
5/17 at Samford 5/19 at Kentucky* 5/20 at Kentucky*												
5/19 at Kentucky* 5/20 at Kentucky*												
5/20 at Kentucky*												
5/21 at Kentucky"												
	5/21	at Kentucky*										

* - SEC Game





OVERALL STATS



2022 Auburn Baseball Overall Statistics for Auburn (as of Feb 23, 2022) (All games Sorted by Batting avg)



Record: 3-1 Home: 1-0 Away: 0-0 Neutral: 2-1 SEC: 0-0

Player	avg	gp-gs	ab	r	h	2b	3b	hr	rbi	tb	slg%	bb	hp	so g	gdp	ob%	sf	sh	sb-att	ро	а	e fld%
17 DiChiara, Sonny	.636	4-4	11	6	7	4	0	1	4	14	1.273	3	2	1	0	.706	1	0	0-0	29	0	0 1.000
1 Rambusch, Blake	.412	4-4	17	6	7	0	0	0	0	7	.412	0	1	3	0	.444	0	0	3-4	4	7	0 1.000
4 Moore, Brody	.308	4-4	13	5	4	0	0	0	0	4	.308	2	1	4	0	.438	0	0	0-0	5	6	0 1.000
6 Dyal, Ryan	.273	4-4	11	5	3	0	0	0	3	3	.273	4	2	3	0	.529	0	0	0-0	12	0	1 .923
7 Foster, Cole	.250	4-4	12	0	3	1	0	0	5	4	.333	2	1	3	0	.400	0	0	0-0	7	11	0 1.000
8 Ware, Bryson	.222	4-3	9	2	2	0	0	1	6	5	.556	2	0	3	0	.364	0	0	1-1	8	1	0 1.000
3 Brown, Brayton	.143	2-2	7	0	1	0	0	0	3	1	.143	1	2	4	0	.400	0	0	0-0	2	0	0 1.000
5 Howell, Kason	.083	4-4	12	1	1	0	0	0	3	1	.083	3	1	5	0	.294	1	0	0-0	8	0	0 1.000
11 Farquhar, Garrett	.000	4-2	8	0	0	0	0	0	0	0	.000	1	0	1	0	.111	0	0	0-0	1	5	0 1.000
50 Wyandt, Jake	.000	3-2	7	0	0	0	0	0	0	0	.000	1	0	5	0	.125	0	0	0-0	21	1	0 1.000
31 Bello, Mike	.500	2-0	2	0	1	0	0	0	0	1	.500	0	0	0	0	.500	0	0	0-0	2	0	0 1.000
2 Hall, Josh	.400	2-1	5	1	2	0	0	0	0	2	.400	0	0	2	0	.400	0	0	1-1	0	0	0 .000
28 LaRue, Nate	.250	1-1	4	1	1	0	0	0	2	1	.250	0	0	3	0	.167	2	0	0-0	0	0	0 .000
16 Hill, Cam	.000	3-1	5	0	0	0	0	0	0	0	.000	0	0	3	0	.000	0	0	0-0	2	0	0 1.000
51 Burk, Luke	.000	2-0	2	0	0	0	0	0	0	0	.000	0	0	2	0	.000	0	0	0-0	4	0	0 1.000
27 Peirce, Bobby	.000	1-0	1	0	0	0	0	0	0	0	.000	0	0	1	0	.000	0	0	0-0	0	0	0 .000
37 Land, Mason	.000	2-0	1	0	0	0	0	0	0	0	.000	1	0	0	0	.500	0	0	0-0	0	2	0 1.000
Totals	.252	4	127	27	32	5	0	2	26	43	.339	20	10	43	0	.385	4	0	5-6	105	38	1 .993
Opponents	.135	4	111	6	15	1	0	1	5	19	.171	19	4	32	0	.281	1	1	2-2	102	38	2 .986

LOB - Team (32), Opp (25). DPs turned - Team (4), Opp (3). IBB - Team (1), DiChiara, S. 1.

(All games Sorted by Earned run avg)

Player	era	w-I	app gs	cg	sho	sv	ip	h	r	er	bb	so	2b	3b	hr	b/avg	wp	hp	bk s	sfa s	<u>sha</u>
45 Gonzalez, Joseph	0.00	1-0	1 1	0	0/0	0	5.0	3	0	0	3	5	0	0	0	.200	0	1	0	0	0
21 Bright, Trace	0.00	1-0	1 1	0	0/0	0	5.0	2	1	0	2	5	0	0	0	.125	0	0	0	0	0
52 Armstrong, Jordan	0.00	0-0	1 0	0	0/0	0	4.0	1	0	0	2	5	1	0	0	.083	0	2	0	0	0
47 Sheehan, Tommy	2.25	0-0	2 2	0	0/0	0	4.0	2	1	1	4	2	0	0	0	.143	2	0	0	0	0
20 Mullins, Hayden	6.75	1-1	2 0	0	0/0	0	4.0	3	3	3	2	2	0	0	1	.231	0	1	0	0	1
18 Barnett, Mason	0.00	0-0	2 0	0	0/0	0	2.0	0	0	0	1	0	0	0	0	.000	0	0	0	0	0
40 Burkhalter, Blake	0.00	0-0	1 0	0	0/0	1	2.0	0	0	0	0	1	0	0	0	.000	0	0	0	0	0
41 Armstrong, John	0.00	0-0	2 0	0	0/0	0	1.2	0	0	0	1	1	0	0	0	.000	1	0	0	1	0
14 Fuller, Brooks	0.00	0-0	1 0	0	0/0	0	1.0	1	0	0	1	2	0	0	0	.250	0	0	0	0	0
23 Carlson, Parker	0.00	0-0	1 0	0	0/0	0	1.0	0	0	0	0	1	0	0	0	.000	0	0	0	0	0
46 Allsup, Chase	0.00	0-0	1 0	0	0/0	0	1.0	0	0	0	0	3	0	0	0	.000	0	0	0	0	0
28 LaRue, Nate	0.00	0-0	1 0	0	0/0	0	1.0	2	0	0	0	1	0	0	0	.400	0	0	0	0	0
29 Skipper, Carson	0.00	0-0	1 0	0	0/0	0	1.0	0	0	0	1	1	0	0	0	.000	0	0	0	0	0
9 Granzow, Cade	0.00	0-0	1 0	0	0/0	0	1.0	1	0	0	0	1	0	0	0	.250	0	0	0	0	0
32 Swilling, Carson	0.00	0-0	1 0	0	0/0	0	1.0	0	0	0	0	1	0	0	0	.000	0	0	0	0	0
22 Wade, Garrett	27.00	0-0	1 0	0	0/0	0	0.1	0	1	1	2	1	0	0	0	.000	0	0	0	0	0
Totals	1.29	3-1	4 4	0	0/0	1	35.0	15	6	5	19	32	1	0	1	.135	3	4	0	1	1
Opponents	6.09	1-3	4 4	0	1/1	1	34.0	32	27	23	20	43	5	0	2	.252	8	10	0	4	0

PB - Team (0), Opp (1). Pickoffs - Team (1), Mullins, H. 1. SBA/ATT - Dyal, R. (2-2), Sheehan, T. (1-1), Bright, T. (1-1).







GAME SUMMARY



2022 Auburn Baseball Games Summary for Auburn (as of Feb 24, 2022) (All games)



Score by innings	1	2	3	4	5	6	7	8	9	Total
Auburn	5	4	3	6	5	4	0	0	0	27
Opponents	2	0	0	0	0	1	2	1	0	6

Орропс			_	Ū	0 0	Ü		-	U	Ū	
Орронс		Non-Co Hom Awa Ne Da Nigl vs Le vs Rigl 1-Ru 2-Ru 5+Ru Extr	Over onferen	all ce ce es es es er ee es eg s	3-1 0-0 3-1 1-0 0-0 2-1 3-1 0-0 0-1 3-0 1-0 0-0 2-0 0-1	C	Oppon	After After After Hit 0 h 1 2+ h ent 0 h	6 leadi traili 7 leadi traili 8 leadi traili ti ome ru home ru home ru	ng ed ng ng ed ng ed ns un ns	3-0 0-0 0-1 3-0 0-1 0-0 3-0 0-1 0-0 1-0
Scoring 0-2 runs 3-5 runs 6-9 runs 10+ runs								Mad	2+ H e 0 erro 1 err 2+ erro	Rs ors or	0-1 0-0 2-1 1-0 0-0
	3-0 0-1 0-0 0-0			p. mad	e 0 erro 1 erro 2+ erro	ors for	2-0 1-1 0-0				
	O	red in 1 pp. scor Sc Opp. sc	red in 1 cores fir	.st st	2-0 2-0 2-0 1-1			-hit by	oppone oppone s are ti	enț	2-0 0-1 1-0
Record Runs W-L	when 0 0-1	team 9	scores 2 1-0	3 0-0	4 0-0	5 0-0	6 0-0	7 0-0	8 0-0	9 0-0	10+ 2-0
Record Runs W-L	when 0 0-0	oppon 1 3-0	ent sc 2 0-0	ores: 3 0-1	4 0-0	5 0-0	6 0-0	7 0-0	8 0-0	9 0-0	10+ 0-0
Record Inn. W-L	when 1 1-0	leadin 2 2-0	g afte i 3 3-0	r : 4 3-0	5 3-0	6 3-0	7 3-0	8 3-0			
Record Inn. W-L	when 1 0-0	trailin 2 0-0	g after 3 0-0	4 0-0	5 0-0	6 0-0	7 0-1	8 0-1			
Record Inn. W-L	when 1 2-1	tied at 2 1-1	fter: 3 0-1	4 0-1	5 0-1	6 0-1	7 0-0	8 0-0			
Current	winnin	a strea	k• 3								

Current winning streak: 3 Longest winning streak: 3 Longest losing streak: 1

Home attendance : 3759 (1 dates avg = 3759) Away attendance : 0 (3 dates avg = 0) Total attendance: 3759 (4 dates avg = 939)





TV/RADIO ROSTER



1 BLAKE RAMBUSCH



2 JOSH HALL



3 BRAYTON BROWN



4 BRODY MOORE




5 KASON HOWELL




6 RYAN DYAL



7 COLE FOSTER



8 BRYSON WARE



9 CADE GRANZOW



11 GARRETT FARQUHAR



13 BEN SCHORR



14 BROOKS FULLER



16 CAM HILL



17 SONNY DICHIARA



18 MASON BARNETT



19 BROOKS CARLSON



20 HAYDEN MULLINS



21 TRACE BRIGHT



22 GARRETT WADE



23 PARKER CARLSON



27 BOBBY PEIRCE



28 NATE LARUE



29 CARSON SKIPPER



31 MIKE BELLO



32 CARSON SWILLING



34 BEN BOSSE



37 MASON LAND



40 BLAKE BURKHALTER




41 JOHN ARMSTRONG



43 CHASE ISBELL



44 GRANT NEWTON



45 JOSEPH GONZALEZ



46 CHASE ALLSUP



47 TOMMY SHEEHAN



50 JAKE WYANDT



51 LUKE BURK



52 JORDAN ARMSTRONG



54 KONNER COPELAND



57 TYLER DRABICK



72 BRODY MOSS



35 KARL NONEMAKER





AuburnBaseball AuburnTigers

