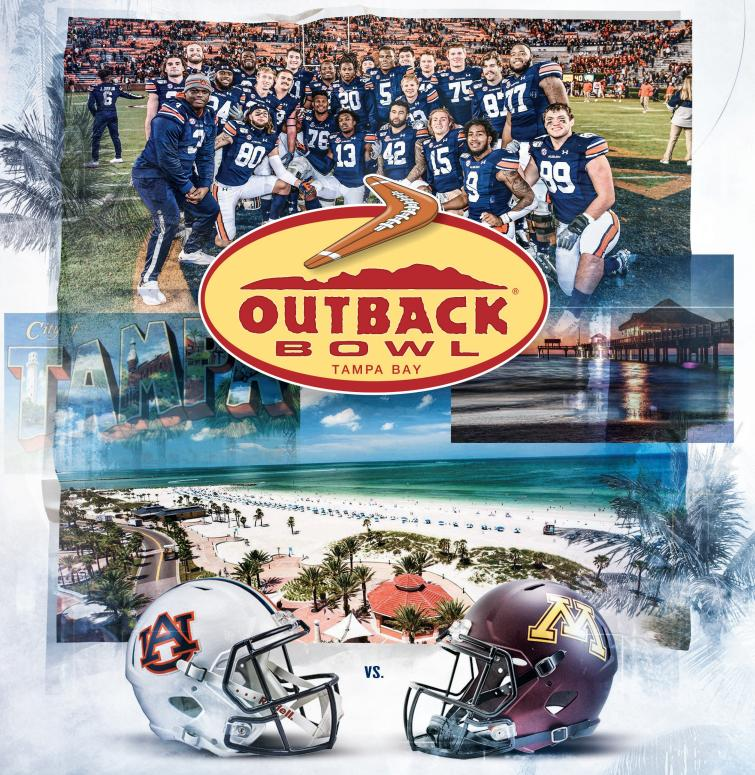
2020 OUTBACK BOWL GULDE

# AUBURN FOOTBALL



JANUARY 1, 2020 · RAYMOND JAMES STADIUM · TAMPA, FL



# **Table of Contents**

# **Auburn Outback Bowl Guide**

Table of Contents, Quick Facts	1
Noting the Tigers	
Noting the Tigers	
Last Time at the Outback Bowl	9
Career and Single-Season Record Updates	10-11
2019 Tigers	12-58
Alphabetical/Numerical Roster	12-13
Pronunciation Guide	14
Depth Chart	14
Bios	15-58
Coaching Staff	59-64
Gus Malzahn	59-60
Football Staff	61
Support Staff	62-63
Administration	64
2019 Season in Review	65-81
2019 Game Reviews	65-70
2019 Statistics	71-73
2019 Scoring Summaries	74
2019 Miscellaneous Statistics	
2019 Team Game-By-Game Statistics/Starting Lineups	75
2019 Individual Game-By-Game Statistics	76-77
2019 Superlatives	78
2019 Plays of 20+ Yards	79
Last Time	
Auburn Bowl History	82-108
Auburn Bowl History	
Auburn Bowl Records	
Auburn Bowl Recaps	87-108



# On the Covers

Front Cover: The 2019 Auburn Football Senior Class

Inside Back Cover: All-SEC performer Prince Tega Wanogho, SEC Freshman Offensive Player of the Year Bo Nix, All-SEC performer Christian Tutt

Inside Front Cover: All-SEC performer KJ Britt, All-American and All-SEC performer Marlon Davidson and All-SEC performer Jeremiah Dinson

Back Cover: Derrick Brown, Lott IMPACT Award winner, Consensus All-American, SEC Defensive Player of the year

# 2019 Auburn Quick Facts

General Informatio
--------------------

Location	Auburn, Ala.
Founded	1856
Enrollment	29,779
Interim President	Dr. Jay Gogue
Athletic Director	Allen Greene
Faculty Representative	Dr. Beverly Marshall
	Tigers
ColorsBurnt Oran	ge and Navy Blue (PMS 158 and 289)
Stadium	Jordan-Hare Stadium (87,451)
Playing Surface	Natural Grass
	Southeastern (Western Division)
First Year of Football	1892
All-Time Record	775-444-47 (127th Year)

# **Football Staff**

- COLDAIN CIAIL	
Head Coach	Gus Malzahn
Co-Offensive Coord./Passing Game Coord./WRs	Kodi Burns
Assoc. Head Coach/Defensive Line	Rodney Garner
Offensive Line	J.B. Grimes
Secondary	Wesley McGriff
Offensive Coordinator/QBs	Chad Morris
Tight Ends/H-backs/Special Teams	Larry Porter
Defensive Coordinator	Kevin Steele
Running Backs	Carnell Williams
Co-Defensive Coord./Linebackers	Travis Williams
Defensive Backs/Recruiting Coordinator	Marcus Woodson

# 2019 Results

9-3 Overall • 6-1 Home • 2-2 Away • 1-0 Neutral • 5-3 SEC

Aug. 31	vs. #11 Oregon (Arlington, TX)	W, 27-21
Sept. 7	TULANE	W, 24-6
Sept. 14	KENT STATE	W, 55-16
Sept. 21	at #17 Texas A&M	W, 28-20
Sept. 28	MISSISSIPPI STATE	W, 56-23
Oct. 5	at #10 Florida	L, 13-24
Oct. 19	at Arkansas	W, 51-10
Oct. 26	at #2 LSU	L, 20-23
Nov. 2	OLE MISS	W, 20-14
Nov. 16	#5 GEORGIA	L, 14-21
Nov. 23	SAMFORD	W, 52-0
Nov. 30	#5 ALABAMA	W, 48-45

# **Credits**

The 2020 Auburn Outback Bowl guide is published by the Auburn Athletic Communications Office, a division of the Auburn Athletic Department.

The guide was edited and produced by Kirk Sampson, Shelly Poe, Kendra Willard and Cody Voga. Photography provided by Todd Van Emst.

Cover artwork was provided by Dylan Baker.

The guide was printed by Craftmaster Printers, Auburn, Ala.

Auburn University is an equal opportunity educational institution/employer.

# **Outback Bowl**

Auburn (9-3, 5-3 SEC) vs. Minnesota (10-2, 7-2 Big Ten)

Wednesday, Jan. 1, 2020 • 12 p.m. CT Raymond James Stadium (65,890) Tampa, Fla.

# **Quick Facts**

### **COACHES**

Auburn Record ......62-30 (7th year)

Gus Malzahn (Henderson State, 1990)

vs. Minnesota	Never met
Overall Record	71-33 (8th year)
vs. Minnesota	Never met
PJ Fleck (Northern Illin	ois, 2003)
Minnesota Record	22-15 (3rd year)
vs. Auburn	Never met
Overall Record	52-37 (7th year)
vs. Auburn	Never met

### **SERIES HISTORY**

First Meeting

# **RANKINGS**

Auburn9	) A	P/13	USA	Today/12	CFP
Purdue16	6 A	P/16	USA	Today/18	CFP

### **COVERAGE**

1 V. LOI IV	
	Jason Benetti
Analyst	Rod Gilmore
Sideline Reporter	Quint Kessenich
Online	WatchESPN.com

# **RADIO:** AUBURN SPORTS NETWORK

Play by Play	Andy Burcham
Analyst	Stan White
Sideline	Ronnie Brown
Locker Room	Brad Law
Studio Host	Paul Ellen
Local	93.9 WTGZ FM
OnlineAuburnTigers.c	om   Tunein App

### **SOCIAL**: #WAREAGLE

TW. ECDNI

Official Twitter .....@AuburnFootball

### AUBURN VS. MINNESOTA IN THE OUTBACK BOWL

Wil Appleton, Derrick Brown, Sal Cannella, Craig Carter, Marlon Davidson, Javaris Davis, Jeremiah Dinson, Jack Driscoll, Phelps Gambill, Marquel Harrell, Will Hastings, Mike Horton, Trent Kelley, Kaleb Kim, Sage Ledbetter, Kam Martin, Spencer Nigh, Pace Ozmint, Jacob Rogers, Bailey Sharp, Sam Sherrod, Daniel Thomas, Gary Walker, Prince Tega Wanogho and Jay Jay Wilson.

Auburn is making its 44th bowl appearance all-time, and its seventh straight under Gus Malzahn, the most consecutive seasons in a bowl for the Tigers since going bowling eight straight years from 2000-07. Auburn is 24-17-2 all-time in bowl games and 2-2 in the Outback Bowl (wins over Ohio State, 1989, and Northwestern, 2009; losses to Penn State, 1995, and Wisconsin, 2014).

Auburn has a 26-37 record in all games played in the state of Florida, including games played in Gainesville, Jacksonville, Miami, Tallahassee and Tampa, and a 10-7 all-time mark in Florida bowl games. Its last postseason contest in the Sunshine State was in the 2014 Outback Bowl in Tampa against Wisconsin.

The Tigers have a 12-8-2 record against current members of the Big Ten, including games against Indiana (1-0), Rutgers (1-0), Maryland (2-1), Michigan (1-1), Michigan State (1-0), Nebraska (1-3), Northwestern (1-0), Ohio State (1-0-1), Penn State (1-1), Purdue (1-0) and Wisconsin (1-2-1). Auburn is 9-5 all-time against current Big Ten teams in bowl games, including last year's 63-14 victory over Purdue in Nashville.

### KICKOFF COVERAGE

- >> Auburn's 2019 schedule is the only one nationally that includes five of the top 13 of the final CFP rankings: #1 LSU, #5 Georgia, #6 Oregon, #9 Florida and #13 Alabama
- " Tigers on the all-SEC coaches' and AP first and second teams: Derrick Brown, Marlon Davidson, K.J. Britt, Jeremiah Dinson, Christian Tutt, Prince Tega Wanogho
- » SEC defensive player of the year Derrick Brown won the 2019 Lott IMPACT Trophy, and was a finalist for the Outland Trophy, the Bronko Nagurski Award, the Bednarik Award, the Wuerffel Trophy, the Senior CLASS Award and the Pop Warner college player of the year, and a semifinalist for the Maxwell Award and the Jason Witten Man of the Year Award
- $\sim$  With 13 fumble recoveries and 15 forced fumbles, Auburn ranks third nationally in recoveries and eighth in forced fumbles
- >> Christian Tutt is third nationally in punt returns, averaging 14.7 yards on 21 punt returns this season. Tutt is tied for second nationally with five returns of at least 20 yards
- As a team, Auburn is 20th nationally with 30 rushing TDs this season, five more than the Tigers' 2018 total. Auburn averages 211.0 rushing yards per game, 25th among FBS schools
- >> SEC freshman of the year Bo Nix holds the Auburn freshman records for passing yardage (2,366), pass completions (200), pass attempts (351) and TD passes (15)
- » Auburn, Alabama and Clemson are the only teams to finish the season ranked in the top 15 nationally in scoring defense each of the last four seasons

### **SERIES HISTORY**

>> This is the first meeting between the schools. Minnesota is the 84th team of 130 current FBS members that Auburn has played. Of the 83 FBS teams Auburn has played, the Tigers have defeated 77 at least once; the only exceptions: Oklahoma, Rice, SMU, South Florida and Texas Tech.

### FRESHMAN DEBUT

- » SEC freshman of the year Bo Nix was the first true freshman to start an Auburn season opener at quarterback since Travis Tidwell in 1946, a 13-12 Auburn win vs. Southern Miss in Montgomery. Nix was the first SEC true freshman QB to start a season opener since Tennessee's Brent Schaeffer in 2004.
- » Nix holds the Auburn freshman records for passing yardage (2,366), pass completions (200), pass attempts (351) and touchodwn passes (15).

For the season, Nix has a 124.29 efficiency rating, with five 200-yard and two 300-yard passing games. He has a current string of 165 pass attempts without an interception, an Auburn record.

>> Versus Mississippi State, Nix had the first 300-yard passing game of his career, completing 16-21 attempts for 335 yards and two TD. He was also Auburn's leading rusher with 56 yards and a rush TD, earning SEC freshman of the week honors.

Nix posted another 300-yard game vs. Ole Miss, with 30-44 passing for 340 yards. His 340 passing yards were the second-most ever by an Auburn freshman passer, and his 30 completions (T-2) and 44 attempts (4) ranked among the all-time Auburn freshman top five.

» Nix was 13-31 for 177 yards passing with two scores vs. Oregon, going 4-6 on the gamewinning drive, capped by a 26-yard TD to Seth Williams, and converting a 4th-and-3 rushing, earning SEC freshman of the week.

Against Tulane, Nix was 19-37 passing for 207 yards including a 31-yard touchdown pass to Will Hastings. He added TD passes to Eli Stove vs. Kent State and again to Seth Williams at Texas A&M and at Florida.

Nix had three TD passes and a rushing TD at Arkansas, and added rush and pass TDs at LSU and against Georgia. His 50 pass attempts vs. Georgia were fifth-most in a game in Auburn history, and 30 completions tied his own mark for fourth-best ever in a game at Auburn.

### TOTAL OFFENSE

» Auburn totaled 633 yards of total offense against Kent State, the 21st 600-yard game in program history, the most yards since recording 688 yards vs. ULM in 2016 and 10th-most in program history.

There have been 10 600-yard total offense games and 29 500-yard games during Malzahn's tenure as head coach at Auburn.

Under Malzahn, Auburn has gained at least 200 yards total offense in a quarter 18 times; latest: 200 yards in the third quarter vs. Kent State, and nine times against SEC teams (latest: 228-yard third quarter at Ole Miss last year).

Games	Dates
149	10/4/1980-11/14/1992
92	8/31/2013-Current

The 63 points scored against both Purdue and Alabama State in 2018 are the most by Auburn during the Malzahn era. Under Malzahn, Auburn has scored 40 points or more 34 times in 92 games, 50+ points 17 times and 60+ points three times.

Auburn has scored 50+ points in four games for just the third season in program history; others were in 2010 (6) and in 2016 (4).

- Winder Malzahn, the Tigers have gained 20 or more first downs in 64-92 (.696) games, with 37 games with 25+ first downs. Auburn gained 32 first downs against Kent State, the sixth time the Tigers have gained at least 30 first downs under Malzahn. Auburn averages 21.97 first downs per game under Malzahn.
- Auburn has scored first in 31 of its last 43 games, dating back to the final four contests of the 2016 campaign, including six times this season. The Tigers are 46-14 under Coach Gus Malzahn when scoring first.

» Auburn has produced a 100-yard rusher in 55 of 92 games under head coach Gus Malzahn. Fourteen different Tigers have rushed for 100 yards in a game under Malzahn (69 100-yd performances). Auburn's record with a 100-yard rusher under Malzahn is 43-12; with two 100-yard rushers in the same game, it's 13-0 and 1-0 with three 100-yard rushers.

>> The Tigers' 467 rushing yards against Kent State were the sixth most in program history and the most since running for 543 yards vs. Arkansas in 2016.

Auburn had three players with 100+ rush yards – JaTarvious Whitlow/135, Joey Gatewood/102), Shaun Shivers/102 for the first time since 1983 -- Tommie Agee/219, Lionel James/115, Bo Jackson/105 vs. Maryland.

 Current players' 100-yard rushing games: JaTarvious Whitlow (6): Alabama St, 2018 (122); LSU, 2018 (104); Ole Miss, 2018 (170); Oregon, 2019 (110); Kent St, 2019 (135); Alabama, 2019 (114).

Kam Martin (3): Alabama A&M, 2016 (176); Georgia Southern, 2017 (136); Liberty, 2018 (116)

Shaun Shivers (2): Alabama St, 2018 (117); Kent St, 2019 (102)

D.J. Williams (1): LSU, 2019 (130).

- "True freshman D.J. Williams posted his first 100-yard game with 130 yards on 13 carries at LSU, earning SEC freshman of the week honors. His 10.0 yards per carry was the highest average by an Auburn freshman in a SEC game (min. 100 yards) ever. Williams ranks 17th on the Auburn freshman season rushing list with 387 yards and two scores.
- » Senior Kam Martin is 29th among Auburn's career rushing leaders, with 1,563 career yards, eight career rush scores and three 100-yard games. This season, he gained 332 yards on 60 carries with two rush TDs.
- With his 135-yard, 2 TD performance against Kent State, JaTarvious Whitlow became Auburn's 47th career 1,000-yard rusher. Whitlow gained 787 yards as a freshman and started this year with a 110-yard performance vs. Oregon and 96 yards against Tulane, with a 14-yard score. He scored twice in the first quarter vs. Samford and added a 114-yard rushing effort against Alabama.

He scored three first-half rushing touchdowns against Mississippi State, gaining 55 yards on just 10 carries. Whitlow has 15 career rushing touchdowns (nine this season) and two career TD receptions.

With 1,526 career rushing yards, the sophomore ranks 31st among Auburn leaders.

>> The Tigers have run for 1,413 yards after halftime, 18th among FBS teams, including 44 runs of 10+ yards after intermission (t-14th). The Tigers' 24 runs of 10+ yards in the final period are ninth-most among FBS teams.

Auburn By the	Numbe	ers
•		Under
Category	2019	Malzahn
Record	9-3	62-30
SEC	5-3	33-23
West	5-1	26-16
East Non Conf	0-2 4-0	7-7
Non-Conf Home	6-1	28-6 41-10
Away	2-2	15-15
Neutral	1-0	6-5
Day	4-3	32-19
Night	5-0	30-11
TV Games	9-3	61-30
ABC	1-0	2-0
CBS	2-3	9-14
ESPN	2-0	17-11
ESPN2	2-0	6-3
ESPNU	0-0	4-0
FSN	0-0	2-0
SEC Network	2-0	21-2
Scoring first	5-1	46-14
Opp scoring first	4-2	16-16
Leading at half	7-0	50-8
Trailing at half	2-2	9-20
Tied at half	0-1	3-2
Leading after 3Q	8-0	54-4
Trailing after 3Q	1-3	6-23
Tied after 3Q	0-0	2-3
Overtime Games	0-0	1-2
Scoring <20 pts	0-2	1-16
Scoring 20+ pts	9-1	61-14
Scoring 30+ pts	5-0	47-5
Scoring 40+ pts	5-0	33-2
Allowing <20 pts	5-0	37-4
Allowing 20+ pts	4-3	25-26
Allowing 30+ pts	1-0	7-14
Dushing for <100 vds	0.1	2 7
Rushing for <100 yds Rushing for 100+ yds	<u>0-1</u> 9-2	<u>3-7</u> 59-23
Rushing for 200+ yds	5-0	46-8
Rushing for 300+ yds	1-0	23-1
Passing for 200+ yds	4-1	35-12
Passing for 300+ yds	2-0	5-4
Tussing for 500 - yes		
Totaling <300 yds	1-2	3-13
Totaling 300+ yds	8-1	59-17
Totaling 400+ yds	5-0	45-9
Totaling 500+ yds	4-0	27-2
Allowing <100 yds	0-0	1-0
Allowing <300 yds	4-1	22-3
Allowing 300+ yds	5-2	40-27
Having 100-yd rusher	3-1	43-12
Having 2 100-yd rushers	1-0	13-0
Having 100-yd receiver	1-1	16-6
Opp 100-yd rusher	1-3	13-17
Opp 100-yd receiver	1-2	14-11
No turnovers	3-0	22-5
<3 turnovers	8-2	54-22
3+ turnovers	1-1	8-10
No takeaways	1-1	9-11
<3 takeaways	7-2	45-24
3+ takeaways	2-1	17-4
Win turnover battle	4-1	33-9
Lose turnover battle	3-1	14-16
Turnovers even	2-1	15-5
30:00+ possession	5-1	33-11
<30:00 possession	4-2	29-19

# 2019 Honors

### K.J. Britt

All-SEC 1st tm (AP), 2nd (Coaches)

### **Derrick Brown**

Team captain
Lott IMPACT Trophy winner
All-America 1st team (Walter Camp, AP,
FWAA, AFCA, Sporting News)
SEC defensive player of year (Coaches, AP)
Nagurski, Outland, Bednarik, Wuerffel finalist
Senior CLASS Award finalist
Maxwell Award semifinalist
Jason Witten Man of the Year semifinalist
Pop Warner player of year finalist
All-SEC 1st tm (Coaches, AP)
Midseason All-America (AP, The Athletic, SN,
Athlon, CBS, PFF, ESPN)
Bednarik Award player of week/Texas A&M

Reese's Senior Bowl defensive senior of week/Texas A&M Lott IMPACT Trophy player of week/Alabama Lott IMPACT Trophy player/wk nominee/

Texas A&M, LSU, Ole Miss, Georgia, Alabama

Outland Trophy player of month/October SEC DL of week/Texas A&M, Florida, Ole Miss Reese's Senior Bowl invitation

## **Anders Carlson**

SEC special tms player of week/Alabama CoSIDA Academic All-District

# **Marlon Davidson**

Team captain

All-America 2nd team (AFCA, Sporting News) All-SEC 1st tm (Coaches, AP)

SEC DL of week/Tulane, Kent St., Arkansas, Samford

Ted Hendricks Award watch list Reese's Senior Bowl invitation

# **Jeremiah Dinson**

Team captain All-SEC 2nd tm (AP) SEC defensive player of week/Oregon

- When the Auburn is tied for 26th nationally with 32 plays from scrimmage of at least 30 yards, eight more than it had in all of 2018. The Tigers rank T-17th nationally with 13 rushes of 30+ yards. Auburn's 30 rushing TD rank 20th nationally.
- » Sophomore Seth Williams led the team with 55 catches for 801 yards and eight touchdowns

Williams posted his third career 100-yard receiving game with a career-best 13 catches for 121 yards against Georgia.

Williams posted his second 100-yard receiving game with a career-best 161 yards on a eight catches against Mississippi State, including touchdowns of 39 and 32 yards from Bo Nix (most yards in a game by an Auburn receiver since 2014; Sammie Coates 206 vs. Alabama).

Williams is tied for 22nd nationally with eight receptions of at least 30 yards, and is T-37th nationally with 13 catches of 20+yards.

Williams, who scored the game-winning touchdown against Oregon on a 26-yard reception from Bo Nix with just 0:09 remaining, caught three passes for 44 yards on the game-winning drive. He added a 40-yard reception in the win over Tulane and a 9-yard TD catch from Nix at Texas A&M.

After a 32-yard TD reception from Nix at Florida and TD catches of 48 and 15 yards at Arkansas and 5 yards at LSU, Williams now has seven touchdowns for the season and 12 career TD catches. He' was the first Auburn player with TD catches in five straight games since Emory Blake (seven games) in 2010-11.

Williams ranks 18th among Auburn career leaders in receiving, with 1,335 yards to date.

In his career, 64 of Williams' 81 catches have resulted in either a first down or a touchdown, including TD on six of his red zone receptions and 11 of his 16 catches in the fourth quarter.

» Redshirt junior Eli Stove has surpassed 1,200 career yards from scrimmage (91 catches for 816 yards and three scores and 48 rushing attempts for 503 yards and four TD).

Stove's first score of the 2019 campaign was an 11-yard TD catch from Bo Nix vs. Oregon; he added a 4-yard rushing touchdown against Tulane and a 49-yard TD catch vs. Kent State, the first Tiger to score in three straight games since Kerryon Johnson (2017).

» Anthony Schwartz's 57-yard touchdown run at Texas A&M was a career long for the speedster and Auburn's longest rushing play this season. After adding a 13-yard TD run against Mississippi State, Schwartz recorded a 28-yard catch at Arkansas and now has seven career rushing scores and 10 overall TD. He led the Tigers with nine catches for 89 yards vs. Ole Miss. This season, 27 of his 46 touches have resulted in a TD or first down.

Last year, Schwartz' 76-yard touchdown reception against Tennessee was Auburn's lon-

gest offensive play of the year and the longest completion of Jarrett Stidham's Auburn career.

- » Auburn finished 25-27 in the red zone with 21 TDs in SEC play. The Tigers' 77.78 TD percentage led the SEC in conference play. Over their last five games, the Tigers converted all 20 of their red-zone chances with 15 TDs.
- » Bo Nix' 78-yard pass play to Harold Joiner vs. Ole Miss was Auburn's longest completion of the season and ties for the 13th longest pass play in Auburn records. It's the longest Auburn completion since 2013 (Sammie Coates from Nick Marshall vs. Arkansas, 88 yards).

### DOMINATING DEFENSE

Winner of the Lott IMPACT Trophy and a Nagurski, Outland, Bednarik and Wuerffel finalist, Derrick Brown was named SEC defensive player of the year by the league's coaches and by AP. He's the first Auburn player since Tracy Rocker (1988) to win that nod from the coaches and the first since Nick Fairley (2010) to win the AP honor.

Brown was the SEC defensive lineman of the week vs. Texas A&M with four tackles, two sacks, three TFL, a forced fumble and two PBU against the Aggies; he was the Reese's Senior Bowl defensive player of the week, Bednarik player of the week and a nominee for Lott IM-PACT Trophy national player of the week. Two sacks and three TFL were career single-game bests for Brown.

Brown added four tackles, a forced fumble, two fumble recoveries and a 9-yard sack in his dominant performance at Florida, earning another SEC weekly award, and he picked up his third SEC weekly award with his team-best seven tackles and a TFL vs. Ole Miss. After recording seven tackles and 3.5 TFL against Alabama, he has 164 career tackles, 33.5 TFL and 13.0 sacks.

» First team all-SEC defensive lineman Marlon Davidson was selected as the SEC defensive lineman of the week four times this season, recording six tackles, 2.0 TFL and three QB hurries against Tulane and six tackles, 2.5 sacks vs. Kent State.

He added a team-best five tackles, 3.0 TFL, 2.0 sacks, a forced fumble and fumble recovery at Arkansas, making him the first Auburn player to record multiple sacks, TFL and force/recover a fumble in the same game since Nick Fairley at Alabama in 2010.

Davidson has 45 tackles, 12.5 TFL and 7.5 sacks this season.

» Senior safety Jeremiah Dinson is a second-team all-SEC selection (AP). Dinson earned SEC defensive player of the week honors with his 13-tackle performance against Oregon; he also had two TFL and a 6-yard sack. Dinson followed that performance up with an interception and team-best six tackles vs. Tulane and a team-high eight tackles vs. Kent State. He had four tackles, a 16-yard sack and a fumble

recovery vs. Mississippi State and an interception vs. Samford.

Dinson leads the squad with 79 tackles this season and ranks 11th in the SEC in tackles averaging 7.2 per contest.

- >> Linebacker K.J. Britt earned first team all-SEC honors from AP and second team all-SEC from the league's coaches. He totaled 61 tackles, 9.0 TFL, 2.5 sacks and a forcced fumble for the season.
- » Auburn has held 18 of 52 opponents (16-2 record) below 300 yards total offense in Steele's four seasons. That exceeds the times Auburn held an opponent below 300 in the previous six years combined (14 in 79 games).
- » Auburn's defense has allowed only 11 first-quarter touchdowns in the last 41 games, and only 10 in the opening period since the start of 2017 (five this season).
- >> Auburn has allowed only 18.34 points per game in Kevin Steele's four seasons as coordinator, ninth among FBS teams.

Before 2016, Auburn opponents hadn't been under 24.1 ppg (2010) since 2008 (18.0), the end of seven straight years of holding opponents under 20 ppg.

- >> Auburn, Alabama and Clemson are the only teams to finish the season ranked in the top 15 nationally in scoring defense each of the last four seasons.
- When the sallowed a touchdown on just 68 of its opponents' 149 red zone chances in Steele's tenure as defensive coordinator. The 45.7 red zone touchdown percentage is best in the country since the start of the 2016 season.
- Auburn forced Georgia into nine 3-andouts and Samford seven; the Tigers average 5.25 3-and-outs/gm (63 total), third nationally.
- "In 23 games against ranked opponents under Steele, Auburn has allowed an average of 23.61 ppg and has allowed 17 or fewer points eight times (36.4%). Prior to his arrival, the Tigers allowed 31.5 ppg in 38 games against ranked opponents from 2009-15, and only held seven ranked foes to 17 or fewer points (18.4%).
- Auburn is third nationally in the FBS allowing just 37 rushing TD since the start of the 2016 season; the Tigers have allowed only 107 total TD during that span.
- Career double-figure tackle games: Jeremiah Dinson (4) Daniel Thomas (3) Zakoby McClain (2) Marlon Davidson, Javaris Davis, Roger McCreary, Jamien Sherwood (1)

>> Under Steele, Auburn has held the opponent under its season rushing average 40 times, including 24 of the last 28 games (not including season openers), the latest being vs. Samford. In 33 of those games, Auburn has held its opponent to 40-or-more yards below its season average.

>> Five current players have totaled more than 100 career tackles at Auburn:

Jeremiah Dinson (202) Daniel Thomas (193) Marlon Davidson (170) Derrick Brown (164) Javaris Davis (148)

- Auburn ranks 11th nationally allowing less than five yards per play since the start of 2016, allowing 4.90 yards per play during that period (52 games).
- >> The number of career games current players have led the team in tackles:

Jeremiah Dinson (9)
Daniel Thomas (7)

Derrick Brown, Marlon Davidson (3) K.J. Britt, Zakoby McClain (2)

Nick Coe, Noah Igbinoghene, Roger McCreary, Owen Pappoe, Jordyn Peters, Nehemiah Pritchett, Jamien Sherwood (1)

Auburn has at least five TFL in every game this season and is 18th nationally (second in SEC) with 82.0 TFL (7.46/gm); the Tigers lead the league with 6.71 TFL per game in SEC play.

In 51 games under Steele, the Auburn defense has recorded 127 sacks (2.5 per game) and has been held without a sack only six times. Auburn has recorded at least 6.0 TFL in 32 of those games, most recently 13.0 vs. Samford, 11.0 at Florida, 9.0 at Arkansas, 7.0 at Texas A&M and 6.0 at LSU.

The Tigers have forced 75 turnovers (36 INT, 39 FR) and allowed only 33 rushing touchdowns during that stretch.

Auburn had two interception returns for touchdowns vs. Alabama, by Smoke Monday (29 yards) and Zakoby McClain (100 yards); McClain's return was the longest by an Auburn player since the 2010 Outback Bowl (Walter McFadden). It's the first time Auburn has had two interception touchdowns in a game since 1994 vs. LSU.

At Arkansas, the Auburn defense recorded two interceptions in a game (Javaris Davis, Chandler Wooten) for the first time since last season's Music City Bowl.

Christian Tutt and Jeremiah Dinson recorded interceptions vs. Samford. Career interceptions by current players:

Javaris Davis (7) Daniel Thomas (5) Jeremiah Dinson (4) Christian Tutt (3) Smoke Monday (2)

# 2019 Honors

# **Jack Driscoll**

Campbell Trophy semifinalist

# Will Hastings

Burlsworth Trophy nominee

### Mike Horton

SEC OL of week/Miss St

# Zakoby McClain

SEC defensive player of week/Alabama Athlon national player of week/Alabama

### **Bo Nix**

SEC offensive freshman of year (Coaches) All-freshman SEC team SEC freshman of week/Oregon, Miss St Manning Award star of week/Miss St Davey O'Brien Award Great 8/Miss St CFPA national POW hon mention/Miss St

# **Owen Pappoe**

FWAA midseason Freshman All-America

# **Arryn Siposs**

Ray Guy Award quarterfinalist Ray's 8/Texas A&M, LSU

### **Daniel Thomas**

Team captain

# **Christian Tutt**

All-SEC 2nd tm (Coaches)

# Prince Tega Wonogho

All-SEC 2nd tm (Coaches) Reese's Senior Bowl invitation

### D.J. Williams

SEC freshman of week/LSU

## **Coach Kevin Steele**

Broyles Award nominee

# Career Stats In Bowl Games

	PASSING		
Player	Comp-Att-Int	TD	Yds
NONE			

RUSHING					
Player	No	Yds	Avg./C	TD	
Kam Martin	17	82	4.8	0	
Shaun Shivers	11	33	3.0	0	
Eli Stove	3	23	7.7	1	
Anthony Schwartz	4	12	3.0	1	
JaTarvious Whitlow	7	10	1.4	4	
Malik Miller	2	4	2.0	0	
Matthew Hill	1	-1	-1.0	0	
Devan Barrett	1	-3	-3.0	0	

# RECEIVING

Player	No	Yds	Avg./C	TD
Will Hastings	6	117	19.5	1
Anthony Schwartz	3	50	16.7	0
Seth Williams	2	55	27.5	0
JaTarvious Whitlow	1	66	66.0	1
Sal Cannella	1	16	16.0	0
Devan Barrett	1	4	4.0	0
Eli Stove	1	1	1.0	1

### **DEFENSIVE**

_			
Player	UA+A	Tot	Misc.
Derrick Brown	5+5	10	1.5 TFL, FG BLK
Jordyn Peters	4+4	8	.5 TFL
Javaris Davis	6+1	7	1.0 Sack, 2 PBU
Marlon Davidson	2+3	5	QBH
Noah Igbinoghene	5+0	5	
Christian Tutt	5+0	5	QBH
Daniel Thomas	2+3	5	1.0 TFL
Jeremiah Dinson	2+1	3	1.0 Sack, PBU
K.J. Britt	2+0	2	
Jamien Sherwood	1+1	2	
Big Kat Bryant	0+1	1	.5 TFL, INT
Devin Guice	1+0	1	1.0 TFL
Matthew Hill	0+1	1	
Smoke Monday	0+1	1	
Seth Williams	0+1	1	
T.D. Moultry	0+0	-	2 QBH
Tyrone Truesdell	0+0	-	PBU

### PUNT RETURNS

Player	No.	Yds.	Avg.	TD
None				

### KICK RETURNS

Player	No.	Yds.	Avg.	TD
Noah Igbinoghene	7	192	27.4	0

# PUNTING

Player	No.	Yds. Av	g/Punt	Long
Arryn Siposs	1	49	49.9	49

# KICKING

Player	PAT	FGA-M	Long	Pts
Anders Carlson	9	0-0		9

Big Kat Bryant, Noah Igbinoghene, Zakoby McClain, Roger McCreary, Jamien Sherwood, Chandler Wooten (1)

Auburn held Samford to 117 yards of total offense, the fifth time this season the Tigers held an opponent to less than 300 yards total offense and the 18th time in 52 games under defensive coordinator Kevin Steele, compared to just 15 such games in the previous 89 games (back to 2009).

### WINNING THE TURNOVER BATTLE

- With 13 fumble recoveries and 15 forced fumbles this season, Auburn ranks third nationally in recoveries and eighth in forced fumbles.
- » Auburn recovered four opponent fumbles at Florida, the most for the Tigers in a game since 2002 vs. Mississippi State. Auburn recovered three fumbles in the first quarter; in records dating back through 1996, it was the first game Auburn recovered three fumbles in a quarter. The last time Auburn recovered two fumbles in a quarter was vs. Arkansas in 2017 (third).
- » Big Kat Bryant's 83-yard fumble recovery against Oregon was the first of his career and the longest fumble return by Auburn through records back through the 1996 season; the previous long during that period was an 82-yard fumble return for a touchdown by Justin Garrett vs. Louisville in 2015.
- » Jeremiah Dinson grabbed the season's first interception with a third-quarter pick against Tulane, his third career interception. Javaris Davis and Chandler Wooten had interceptions at Arkansas, and Roger McCreary had his first career pick at LSU.

Daniel Thomas forced and recovered a fumble at Texas A&M. Zakoby McClain and Owen Pappoe forced fumbles vs. Mississippi State, and Jeremiah Dinson and Jordyn Peters had fumble recoveries against the Bulldogs. Christian Tutt's 57-yard interception return to run out the clock sealed the Ole Miss win.

» Auburn is 32-9 under Gus Malzahn when it wins the turnover battle and 15-5 when turnovers are even, compared to 14-16 when the Tigers lose the turnover battle.

In wins, Auburn has a +39 turnover margin, and in losses, the Tigers are -15 in turnovers during Malzahn's tenure.

The Tigers are 21-5 when they play turnoverfree football and 43-16 when they have no more than one turnover under Malzahn.

The Tigers are 19-5 in games when they force multiple turnovers under defensive coordinator Kevin Steele.

» Auburn is 53-19 when it forces a turnover since the start of the 2013 season and 33-9 when it forces multiple turnovers over that span, compared to just 9-11 when it fails to force a turnover.

### N.O.T. GOING TO LOSE

» Auburn has won 21 straight games (19-0 mark under Malzahn) when the Tigers score a non-offensive touchdown (NOT). During that string, the Tigers have scored 24 non-offensive touchdowns, including three kickoffs, five punts (2 blocked), four fumbles, 11 interceptions and one missed field goal, the latest being two interception return touchdowns vs. Alabama.

The last time the Tigers lost a game in which it scored a non-offensive touchdown was at Mississippi State in 2012, when Auburn lost 28-10 despite a 100-yard Onterio McCalebb kickoff return to start the second half.

### SPECIAL TEAMS

- » Christian Tutt is third in the country averaging 14.7 yards on 21 punt returns this season. Tutt is tied for second nationally with six returns of at least 20 yards. He is tied for third in the nation with three returns of 30+ yards; his long return was 41 yards vs. Oregon.
- » Auburn is one game behind Hawai'i for the longest current span of games (142) without having a punt blocked. Auburn last had a punt blocked vs. Mississippi State in 2009.
- » Auburn kickers converted 304 consecutive PAT attempts between the 2013 Tennessee game and this year's Arkansas contest, setting the NCAA record.

Cody Parkey (2013) Daniel Carlson (2014-17), Ian Shannon (2015-18), Anders Carlson (2018-19) and Sage Ledbetter (2017-19) were Auburn's kickers during the streak; Daniel Carlson set the SEC individual record for consecutive PAT (198) before graduating. The previous NCAA record was 302 consecutive PAT kicks made by Florida State from 2012-16.

» Last season, Anders Carlson was 15-25 on field goals (10-11 inside 40 yds), with two 53-yarders made, 44-44 on PATs and 51-70 on touchbacks (11th nationally) on kickoffs.

This season, Carlson is 45-46 on PAT and 17-24 on field goals, with a long of 48 at Florida and four made FG in the Iron Bowl, earning him SEC special teams player of the week honors. He is 42-73 on touchbacks on kickoffs.

- » With 659 combined career kicking points, the Carlsons are chasing Florida State's Roberto and Ricky Aguayo (732 current points) for the most points scored by an active kicking duo of brothers who kicked for the same college.
- » Auburn ranked fifth nationally last year in net punting (41.91), the highest net average at Auburn back through 1996. Punter Arryn Siposs averaged 44.2 yards per kick (18th ranked nationally), with 10 punts of 50+ yards. Siposs is ranked 27th nationally this season with a 43.8 average. His 10 punts at LSU were a career high, and he had three punts for 50+ yards vs. Georgia.

### AVERAGE PER DOWN

>> Here's a breakdown of Auburn's offensive production on first, second, third and fourth down, in terms of the plays run, yards gained and average gain:

1st: 393 att, 2,401 yds, 6.11 avg 2nd: 298 att, 1,743 yds, 5.85 avg 3rd: 178 att, 829 yds, 4.66 avg 4th: 12 att, 33 yds, 2.75 avg

» Auburn's offensive TDs have come 27 times on first down (15 rush, 12 pass), 15 times on second (11 rush, 4 pass), four times on third down (2 rush, 2 pass) and three times on fourth down (2 rush, 1 pass).

### **RANKINGS**

- » Auburn's 2019 schedule is the only one nationally that includes five of the top 13 in the final CFP rankings: #1 LSU, #5 Georgia, #6 Oregon, #9 Florida and #13 Alabama.
- » Auburn's wins over then-#11 Oregon and #17 Texas A&M are two of only 29 over top 25 opponents away from home this season in college football; Auburn, Georgia, LSU, Ohio State, Oklahoma, Oregon and Arizona State are the only teams with two wins over ranked opponents away from home this season.

It's the first time since 1974 Auburn has beaten two ranked teams in its first four games of a season (#14 Tennessee, #16 Miami).

- » Auburn is 113-162-6 all-time facing ranked opponents. The Tigers are 522-42-2 at home against ranked teams, 28-70-2 on the road and 33-50-2 on a neutral field.
- » Auburn has played 41 games against ranked teams in Gus Malzahn's 92 games as the Tigers' head coach (44.6 percent of total games, most of any Auburn coach). Of those, 24 have been against Top 10 opponents. Auburn is 19-22 in games against ranked opponents under Malzahn, including 8-16 against Top 10 teams.
- "This is the third time under Coach Gus Malzahn that Auburn has defeated three AP Top 20 opponents (also 2013 and 2014). A win over No. 16 Minnesota would give the Tigers four wins over AP Top 20 teams in a season for just the fifth time in program history (6 in 1983 and 2010; 5 in 1972 and 2004).
- » Auburn is 16-19 all-time against ranked non-conference opponents in regular-season action, including 10-7 at home, 3-7 on the road and 3-5 at neutral-site locations.
- » The Oregon game was the fifth time in Malzahn's seven seasons at AU the Tigers played a regular-season non-conference game against a ranked opponent (3-2). Prior to Malzahn's tenure, Auburn had only played four such games in the previous 22 seasons combined.

- » Auburn is the only FBS team to open the last two seasons with a win over an AP-ranked opponent (#6 Washington, #11 Oregon).
- » The Tigers are 89-131-5 all-time facing ranked SEC opponents (42-33-2 at home, 28-63-2 away, 19-35-1 neutral). Ranked Auburn teams vs. ranked SEC teams are 58-51-3 overall (28-10-1 at home, 19-31-1 at the opponent's home, 11-10-1 on a neutral field).
- » Auburn's record as a ranked team all-time is 327-118-6. Ranked Auburn teams at home are 185-32-2; away from Auburn, ranked Tiger squads are 141-86-4 all-time.
- When a ranked Auburn team faces a ranked opponent, the Tigers' all-time record is 80-74-4 (35-13-1 at home, 22-39-1 away and 23-22-2 on a neutral field).

### MORE TIGER STRIPES

» In all-time SEC play, Auburn holds a 324-253-18 mark back through 1933. In SEC games played in Auburn, the Tigers are 137-60-6 all-time; away from Auburn, the Tigers are 187-192-12 overall. The Tigers are 33-22 in SEC action under Coach Gus Malzahn.

In non-conference play, Auburn's all-time regular season record since SEC action began in 1933 is 254-69-6. Auburn's non-conference record during the Malzahn era is 27-6.

» Since 2001, Auburn is 149-27 (.846) when scoring 20 or more points in a game. Dating back to 1993, Auburn is 205-35-1 (.852) when scoring 20 or more points. All-time, Auburn is 545-55-9 (.907) when scoring 20 points.

All-time, Auburn is 341-9 (.974) when scoring 30 points, 173-3 (.983) when scoring 40 points, 81-0 when scoring 50 points and 27-0 when scoring 60 points.

» On the 2019 squad, 43 players now have at least one college start to their credit, 24 on offense and 19 on defense.

Eleven Tigers have at least 20 starts: Marlon Davidson 50, Jack Driscoll 44, Derrick Brown 38, Javaris Davis 36, Jeremiah Dinson 35, Mike Horton 31, Prince Tega Wanogho 31, Marquel Harrell 31, Daniel Thomas 27, Eli Stove 22 and Noah Igbinoghene 21.

» Tigers earned 14 SEC weekly player of the week awards: Derrick Brown (DL/3), Marlon Davidson (DL/4), Jeremiah Dinson (DPOW), Zakoby McClain (DPOW), Anders Carlson (STPOW), Mike Horton (OL), Bo Nix (FR/2), D.J. Williams (FR). Auburn is the first team ever to win seven DL of the week awards in a season.

# Polls (Dec. 8)

# Associated Press Poll

Rk.	School	Record	Points
1.	LSU	13-0	1,535
2.	Ohio State	13-0	1,488
3.	Clemson	13-0	1,441
4.	Oklahoma	12-1	1,364
5.	Georgia	11-2	1,241
6.	Florida	10-2	1,167
7.	Oregon	11-2	1,141
8.	Baylor	11-2	1,039
9.	Auburn	9-3	1,011
	Alabama	10-2	1,011
11.	Wisconsin	10-3	944
12.	Utah	11-2	909
13.	Penn State	10-2	888
14.	Notre Dame	10-2	709
15.	Memphis	12-1	675
16.	Minnesota	10-2	645
17.	Michigan	9-3	597
18.	Boise State	12-1	500
19.	Iowa	9-3	494
20.	Appalachian Stat	e 12-1	355
21.	Navy	9-2	246
22.	Southern Cal	8-4	195
23.	Cincinnati	10-3	183
24.	Air Force	10-2	97
25.	Oklahoma State	8-4	70

Also receiving votes: SMU 63, Virginia 55, Kansas State 50, Florida Atlantic 7, Texas A&M 7, Iowa State 5, Arizona State 5, UCF 5, California 4, Washington 3, North Dakota State 1

# **USA Today Coaches Poll**

	ODA IOUUJ .	COMCIICS	
Rk.	School	Record	Points
1.	LSU	13-0	1,605
2.	Ohio State	13-0	1,562
3.	Clemson	13-0	1,513
4.	Oklahoma	12-1	1,430
5.	Georgia	11-2	1,294
6.	Oregon	11-2	1,189
7.	Florida	10-2	1,172
8.	Baylor	11-2	1,161
9.	Alabama	10-2	1,092
10.	Utah	11-2	1,005
11.	Wisconsin	10-3	988
12.	Penn State	10-2	967
13.	Auburn	9-3	962
14.	Notre Dame	10-2	771
15.	Memphis	12-1	667
16.	Minnesota	10-2	654
17.	Michigan	9-3	592
18.	Boise State	12-1	566
19.	Iowa	9-3	485
20.	Appalachian Stat	e 12-1	375
21.	Navy	9-2	234
22.	Cincinnati	10-3	233
23.	Southern Cal	8-4	189
24.	Air Force	10-2	151
25.	Virginia	9-4	73
	-		

Also receiving votes: Oklahoma State 64, SMU 61, Kansas State 20, Indiana 10, Louisiana Lafayette 6, UCF 6, Florida Atlantic 6, San Diego State 5, Tennessee 4, Arizona State 3, Iowa State 3, Kentucky 3, Virginia Tech 2, California 1, Hawaii 1

# **Career Participation**

CDICC

No.	Name	GP/GS
15	Wil Appleton, QB	1/0
16	Malcolm Askew, DB	8/0
12	Devan Barrett, RB	25/0
93	Devonte Booker, DL	1/0
52	Nick Brahms, OL	16/9
73	Gabe Brinson, DL	1/0
33	K.J. Britt, LB	39/11
48	O.C. Brothers, LB	2/0
5	Derrick Brown, DL	52/38
1	Big Kat Bryant, DL	38/14
80	Sal Cannella, TE	36/8
26	Anders Carlson, K	25/
47	Craig Carter, DB	2/0
91	Nick Coe, DL	36/13
3	Marlon Davidson, DL	50/50
13	Javaris Davis, DB	48/36
86	Luke Deal, TE	3/0
27	Tanner Dean, LB	12/0
20	Jeremiah Dinson, DB	47/35
71		5/44* (21/20)
14	Zach Farrar, WR	9/5* (6/5)
41	Josh French, DB	1/0
89	Phelps Gambill, TE	5/0
28	Devin Guice, DB	8/0
29	Derick Hall, DL	9/2
59	Brodarious Hamm, OL	12/0
96	Jaren Handy, DL	7/0
77	Marquel Harrell, OL	42/31
30	Michael Harris, LB	13/0
33	Will Hastings, WR	41/3
19	Matthew Hill, WR	16/0
64	Mike Horton, OL	48/31
4	Noah Igbinoghene, DB/V	
50	Jalil Irvin, OL	6/0
65	Alec Jackson, OL	23/0
11	Shedrick Jackson, WR	19/4
45	Caleb Johnson, DL	6/0
22	Harold Joiner, RB	14/0
75	Trent Kelley, OL	4/0
54	Kaleb Kim, OL	27/17
25	Sage Ledbetter, K	14/-
14	Traivon Leonard, DB	9/0
56	Tashawn Manning, OL	7/0
36	Josh Marsh, LB	3/0
9	Kam Martin, RB	46/10
17	Marquis McClain, WR	38/1
35	Zakoby McClain, LB	25/0
23	Roger McCreary, DB	20/1
84	Jackson McFadden, WR	1/0
8	Coynis Miller Jr., DL	18/0
-	, , , , -	

No.	Name	GP/GS
32	Malik Miller, RB	35/1
21	Smoke Monday, DB	25/2
35	James Owens Moss, WR	7/1
55	T.D. Moultry, LB	37/0
95	Reece Mullins, DL	1/0
63	Peyton Nance, DL	4/0
30	Tommy Nesmith, WR	1/0
44	Daquan Newkirk, DL	19/1
99	Spencer Nigh, FB	38/8
10	Bo Nix, QB	12/12
87	Pace Ozmint, WR	2/0
36	Ben Patton, K	1/0
10	Owen Pappoe, LB	12/12
82	Cameron Payne, WR	1/0
15	Jordyn Peters, DB	38/1
18	Nehemiah Pritchett, DB	6/0
11	Zion Puckett, DB	4/0
67	Jacob Quattlebaum, LS	
		4/0
40	Jacob Rogers, DB	2/0
83	Malcolm Russell, WR	1/0
72	Prince Sammons, OL	3/0
24	Cord Sandberg, QB	3/0
5	Anthony Schwartz, WR	25/8
66	Bailey Sharp, OL	24/2
16	Jashawn Sheffield, WR	1/0
47	John Samuel Shenker, TE	24/4
32	Sam Sherrod, DB	3/0
9	Jamien Sherwood, DB	25/2
8	Shaun Shivers, RB	24/2
90	Arryn Siposs, P	25/
26	Jaylin Simpson, DB	4/0
53	Clarke Smith, LS	5/0
12	Eli Stove, WR	41/22
62	Kameron Stutts, OL	13/0
60	Bill Taylor, LS	21/
24	Daniel Thomas, DB	50/27
38	Barrett Tindall, LB	1/0
98	Trent Townsend, DL	1/0
68	Austin Troxell, OL	12/0
94	Tyrone Truesdell, DL	32/10
6	Christian Tutt, DB	22/13
42	Jacob vonEschenbach, DL	3/0
97	Gary Walker, DL	22/0
76	Prince Tega Wanogho, OL	48/31
28	JaTarvious Whitlow, RB	23/9
3	D.J. Williams, RB	9/2
18	Seth Williams, WR	24/16
42	Jay Jay Wilson, TE 48/11	* (37/10)
25	Colby Wooden, DL	3/0
31	Chandler Wooten, LB	29/2

\*includes previous school (previous school total)

# **Auburn In The NFL**

Name	Pos.	Team
Montravius Adams	DT	Green Bay Packers
Peyton Barber	RB	Tampa Bay Buccaneers
Daren Bates	LB	Tennessee Titans
Angelo Blackson	DL	Houston Texans
Josh Bynes	LB	Baltimore Ravens
Daniel Carlson	PK	Oakland Raiders
Shon Coleman	OL	San Francisco 49ers
Blake Countess	DB	New York Jets
Chandler Cox	FB	Miami Dolphins
Carlton Davis	DB	Tampa Bay Buccaneers
Jamel Dean	DB	Tampa Bay Buccaneers
Dee Ford	DE	San Francisco 49ers
Rudy Ford	DB	Philadelphia Eagles
Josh Harris	LS	Atlanta Falcons
Kerryon Johnson	RB	Detroit Lions
Jonathan Jones	DB	New England Patriots
Brandon King	DB	New England Patriots
Carl Lawson	DE	Cincinnati Bengals
Ricardo Louis	WR	Miami Dolphins
Cassanova McKinzy	LB	Washington Redskins
Cam Newton	QB	Carolina Panthers
Greg Robinson	OL	Cleveland Browns
Dontavius Russell	DL	Jacksonville Jaguars
Chad Slade	OL	New York Giants
Darius Slayton	WR	New York Giants
Braden Smith	OL	Indianapolis Colts
Jarrett Stidham	QB	New England Patriots
Neiko Thorpe	DB	Seattle Seahawks
C.J. Uzomah	TE	Cincinnati Bengals
D'haquille Williams	WR	Buffalo Bills

- >> Auburn has 35 former lettermen on NFL rosters currently, representing 22 different NFL teams
- » Former Auburn lettermen on NFL rosters who finished their college careers elsewhere: Byron Cowart (New England)
- >> On NFL practice squads: John Franklin III (Tampa Bay), Devaroe Lawrence (Kansas City)
- » Auburn has had 29 players taken in the first round and four No. 1 overall draft picks: Cam Newton (Carolina, '11), Aundray Bruce (Atlanta, '88), Bo Jackson (Tampa, '86) and Tucker Frederickson (NY Giants, '65)
- » At least one former Tiger has been selected to 17 of the last 19 Pro Bowls, including Dee Ford in 2019. Auburn has had at least one former player in 11 of the last 14 Super Bowls
- » In the CFL: Darvin Adams (Winnipeg), Quan Bray (Montreal), Nick Marshall (Saskatchewan), Jonathon Mincy (Toronto)
- » Selected in the recent XFL draft: Cameron Artis-Payne (Dallas), Sammie Coates (Houston), Chris Davis (Seattle), Ryan Davis (Tampa Bay), John Franklin III (Dallas), Darius James (Dallas), DaVonte Lambert (St. Louis), Trovon Reed (St. Louis), Robenson Therezie (Tampa Bay), Ryan White (St. Louis), Andrew Williams (Los Angeles), Tre' Willams (Los Angeles), Avery Young (St. Louis)

# **Last Time at the Outback Bowl**

Jan. 1, 2015 • Raymond James S	tadium (44,023) • Tampa, Fla.
#19 AUBURN	31 (OT)
#17 WISCONSIN	34

TAMPA, Fla. -- Auburn played it to the end, and then some, but it wasn't enough to beat Wisconsin and Melvin Gordon in the Outback Bowl. The Badgers won 34-31 in overtime when they made a field goal on their first possession, and Auburn missed a 45-yard try when it got the ball.

Gordon rushed for 251 yards and three touchdowns, though Auburn had the lead with eight seconds left in regulation. Wisconsin tied the game a second later on a field goal, and won it in the first overtime period. The end of the game was like the rest of the game, a see-saw affair that featured big runs and good plays.

Auburn quarterback Nick Marshall picked one good play, and then another, in two drives near the end that gave the Tigers two leads. That's when Auburn found the proper balance between the run and the pass.

The Tigers answered two Wisconsin leads with decisive drives. Cameron Artis-Payne scored on a 2-yard run with 2:55 remaining. Before that, the Tigers had taken the lead a drive that saw Artis-Payne rip off a 21-yard run, Corey Grant run for 21, too, and Marshall throw a 21-yard touchdown pass to C.J. Uzomah.

Marshall came through after that, too. He led the Tigers to the Wisconsin 7, and, on fourth down, his pass to Sammie Coates may have been a TD had it not been for pass interference. It didn't matter. Artis-Payne scored on the next play.

Auburn finished the season with a 8-5 record. Wisconsin finished at 11-3.

The Tigers led at the half, but Gordon carried four times for 55 yards, including the final 25, on the first series of the second half to tie Auburn at 14-all.

On fourth-and-1, Gordon broke loose for a 53-yard touchdown run to give Wisconsin a 21-17 lead with 20 seconds left in the third quarter. But Auburn mixed it up on the Badgers from there, with Artis-Payne ripping off a 21-yard run, with Corey Grant doing the same, and with Marshall throwing a 21-yard touchdown pass to Uzomah for a 24-21 lead with 11:21 left in the fourth quarter. Auburn regained the lead on a career-long 51-yard field goal by Daniel Carlson.

Wisconsin scored on its first series on a 7-yard pass from Joel Stave to Corey Clement, but the Tigers tied the game on a 2-yard touchdown run with 2:16 left in the first quarter, and went ahead on a Marshall 66-yard TD pass to Ricardo Louis. Those plays, and interceptions by Trovon Reed and Jermaine Whitehead, had Auburn ahead 14-7 at the half.

The first half was more of the same for Marshall, who threw for a single-game school record of 456 yards against Alabama in the previous game, then threw for 131 more in the first half against Wisconsin. Auburn hit halftime with those 131 yards passing and 46 yards rushing.

	By Qua	rters	1_	2	3	4	ОТ	Score		
Aubur			7	7	3	14	0	31		
Wisco	onsin		7	0	14	10	3	34		
SCOF	RING PL	AYS								
1st	11:10	UW	Clement 7 yo		s from	Stav	re			
1st	2:15	AU	Artis-Payne	,	un (C	arlso	n kick)			
2nd	8:01	AU	Louis 66 yd	Louis 66 yd pass from Marshall (Carlson kick)						
3rd	12:09	UW	,	Gordon 25 yd run (Gaglianone kick)						
3rd	9:32	AU	Carlson 51 y	d field	d goal					
3rd	0:20	UW	Gordon 53 y	d run	(Gagl	ianor	ne kick	)		
4th	11:21	AU	Uzomah 20 yd pass from Marshall (Carlson kick)							
4th	7:58	UW	Gordon 6 yd	Gordon 6 vd run (Gaglianone kick)						
4th	2:55	AU	Artis-Payne	2 yd r	un (C	arlso	n kick)			
4th	0:07	UW	Gaglianone :	29 <sup>°</sup> yd	field o	goal	,			
OT	-	UW	Gaglianone	25 yd	field	goal				
				,	ΑU		UW			
First D	Downs			2	21		31			
Rushe	es-Yards			4	13-219	)	54-40	00		
Passii	ng Yards			2	216		121			
Comp	-Att-Int			1	16-23-	0	14-27	7-3		
Total F	Plays-Yar	ds		6	66-43	5	81-52	21		
Punts	-Avg.			4	1-45.8		3-26.	3		
Fumb	les/Lost			(	0/0		0/0			
Penal	ties-Yards	3		(	9-75		3-28			
3rd Do	own Conv	<i>'</i> .		4	1-of-12	2	3-of-	12		
Time	of Posses	sion		2	26:56		33:04	1		

RUSHING: (AU) - Artis-Payne 26-126 (2 TD); Louis 3-41; Grante 5-30; Marshall 7-18; Bray 1-5. (WIS) - Gordon 34-251 (3 TD); Clement 15-105; Doe 2-39; Rushing 1-16; Watt 1-2; Stave 1-(-13).

PASSING: (AU) - Marshall 15-22-0-217 (2 TD); Uzomah 1-1-0-(-1). (WIS) - Stave 14-27-3-121 (TD).

RECEIVING: (AU) - Louis 1-66 (TD); Bray 5-63; Coates 4-24; M. Davis 2-21; Uzomah 1-20 (TD); Artis-Payne 1-18; Ray 1-5; Marshall 1-(-1). (WIS) - Erickson 4-38; Arneson 2-33; Fumagalli 2-18; Clement 2-11 (TD); Doe 1-10; Fredrick 1-9; Gordon 2-2.

# **GAME-BY-GAME STATISTICS**

### Since 1990 Bowl Games

					Rank		ΑU	Rus	shing		Pass	sing		Tot	Off	OPP	Rι	ushing		Pa	assing		TotC	)ff
Date	Bowl	Re	sult	Attend	AU (	)PP	FD	No	Yds	TD	C- A- I	Yds	TD	No	Yds	FD	No	Yds	TD	C- A- I	Yds	TD	No	Yds
12-29-90	Peach	W	27-23	38,912			24		89	1	31-48-0	351	1		440	15		121	3	10-19-0	99	0		220
1-1-96	Outback	L	13-43	65,313			19		220	1	8-33-2	314	1		314	22		266	1	14-29-1	487	4		487
12-31-96	Independenc	ce W	32-29	41,366			27	36	161	2	24-42-1	370	2	78	531	21	58	239	3	9-16-0	148	1	74	387
1-2-98	Peach	W	21-17	71,212			18	36	107	2	15-44-0	259	0	80	366	4	27	60	1	11-25-1	86	0	52	146
1-1-01	Citrus	L	28-31	66,928			23	35	92	1	28-37-2	394	3	72	486	21	42	159	2	15-21-0	294	2	63	453
12-31-01	Peach	L	10-16	71,827			12	32	31	0	18-28-2	145	1	60	176	12	40	174	2	13-21-1	114	0	61	288
1-1-03	Cap. One	W	13-9	66,334			15	50	200	2	10-17-1	78	0	67	278	15	36	170	0	10-27-1	98	0	63	268
12-31-03	Music City	W	28-14	55,109			15	40	197	4	11-23-1	157	0	63	354	18	37	58	0	17-29-1	203	1	66	261
1-3-05	Sugar	W	16-13	77,349	3	9	14	43	110	0	11-16-1	189	1	59	299	19	22	76	0	21-38-2	299	2	60	375
1-2-06	Cap. One	L	10-24	57,221	7	21	19	35	99	0	15-33-1	137	1	68	236	24	42	247	1	15-27-0	301	2	69	548
1-1-07	Cotton	W	17-14	66,777	10	22	12	35	67	1	10-21-0	111	1	56	178	17	38	104	1	14-27-1	126	1	65	230
12-31-07	Chick-fil-A	W	23-20	74,413	22	15	24	47	190	2	26-43-1	233	1	90	423	12	40	189	2	14-33-0	104	0	73	293
1-1-10	Outback	W	38-35	49,383			18	39	190	3	20-33-2	235	1	72	425	34	37	89	1	47-78-5	532	4	115	621
1-10-11	BCS	W	22-19	78,608	1	2	28	50	254	0	20-35-1	265	2	85	519	23	32	75	0	28-41-2	374	2	73	449
12-31-11	Chick-fil-A	W	43-24	72,919	25		22	44	273	4	12-23-0	181	1	67	454	25	30	123	1	26-41-1	312	2	71	435
1-6-14	BCS	L	31-34	94,208	2	1	25	53	232	2	14-27-1	217	2	80	449	19	31	148	1	20-35-0	237	2	66	385
1-1-15	Outback	L	31-34	44,023	19	17	21	43	219	2	16-23-0	216	2	66	435	31	54	400	3	14-27-3	121	1	81	521
12-30-15	B'ham	W	31-10	59,430			23	56	252	3	10-16-3	150	1	72	402	13	31	99	0	16-37-1	106	0	68	205
1-2-17	Sugar	L	19-35	54,077	14	7	22	46	185	1	13-27-1	154	1	73	339	28	43	228	3	19-28-0	296	2	71	524
1-1-18	Chick-fil-A	L	24-37	71,109	7	12	28	44	90	2	28-43-2	331	1	87	421	20	36	169	1	16-34-0	242	2	71	411
12-28-19	Music City	W	63-14	59,024			24	52	208	3	16-30-0	378	5	75	586	17	27	79	2	22-38-2	184	0	65	263

# Records Update

# **CAREER RECORDS UPDATE**

Civilig Idiadyc			
Player	Seasons	Rec	Yards
Terry Beasley	1969-71	141	2507
Tyrone Goodson	1993-97	136	2283
Karsten Bailey	1995-98	150	2174
Courtney Taylor	2003-06	153	2098
Emory Blake	2009-12	128	2022
Frank Sanders	1991-94	121	1998
Darvin Adams	2008-10	115	1978
Freddy Weygand	1984-88	99	1946
Lawyer Tillman	1985-88	93	1808
Sammie Coates	2012-14	82	1757
Darius Slayton	2016-18	79	1605
Rodgeriqus Smith	2004-08	114	1598
Byron Franklin	1977-80	74	1573
		178	1555
Ronney Daniels	1999-00	90	1446
Freddie Hyatt	1965-67	88	1396
Ricardo Louis	2012-15	98	1338
Seth Williams	2018-	81	1335
Devin Aromashodu	2002-05	71	1333
Alexander Wright	1986-89	56	1320
	Player Terry Beasley Tyrone Goodson Karsten Bailey Courtney Taylor Emory Blake Frank Sanders Darvin Adams Freddy Weygand Lawyer Tillman Sammie Coates Darius Slayton Rodgeriqus Smith Byron Franklin Ryan Davis Ronney Daniels Freddie Hyatt Ricardo Louis Seth Williams Devin Aromashodu	•	Player         Seasons         Rec           Terry Beasley         1969-71         141           Tyrone Goodson         1993-97         136           Karsten Bailey         1995-98         150           Courtney Taylor         2003-06         153           Emory Blake         2009-12         128           Frank Sanders         1991-94         121           Darvin Adams         2008-10         115           Freddy Weygand         1984-88         99           Lawyer Tillman         1985-88         93           Sammie Coates         2012-14         82           Darius Slayton         2016-18         79           Rodgeriqus Smith         2004-08         114           Byron Franklin         1977-80         74           Ryan Davis         2015-18         178           Ronney Daniels         1999-00         90           Freddie Hyatt         1965-67         88           Ricardo Louis         2012-15         98           Seth Williams         2018-         81           Devin Aromashodu         2002-05         71

# Yards Per Reception (min. 40 receptions)

Receiving Yardage

Player	Seasons	Rec	Yards	Yds/Rec
1. Alexander Wright	1986-89	56	1320	23.57
2. Sammie Coates	2012-14	82	1757	21.43
3. Byron Franklin	1977-80	74	1573	21.26
4. Darius Slayton	2016-18	79	1605	20.32
5. Freddy Weygand	1984-88	99	1946	19.66
6. Jimmy Phillips	1955-57	52	1012	19.46
7. Devin Aromashodu	2002-05	71	1333	18.77
8. Terry Beasley	1969-71	141	2507	17.78
9. Darvin Adams	2008-10	115	1978	17.20
10. Erk Russell	1947-49	41	701	17.10
Seth Williams	2018-	81	1335	16.48

# **Touchdown Receptions**

	Player	Seasons	Rec	TD
1.	Terry Beasley	. 1969-71	141	29
	Ben Obomanu		97	18
3.	Darvin Adams	. 2008-10	115	17
	Karsten Bailey	. 1995-98	150	17
5.	Emory Blake	. 2009-12	128	16
6.	Frank Sanders	. 1991-94	121	15
	Byron Franklin	. 1977-80	74	15
8.	Philip Lutzenkirchen	. 2009-12	59	14
	Lawyer Tillman	. 1985-88	93	14
10.	Seth Williams	2018-	61	13
	Sammie Coates	2012-14	82	13

# **Quarterback Sacks**

	Player	Seasons	Total Yds	Sacks
1.	Quentin Groves	2004-07	169	26.0
	Gerald Robinson	1982-85	150	26.0
3.	Antonio Coleman	2006-09	147	24.5
4.	Tracy Rocker	1985-88	146	21.0
	Craig Ogletree	1986-89	117	21.0
6.	Dee Ford	2009-13	163	20.5
7.	Reggie Torbor	2000-03	128	18.5
8.	Corey Lemonier	2010-12	111	17.0
	Leonardo Carson	1996-99	123	17.0
	Willie Whitehead	1991-94	108	17.0
	Marlon Davidson	2016-	112	17.0

# **SINGLE-SEASON RECORDS UPDATE**

# **Touchdown Receptions**

Player	Season	Rec	TD
1. Terry Beasley	1971	55	12
2. Terry Beasley	1970	52	11
3. Darvin Adams	2009	60	10
4. Ronney Daniels	1999	56	9
Byron Franklin	1980	32	9
6. Seth Williams	2019	55	8
Emory Blake	2010	33	8

# **Punting Average** (min. 35 punts)

	Player	Year	No	Yards	Avg
1.	Terry Daniel	1993	51	2393	46.92
2.	Lewis Colbert	1985	57	2610	45.79
3.	Kody Bliss	2006	47	2149	45.72
4.	Kody Bliss	2005	44	1975	44.89
5.	Arryn Siposs	2018	48	2145	44.63
6.	Terry Daniel	1994	53	2358	44.49
	Brian Shulman		49	2161	44.10
8.	Damon Duval	2001	51	2244	44.00
9.	Arryn Siposs	2019	57	2498	43.8
10.	Damon Duval	2002	54	2344	43.41
11.	Damon Duval	2000	65	2811	43.25

# Passina Yardage (Freshman)

Player	Year	Att	Comps	Pct	Yards
1. Bo Nix	2019	351	200	.569	2366
2. Stan White	1990	338	180	.533	2242
3. Gabe Gross	1998	197	88	.447	1222
4. Sean White	2015	143	83	.580	1166
5. Jason Campbell	2001	142	89	.627	1117
6. Jeff Klein	1999	169	85	.503	1038
7. Jonathan Wallace	2012	80	46	.575	720
8. Jeremy Johnson	2013	41	29	.707	422
9. Brandon Cox	2004	34	22	.647	257
10. Blake Field	2005	31	21	.677	237

# Pass Attempts (Freshman)

	PlayerYear	Yards	Pct	Comp	Att
1	. Bo Nix2019	2366	.569	200	351
2	. Stan White1990	2242	.533	180	338
3	. Gabe Gross	1222	.447	88	197
4	. Jeff Klein1999	1038	.503	85	169
5	. Sean White	1166	.580	83	143
6	. Jason Campbell2001	1117	.627	89	142
7	. Jonathan Wallace2012	720	.575	46	80
8	. Jeremy Johnson2013	422	.707	29	41
9	. Ken Hobby 1981	163	.343	12	35
10	. Brandon Cox2004	257	.647	22	34

# Pass Completions (Freshman)

Player	Year	Att	Yards	Comp
1. Bo Nix	2019	351	2366	200
2. Stan White	1990	338	2242	180
3. Jason Campbell	2001	142	1117	89
4. Gabe Gross	1998	197	1222	88
5. Jeff Klein	1999	169	1038	85
6. Sean White	2015	143	1166	83
7. Jonathan Wallace	2012	80	720	46
8. Jeremy Johnson	2013	41	422	29
9. Brandon Cox	2004	34	257	22
10. Blake Field	2005	31	237	21

# Records Update

# Completion Percentage (Freshman) (min. 50 attemps)

Player	Year	Att	Comp	PCT
1. Jason Campbell	2001	142	89	.627
2. Sean White	2015	143	83	.580
3. Jonathan Wallace	2012	80	46	.575
4. Bo Nix	2019	351	200	.569
5. Stan White	1990	338	180	.533
6. Jeff Klein	1999	169	85	.503
7. Gabe Gross	1998	197	88	.447

# Touchdown Passes (Freshman)

]	Player	Year	Att	Comp	Yards	TD
1. ]	Bo Nix	2019	351	200	2366	15
2. 5	Stan White	1990	338	180	2242	14
3. (	Gabe Gross	1998	197	88	1222	7
4. J	Jeff Klein	1999	169	85	1038	6
J	Jeremy Johnson	2013	41	27	393	6
6. J	Jonathan Wallace	2012	80	46	720	4
]	Brandon Cox	2004	34	22	257	4
J	Jason Campbell	2001	142	89	117	4
9. ]	Blake Field	2005	31	21	237	3
10. l	Kodi Burns	2007	26	10	145	2
J	Joey Gatewood	2019	7	5	54	2

# Passing Efficiency (Freshman) (min. 50 attempts)

•		,	`		,			
Player	Year	Comp	Att	Pct	Yards	TD	Int	Rating
1. Jonathan Wallace	2012	46	80	.575	720	4	4	139.60
2. Jason Campbell	2001	89	142	.627	117	4	4	132.41
3. Bo Nix	2019	200	351	.569	2366	15	6	124.29
4. Sean White	2015	83	143	.580	1166	1	4	123.25
5. Stan White	1990	180	338	.533	2242	14	14	114.36
6. Jeff Klein	1999	85	169	.503	1038	6	9	102.95
7 Gabe Gross	1998	88	197	447	1222	7	12	49 42

# Alphabetical Roster

NO	NAME	POS	HT	WT	YR	HOMETOWN	NO	NAME	POS	НТ	WT	YR	HOMETOWN
37	Payton Anderson	RB	5-11	205	Fr.	Fyffe, AL	8	Coynis Miller Jr.	DT	6-2	312	So.	Decatur, AL
15	Wil Appleton	QB	5-11	194	Sr.	Albertville, AL	32	Malik Miller	RB	5-11	235	Jr.	Huntsville, AL
16	Malcolm Askew	DB	5-11	185	So.	McCalla, AL	21	Smoke Monday	DB	6-2	186	So.	Atlanta, GA
12	Devan Barrett	DB	6-0	195	Jr.	Tampa, FL	35	James Owens Moss	WR	5-9	182	Jr.	Opelika, AL
79	Kamaar Bell	OL	6-2	320	Fr.	Moultrie, GA	55	T.D. Moultry	Buck	6-2	243	Jr.	Birmingham, AL
39	Chris Bobo	DB	5-11	183	RFr.	Alpharetta, GA	95	Reece Mullins	DE	6-3	225	Fr.	Marietta, GA
93	Devonte Booker	DE	5-11	221	RFr.	Orlando, FL	63	Peyton Nance	DT	5-11	302	So.	Attalla, AL
52	Nick Brahms	OL	6-3	301	So.	Navarre, FL	30	Tommy Nesmith	WR	6-0	168	Fr.	Auburn, AL
73	Gabe Brinson	DT	6-5	289	RFr.	Lorton, VA	44	Daquan Newkirk	DT	6-3	306	Jr.	Orlando, FL
33	K.J. Britt	LB	6-0	236	Jr.	Oxford, AL	99	Spencer Nigh	FB	6-0	267	Sr.	Magnolia, TX
48	O.C. Brothers	LB	6-1	231	Fr.	Titusville, FL	10	Bo Nix	QB	6-2	207	Fr.	Pinson, AL
5	Derrick Brown	DT	6-5	318	Sr.	Sugar Hill, GA	51	Justin Osborne	OL	6-4	280	Fr.	Flower Mound, TX
43	Kameron Brown	LB	6-0	255	Fr.	Sugar Hill, GA	87	Pace Ozmint	WR	6-1	196	Sr.	Glencoe, AL
1	Big Kat Bryant	DE	6-5	247	Jr.	Cordele, GA	10	Owen Pappoe	LB	6-1	219	Fr.	Lawrenceville, GA
80	Sal Cannella	WR	6-5	228	Sr.	Schaumburg, IL	36	Ben Patton	K	5-9	180	Fr.	Rochester, MI
26	Anders Carlson	K	6-5	213	So.	Colorado Springs, CO	82	Cameron Payne	WR	6-2	211	So.	Oak Ridge, NC
47	Craig Carter	DB	5-11	196	Sr.	Milton, GA	15	Jordyn Peters	DB	6-1	195	Jr.	Muscle Shoals, AL
91	Nick Coe	Buck	6-5	291	Jr.	Asheboro, NC	22	Erik Piedy	DB	5-10	175	RFr.	New Orleans, LA
3	Marlon Davidson	DE	6-3	278	Sr.	Greenville, AL	37	Stone Powell	LB	6-2	222	Fr.	Hartselle, AL
13	Javaris Davis	DB	5-10	180	Sr.	Jacksonville, FL	18	Nehemiah Pritchett	DB	6-1	162	Fr.	Jackson, AL
86	Luke Deal	TE	6-6	251	Fr.	Greenwood, SC	17	Jacoby Puckett	DB	6-0	176	Fr.	Griffin, GA
27	Tanner Dean	LB	6-3	214	So.	Birmingham, AL	11	Zion Puckett	DB	5-11	208	Fr.	Griffin, GA
20	Jeremiah Dinson	DB	6-0	191	Sr.	Miami, FL	67	Jacob Quattlebaum	LS	6-0	235	RFr.	Enterprise, AL
71	Jack Driscoll	OL	6-5	296	Sr.	Madison, CT	21	Mark-Antony Richards	RB	6-1	195	Fr.	Wellington, FL
14	Zach Farrar	WR	6-4	210	Jr.	Keller, TX	40	Jacob Rogers	DB	6-0	209	Sr.	Goodwater, AL
41	Josh French	DB	5-11	203	Jr.	Birmingham, AL	83	Malcolm Russell	WR	5-11	195	RFr.	Pelham, AL
85	Tyler Fromm	TE	6-5	218	Fr.	Warner Robins, GA	72	Prince Micheal Sammon	s OL	6-7	307	Jr.	Blanchester, OH
89	Phelps Gambill	TE	6-5	276	Sr.	Nashville, TN	24	Cord Sandberg	QB	6-3	229	RFr.	Bradenton, FL
28	Devin Guice	DB	5-8	160	Jr.	Opelika, AL	5	Anthony Schwartz	WR	6-0	179	So.	Pembroke Pines, FL
29	Derick Hall	Buck	6-3	230	Fr.	Gulfport, MS	70	David Shannon	OL	6-7	239	So.	Birmingham, AL
59	Brodarious Hamm	OL	6-5	312	So.	Griffin, GA	66	Bailey Sharp	OL	6-5	305	Sr.	Marietta, GA
96	Jaren Handy	DL	6-5	259	Fr.	Hattiesburg, MS	16	Jashawn Sheffield	WR	6-1	183	Fr.	Brunswick, GA
77	Marquel Harrell	OL	6-3	309	Sr.	Atlanta, GA	47	John Samuel Shenker	TE	6-3	248	So.	Albany, GA
33	Will Hastings	WR	5-10	174	Sr.	Little Rock, AR	32	Sam Sherrod	DB	5-11	194	Sr.	Birmingham, AL
53	Sawyer Hennis	LB	6-0	204	Fr.	Greenville, AL	9	Jamien Sherwood	DB	6-2	204	So.	Jensen Beach, FL
19	Matthew Hill	WR	6-1	190	RFr.	Lawrenceville, GA	8	Shaun Shivers	RB	5-7	179	So.	Fort Lauderdale, FL
64	Mike Horton	OL	6-4	325	Sr.	Atlanta, GA	26	Jaylin Simpson	DB	6-0	162	Fr.	Brunswick, GA
4	Noah Igbinoghene	DB	5-11	200	Jr.	Trussville, AL	90	Arryn Siposs	P	6-3	212	Jr.	Melbourne, Australia
50		OL	6-2	299	,	Stone Mountain, GA	53	Clarke Smith	LS	6-3	231	Jr.	Leeds, AL
65	Alec Jackson	OL	6-5	304	So.	Montgomery, AL	12	Eli Stove	WR	6-0	188	Jr.	Niceville, FL
11	Shedrick Jackson	WR	6-0	198	So.	Hoover, AL	62	Kameron Stutts	OL	6-4	320	RFr.	Killen, AL
46	Jacob Jasinski	RB	5-10	192	RFr.	Birmingham, AL	60	Bill Taylor	LS	6-3	226	So.	Northport, AL
45	Caleb Johnson	DE	6-2	257	RFr.	Columbus, GA	24	Daniel Thomas	DB	5-11		Sr.	Montgomery, AL
6	Ja'Varrius Johnson	WR	5-9	163	Fr.	Trussville, AL	38	Barrett Tindall	LB	6-0	219	So.	Birmingham, AL
22	Harold Joiner	RB	6-4	215	RFr.	Birmingham, AL	98	Trent Townsend	DL	6-4	269	Fr.	Kennesaw, GA
58	Keiondre Jones	OL	6-3	325	Fr.	LaGrange, GA	68	Austin Troxell	OL	6-6	310	So.	Huntsville, AL
75	Trent Kelley	OL	6-5	287	Sr.	Phenix City, AL	94	Tyrone Truesdell	DT	6-2	310	Jr.	Augusta, GA
54	Kaleb Kim	OL	6-4	300	Sr.	Buford, GA	6	Christian Tutt	DB	5-11		So.	Thomson, GA
25	Sage Ledbetter	K	6-0	176	Sr.	Auburn, AL	46	Harry Veal	LB	6-1	219		St. Simons Island, GA
14	Traivon Leonard	DB	6-0	198	Jr.	West Palm Beach, FL	42	Jacob vonEschenbach	Buck	6-1	211	Jr.	Enterprise, AL
49	Barton Lester	LB	6-3	207	So.	Montgomery, AL	97	Gary Walker	DE	6-0	283	Sr.	Toccoa, GA
13	Trey Lindsey	QB	6-0	178	Fr.	Montgomery, AL	57	Brooks Walton	LB	5-11		RFr.	Little Rock, AR
52	Russ Logan	LB	5-11	183	RFr.	Eutaw, AL	76	Prince Tega Wanogho	OL	6-7	305	Sr.	Delta State, Nigeria
56	Tashawn Manning	OL	6-3	326	So.	Apopka, FL	28	JaTarvious Whitlow	RB	6-0	210	So.	LaFayette, AL
39	Patrick Markwalter	K/P	6-0	206	Fr.	Atlanta, GA	3	D.J. Williams	RB	5-10		Fr.	Lake Placid, FL
36	Josh Marsh	LB	6-2	218	RFr.	Decatur, AL	18	Seth Williams	WR	6-3	224	So.	Cottondale, AL
9	Kam Martin	RB	5-10	189	Sr.	Port Arthur, TX	42	Jay Jay Wilson	W K HB	6-3	249	Sr.	Valencia, CA
35	Zakoby McClain	LB	5-10 6-0	210	Sr. So.	Valdosta, GA	25	Colby Wooden	пь Buck	6-4	249	Sr. Fr.	Lawrenceville, GA
	Roger McCreary	DB	6-0	188	So.		31	Chandler Wooten	LB	6-2	243		Acworth, GA
23 84	Jackson McFadden	WR	6-0 6-1	185	So. RFr.	Mobile, AL Nashville, TN	31	Chandlet Woolell	LD	0-2	220	Jr.	Acwortii, GA
04	Jackson wichauden	V V	0-1	103	Kri.	masiiviiie, 11v							

# **Numerical Roster**

NO	NAME	POS	HT	WT	YR	HOMETOWN	NO	NAME	POS	HT	WT	YR	HOMETOWN
1	Big Kat Bryant	DE	6-5	247	Jr.	Cordele, GA	39	Patrick Markwalter	K/P	6-0	206	Fr.	Atlanta, GA
3	Marlon Davidson	DE	6-3	278	Sr.	Greenville, AL	40	Jacob Rogers	DB	6-0	209	Sr.	Goodwater, AL
3	D.J. Williams	RB	5-10	216	Fr.	Lake Placid, FL	41	Josh French	DB	5-11	203	Jr.	Birmingham, AL
4	Noah Igbinoghene	DB	5-11	200	Jr.	Trussville, AL	42	Jay Jay Wilson	HB	6-3	249	Sr.	Valencia, CA
5	Derrick Brown	DT	6-5	318	Sr.	Sugar Hill, GA	42	Jacob vonEschenbach	Buck	6-1	211	Jr.	Enterprise, AL
5	Anthony Schwartz	WR	6-0	179	So.	Pembroke Pines, FL	43	Kameron Brown	LB	6-0	255	Fr.	Sugar Hill, GA
6	Christian Tutt	DB	5-11		So.	Thomson, GA	44	Daquan Newkirk	DT	6-3	306	Jr.	Orlando, FL
6	Ja'Varrius Johnson	WR	5-9	163	Fr.	Trussville, AL	45	Caleb Johnson	DE	6-2	257	RFr.	Columbus, GA
8	Coynis Miller Jr.	DT	6-2	312	So.	Decatur, AL	46	Jacob Jasinski	RB	5-10	192	RFr.	Birmingham, AL
8	Shaun Shivers	RB	5-7	179	So.	Fort Lauderdale, FL	46	Harry Veal	LB	6-1	219		St. Simons Island, GA
9	Kam Martin	RB	5-10		Sr.	Port Arthur, TX		•	DB	5-11	196	Sr.	Milton, GA
					So.	*	47	Craig Carter John Samuel Shenker				So.	,
9	Jamien Sherwood	DB	6-2	204		Jensen Beach, FL	47	<i>'</i>	TE	6-3	248		Albany, GA
10	Bo Nix	QB	6-2	207	Fr.	Pinson, AL	48	O.C. Brothers	LB	6-1	231	Fr.	Titusville, FL
10	Owen Pappoe	LB	6-1	219	Fr.	Lawrenceville, GA	49	Barton Lester	LB	6-3	207	So.	Montgomery, AL
11	Shedrick Jackson	WR	6-0	198	So.	Hoover, AL	50	Jalil Irvin	OL	6-2	299		Stone Mountain, GA
11	Zion Puckett	DB	5-11		Fr.	Griffin, GA	51	Justin Osborne	OL	6-4	280	Fr.	Flower Mound, TX
12	Devan Barrett	DB	6-0	195	Jr.	Tampa, FL	52	Nick Brahms	OL	6-3	301	So.	Navarre, FL
12	Eli Stove	WR	6-0	188	Jr.	Niceville, FL	52	Russ Logan	LB	5-11	183	RFr.	Eutaw, AL
13	Javaris Davis	DB	5-10	180	Sr.	Jacksonville, FL	53	Clarke Smith	LS	6-3	231	Jr.	Leeds, AL
13	Trey Lindsey	QB	6-0	178	Fr.	Montgomery, AL	53	Sawyer Hennis	LB	6-0	204	Fr.	Greenville, AL
14	Traivon Leonard	DB	6-0	198	Jr.	West Palm Beach, FL	54	Kaleb Kim	OL	6-4	300	Sr.	Buford, GA
14	Zach Farrar	WR	6-4	210	Jr.	Keller, TX	55	T.D. Moultry	Buck	6-2	243	Jr.	Birmingham, AL
15	Wil Appleton	QB	5-11	194	Sr.	Albertville, AL	56	Tashawn Manning	OL	6-3	326	So.	Apopka, FL
15	Jordyn Peters	DB	6-1	195	Jr.	Muscle Shoals, AL	57	Brooks Walton	LB	5-11	197	RFr.	Little Rock, AR
16	Malcolm Askew	DB	5-11	185	So.	McCalla, AL	58	Keiondre Jones	OL	6-3	325	Fr.	LaGrange, GA
16	Jashawn Sheffield	WR	6-1	183	Fr.	Brunswick, GA	59	Brodarious Hamm	OL	6-5	312	So.	Griffin, GA
17	Jacoby Puckett	DB	6-0	176	Fr.	Griffin, GA	60	Bill Taylor	LS	6-3	226	So.	Northport, AL
18	Seth Williams	WR	6-3	224	So.	Cottondale, AL	62	Kameron Stutts	OL	6-4	320	RFr.	Killen, AL
18	Nehemiah Pritchett	DB	6-1	162	Fr.	Jackson, AL	63	Peyton Nance	DT	5-11	302	So.	Attalla, AL
19	Matthew Hill	WR	6-1	190	RFr.	Lawrenceville, GA	64	Mike Horton	OL	6-4	325	Sr.	Atlanta, GA
20	Jeremiah Dinson	DB	6-0	191	Sr.	Miami, FL	65	Alec Jackson	OL	6-5	304	So.	Montgomery, AL
21	Smoke Monday	DB	6-2	186	So.	Atlanta, GA	66	Bailey Sharp	OL	6-5	305	Sr.	Marietta, GA
21	Mark-Antony Richards	RB	6-1	195	Fr.	Wellington, FL	67	Jacob Quattlebaum	LS	6-0	235	RFr.	Enterprise, AL
	Harold Joiner	RB		215	RFr.	· ·		Austin Troxell		6-6	310	So.	Huntsville, AL
22	· · · · · · · · · · · · · · · · · · ·		6-4			Birmingham, AL	68	David Shannon	OL		239		
22	Erik Piedy	DB	5-10		RFr.	New Orleans, LA	70		OL	6-7		So.	Birmingham, AL
23	Roger McCreary	DB	6-0	188	So.	Mobile, AL	71	Jack Driscoll	OL	6-5	296	Sr.	Madison, CT
24	Cord Sandberg	QB	6-3	229	RFr.	Bradenton, FL	72	Prince Sammons	OL	6-7	307	Jr.	Blanchester, OH
24	Daniel Thomas	DB	5-11		Sr.	Montgomery, AL	73	Gabe Brinson	DT	6-5	289	RFr.	Lorton, VA
25	Colby Wooden	Buck	6-4	243	Fr.	Lawrenceville, GA	75	,	OL	6-5	287	Sr.	Phenix City, AL
25	•	K	6-0	176	Sr.	Auburn, AL		Prince Tega Wanogho	OL	6-7	305	Sr.	Delta State, Nigeria
26	Anders Carlson	K	6-5	213		Colorado Springs, CO	77	Marquel Harrell	OL	6-3	309	Sr.	Atlanta, GA
26	Jaylin Simpson	DB	6-0	162	Fr.	Brunswick, GA	79	Kamaar Bell	OL	6-2	320	Fr.	Moultrie, GA
27	Tanner Dean	LB	6-3	214	So.	Birmingham, AL	80	Sal Cannella	WR	6-5	228	Sr.	Schaumburg, IL
28	Devin Guice	DB	5-8	160	Jr.	Opelika, AL	82	Cameron Payne	WR	6-2	211	So.	Oak Ridge, NC
28	JaTarvious Whitlow	RB	6-0	210	So.	LaFayette, AL	83	Malcolm Russell	WR	5-11	195	RFr.	Pelham, AL
29	Derick Hall	Buck	6-3	230	Fr.	Gulfport, MS	84	Jackson McFadden	WR	6-1	185	RFr.	Nashville, TN
30	Tommy Nesmith	WR	6-0	168	Fr.	Auburn, AL	85	Tyler Fromm	TE	6-5	218	Fr.	Warner Robins, GA
31	Chandler Wooten	LB	6-2	228	Jr.	Acworth, GA	86	Luke Deal	TE	6-6	251	Fr.	Greenwood, SC
32	Malik Miller	RB	5-11	235	Jr.	Huntsville, AL	87	Pace Ozmint	WR	6-1	196	Sr.	Glencoe, AL
32	Sam Sherrod	DB	5-11	194	Sr.	Birmingham, AL	89	Phelps Gambill	TE	6-5	276	Sr.	Nashville, TN
33	K.J. Britt	LB	6-0	236	Jr.	Oxford, AL	90	Arryn Siposs	P	6-3	212	Jr.	Melbourne, Australia
33	Will Hastings	WR	5-10	174	Sr.	Little Rock, AR	91	Nick Coe	Buck	6-5	291	Jr.	Asheboro, NC
35	Zakoby McClain	LB	6-0	210	So.	Valdosta, GA	93	Devonte Booker	DE	5-11	221	RFr.	Orlando, FL
35	James Owens Moss	WR	5-9	182	Jr.	Opelika, AL	94	Tyrone Truesdell	DT	6-2	310	Jr.	Augusta, GA
36	Josh Marsh	LB	6-2	218	RFr.	Decatur, AL	95	Reece Mullins	DE	6-3	225	Fr.	Marietta, GA
36	Ben Patton	K	5-9	180	Fr.	Rochester, MI	96	Jaren Handy	DL	6-5	259	Fr.	Hattiesburg, MS
37	Payton Anderson	RB	5-11		Fr.	Fyffe, AL	97	Gary Walker	DE	6-0	283	Sr.	Toccoa, GA
37	Stone Powell	LB	6-2	222	Fr.	Hartselle, AL	98	Trent Townsend	DL	6-4	269	Fr.	Kennesaw, GA
38	Barrett Tindall	LB	6-2	219	So.	Birmingham, AL	99	Spencer Nigh	FB	6-0	267	Sr.	Magnolia, TX
39	Chris Bobo	DB	5-11		RFr.	Alpharetta, GA	22	opencer mign	I.D	0-0	207	31.	magiiolia, 1 A
33	CIII IS DOUG	עע	J-11	103	М1.	Aipharetta, GA							

# **Depth Chart**

# Offense

QB	10	BO NIX (6-2, 207, Fr.)
	24	Cord Sandberg (6-3, 229, RFr.)
	15	Wil Appleton (5-11, 194, Sr.)
RB	9	Kam Martin (5-10, 189, Sr.) OR
	28	JaTarvious Whitlow (6-0, 210, So.) OR
	32	Malik Miller (5-11, 235, Jr.) OR
	8	Shaun Shivers (5-7, 179, So.) OR
	3	D.J. Willlams (5-10, 216, Fr.) OR
	22	Harold Joiner (6-4, 215, RFr.)
TE/HB	99	SPENCER NIGH (6-0, 267, Sr.) OR
	42	JAY JAY WILSON (6-3, 249, Sr.)
	47	John Samuel Shenker (6-3, 248, So.) OR
	22	Harold Joiner (6-4, 215, RFr.)
WR	18	SETH WILLIAMS (6-3, 224, So.) OR
	5	ANTHONY SCHWARTZ (6-0, 179, So.)
WR	80	SAL CANNELLA (6-5, 228, Sr.)
	11	Shedrick Jackson (6-0, 198, So.)
WR	12	ELI STOVE (6-0, 188, Jr.)
	19	Matthew Hill (6-1, 190, RFr.)
WR	33	WILL HASTINGS (5-10, 174, Sr.)
	14	Zach Farrar (6-4, 210, Jr.)
LT	76	PRINCE TEGA WANOGHO (6-7, 305, Sr.)
	66	Bailey Sharp (6-5, 305, Sr.) OR
	65	Alec Jackson (6-5, 304, So.)
LG	77	MARQUEL HARRELL (6-3, 309, Sr.)
	56	Tashawn Manning (6-3, 326, So.)
C	52	NICK BRAHMS (6-3, 301, So.)
	54	Kaleb Kim (6-4, 300, Sr.)
RG	64	MIKE HORTON (6-4, 325, Sr.)
	50	Jalil Irvin (6-2, 299, RFr.)
RT	71	JACK DRISCOLL (6-5, 296, Sr.)
	59	Brodarious Hamm (6-5, 312, So.)

# **Special Teams**

PK	26	ANDERS CARLSON (6-5, 213, So.)
	25	Sage Ledbetter (6-0, 176, Sr.)
P	90	ARRYN SIPOSS (6-3, 212, Jr.)
	39	Patrick Markwalter (6-0, 206, Fr)
Н	25	SAGE LEDBETTER (6-0, 176, Sr.)
	90	Arryn Siposs (6-3, 212, Jr.)
LS	53	CLARKE SMITH (6-3, 231, Jr.) [Punt]
	67	JACOB QUATTLEBAUM (6-0, 235, RFr.) [FG/PAT]
PR	6	CHRISTIAN TUTT (5-11, 190, So.)
	13	Javaris Davis (5-10, 180, Sr.)
KR	4	NOAH IGBINOGHENE (5-11, 200, Jr.) AND
	8	SHAUN SHIVERS (5-7, 179, So.)

# **Defense**

Buck	1	BIG KAT BRYANT (6-5, 247, Jr.)
	55	T.D. Moultry (6-2, 243, Jr.)
DT	5	DERRICK BROWN (6-5, 318, Sr.)
	91	Nick Coe (6-5, 291, Jr.)
	97	Gary Walker (6-0, 283, Sr.)
DT	94	TYRONE TRUESDELL (6-2, 310, Jr.)
	91	Nick Coe (6-5, 291, Jr.)
	8	Coynis Miller (6-2, 312, So.)
DE	3	MARLON DAVIDSON (6-3, 278, Sr.)
	91	Nick Coe (6-5, 291, Jr.)
	29	Derick Hall ( 6-3, 230, Fr.)
OLB	31	CHANDLER WOOTEN (6-2, 228, Jr.)
	91	Nick Coe (6-5, 291, Jr.)
LB	10	OWEN PAPPOE (6-1, 219, Fr.) OR
	35	ZAKOBY MCCLAIN (6-0, 210, So.)
LB	33	K.J. BRITT (6-0, 236, Jr.) OR
	31	CHANDLER WOOTEN (6-2, 228, Jr.)
CB	4	NOAH IGBINOGHENE (5-11, 200, Jr.)
	23	Roger McCreary (6-0, 188, So.)
CB	13	JAVARIS DAVIS (5-10, 180, Sr.)
	12	Devan Barrett (6-0, 195, Jr.) OR
	18	Nehemiah Pritchett (6-1, 162, Fr.)
Star	6	CHRISTIAN TUTT (5-11, 190, So.)
	13	Javaris Davis (5-1, 180, Sr.) OR
	15	Jordyn Peters (6-1, 195, Jr.)
S	20	JEREMIAH DINSON (6-0, 191, Sr.)
	21	Smoke Monday (6-2, 186, So.)
S	24	DANIEL THOMAS (5-11, 209, Sr.)
	9	Jamien Sherwood (6-2, 204, So.)

# **Pronunciation Guide**

	i i olioliciation oolae										
NO	NAME	PRONUNCIATION									
79	KAMAAR Bell	kah-marr									
80	Sal CANNELLA	can-NELL-lah									
26	ANDERS Carlson	ON-durs									
13	JAVARIS Davis	ja-VAR-is									
14		fah-rarr									
28	Devin GUICE	gice (sounds like ice)									
59		bro-DARE-ree-us									
77	Marquel HARRELL	hah-RELL									
4	Noah IGBINOGHENE	IG-bin-NOG-ge-nee									
6	JA'VARRIUS Johnson	jah-VARE-ree-us									
58	KEIONDRE Jones	kee-ON-dray									
56	TASHAWN Manning	TAY-shawn									
35	ZAKOBY McClain	zak-COE-bee									
8		conn-is									
32		muh-LEAK									
44		dah-quan									
10	Owen PAPPOE	POP-oh									
22	Erik PIEDY	PIE-dee									
16	JASHAWN Sheffield	JAY-shon									
8	Shaun SHIVERS	SHY-vurs									
90		air-ren SIPP-oss									
76	Prince TEGA WANOGHO	TAY-ga wah-NO-go									



**PAYTON ANDERSON** RB 5-11 • 205 • Fr. • HS Fyffe, Ala. (Fyffe)

2019: Walk-on running back who joined the team in August ... did not see game action

Education

HIGH SCHOOL: Prolific running back with more than 5,000 career yards and 115 career touchdowns ... rushed for 44 TD as a senior for Coach Paul Benefield at Fyffe High ... helped the Red Devils to three Class 2A state titles ... Alabama-Mississippi All-Star Game ... ASWA Class 2A Back of the Year finalist ... two years all-state ... member of Beta Club

PERSONAL: Birthday is November 22 ... son of Ashley and Greg Anthony and Chad Anderson ... has three siblings: Summer, Tate and Logan ... studying in the College of Education



WIL **APPLETON** 5-11 • 194 • Sr. • RS Albertville, Ala. (Albertville) Liberal Arts

2019: Reserve quarterback who saw his first action against Samford ... 2-2 passing for 17 yards with completions to Jackson McFadden and Pace Ozmint

2018: Did not see any game action

2017: Did not see game action while redshirting

HIGH SCHOOL: The region and county MVP his senior year playing for Coach Dale Pruitt at Albertville High ... passed for 6,577 yards and 60 touchdowns ... named all-region and all-county as a junior ... also a basketball letterman ... member of Key Club and math honor society

PERSONAL: Birthday is June 4 ... son of Donna and Hank Appleton ... father played football at Auburn ... has one sibling, Blakley ... earned his bachelor's degree from the College of Liberal Arts in December, 2019



#16 **MALCOLM ASKEW** 5-11 • 185 • So. • 1L McCalla, Ala. (McAdory) University College

2019: Reserve safety ... played in six games

2018: Reserve defensive back ... saw first game action vs. Alabama State

2017: Talented athlete who enrolled in January, 2017 ... redshirted the 2017 cam-

HIGH SCHOOL: Played at McAdory High for Coach David Powell ... 2016 regional MVP ... 2016 first team and 2015 second team ASWA all-state ... Alabama-Mississippi All-Star Game ... played quarterback as a senior ... rushed 61 times for 238 yards and three touchdowns ... completed 93-175 passes for 1,536

yards and 17 touchdowns ... also tallied 11 tackles and one interception on defense ... consensus four-star prospect ... No. 7 player in state of Alabama according to Rivals ... 247's No. 11 player in Alabama ... ranked No. 119 in ESPN300 ... ESPN's No. 3 player in Alabama ... CBS All-America ... helped Yellow Jackets to an 8-4 record and a trip to second round of Class 6A playoffs ... also played basketball and baseball ... member of National Honor Society and Mu Alpha Theta math honorary

PERSONAL: Birthday is October 11 ... son of James and LaTausha Askew ... has one sister, Taylor ... earned his bachelor's degree from the College of Liberal Arts in December, 2019



**DEVAN BARRETT** 6-0 • 195 • Jr. • 2L Tampa, Fla. (Tampa Catholic) Business

2019: Reserve cornerback.

2018: Versatile contributor at running back and defensive back ... moved to cornerback at end of fall camp ... 10-yard blocked punt return for a TD in the Alabama

2017: True freshman who saw backup action at tailback ... also a return man ... gained 26 yards on five carries in his debut against Georgia Southern ... 3 receptions gained 17 yards vs. Mercer ... 20 yards rushing vs. Mississippi State ... 4-yard TD catch from Malik Willis at Arkansas... 4-yard reception in Peach Bowl vs. UCF ... SEC first-year academic honor roll

HIGH SCHOOL: Multi-talented athlete for Coach Mike Gregory and the Tampa Catholic Crusaders, playing running back and safety ... 1,271 yards rushing, 11 TD in nine games as a senior with 1,507 all-purpose yards on offense ... 44 career TD and more than 4,000 total yards ... top 25 athlete for ESPN, top 15 athlete for Scout, top 15 running back for 247 Sports, and top 10 running back for Rivals ... placed in the top 300 players by ESPN, top 175 by both 247 Sports and Scout, and in the top 100 by Rivals ... one of the top 50 players from Florida according to ESPN, top 30 by 247 Sports, top 20 by Rivals, and fifth overall from Scout ... also played basketball

PERSONAL: Birthday is October 7 ... son of Reggie and Pam Barrett ... has two siblings, Jaaron and Trevor ... studying in the College of Business

### BARRETT'S CAREER RUSHING STATS

YEAR	G/GS	NO	YDS	AVG	TD	LP/OPPONENT
2017	14/0	14	79	5.6	0	14/ULM
	RARE	ETT'	SCAR	EED E	EC	FIVING STATS

YEAR	G/GS	NO	YDS	AVG	TD	LP/OPPONENT
2017	14/0	10	33	3.3	1	9/Mercer

# BARRETT'S CAREER DEFENSIVE STATS

YEAR	G/GS	TT	UT	AT	TFL-YDS	QBS-YDS	FF/FR	PD	I/YDS	
2017	14/0	1	1	0	0.0-0	0.0-0	0/0	0	0/0	
2018	4/0	3	3	0	0.0-0	0.0-0	0/0	0	0/0	
2019	7/0	0	0	0	0.0-0	0.0-0	0/0	0	0/0	
Total	25/0	4	4	0	0.0-0	0.0-0	0/0	0	0/0	

### BARRETT'S CAREER GAME HIGH STATS

Tackles1	3x (last: Liberty)	11/17/18
Rush Attempts 5	Ga Southern	9/2/17
Rush Yards 28	Ga Southern	9/2/17
Rush Long 14	ULM	11/18/17
Receptions3	Mercer	9/16/17
Rec. Yards 17	Mercer	9/16/17
Rec. Long9	Mercer	9/16/17
Rec. TD1	at Arkansas	10/21/17

# <u>Player Bios</u>

### **BARRETT'S GAME-BY-GAME RUSHING STATS**

DATE	OPPONENT	ATT	YDS	Avg.	TD	TD YDS
9/2/17	GA SOUTHERN	5	28	5.6	0	
9/9/17	at Clemson	0	0	0.0	0	
9/16/17	MERCER	0	0	0.0	0	
9/23/17	at Missouri	1	0	0.0	0	
9/30/17	MISSISSIPPI STATE	2	20	10.0	0	
10/7/17	OLE MISS	1	5	5.0	0	
10/14/17	at LSU	0	0	0.0	0	
10/21/17	at Arkansas	2	10	5.0	0	
11/4/17	at Texas A&M	0	0	0.0	0	
11/11/17	GEORGIA	0	0	0.0	0	
11/18/17	ULM	2	21	10.5	0	
11/25/17	ALABAMA	0	0	0.0	0	
12/2/17	vs. Georgia (SEC)	0	0	0.0	0	
1/1/18	vs. UCF (Peach)	1	-3	-3.0	0	

# BARRETT'S GAME-BY-GAME RECEIVING STATS

DATE	OPPONENT	REC	YDS	Avg.	TD	TD YDS
9/2/17	GA SOUTHERN	0	0	0.0	0	
9/9/17	at Clemson	0	0	0.0	0	
9/16/17	MERCER	3	17	5.7	0	
9/23/17	at Missouri	1	1	1.0	0	
9/30/17	MISSISSIPPI STATE	1	6	6.0	0	
10/7/17	OLE MISS	1	3	3.0	0	
10/14/17	at LSU	1	0	0.0	0	
10/21/17	at Arkansas	1	4	4.0	1	4
11/4/17	at Texas A&M	0	0	0.0	0	
11/11/17	GEORGIA	2	6	3.0	0	
11/18/17	ULM	0	0	0.0	0	
11/25/17	ALABAMA	0	0	0.0	0	
12/2/17	vs. Georgia (SEC)	1	1	1.0	0	
1/1/18	vs. UCF (Peach)	1	4	4.0	0	



# **KAMAAR BELL** 6-2 • 320 • Fr. • HS Moultrie, Ga. (Colquitt County) Liberal Arts

2019: Redshirt offensive lineman who did not see game action

HIGH SCHOOL: Highly decorated offensive lineman who can play center or guard ... GHSA 1-7A all-region first team as a junior and senior ... team offensive player of the year for Coach Rush Propst as the Packers advanced to the state championship game ... top 50 overall prospect in Georgia by ESPN ... ranked No. 19 (ESPN), 24 (Rivals), 33 (24/7) nationally among offensive guard prospects

PERSONAL: Birthday is March 12 ... son of Kakenisa Daniels and Marvin Bell ... has one brother, Brycen, and two sisters, Enfinity and Sharasia ... studying in the College of Liberal Arts at Auburn



# **CHRIS BOBO** 5-11 • 183 • RFr. • RS Alpharetta, Ga. (King's Ridge Christian) Engineering

2019: Reserve cornerback ... did not see game action

2018: Walk-on defensive back who joined the team in August ... SEC Academic Honor Roll

HIGH SCHOOL: Played for Coach Jimmy Chupp at King's Ridge Christian ... also a letterman in track and field and baseball ... honor roll student and National Honor Society member

PERSONAL: Birthday is April 2 ... son of Larry and Sydne Bobo ... has two siblings, Grier and Karissa ... studying in the College of Engineering ... a member of the AEP learning community, the National Society of Black Engineers and the AIAA chapter at Auburn



# **DEVONTE BOOKER** 5-11 • 221 • RFr. • RS Orlando, Fla. (William Boone) Liberal Arts

2019: Defensive lineman who saw only action of season against Kent State 2018: Walk-on defender who joined the team in September ... SEC first-year academic honor roll

HIGH SCHOOL: Led William Boone High in tackles with 158, 26 TFL, three sacks, three forced fumbles, two interceptions as a senior ... high school coach was Andy Johnson ... first team all-CFCA, all-central Florida and all-metro ... third team all-state ... also a basketball letterman ... honor student who was part of the Law Magnet program and the Best Buddies organization

PERSONAL: Birthday is January 9 ... son of Wayne Booker and Darlene Booker ... has two siblings, Justin and Michael ... studying in the College of Liberal Arts



**NICK #52 BRAHMS** 6-3 • 301 • So. • 1L Navarre, Fla. (Navarre) Liberal Arts

2019: Has become the starting center ... first start of the season came vs. Ole Miss

2018: Took the starting role at center at midseason ... saw first action vs. Alabama State ... made first start vs. Arkansas ... started five consecutive games ... SEC Academic Honor Roll and AD Honor Roll

2017: Offensive guard who enrolled in January, 2017 ... redshirted 2017 season ... SEC Academic Honor Roll and Academic Top Tiger

HIGH SCHOOL: Preseason first team all-state for Coach Jay Walls ... missed senior season with broken leg ... won Doc Blanchard Award at U.S. Army All-American Bowl for outstanding scholar-athlete ... second team Florida Class 6A all-state as a junior ... also lettered in weightlifting and track ... member of National Honor Society ... ASA Male Scholastic award winner ... Nike The Opening camp in Oregon

PERSONAL: Birthday is March 3 ... son of Brigitte and Keith Brahms ... has one sister, Olivia ... father played lacrosse at Air Force ... studying professional fight management in the College of Liberal Arts ... Chi Alpha Sigma national student-athlete honor society



**GABE BRINSON** 6-5 • 289 • RFr. • RS Lorton, Va. (South County) **Human Sciences** 

2019: Offensive lineman who saw only action of season against Kent State 2018: Walk-on offensive lineman who joined the team in August

HIGH SCHOOL: Versatile lineman who played offensive tackle, guard and center at South County (Va.) High ... first team all-state, region and district for Coach Gerry Pannoni ... honorable mention all-metro ... scholar-athlete recognition

PERSONAL: Birthday is September 20 ... son of Lara and Brent Brinson ... parents both attended Auburn ... has a brother, Zach ... studying in the College of Human Sciences



K.J. **BRITT** 6-0 • 236 • Jr. • 2L Oxford, Ala. (Oxford) **Business** 

2019: First-year starter at linebacker ... first-team all-SEC (coaches) and second-team all-SEC by Associated Press ... first start came vs. Oregon, where he recorded 7 tackles, 1.5 TFL ... 3 tackles vs. Tulane ... 4 solo stops vs. Kent State ... 7 tackles, TFL at Texas A&M ... 7 tackles, 2 TFL, 9-yard sack vs. Mississippi State ... forced a Florida fumble and 6 tackles vs. the Gators ... sack, 6 tackles at LSU ... 6 tackles vs. Georgia ... 6 tackles vs. Alabama

2018: Listed second on the depth chart at mike linebacker ... 23 tackles for season ... leading tackler vs. Alabama State, with five tackles, 1.5 TFL, PBU ... pair of tackles vs. LSU three stops at Ole Miss ... two tackles in Texas A&M win ... TFL at Georgia

2017: Listed second on the depth chart at middle linebacker ... played in every game ... 4 total tackles on the season ... enrolled in January

HIGH SCHOOL: Tallied 124 tackles as a senior at Oxford High for Coach Ryan Herring ... added 17 TFL, five sacks and an interception ... 2016 regional MVP and first team all-state ... 2015 first team ASWA all-state honoree ... Alabama-Mississippi All-Star Game ... four-star inside linebacker according to 247, Rivals and ESPN ... No. 5 in state of Alabama according to Rivals ... helped team to a 10-1 record and a region title in 2016 along with a playoff berth ... National Honor Society

PERSONAL: Birthday is June 4 ... son of Kenney and Tonia Britt ... has one brother, Keenan ... enjoys hunting and fishing ... studying in the College of Business ... member of Omega Psi Phi fraternity ... SEC Student-Athlete Leadership Council

# **BRITT'S CAREER DEFENSIVE STATS**

YEAR	G/GS	TT	UT	ΑT	TFL-YDS	QBS-YDS	FF/FR	PD	I/YDS	
2017	14/0	4	3	1	0.0-0	0.0-0	0/0	0	0/0	
2018	13/0	23	15	8	2.0-2	0.0-0	0/0	1	0/0	
2019	12/11	61	32	29	9.0-31	2.5-19	1/0	1	0/0	
Total	39/11	88	50	38	11.0-33	2.5-19	1/0	2	0/0	

### BRITT'S CAREER GAME HIGH STATS

Tackles7	vs. Oregon	8/31/19
TFL2.0	Mississippi St.	9/28/19
PBU1	2x (last: Ole Miss)	11/2/19

# BRITT'S GAME-BY-GAME DEFENSIVE STATS

DATE	OPPONENT	_TT_	UT	AT	TFL-YDS	QBS-YDS
9/2/17	GA SOUTHERN	1	0	1	0.0-0	0.0-0
9/9/17	at Clemson	0	0	0	0.0-0	0.0-0
9/16/17	MERCER	0	0	0	0.0-0	0.0-0
9/23/17	at Missouri	0	0	0	0.0-0	0.0-0
9/30/17	MISSISSIPPI STATE	0	0	0	0.0-0	0.0-0
10/7/17	OLE MISS	0	1	1	0.0-0	0.0-0
10/14/17	at LSU	0	0	0	0.0-0	0.0-0
10/21/17	at Arkansas	0	0	0	0.0-0	0.0-0
11/4/17	at Texas A&M	0	0	0	0.0-0	0.0-0
11/11/17	GEORGIA	1	0	1	0.0-0	0.0-0
11/18/17	ULM	1	0	1	0.0-0	0.0-0
11/25/17	ALABAMA	0	0	0	0.0-0	0.0-0
12/2/17	vs. Georgia (SEC)	0	0	0	0.0-0	0.0-0
1/1/18	vs. UCF (Peach)	0	0	0	0.0-0	0.0-0
DATE	OPPONENT	TT	UT	AT	TFL-YDS	QBS-YDS
9/1/18	vs. Washington	0	0	0	0.0-0	0.0-0
9/8/18	ALABAMA STATE	5	3	2	1.5-2	0.0-0
9/15/18	LSU	2	1	1	0.0-0	0.0-0
9/22/18	ARKANSAS	0	0	0	0.0-0	0.0-0
9/29/18	SOUTHERN MISS	0	0	0	0.0-0	0.0-0
10/6/18	at Mississippi State	2	0	2	0.0-0	0.0-0
10/13/18	TENNESSEE	1	1	0	0.0-0	0.0-0
10/20/18	at Ole Miss	3	3	0	0.0-0	0.0-0
11/3/18	TEXAS A&M	2	1	1	0.0-0	0.0-0
11/10/18	at Georgia	2	1	1	0.5-0	0.0-0

11/17/18 11/24/18 12/28/18	LIBERTY at Alabama vs. Purdue (Music City)	0 4 2	0 3 2	0 1 0	0.0-0 0.0-0 0.0-0	0.0-0 0.0-0 0.0-0
DATE	OPPONENT	TT	UT	AT	TFL-YDS	QBS-YDS
8/31/19	* vs. Oregon	7	2	5	1.5-6	0.5-4
9/7/19	* TULANE	3	1	2	0-0	0.0-0
9/14/19	* KENT STATE	4	4	0	1.0-1	0.0-0
9/21/19	* at Texas A&M	7	4	3	1.0-3	0.0-0
9/28/19	* MISSISSIPPI STATE	5	3	2	2.0-13	1.0-9
10/5/19	* at Florida	6	1	5	0.5-1	0.0-0
10/19/19	* at Arkansas	1	0	1	0-0	0.0-0
10/26/19	at LSU	6	4	2	1.0-6	1.0-6
11/2/19	* OLE MISS	6	5	1	0.5-0	0.0-0
11/16/19	* GEORGIA	6	4	2	0-0	0.0-0
11/23/19	* SAMFORD	4	2	2	1.0-1	0.0-0
11/30/19	* ALABAMA	6	2	4	0.5-0	0.0-0



**0.C. #48 BROTHERS** 6-1 • 231 • Fr. Titusville, Fla. (Rockledge) Education

2019: True freshman linebacker ... played against Kent State and Samford, recording two tackles

HIGH SCHOOL: Athletic linebacker prospect with great reaction time ... registered 99 tackles, 6.0 TFL, five interceptions as a senior for Coach Wayne Younger, as the Raiders advanced to the second round of the Class 5A playoffs ... first team all-state, all-Space Coast and all-Brevard County District 12 ... ESPN ranked him among top 50 overall prospects nationally at his position ... also an all-conference basketball performer ... National Honor Society and Student Government repre-

PERSONAL: Birthday is January 19 ... son of Tara Posley and Octavius Brothers Sr. ... has three siblings: Rashad, Ny'asia and Octaja ... studying in the College of Education at Auburn



# **DERRICK BROWN** DT 6-5 • 318 • Sr. • 3L Sugar Hill, Ga. (Lanier) Business

2019: Lott IMPACT Trophy winner ... Unanimous All-America ... first-team All-America (Walter Camp, AP, FWAA, AFCA, Sporting News) ... SEC Defensive player of the year (coaches, AP) ... first-team all-SEC (coaches, AP) ... Preseason and mid-season consensus All-America defensive tackle ... Outland Trophy finalist, Bednarik Award finalist, Nagurski Award finalist, Wuerffel Trophy finalist, Senior CLASS Award finalist, Pop Warner college man of year finalist, Jason Witten man of year semifinalist, Maxwell Award semifinalist ... three-year starter ... team captain ... 165 career tackles, 33.5 TFL ... 50 tackles, 12.5 TFL, 4.0 sacks for season ... registered 4 tackles, career-best 2 sacks (-11), 3 TFL (-16), forced a fumble and had two pass breakups at Texas A&M ... recovered two fumbles, one with a 42-yard return, forced a fumble, had a sack, TFL and five tackles at Florida ... five tackles at Arkansas ... 9-yard sack, 2 TFL, 7 tackles at LSU ... team-best 7 tackles vs. Ole Miss ... 6 tackles, TFL, PBU vs. Georgia ... 7 tackles, career-high 3.5 TFL, game-saving PBU against Alabama ... SEC DL of week (Texas A&M, Florida, Ole Miss) ... Lott IMPACT Trophy player of week nominee (Texas A&M, LSU, Ole Miss, Georgia, Alabama/winner) ... Bednarik Player of Week (Texas A&M) ... Reese's Senior Bowl Defensive Senior of Week (Texas A&M) ... Reese's Senior Bowl invitation

2018: Third-year starter at defensive tackle ... second team all-SEC (coaches, AP) ... 115 career tackles ... 48 tackles, 10.5 TFL, 4.5 sacks for season ... three solo tackles vs. Washington ... 12-yard sack, three tackles vs. Alabama State ... career high nine tackles, 0.5 TFL against LSU ... sack, TFL vs. Southern Miss ... four tackles, two TFL against Tennessee ... three tackles, TFL at Ole Miss ... four tackles, 2.5 TFL, 7-yard sack in Texas A&M win ... two tackles, TFL at Georgia ... recovered a Liberty fumble ... three solo stops, 10-yard sack in Music City Bowl ... preseason: Nagurski Trophy, Outland Trophy watch lists; AFCA Good Works Team, Wuerffel Trophy nominee, Jason Witten Collegiate Man of the Year finalist; all-SEC 1st team (Lindy's), 2nd (Athlon, AL.com, SEC media/coaches), 4th team all-SEC (Phil Steele)

2017: Starter at defensive tackle ... 56 tackles for season ... 6 tackles, sack, 1.5 TFL against Georgia Southern ... sack, 2 TFL at Clemson ... 3 solo tackles, PBU vs. Mercer ... 3 tackles vs. Mississippi State ... 6 tackles, 2 TFL vs. Ole Miss ... 6 tackles at LSU ... forced a fumble, 7-yard sack and 2 tackles at Arkansas ... team-best 7 tackles at Texas A&M ... 4 tackles, sack vs. Georgia ... 5 tackles, TFL vs. ULM ... forced an Alabama fumble ... 4 tackles, TFL in SEC championship ... blocked a UCF field goal attempt in the Peach Bowl ... SEC Academic Honor Roll and Academic Top Tiger ... SEC Student-Athlete Leadership Council for football

2016: Played in all 13 games ... talented defensive line freshman ... recovered a Clemson fumble ... solo stop against Arkansas State ... TFL, two tackles vs. Vanderbilt ... had two tackles at Georgia ... credited with a sack, three tackles vs. Alabama A&M ... SEC first-year Academic Honor Roll ... SEC Student-Athlete Leadership Council for football

HIGH SCHOOL: Recorded 106 tackles, 42 TFL, 12 sacks as a senior for Coach Korey Mobbs at Lanier High ... career 270 tackles, 81 TFL, 33.5 sacks ... U.S. Army All-American Bowl defensive player of year ... MaxPreps national player of year ... GSWA player of year and Class 5A all-state ... ESPN, Scout, 247 Sports No. 9 national prospect ... Rivals Top 20 and No. 3 DT ... USA Today All-American, state player of year ... also a basketball letterman ... Lanier Student Leadership Team

PERSONAL: Birthday is April 15 ... son of Martha and James Brown ... has two siblings, Mikaelia and Kameron ... SEC Student-Athlete Leadership Council ... earned his bachelor's degree from the College of Business in December, 2019

### D. BROWN'S CAREER DEFENSIVE STATS

YEAR	G/GS	TT	UT	AT	TFL-YDS	QBS-YDS	FF/FR	PD	QBH	INT
2016	13/0	11	3	8	1.5-10	1.0-9	0/1	1	0	0
2017	14/14	56	28	28	9.0-26	3.5-16	2/0	1	3	0
2018	13/13	48	24	24	10.5-48	4.5-39	1/1	2	6	0
2019	12/12	50	30	20	12.5-49	4.0-29	2/2	4	2	0
Totals	52/39	165	85	80	33.5-133	13.0-93	5/4	8	11	0

### D. BROWN'S CAREER GAME HIGH STATS

Tackles9	LSU	9/15/18
TFL3.0	at Texas A&M	9/21/19
Sacks2.0	at Texas A&M	9/21/19
PBU1	4x (last: Liberty)	11/17/18
FF1	5x (last: at Florida)	10/5/19
FR2	at Florida	10/5/19
Blkd Kick1	vs. UCF	1/1/18

# D. BROWN'S GAME-BY-GAME DEFENSIVE STATS

DATE	OPPONENT	TT	UT	AT	TFL-YDS	QBS-YDS
9/3/16	CLEMSON	0	0	0	0.0-0	0.0-0
9/10/16	ARKANSAS STATE	1	1	0	0.0-0	0.0-0
9/17/16	TEXAS A&M	0	0	0	0.0-0	0.0-0
9/24/16	LSU	0	0	0	0.0-0	0.0-0
10/1/16	ULM	0	0	0	0.0-0	0.0-0
10/8/16	at Mississippi State	1	0	1	0.0-0	0.0-0
10/22/16	ARKANSAS	0	0	0	0.0-0	0.0-0
10/29/16	at Ole Miss	0	0	0	0.0-0	0.0-0
11/5/16	VANDERBILT	2	1	1	0.5-1	0.0-0
11/12/16	at Georgia	2	0	2	0.0-0	0.0-0
11/19/16	ALABAMA A&M	3	1	2	1.0-9	1.0-9
11/28/16	at Alabama	1	1	1	0.0-0	0.0-0
1/2/17	vs. Oklahoma (Sugar)	1	0	1	0.0-0	0.0-0

DATE	OPPONENT	TT	UT	AT	TFL-YDS QBS-YDS	
9/2/1/	* GA SOUTHERN	6	1	5	1.5-3 1.0-2	
3/3/1/	* at Clemson	3	3	0	2.0-3 1.0-2	
9/10/17	* MERCER	3	3	0	0.0-0 0.0-0	
3/23/11	* at Missouri	0	0	0	0.0-0 0.0-0	
9/30/17	* MISSISSIPPI STATE	3	2	1	0.0-0 0.0-0	
10/7/17	* OLE MISS	5	2	3	1.5-3 0.0-0	
10/14/17	* at LSU	6	0	6	0.0-0 0.0-0	
10/21/11	* at Arkansas	2	2	0	1.0-7 1.0-7	
11/4/17	* at Texas A&M	7	4	3	1.0-2 0.0-0	
11/11/17	* GEORGIA	4	2	2	0.5-5 0.5-5	
11/10/17	* ULM	5	3	2	0.5-1 0.0-0	
11/23/17	* ALABAMA	1	1	0	0.0-0 0.0-0	
12/2/11	* vs. Georgia (SEC)	4	3	1	0.5-1 0.0-0	
1/1/18	* vs. UCF (Peach)	7	2	5	0.5-1 0.0-0	
DATE	ODDONIENT				TEL VIDO ODO VIDO	
<u>DATE</u> 9/1/18	OPPONENT * Washington		UT	<u>AT</u> 0	TFL-YDS QBS-YDS	
	* vs. Washington * ALABAMA STATE	ა 3	3 2	1	0.0-0 0.0-0 1.0-12 1.0-12	
3/0/10	* LSU	ა 9	5	4	0.5-1 0.0-0	
3/13/10	* ARKANSAS	3	2	1	0.0-0 0.0-0	
9/22/10	* SOUTHERN MISS	3	2	1	2.0-10 1.0-9	
	* at Mississippi State	3	0	3	0.5-1 0.0-0	
	* TENNESSEE	4	3	1	2.0-2 0.0-0	
10/13/10	* at Ole Miss	3	0	3	0.5-1 0.5-1	
	* TEXAS A&M	4	3	1	2.5-10 1.0-7	
11/3/10	* at Georgia	2	ა 1	1	0.5-1 0.0-0	
11/10/10	* LIBERTY	4	0	4	0.0-0 0.0-0	
11/17/10	* at Alabama	4	0	4	0.0-0 0.0-0	
12/28/18	* vs. Purdue (Music City)	3	3	0	1.0-10 1.0-10	
12/20/10	vs. Furdue (Music Oity)	3	3	U	1.0-10 1.0-10	
DATE	OPPONENT	TT	UT	AT	TFL-YDS QBS-YDS	
8/31/19	* vs. Oregon	3	2	1	0.0-0 0.0-0	
9/7/19	* TULANE	4	3	1	1.0-3 0.0-0	
9/14/19	* KENT STATE	0	0	0	0.0-0 0.0-0	
9/21/19	* at Texas A&M	4	3	1	3.0-16 2.0-11	
9/28/19	* MISSISSIPPI STATE	2	1	1	0.0-0 0.0-0	
10/5/19	* at Florida	5	3	2	1.0-9 1.0-9	
10/19/19	* at Arkansas	5	3	2	0.0-0 0.0-0	
10/26/19	* at LSU	7	2	5	2.0-10 1.0-9	
11/2/19	* OLE MISS	7	5	2	1.0-4 0.0-0	
11/16/19	* GEORGIA	6	3	3	1.0-2 0.0-0	
11/23/19	* SAMFORD	0	0	0	0.0-0 0.0-0	
11/23/19	* ALABAMA	7	5	2	3.5-5 0.0-0	



# KAMERON #43 BROWN LB 6-0 • 255 • Fr. • HS Sugar Hill, Ga. (Lanier) University

2019: True freshman linebacker who did not see game action

HIGH SCHOOL: Aggressive, physical, high-energy defender ... 187 tackles, 24 TFL, six sacks, six PBU, fumble recovery for TD as a senior for Coach Korey Mobbs at Lanier High ... team captain who led the Longhorns to the Class 6A semifinals ... Gwinnett Daily Post county defensive player of the year ... 24/7 ranks him among top 250 prospects in Georgia ... also a basketball letterman ... member of Student Leadership team, student council and peer leadership

**PERSONAL:** Birthday is October 26 ... son of James and Martha Brown ... older brother Derrick is a senior defensive lineman at Auburn ... also has a sister, Mikealia ... likes to fish ... studying in the University College



# BIG KAT BRYANT 6-5 • 247 • Jr. • 2L Cordele, Ga. (Crisp County) University

**2019:** D-line starter at buck ... 16 tackles, 2.0 TFL, 9 QB hurries for the season ... 83-yard fumble recovery against Oregon in season opener got him to the 3 ... 7-yard sack vs. Kent State ... 3 QB hurries at Texas A&M ... 3 tackles at Florida ... TFL at Arkansas ... 2 tackles, 2 QB hurries vs. Georgia

**2018:** Reserve defensive end ... 18 tackles for season ... sack, two tackles vs. Alabama State ... two stops vs. Arkansas ... first career start came against Southern Miss ... sack, PBU, QB hurry vs. Tennessee ... ejected from Georgia game for targeting ... sack and forced fumble against Liberty ... scored on a 20-yard interception return vs. Purdue in Music City Bowl

**2017:** True freshman listed second on the depth chart at defensive end ... SEC all-freshman team on the defensive line ... 2 tackles, 0.5 TFL against Mercer ... 5-yard sack, 2 tackles and forced a fumble against Mississippi State ... 9-yard sack at Arkansas ... Academic Top Tiger

HIGH SCHOOL: Premier pass rusher who led Coach Shelton Felton's Cougars at Crisp County High to the state Class 3A semifinals ... Georgia Class 3A defensive player of the year and all-state ... 102 tackles, 36.5 TFL, 15.5 sacks as a senior ... Under Armour All-America Game ... top 15 at his position by Scout, ESPN, 247 Sports ... top 15 prospect from Georgia by ESPN, Scout ... also a basketball and track letterman ... Ag Mechanics graduation cord

**PERSONAL:** Birthday is January 4 ... son of Marcia Glover and Sarabia Jackson ... has three siblings, Jasmine, Janya and Sirad ... cousin of former Auburn defensive lineman Montravius Adams ... enjoys hunting and fishing ... studying in the University College.

# BRYANT'S CAREER DEFENSIVE STATS

YEAR	G/GS	П	UT	ΑI	TFL-YDS	QBS-YDS	FF/FR	PD	QBH	INI
2017	13/0	5	4	1	2.5-15	2.0-14	1/0	0	0	0
2018	13/3	18	10	8	4.0-21	3.5-18	1/0	2	3	1
2019	12/11	16	6	10	2.0-11	1.5-10	0/1	2	9	0
Total	38/14	39	20	19	8 5-47	7 0-42	2/1	4	12	1

### **BRYANT'S CAREER GAME HIGH STATS**

Sacks       1.0       5x (last: Liberty)       11/17/1         FF       1       2x (last: Liberty)       11/17/1         PBU       1       2x (last: Tennessee)       10/13/1	Tackles3	Tennessee	10/13/18
FF	TFL1.0	5x (last: Liberty)	11/17/18
PBU	Sacks1.0	5x (last: Liberty)	11/17/18
	FF1	2x (last: Liberty)	11/17/18
INT 1 vs. Purdue 12/28/1	PBU1	2x (last: Tennessee)	10/13/18
	INT1	vs. Purdue	12/28/18

## **BRYANT'S GAME-BY-GAME DEFENSIVE STATS**

DATE	OPPONENT	TT	UT	AT	TFL-YDS	QBS-YDS
9/2/17	GA SOUTHERN	0	0	0	0.0-0	0.0-0
9/9/17	at Clemson	0	0	0	0.0-0	0.0-0
9/16/17	MERCER	2	1	1	0.5-1	0.0-0
9/23/17	at Missouri	0	0	0	0.0-0	0.0-0
9/30/17	MISSISSIPPI STATE	2	2	0	1.0-5	1.0-5
10/7/17	OLE MISS	0	0	0	0.0-0	0.0-0
10/14/17	at LSU	0	0	0	0.0-0	0.0-0
10/21/17	at Arkansas	1	1	0	1.0-9	1.0-9
11/4/17	at Texas A&M	0	0	0	0.0-0	0.0-0
11/11/17	GEORGIA	0	0	0	0.0-0	0.0-0
11/18/17	ULM	0	0	0	0.0-0	0.0-0
11/25/17	ALABAMA	0	0	0	0.0-0	0.0-0
12/2/17	vs. Georgia (SEC)		DID	NOT P	∟AY	
1/1/18	vs. UCF (Peach)	0	0	0	0.0-0	0.0-0
DATE	OPPONENT	TT	UT	AT	TFL-YDS	QBS-YDS
9/1/18	vs. Washington	2	2	0	1.0-3	1.0-3
9/8/18	ALABAMA STATE	2	2	0	1.0-6	1.0-6
9/15/18	LSU	1	1	0	0.0-0	0.0-0
9/22/18	ARKANSAS	2	1	1	0.0-0	0.0-0
9/29/18	SOUTHERN MISS	1	0	1	0.0-0	0.0-0

10/6/18 10/13/18 10/20/18 11/3/18 11/10/18 11/17/18 11/24/18	at Mississippi State TENNESSEE at Ole Miss TEXAS A&M at Georgia **LIBERTY at Alabama	1 3 1 0 1 2	0 1 1 0 1 1	1 2 0 0 0 1 1	0.0-0 0.5-2 0.0-0 0.0-0 0.0-0 1.0-7 0.0-0	0.0-0 0.5-0 0.0-0 0.0-0 0.0-0 1.0-7 0.0-0
12/28/18	vs. Purdue (Music City)	1	0	1	0.5-3	0.0-0
DATE	OPPONENT	TT	UT	AT	TFL-YDS	QBS-YDS
8/31/19	* vs. Oregon	2	1	1	0.5-3	0.5-3
9/7/19	* TULANÉ	1	1	0	0-0	0-0
9/14/19	* KENT STATE	1	1	0	0-0	0-0
9/21/19	* at Texas A&M	0	0	0	0-0	0-0
9/28/19	* MISSISSIPPI STATE	1	0	1	0-0	0-0
10/5/19	* at Florida	3	0	3	0-0	0-0
10/19/19	* at Arkansas	2	0	2	0.5-1	0-0
10/26/19	* at LSU	2	0	2	0-0	0-0
11/2/19	* OLE MISS	0	0	0	0-0	0-0
11/16/19	* GEORGIA	2	2	0	0-0	0-0
11/23/19	* SAMFORD	1	0	1	0-0	0-0
11/30/19	ALABAMA	1	1	0	0-0	0-0



# SAL #80 CANNELLA WR 6-5 • 228 • Sr. • 2L Schaumburg, Ill. (Scottsdale CC) Human Sciences

**2019:** Veteran receiver averaging 16.8 yards per catch this season on nine receptions ... pair of 21-yard receptions against Oregon ... 10-yard catch vs. Tulane ... 27-yard reception vs. Kent State ... two receptions gained 39 yards vs. Mississippi State, one a career-long 31-yarder ... 12-yard reception at Florida ... 14-yard TD catch vs. Alabama ... Preseason: Reese's Senior Bowl watch list

2018: Tight end/wide receiver ... 12 catches gained 111 yards for the season ... scored Auburn's first touchdown of the season with a 10-yard tumbling endzone grab against Washington ... three receptions against Southern Miss ... two receptions at Mississippi State ... 20-yard TD catch from Ryan Davis in Texas A&M win ... 22-yard TD catch vs. Liberty ... 16-yard reception in Music City Bowl vs. Purdue 2017: Junior college transfer at tight end ... first reception came against Georgia Southern ... got first start at LSU ... enrolled at Auburn in January

JUNIOR COLLEGE: 29 receptions for 449 yards and seven scores in 2016 at Scottsdale (Ariz.) Community College for Coach Doug Madoski ... first team all-WSFL/ACCAC ... ESPN No. 1 ranked JUCO tight end ... Scout.com four-star ranking

**HIGH SCHOOL:** All-area and all-Northwest at St. Viator (Ill.) High for Coach Brandon New ... 31 catches for 521 yards and seven TD as a senior ... also all-conference and all-area in basketball ... honor roll and ambassadors club

**PERSONAL:** Birthday is December 2 ... son of Cosimo and Michele Cannella ... brother Cosimo played baseball at Missouri Western and in the minor leagues ... earned his bachelor's degree from the College of Liberal Arts in December, 2019

# CANNELLA'S CAREER RECEIVING STATS

YEAR	G/GS	NO	YDS	AVG	TD	LP/OPPONENT	
2017	11/1	3	31	10.3	0	19/Ga Southern	
2018	13/0	12	111	9.3	3	22/Liberty	
2019	12/7	9	151	17.1	1	31/Miss St	
Total	36/8	24	279	12.1	4	31/Miss St	

# **CANNELLA'S CAREER GAME HIGH STATS**

Receptions 3	Southern Miss	9/29/18
Receiving Yds 27	Kent State	9/14/19
Rec. Long 27	Kent State	9/14/19
Rec. TD1	4x (last: Alabama)	11/30/19

CAN	INELLA'S GAME-B'	Y-GA	ME R	RECEIVI	NG	<b>STATS</b>
DATE	OPPONENT	REC	YDS	Avg.	TD	TD YDS
9/2/17	GA SOUTHERN	1	19	19.0	0	
9/9/17	at Clemson	0	0	0.0	0	
9/16/17	MERCER	1	5	5.0	0	
9/23/17	at Missouri	0	0	0.0	0	
9/30/17	MISSISSIPPI STATE		DI	D NOT PLAY		
10/7/17	OLE MISS	0	0	0.0	0	
10/14/17	* at LSU	1	7	7.0	0	
10/21/17	at Arkansas	0	0	0.0	0	
11/4/17	at Texas A&M	0	0	0.0	0	
11/11/17	GEORGIA			D NOT PLAY		
11/18/17	ULM	0	0	0.0	0	
11/25/17	ALABAMA	0	0	0.0	0	
12/2/17	vs. Georgia (SEC)			D NOT PLAY		
1/1/18	vs. UCF (Peach)		DI	D NOT PLAY		
DATE	ODDONENT	REC	VDC	A	TD	TD VDC
DATE	OPPONENT Washington	<u> </u>	YDS	Avg. 10.0	<u>TD</u> 1	TD YDS
9/18/18 9/8/18	vs. Washington ALABAMA STATE	0	10 0	0.0	0	10
9/0/10	LSU	0	0	0.0	0	
9/22/18	ARKANSAS	1	2	2.0	0	-
9/29/18	SOUTHERN MISS	3	16	5.3	0	-
10/6/18	at Mississippi State	2	16	8.0	0	
10/0/10	TENNESSEE	2	9	4.5	0	-
10/13/10	at Ole Miss	0	0	0.0	0	
11/3/18	TEXAS A&M	1	20	20.0	1	20
11/10/18	at Georgia	0	0	0.0	0	
11/17/18	LIBERTY	1	22	22.0	1	22
11/24/18	at Alabama	0	0	0.0	0	
12/28/18	vs. Purdue (Music City)	1	16	16.0	0	_
12/20/10	vs. i didde (widsie Oity)		10	10.0	U	
DATE	OPPONENT	REC	YDS	Avg.	TD	TD YDS
8/31/19	* vs. Oregon	2	42	21.0	0	
9/7/19	TULANE	1	10	10.0	0	
9/14/19	* KENT STATE	1	27	27.0	0	
9/21/19	* at Texas A&M	0	0	0.0	0	
9/28/19	* MISSISSIPPI STATE	2	39	19.5	0	
10/5/19	* at Florida	1	12	12.0	0	
10/19/19	at Arkansas	1	7	7.0	0	
10/26/19	* at LSU	0	0	0.0	0	
11/2/19	* OLE MISS	0	0	0.0	0	
11/16/19	GEORGIA	0	0	0.0	0	
11/23/19	SAMFORD	0	0	0.0	0	
11/30/19	ALABAMA	1	14	14.0	1	14



# ANDERS #20 CARLSON 6-5 • 213 • So. • 1L Colorado Springs, Colo. (Classical Academy) Liberal Arts

**2019:** Returning starter at placekicker ... 17-24 FG, 45-46 PAT for season ... 42-73 touchbacks on kickoffs ... made the final kicks in Auburn's NCAA record 304 consecutive PAT made streak (stopped at Arkansas) ... 44 on field goals vs. Alabama from 43, 52, 43 and 44 yards, along with 4 PAT ... SEC special teams player of week (Alabama) ... CoSIDA academic all-district ... Preseason: All-SEC 2nd team (SEC media), 3rd team (SEC coaches)

2018: Redshirt freshman kicker ... 44-44 PAT for season ... 15-25 field goals ... kickoffs for season: 51-70 touchbacks ... 3-5 on field goals vs. Washington, with a long kick of 53 yards (second-longest by a freshman in Auburn history) ... 3-4 field goals at Mississippi State ... 3-3 on field goals vs. Liberty, with a long of 53 yards ... 3-yard reception at Alabama ... A-Day special teams MVP, connecting on four field goals of 53, 45, 41, 38 yards ... 9-9 PAT in Music City Bowl ... AD Honor Roll and SEC academic honor roll

**2017:** True freshman backup kicker  $\dots$  redshirted the 2017 season  $\dots$  Academic Top Tiger and SEC first-year academic honor roll

HIGH SCHOOL: The nation's highest-rated prep kicker ... played for Coach Da-

vid Bervig and the Classical Academy Titans ... went 13-23 on field goal attempts with a long of 51 and a perfect 49-49 on extra point attempts ... Under Armour All-America Game ... top-rated kicker by ESPN and Scout, a top three ranking from Rivals and top 10 by 247 Sports ... top 10 prospect from the state of Colorado by ESPN, 247 Sports and Scout ... a three-sport star in football, basketball, and

PERSONAL: Birthday is June 16 ... son of Jodie and Hans Carlson ... has two brothers, Nils and Daniel ... brother Daniel is Auburn's All-America senior kicker ... studying aviation management in the College of Liberal Arts

### CARLSON'S CAREER KICKING STATS

YEAR	FG-A	Pct.	0-19	20-29	30-39	40-49	50+	PAT	PTS
2018	15-25	60.0	1-1	7-7	2-3	3-5	2-9	44-44	8
2019	17-24	70.8	0-0	5-5	4-4	7-14	1-1	45-46	96
Total	32-49	65.3	1-1	12-12	6-7	10-19	3-10	89-90	185

### CARLSON'S CAREER GAME HIGH STATS

	No.	Opponent
FG Attempts	5	2x (last: Ole Miss) (2019)
FGs Made	4	Alabama (2019)
Career Long	53	2x (last: Liberty) (2018)
Consecutive FG	5	Tulane through Florida (2019)
FG Blocked	1	Southern Miss (2018)
Most PAT	9	Purdue (2018)
Consecutive PAT	72	Alabama State (2018) through Arkansas (2019)
Touchbacks	8	Mississippi State (2019)
Receptions	1	Alabama (2018)
Rec. Yards	3	Alabama (2018)
Rec. Long	3	Alabama (2018)

2018 Field Goal Segu	ence - (Made), Missed	2019 Field Goal Sequer	ice - (Made), Missed
vs. Washington	(32),33,(28),(53),54	vs. Oregon	(40),(25),42
ALABAMA STATE	-	TULANĚ	(22)
LSU	52	KENT STATE	(45),(37)
ARKANSAS	54,(18),50,(43)	at Texas A&M	-
SOUTHERN MISS	53,(23)	MISSISSIPPI STATE	-
at Mississippi State	(47),50,(38),(24)	at Florida	(48),(39)
TENNESSEE	(20),54	at Arkansas	(44),48
at Ole Miss	47,(28),45	at LSU	(30),(23)
TEXAS A&M		OLE MISS	42,49,(20),(38),49
at Georgia	(27)	GEORGIA	47
LIBERTY	(53),(20),(49),35	SAMFORD	43,(29)
at Alabama		ALABAMA	(43),(52),(43),(44)



# **CRAIG CARTER** 5-11 • 196 • Sr. • 1L Milton, Ga. (West Georgia) **Aariculture**

2019: Senior safety ... did not see game action this season

2018: Walk-on defensive back ... saw first action against Alabama State

2017: Joined the team as a walk-on but did not see game action ... Academic Top Tiger and SEC first-year academic honor roll

BEFORE AUBURN: Member of the football team at the University of West Georgia, redshirting the 2015 season and playing in 2016

HIGH SCHOOL: Team captain for Coach Craig Bennett at Cambridge High ... recorded 54 tackles, two interceptions, two forced fumbles at safety his senior season ... Academic Honor Roll

PERSONAL: Birthday is March 25 ... son of Stuart and Patty Carter ... has one sister, Leigh ... uncle Charlie Carter played football at Southern Miss ... earned his bachelor's degree from the College of Agriculture in December, 2019



# **NICK** COE 6-5 • 291 • Jr. • 2L Asheboro, N.C. (Asheboro) Science & Mathematics

2019: Returning starter who could play any D-line position or OLB ... 71 career tackles, 20.0 career TFL ... did not play at Arkansas ... Preseason: All-America 2nd team (Sporting News, CBS), 3rd team (Phil Steele, CFN); Bronko Nagurski Trophy watch list; All-SEC 1st team (Phil Steele, CFN), 2nd team (Athlon, Lindy's, SEC media, SEC coaches)

2018: Starter at buck ... 27 tackles, 13.5 TFL, 7.0 sacks for season ... made two TFL, a 7-yard sack and forced a fumble in the Washington win ... three tackles, TFL against LSU ... four tackles, TFL vs. Arkansas ... four tackles at Mississippi State ... 9-yard sack, two TFL against Tennessee ... 3.5 sacks at Ole Miss (-16 yards) ... 9-yard sack, two TFL, three tackles in Texas A&M win  $\dots$  missed Music City Bowl with injury ... SEC defensive lineman/wk: Washington, Ole Miss, Texas A&M ... A-Day defensive MVP, recording two tackles for loss, a quarterback sack and a safety

2017: SEC all-freshman team on the defensive line ... 29 tackles for season ... saw first action at defensive end against Georgia Southern ... 4 tackles, TFL against Georgia Southern in first career game ... first career sack at Clemson ... first start came vs. Mercer ... 6 tackles, 4 QB hurries, TFL against Mississippi State ... TFL at LSU ... sack, 6 tackles at Arkansas ... sack, 5 tackles vs. Alabama ... SEC defensive lineman of week: Alabama ... SEC Freshman of Week: Mississippi State, Arkansas 2016: Redshirted

 $\boldsymbol{\mathsf{HIGH}}$   $\boldsymbol{\mathsf{SCHOOL}}\text{:}$  Dominating defensive end prospect with great athleticism  $\dots$ 68 tackles, 15 TFL as a senior for Coach Owen George at Asheboro High, taking the Blue Comets to the second round of the state playoffs ... 34 career TFL ... first team all-state ... 247 Sports and Rivals rank him among top 12 prospects in North Carolina ... No. 13 at SDE by 247 Sports ... USA Today all-state ... state wrestling champion at 285 lbs. and won three NHSCA national titles

PERSONAL: Birthday is August 12 ... son of Etta Jackson ... has two siblings, Isaiah and Ieysha ... studying in the College of Science and Mathematics

### **COE'S CAREER DEFENSIVE STATS**

YEAR	G/GS		UT	ΑI	TFL-YDS	QBS-YDS	FF/FR	PD	QBH	INI
2017	14/1	29	15	14	4.5-23	2.0-14	0/0	1	6	0
2018	11/10	27	15	12	13.5-61	7.0-43	2/0	0	3	0
2019	11/1	15	5	10	3.0-5	0.0-0	0/0	0	2	0
Total	36/12	71	35	36	21.0-89	9.0-57	2/0	1	11	0

# **COE'S CAREER GAME HIGH STATS**

lackles	2x (last: at Arkansas)	10/21/1/
TFL3.5	at Ole Miss	10/20/18
Sacks3.5	at Ole Miss	10/20/18
FF1	2x (last: Texas A&M)	1/1/3/18
PBU1	ULM	11/18/17

### COE'S GAME-BY-GAME DEFENSIVE STATS

DATE	OPPONENT	TT	UT	AT	TFL-YDS	QBS-YDS
9/2/17	GA SOUTHERN	4	2	2	1.0-3	0.0-0
9/9/17	at Clemson	2	0	2	0.5-6	0.5-6
9/16/17	* MERCER	1	1	0	0.0-0	0.0-0
9/23/17	at Missouri	1	1	0	0.0-0	0.0-0
9/30/17	MISSISSIPPI STATE	6	2	4	0.5-1	0.0-0
10/7/17	OLE MISS	1	1	0	0.0-0	0.0-0
10/14/17	at LSU	1	1	0	1.0-5	0.0-0
10/21/17	at Arkansas	6	3	3	0.5-1	0.5-1
11/4/17	at Texas A&M	1	0	1	0.0-0	0.0-0
11/11/17	GEORGIA	0	0	0	0.0-0	0.0-0
11/18/17	ULM	1	1	0	0.0-0	0.0-0
11/25/17	ALABAMA	5	3	2	1.0-7	1.0-7
12/2/17	vs. Georgia (SEC)	0	0	0	0.0-0	0.0-0
1/1/18	vs. UCF (Peach)	0	0	0	0.0-0	0.0-0

DATE	OPPONENT	TT	UT	AT	TFL-YDS	QBS-YDS
9/1/18	* vs. Washington	2	2	0	2.0-10	1.0-7
9/8/18	* ALABAMA STATE	0	0	0	0.0-0	0.0-0
9/15/18	* LSU	3	2	1	1.0-2	0.0-0
9/22/18	* ARKANSAS	4	1	3	1.0-4	0.0-0
9/29/18	SOUTHERN MISS	2	1	1	1.5-3	0.5-2
10/6/18	* at Mississippi State	4	0	4	0.5-1	0.0-0
10/13/18	* TENNESSEE	2	2	0	2.0-11	1.0-9
10/20/18	* at Ole Miss	5	4	1	3.5-16	3.5-16
11/3/18	* TEXAS A&M	3	3	0	2.0-14	1.0-9
11/10/18	* at Georgia	2	0	2	0.0-0	0.0-0
11/17/18	LIBERTY	DIE	NOT PL	.AY		
11/24/18	* at Alabama	0	0	0	0.0-0	0.0-0
12/28/18	vs. Purdue (Music City)	DIE	NOT PL	.AY		
DATE	OPPONENT	TT	UT	AT	TFL-YDS	QBS-YDS
8/31/19	* vs. Oregon	3	2	1	0.0-0	0.0-0
9/7/19	TULANE	2	0	2	1.0-1	0.0-0
9/14/19	KENT STATE	0	0	0	0.0-0	0.0-0
9/21/19	at Texas A&M	3	1	2	1.0-2	0.0-0
9/28/19	MISSISSIPPI STATE	0	0	0	0.0-0	0.0-0
10/5/19	at Florida	2	0	2	0.0-0	0.0-0
10/19/19	at Arkansas	DIE	NOT PL	.AY		
10/26/19	at LSU	1	0	1	0.5-1	0.0-1
11/2/19	OLE MISS	2	1	1	0.5-1	0.0-1
11/16/19	GEORGIA	0	0	0	0.0-0	0.0-0
11/23/19	SAMFORD	1	1	0	0.0-0	0.0-0
11/30/19	ALABAMA	1	0	1	0.0-0	0.0-0



# MARLON #3 DAVIDSON 6-3 • 278 • Sr. • 3L Greenville, Ala. (Greenville) Liberal Arts

2019: Second-team All-America (AFCA, Sporting News) ... first-team all-SEC (coaches, AP) ... Fourth-year starter at defensive end ... 50 career starts ... 172 career tackles, 29.5 TFL ... team captain ... team-best six tackles, 2.0 TFL against Tulane ... 6 tackles, 2.5 sacks vs. Kent State ... 4 stops vs. Mississippi State ... team-high 5 tackles, 3.0 TFL, 2.0 sacks, strip sack causing a fumble and gained fumble recovery at Arkansas ... 5 tackles at LSU ... did not play vs. Ole Miss ... 5 tackles, sack, PBU, QB hurry vs. Georgia ... 2.5 TFL, 7-yard sack vs. Samford ... SEC DL of week (Tulane, Kent State, Arkansas, Samford) ... Reese's Senior Bowl invitation ... Preseason: All-SEC 2nd team (Lindy's, SEC media, SEC coaches, PFF), 4th team (Athlon, Phil Steele); Reese's Senior Bowl watch list

**2018:** Third-year starter at defensive end ... 126 career tackles ... 46 tackles, 4.5 TFL, 3.5 sacks, 11 QB hurries for season ... three blocked kicks led the SEC and ranked second nationally ... had six tackles, 1.5 TFL against LSU ... five tackles, four QB hurries vs. Arkansas ... four stops vs. Southern Miss ... 10 tackles at Mississippi State and blocked a field goal ... blocked a Tennessee field goal attempt and recorded five tackles ... blocked an Ole Miss FG attempt and recorded three tackles and a 9-yard sack ... 7-yard sack vs. Liberty ... preseason: Nagurski Trophy watch list; all-SEC 1st team (Lindy's), 3rd (SEC media/coaches, Phil Steele)

2017: Second-year starter at defensive end ... 43 tackles for season ... 4 tackles, 2 sacks, 2 TFL against Georgia Southern ... forced a Clemson fumble along with 3 tackles and 2 TFL ... 33-yard fumble recovery at Missouri, along with 4 tackles, TFL ... 5 tackles, PBU vs. Mississippi State ... 4 tackles at LSU ... sack at Arkansas ... 4 tackles at Texas A&M ... 3 tackles, sack vs. Georgia ... 6 tackles, TFL vs. ULM ... 3 tackles vs. Alabama ... 2 solo stops in SEC championship game ... SEC DL of Week: Missouri ... Preseason: 2nd team all-SEC (SEC coaches, Athlon, Lindy's, Birmingham News, SEC media, CBS Sports), 3rd team all-SEC (Phil Steele)

**2016**: SEC all-freshman team (coaches, Athlon) ... started all 13 games ... first true freshman to start the season opener on the defensive line in the last 30 years ... 38 tackles for the season ... first tackle came against Clemson ... 7-yard sack, three tackles vs. Arkansas State ... four tackles, TFL against Texas A&M ... TFL, two tackles vs. LSU ... two tackles vs. ULM ... sack, forced a fumble and five tackles

at Mississippi State ... fumble recovery, two tackles, two PBU, TFL, two QB hurries against Arkansas ... four solo stops at Ole Miss ... four tackles, TFL vs. Vanderbilt ... three tackles at Georgia ... three tackles, PBU, QB hurry vs. Alabama A&M ... two solo stops at Alabama ... three tackles, PBU against Oklahoma in Sugar Bowl

HIGH SCHOOL: One of the nation's top defensive prospects who makes impact plays ... January enrollee in sports management ... recorded 65 tackles, 19 TFL, 8 sacks, 4 forced fumbles, 3 fumble recoveries, a pair of interceptions and two defensive touchdowns as a senior for Coach Josh McLendon at Greenville High ... Under Armour All-America Game ... Alabama-Mississippi All-Star Game ... ASWA Super 12 and Class 5A lineman of year ... Rivals Top 25 and No. 2 in Alabama ... No. 4 SDE by 247 Sports ... PrepStar 150 ... USA Today, MaxPreps All-America ... also a basketball letterman

**PERSONAL:** Son of Marvin Davidson Sr. and the late Cynthia Carter ... has three siblings: Terrance, Ken and Marvin III ... brother Ken Carter was an Auburn DL (2010-13) ... birthday is May 11 ... earned his bachelor's degree from the College of Liberal Arts in December, 2019

# DAVIDSON'S CAREER DEFENSIVE STATS

YEAR	G/GS	TT	UT	AT	TFL-YDS	QBS-YDS	FF/FR	PD	I/YDS	
2016	13/13	38	23	15	6.0-24	2.5-16	1/1	4	0/0	
2017	13/13	43	18	25	6.5-37	3.5-29	1/1	1	0/0	
2018	13/13	46	20	26	4.5-19	3.5-18	0/1	3	0/0	
2019	11/11	45	27	18	12.5-57	7.5-41	1/1	1	0/0	
Totals	50/50	172	88	84	29.5-137	17.0-104	3/4	9	0/0	

# DAVIDSON'S CAREER GAME HIGH STATS

lackles10	at Mississippi State	10/6/18
TFL3.0	at Arkansas	10/19/19
Sacks2.5	Kent State	9/14/19
FF1	4x (last: at Arkansas)	10/19/19
FR1	4x (last: at Arkansas)	10/19/19
PBU2	Arkansas	10/22/16

# DAVIDSON'S GAME-BY-GAME DEFENSIVE STATS

TT

9/3/16	*	CLEMSON	1	1	0	0.0-0	0.0-0
9/10/16	*	ARKANSAS STATE	3	2	1	1.0-7	1.0-7
9/17/16	*	TEXAS A&M	4	2	2	0.5-0	0.0-0
9/24/16	*	LSU	2	0	2	0.5-1	0.5-1
10/1/16	*	ULM	2	1	1	0.0-0	0.0-0
10/8/16	*	at Mississippi State	5	2	3	1.0-8	1.0-8
10/22/16	*	ARKANSAS	2	2	0	1.0-6	0.0-0
10/29/16	*	at Ole Miss	4	4	0	1.0-1	0.0-0
11/5/16	*	VANDERBILT	4	3	1	1.0-1	0.0-0
11/12/16	*	at Georgia	3	1	2	0.0-0	0.0-0
11/19/16	*	ALABAMA A&M	3	1	2	0.0-0	0.0-0
11/28/16	*	at Alabama	2	2	0	0.0-0	0.0-0
1/2/17	*	vs. Oklahoma (Sugar)	3	2	1	0.0-0	0.0-0
DATE		OPPONENT	TT	UT	AT	TFL-YDS	QBS-YDS
9/2/17	*	GA SOUTHERN	4	3	1	2.0-16	2.0-16
9/9/17	*	at Clemson	3	2	1	1.0-2	0.0-0
9/16/17		MERCER	·		ID NOT I		0.0 0
9/23/17	*	at Missouri	4	2	2	1.0-4	0.0-0
9/30/17	*	MISSISSIPPI STATE	5	1	4	0.0-0	0.0-0
10/7/17	*	OLE MISS	0	0	0	0.0-0	0.0-0
10/14/17	*	at LSU	4	0	4	0.0-0	0.0-0
10/21/17	*	at Arkansas	1	0	1	0.5-1	0.5-1
11/4/17	*	at Texas A&M	4	3	1	0.0-0	0.0-0
11/11/17	*	GEORGIA	3	0	3	0.5-6	0.5-6
11/18/17	*	ULM	6	3	3	1.0-2	0.0-0
11/25/17	*	ALABAMA	3	1	2	0.0-0	0.0-0
12/2/17	*	vs. Georgia (SEC)	2	0	2	0.0-0	0.0-0
1/1/18	*	vs. UCF (Peach)	3	1	2	0.0-0	0.0-0
DATE		OPPONENT	TT	UT	AT	TEL-YDS	QBS-YDS
9/1/18	*	vs. Washington	1	0	1	0.0-0	0.0-0
9/8/18	*	ALABAMA STATE	1	1	0	0.0-0	0.0-0
9/15/18	*	LSU	6	4	2	1.5-1	1.0-1
9/22/18	*	ARKANSAS	5	2	3	0.0-0	0.0-0
9/29/18	*	SOUTHERN MISS	4	2	2	0.5-1	0.5-1
10/6/18	*	at Mississippi State	10	1	9	0.5-1	0.0-0
10/13/18	*	TENNESSEE	5	3	2	0.0-0	0.0-0
10/20/18	*	at Ole Miss	3	1	2	1.0-9	1.0-9
11/3/18	*	TEXAS A&M	1	1	0	0.0-0	0.0-0
11/10/18	*	at Georgia	4	1	3	0.0-0	0.0-0

# <u>Player Bios</u>

11/17/18	*	LIBERTY	3	3	0	1.0-7	1.0-7
11/24/18	*	at Alabama	1	0	1	0.0-0	0.0-0
12/28/18	*	vs. Purdue (Music City)	2	1	1	0.0-0	0.0-0
DATE		OPPONENT	TT	UT	AT	TFL-YDS	QBS-YDS
8/31/19	*	vs. Oregon	2	1	1	0.0-0	0.0-0
9/7/19	*	TULANE	6	2	4	2.0-2	0.0-0
9/14/19	*	KENT STATE	6	4	2	2.5-7	2.5-7
9/21/19	*	at Texas A&M	3	2	1	0.0-0	0.0-0
9/28/19	*	MISSISSIPPI STATE	4	3	1	0.0-0	0.0-0
10/5/19	*	at Florida	3	2	1	1.0-9	1.0-9
10/19/19	*	at Arkansas	5	4	1	3.0-15	2.0-10
10/26/19	*	at LSU	5	2	3	0.5-1	0.0-0
11/2/19		OLE MISS	DIE	NOT PL	AY		
11/16/19	*	GEORGIA	5	3	2	1.0-8	1.0-8
11/23/19	*	SAMFORD	4	3	1	2.5-15	1.0-7
11/30/19		ALABAMA	2	1	1	0.0-0	0.0-0

4	6	
	4	

# **JAVARIS** #13 **DAVIS** 5-10 • 180 • Sr. • 3L Jacksonville, Fla. (Ed White) Business

2019: Returning starter at cornerback ... also a punt returner ... 148 career tackles, 7 career interceptions ... 4 solo tackles, 2 PBU at Texas A&M ... 3 solo stops vs. Mississippi State ... 5 tackles at Florida ... interception at Arkansas ... careerbest 10 tackles at LSU ... 3 tackles, 2 PBU vs. Georgia ... 3 tackles vs. Alabama ... Preseason: All-SEC 3rd team (SEC coaches), 4th team (Phil Steele), HM (PFF); Reese's Senior Bowl watch list

2018: Returning starter at corner and nickel ... 107 career tackles ... 41 tackles, 8 PBU for season ... four solo tackles in Washington win ... recorded six stops and a PBU against LSU ... 57-yard interception return vs. Arkansas ... four tackles, two PBU at Mississippi State ... eight tackles, two TFL against Tennessee ... five solo tackles, two PBU at Ole Miss ... 15-yard interception, 6-yard sack, four tackles in Music City Bowl vs. Purdue ... preseason: Bednarik Award watch list; all-SEC 3rd team (SEC media/coaches), 4th (Phil Steele)

2017: In the mix as a starter at cornerback ... 29 tackles for season ... four solo stops at Clemson ... 3 tackles, TFL vs. Mercer ... 37-yard interception return for a score vs. Mississippi State, along with 3 tackles ... 2 tackles at Texas A&M ... interception, forced fumble, PBU and 2 tackles vs. ULM ... 3 tackles vs. Alabama ... 5 tackles in SEC championship

2016: Freshman All-America (Sports on Earth) ... SEC all-freshman team (coaches, Athlon) ... played in 13 games with five starts ... 37 tackles on the season ... earned his first college start vs. Clemson, recording four solo tackles ... two tackles vs. Arkansas State ... two solo stops vs. Texas A&M ... interception against ULM ... five tackles, TFL, PBU at Mississippi State ... interception, two tackles against Arkansas ... four tackles, TFL at Ole Miss ... five tackles, 2 PBU at Georgia ... sack, two tackles vs. Alabama A&M ... had six tackles, three TFL at Alabama ... five solo tackles against Oklahoma in Sugar Bowl

### 2015: Redshirted

HIGH SCHOOL: Swift, physical defender who can make an impact at corner ... first team Class 6A all-state for Coach Paul Pierson ... also played running back and receiver for the Commanders ... Times-Union Top 25 ... all-Gateway and Jacksonville player of the year ... Rivals and 247 Sports have him among top 50 Florida prospects ... top 10 CB in South according to Scout ... PrepStar all-South ... state runner-up at 100 meters and 4x100 relay

PERSONAL: Birthday is December 26 ... son of Francaesca Davis ... has three siblings: Javon, India and William ... cousins Vontae Davis and Vernon Davis and uncle Keith Frazier all played in NFL ... earned his bachelor's degree from the College of Business in August, 2019

## J. DAVIS' CAREER DEFENSIVE STATS

YEAR	G/GS	TT	UT	AT	TFL-YDS	QBS-YDS	FF/FR	PD	I/YDS	
2016	13/5	37	31	6	6.0-14	1.0-6	0/0	9	2/0	
2017	11/6	29	19	10	1.0-1	0.0-0	1/0	8	2/37	
2018	12/11	41	36	5	3.0-8	1.0-6	0/0	9	2/72	
2019	12/12	41	27	14	1.0-2	0.0-0	0/0	6	1/0	
Totals	48/34	148	113	35	11.0-25	2.0-12	1/0	32	7/109	

# J. DAVIS' CAREER GAME HIGH STATS

Tackles10	at LSU	10/26/19
TFL3.0	at Alabama	11/26/16
Sacks1.0	2x (last: vs. Purdue)	12/28/18
Interceptions1	7x (last: at Arkansas)	10/19/19
PBU2	9x (last: Georgia)	11/16/19
FF1	ULM	11/18/17

# I. DAVIS' GAME-BY-GAME DEFENSIVE STATS

DATE	,	OPPONENT	TT	UT	AT	PD	INT-YDS
9/3/16	*	CLEMSON	4	4	0	0	0-0
9/10/16		ARKANSAS STATE	2	1	1	0	0-0
9/17/16		TEXAS A&M	2	2	0	2	0-0
9/24/16		LSU	0	0	0	0	0-0
10/1/16		ULM	0	0	0	0	1-0
10/8/16	*	at Mississippi State	5	4	1	1	0-0
10/22/16		ARKANSAS	2	1	1	1	1-0
10/29/16		at Ole Miss	4	3	1	0	0-0
11/5/16		VANDERBILT	0	0	0	0	0-0
11/12/16		at Georgia	5	4	1	2	0-0
11/19/16	*	ALABAMA A&M	2	2	0	0	0-0
11/28/16	*	at Alabama	6	5	1	0	0-0
1/2/17	*	vs. Oklahoma (Sugar)	5	5	0	1	0-0
		, ,					
DATE		OPPONENT	TT	UT	AT	PD	INT-YDS
9/2/17	*	GA SOUTHERN	2	0	2	0	0-0
9/9/17	*	at Clemson	4	4	0	0	0-0
9/16/17	*	MERCER	3	3	0	0	0-0
9/23/17		at Missouri		DIE	NOT PLAY		
9/30/17		MISSISSIPPI STATE	3	2	1	2	1-37
10/7/17		OLE MISS			NOT PLAY		
10/14/17		at LSU	1	1	0	0	0-0
10/21/17		at Arkansas		DIE	NOT PLAY		
11/4/17		at Texas A&M	2	1	1	0	0-0
11/11/17		GEORGIA	1	1	0	0	0-0
11/18/17		ULM	2	1	1	1	1-0
11/25/17	*	ALABAMA	3	1	2	1	0-0
12/2/17	*	vs. Georgia (SEC)	5	3	2	0	0-0
1/1/18	*	vs. UCF (Peach)	3	2	1	2	0-0
DATE		OPPONENT	TT	UT	AT	PD	INT-YDS
9/1/18	*	vs. Washington	4	4	0	0	0-0
9/8/18	*	ALABAMA STATE	0	0	0	0	0-0
9/15/18	*	LSU	6	4	2	1	0-0
9/22/18	*	ARKANSAS	1	1	0	i	1-57
9/29/18	*	SOUTHERN MISS	0	0	0	1	0
10/6/18	*	at Mississippi State	U				U
10/13/18	_		4		1	2	Λ
			4	3	1	2	0
10/20/18	*	TENNESSEE	8	3	1	0	0
10/20/18 11/3/18	*	TENNESSEE at Ole Miss	8 5	3 7 5	1 0	0 2	0
11/3/18	*	TENNESSEE at Ole Miss TEXAS A&M	8	3 7 5 0	1 0 0	0	0
11/3/18 11/10/18	*	TENNESSEE at Ole Miss TEXAS A&M at Georgia	8 5 0	3 7 5 0 DIE	1 0 0 0 NOT PLAY	0 2 0	0 0 0
11/3/18 11/10/18 11/17/18	* *	TENNESSEE at Ole Miss TEXAS A&M at Georgia LIBERTY	8 5 0	3 7 5 0 DIE	1 0 0 0 NOT PLAY 0	0 2 0	0 0 0
11/3/18 11/10/18 11/17/18 11/24/18	* * *	TENNESSEE at Ole Miss TEXAS A&M at Georgia LIBERTY at Alabama	8 5 0 3 6	3 7 5 0 DIE 3 5	1 0 0 0 NOT PLAY 0	0 2 0 0	0 0 0
11/3/18 11/10/18 11/17/18	* * * *	TENNESSEE at Ole Miss TEXAS A&M at Georgia LIBERTY	8 5 0	3 7 5 0 DIE	1 0 0 0 NOT PLAY 0	0 2 0	0 0 0
11/3/18 11/10/18 11/17/18 11/24/18	* * *	TENNESSEE at Ole Miss TEXAS A&M at Georgia LIBERTY at Alabama	8 5 0 3 6	3 7 5 0 DIE 3 5	1 0 0 0 NOT PLAY 0	0 2 0 0	0 0 0
11/3/18 11/10/18 11/17/18 11/24/18 12/28/18 DATE 8/31/19	* * * *	TENNESSEE at Ole Miss TEXAS A&M at Georgia LIBERTY at Alabama vs. Purdue (Music City)  OPPONENT vs. Oregon	8 5 0 3 6 4 TT	3 7 5 0 DIC 3 5 4	1 0 0 0 NOT PLAY 0 1 0 AT	0 2 0 0 1 0 PD	0 0 0 0 0 0 1-15 INT-YDS 0-0
11/3/18 11/10/18 11/17/18 11/24/18 12/28/18 DATE	* * * * *	TENNESSEE at Ole Miss TEXAS A&M at Georgia LIBERTY at Alabama vs. Purdue (Music City)	8 5 0 3 6 4 TT 4 3	3 7 5 0 DIE 3 5 4	1 0 0 0 NOT PLAY 0 1 0	0 2 0 0 1 0	0 0 0 0 0 0 1-15 INT-YDS
11/3/18 11/10/18 11/17/18 11/24/18 12/28/18 DATE 8/31/19 9/7/19 9/14/19		TENNESSEE at Ole Miss TEXAS A&M at Georgia LIBERTY at Alabama vs. Purdue (Music City)  OPPONENT vs. Oregon TULANE KENT STATE	8 5 0 3 6 4 TT 4 3 2	3 7 5 0 DIE 3 5 4 UT	1 0 0 0 NOT PLAY 0 1 0 AT 1 0	0 2 0 0 1 0 PD 0 0	0 0 0 0 1-15 <u>INT-YDS</u> 0-0 0-0
11/3/18 11/10/18 11/17/18 11/24/18 12/28/18 12/28/18 DATE 8/31/19 9/7/19 9/14/19 9/21/19		TENNESSEE at Ole Miss TEXAS A&M at Georgia LIBERTY at Alabama vs. Purdue (Music City)  OPPONENT vs. Oregon TULANE KENT STATE at Texas A&M	8 5 0 3 6 4 4 TT 4 3 3 2 4 4	3 7 5 0 DIE 3 5 4 UT	1 0 0 0 0 NOT PLAY 0 1 0 AT 1 0 0	0 2 0 0 1 0 PD 0 0 0 0 2	0 0 0 0 0 1-15 INT-YDS 0-0 0-0 0-0
11/3/18 11/10/18 11/17/18 11/24/18 12/28/18 12/28/18 DATE 8/31/19 9/7/19 9/14/19 9/21/19 9/28/19		TENNESSEE at Ole Miss TEXAS A&M at Georgia LIBERTY at Alabama vs. Purdue (Music City)  OPPONENT vs. Oregon TULANE KENT STATE at Texas A&M MISSISSIPPI STATE	8 5 0 0 3 6 4 4 TT 4 3 2 4 3 3	3 7 5 0 DIE 3 5 4 UT 3 3 2 4 3	1 0 0 0 NOT PLAY 0 1 0 AT 1 0 0 0	0 2 0 0 1 0 PD 0 0 0 2	0 0 0 0 1-15 INT-YDS 0-0 0-0 0-0
11/3/18 11/10/18 11/17/18 11/24/18 12/28/18 DATE 8/31/19 9/7/19 9/14/19 9/21/19 9/28/19 10/5/19		TENNESSEE at Ole Miss TEXAS A&M at Georgia LIBERTY at Alabama vs. Purdue (Music City)  OPPONENT vs. Oregon TULANE KENT STATE at Texas A&M	8 5 0 0 3 6 4 4 TT 4 3 2 4 3 5 5	3 7 5 0 DIE 3 5 4 UT 3 3 2 4 3 3 3	1 0 0 0 NOT PLAY 0 1 0 AT 1 0 0 0 0 2	0 2 0 0 1 0 PD 0 0 0 2 0	0 0 0 0 0 1-15 INT-YDS 0-0 0-0 0-0
11/3/18 11/10/18 11/17/18 11/24/18 12/28/18 DATE 8/31/19 9/74/19 9/21/19 9/28/19 10/5/19 10/19/19		TENNESSEE at Ole Miss TEXAS A&M at Georgia LIBERTY at Alabama vs. Purdue (Music City)  OPPONENT vs. Oregon TULANE KENT STATE at Texas A&M MISSISSIPPI STATE at Florida at Arkansas	8 5 0 0 3 6 4 4 TT 4 3 2 4 3 5 0 0	3 7 5 0 DIE 3 5 4 UT 3 3 2 4 3 3 0	1 0 0 0 NOT PLAY 0 1 0 AT 1 0 0 0 0 0	0 2 0 0 1 0 PD 0 0 0 2 0 2	0 0 0 0 1-15 INT-YDS 0-0 0-0 0-0 0-0 0-0
11/3/18 11/10/18 11/17/18 11/24/18 12/28/18 DATE 8/31/19 9/7/19 9/21/19 9/21/19 10/5/19 10/19/19 10/26/19		TENNESSEE at Ole Miss TEXAS A&M at Georgia LIBERTY at Alabama vs. Purdue (Music City)  OPPONENT vs. Oregon TULANE KENT STATE at Texas A&M MISSISSIPPI STATE at Florida at Arkansas at LSU	8 5 0 10 3 6 4 4 TT 4 3 2 4 4 3 5 0 10	3 7 5 0 DIE 3 5 4 UT 3 3 2 4 3 3 0 2	1 0 0 0 0 NOT PLAY 0 1 0 AT 1 0 0 0 0 0	0 2 0 1 0 1 0 0 0 0 2 0 2 0	0 0 0 1-15 INT-YDS 0-0 0-0 0-0 0-0 0-0
11/3/18 11/10/18 11/17/18 11/24/18 12/28/18 DATE 8/31/19 9/7/19 9/21/19 9/28/19 10/5/19 10/19/19 10/26/19 11/2/19		TENNESSEE at Ole Miss TEXAS A&M at Georgia LIBERTY at Alabama vs. Purdue (Music City)  OPPONENT vs. Oregon TULANE KENT STATE at Texas A&M MISSISSIPPI STATE at Florida at Arkansas at LSU OLE MISS	8 5 0 3 6 4 TT 4 3 2 4 3 5 0 0 10 4	3 7 5 0 DIE 3 5 4 UT 3 3 2 4 3 3 0 2 2 2	1 0 0 0 0 NOT PLAY 0 1 0 AT 1 0 0 0 0 0 0 0	0 2 0 1 0 1 0 0 0 0 2 0 2 0 0	0 0 0 0 1-15 INT-YDS 0-0 0-0 0-0 0-0 0-0 0-0 0-0 0-0 0-0 0-
11/3/18 11/10/18 11/17/18 11/24/18 12/28/18 2/28/18 2/31/19 9/71/19 9/21/19 9/21/19 10/5/19 10/19/19 10/26/19 11/2/19 11/16/19		TENNESSEE at Ole Miss TEXAS A&M at Georgia LIBERTY at Alabama vs. Purdue (Music City)  OPPONENT vs. Oregon TULANE KENT STATE at Texas A&M MISSISSIPPI STATE at Florida at Arkansas at LSU OLE MISS GEORGIA	8 5 0 3 6 4 TT 4 3 2 4 3 5 0 10 4 3	3 7 5 0 DIE 3 5 4 UT 3 3 2 4 3 3 0 0 2 2 2 2	1 0 0 0 0 NOT PLAY 0 1 0 AT 1 0 0 0 0 2 0 0 8 2	0 2 0 1 0 PD 0 0 0 2 0 2 0 0 2 0	0 0 0 0 0 0 1-15 INT-YDS 0-0 0-0 0-0 0-0 0-0 0-0 0-0 0-0 0-0 0-
11/3/18 11/10/18 11/17/18 11/24/18 12/28/18 DATE 8/31/19 9/7/19 9/21/19 9/28/19 10/5/19 10/19/19 10/26/19 11/2/19		TENNESSEE at Ole Miss TEXAS A&M at Georgia LIBERTY at Alabama vs. Purdue (Music City)  OPPONENT vs. Oregon TULANE KENT STATE at Texas A&M MISSISSIPPI STATE at Florida at Arkansas at LSU OLE MISS	8 5 0 3 6 4 TT 4 3 2 4 3 5 0 0 10 4	3 7 5 0 DIE 3 5 4 UT 3 3 2 4 3 3 0 2 2 2	1 0 0 0 0 NOT PLAY 0 1 0 AT 1 0 0 0 0 0 0 0	0 2 0 1 0 1 0 0 0 0 2 0 2 0 0	0 0 0 0 1-15 INT-YDS 0-0 0-0 0-0 0-0 0-0 0-0 0-0 0-0 0-0 0-

# <u>Player Bios</u>



#86 **LUKE DEAL** 6-6 • 251 • Fr. • HS Greenwood, SC (Emerald) Liberal Arts

2019: True freshman tight end ... saw first action against Mississippi State ... played in three games

HIGH SCHOOL: Versatile athletic tight end prospect who enrolled at Auburn in January ... passed for 742 yards and eight TD as a senior, while adding 332 rushing yards and seven scores and nine receptions and one receiving TD for Coach Tim McMahon at Emerald High ... all-Lakelands team ... Shrine Bowl ... USA Today all-USA South Carolina first team ... ESPN ranks him as a four-star recruit and the No. 10 tight end nationally ... ranked among top seven prospects in South Carolina by ESPN, 24/7, Rivals ... also a basketball letterman ... National Honor Society and Beta Club member

PERSONAL: Birthday is February 14 ... son of Chris and Leah Deal ... father played college football at Lenoir-Rhyne ... has a sister, Hannah, and a brother, John ... studying in the College of Liberal Arts



**TANNER** DEAN 6-3 • 214 • So. • RS Birmingham, Ala. (Mountain Brook) Engineering

2019: Reserve linebacker who is a key contributor on special teams ... has played in every game ... made a tackle for loss on a Florida fake punt attempt

2018: Walk-on linebacker recovering from knee surgery ... SEC Academic Honor Roll and AD Honor Roll

2017: Joined team as a walk-on ... did not see game action ... Academic Top Tiger and SEC first-year academic honor roll

HIGH SCHOOL: Named permanent team captain by his teammates at Mountain Brook High ... played for Coach Chris Yeager ... recorded 87 tackles, 2 interceptions, 3 fumble recoveries ... Future Business Leaders of America vice-president, member of Key Club and First Priority Bible study

PERSONAL: Birthday is October 19 ... son of Beth Dean and Todd Dean ... has three siblings: Alex Ann, Braxton and Lindsey Madison ... studying in the College of Engineering



# **JEREMIAH** DINSON 6-0 • 191 • Sr. • 3L Miami, Fla. (American) Liberal Arts

2019: Second-team all-SEC (coaches, AP) ... Returning starter at safety ... 205 career tackles, 4 career interceptions ... team captain ... led Auburn with 13 tackles, 2.0 TFL, 6-yard sack vs. Oregon ... interception and team-best six tackles vs. Tulane ... team-best 8 tackles vs. Kent State ... 16-yard sack, 4 tackles and a fumble recovery vs. Mississippi State ... 9 tackles, TFL at Florida ... TFL, PBU, 3 tackles at Arkansas ... 15 tackles, forced a fumble at LSU ... did not play vs. Ole Miss ... teambest 8 tackles vs. Georgia ... interception vs. Samford ... 10 tackles vs Alabama ... SEC defensive player of week (Oregon) ... Preseason: Reese's Senior Bowl watch list

2018: Returning starter at free safety ... 120 career tackles ... 61 tackles, 3.5 TFL, 3 PBU for season ... had seven tackles, 1.5 TFL, a sack and a PBU in the Washington opener ... three tackles vs. Alabama State ... team-high six tackles, TFL vs. Arkansas ... interception, four tackles vs. Southern Miss ... interception and career-best 15 tackles at Mississippi State ... four tackles vs. Tennessee before being ejected for targeting ... nine tackles and forced a fumble in the Texas A&M win ... five stops at Georgia ... four tackles vs. Liberty

2017: Veteran safety and starting nickelback ... 47 tackles for season ... recovered a Clemson fumble, along with 2 tackles and a PBU ... team-high 6 tackles vs. Mercer ... 5 tackles, TFL at Missouri ... 3 solo stops vs. Mississippi State ... 2 solo stops vs. Ole Miss ... 5 tackles at LSU ... 8-yard sack, 4 tackles at Arkansas ... 5 tackles at Texas A&M ... team-best six tackles vs. Georgia ... 3 tackles, PBU vs. ULM ... 2 solo stops vs. Alabama ... 3 tackles in SEC championship

2016: Redshirted while recovering from knee injury suffered late in 2015

2015: True freshman corner who saw substantial early-season action ... first snaps came against Louisville, where he recorded four tackles ... three tackles at LSU ... first start came at nickel vs. Mississippi State, recording three tackles ... three solo tackles at Texas A&M before suffering knee injury that required season-ending surgery ... Academic Top Tiger

HIGH SCHOOL: Standout defender for Coach Anthony White at Miami's American High ... Miami-Dade North-South All-Star Game ... part of a state championship team at Miami Norland as a freshman ... ranked among top 100 cornerback prospects for 247 Sports and ESPN ... PrepStar all-South ... graduated in top 20% of his class

PERSONAL: Birthday is February 26 ... son of Cinethia Lee and Theodore Dinson ... has a sister, Jasmine, and a brother, Joshua ... cousin Randell Johnson plays for the Buffalo Bills ... received his bachelor's degree from the College of Liberal Arts in May, 2019

# **DINSON'S CAREER DEFENSIVE STATS**

YEAR	G/GS	TT	UT	AT	TFL-YDS	QBS-YDS	FF/FR	PD	I/YDS	
2015	9/1	15	9	6	0.0-0	0.0-0	0/0	0	0/0	
2016			RE	DSHIF	RTED					
2017	14/11	47	32	15	2.5-12	1.0-8	0/1	4	0/0	
2018	13/12	64	31	33	4.0-10	1.0-2	1/0	5	2/3	
2019	11/11	79	50	29	4.5-26	2.0-22	1/1	11	2/0	
Total	47/35	205	122	83	11.0-48	4.0-32	2/2	10	4/3	

# **DINSON'S CAREER GAME HIGH STATS**

Tackles15	2x (last: at LSU)	10/26/19
TFL2.0	vs. Oregon	8/31/19
Sacks1.0	4x (last: Mississippi St.)	9/28/19
FF1		10/26/19
FR1	2x (last: Mississippi St.)	9/28/19
PBU1	8x (last: at Arkansas)	10/19/19
INT1	4x (last: Samford)	11/23/19

	DINSON'S GAME-BY-	GAM		FENSIV	E 5	
DATE	OPPONENT	TT	UT	AT	PD	INT-YDS
9/5/15	vs. Louisville	4	3	1	0	0-0
9/12/15	JACKSONVILLE STATE	1	1	0	0	0-0
9/19/15	at LSU	3	0	3	0	0-0
9/26/15	* MISSISSIPPI STATE	3	2	1	0	0-0
10/3/15	SAN JOSE' STATE	0	0	0	0	0-0
10/15/15	at Kentucky	0	0	0	0	0-0
10/24/15	at Arkansas	0	0	0	0	0-0
10/31/15	OLE MISS	1	0	1	0	0-0
11/7/15	at Texas A&M	3	3	0	0	0-0
11/14/15	GEORGIA		DII	NOT PLAY		
11/21/15	IDAHO		DII	NOT PLAY		
11/28/15	ALABAMA			NOT PLAY		
12/30/15	vs. Memphis (Bham)		DII	NOT PLAY		
	(=11411)					
DATE	OPPONENT	TT	UT	AT	PD	INT-YDS
9/2/17	* GA SOUTHERN	1	0	1	0	0-0
9/9/17	* at Clemson	2	1	1	1	0-0
9/16/17	* MERCER	6	5	1	0	0-0
9/23/17	* at Missouri	5	4	1	0	0-0
	at iviissouri					
9/30/17	* MISSISSIPPI STATE	3	3	0	0	0-0
10/7/17	* OLE MISS	2	2	0	0	0-0
10/14/17	at LSU	5	4	1	0	0-0
10/21/17	* at Arkansas	4	2	2	0	0-0
11/4/17	* at Texas A&M	5	0	5	0	0-0
11/11/17	* GEORGIA	6	5	1	1	0-0
11/18/17	* ULM	3	3	0	1	0-0
11/25/17	ALABAMA	2	2	0	0	0-0
12/2/17	vs. Georgia (SEC)	3	1	2	0	0-0
1/1/18	* vs. UCF (Peach)	0	0	0	1	0-0
17 17 10	10. 001 (1 0001)	•	•	•		0 0
DATE	OPPONENT	TT	UT	AT	PD	INT-YDS
9/1/18	* vs. Washington	7	2	5	1	0-0
9/8/18	* ALABAMA STATE	3	2	1	0	0-0
9/15/18	* LSU	2	2	0	0	0-0
	* ARKANSAS	6	5	1	0	0-0
9/22/18					-	
9/29/18	* SOUTHERN MISS	4	2	2	0	1-9
10/6/18	* at Mississippi State	15	6	9	0	1-12
10/13/18	* TENNESSEE	4	2	2	1	0-0
10/20/18	at Ole Miss	1	0	1	0	0-0
11/3/18	* TEXAS A&M	9	6	3	1	0-0
11/10/18	* at Georgia	5	1	4	0	0-0
11/17/18	* LIBERTY	4	1	3	0	0-0
11/24/18	* at Alabama	1	0	1	0	0-0
12/28/18	* vs. Purdue (Music City)	3	2	1	0	0-0
	, ,,,					
DATE	OPPONENT	TT	UT	AT	PD	INT-YDS
8/31/19	* vs. Oregon	13	8	5	1	0-0
9/7/19	* TULANE	6	5	1	0	1-0
9/14/19	* KENT STATE	8	6	2	0	0-0
9/21/19	* at Texas A&M	3	2	1	0	0-0
9/28/19	* MISSISSIPPI STATE	4	4	0	0	0-0
10/5/19	* at Florida	9	5	4	0	0-0
10/19/19	* at Arkansas	3	2	i	0	0-0
10/15/15	* at LSU	15	6	9	0	0-0
11/2/19	OLE MISS		NOT P		v	0 0
11/16/19	* GEORGIA	8	7	1	0	0-0
11/23/19	* SAMFORD	0	Ó	0	0	1-0
11/30/19	* ALABAMA	10	5	5	1	0-0
11/00/13	ALADAMA	10	J	J	- 1	0-0

DINSON'S GAME-BY-GAME DEFENSIVE STATS



# **JACK DRISCOLL** 6-5 • 296 • Sr. • 1L Madison, Conn. (UMass) **Business**

2019: Returning starter at right tackle ... 44 consecutive starts rank 10th among current FBS offensive linemen ... came to Auburn as a junior as a grad transfer from UMass ... Preseason: All-SEC 2nd team (PFF); Reese's Senior Bowl watch list ... nominated for Campbell Trophy and National Football Foundation postgraduate

2018: Grad transfer from UMass who earned the starting job at right tackle ... started every game ... AD Honor Roll aand SEC first-year academic honor roll

BEFORE AUBURN: Played at UMass from 2015-17 ... started 20 games in two seasons ... 2017 Phil Steele all-independent first team and all-ECAC second team after starting 12 games at right tackle ... played in nine games as a redshirt freshman, starting eight, playing left guard and tackle  $\dots$  honorable mention Freshman All-America ... redshirted 2015 season ... graduated with honors in three years with a bachelor's degree in hospitality and tourism management

HIGH SCHOOL: Daniel Hand (Conn.) High School football team captain and MVP as a senior for Coach Steve Filippone ... three-star recruit by 247Sports

 $\boldsymbol{PERSONAL}\text{:}$  Birthday is April 1 ... son of John and Cory Driscoll ... father played football at New Hampshire ... has two siblings, Flynn (an Auburn student) and Grace ... earned his bachelor's degree from UMass in hospitality and tourism management ... earned his master's of business administration from the College of Business in December, 2019



ZACH **FARRAR** 6-4 • 210 • Jr. • TR Keller, Texas (Southlake Carroll) Education

2019: Grad transfer from Youngstown State ... saw first action vs. Kent State ... first reception was for 10 yards vs. Mississippi State ... TD catches of 27 and 4 yards from Cord Sandberg vs. Samford

BEFORE AUBURN: 20 receptions for 307 yards and one score in 2018 at Youngstown State ... caught 11 passes for 266 yards and four touchdowns in 2017 at Mississippi Gulf Coast Community College, averaging 24.2 yards per reception ... redshirted the 2016 season at Oklahoma

HIGH SCHOOL: As a senior, caught 56 passes for 1,115 yards and 18 TD for Coach Hal Wasson at Southlake Carroll ... Class 6A all-state honorable mention ... caught 29 passes for 554 yards, 3 TD as a junior ... four-star ranking by Scout and three-star rating by ESPN, Rivals and 247 Sports ... outstanding outfielder drafted by the Chicago White Sox in the 26th round of the MLB Draft

PERSONAL: Birthday is January 15 ... son of Cazandra and Steve Farrar ... has three siblings: Derrick, Justin and Stephanie ... earned his bachelor's degree from Youngstown State in general studies ... working toward a master's degree in adult education in the College of Education at Auburn



**JOSH FRENCH** DB 5-11 • 203 • Jr. • 1L Birmingham, Ala. (Shades Valley) Engineering

2019: Linebacker/safety who did not see varsity action this season 2018: Walk-on safety ... saw first game action vs. Liberty ... SEC Academic Honor

2017: Joined team as a walkon in the spring ... did not see any game action HIGH SCHOOL: Veteran defender for Coach Bill Smith at Shades Valley High ... helped the Mounties to three Class 6A state playoff appearances ... three-year state qualifier in track, running the 400m and the 4x100 and 4x400 relays ... also a basketball letterman ... National Honor Society and mathematics honorary

PERSONAL: Birthday is December 30 ... son of Jacqueline French and Carlos Harper ... has three brothers, Colin, Carson and Caleb ... studying in the College of Engineering



**TYLER** #85 **FROMM** 6-5 • 218 • Fr. • HS Warner Robins, Ga. (Warner Robins) Liberal Arts

2019: True freshman tight end who battled injuries this season ... did not see game action

HIGH SCHOOL: Coveted tight end prospect who enrolled at Auburn in January ... two-year starter for Coach Mike Chastain at Warner Robins High, helping the Demons to the Class 5A state championship title game All-American Bowl ... ESPN ranks him the No. 8 tight end recruit nationally ... top 40 overall prospect from state of Georgia by Rivals, 24/7 ... also a basketball letterman

PERSONAL: Birthday is December 18 ... son of Lee and Emerson Fromm ... brothers Dylan (Mercer) and Jake (Georgia) also play college football ... enjoys hunting, fishing and golf ... studying in the College of Liberal Arts



**PHELPS GAMBILL** 6-5 • 276 • Jr. • 1L Nashville, Tenn. (Montgomery Bell Academy) Architecture & Design

2019: Senior who moved to the H-back/tight end position ... played in three games ... saw first action against Oregon

2018: Walk-on offensive lineman ... saw first game action vs. Alabama State ... SEC Academic Honor Roll

2017: Joined team as a walk-on ... did not see game action ... SEC Academic Honor Roll and Academic Top Tiger

HIGH SCHOOL: Two-year starter at Montgomery Bell Academy for Coach Marty Euverard ... first team all-state at center ... Big Red won the state title in 2014 and were state runners-up in 2015 ... also threw the shot put ... National Honor Society and member of Best Buddies

PERSONAL: Birthday is December 6 ... son of Thomas Keith Gambill Sr. and Mary Gambill ... dad was an SEC champion wrestler at Auburn in 1968, 1969 and 1970 ... brother Keith is an Auburn graduate ... member of Kappa Alpha order ... studying in the McWhorter School of Building Science in the College of Architecture, Design and Construction



**DEVIN GUICE** 5-8 • 160 • Jr. • 2L Opelika, Ala. (Opelika) Forestry and Wildlife Sciences

2019: Veteran cornerback who contributes on special teams ... played in two games

2018: Reserve cornerback ... saw first action of season vs. Alabama State ... two tackles vs. Liberty ... TFL vs. Purdue in Music City Bowl

2017: Reserve defensive back ... saw action in Ole Miss and Arkansas games, making a tackle against Ole Miss

2016: Did not see action ... walked on for 2016 season

HIGH SCHOOL: Recorded 49 solo tackles, two interceptions and nine PBU as a senior for Coach Brian Blackmon at Opelika High ... member of two Class 6A regional championship teams ... state champion in the high jump ... also played soccer ... Honor Roll student who earned the John Deere Scholarship ... involved in FCA, band and MANRRS

PERSONAL: Birthday is December 13 ... son of Nisa and Joseph Guice ... has one sister, Skye ... cousin Eric Brock played safety at Auburn ... studying in the School of Forestry and Wildlife Sciences

# **GUICE'S CAREER DEFENSIVE STATS**

YEAR	G/GS	TT	UT	AT	TFL-YDS	QBS-YDS	FF/FR	PD	I/YDS	
2017	2/0	1	0	1	0.0-0	0.0-0	0/0	0	0/0	
2018	3/0	3	3	0	1.0-3	0.0-0	0/0	0	0/0	
2019	2/0	0	0	0	0-0	0.0-0	0/0	0	0/0	
Total	7/0	4	3	1	1.0-3	0.0-0	0/0	0	0/0	



**DERICK** HALL 6-3 • 230 • Fr. • HS Gulfport, Miss. (Gulfport) Engineering

2019: True freshman working for playing time along the defensive line ... 10 tackles for season ... first action came against Oregon ... two solo tackles vs. Kent State ... missed Texas A&M game with injury ... TFL at Florida ... first start came vs. Ole Miss, registering three tackles ... two tackles, TFL vs. Samford

HIGH SCHOOL: Long, athletic pass rusher with a broad wingspan who enrolled at Auburn in January ... recorded 83 tackles as a senior for Coach John Archie and the Admirals ... Under Armour All-American Game ... Sun-Herald all-South Mississippi first team ... rated among the top 10 prospects in the state of Mississippi ... consensus four-star recruit ... also a basketball starter and a state finalist at 200 meters in track ... honor roll, French Club, Fellowship of Christian Athletes and Construction Club

PERSONAL: Birthday is March 19 ... son of Stacy Gooden-Crandle and Cedric Crandle ... has a sister, R'hana ... loves to fish and hunt ... studying in the College of Engineering

### HALL'S CAREER DEFENSIVE STATS

YEAR	G/GS	TT	UT	AT	TFL-YDS	QBS-YDS	FF/FR	PD	I/YDS	
2019	10/2	10	7	3	1 5-4	0.0-0	0/0	0	0/0	



**BRODARIOUS HAMM** ΩI 6-5 • 312 • So. • 1L Griffin, Ga. (Spalding) Liberal Arts

2019: Backup right tackle ... played in 10 games

2018: Reserve along the offensive line

2017: Participated in football at Auburn for the first time during spring drills after a year away from the game undergoing cancer treatments ... enrolled at Auburn as a student in 2016 ... redshirted the 2017 season

HIGH SCHOOL: All-area lineman for Coach Nick Davis at Spalding High, leading the Jaguars to the playoffs ... second team Class 4A all-state as an offensive and defensive lineman ... Scout top 15 offensive guard prospect ... top 40 recruit in Georgia by Rivals, ESPN, 247 Sports ... MaxPreps All-America ... AJC Elite Junior Classic best lineman ... also a basketball letterman

PERSONAL: Birthday is January 27 ... son of Nicole Williams and Brockery Hamm ... has two sisters, Dymond and Rhiley and a brother, Avery ... cousin Chris Mayes plays for the NFL's Atlanta Falcons ... likes to dance ... studying in the College of Liberal Arts



**JAREN HANDY** 6-5 • 259 • Fr. • HS Hattiesburg, Miss. (Hattiesburg) Engineering

2019: True freshman along the defensive line ... seven tackles for the season ... played in seven games

HIGH SCHOOL: Prospect who brings size and strength to the defensive line ... recorded 14 TFL as a senior for Coach Tony Vance at Hattiesburg High ... Alabama-Mississippi All-Star Game ... Hattiesburg American all-area ... consensus four-star prospect at defensive tackle ... rated No. 5 (Rivals), 6 (24/7), 8 (ESPN) recruit in state of Mississippi ... PrepStar Dream Team ... USA Today all-USA Mississippi second team ... also a basketball letterman ... A/B Honor Roll

PERSONAL: Nickname is "Stone" ... birthday is September 22 ... son of Leroy Handy and Tamara Fairley ... studying in the College of Engineering at Auburn



# **MARQUEL** HARRELL 6-3 • 309 • Sr. • 3L Atlanta, Ga. (Creekside) Education

2019: Returning starter at left guard ... 31 career starts ... started every game this season ... Preseason: All-SEC 2nd team (Phil Steele), 3rd team (Athlon, SEC coaches), HM (PFF); Reese's Senior Bowl watch list

2018: Returning starter at left guard ... third team all-SEC (Phil Steele) ... started every game ... preseason: all-SEC 3rd team (SEC media/coaches) ... SE Academic Honor Roll

2017: Offensive guard gaining a bigger role ... saw significant action at LSU with injuries to Mike Horton and Casey Dunn ... made first start at Arkansas ... also a starter vs. Georgia, ULM, Alabama and in the SEC championship and Peach Bowl

2016: Backup offensive guard ... saw first career action against Arkansas State ... played in four games ... SEC Academic Honor Roll

2015: Redshirted ... Academic Top Tiger and SEC first-year Academic Honor

HIGH SCHOOL: Accomplished offensive line prospect with multiple skills ... first team Class 5A Region 6-B honoree for Coach Olten Downs ... Semper Fi All-American Bowl ... 2013 state champions ... Class 5A all-state ... Scout ranks him the No. 1 OG prospect in Georgia ... ESPN 300 ... among the top 35 players in Georgia by 247 Sports, ESPN, Rivals and Scout ... PrepStar all-South ... also threw the shot put and was a basketball letterman ... vice-president of National Honor Society; FCCLA, French Club

PERSONAL: Birthday is July 18 ... son of Nayesha and Melvin Harrell ... has five siblings: Mayona, Aerielle, Makayla, Marcus and Mondarius ... fluent in French ... received his bachelor's degree from the College of Education in May, 2019



WILL **HASTINGS** 5-10 • 174 • Sr. • 3L Little Rock, Ark. (Pulaski Academy) Business

2019: Experienced receiver returning from a knee injury that caused him to redshirt the 2018 season ... 17 catches for 208 yards on the season ... 38-yard reception against Oregon from Bo Nix ... five catches vs Tulane, including 31-yard TD catch ... 13-yard reception at Florida ... two catches vs. Ole Miss ... 4 receptions for 23 yards vs. Georgia ... Burlsworth Trophy nominee

2018: Veteran receiver recovering from spring ACL surgery ... underwent additional knee surgery in October ... redshirted the season ... preseason: Senior Bowl watch list

2017: Veteran wide receiver ... 26 catches for season ... leading receiver against Georgia Southern, with 4 catches gaining 68 yards and a 19-yard TD ... 2 catches at Clemson ... 3 catches gained a team-best 71 yards against Mercer ... then-career best 46-yard reception from Stidham at Missouri ... 47-yard TD catch from Stidham vs. Mississippi State ... career-long 49-yard TD from Stidham was one of three receptions at LSU ... 22-yard reception at Arkansas ... 17-yard reception vs. ULM ... 20-yard catch vs. Alabama ... gained 117 yards on six receptions vs. UCF in Peach Bowl, with a 26-yard TD catch ... Burlsworth Trophy nominee

2016: Appeared in 11 games ... six of 11 catches during the season gained first downs ... three catches gaining 29 yards against Clemson, with two receptions on third down and one on fourth down ... first career score was a 29-yard TD grab vs. Arkansas State ... had three receptions vs. Texas A&M ... 27-yard catch at Alabama ... one reception in Sugar Bowl vs. Oklahoma

 ${\bf 2015:}$  Appeared in two games ... had one kickoff at LSU

HIGH SCHOOL: Tallied 2,040 receiving yards as a senior for Coach Kevin Kelley ... just the second receiver in state history to gain 2,000 yards in a season ... Bruins won the state title in 2011 and 2014 ... MaxPreps All-American ... AHSCA all-star game ... also played soccer ... honors graduate ... member of FCA and Green Club

**PERSONAL:** Birthday is July 30 ... son of Kim and Scott Hastings ... has one sibling, Lindsey ... grandfather played running back at Arkansas State ... received his bachelor's degree from the College of Business in May, 2019

### HASTINGS' CAREER RECEIVING STATS

YEAR	G/GS	NO	YDS	AVG	TD	LP/OPPONENT
2015	2/0	0	0	0.0	0	
2016	11/0	11	98	8.9	1	29/Arkansas St
2017	14/1	26	525	20.2	4	49/LSU
2018	2/0	0	0	0.0	0	
2019	11/2	17	208	12.2	1	38/Oregon
Total	40/3	54	831	15.4	6	49/LSU

# HASTINGS' CAREER GAME HIGH STATS

Receptions 6	vs. UCF	1/1/18
Rec. Yards117	vs. UCF	1/1/18
Rec. Long 49	at LSU	10/14/17
Rec. TDs1	6x (last: Tulane)	9/7/19

# HASTINGS' GAME-BY-GAME RECEIVING STATS

11/1	SIMOS GAME DI	UAN	IL K	CLIVII	10 0	IAIS
DATE	OPPONENT	REC	YDS	Avg.	TD	TD YDS
9/3/16	CLEMSON	3	29	9.7	0	
9/10/16	ARKANSAS STATE	2	34	17.0	1	29
9/17/16	TEXAS A&M	3	9	3.0	0	
9/24/16	LSU	0	0	0.0	0	
10/1/16	ULM	1	-4	-4.0	0	
10/8/16	at Mississippi State		D	D NOT PLAY		
10/22/16	ARKANSAS	0	0	0.0	0	
10/29/16	at Ole Miss		D	D NOT PLAY		
11/5/16	VANDERBILT	0	0	0.0	0	
11/12/16	at Georgia	0	0	0.0	0	
11/19/16	ALABAMA A&M	0	0	0.0	0	
11/26/16	at Alabama	1	27	27.0	0	
1/2/17	vs. Oklahoma (Sugar)	1	3	3.0	0	
	· · · · · · · · · · · · · · · · · · ·	-				
DATE	OPPONENT	REC	YDS	Avg.	TD	TD YDS
9/2/17	GA SOUTHERN	4	68	17.0	1	19
9/9/17	at Clemson	2	12	6.0	0	
9/16/17	MERCER	3	71	23.7	0	
9/23/17	at Missouri	2	59	29.5	0	
9/30/17	MISSISSIPPI STATE	1	47	47.0	1	47
10/7/17	OLE MISS	1	13	13.0	0	
10/14/17	* at LSU	3	65	21.7	1	49
10/21/17	at Arkansas	1	22	22.0	0	
11/4/17	at Texas A&M	1	14	14.0	0	
11/11/17	GEORGIA	0	0	0.0	0	
11/18/17	ULM	1	17	17.0	0	
11/25/17	ALABAMA	1	20	20.0	0	
12/2/17	vs. Georgia (SEC)	0	0	0.0	0	
1/1/18	vs. UCF (Peach)	6	117	19.5	1	26
	( ,					
DATE	OPPONENT	REC	YDS	Avg.	TD	TD YDS
9/1/18	vs. Washington		D	D NOT PLAY		
9/8/18	ALABAMA STATE	0	0	0.0	0	
9/15/18	LSU	0	0	0.0	0	
9/22/18	ARKANSAS		D	D NOT PLAY		
9/29/18	SOUTHERN MISS			D NOT PLAY		
10/6/18	at Mississippi State		D	D NOT PLAY		
10/13/18	TENNESSEE	DID NOT PLAY				
10/20/18	at Ole Miss	DID NOT PLAY				
11/3/18	TEXAS A&M	DID NOT PLAY				
11/10/18	at Georgia	DID NOT PLAY				
11/17/18	LIBERTY			D NOT PLAY		
11/24/18	at Alabama			D NOT PLAY		
0	ac,		-	2		

DATE	OPPONENT	REC	YDS	Avg.	TD	TD YDS
8/31/19	vs. Oregon	1	38	38.0	0	
9/7/19	* TULANE	5	75	15.0	1	31
9/14/19	* KENT STATE	1	11	11.0	0	
9/21/19	at Texas A&M	0	0	0.0	0	
9/28/19	MISSISSIPPI STATE	2	25	12.5	0	
10/5/19	at Florida	1	13	13.0	0	
10/19/19	at Arkansas	0	0	0.0	0	
10/26/19	at LSU	0	0	0.0	0	
11/2/19	OLE MISS	2	12	6.0	0	
11/16/19	GEORGIA	4	23	5.8	0	
11/23/19	SAMFORD	0	0	0.0	0	
11/30/19	ALABAMA	1	11	11.0	0	



SAWYER	<b>#53</b>
HENNIS	LB
6-0 • 204 • Fr. • HS	
Greenville, Ala. (Greenville)	
Business	

2019: Walk-on linebacker who has not seen varsity action this season

HIGH SCHOOL: Leading tackler as a senior for Coach Josh McLendon at 11-3 Greenville High, with 92 solo stops, 34 assists, 23 TFL and six sacks ... 105 total tackles as a junior, helping the Tigers to the state semifinals ... also involved with track, baseball and basketball ... National Honor Society, Key Club, Tiger representative and Chamber page

**PERSONAL:** Birthday is November 17 ... son of Michael Hennis and Mona Hennis ... studying in the College of Business at Auburn



# MATTHEW #19 HILL WR 6-1 • 190 • RFr. • RS Lawrenceville, Ga. (Brookwood) Liberal Arts

**2019:** Versatile offensive threat who recorded eight catches for the season ... three catches gained 25 yards vs. Samford ... two receptions in Iron Bowl

**2018:** True freshman in the rotation at wide receiver ... fumble recovery and a 22-yard rush vs. Alabama State ... one carry in Music City Bowl vs. Purdue

HIGH SCHOOL: Explosive wide receiver who led the Brookwood Broncos to an 11-3 record and the Georgia state Class 7A final four ... also played strong safety for Coach Phillip Jones ... Under Armour All-American Game ... Atlanta Journal-Constitution Super 11 ... GSWA all-state and Gwinnett Daily Post offensive player of the year ... Rivals, 247Sports, ESPN four star ... Rivals No. 7 athlete nationally ... Scout No. 14 overall prospect in Georgia ... also a track and field letterman

**PERSONAL:** Birthday is March 11  $\dots$  raised by his grandmother Georgia Hill Thompson and his father Bobby Hill  $\dots$  has four brothers – Chris, Myles, Preston and Alexander – and a sister, Egypt  $\dots$  studying in the College of Liberal Arts

HILL'S	CAREER	RECEIV	<b>ING</b>	<b>STATS</b>
--------	--------	--------	------------	--------------

YEAR	G/GS	NO	YDS	AVG	TD	LP/OPPONENT	
2019	12/0	8	46	5.8	0	13/Samford	

### HILL'S CAREER GAME HIGH STATS

Receptions3	Samford	11/23/19
Rec. Yards 25	Samford	11/23/19
Rec. Long 13	Samford	11/23/19

DATE



# MIKE #64 HORTON 6-4 • 325 • Sr. • 3L Atlanta, Ga. (Lakeside)

**2019:** Returning starter at right guard ... 31 career starts ... did not play against Samford due to illness ... SEC OL of week (Miss St) ... Preseason: All-SEC 3rd team (SEC coaches); Reese's Senior Bowl watch list

2018: Starter at right guard ... played in all 13 games

Engineering

**2017:** Started seven games at left guard this season ... missed the LSU and Arkansas games with injury ... SEC Academic Honor Roll and Academic Top Tiger

**2016:** Backup offensive lineman ... sixth offensive lineman in jumbo package ... saw first college action against Clemson ... played in 12 games

2015: Redshirted ... Academic Top Tiger and SEC first-year Academic Honor Roll

**HIGH SCHOOL:** Imposing offensive lineman for Coach Heath Hinton ... first team Class 6A all-region 2 ... Semper Fi All-American Bowl ... 247 Sports ranks him among 60 top prospects in Georgia ... No. 23 overall OG by ESPN ... No. 6 OG prospect in Georgia by Scout ... PrepStar all-South ... also a basketball and track and field letterman

**PERSONAL:** Birthday is October 7 ... son of Catherine Horton ... studying in the College of Engineering



# NOAH #4 IGBINOGHENE DB 5-11 • 200 • Ir. • 21

5-11 • 200 • Jr. • 2L Trussville, Ala. (Hewitt-Trussville) Science & Mathematics

**2019:** Returning starter at cornerback ... also a starting kick returner ... 38 tackles, 7 PBU for season ... 20-yd kick return and three tackles vs. Oregon ... six tackles vs. Kent State ... led team with 8 tackles at Texas A&M .... 21-yard kick return vs. Mississippi State ... 4 tackles, 2 PBU, 22-yd kick return at Florida ... 6 tackles, 32-yard kick return at LSU ... 46-yard kick return vs. Ole Miss was a season long ... 3 tackles vs. Georgia ... 5 tackles in Iron Bowl ... Preseason: All-SEC 2nd team (Phil Steele), 3rd team (Athlon); Paul Hornung Award watch list

2018: Starting cornerback after switching to defense in the spring ... 50 tackles, 11 PBU for season ... recorded five tackles, two PBU in the Washington opener ... five solo stops vs. LSU ... 96-yard kickoff return for TD against Arkansas ... also forced a Razorback fumble ... five tackles vs. Southern Miss and at Mississippi State ... five solo tackles, two PBU at Ole Miss ... fourth-quarter interception ignited late rally in Texas A&M win ... three solo tackles at Georgia ... seven tackles at Alabama ... five solo stops vs. Purdue in Music City Bowl ... SEC special teams player of week: Arkansas

**2017:** Speedy true freshman who contributes on returns ... first reception came against Georgia Southern ... 3 catches gained 24 yards vs. Mercer ... two kick returns of 26 and 23 yards vs. Mississippi State ... 70-yard kickoff return vs. Ole Miss ... 174 yards on six kick returns vs. UCF in Peach Bowl ... competed in track and field for Auburn, finishing seventh in the triple jump (15.24m) and 18th in the long jump (6.72m) at SEC indoor championships and 15th in the long jump (7.51m) at SEC outdoors ... Academic Top Tiger and SEC first-year academic honor roll

HIGH SCHOOL: Speedy wide receiver for Coach Josh Floyd and the Hewitt-Trussville Huskies ... had more than 1,700 all-purpose yards and 18 TD in 12 games his senior year ... all-USA Today Alabama first team ... ASWA Class 7A all-state first team ... Alabama-Mississippi All-Star Game ... top 60 wide receiver

according to ESPN, 247 Sports and Rivals  $\dots$  a top 25 receiver by Scout  $\dots$  top 25 player from Alabama via ESPN, top 15 Alabama player as evaluated by 247 Sports, Scout and Rivals  $\dots$  also ran track in high school

**PERSONAL:** Birthday is November 27 ... son of Faith and Festus Igbinoghene ... parents were Olympic track athletes for Nigeria ... has two siblings, Michael and Hope ... studying in the College of Science and Mathematics

# **IGBINOGHENE'S CAREER DEFENSIVE STATS**

YEAR	G/GS	TT	UT	AT	TFL-YDS	QBS-YDS	FF/FR	PD	I/YDS	
2017	14/0	0	0	0	0.0-0	0.0-0	0/0	0	0/0	
2018	13/9	50	39	11	1.5-1	0.0-0	1/0	12	1/0	
2019	12/12	38	24	14	0-0	0-0	0/0	7	0/0	
Total	39/21	88	63	25	1.5-1	0.0-0	1/0	19	1/0	

### **IGBINOGHENE'S CAREER RECEIVING STATS**

YEAR	G/GS	NO	YDS	AVG	TD	LP/OPPONENT
2017	14/0	6	24	4.0	0	

### **IGBINOGHENE'S CAREER GAME HIGH STATS**

Tackles8	at Texas A&M	9/21/19
TFL1.5	at Mississippi State	10/6/18
PBU 3	Liberty	11/17/18
FF1	Arkansas	9/22/18
INT 1	Texas A&M	11/3/18
Receptions 3	Mercer	9/16/17
Rec. Yards 24	Mercer	9/16/17
Rec. Long 14	Mercer	9/16/17
Rush Attempts 1	Ga Southern	9/2/17
Rush Yards 11	Ga Southern	9/2/17
Rush Long 11	Ga Southern	9/2/17
Kick Ret6	vs. UCF	1/1/18
Kick Ret Yards . 174	vs. UCF	1/1/18
Kick Ret Long 96	Arkansas [TD]	9/22/18

OPPONENT

# IGBINOGHENE'S GAME-BY-GAME DEFENSIVE STATS

UT

PD INT-YDS

DAIL	OFFUNLINI		01	AI.	ΓU	פעו-וווו
9/1/18	* vs. Washington	5	3	2	2	0-0
9/8/18	* ALABAMA STATE	1	1	0	0	0-0
9/15/18	* LSU	5	5	0	1	0-0
9/22/18	ARKANSAS	2	1	1	0	0-0
9/29/18	SOUTHERN MISS	5	4	1	1	0-0
10/6/18	at Mississippi State	5	2	3	0	0-0
10/13/18	TENNESSEE	3	2	1	0	0-0
10/20/18	* at Ole Miss	5	5	0	2	0-0
11/3/18	* TEXAS A&M	3	2	1	0	1-0
11/10/18	* at Georgia	3	3	0	2	0-0
11/17/18	* LIBERTY	1	1	0	3	0-0
11/24/18	* at Alabama	7	5	2	0	0-0
12/28/18	<ul> <li>vs. Purdue (Music City)</li> </ul>	5	5	0	0	0-0
DATE	OPPONENT	TT	UT	AT	PD	INT-YDS
8/31/19	* vs. Oregon	3	2	1	0	0-0
9/7/19	* TULANE	2	1	1	1	0-0
9/14/19	* KENT STATE	6	3	3	1	0-0
9/21/19	* at Texas A&M	8	0	8	0	0-0
9/28/19	* MISSISSIPPI STATE	0	0	0	0	0-0
10/5/19	* at Florida	4	2	2	2	0-0
10/19/19	* at Arkansas	1	1	0	1	0-0
10/26/19	* at LSU	6	3	3	1	0-0
11/2/19	* OLEMICC	0	0	0	0	0-0
	OLE IVIIOS	U	0	-	•	
11/16/19	* GEORGIA	3	1	2	0	0-0
11/16/19 11/23/19		•	-	-	0	0-0 0-0
	* GEORGIA	3	1	2	-	

### IGBINOGHENE'S GAME-BY-GAME RECEIVING STATS

IGDITOG	LILIUL O GILIUL I	J 1	LAIVIL	ILL C.		J O I I I I	•
DATE	OPPONENT	REC	YDS	Avg.	TD	TD YDS	
9/2/17	GA SOUTHERN	1	-1	-1.0	0		
9/9/17	at Clemson	0	0	0.0	0		
9/16/17	MERCER	3	24	8.0	0		
9/23/17	at Missouri	1	-2	-2.0	0		
9/30/17	MISSISSIPPI STATE	1	3	3.0	0		
10/7/17	OLE MISS	0	0	0.0	0		
10/14/17	at LSU	0	0	0.0	0		
10/21/17	at Arkansas	0	0	0.0	0		
11/4/17	at Texas A&M	0	0	0.0	0		
11/11/17	GEORGIA	0	0	0.0	0		
11/18/17	ULM	0	0	0.0	0		

11/25/17	ALABAMA	0	0	0.0	0	
12/2/17	vs. Georgia (SEC)	0	0	0.0	0	
1/1/18	vs. UCF (Peach)	0	0	0.0	0	

# IGBINOGHENE'S GAME-BY-GAME RETURN STATS

IGRII	NOGHENE'S GAME	-BY-GAM	E KE	IUKN	<b>51A15</b>
DATE	OPPONENT	PR/YDS	TD	KR/YDS	TD
9/2/17	GA SOUTHERN	0/0	0	0/0	0
9/9/17	at Clemson	0/0	0	1/16	0
9/16/17	MERCER	0/0	0	0/0	0
9/23/17	at Missouri	0/0	0	1/21	0
9/30/17	MISSISSIPPI STATE	0/0	0	2/49	0
10/7/17	OLE MISS	0/0	0	2/87	0
10/14/17	at LSU	0/0	0	2/39	0
10/21/17	at Arkansas	0/0	0	1/29	0
11/4/17	at Texas A&M	0/0	0	2/38	0
11/11/17	GEORGIA	0/0	0	1/11	0
11/18/17	ULM	0/0	0	3/56	0
11/25/17	ALABAMA	0/0	0	2/31	0
12/2/17	vs. Georgia (SEC)	0/0	0	1/20	0
1/1/18	vs. UCF (Peach)	0/0	0	6/174	0
DATE	OPPONENT	PR/YDS	TD	KR/YDS	TD
9/1/18	<ul><li>vs. Washington</li></ul>	0/0	0	1/18	0
9/8/18	* ALABAMA STATE	0/0	0	1/27	0
9/15/18	* LSU	0/0	0	0/0	0
9/22/18	ARKANSAS	0/0	0	1/96	1
9/29/18	SOUTHERN MISS	0/0	0	0/0	0
10/6/18	at Mississippi State	0/0	0	0/0	0
10/13/18	TENNESSEE	0/0	0	1/23	0
10/20/18	* at Ole Miss	0/0	0	1/39	0
11/3/18	* TEXAS A&M	0/0	0	1/8	0
11/10/18	* at Georgia	0/0	0	1/17	0
11/17/18	* LIBERTY	0/0	0	0/0	0
11/24/18	* at Alabama	0/0	0	3/65	0
12/28/18	<ul> <li>vs. Purdue (Music City)</li> </ul>	0/0	0	1/18	0
DATE	OPPONENT	PR/YDS	TD	KR/YDS	TD
8/31/19	* vs. Oregon	0-0	0	1/20	0
9/7/19	* TULANE	0-0	0	0-0	0
9/14/19	* KENT STATE	0-0	0	0-0	0
9/21/19	* at Texas A&M	0-0	0	1-31	0
9/28/19	* MISSISSIPPI STATE	0-0	0	1-21	0
10/5/19	at Fiorida	0-0	0	1-22	0
10/19/19	* at Arkansas	0-0	0	1-15	0
10/26/19	* at LSU	0-0	0	1-32	0
11/2/19	* OLE MISS	0-0	0	1-46	0
11/16/19	* GEORGIA	0-0	0	0-0	0
11/23/19	* SAMFORD	0-0	0	0-0	0
11/30/19	* ALABAMA	0-0	0	0-0	0



JALIL
IRVIN
6-2 • 299 • RFr. • RS
Stone Mountain, Ga. (Stephenson)
Science & Math

 $\textbf{2019:} \ Reserve \ of fensive \ guard \dots played \ in \ four \ games$ 

**2018:** True freshman offensive lineman  $\dots$  saw first game action vs. Alabama State  $\dots$  SEC first-year academic honor roll

HIGH SCHOOL: Outstanding offensive line prospect who played for Coach Ron Gartrell at Stephenson High ... helped the Jaguars to an 8-4 record and the Georgia Class 6A state playoffs ... Offense-Defense All-American Bowl ... Rivals and 247Sports four star ... No. 5-rated center nationally according to ESPN ... Honor Roll student and Coca-Cola student-athlete of the year

**PERSONAL:** Birthday is June 26 ... son of Chantay Irvin ... family members Dior Mathis played at Oregon and Jason Croom played at Tennessee and for the Buffalo Bills ... studying pre-pharmacy in the College of Science and Mathematics



# ALEC JACKSON 6-5 • 304 • So. • 1L Montgomery, Ala. (Jefferson Davis) Liberal Arts

**2019:** Offensive tackle who moved over from the defensive line  $\dots$  has played in every game

**2018:** Redshirt freshman defensive lineman ... saw first career action against Alabama State, recording three tackles and a TFL ... SEC Academic Honor Roll

2017: Redshirted ... Academic Top Tiger and SEC first-year academic honor roll HIGH SCHOOL: Big-bodied defensive lineman for Coach Lee Carter and the Jefferson Davis Volunteers ... credited with six sacks, 60 tackles, nine TFL his senior season ... finished with 138 career tackles, 13.5 sacks, and three fumble recoveries ... Alabama-Mississippi All-Star Game ... all-USA Today Alabama first team ... ASWA Class 7A all-state second team ... top 75 defensive lineman according to 247 Sports and a top 50 defensive lineman by ESPN and Scout ... top 40 in-state defensive lineman by ESPN and 247 Sports ... top three Alabama defensive lineman by Scout ... also ran track ... Mu Alpha Theta mathematics honorary

**PERSONAL:** Birthday is December 8 ... son of Teresa Lee and Michael Jackson ... has three siblings, Adarius, Adrianna and DeAdra ... cousin of former Auburn quarterback Jeremy Johnson ... accomplished bowler ... studying in the College of Liberal Arts



# SHEDRICK #11 JACKSON 6-0 • 198 • So. • 1L Hoover, Ala. (Hoover) Business

**2019:** Provides depth in the receiving corps ... played in eight games with four starts ... 6-yard reception at Arkansas ... 25-yard reception from Nix in the fourth quarter vs. Georgia ... two-point conversion pass from Nix in the fourth quarter of the Iron Bowl

**2018:** True freshman receiver who saw his first game action against Washington ... first start was against Arkansas ... Productive wide receiver who enrolled in January and took part in spring drills

HIGH SCHOOL: Helped Hoover Buccaneers win Alabama state Class 7A championship ... high school coach was Josh Niblett ... Alabama-Mississippi All-Star Game ... ESPN, Rivals, 247Sports three star

 $\bf PERSONAL:$  Birthday is October 20 ... son of Laquesha Sanders ... enrolled in the College of Business

# JACKSON'S CAREER RECEIVING STATS

YEAR	G/GS	NO	YDS	AVG	TD	LP/OPPONENT	
2018	11/1	2	15	7.5	0	9/Georgia	
2019	8/2	2	31	15.5	0	25/Georgia	
Total	19/3	4	46	7.7	0	25/Georgia	

### **JACKSON'S CAREER GAME HIGH STATS**

Receptions1	4x (last: Georgia)	11/16/19
Rec. Yards 25	Georgia	11/16/19
Rec. Long 25	Georgia	11/16/19

01



JACOB

JASINSKI

5-10 • 192 • RFr. • RS

Birmingham, Ala. (Oak Mountain)
Liberal Arts

**2019:** Walk-on running back who has not seen varsity action this season **HIGH SCHOOL:** Played linebacker for the Oak Mountain Eagles ... high school coach was Christopher Bell ... also played lacrosse

**PERSONAL:** Birthday is April 29 ... son of James Jasinski and Julie Jasinski ... dad played golf at Toledo ... has two siblings, Jack and Janie ... studying pro flight aviation in the College of Liberal Arts ... SEC first-year academic honor roll



CALEB #45

JOHNSON DE

6-2 • 257 • RFr. • RS

Columbus, Ga. (Northside)

**2019:** Reserve defensive lineman who has appeared in four games ... six tackles, 2.0 TFL, 11-yard sack for season

**2018:** True freshman defensive lineman ... saw first game action against Alabama State ... tackle against Liberty

**Business** 

HIGH SCHOOL: Productive talent who recorded 104 tackles, 16 TFL, eight sacks, two blocked kicks and three defensive touchdowns as a senior for Coach Morgan Ingram's Northside Patriots ... GSWA Class 4A state co-defensive player of the year ... Columbus Ledger-Enquirer All-Bi-City big school defensive player of the year ... first team all-state as a junior and senior ... Rivals, ESPN, 247Sports three star ... also a baseball letterman

**PERSONAL:** Birthday is October  $11\ldots$  son of Crystal Lee and Devin Johnson  $\ldots$  studying in the College of Business

# **JOHNSON'S CAREER DEFENSIVE STATS**

YEAR	G/GS	TT	UT	AT	TFL-YDS	QBS-YDS	FF/FR	PD	QBH	INT
2018	2/0	2	1	1	0.0-0	0.0-0	0/0	0	0	0
2019	4/0	6	5	1	2.0-13	1.0-11	0/0	0	0	0
Total	6/0	8	6	2	1.0-2	1.0-11	0/0	0	0	0



JA'VARRIUS #6
JOHNSON WR
5-9 • 163 • Fr. • HS
Trussville, Ala. (Hewitt-Trussville)
Business

**2019:** True freshman at wide receiver who has battled injuries this season  $\dots$  has not seen game action

**HIGH SCHOOL:** Productive prospect at wide receiver ... totaled 87 receptions for 1,683 yards and 15 TD as a senior for Coach Josh Floyd at Hewitt-Trussville High ... Alabama-Mississippi All-Star Game ... AL.com A-List ... Class 7A all-state

first team ... USA Today all-USA Alabama second team ... rated a top 15 overall prospect in the state of Alabama by 24/7, Rivals, ESPN ... ESPN four-star recruit

**PERSONAL:** Birthday is October 7 ... son of Donna Alexander ... has one sibling, Dekorrius ... studying in the College of Business at Auburn



# HAROLD JOINER 6-4 • 215 • RFr. • RS Birmingham, Ala. (Mountain Brook)

**2019:** Versatile offensive threat ... for the season, six receptions, 11 carries for 227 all-purpose yards ... 28-yard reception from Bo Nix vs. Oregon ... 32-yard touchdown run at Arkansas ... 78-yard reception from Bo Nix vs. Ole Miss was Auburn's long completion of the season ... 10-yard TD reception from Nix vs. Samford

Liberal Arts

2018: True freshman running back ... saw first action against Washington ... 2-yard TD run against Alabama State ... SEC first-year academic honor roll

HIGH SCHOOL: Versatile offensive threat from Birmingham's Mountain Brook High ... scored 16 touchdowns as a senior for Coach Chris Yeager ... U.S. Army All-American Bowl ... Alabama-Mississippi All-Star Game ... also a basketball letterman ... Rivals, 247Sports four star ... 247Sports' No. 4-ranked player in Alabama

**PERSONAL:** Birthday is May 12 ... son of Lynda Williams and Harold Joiner ... has two siblings, Kordale and King ... enjoys travel ... studying in the College of Liberal Arts

# **JOINER'S CAREER RUSHING STATS**

YEAR	G/GS	NO	YDS	AVG	TD	LP/OPPONENT	_
2018	2/0	3	9	3.0	1	5/Alabama State	
2019	12/0	11	99	9.0	1	32/Arkansas	
Total	13/0	14	108	7.1	2	32/Arkansas	

### **IOINER'S CAREER RECEIVING STATS**

YEAR	g/gs	NO	YDS	AVG	TD	LP/OPPONENT	
2018	2/0	0	0	0.0	0	0/-	
2019	11/0	6	128	21.3	0	78/Ole Miss	
Total	13/0	6	128	21.3	2	78/Ole Miss	

# **JOINER'S CAREER GAME HIGH STATS**

Rush Attempts 4	2x (last: at Arkansas)	9/14/19
Rush Yards 59	at Arkansas	9/14/19
Rush Long 32	at Arkansas	9/14/19
Rush TD1	2x (last: at Arkansas)	9/14/19
Receptions 2	at Texas A&M	9/21/19
Rec. Yards 78	Ole Miss	11/2/19
Rec. Long 78	Ole Miss	11/2/19
Rec. TD1	Samford	11/23/19

## **IOINER'S GAME-BY-GAME RUSHING STATS**

	JOINER'S GAME-BY	-GAN	IE KU	<b>JSHIN</b>	$\mathbf{J} \mathbf{J} \mathbf{I} \mathbf{I} \mathbf{I}$	115
DATE	OPPONENT	ATT	YDS	Avg.	TD	TD YDS
9/1/18	vs. Washington	0	0	0.0	0	
9/8/18	ALABAMA STATE	3	9	3.0	1	3
9/15/18	LSU		DI	D NOT PLAY		
9/22/18	ARKANSAS		DI	D NOT PLAY		
9/29/18	SOUTHERN MISS		DI	D NOT PLAY		
10/6/18	at Mississippi State		DI	D NOT PLAY		
10/13/18	TENNESSEE		DI	D NOT PLAY		
10/20/18	at Ole Miss		DI	D NOT PLAY		
11/3/18	TEXAS A&M		DI	D NOT PLAY		
11/10/18	at Georgia		DI	D NOT PLAY		
11/17/18	LIBERTY		DI	D NOT PLAY		
11/24/18	at Alabama		DI	D NOT PLAY		
12/28/18	vs. Purdue		DI	D NOT PLAY		

# <u> Player Bios</u>

OPPONENT	ATT	YDS	Avg.	TD	TD YDS
vs. Oregon	0	0	0.0	0	
TULANE	0	0	0.0	0	
KENT STATE	4	19	4.8	0	
at Texas A&M	0	0	0.0	0	
MISSISSIPPI STATE	0	0	0.0	0	
at Florida	0	0	0.0	0	
at Arkansas	4	59	14.75	1	32
at LSU	0	0	0.0	0	
OLE MISS	1	3	3.0	0	
GEORGIA	0	0	0.0	0	
SAMFORD	1	17	17.0	0	
ALABAMA	1	1	1.0	0	
	vs. Oregon TULANE KENT STATE at Texas A&M MISSISSIPPI STATE at Florida at Arkansas at LSU OLE MISS GEORGIA SAMFORD	vs. Oregon         0           TULANE         0           KENT STATE         4           at Texas A&M         0           MISSISSIPPI STATE         0           at Florida         0           at Arkansas         4           at LSU         0           OLE MISS         1           GEORGIA         0           SAMFORD         1	vs. Oregon         0         0           TULANE         0         0           KENT STATE         4         19           at Texas A&M         0         0           MISSISSIPPI STATE         0         0           at Florida         0         0           at Arkansas         4         59           at LSU         0         0           OLE MISS         1         3           GEORGIA         0         0           SAMFORD         1         17	vs. Oregon         0         0         0.0           TULANE         0         0         0.0           KENT STATE         4         19         4.8           at Texas A&M         0         0         0.0           MISSISSIPPI STATE         0         0         0.0           at Florida         0         0         0.0           at Arkansas         4         59         14.75           at LSU         0         0         0.0           OLE MISS         1         3         3.0           GEORGIA         0         0         0.0           SAMFORD         1         17         17.0	vs. Oregon         0         0         0.0         0           TULANE         0         0         0.0         0           KENT STATE         4         19         4.8         0           at Texas A&M         0         0         0.0         0           MISSISSIPPI STATE         0         0         0.0         0           at Florida         0         0         0.0         0           at Arkansas         4         59         14.75         1           at LSU         0         0         0.0         0           OLE MISS         1         3         3.0         0           GEORGIA         0         0         0.0         0           SAMFORD         1         17         17.0         0

### **IOINER'S GAME-BY-GAME RECEIVING STATS**

DATE	OPPONENT	REC	YDS	Avg.	TD	TD YDS
9/1/18	vs. Washington	0	0	0.0	0	
9/8/18	ALABAMA STATE	0	0	0.0	0	
9/15/18	LSU		DI	D NOT PLAY		
9/22/18	ARKANSAS		DI	D NOT PLAY		
9/29/18	SOUTHERN MISS		DI	D NOT PLAY		
10/6/18	at Mississippi State			D NOT PLAY		
10/13/18	TENNESSEE			D NOT PLAY		
10/20/18	at Ole Miss			D NOT PLAY		
11/3/18	TEXAS A&M			D NOT PLAY		
11/10/18	at Georgia			D NOT PLAY		
11/17/18	LIBERTY			D NOT PLAY		
11/24/18	at Alabama			D NOT PLAY		
12/28/18	vs. Purdue		DI	D NOT PLAY		
DATE	OPPONENT	REC	YDS	Avg.	TD	TD YDS
8/31/19	vs. Oregon	1	28	21.0	0	
9/7/19	TULANĚ	0	0	0.0	0	
9/14/19	KENT STATE	1	6	6.0	0	
9/21/19	at Texas A&M	2	6	3.0	0	
9/28/19	MISSISSIPPI STATE	0	0	0.0	0	
10/5/19	at Florida	0	0	0.0	0	
10/19/19	at Arkansas	0	0	0.0	0	
10/26/19	at LSU	0	0	0.0	0	
11/2/19	OLE MISS	1	78	78.0	0	
11/16/19	GEORGIA	0	0	0.0	0	
11/23/19	SAMFORD	1	10	10.0	1	
11/23/19	ALABAMA	0	0	0.0	0	



# **KEIONDRE #58 JONES** 6-3 • 325 • Fr. • HS LaGrange, Ga. (Callaway) Education

2019: True freshman along offensive line ... has not seen game action this season HIGH SCHOOL: Offensive lineman with outstanding potential ... four-year starter for Coach Pete Wiggins and the Cavaliers at Callaway High ... Under Armour All-American Game ... SportsVision offensive lineman of the year ... Class 2A AJC and GSWA all-state first team ... USA Today all-USA Georgia second team ... consensus four-star prospect at offensive guard ... rated the No. 14 (ESPN), 18 (24/7), 21 (Rivals) recruit in the state of Georgia ... three-time MaxPreps All-America

PERSONAL: Birthday is October 16 ... son of Antrense Broughton ... enjoys cooking ... studying in the College of Education at Auburn



# **TRENT KELLEY** 6-5 • 287 • So. • 1L Phenix City, Ala. (Central) **Business**

2019: Senior offensive lineman who has appeared in two games

2018: Reserve walk-on offensive lineman ... saw first game action vs. Alabama State ... SEC Academic Honor Roll

2017: Joined the team as a walk-on ... redshirted during the 2017 season ... Academic Top Tiger and SEC first-year academic honor roll

HIGH SCHOOL: Veteran leader on the offensive line for Coach Jamey Dubose at Central High ... played both center and tackle for the Red Devils ... nominated for North-South All-Star Game ... National Honor Society ... most outstanding English student

PERSONAL: Birthday is May 25 ... son of Donnie and Kathy Kelley ... has a sister, Allie ... earned his bachelor's degree from the College of Business in December,



# **KALEB** 6-4 • 300 • Sr. • 3L Buford, Ga. (Mill Creek) Business

2019: Returning starter at center ... 17 career starts ... did not start vs. Ole Miss ... started at guard vs. Samford ... Preseason: Rimington Trophy watch list; Reese's Senior Bowl watch list

2018: Starter at center for first three games ... first start came in Washington opener ... returned to starting lineup vs. Texas A&M and finished the season as the starter ... eight starts for season

2017: Backup center ... saw action in seven games

2016: Played in three games as a backup center ... saw first career action against

2015: Did not see any game action as a redshirt ... Academic Top Tiger

HIGH SCHOOL: Four-year starter on the offensive line for Coach Shannon Jarvis at Mill Creek High ... team captain who recorded more than 120 pancake blocks with an average grade of 89% ... Class 6A all-state as a junior and senior ... 2014 county lineman of the year ... all-county as a sophomore, junior and senior ... U.S. Army All-American Game ... Atlanta Journal-Constitution Super 11 ... Gwinnett Daily Post Super Six ... ranked No. 5 OL prospect by 247 Sports and Scout ... Georgia top 30 prospects by ESPN, Rivals, 247 Sports ... PrepStar top 200 ... also throws the shot put and discus ... honor student and active in FCA

PERSONAL: Son of John and Cindy Kim ... father played football at Gardner-Webb ... has one sister, Hanna ... birthday is July 31 ... earned his bachelo's degree from the College of Business in August, 2019



**SAGE** #31 **LEDBETTER** 6-0 • 176 • Sr. • 2L Auburn, Ala. (Auburn) **Business** 

2019: Serves as the Tigers' holder ... kicked two extra points vs. Kent State ... did not play vs. Samford due to illness

2018: Reserve kicker who also served as a holder and played wide receiver ... saw first action of season vs. Alabama State

2017: Saw first career action against ULM, kicking off in the fourth quarter ... SEC Academic Honor Roll and Academic Top Tiger

2016: Walk-on who has not yet seen action ... SEC first-year Academic Honor Roll

HIGH SCHOOL: Placekicker and punter for Coach Tim Carter at Auburn High ... kicked the longest field goal in Alabama high school history, a 61-yarder against Central High ... MaxPreps All-America ... active in Fellowship of Christian Athletes

PERSONAL: Birthday is August 30 ... son of Marty and Stefanie Ledbetter ... has two siblings, Si and Marlee, who is a Tiger Paw at Auburn ... studying in the College of Business



# **TRAIVON** #14 **LEONARD** DB 6-0 • 198 • Jr. • 2L West Palm Beach, Fla. (Oxbridge Academy) Science & Math

2019: Reserve safety ... has not seen game action this season

2018: Reserve cornerback ... saw action in two games ... SEC Academic Honor Roll

2017: True freshman reserve at cornerback ... tackle, PBU vs. Mercer ... two solo stops vs. Ole Miss

HIGH SCHOOL: Instinctive defensive back for Coach Brendan Kent at Oxbridge Academy ... had 10 career interceptions and 57 total tackles for the ThunderWolves ... first team all-county and second team all-state ... TCPalm Super 11 ... top 50 defensive back according to ESPN, top 100 via Scout, and top 125 by 247 Sports ... top 150 in Florida by ESPN, 247 Sports ... top 15 defensive back out of Florida by Scout ... also played basketball ... Pathfinder award

PERSONAL: Birthday is December 12 ... son of Barbara Wright and Angela Koch ... has seven siblings: Will, Robin, Angeline, Lane, Daiquon, Amaya and Mary ... enjoys hip-hop beats and video production ... studying in the College of Business

## LEONARD'S CAREER DEFENSIVE STATS

YEAR	G/GS	TT	UT	ΑT	TFL-YDS	QBS-YDS	FF/FR	PD	I/YDS	
2017	7/0	5	2	3	0.0-0	0.0-0	0/0	1	0/0	
2018	2/0	0	0	0	0.0-0	0.0-0	0/0	0	0/0	
2019	1/0	0	0	0	0.0-0	0.0-0	0/0	0	0/0	
Totals	10/0	5	2	3	0.0-0	0.0-0	0/0	1	0/0	

### LEONARD'S CAREER GAME HIGH STATS

Tackles	2	Ole Miss	10/7/17
PBU	1	Mercer	9/16/17



**BARTON LESTER** 6-3 • 207 • Jr. • TR Montgomery, Ala. (Montgomery Academy) **Business** 

2019: Walk-on linebacker who has not seen game action this season BEFORE AUBURN: Played at the Air Force Academy during 2018 season; red-

HIGH SCHOOL: Played safety and quarterback at Montgomery Academy ... two-year first team all-metro for Coach Anthony McCall ... posted more than 2,500 total offense yards as a senior with 28 TD ... WSFA and Quarterback Club player of the week ... also an all-state baseball player and an all-metro honoree in basketball

PERSONAL: Birthday is January 9 ... son of Bart Sr. and Allison Lester ... has four siblings: Caroline, Oliver, Thomas and John Bennett ... uncle David Bowman played football at Georgia Tech ... studying in the College of Business



**RUSS LOGAN** 5-11 • 183 • RFr. • RS Eutaw, Ala. (Demopolis) Architecture, Design and Construction

2019: Reserve linebacker who has not seen game action this season

2018: Walk-on linebacker who joined the team in September ... AD Honor Roll and SEC first-year academic honor roll

HIGH SCHOOL: Standout linebacker for Coach Brian Seymore at Demopolis High ... 105 tackles, 79 solo stops, two interceptions as a senior ... Class 5A second team all-state ... also a baseball letterman

PERSONAL: Birthday is April 19 ... son of Tony and Carrie Logan ... has one brother, Cal ... uncle Jim Logan was part of Troy's 1987 national championship team ... studying in the McWhorter School of Building Science in the College of Architecture, Design and Construction



**TAYSHAWN #56** MANNING 6-3 • 326 • So. • 1L Apopka, Fla. (Wekiva) **Business** 

2019: Backup at left guard ... played in five games

2018: Listed as the backup at left guard ... saw first career action vs. Alabama

2017: Big-bodied defensive tackle prospect who enrolled in January after taking cancer treatments ... did not see any game action while redshirting

HIGH SCHOOL: All-conference defender for Coach Kenard Lang at Wekiva High ... 2015 Florida Class 8A first team all-state ... Central Florida All-Star Game invite ... 247 Sports and ESPN top 75 defensive tackle ... also throws the shot put and

PERSONAL: Birthday is May 23 ... son of Nakia and Curtis Manning ... mother played basketball and father played football at Marshall ... has one sister, Eboni ... studying in the College of Business



**PATRICK MARKWALTER** 6-0 • 206 • Fr. • HS Atlanta, Ga. (Pace Academy) Business

2019: Backup punter ... has not seen game action yet this season

HIGH SCHOOL: All-state and two times all-region placekicker and punter for Coach Chris Slade at Pace Academy ... 9-9 field goals as a senior with long of 54 ... 41.3-yard punt average with 3.9 hang time ... named to GACA all-star classic and Georgia Elite Classic all-star game ... Pace Knights were the 2015 state champions

**PERSONAL:** Birthday is February 26 ... son of Juanita and Jack Markwalter ... has four siblings: Jack, Hodges, Philip and Thomas "Gump" ... studying in the College of Business at Auburn



#36 **JOSH MARSH** 6-2 • 218 • RFr. • RS Decatur, Ala. (Decatur) Liberal Arts

2019: Reserve linebacker who has played in two games ... two tackles for season 2018: True freshman linebacker ... saw first career action against Alabama State, forcing a fumble and recording a tackle ... speedy linebacker prospect who enrolled in January

HIGH SCHOOL: Athletic defender with great production ... finished his career among the top 10 all-time in the state of Alabama in single-season and career tackles ... high school coach was Jere Adcock ... led the state as a junior with 206 tackles ... first team all-state as a junior and senior ... nominated for Alabama-Mississippi All-Star Game ... ESPN, Rivals, 247Sports three star ... also a track and field letterman ... National Honor Society

PERSONAL: Birthday is September 16 ... son of Bene' and IV Marsh ... father played football at North Alabama ... has a brother, Garret, and a sister, Ella ... active in mission work ... enrolled in the College of Liberal Arts

# MARSH'S CAREER DEFENSIVE STATS

YEAR	G/GS	TT	UT	AT	TFL-YDS	QBS-YDS	FF/FR	PD	I/YDS	
2018	1/0	1	1	0	0.0-0	0.0-0	1/0	0	0/0	
2019	2/0	2	1	1	0.0-0	0.0-0	0/0	0	0/0	
Total	3/0	3	2	0	0.0-0	0.0-0	1/0	0	0/0	

### MARSH'S CAREER GAME HIGH STATS

Tackles...... Kent State 9/14/19 FF...... 1 Alabama St.



# **KAM MARTIN** 5-10 • 189 • Sr. • 3L Port Arthur, Texas (Memorial) Business

2019: Senior tailback with 1,563 career rushing yards, 29th all-time at Auburn ... 71 yards rushing with a 35-yard TD run against Kent State ... 7-yard TD run vs. Mississippi State ... team-high 84 yards rushing at Arkansas, with a long of 52 ... Preseason: Doak Walker Award, Earl Campbell Tyler Rose Award watch lists; Reese's Senior Bowl watch list

2018: Rotated as the starter at tailback ... 458 yards rushing on 103 carries for season ... 1,231 career yards ... rushed for 80 yards on 22 carries vs. Washington ... 40 yards rushing with a 4-yard TD run in limited action vs. Alabama State ... 90 yards on 24 carries vs. Southern Miss ... 116 yards on 17 carries against Liberty ... gained 58 yards on 11 carries vs. Purdue in Music City Bowl ... preseason: all-SEC 4th team (Phil Steele)

2017: Reserve tailback ... 453 rushing yards, 2 rushing TD, 1 receiving TD ... 136 yards rushing against Georgia Southern, with a 36-yard touchdown run ... gained 74 yards at Missouri, with a long run of 47 ... 50 yards on 9 carries vs. Ole Miss ... 13 carries gained 46 yards at Texas A&M ... 83 yards on 12 carries vs. ULM, with 1-yard rushing score and 41-yard TD catch ... Preseason: Earl Campbell Tyler Rose watch list

2016: True freshman who also contributed on kick returns ... appeared in 10 games ... saw first career action against Arkansas State, 15 yards rushing and a 10yard reception ... gained 41 yards on 10 carries vs. ULM ... 51-yard touchdown run against Arkansas; rushed for 80 yards vs. the Razorbacks ... 176 yards rushing in the second half vs. Alabama A&M, with two TD ... performance against AAMU was the second best second-half rushing total in Auburn history ... 176 yards rushing was the fifth-best game for a freshman in Auburn history ... ... 10th different player to rush for 100 or more yards under Malzahn as Auburn head coach

HIGH SCHOOL: Consensus national top 300 prospect, versatile all-purpose athlete from Memorial High School ... four-year starter for Coach Kenny Harrison ... USA Football U19 national team for 2016 International Bowl in Arlington, Texas ... 2015 Dave Campbell Texas Football Super Team ... amassed more than 3,500 combined rushing and receiving yards and 44 TDs in prep career ... 962 rushing yards and six touchdowns on 143 carries, and 10 receptions for 133 yards as senior ... 2015 first-team all-District 21-6A ... 903 yards, 17 TD junior season; 1,060 yards, 16 TD (sophomore); 319 yards, 4 TD (freshman) ... anchor on 4x200-meter relay team that set national record with time of 1:23.84 at district meet, and later captured 2015 Class 6A state title in event ... ranked among top 25 prospects in Texas by Scout, Lone Star, Dave Campbell and the top-rated running back ... member of the A-B Honor Roll

PERSONAL: Birthday is August 5 ... son of Marion Harris and Howard Harris ... has a sister, Harlee ... cousin Jamaal Charles plays for the Denver Broncos ... active in his church ... received the 2019 Hard-Fighting Soldier award from the Fellowship of Christian Athletes ... studying in the College of Business

### MARTIN'S CAREER RUSHING STATS

ILAK	6/63	INU	เบอ	AVG	עו	LP/OPPONENT	
2016	10/0	44	320	7.3	3	51/Arkansas	
2017	14/0	74	453	6.1	2	61/Ga Southern	
2018	11/6	103	458	4.4	1	20/Liberty	
2019	10/4	60	332	5.5	2	35/Kent State	
Total	45/10	281	1563	5.6	8	61/Ga. Southern	

### MARTIN'S CAREER RECEIVING STATS

YEAR	G/GS	NO	YDS	AVG	TD	LP/OPPONENT	
2016	10/0	2	52	26.0	0	42/Mississippi State	
2017	14/0	3	56	18.7	1	41/ULM	
2018	11/6	10	64	6.4	0	17/Southern Miss	
2019	10/4	3	21	7.0	0	10/Tulane	
Total	45/10	18	193	10.7	1	42/Mississippi State	

M	D'INT'C	CAREER	CAME	HICH	CTATC
IVI /	AKIINS	U.AKEEK	CTAIVIE	HICTH	SIAIS

Rush Attempts 24	Southern Miss	9/29/18
Rush Yards 176	Alabama A&M	11/19/16
Rush Long 61	Ga Southern	9/2/17
Rush TD 2	Alabama A&M	11/19/16
Receptions5	Washington	9/1/18
Rec. Yards 42	at Mississippi State	10/8/16
Rec. Long 42	at Mississippi State	10/8/16
Rec TD 1	ULM	11/18/17

# MARTIN'S GAME-BY-GAME RUSHING STATS

	MARTIN'S GAME-BY	-GAN			зSТ.	ATS
DATE	OPPONENT	ATT	YDS	Avg.	TD	TD YDS
9/3/16	CLEMSON		DI	D NOT PLAY		
9/10/16	ARKANSAS STATE	4	15	3.8	0	
9/17/16	TEXAS A&M	0	0	0.0	0	
9/24/16	LSU	0	0	0.0	0	
10/1/16	ULM	10	41	4.1	0	
10/8/16	at Mississippi State	2	8	4.0	0	
10/22/16	ARKANSAS	7	80	11.4	1	51
10/29/16	at Ole Miss	0	0	0.0	0	
11/5/16	VANDERBILT	0	0	0.0	0	
11/12/16	at Georgia	0	0	0.0	0	
11/19/16	ALABAMA A&M	21	176	8.4	2	18,17
11/26/16	at Alabama			D NOT PLAY		-,
1/2/17	vs. Oklahoma (Sugar)		DI	D NOT PLAY		
	( 0 /					
DATE	OPPONENT	ATT	YDS	Avg.	TD	TD YDS
9/2/17	GA SOUTHERN	14	136	9.7	1	36
9/9/17	at Clemson	0	0	0.0	0	
9/16/17	MERCER	0	0	0.0	0	
9/23/17	at Missouri	9	74	8.2	0	
9/30/17	MISSISSIPPI STATE	0	0	0.0	0	
					-	
10/7/17	OLE MISS	9	50	5.5	0	
10/14/17	at LSU	0	0	0.0	0	
10/21/17	at Arkansas	1	4	4.0	0	
11/4/17	at Texas A&M	13	46	3.5	0	
11/11/17	GEORGIA	2	7	3.5	0	
11/18/17	ULM	12	83	6.9	1	1
11/25/17	ALABAMA	4	9	2.3	0	
12/2/17	vs. Georgia (SEC)	4	20	5.0	0	
1/1/18	vs. UCF (Peach)	6	24	4.0	0	
	,					
DATE	OPPONENT	ATT	YDS	Avg.	TD	TD YDS
9/1/18	* vs. Washington	22	80	3.6	0	
9/8/18	* ALABAMA STATE	7	40	5.7	1	4
9/15/18	LSU	2	4	2.0	0	
9/22/18	* ARKANSAS	8	39	4.9	0	
9/29/18	SOUTHERN MISS	24	90	3.8	0	
10/6/18	* at Mississippi State	4	-2	-0.5	0	
10/0/10	TENNESSEE	2	3	-0.5 1.5	0	-
						-
10/20/18	at Ole Miss	4	18	4.5	0	
11/3/18	TEXAS A&M			D NOT PLAY		
11/10/18	at Georgia			D NOT PLAY		
11/17/18	* LIBERTY	17	116	6.8	0	
11/24/18	at Alabama	2	12	6.0	0	
12/28/18	* vs. Purdue	11	58	5.3	0	
DATE	OPPONENT	ATT	YDS	Avg.	TD	TD YDS
8/31/19	vs. Oregon	4	11	2.8	0	
0.17.14.0	TULANE	10	32	3.2	0	
9/7/19	KENT STATE	7	71	10.1	1	35
9/7/19 9/14/19		0	0	0.0	0	
	at Texas A&M	0				
9/14/19 9/21/19	at Texas A&M			3.9	1	7
9/14/19 9/21/19 9/28/19	at Texas A&M MISSISSIPPI STATE	8	31	3.9 5.8	1	7
9/14/19 9/21/19 9/28/19 10/5/19	at Texas A&M MISSISSIPPI STATE at Florida	8 5	31 29	5.8	0	
9/14/19 9/21/19 9/28/19 10/5/19 10/19/19	at Texas A&M MISSISSIPPI STATE at Florida * at Arkansas	8 5 10	31 29 84	5.8 8.4	0	
9/14/19 9/21/19 9/28/19 10/5/19 10/19/19 10/26/19	at Texas A&M MISSISSIPPI STATE at Florida * at Arkansas * at LSU	8 5 10 1	31 29 84 2	5.8 8.4 2.0	0 0 0	
9/14/19 9/21/19 9/28/19 10/5/19 10/19/19 10/26/19 11/2/19	at Texas A&M MISSISSIPPI STATE at Florida  * at Arkansas  * at LSU  * OLE MISS	8 5 10	31 29 84 2 33	5.8 8.4 2.0 4.7	0	
9/14/19 9/21/19 9/28/19 10/5/19 10/19/19 10/26/19 11/2/19 11/16/19	at Texas A&M MISSISSIPPI STATE at Florida  * at Arkansas  * at LSU  * OLE MISS GEORGIA	8 5 10 1 7	31 29 84 2 33	5.8 8.4 2.0 4.7 ID NOT PLAY	0 0 0	  
9/14/19 9/21/19 9/28/19 10/5/19 10/19/19 10/26/19 11/2/19	at Texas A&M MISSISSIPPI STATE at Florida  * at Arkansas  * at LSU  * OLE MISS	8 5 10 1	31 29 84 2 33	5.8 8.4 2.0 4.7	0 0 0	

# MARTIN'S GAME-BY-GAME RECEIVING STATS

DATE	OPPONENT	REC	YDS	Avg.	TD	TD YDS
9/3/16	CLEMSON		DI	D NOT PLAY	•	
9/10/16	ARKANSAS STATE	1	10	10.0	0	
9/17/16	TEXAS A&M	0	0	0.0	0	
9/24/16	LSU	0	0	0.0	0	
10/1/16	ULM	0	0	0.0	0	
10/8/16	at Mississippi State	1	42	42.0	0	

10/22/16	ARKANSAS	0	0	0.0	0	
10/29/16	at Ole Miss	0	0	0.0	0	
11/5/16	VANDERBILT	0	0	0.0	0	
11/12/16	at Georgia	0	0	0.0	0	
		-	-		-	-
11/19/16	ALABAMA A&M	0	0_	0.0	0	
11/26/16	at Alabama			D NOT PLAY		
1/2/17	vs. Oklahoma (Sugar)		DI	D NOT PLAY		
DATE	OPPONENT	REC	YDS	Ava.	TD	TD YDS
9/2/17	GA SOUTHERN	1	10	10.0	0	
9/9/17	at Clemson	1	5	5.0	0	
	MERCER	0	0	0.0	0	
9/16/17		-	-		-	
9/23/17	at Missouri	0	0	0.0	0	
9/30/17	MISSISSIPPI STATE	0	0	0.0	0	-
10/7/17	OLE MISS	0	0	0.0	0	
10/14/17	at LSU	0	0	0.0	0	
10/21/17	at Arkansas	0	0	0.0	0	
11/4/17	at Texas A&M	0	0	0.0	0	
11/11/17	GEORGIA	0	0	0.0	0	
11/18/17	ULM	1	41	41.0	1	41
11/25/17	ALABAMA	0	0	0.0	0	71
		-			0	-
12/2/17	vs. Georgia (SEC)	0	0	0.0	-	
1/1/18	vs. UCF (Peach)	0	0	0.0	0	
DATE	OPPONENT	REC	YDS	Avg.	TD	TD YDS
9/1/18	<ul><li>vs. Washington</li></ul>	5	32	6.4	0	
9/8/18	* ALABAMA STATE	1	15	15.0	0	
9/15/18	LSU	0	0	0.0	0	
9/22/18	* ARKANSAS	2	0	0.0	0	
9/29/18	SOUTHERN MISS	1	17	17.0	0	
10/6/18	* at Mississippi State	0	0	0.0	0	
10/13/18	TENNESSEE	1	0	0.0	0	
10/13/10	at Ole Miss	0	0	0.0	0	
	TEXAS A&M	U	•	D NOT PLAY	U	-
11/3/18						
11/10/18	at Georgia			D NOT PLAY		
11/17/18	* LIBERTY	0	0	0.0	0	
11/24/18	at Alabama	0	0	0.0	0	
12/28/18	<ul><li>vs. Purdue</li></ul>	0	0	0.0	0	
DATE	OPPONENT	REC	YDS	Avg.	TD	TD YDS
8/31/19	vs. Oregon	0	0	0.0	0	
9/7/19	TULANE	2	11	5.5	0	
9/14/19	KENT STATE	0	0	0.0	0	
9/21/19	at Texas A&M	0	0	0.0	0	
9/28/19	MISSISSIPPI STATE	0	0	0.0	0	
10/5/19	at Florida	0	0	0.0	0	-
	* at Arkansas	0	0	0.0	0	
10/19/19	at Arkansas	-	-		-	
10/26/19	at LSU	0	0	0.0	0	-
11/2/19	* OLE MISS	1	10	10.0	0	
11/16/19	GEORGIA			D NOT PLAY		
11/23/19	SAMFORD	0	0	0.0	0	
11/30/19	* ALABAMA	0	0	0.0	0	
1						

# <u>Player Bios</u>



# **ZAKOBY** #35 McCLAIN LB 6-0 • 210 • So. • 1L Valdosta, Ga. (Valdosta) **Business**

2019: Key contributor in the linebacking corps ... 48 tackles for season, fifth on team ... four tackles, TFL against Oregon, including a fourth-quarter tackle on 4thand-one vs. Oregon ... 3 tackles vs. Kent State ... 4 tackles at Texas A&M ... forced a Mississippi State fumble along with 4 tackles ... team-best 10 tackles, 1.5 TFL at Florida ... 4 tackles at Arkansas ... forced a Georgia fumble ... fumble recovery, three tackles, TFL vs. Samford ... led squad with 11 tackles and a 100-yard interception return for a score against Alabama ... SEC defensive player of week (Alabama) ... Athlon national player of week (Alabama)

2018: True freshman linebacker ... saw first career action against Washington ... first career tackle came vs. Alabama State ... recorded three solo tackles against Liberty

HIGH SCHOOL: Physical linebacker prospect ... high school coach at Valdosta High was Alan Rodemaker ... 123 tackles, 20 TFL as a junior, leading the Wildcats to a state title ... nominated for U.S. Army All-American Bowl ... ESPN, Rivals, 247Sports four star ... ranked No. 12 outside linebacker nationally by ESPN

PERSONAL: Birthday is March 7 ... son of Willie McClain and Prettina Brown ... has two sisters, Nadijah and Teona, and a brother, Willie McClain ... studying in the College of Business

# MCCLAIN'S CAREER DEFENSIVE STATS

YEAR	G/GS	TT	UT	AT	TFL-YDS	QBS-YDS	FF/FR	PD	I/YDS	
2018	13/0	4	3	1	0.0-0	0.0-0	0/0	1	0/0	
2019	12/0	48	26	22	4.5-9	0.5-5	3/0	0	1/100	
Total	25/0	52	29	23	4.5-9	0.5-5	3/0	1	1/100	

# MCCLAIN'S CAREER GAME HIGH STATS

lackles11	Alabama	11/30/19
TFL1.5	at Florida	10/5/19
Sacks0.5	vs. Oregon	8/31/19
PBU1	Liberty	11/17/18

OPPONENT

DATE

9/1/18

## MCCLAIN'S GAME-BY-GAME DEFENSIVE STATS

9/1/10	vs. vvasnington	U	U	U	0.0-0	0.0-0
9/8/18	ALABAMA STATE	1	0	1	0.0-0	0.0-0
9/15/18	LSU	0	0	0	0.0-0	0.0-0
9/22/18	ARKANSAS	0	0	0	0.0-0	0.0-0
9/29/18	SOUTHERN MISS	0	0	0	0.0-0	0.0-0
10/6/18	at Mississippi State	0	0	0	0.0-0	0.0-0
10/13/18	TENNESSEE	0	0	0	0.0-0	0.0-0
10/20/18	at Ole Miss	0	0	0	0.0-0	0.0-0
11/3/18	TEXAS A&M	0	0	0	0.0-0	0.0-0
11/10/18	at Georgia	0	0	0	0.0-0	0.0-0
11/17/18	LIBERTY	3	3	0	0.0-0	0.0-0
11/24/18	at Alabama	0	0	0	0.0-0	0.0-0
12/28/18	vs. Purdue (Music City)	0	0	0	0.0-0	0.0-0
DATE	OPPONENT	TT	UT	AT	TFL-Yds	QBS-Yds
DATE 8/31/19	OPPONENT vs. Oregon	TT 4	UT 2	AT 2	TFL-Yds 1.0-5	QBS-Yds 0.5-5
				2		
8/31/19	vs. Oregon			2 0 2	1.0-5	0.5-5
8/31/19 9/7/19	vs. Oregon TULANE	4 1		2	1.0-5 0.0-0	0.5-5 0.0-0
8/31/19 9/7/19 9/14/19	vs. Oregon TULANE KENT STATE	4 1 3		2 0 2	1.0-5 0.0-0 0.0-0	0.5-5 0.0-0 0.0-0
8/31/19 9/7/19 9/14/19 9/21/19	vs. Oregon TULANE KENT STATE at Texas A&M	4 1 3 4	2 1 1 1 3 4	2 0 2	1.0-5 0.0-0 0.0-0 0.0-0	0.5-5 0.0-0 0.0-0 0.0-0
8/31/19 9/7/19 9/14/19 9/21/19 9/28/19	vs. Oregon TULANE KENT STATE at Texas A&M MISSISSIPPI STATE	4 1 3 4 4	2 1 1 1 3	2 0 2 3 1	1.0-5 0.0-0 0.0-0 0.0-0 0.0-0	0.5-5 0.0-0 0.0-0 0.0-0 0.0-0
8/31/19 9/7/19 9/14/19 9/21/19 9/28/19 10/5/19	vs. Oregon TULANE KENT STATE at Texas A&M MISSISSIPPI STATE at Florida	4 1 3 4 4 10	2 1 1 1 3 4	2 0 2 3 1	1.0-5 0.0-0 0.0-0 0.0-0 0.0-0 1.5-1	0.5-5 0.0-0 0.0-0 0.0-0 0.0-0 0.0-0
8/31/19 9/7/19 9/14/19 9/21/19 9/28/19 10/5/19 10/19/19	vs. Oregon TULANE KENT STATE at Texas A&M MISSISSIPPI STATE at Florida at Arkansas	4 1 3 4 4 10 4 0 2	2 1 1 1 3 4 3	2 0 2 3 1 6	1.0-5 0.0-0 0.0-0 0.0-0 0.0-0 1.5-1 0.0-0	0.5-5 0.0-0 0.0-0 0.0-0 0.0-0 0.0-0 0.0-0
8/31/19 9/7/19 9/14/19 9/21/19 9/28/19 10/5/19 10/19/19 10/26/19	vs. Oregon TULANE KENT STATE at Texas A&M MISSISSIPPI STATE at Florida at Afkansas at LSU	4 1 3 4 4 10 4 0	2 1 1 1 3 4 3 0	2 0 2 3 1 6 1	1.0-5 0.0-0 0.0-0 0.0-0 0.0-0 1.5-1 0.0-0	0.5-5 0.0-0 0.0-0 0.0-0 0.0-0 0.0-0 0.0-0 0.0-0
8/31/19 9/7/19 9/14/19 9/21/19 9/28/19 10/5/19 10/19/19 10/26/19 11/2/19	vs. Oregon TULANE KENT STATE at Texas A&M MISSISSIPPI STATE at Florida at Arkansas at LSU OLE MISS	4 1 3 4 4 10 4 0 2	2 1 1 1 3 4 3 0 2	2 0 2 3 1 6 1	1.0-5 0.0-0 0.0-0 0.0-0 0.0-0 1.5-1 0.0-0 0.0-0	0.5-5 0.0-0 0.0-0 0.0-0 0.0-0 0.0-0 0.0-0 0.0-0 0.0-0
8/31/19 9/7/19 9/14/19 9/21/19 9/28/19 10/5/19 10/19/19 10/26/19 11/2/19 11/16/19	vs. Oregon TULANE KENT STATE at Texas A&M MISSISSIPPI STATE at Florida at Arkansas at LSU OLE MISS GEORGIA	4 1 3 4 4 10 4 0 2 2	2 1 1 1 3 4 3 0 2	2 0 2 3 1 6 1	1.0-5 0.0-0 0.0-0 0.0-0 1.5-1 0.0-0 0.0-0 0.0-0	0.5-5 0.0-0 0.0-0 0.0-0 0.0-0 0.0-0 0.0-0 0.0-0 0.0-0



# **ROGER McCREARY** 6-0 • 188 • So. • 1L Mobile, Ala. (Williamson) Engineering

2019: Reserve cornerback playing an increased role ... 34 tackles, 10 PBU for season  $\dots$  two solo tackles vs. Oregon  $\dots$  three stops, TFL, PBU vs. Tulane  $\dots$  2 PBU vs. Kent State ... 6 tackles at Texas A&M ... 2 PBU vs. Mississippi State ... 3 tackles, PBU at Florida ... team-high 5 tackles, 2 PBU at Arkansas ... interception, career-best 10 tackles at LSU in his first career start ... tackle, 2 PBU vs. Georgia ... 15-yard fumble recovery vs. Samford

2018: True freshman cornerback ... first game action was vs. Alabama State ... two tackles vs. Arkansas

HIGH SCHOOL: Versatile cornerback prospect with unlimited production ... eight interceptions and more than 100 tackles as a senior for Coach Dedrick Sumpter at Williamson High ... also had more than 2,100 offensive yards ... first team Class 5A all-state ... Rivals, 247Sports three star ... Optimist Club player of the year ... also a basketball and track letterman

PERSONAL: Birthday is February 10 ... son of Felicia James ... has one sister, Tadaisha ... his uncle Angelo James played for the Philadelphia Eagles ... studying in the College of Engineering

# MCCREARY'S CAREER DEFENSIVE STATS

YEAR	G/GS	TT	UT	AT	TFL-YDS	QBS-YDS	FF/FR	PD	I/YDS	
2018	7/0	5	2	3	0.0-0	0.0-0	0/0	1	0/0	
2019	11/1	34	28	6	1.0-3	0.0-0	0/1	11	1/0	
Total	23/0	39	30	9	1.0-3	0.0-0	0/0	12	1/0	

# MCREARY'S CAREER GAME HIGH STATS

Tackles ......10 at LSU

# MCCREARY'S GAME-BY-GAME DEFENSIVE STATS

DATE	OPPONENT	TT	UT	AT	PD	INT-YDS
9/1/18	vs. Washington		DIE	NOT PLAY		
9/8/18	ALABAMA STATE	0	0	0	0	0-0
9/15/18	LSU		DIE	NOT PLAY		
9/22/18	ARKANSAS	2	1	1	0	0-0
9/29/18	SOUTHERN MISS		DIE	NOT PLAY		
10/6/18	at Mississippi State		DIE	NOT PLAY		
10/13/18	TENNESSEE	1	0	1	0	0-0
10/20/18	at Ole Miss	1	0	1	1	0-0
11/3/18	TEXAS A&M		DIE	NOT PLAY		
11/10/18	at Georgia		DIE	NOT PLAY		
11/17/18	LIBERTY	0	0	0	0	0-0
11/24/18	at Alabama	1	0	1	0	0-0
12/28/18	vs. Purdue (Music City)	0	0	0	0	0-0
DATE	OPPONENT	TT	UT	AT	PD	INT-YDS
8/31/19	vs. Oregon	2	2	0	PD 0	0-0
8/31/19 9/7/19	vs. Oregon TULANE	2	2 2	0 1	0	0-0 0-0
8/31/19 9/7/19 9/14/19	vs. Oregon TULANE KENT STATE	2 3 0	2 2 0	0 1 0	0 1 2	0-0 0-0 0-0
8/31/19 9/7/19 9/14/19 9/21/19	vs. Oregon TULANE KENT STATE at Texas A&M	2	2 2 0 4	0 1 0 2	0 1 2 0	0-0 0-0 0-0 0-0
8/31/19 9/7/19 9/14/19 9/21/19 9/28/19	vs. Oregon TULANE KENT STATE at Texas A&M MISSISSIPPI STATE	2 3 0 6 1	2 2 0 4 1	0 1 0 2 0	0 1 2 0 2	0-0 0-0 0-0 0-0 0-0
8/31/19 9/7/19 9/14/19 9/21/19 9/28/19 10/5/19	vs. Oregon TULANE KENT STATE at Texas A&M MISSISSIPPI STATE at Florida	2 3 0 6 1 3	2 2 0 4 1 3	0 1 0 2 0 0	0 1 2 0 2 1	0-0 0-0 0-0 0-0 0-0 0-0
8/31/19 9/7/19 9/14/19 9/21/19 9/28/19 10/5/19 10/19/19	vs. Oregon TULANE KENT STATE at Texas A&M MISSISSIPPI STATE at Florida at Arkansas	2 3 0 6 1 3 5	2 2 0 4 1 3 5	0 1 0 2 0 0	0 1 2 0 2 1 2	0-0 0-0 0-0 0-0 0-0 0-0 0-0
8/31/19 9/7/19 9/14/19 9/21/19 9/28/19 10/5/19 10/19/19 10/26/19	vs. Oregon TULANE KENT STATE at Texas A&M MISSISSIPPI STATE at Florida at Afkansas at LSU	2 3 0 6 1 3	2 2 0 4 1 3	0 1 0 2 0 0 0 0	0 1 2 0 2 1 2	0-0 0-0 0-0 0-0 0-0 0-0 0-0 1-0
8/31/19 9/7/19 9/14/19 9/21/19 9/28/19 10/5/19 10/19/19 10/26/19 11/2/19	vs. Oregon TULANE KENT STATE at Texas A&M MISSISSIPPI STATE at Florida at Arkansas at LSU OLE MISS	2 3 0 6 1 3 5	2 2 0 4 1 3 5	0 1 0 2 0 0 0 0 3	0 1 2 0 2 1 2 1 0	0-0 0-0 0-0 0-0 0-0 0-0 0-0 1-0 0-0
8/31/19 9/7/19 9/14/19 9/21/19 9/28/19 10/5/19 10/19/19 10/26/19 11/2/19 11/16/19	vs. Oregon TULANE KENT STATE at Texas A&M MISSISSIPPI STATE at Florida at Arkansas at LSU OLE MISS GEORGIA	2 3 0 6 1 3 5 10 1	2 2 0 4 1 3 5 7 1	0 1 0 2 0 0 0 0 3 0	0 1 2 0 2 1 2 1 0 2	0-0 0-0 0-0 0-0 0-0 0-0 0-0 1-0 0-0
8/31/19 9/7/19 9/14/19 9/21/19 9/28/19 10/5/19 10/19/19 10/26/19 11/2/19 11/16/19 11/23/19	vs. Oregon TULANE KENT STATE at Texas A&M MISSISSIPPI STATE at Florida at Arkansas at LSU OLE MISS GEORGIA SAMFORD	2 3 0 6 1 3 5 10 1 1	2 2 0 4 1 3 5 7 1 1	0 1 0 2 0 0 0 0 3 0 0	0 1 2 0 2 1 2 1 0 2 1 0	0-0 0-0 0-0 0-0 0-0 0-0 0-0 1-0 0-0 0-0
8/31/19 9/7/19 9/14/19 9/21/19 9/28/19 10/5/19 10/19/19 10/26/19 11/2/19 11/16/19	vs. Oregon TULANE KENT STATE at Texas A&M MISSISSIPPI STATE at Florida at Arkansas at LSU OLE MISS GEORGIA	2 3 0 6 1 3 5 10 1	2 2 0 4 1 3 5 7 1	0 1 0 2 0 0 0 0 3 0	0 1 2 0 2 1 2 1 0 2	0-0 0-0 0-0 0-0 0-0 0-0 0-0 1-0 0-0



# JACKSON #84 McFADDEN WI

6-1 • 185 • RFr. • RS

Nashville, Tenn. (Montgomery Bell Academy) Business

**2019:** Walk-on wide receiver who saw first game action against Samford, recording his first reception

**2018:** Walk-on receiver who joined the team in August ... AD Honor Roll and SEC first-year academic honor roll

HIGH SCHOOL: Team captain for Coach Marty Euverard at Montgomery Bell Academy ... had 34 catches for 404 yards and six TD as a senior ... Big Red were state champions once and state runners-up three times during his career ... also a member of the state runner-up team in soccer ... Honor Council, Fellowship of Christian Athletes, Service Club

**PERSONAL:** Birthday is February 28 ... son of Laura McFadden and Pat McFadden ... has two siblings, Will and Blair ... father played tennis at Ole Miss ... member of the Reformed Student Fellowship at Auburn, Campus Crusade and Phi Gamma Delta fraternity ... studying in the College of Business



# **COYNIS MILLER JR.**6-2 • 312 • So. • 1L

Decatur, Ala. (Jackson-Olin)
University

**2019:** Backup along the defensive line  $\dots$  tackle and PBU vs. Mississippi State  $\dots$  TFL, PBU at Arkansas  $\dots$  2 tackles vs. Ole Miss

**2018:** True freshman defensive lineman ... saw first game action against Alabama State, recording a tackle ... TFL in Texas A&M win

HIGH SCHOOL: Imposing prospect from Jackson-Olin High in Birmingham ... high school coach was Tim Vakakes ... Under Armour All-American Game ... Alabama-Mississippi All-Star Game ... Rivals, 247Sports, ESPN four star ... No. 12 defensive tackle nationally by Rivals, No. 13 by 247Sports, No. 14 by ESPN ... also played basketball

**PERSONAL:** Birthday is October 14 ... son of Versie Cunningham ... has four siblings: Javarry, Jarious, Kasey and Shontae ... studying in the University College

# MILLER'S CAREER DEFENSIVE STATS

YEAR	G/GS	TT	UT	AT	TFL-YDS	QBS-YDS	FF/FR	PD	QBH	INT
2018	9/0	5	2	3	1.0-2	0.0-0	0/0	0	0	0
2019	9/0	4	2	2	0.5-2	0.0-0	2/0	2	0	0
Total	18/0	9	4	5	0.5-2	0.0-0	2/0	2	0	0

# MILLER'S CAREER GAME HIGH STATS

# MILLER'S GAME-BY-GAME DEFENSIVE STATS

DATE	OPPONENT	TT	UT	AT	TFL-YDS	QBS-YDS		
9/1/18	vs. Washington	DID NOT PLAY						
9/8/18	ALABAMA STATE	1	0	1	0.0-0	0.0-0		
9/15/18	LSU	DID NOT PLAY						
9/22/18	ARKANSAS	0	0	0	0.0-0	0.0-0		
9/29/18	SOUTHERN MISS		DID	NOT PL	.AY			
10/6/18	at Mississippi State		DID	NOT PL	.AY			
10/13/18	TENNESSEE	1	0	1	0.0-0	0.0-0		
10/20/18	at Ole Miss	0	0	0	0.0-0	0.0-0		

11/3/18 11/10/18 11/17/18 11/24/18 12/28/18	TEXAS A&M at Georgia LIBERTY at Alabama vs. Purdue (Music City)	1 1 0 1 0	1 0 0 1	0 1 0 0	1.0-2 0.0-0 0.0-0 0.0-0 0.0-0	0.0-0 0.0-0 0.0-0 0.0-0 0.0-0
DATE	OPPONENT	TT	UT	AT	TFL-YDS	QBS-YDS
8/31/19	vs. Oregon	0	0	0	0.0-0	0.0-0
9/14/19	KENT STATE	0	0	0	0.0-0	0.0-0
9/28/19	MISSISSIPPI STATE	1	1	0	0.0-0	0.0-0
10/5/19	at Florida	0	0	0	0.0-0	0.0-0
10/19/19	at Arkansas	1	0	1	0.5-2	0.0-0
10/26/19	at LSU	0	0	0	0.0-0	0.0-0
11/2/19	OLE MISS	2	1	1	0.0-0	0.0-0
11/23/19	SAMFORD	0	0	0	0.0-0	0.0-0
11/30/19	ALABAMA	0	0	0	0.0-0	0.0-0



# MALIK MILLER 5-11 • 235 • Jr. • 2L Huntsville, Ala. (Madison Academy)

**2019:** Reserve tailback  $\dots$  two receptions for 22 yards at Florida  $\dots$  11-yard catch at LSU.

Education

2018: Reserve tailback with four scores for the season ... 14-yard TD run vs. Alabama State ... six receptions for 57 yards and 32 yards rushing vs. Tennessee ... scored two rushing touchdowns at Ole Miss in the red zone ... starter vs. Texas A&M with a 16-yard reception ... 23-yard touchdown reception from Ryan Davis at Alabama

**2017:** Reserve who gained 40 yards rushing at Missouri ... 17 yards on 3 carries vs. Mississippi State ... 8 carries gained 21 yards vs. Ole Miss ... 22 yards rushing at Arkansas ... recovered a blocked punt for a touchdown at Texas A&M ... 1-yard TD run vs ULM

**2016:** Played in three games before suffering injury ... first career action came against Arkansas State, gaining 24 yards on seven carries ... 45 yards rushing with a 4-yard TD against ULM ... suffered season-ending injury against ULM

HIGH SCHOOL: Powerful running back with great downhill speed ... all-state running back for Coach Eric Cohu, helping the Mustangs to three consecutive state titles ... 713 yards rushing, 15 TD in eight games as a senior ... second team 3A all-state ... U.S. Army All-American Bowl nominee ... ranked among top 15 prospects in Alabama by Rivals, ESPN, 247 Sports ... also a basketball letterman

**PERSONAL:** Son of Lemeco and Shaterra Miller ... has one sibling, Meco ... birthday is November  $1\ldots$  studying in the College of Education

# MILLER'S CAREER RUSHING STATS

YEAR	G/GS	NO	YDS	AVG	TD	LP/OPPONENT
2016	3/0	16	69	4.3	1	14/ULM
2017	12/0	34	135	4.0	1	9/Missouri
2018	10/1	19	68	3.6	3	17/Tennessee
2019	11/0	12	42	3.5	0	8/Samford
Total	26/1	69	272	3.9	5	17/Tennessee

### MILLER'S CAREER RECEIVING STATS

YEAR	G/GS	NO	YDS	AVG	TD	LP/OPPONENT	
2016	3/0	0	0	0.0	0		
2017	12/0	3	24	8.0	0	11/Georgia	
2018	10/1	13	144	11.1	1	30/Southern Miss	
2019	10/0	4	49	12.3	0	12/Florida	
Total	25/1	2	47	23.5	0	37/Georgia	

# MILLER'S CAREER GAME HIGH STATS

Rush Attempts 9	2x (last: at Missouri)	9/23/17
Rush Yards 45	ULM	10/1/16
Rush Long 17	Tennessee	10/13/18

# <u> Player Bios</u>

Rush TD 2	at Ole Miss	10/20/18
Receptions 6	Tennessee	10/13/18
Rec. Yards 57	Tennessee	10/13/18
Rec. Long 30	Southern Miss	9/29/18
Rec. TD 1	at Alabama	11/24/18

MILLER'S	GAME-BY	-GAME	RUSHING	STATS
----------	---------	-------	---------	-------

	<b>MILLER'S GAME-B</b>	Y-GAN	AE RI	USHIN	G ST	ATS
DATE	OPPONENT	ATT	YDS	Avg.	TD	TD YDS
9/3/16	CLEMSON		DI	D NOT PLAY	,	
9/10/16	ARKANSAS STATE	7	24	3.4	0	
9/17/16	TEXAS A&M		DI	D NOT PLAY	,	
9/24/16	LSU	0	0	0.0	0	
10/1/16	ULM	9	45	5.0	1	4
10/8/16	at Mississippi State		DI	D NOT PLAY	,	
10/22/16	ARKANSAS		DI	D NOT PLAY	,	
10/29/16	at Ole Miss		DI	D NOT PLAY	,	
11/5/16	VANDERBILT		DI	D NOT PLAY	,	
11/12/16	at Georgia		DI	D NOT PLAY	,	
11/19/16	ALABAMA A&M		DI	D NOT PLAY	,	
11/26/16	at Alabama		DI	D NOT PLAY	,	
1/2/17	vs. Oklahoma (Sugar)		DI	D NOT PLAY	,	
DATE	OPPONENT	ATT	YDS	Avg.	TD	TD YDS
9/2/17	GA SOUTHERN	3	15	5.0	0	-
9/9/17	at Clemson	1	0	0.0	0	
9/16/17	MERCER	0	0	0.0	0	
9/23/17	at Missouri	9	40	4.4	0	
9/30/17	MISSISSIPPI STATE	3	17	5.7	0	
10/7/17	OLE MISS	8	21	2.6	0	
10/1/17	at LSU	0	0	0.0	0	-
		5	22		-	
10/21/17	at Arkansas			4.4	0	-
11/4/17	at Texas A&M	0	0	0.0	, 0	-
11/11/17	GEORGIA			D NOT PLAY		
11/18/17	ULM	4	14	3.5	1	1
11/25/17	ALABAMA	0	0	0.0	0	
12/2/17	vs. Georgia (SEC)	2	6	3.0	0	
1/1/18	vs. UCF (Peach)		DI	D NOT PLAY	,	
DATE	OPPONENT	ATT	YDS	Avg.	TD	TD YDS
9/1/18	vs. Washington			D NOT PLAY		
9/8/18	ALABAMA STATE	1	14	14.0	1	14
9/15/18	LSU		DI	D NOT PLAY	,	
9/22/18	ARKANSAS		DI	D NOT PLAY	,	
9/29/18	SOUTHERN MISS	0	0	0.0	0	
10/6/18	at Mississippi State	0	0	0.0	0	
10/13/18	TENNESSEE	6	32	5.3	0	
10/20/18	at Ole Miss	6	11	1.8	2	1,2
11/3/18	* TEXAS A&M	2	2	1.0	0	
11/10/18	at Georgia	0	0	0.0	0	
11/17/18	LIBERTY	2	5	2.5	0	
11/24/18	at Alabama	0	0	0.0	0	
12/28/18	vs. Purdue (Music City)	2	4	2.0	0	_
12/20/10	vs. I didde (Music Oity)	2	7	2.0	U	_
DATE	OPPONENT	ATT	YDS	Avg.	TD	TD YDS
8/31/19	vs. Oregon	0	0	0.0	0	
9/7/19	TULANE	0	0	0.0	0	
9/14/19	KENT STATE	2	13	6.5	0	
9/21/19	at Texas A&M	1	2	2.0	0	
9/28/19	MISSISSIPPI STATE	1	1	1.0	0	
10/5/19	at Florida	0	0	0.0	0	
10/19/19	at Arkansas	2	9	4.5	0	
10/15/15	at LSU	1	1	1.0	0	
11/2/19	OLE MISS	1		D NOT PLAY	-	
11/16/19	GEORGIA	0	0	0.0	0	
11/23/19	SAMFORD	5	16	3.2	0	-
		0	0	0.0	0	
11/30/19	ALABAMA	U	U	0.0	U	

# MILLER'S GAME-BY-GAME RECEIVING STATS

DATE	OPPONENT	REC	YDS	Avg.	TD	TD YDS
9/2/17	GA SOUTHERN	0	0	0.0	0	
9/9/17	at Clemson	0	0	0.0	0	
9/16/17	MERCER	0	0	0.0	0	
9/23/17	at Missouri	1	3	3.0	0	
9/30/17	MISSISSIPPI STATE	0	0	0.0	0	
10/7/17	OLE MISS	0	0	0.0	0	
10/14/17	at LSU	0	0	0.0	0	
10/21/17	at Arkansas	0	0	0.0	0	
11/4/17	at Texas A&M	0	0	0.0	0	
11/11/17	GEORGIA		DII	D NOT PLAY		

11/18/17	ULM	1	10	10.0	0	
11/25/17	ALABAMA	0	0	0.0	0	
12/2/17	vs. Georgia (SEC)	1	11	11.0	0	
1/1/18	vs. UCF (Peach)		DI	D NOT PLAY		
DATE	OPPONENT	REC	YDS	Avg.	TD	TD YDS
9/1/18	vs. Washington		DI	D NOT PLAY		
9/8/18	ALABAMA STATE	0	0	0.0	0	
9/15/18	LSU		DI	D NOT PLAY		
9/22/18	ARKANSAS		DI	D NOT PLAY		
9/29/18	SOUTHERN MISS	1	30	30.0	0	
10/6/18	at Mississippi State	1	1	1.0	0	
10/13/18	TENNESSEE	6	57	9.5	0	
10/20/18	at Ole Miss	1	4	4.0	0	
11/3/18	* TEXAS A&M	1	16	16.0	0	
11/10/18	at Georgia	2	13	6.5	0	
11/17/18	LIBERTY	0	0	0.0	0	
11/24/18	at Alabama	1	23	23.0	1	23
12/28/18	vs. Purdue (Music City)	0	0	0.0	0	
DATE	OPPONENT	REC	YDS	Avg.	TD	TD YDS
8/31/19	vs. Oregon	0	0	0.0	0	
9/7/19	TULANE	2	11	5.5	0	
9/14/19	KENT STATE	0	0	0.0	0	
9/21/19	at Texas A&M	0	0	0.0	0	
9/28/19	MISSISSIPPI STATE	0	0	0.0	0	
10/5/19	at Florida	0	0	0.0	0	
10/19/19	at Arkansas	0	0	0.0	0	
10/26/19	at LSU	0	0	0.0	0	
11/2/19	OLE MISS	1	10	10.0	0	
11/16/19	GEORGIA		DI	D NOT PLAY		
11/23/19	SAMFORD	0	0	0.0	0	
11/30/19	ALABAMA	0	0	0.0	0	
	•		•		•	



# **SMOKE MONDAY** 6-2 • 186 • So. • 1L Atlanta, Ga. (Carver) Liberal Arts

2019: Reserve safety ... 20 tackles for season ... three tackles vs. Kent State before being ejected for targeting ... 3 tackles, TFL against Mississippi State ... 5 tackles at LSU  $\dots$  29-yard interception return for a touchdown, along with an 8-yard sack and four tackles against Alabama

2018: True freshman playing safety ... 15 tackles, 2.0 sacks for season ... saw first game action against Washington ... two tackles vs. Alabama State ... 6-yard sack vs. Arkansas ... four tackles vs. Southern Miss ... first start came at Ole Miss ... interception against Liberty ... blocked an Alabama punt ... enrolled in January

HIGH SCHOOL: Led the Carver High Panthers to the Georgia state Class 5A semifinals ... high school coach was Darren Myles ... Under Armour All-American Game ... ESPN, Rivals, 247Sports four star ... No. 8-ranked safety according to ESPN and No. 9 athlete nationally by 247Sports  $\dots$  also a track and field letterman ... honor roll student

PERSONAL: Given name is Quindarious ... birthday is February 19 ... son of Tamika Hale and Felton Monday ... has four siblings: Quentavius, Brittany, Derek and Jessica ... enjoys singing ... enrolled in the College of Liberal Arts

# MONDAY'S CAREER DEFENSIVE STATS

YEAR	G/GS	TT	UT	ΑT	TFL-YDS	QBS-YDS	FF/FR	PD	I/YDS	
2018	13/1	15	7	8	2.0-16	2.0-16	0/0	1	1/12	
2019	12/1	20	13	7	2.0-9	1.0-8	0/0	11	1/29	
Total	25/2	35	20	15	4.0-25	3.0-24	0/0	2	2/41	

# MONDAY'S CAREER GAME HIGH STATS

Tackles	4	2x (last: Alabama)	11/30/19
Sacks	1.0	3x (last: Alabama)	11/30/19
TFL	1.0	3x (last: Alabama)	11/30/19
INT	1	2v (last: Alahama)	11/30/19

	MONDAY'S GAME-BY-	GAM	E DI	EFENS	SIVE S'	TATS	
DATE	OPPONENT	TT	UT	AT	PD	INT-YDS	
9/1/18	vs. Washington	1	1	0	0	0-0	
9/8/18	ALABAMA STATE	2	1	1	0	0-0	
9/15/18	LSU	0	0	0	0	0-0	
9/22/18	ARKANSAS	2	2	0	0	0-0	
9/29/18	SOUTHERN MISS	4	2	2	0	0-0	
10/6/18	at Mississippi State	1	0	1	0	0-0	
10/13/18	TENNESSEE	1	0	1	0	0-0	
10/20/18	* at Ole Miss	1	1	0	0	0-0	
11/3/18	TEXAS A&M	0	0	0	0	0-0	
11/10/18	at Georgia	1	0	1	0	0-0	
11/17/18	LIBERTY	0	0	0	1	1-0	
11/24/18	at Alabama	1	0	1	0	0-0	
12/28/18	vs. Purdue (Music City)	1	0	1	0	0-0	
DATE	OPPONENT	TT	UT	AT	PD	INT-YDS	
8/31/19	vs. Oregon	0	0	0	0	0-0	
9/7/19	TULANE	1	1	0	0	0-0	
9/14/19	KENT STATE	3	3	0	0	0-0	
9/21/19	at Texas A&M	1	1	0	0	0-0	
9/28/19	MISSISSIPPI STATE	3	2	1	0	0-0	
10/5/19	at Florida	1	0	1	0	0-0	
10/19/19	at Arkansas	0	0	0	0	0-0	
10/26/19	* at LSU	0	0	5	0	0-0	
11/2/19	OLE MISS	1	1	0	0	0-0	
11/16/19 11/23/19	GEORGIA SAMFORD	1	0	0	0	0-0 0-0	
11/23/19	ALABAMA	4	4	0	1	1-29	
11/30/19	ALADAIVIA	4	4	U	- 1	1-29	



# JAMES OWENS #35 MOSS WR 5-9 • 182 • Jr. • 1L Opelika, Ala. (Opelika) Business

2019: Veteran receiver who has played in five games this season

 ${\bf 2018:}$  Reserve receiver ... saw first game action against Alabama State ... also played against Liberty and Purdue

2017: Did not see any game action

**2016:** Did not see game action ... SEC first-year Academic Honor Roll **HIGH SCHOOL:** Accounted for more than 1,700 yards on offense and 26 touchdowns for Coach Brian Blackmon at Opelika High ... also a basketball letterman

**PERSONAL:** Birthday is January 13 ... son of Kimberly and Bishop Moss ... has two siblings, Jada and Jakayla ... family members James Owens and LaDarius Owens were Auburn football lettermen ... studying in the College of Business



# T.D. #55 MOULTRY 6-2 • 243 • Jr. • 2L Birmingham, Ala. (Jackson-Olin) Business

**2019:** Defensive lineman with an increased role  $\dots$  3-yard sack at Florida  $\dots$  2 tackles in Iron Bowl

**2018:** Listed second on depth chart at buck  $\dots$  11 tackles, 2.5 TFL, 1.5 sacks for season  $\dots$  pair of tackles vs.. Alabama State  $\dots$  0.5 sack vs. Tennessee  $\dots$  three tackles, TFL in Texas A&M win  $\dots$  sack and forced a Liberty fumble  $\dots$  two QB hurries

vs.. Purdue in Music City Bowl

**2017:** True freshman contributing at buck ... 4-yard TFL vs. Mercer ... half-sack at Arkansas ... sack, three tackles at Texas A&M ... QB hurry vs. Georgia ... three tackles vs. Alabama ... two tackles in SEC championship ... Academic Top Tiger

HIGH SCHOOL: High-motor linebacker who primarily plays on the outside ... MaxPreps first team All-America for Coach Tim Vakakes and the Jackson-Olin Mustangs ... all-USA Today Alabama first team ... ASWA Class 6A all-state first team ... U.S. Army All-American Bowl ... top 300 player according to ESPN, top 125 player by 247 Sports and Scout, and top 100 overall player from Scout ... ESPN top 20 linebacker; Scout and Rivals top 10 LB; 247 Sports third best linebacker in the country ... ESPN top 15, Scout top 10, and 247 Sports and Rivals top five in Alabama ... also played basketball

**PERSONAL:** Birthday is January 1  $\dots$  son of Lakisha Moultry and Michael Grant  $\dots$  has five siblings: Jacoby, Juan, Deshaun, Lala and Nikki  $\dots$  enjoys fishing  $\dots$  studying in the College of Business

### MOULTRY'S CAREER DEFENSIVE STATS

YEAR	G/GS	TT	UT	ΑT	TFL-YDS	QBS-YDS	FF/FR	PD	QBH	
2017	13/0	15	11	4	2.5-10	1.5-6	0/0	0	2	
2018	13/0	11	5	6	2.5-5	1.5-4	1/0	0	3	
2019	11/0	4	2	2	1.0-3	1.0-3	0/0	0	4	
Total	36/0	30	18	12	6.0-18	4.0-13	1/0	0	9	

# MOULTRY'S CAREER GAME HIGH STATS

Tackles3	3x (last: Texas A&M)	11/3/18
TFL1.0	5x (last: at Florida)	10/5/19
Sacks1.0	3x (last: at Florida)	10/5/19
FF1	Liberty	11/17/18

### MOULTRY'S GAME-BY-GAME DEFENSIVE STATS

DATE	OPPONENT	TT	UT	AT	TFL-YDS	QBS-YDS
9/2/17	GA SOUTHERN	1	1	0	0.0-0	0.0-0
9/9/17	at Clemson		DID	NOT PI	_AY	
9/16/17	MERCER	1	1	0	1.0-4	0.0-0
9/23/17	at Missouri	1	1	0	0.0-0	0.0-0
9/30/17	MISSISSIPPI STATE	1	0	1	0.0-0	0.0-0
10/7/17	OLE MISS	1	1	0	0.0-0	0.0-0
10/14/17	at LSU	0	0	0	0.0-0	0.0-0
10/21/17	at Arkansas	1	0	1	0.5-1	0.5-1
11/4/17	at Texas A&M	3	3	0	1.0-5	1.0-5
11/11/17	GEORGIA	0	0	0	0.0-0	0.0-0
11/18/17	ULM	1	1	0	0.0-0	0.0-0
11/25/17	ALABAMA	3	2	1	0.0-0	0.0-0
12/2/17	vs. Georgia (SEC)	2	1	1	0.0-0	0.0-0
1/1/18	vs. UCF (Peach)	0	0	0	0.0-0	0.0-0
DATE	OPPONENT	TT	UT	AT	TFL-YDS	QBS-YDS
9/1/18	vs. Washington	0	0	0	0.0-0	0.0-0
9/8/18	ALABAMA STATE	2	0	2	0.0-0	0.0-0
9/15/18	LSU	0	0	0	0.0-0	0.0-0
9/22/18	ARKANSAS	0	0	0	0.0-0	0.0-0
9/29/18	SOUTHERN MISS	1	0	1	0.0-0	0.0-0
10/6/18	at Mississippi State	1	1	0	0.0-0	0.0-0
10/13/18	TENNESSEE	1	0	1	0.5-2	0.5-2
10/20/18	at Ole Miss	0	0	0	0.0-0	0.0-0
11/3/18	TEXAS A&M	3	2	1	1.0-1	0.0-0
11/10/18	at Georgia	1	1	0	0.0-0	0.0-0
11/17/18	LIBERTY	2	1	1	1.0-2	1.0-2
11/24/18	at Alabama	0	0	0	0.0-0	0.0-0
12/28/18	vs. Purdue (Music City)	0	0	0	0.0-0	0.0-0
DATE	OPPONENT	TT	UT	AT	TFL-YDS	QBS-YDS
8/31/19	vs. Oregon	0	0	0	0.0-0	0.0-0
9/7/19	TULANE	0	0	0	0.0-0	0.0-0
9/14/19	KENT STATE	0	0	0	0.0-0	0.0-0
9/21/19	at Texas A&M	0	0	0	0.0-0	0.0-0
9/28/19	MISSISSIPPI STATE	0	0	0	0.0-0	0.0-0
10/5/19	at Florida	1	1	0	1.0-3	1.0-3
10/19/19	at Arkansas	0	0	0	0.0-0	0.0-0
10/26/19	at LSU	0	0	0	0.0-0	0.0-0
11/2/19	OLE MISS	1	0	1	0.0-0	0.0-0
11/16/19	GEORGIA	0	0	0	0.0-0	0.0-0
11/23/19	SAMFORD	0	0	0	0.0-0	0.0-0
11/23/19	ALABAMA	2	1	1	0.0-0	0.0-0



REECE #95

MULLINS
6-3 • 225 • Fr. • HS
Marietta, Ga. (Pope)
Engineering

 ${\bf 2019:}$  Defensive lineman who provides depth  $\dots$  saw first action against Kent State

**HIGH SCHOOL:** Earned all-region honors at defensive end and tight end ... defensive player of the year for Coach Tab Griffin at Pope High ... Georgia Elite all-star game ... also a track and field letterman ... involved with Poetry Club, rock bands and theater

**PERSONAL:** Birthday is October 9 ... son of Russ and Jamie Mullins ... has two siblings, Sam and Maggie ... great-uncles played in the NFL for the New York Giants and New York Jets ... studying in the College of Engineering at Auburn



PEYTON #63
NANCE DT
5-11 • 302 • So. • 1L
Attala, Ala. (Etowah)
Forestry

2019: Reserve defensive lineman who has played in two games this season 2018: Reserve defensive lineman ... saw first career action vs. Alabama State ... won the hot wings eating challenge at the Music City Bowl

2017: Did not see any game action along the offensive line ... Academic Top Tiger HIGH SCHOOL: A Class 5A first team all-state honoree on the offensive line for Coach Drew Noles at Etowah High ... center who earned 2016 Alabama super all-state first team recognition ... National Beta Club, Mu Alpha Theta mathematics honor society ... member of the bass fishing club

**PERSONAL:** Birthday is July 15 ... son of Joey and Dana Nance ... has two siblings, Britain and Bennett ... enjoys bass fishing ... studying in the College of Forestry and Wildlife



TOMMY

NESMITH

6-0 • 168 • Fr. • HS

Auburn, Ala. (Auburn)

Education

 $\textbf{2019:} \ \textbf{Walk-on wide receiver who saw first game action against Samford}$ 

HIGH SCHOOL: Recorded 37 catches for 716 yards, seven scores as a senior at Auburn High for Coach Adam Winegarden, averaging 19.4 yards per catch ... first team all-area for the Tigers, which went 10-2 and advanced to the Class 7A state quarterfinals ... also a basketball letterman ... National Honor Society and Math honor society

**PERSONAL:** Birthday is November  $2\dots$  son of Bud and Susan Nesmith  $\dots$  has one brother, Jake  $\dots$  studying in the College of Education at Auburn



# DAQUAN #44 NEWKIRK DT 6-3 • 306 • Jr. • 1L Orlando, Fla. (Mississippi Gulf Coast CC) University College

 $\bf 2019 \text{:}\ Defensive\ tackle\ who\ has\ played\ in\ 11\ games\ ...\ five\ tackles\ for\ the\ season\ ...\ TFL\ against\ Samford$ 

**2018:** Junior college transfer at defensive tackle  $\dots$  first action came against Alabama State  $\dots$  tackle against Arkansas  $\dots$  two stops at Mississippi State and at Ole Miss  $\dots$  January enrollee at Auburn

JUNIOR COLLEGE: Nation's top-ranked junior college defensive end prospect ... recorded 48 tackles, 9 TFL at Mississippi Gulf Coast Community College last fall ... ESPN, Rivals, 247Sports three star ... nationally ranked as a Top 10 overall JUCO prospect by ESPN and 247Sports

**HIGH SCHOOL:** Played at The First Academy in Orlando for Coach Leroy Kinard ... Class 3A all-state ... Florida Athletic Coaches Association all-district at running back and defensive line ... Blue-Grey All-America Game

**PERSONAL:** Birthday is January  $1\dots$  son of Patricia Sowell  $\dots$  has one brother, Benjamin  $\dots$  enrolled in the University College  $\dots$  Chi Alpha Sigma national student-athlete honor society

### **NEWKIRK'S CAREER DEFENSIVE STATS**

YEAR	G/GS	TT	UT	AT	TFL-YDS	QBS-YDS	FF/FR	PD	QBH	
2018	8/0	7	2	5	0.0-0	0.0-0	0/0	0	0	
2019	11/1	4	1	3	1.0-1	0.0-0	0/0	0	1	
Total	19/1	11	3	8	1.0-1	0.0-0	0/0	0	1	

# NEWKIRK'S CAREER GAME HIGH STATS

Tackles2	4x (last: Alabama)	11/30/19
TFL1.5	Samford	11/23/19
Sacks1.0	Alabama	11/30/19

### NEWKIRK'S GAME-BY-GAME DEFENSIVE STATS

1111111	MINIC O GIMIL DI	O I III	$\mathbf{n}$		101 1 1	J1111 U
DATE	OPPONENT	TT	UT	AT	TFL-YDS	QBS-YDS
9/1/18	vs. Washington		DIE	NOT P	LAY	
9/8/18	ALABAMA STATE	0	0	0	0.0-0	0.0-0
9/15/18	LSU		DIE	NOT P	LAY	
9/22/18	ARKANSAS	1	0	1	0.0-0	0.0-0
9/29/18	SOUTHERN MISS	1	1	0	0.0-0	0.0-0
10/6/18	at Mississippi State	2	0	2	0.0-0	0.0-0
10/13/18	TENNESSEE		DIE	NOT P	LAY	
10/20/18	at Ole Miss	2	0	2	0.0-0	0.0-0
11/3/18	TEXAS A&M	0	0	0	0.0-0	0.0-0
11/10/18	at Georgia		DIE	NOT P	LAY	
11/17/18	LIBERTY	1	1	0	0.0-0	0.0-0
11/24/18	at Alabama		DIE	NOT P	LAY	
12/28/18	vs. Purdue (Music City)	0	0	0	0.0-0	0.0-0
DATE	OPPONENT	TT	UT	AT	TFL-YDS	
8/31/19	vs. Oregon	0	0	0	0-0	0-0
9/7/19	Tulane	0	0	0	0-0	0-0
9/14/19	Kent State	0	0	0	0-0	0-0
9/21/19	at Texas A&M	0	0	0	0-0	0-0
9/28/19	Mississippi State	0	0	0	0-0	0-0
10/5/19	at Florida	1	1	0	0-0	0-0
10/19/19	at Arkansas			NOT P		
10/26/19	at LSU	0	0	0	0-0	0-0
11/2/19	Ole Miss	0	0	0	0-0	0-0
11/16/19	Georgia	0	0	0	0-0	0-0
11/23/19	Samford	2	1	1	1.5-7	1.0-7
11/30/19	Alabama	2	0	2	0.5-1	0.5-1
I						



**SPENCER** #99 NIGH FB 6-0 • 267 • Sr. • 3L Magnolia, Texas (Magnolia)

2019: Starting fullback, averaging 48 snap per game ... first career reception was 9 yards vs. Oregon

**Business** 

2018: Backup H-back who played in every game ... 14-yard kickoff return vs. Alabama State ... SEC Academic Honor Roll

2017: Reserve fullback ... played in 10 games ... SEC Academic Honor Roll and Academic Top Tiger

2016: Played in three games ... saw first action against Arkansas ... SEC first-year Academic Honor Roll

HIGH SCHOOL: District 19-5A MVP as a junior and senior for Coach Sterling Doty at Magnolia High ... first team all-Houston defensive squad ... Houston Touchdown Club defensive player of the year finalist ... Class 5A state champion as a senior in both shot put and discus ... academic all-state ... Mu Alpha Theta mathematics honorary

PERSONAL: Birthday is January 18 ... son of Sammie and Jeff Nigh ... has one brother, Woodman ... grandfather played at Arkansas ... earned his bachelor's degree from the College of Business in December, 2019



BO NIX 6-2 • 207 • Fr. • HS Pinson, Ala. (Pinson Valley) Liberal Arts

2019: SEC Freshman Offensive player of the year ... Freshman all-SEC ... Named the starting quarterback August 20 ... 200-351 passing for season for 2,366 yards and 15 scores; has also rushed for 301 yards and seven TD ... first true freshman QB to start a season opener for Auburn since 1946 ... holds Auburn freshman record for passing yardage (2,366), pass completions (200), pass attempts (351) and touchdown passes (15) ... 13-31 for 177 yards with two INT in first start vs. Oregon; TD passes to Eli Stove (11 yds) and Seth Williams (the 26-yd gamewinner with 0:09 remaining) ... 19-37 for 207 yards with a 31-yard TD pass to Will Hastings in the win over Tulane ... 1-yard TD rush and 49-yard TD pass to Eli Stove vs. Kent State ... 12-20 for 100 yards with a 9-yd TD pass to Seth Williams at Texas A&M ... 16-21 for 335 yards passing with TDs of 39 and 32 yards to Seth Williams vs. Mississippi State; also had a 9-yard TD run and was Auburn's top rusher with 56 yards ... 11-27 passing for 145 yards with 1 TD, 3 int at Florida ... 12-17 passing at Arkansas for 176 yards, 3 TD; also had a 4-yard rushing TD ... 15-35 passing at LSU for 157 yards (1 TD, 1 int); scored on a 1-yard TD run ... 30-44 passing vs. Ole Miss for 340 yards (second-most passing yards ever by an Auburn freshman); also had a 1-yard TD run ... 30-50 passing for 245 yards vs Georgia with a 3-yard TD to Eli Stove and a 2-yard TD run; 50 pass attempts tie for 5th most ever in a game by an Auburn QB and 30 completions tie for fourth in Auburn history ... 15-23 passing for 150 yards vs. Samford with a 10-yard TD pass to Harold Joiner ... 15-30 passing for 173 yards vs. Alabama with a 14-yard TD pass to Sal Cannella ... SEC freshman of week (Oregon, Miss St) ... Davey O'Brien Award Great 8 (Miss St) ... Manning Award star of week (Miss St) ... Preseason: FWAA Freshman All-America watch list

HIGH SCHOOL: Decorated quarterback who enrolled at Auburn in January ... set Alabama state records with more than 12,000 career total offense yards and 161 career TD accounted for (127 pass, 34 rush) ... led Pinson Valley High to consecutive Class 6A state titles ... father Patrick Nix was his coach ... Alabama Gatorade player of the year ... USA Today all-USA offensive player of year finalist, Alabama

offensive player of the year and All-America first team ... Under Armour All-America Game ... Alabama Mr. Football ... Alabama-Mississippi All-Star Game ... Class 6A ASWA all-state and Back of the Year ... AL.com A-List ... Rivals, 24/7 and PrepStar rate him the nation's top quarterback prospect ... Rivals, PrepStar fivestar recruit ... listed among top four overall recruits in state of Alabama by Rivals, 24/7, ESPN ... Max Preps All-America ... National Honor Society and Fellowship of Christian Athletes ... also played baseball and basketball

PERSONAL: Birthday is February 25 ... son of Patrick and Krista Nix ... father is a former Auburn quarterback (1992-95) ... has two sisters, Emma Grace and Sara, and a brother, Caleb ... studying in the College of Liberal Arts

# NIX'S CAREER PASSING STATS

YEAR	G/GS	CMP	ATT	PCT	YDS	INT	TD	LP/OPPONENT	
2019	12/12	200	351	57.0	2366	6	15	78/Ole Miss	

### **NIX'S CAREER RUSHING STATS**

YEAR	G/GS	NO	YDS	AVG	TD	LP/OPPONENT	
2019	12/12	91	301	3.3	7	30/Mississippi State	

# **NIX'S CAREER GAME HIGH STATS**

Completions 30	2x (last: Georgia)	11/16/19
Pass Att 50	Georgia	11/16/19
Pass Yds 340	Ole Miss	11/2/19
Pass Long 78	Ole Miss	11/2/19
Pass TD 3	at Arkansas	10/19/19
Rush Att 13	Georgia	11/16/19
Rush Yds 56	Mississippi St.	9/28/19
Rush Long 30	Mississippi St.	9/28/19
Rush TD 1	7x (last: Alabama)	11/30/19

### **NIX'S GAME-BY-GAME PASSING STATS**

DATE		OPPONENT	CMP	ATT	INT	PCT	YDS	TD Passes
8/31/19	*	vs. Oregon	13	31	2	41.9	177	2
9/7/19	*	TULANE	19	37	0	51.4	207	1
9/14/19	*	KENT STATE	12	16	0	75.0	161	1
9/21/19	*	at Texas A&M	12	30	0	60.0	100	1
9/28/19	*	MISSISSIPPI STATE	16	21	0	76.2	335	2
10/5/19	*	at Florida	11	27	3	40.7	145	1
10/19/19	*	at Arkansas	12	17	0	70.6	176	3
10/26/19	*	at LSU	15	35	1	42.9	157	1
11/2/19	*	OLE MISS	30	44	0	68.2	340	0
11/16/19	*	GEORGIA	30	50	0	60.0	245	1
11/23/19	*	SAMFORD	15	23	0	65.2	150	1
11/23/19	*	ALABAMA	15	30	0	50.0	173	1

# NIX'S GAME-BY-GAME RUSHING STATS

DATE	OPPON	<u>ENT</u>	ATT	YDS	Avg.	TD	TD YDS
8/31/19	* vs. Oreg	jon	7	42	6.0	0	
9/7/19	* TULANE		2	16	8.0	0	
9/14/19	* KENT S	TATE	7	21	3.0	1	1
9/21/19	* at Texas	A&M	12	38	3.2	0	
9/28/19	* MISSISS	SIPPI STATE	7	56	8.0	1	9
10/5/19	<ul><li>* at Florid</li></ul>	a	10	18	1.8	0	
10/19/19	* at Arkan	sas	8	19	2.4	1	4
10/26/19	* at LSU		9	-16	-1.8	1	1
11/2/19	* OLE MIS	SS	8	20	2.5	1	1
11/16/19	* GEORG	IA	13	42	3.2	1	2
11/23/19	* SAMFO	RD	2	1	0.5	0	
11/30/19	* ALABAN	ΛA	6	44	7.3	1	7



**JUSTIN OSBORNE** 6-4 • 280 • Fr. • HS Flower Mound, Texas (Marcus) Business

**2019:** True freshman along the offensive line who has not seen game action HIGH SCHOOL: Promising offensive tackle with strong potential ... outstanding senior season ... three-year starter for Coach Kevin Atkinson at Marcus High ... first team 5-6A all-district for the Marauders ... Texas Top 100 ... three-star prospect rating by ESPN, 24/7, Rivals, PrepStar

PERSONAL: Birthday is November 25 ... son of Bob Osborne ... has two siblings, Bryce and Brooke ... studying in the College of Business at Auburn



**PACE OZMINT** 6-1 • 196 • Sr. • 1L Glencoe, Ala. (Glencoe) Business

2019: Veteran wide receiver ... 13-yard reception against Samford

2018: Reserve receiver ... saw first action of season vs. Alabama State

2017: Did not see game action ... SEC Academic Honor Roll and Academic Top Tiger

2016: Did not see game action ... SEC first-year Academic Honor Roll

HIGH SCHOOL: Class 3A all-state as a sophomore, junior and senior for Coach Lee Ozmint at Glencoe High ... also a baseball and basketball letterman ... member of Key Club

PERSONAL: Birthday is December 20 ... son of Lee and Leigh Ozmint ... father was his high school coach ... has one brother, Thomas ... studying in the College of



**OWEN** #10 **PAPPOE** 6-1 • 219 • Fr. • HS Lawrenceville, Ga. (Grayson) Engineering

2019: True freshman who has started every game at linebacker ... FWAA midseason freshman All-America ... 42 tackles for season, seventh on squad ... five tackles in his first career start vs. Oregon ... 2 stops, 2 QB hurries at Texas A&M ... forced a Mississippi State fumble along with 2 solo tackles ... 5 tackles at Florida ... sack, 3 tackles at Arkansas ... sack, 1.5 TFL, 7 tackles at LSU ... 5 tackles, PBU, QB hurry vs. Ole Miss ... team-best 4 tackles vs. Samford ... 5 tackles in Iron Bowl ... Preseason: FWAA Freshman All-America watch list

HIGH SCHOOL: Nation's top-rated outside linebacker prospect ... enrolled at Auburn in January ... recorded 121 tackles, 14 TFL as a senior for Coach Christian Hunnicutt at Grayson High ... Under Armour All-America Game ... AJC Super 11 ... Gwinnett Daily Post Super Six ... Class 7A all-state first team ... USA Today all-USA Georgia defensive player of year ... MaxPreps All-America ... rated as a five-star linebacker prospect by 24/7, PrepStar and ESPN

PERSONAL: Birthday is September 29 ... son of Rhoda and Lorenzo Pappoe ... has three siblings: Orrin, Lauren and Gifty ... studying in the College of Engineer-

## PAPPOE'S CAREER DEFENSIVE STATS

YEAR	G/GS	TT	UT	AT	TFL-YDS	QBS-YDS	FF/FR	PD	I/YDS	
2019	12/12	42	19	23	3.0-4	2.0-3	1/0	2	0/0	

### PAPPOE'S CAREER GAME HIGH STATS

Tackles7	at LSU	10/26/19
TFL1.5	at LSU	10/26/19
Sacks1.0	2x (last: at LSU)	10/26/19
PBU1	2x (last: Ole Miss)	11/2/19

# PAPPOE'S GAME-BY-GAME DEFENSIVE STATS

DATE	OPPONENT	TT	UT	AT	TFL-YDS	QBS-YDS
8/31/19	* vs. Oregon	5	4	1	0.0-0	0.0-0
9/7/19	* TULANE	1	0	1	0.0-0	0.0-0
9/14/19	* KENT STATE	2	0	2	0.0-0	0.0-0
9/21/19	* at Texas A&M	2	0	2	0.0-0	0.0-0
9/28/19	* MISSISSIPPI STATE	2	2	0	0.0-0	0.0-0
10/5/19	* at Florida	5	1	4	0.0-0	0.0-0
10/19/19	* at Arkansas	3	2	1	1.0-2	1.0-2
10/26/19	at LSU	7	3	4	1.5-1	1.0-1
11/2/19	* OLE MISS	5	3	2	0.0-0	0.0-0
11/16/19	* GEORGIA	1	1	0	0.0-0	0.0-0
11/23/19	* SAMFORD	4	2	2	0.0-0	0.0-0
11/30/19	* ALABAMA	5	1	4	0.0-0	0.0-0



BEN **PATTON** 5-9 • 180 • Fr. • HS Richester, Mich. (Adams) **Business** 

2019: True freshman placekicker ... made two PAT against Samford and had two kickoffs

HIGH SCHOOL: All-state kicking specialist for Coach Tony Patritto at Rochester Adams High ... earned first team all-state and all-league honors as a senior ... also a three-year baseball letterman, earning all-league honors as a senior ... scholar-athlete award

PERSONAL: Birthday is March 28 ... son of David and Amy Patton ... mom played soccer at Oakland University ... has one sibling, Kyle ... studying in the College of Business



# CAMERON #82 PAYNE WR 6-2 • 211 • So. • TR

Oak Ridge, N.C. (Northwest Guilford)
Business

2019: Reserve wide receiver who saw first game action against Samford BEFORE AUBURN: Attended UNC Charlotte but did not play football there HIGH SCHOOL: Played wide receiver, defensive end and outside linebacker for Coach Jared Rolfes at Northwest Guilford High, helping the Vikings reach the playoffs ... also a member of the golf team ... Leadership Team

**PERSONAL**: Birthday is July 12 ... son of Kim and Brian Payne ... dad played tennis at USC Spartanburg ... has three siblings: Braden, Jordan and Avery ... member of Farmhouse Fraternity ... studying in the College of Business ... SEC first-year academic honor roll



# JORDYN PETERS 6-1 • 195 • Jr. • 2L Muscle Shoals, Ala. (Muscle Shoals) Business

**2019:** Reserve safety coming off a foot injury suffered during spring practice  $\dots$  10 tackles for season  $\dots$  2 tackles and recovered a Mississippi State fumble  $\dots$  3 solo stops with a TFL vs. Ole Miss  $\dots$  2 tackles, PBU vs. Samford

**2018:** Sophomore safety ... three blocked punts for season led SEC and ranked second nationally ... 24 tackles, 3.5 TFL for season ... blocked a punt and had an 8-yard sack vs. Alabama State ... first start came against Arkansas, when he blocked a punt and recorded four tackles and a PBU ... recovered a Southern Miss fumble along with five tackles and 2.5 TFL ... three tackles at Mississippi State ... five tackles at Ole Miss ... blocked a Liberty punt for a safety ... SEC Academic Honor Roll

2017: True freshman playing nickel ... 24 tackles for season ... two tackles in debut vs. Georgia Southern ... 9-yard sack and forced a fumble at Missouri ... made four tackles vs. Ole Miss ... three tackles at Arkansas ... two tackles vs. Georgia ... tackle, PBU vs. Alabama ... led Auburn with eight tackles, TFL in Peach Bowl vs. UCF ... Academic Top Tiger and SEC first-year academic honor roll

HIGH SCHOOL: Elusive, hard-hitting safety who played for Coach Scott Basden and the Muscle Shoals Trojans ... all-USA Today Alabama second team ... ASWA Class 6A all-state second team ... Alabama-Mississippi All-Star Game ... top 100 safety according to 247 Sports and Scout, and ESPN top 40 safety ... 247 Sports top 50 player from Alabama, ESPN top 25, Scout fourth best safety in the state ... also a basketball and track and field letterman ... National Honor Society ... Mr. Muscle Shoals High School

**PERSONAL:** Birthday is May 2 ... son of Natalie Burt and Derrick Peters ... dad played basketball at William and Mary ... has a sister, Aubrey, and three brothers, Jacob, Kadyn and Connor ... studying in the College of Business

# PETERS' CAREER DEFENSIVE STATS

YEAR	G/GS	TT	UT	AT	TFL-YDS	QBS-YDS	FF/FR	PD	I/YDS	
2017	14/0	24	11	13	1.5-10	1.0-9	1/0	2	0/0	
2018	13/3	24	12	12	3.5-11	1.0-8	0/1	1	0/0	
2019	11/0	10	10	0	1.0-3	0.0-0	0/1	1	0/0	
Total	38/3	58	33	25	6.0-24	2.0-17	1/2	4	0/0	

# PETERS' CAREER GAME HIGH STATS

Tackles8	vs. UCF	1/1/18
Sacks1.0	2x (last: Alabama St.)	9/8/18

TFL2.5	Southern Miss	9/29/18
FF1	at Missouri	9/23/17
FR1	Southern Miss	9/29/18
PBU1	4x (last: Samford)	11/23/19
Punt Blks1	3x (last: Liberty)	11/17/18

# PETERS' GAME-BY-GAME DEFENSIVE STATS

	PETEKS.	GAME-B1		Ե ՄԷ	LEN21	VE SL	AIS
DATE	OPP	ONENT	TT	UT	AT	PD	INT-YDS
9/2/17	GA S	SOUTHERN	2	0	2	0	0-0
9/9/17	at CI	emson	0	0	0	0	0-0
9/16/17	MER	CER	1	1	0	0	0-0
9/23/17	at Mi	issouri	2	1	1	0	0-0
9/30/17	MISS	SISSIPPI STATE	0	0	0	0	0-0
10/7/17	OLE	MISS	4	3	1	0	0-0
10/14/17	at LS	SU	0	0	0	0	0-0
10/21/17	at Ar	kansas	3	1	2	1	0-0
11/4/17	at Te	xas A&M	1	0	1	0	0-0
11/11/17	GEO	RGIA	2	1	1	0	0-0
11/18/17	ULM		0	0	0	0	0-0
11/25/17	ALA	BAMA	1	0	1	1	0-0
12/2/17	vs. G	Georgia (SEC)	0	0	0	0	0-0
1/1/18		ICF (Peach)	8	4	4	0	0-0
		( )					
DATE	OPP	ONENT	TT	UT	AT	PD	INT-YDS
9/1/18	vs. V	Vashington	0	0	0	0	0-0
9/8/18	ALA	BAMA STATE	3	3	0	0	0-0
9/15/18	LSU		0	0	0	0	0-0
9/22/18	* ARK	ANSAS	4	3	1	1	0-0
9/29/18	* SOU	THERN MISS	5	2	3	0	0-0
10/6/18	* at Mi	ississippi State	3	0	3	0	0-0
10/13/18	TEN	NESSEE	1	1	0	0	0-0
10/20/18	at Ol	e Miss	5	2	3	0	0-0
11/3/18	TEX	AS A&M	1	1	0	0	0-0
11/10/18	at Ge	eorgia	1	0	1	0	0-0
11/17/18	LIBE	RTY	1	0	1	0	0-0
11/24/18	at Ala	abama	0	0	0	0	0-0
12/28/18	vs. P	urdue (Music City)	0	0	0	0	0-0
		, , , , , , , , , , , , , , , , , , , ,					
DATE		ONENT	TT	UT	AT	PD	INT-YDS
8/31/19	vs. (	Oregon	0	0	0	0	0-0
9/7/19	TUL		0	0	0	0	0-0
9/14/19		IT STATE			ID NOT P		
9/21/19		exas A&M	0	0	0	0	0-0
9/28/19		SISSIPPI STATE	2	2	0	0	0-0
10/5/19		lorida	0	0	0	0	0-0
10/19/19		rkansas	1	1	0	1	0-0
10/26/19	at L		0	0	0	0	0-0
11/2/19		MISS	3	3	0	0	0-0
11/16/19		)RGIA	1 2	0	1 2	0	0-0
11/23/19 11/30/19		IFORD BAMA	1	1	0	1	0-0 0-0
11/30/19	ALA	DAIVIA	1	1	U	U	0-0



**ERIK PIEDY**5-10 • 175 • RFr. • RS

New Orleans, La. (Archbishop Rummel)

Education

2019: Reserve cornerback ... did not see game action this season

 ${\bf 2018:}$  Walk-on cornerback who joined the team in August ... AD Honor Roll and SEC first-year academic honor roll

HIGH SCHOOL: Three-year letterwinner for Coach Jay Roth at Archbishop Rummel High ... 65 tackles, 15 PBU, 2 FF as a senior ... 55 tackles, 9 PBU, 2 FF as a junior ... Raiders were state finalists and two-time district champions during his career ... graduated with honors, LHSAA scholar-athlete, National Honor Society, Harvard Book Award, President's Award

**PERSONAL:** Birthday is May 31 ... son of Mavis Piedy ... has one brother, Kaleb ... studying in the College of Education

# <u> Player Bios</u>



**NEHEMIAH** #18 **PRITCHETT** DB 6-1 • 162 • Fr. • HS Jackson, Ala. (Jackson) Education

2019: True freshman providing depth at cornerback ... saw first action vs. Kent State ... team-high four tackles vs. Samford

HIGH SCHOOL: Versatile athlete who projects as a cornerback in college ... key contributor on both sides of the ball for Coach Danny Powell at Jackson High ... Alabama-Mississippi All-Star Game ... Class 5A ASWA first team all-state ... consensus three-star athlete ... rated the No. 19 (Rivals and 24/7), 25 (ESPN) prospect from the state of Alabama  $\dots$  a Class 5A first team all-state outfielder in baseball  $\dots$ involved with the Fellowship of Christian Athletes

PERSONAL: Birthday is February 11 ... son of Kedrick Pritchett and Laquita Foxx-White  $\dots$  has three siblings, Princeton, Jordyn and Jayce  $\dots$  likes playing video games ... studying in the College of Education at Auburn

### PRITCHETT'S CAREER DEFENSIVE STATS

YEAR	G/GS	TT	UT	ΑT	TFL-YDS	QBS-YDS	FF/FR	PD	I/YDS	
2019	5/0	4	4	0	0.0-0	0.0-0	0/0	0	0/0	



ZION **PUCKETT** DB 5-11 • 208 • Fr. • HS Griffin, Ga. (Spalding) Engineering

2019: True freshman safety who has played in four games ... four tackles, one TFL, one PBU for season

HIGH SCHOOL: Talented prep athlete who enrolled at Auburn in January ... projects as a cornerback ... recorded 93 career tackles for Coach Nick Davis and the Spalding High Jags ... Class 4A Georgia all-state ... consensus four-star prospect at cornerback ... rated as the No. 12 (Rivals), 14 (24/7), 16 (ESPN) overall recruit from the state of Georgia ... PrepStar Dream Team ... two-time all-state pick in basketball ... part of 4x100 recordsetting relay ... honor roll student and class honors as a sophomore, junior and senior

PERSONAL: Birthday is December 31 ... son of Candis Gaston and Brian Puckett ... has four siblings: Jacoby, Jazzie, Olivia and Zoey ... studying in the College of Engineering

# **PUCKETT'S CAREER DEFENSIVE STATS**

YEAR	G/GS	TT	UT	ΑT	TFL-YDS	QBS-YDS	FF/FR	PD	I/YDS	
2019	4/0	4	4	0	1-1	0-0	0/0	1	0/0	



**JACOB QUATTLEBAUM** 6-0 • 235 • RFr. • RS Enterprise, Ala. (Enterprise) Engineering

2019: Has become the regular long snapper for PAT and field goal after the injury to Bill Taylor at LSU ... first action came vs. Ole Miss ... played in four games

2018: Walk-on long snapper who joined the team in August ... SEC first-year academic honor roll

**HIGH SCHOOL:** Team captain for Coach David Faulkner at Enterprise High ... also a baseball letterman ... National Honor Society ... involved with mission trips to the Dominican Republic and Atlanta's International Village

PERSONAL: Birthday is January 3 ... son of Jeanna and Russell Quattlebaum ... has one sibling, Morgan ... involved with the Fellowship of Christian Athletes ... studying in the College of Engineering



**MARK-ANTONY** RICHARDS RB 6-1 • 195 • Fr. • HS Wellington, Fla. (Wellington) Liberal Arts

2019: True freshman running back who has battled injuries this season ... has

HIGH SCHOOL: Versatile offensive weapon for Coach Tom Abel and the Wellington High Wolverines ... gained more than 3,000 all-purpose yards and 1,300 rushing yards as a senior ... Palm Beach County player of year finalist ... Super 11 and first team all-Palm Beach area and all-state ... Palm Beach 8A-6A offensive player of year ... consensus four-star prospect ... rated as the No. 11 (Rivals), 12 (24/7), 13 (ESPN) recruit in state of Florida 24/7 ranks him the No. 4 athlete nation-

PERSONAL: Birthday is December 29 ... son of Daphanie and Mark Richards ... has four siblings: Mark Jr., Ahmmon (who played football at Miami), Tim and Marley ... studying in the College of Liberal Arts at Auburn



**JACOB** #40 **ROGERS** DB 6-0 • 209 • Sr. • 1L Goodwater, Ala. (Benjamin Russell)

2019: Senior safety ... saw first action this season against Kent State

Business

2018: Reserve safety ... saw first action of season against Liberty ... SEC Academic Honor Roll and AD Honor Roll

2017: Did not see action ... SEC Academic Honor Roll and Academic Top Tiger 2016: Did not see game action ... SEC first-year Academic Honor Roll

HIGH SCHOOL: Team captain for Coach Danny Horn at Benjamin Russell High ... recorded 78 tackles, 9 TFL, 13 PBU, 2 interceptions as a senior ... Alex City Outlook first-team all-area ... part of the winningest senior class in school history ... also a four-year baseball letterman and team captain as a senior ... Alabama Baseball Association student-athlete of the year ... Top 10 graduate ... member of Key Club, FCA, SGA, National Honor Society

PERSONAL: Birthday is September 15 ... son of Chris and Fadra Rogers ... has two siblings, Zac and Sarah ... brother Zac played baseball at Alabama ... member of FCA and Student Alumni Association at Auburn ... studying in the College of Business ... Chi Alpha Sigma national student-athlete honor society



**MALCOLM** #83 RUSSELL 5-11 • 195 • RFr. • RS Pelham, Ala. (John Carroll) Engineering

2019: Reserve wide receiver who saw first game action against Samford

2018: Walk-on receiver who joined the team in August ... AD Honor Roll and SEC first-year academic honor roll

HIGH SCHOOL: Recorded 47 receptions for 946 yards, 10 TDs as a senior for Coach Logan Colafrancesco at John Carroll High ... also totaled 69 tackles and four interceptions as a senior ... also a basketball and baseball letterman ... National Honor Society and Mu Alpha Theta math honor society

PERSONAL: Birthday is March 5 ... son of Dan and Cecilia Russell ... has one sibling, Graham ... father was a track and cross country All-American at Idaho State ... studying in the College of Engineering



# **PRINCE MICHEAL SAMMONS** 6-7 • 307 • Jr. • 2L Lagos, Nigeria/Blanchester, Ohio (Cincinnati Hills Christian)

2019: Reserve offensive lineman who battled injuries this season

2018: Reserve offensive lineman ... saw first action of season vs. Alabama State ... SEC Academic Honor Roll

2017: Saw first career action at Arkansas ... SEC Academic Honor Roll and Academic Top Tiger

2016: Redshirted ... SEC first-year Academic Honor Roll

**Business** 

HIGH SCHOOL: Impressive athlete who excelled on both sides of the ball ... 60 tackles, four sacks as a senior for Coach Eric Taylor ... Cincinnati Enquirer all-area ... Division V defensive player of year ... MaxPreps All-America as junior and senior ... top 25 prospect at his position by 247 Sports, ESPN, Rivals, Scout ... top 10 in Ohio by 247 Sports, ESPN ... USA Today all-state ... also played basketball ... talented soccer player

PERSONAL: Birthday is August 15 ... son of Brandon and Betsy Sammons ... native of Nigeria ... siblings are Ady, Sophia, Micah, Emma, Izuchukwu, Ikechukwu, Christopher, Chinonoso, Chukwuma, Chibuzor and Ogechukwu ... studying in the College of Business



**CORD SANDBERG** 6-3 • 229 • RFr. • RS Bradenton, Fla. (Manatee) University College

2019: Backup quarterback ... saw first action vs. Kent State ... 5-7 passing vs. Samford, with TD passes to Zach Farrar of 27 and 4 yards; also rushed for 31 yards

2018: Backup quarterback who arrived in August after a stint in minor league baseball ... saw first action vs. Alabama State, rushing for 35 yards and throwing a 22-yard pass to Cedric Chambers ... SEC first-year academic honor roll

BEFORE AUBURN: Played six seasons in the Philadelphia Phillies minor league system as an outfielder, posting a .243 career batting average and rising as high as Class AA ... 2015 minor league Gold Glove winner ... third-round pick of the Phillies in the 2013 draft out of Manatee (Fla.) High

HIGH SCHOOL: 2012 HTPreps Player of the Year and Class 7A State Player of the Year at Manatee High for Coach Joe Kinnan ... passed for 2,735 yards and 35 touchdowns with 1 int in 264 attempts ... also ran for 600 yards on 96 carries (6.25 avg.) with 10 TD ... for his three-year career, 572-786 (73%) for 7,829 yards with 79 TD, 11 int and rushed for 1,991 yards and 31 TD ... top 4% of class academically

PERSONAL: Birthday is January 2 ... son of Chuck and Kelsie Sandberg ... father played baseball at Florida and in the Red Sox organization ... has a brother, Chase, and a sister, Callee ... wife Haley played golf at Findlay ... studying in the University College ... also enjoys golf

SANDBERG'S CAREER PASSING STATS
---------------------------------

YEAR	G/GS	CMP	ATT	PCT	YDS	INT	TD	LP/OPPONENT
2018	1/0	1	1	100.0	22	0	0	22/Alabama State
2019	2/0	5	7	71.4	84	0	2	37/Samford
Total	3/0	6	8	75.0	106	0	2	37/Samford

# SANDBERG'S CAREER RUSHING STATS

YEAR	G/GS	NO	YDS	AVG	TD	LP/OPPONENT	
2018	1/0	3	35	11.7	0	15/Alabama State	
2019	2/0	6	31	5.2	0	15/Samford	
Total	3/0	9	66	7.3	0	15/Samford	

# SANDBERG'S CAREER GAME HIGH STATS

Completions 5	Samford	11/23/19
Pass Att 7	Samford	11/23/19
Pass Yds 84	Samford	11/23/19
Pass Long 37	Samford	11/23/19
Pass TD 2	Samford	11/23/19
Rush Att 6	Samford	11/23/19
Rush Yds35	Alabama St.	9/8/18
Rush Long 15	2x (last: Samford)	11/23/19)



# ANTHONY #5 SCHWARTZ WR 6-0 • 179 • So. • 1L

Pembroke Pines, Fla. (American Heritage)
Business

**2019:** Speedy sophomore who suffered a thumb injury during preseason ... 35 receptions for 391 yards on the season ... 13-yard reception from Nix vs. Kent State ... outran the defense on a 57-yard touchdown rush to cap the first drive of the win at Texas A&M ... 13-yard TD run and two catches for 67 yards vs. Mississippi State ... six receptions for 73 yards at Arkansas, with a 28-yard TD catch from Nix ... also had 30 yards rushing vs. the Razorbacks ... 3 receptions at LSU ... team-best nine tackles gained 89 yards vs. Ole Miss, with a long gain of 50 yards ... seven catches vs. Georgia gained 48 yards ... four receptions for 25 yards vs. Samford

**2018:** True freshman receiver ... scored seven touchdowns for season (5 rushing, 2 receiving) ... saw first career action vs. Washington .. against Alabama State, scored rushing (23 yds) and receiving (57 yds) TDs, gaining 117 all-purpose yards ... two receptions gained 37 yards vs. LSU ... 42-yard reception was long gain vs. Arkansas ... 6-yard touchdown run vs. Southern Miss ... 76-yard touchdown reception vs. Tennessee was Auburn's longest play of the season ... scored a touchdown recovering a fumble in the end zone at Ole Miss ... 9-yard rushing touchdown at Alabama along with three receptions ... 6-yard rushing TD and three catches for 50 yards vs. Purdue in Music City Bowl ... AD Honor Roll

HIGH SCHOOL: World-class sprinter and dynamic deep-play receiver ... helped the American Heritage Patriots to back-to-back Florida Class 5A state titles under Coach Patrick Surtain ... Under Armour All-American Game ... Rivals, 247Sports, ESPN four star ... No. 10 WR nationally by ESPN, No. 28 by 247Sports, No. 31 by Rivals ... No. 18 prospect in Florida according to ESPN and No. 25 by 247Sports ... Broward County track and field athlete of the year as a junior and an all-USA sprinter ... set a world youth record with a 10.15 100m in the 2017 Florida Relays ... 2018 Gatorade national boys' track and field athlete of the year ... won Florida state Class 2A 100m (10.07) and 200m (20.41) in record times ... at IAAF U20 world championships in Finland in July, 2018, took silver medal in 100m and gold medal in 4x100 relay

**PERSONAL:** Birthday is September 5 ... son of Jill Schwartz and Thomas Benjamin ... has two siblings, Kalani and Brandon ... studying in the College of Business

# SCHWARTZ'S CAREER RECEIVING STATS

YEAR	G/GS	NO	YDS	AVG	TD	LP/OPPONENT
2018	13/5	22	357	16.2	2	76/Tennessee
2019	12/4	35	389	11.1	1	50/Ole Miss
Total	25/9	57	746	13.1	3	76/Tennessee

# SCHWARTZ'S CAREER RUSHING STATS

YEAR	G/GS	NO	YDS	AVG	TD	LP/OPPONENT	
2018	13/5	27	211	7.8	5	23/Alabama State	
2019	11/3	11	118	10.7	2	57/Texas A&M	
Total	24/8	38	329	8.7	7	57/Texas A&M	

### SCHWARTZ'S CAREER GAME HIGH STATS

Receptions 9	Ole Miss	11/2/19
Rec. Yards 89	Ole Miss	11/2/19
Rec. Long 76	Tennessee	10/13/18
Rec. TD1	3x (last: Arkansas)	10/19/19
Rush Attempts 4	Liberty	11/17/18
Rush Yards 57	at Texas A&M	9/21/19
Rush Long 57	at Texas A&M	9/21/19
Rush TD 1	7x (last: Mississippi St.)	9/28/19

DITTE	OLIGITALIA	ILLU	100	/ W y.	10	10 100
9/1/18	vs. Washington	0	0	0.0	0	-
9/8/18	ALABAMA STATE	3	67	22.3	1	57
9/15/18	LSU	2	37	18.5	0	
9/22/18	* ARKANSAS	3	59	19.7	0	
9/29/18	SOUTHERN MISS	0	0	0.0	0	
10/6/18	at Mississippi State	0	0	0.0	0	
10/13/18	* TENNESSEE	2	83	41.5	1	76
10/20/18	* at Ole Miss	2	16	16.0	0	
11/3/18	* TEXAS A&M	1	4	4.0	0	
11/10/18	at Georgia	2	27	13.5	0	
11/17/18	LIBERTY	1	4	4.0	0	
11/24/18	at Alabama	3	10	3.3	0	
12/28/18	<ul> <li>vs. Purdue (Music City)</li> </ul>	3	50	16.7	0	
DATE	OPPONENT	REC	YDS	Avg.	TD	TD YDS
0104140	^	^	^	0.0	^	

SCHWARTZ'S GAME-BY-GAME RECEIVING STATS

OPPONENT	REC	YDS	Avg.	TD	TD YDS
vs. Oregon	0	0	0.0	0	
TULANE	0	0	0.0	0	
KENT STATE	1	13	13.0	0	
at Texas A&M	2	30	15.0	0	
MISSISSIPPI STATE	2	67	33.5	0	
at Florida	0	0	0.0	0	
* at Arkansas	6	73	12.2	1	28
at LSU	3	33	11.0	0	
* OLE MISS	9	89	9.9	0	
GEORGIA	7	48	6.9	0	
* SAMFORD	4	25	6.3	0	
* ALABAMA	1	13	13.0	0	
	vs. Oregon TULANE KENT STATE at Texas A&M MISSISPIPI STATE at Florida * at Arkansas at LSU * OLE MISS GEORGIA * SAMFORD	vs. Oregon 0 TULANE 0 KENT STATE 1 at Texas A&M 2 MISSISSIPPI STATE 2 at Florida 0 * at Arkansas 6 at LSU 3 * OLE MISS 9 GEORGIA 7 * SAMFORD 4	vs. Oregon 0 0 TULANE 0 0 KENT STATE 1 13 at Texas A&M 2 30 MISSISSIPPI STATE 2 67 at Florida 0 0 * at Arkansas 6 73 at LSU 3 33 * OLE MISS 9 89 GEORGIA 7 48 * SAMFORD 4 25	vs. Oregon 0 0 0.0 TULANE 0 0 0.0 KENT STATE 1 13 13.0 at Texas A&M 2 30 15.0 MISSISSIPPI STATE 2 67 33.5 at Florida 0 0 0.0 * at Arkansas 6 73 12.2 at LSU 3 33 11.0 * OLE MISS 9 89 9.9 GEORGIA 7 48 6.9 * SAMFORD 4 25 6.3	vs. Oregon         0         0         0.0         0           TULANE         0         0         0.0         0           KENT STATE         1         13         13.0         0           at Texas A&M         2         30         15.0         0           MISSISSIPPI STATE         2         67         33.5         0           at Florida         0         0         0.0         0           * at Arkansas         6         73         12.2         1           at LSU         3         33         11.0         0           CIE MISS         9         89         9.9         0           GEORGIA         7         48         6.9         0           * SAMFORD         4         25         6.3         0

# SCHWARTZ'S GAME-BY-GAME RUSHING STATS

DATE	OPPONENT	ATT	YDS	Avg.	TD	TD YDS
9/1/18	vs. Washington	0	0	0.0	0	
9/8/18	ALABAMA STATE	3	50	16.7	1	23
9/15/18	LSU	1	-6	-6.0	0	
9/22/18	* ARKANSAS	2	9	4.5	0	
9/29/18	SOUTHERN MISS	2	8	4.0	1	6
10/6/18	at Mississippi State	1	17	17.0	0	
10/13/18	* TENNESSEE	3	44	14.7	0	
10/20/18	* at Ole Miss	1	16	16.0	1	16
11/3/18	* TEXAS A&M	3	4	1.3	0	
11/10/18	at Georgia	0	0	0.0	0	
11/17/18	LIBERTY	4	37	9.3	0	
11/24/18	at Alabama	3	20	6.7	1	9
12/28/18	<ul> <li>vs. Purdue (Music City)</li> </ul>	4	12	3.0	1	6
DATE	OPPONENT	ATT	YDS	Avg.	TD	TD YDS
DATE 8/31/19	vs. Oregon	ATT 0	YDS 0	0.0	TD 0	TD YDS
8/31/19 9/7/19	vs. Oregon TULANE		0	0.0		TD YDS 
8/31/19 9/7/19 9/14/19	vs. Oregon TULANE KENT STATE	0	0 0 6	0.0 0.0 6.0		
8/31/19 9/7/19 9/14/19 9/21/19	vs. Oregon TULANE KENT STATE at Texas A&M	0 0 1 1	0 0 6 57	0.0 0.0 6.0 57.0	0	 57
8/31/19 9/7/19 9/14/19	vs. Oregon TULANE KENT STATE	0	0 0 6	0.0 0.0 6.0	0	
8/31/19 9/7/19 9/14/19 9/21/19	vs. Oregon TULANE KENT STATE at Texas A&M	0 0 1 1 3 1	0 0 6 57 25 -4	0.0 0.0 6.0 57.0 8.3 -4.0	0	 57
8/31/19 9/7/19 9/14/19 9/21/19 9/28/19	vs. Oregon TULANE KENT STATE at Texas A&M MISSISSIPPI STATE	0 0 1 1	0 0 6 57 25	0.0 0.0 6.0 57.0 8.3	0  0 1 1	 57
8/31/19 9/7/19 9/14/19 9/21/19 9/28/19 10/5/19 10/19/19 10/26/19	vs. Oregon TULANE KENT STATE at Texas A&M MISSISSIPPI STATE at Florida * at Arkansas at LSU	0 0 1 1 3 1	0 0 6 57 25 -4	0.0 0.0 6.0 57.0 8.3 -4.0 15.0	0  0 1 1 0	 57
8/31/19 9/7/19 9/14/19 9/21/19 9/28/19 10/5/19 10/19/19 10/26/19 11/2/19	vs. Oregon TULANE KENT STATE at Texas A&M MISSISSIPPI STATE at Florida * at Arkansas at LSU * OLE MISS	0 0 1 1 3 1 2	0 0 6 57 25 -4 30 0 4	0.0 0.0 6.0 57.0 8.3 -4.0 15.0 0.0 4.0	0  0 1 1 0 0	 57
8/31/19 9/7/19 9/14/19 9/21/19 9/28/19 10/5/19 10/19/19 10/26/19 11/2/19 11/16/19	vs. Oregon TULANE KENT STATE at Texas A&M MISSISSIPPI STATE at Florida * at Arkansas at LSU * OLE MISS GEORGIA	0 0 1 1 3 1 2 0 1	0 0 6 57 25 -4 30 0 4 -8	0.0 0.0 6.0 57.0 8.3 -4.0 15.0 0.0 4.0 -8.0	0  0 1 1 0 0	 57
8/31/19 9/7/19 9/14/19 9/21/19 9/28/19 10/5/19 10/19/19 10/26/19 11/2/19	vs. Oregon TULANE KENT STATE at Texas A&M MISSISSIPPI STATE at Florida * at Arkansas at LSU * OLE MISS	0 0 1 1 3 1 2	0 0 6 57 25 -4 30 0 4	0.0 0.0 6.0 57.0 8.3 -4.0 15.0 0.0 4.0	0  0 1 1 0 0 0	 57



**BAILEY** #66 **SHARP** 6-5 • 305 • Sr. • 3L Marietta, Ga. (Sprayberry) Education

2019: Backup left tackle ... also wears jersey #44 ... first career start came against Kent State ... knee injury requiring surgery suffered against Kent State had him out of action until the LSU game ... also a starter vs. Georgia

2018: Listed as the backup at left tackle ... saw first action of season vs. Alabama

2017: Backup at left tackle ... saw action in three games ... SEC Academic Honor Roll and Academic Top Tiger

2016: Reserve offensive lineman ... saw first career action vs. ULM ... played in three games ... SEC Academic Honor Roll

2015: Redshirted ... January enrollee ... Academic Top Tiger

HIGH SCHOOL: Offensive tackle who was team captain for Coach Billy Shackelford at Sprayberry High ... Under Armour All-America Game ... first team Class 5A all-state ... Marietta Daily Journal Dynamite Dozen ... Atlanta Journal-Constitution Super 75 ... Macon Telegraph Top 50 ... also a varsity wrestler for the Yellowjackets ... 247 Sports top 45 players in Georgia and top 45 offensive tackle prospects ... Scout lists him as a top 45 line prospect ... Rivals top 65 players in Georgia ... ESPN top 25 Georgia players ... PrepStar top 250

PERSONAL: Son of Joe and Stacey Sharp ... dad played football at Southern Miss ... has a brother, Logan ... birthday is August 13 ... received his bachelor's degree from the College of Education in December, 2018 ... AUConnect leader ... campus president of the Fellowship of Christian Athletes ... received the 2019 Hard-Fighting Soldier award from FCA



# **JASHAWN SHEFFIELD** 6-1 • 183 • Fr. • HS Brunswick, Ga. (Frederic Academy) **Business**

2019: True freshman wide receiver who saw his first game action against Samford HIGH SCHOOL: Exceptional athlete on both sides of the ball ... two interceptions, two fumble recoveries and 959 all-purpose yards as a senior for Coach Brandon Derrick and the Knights, helping them to the state championship ... Under Armour All-America Game ... GISA all-state and all-region 2-3A ... consensus four-star prospect at wide receiver ... rated as the No. 20 (ESPN), 28 (24/7), 38 (Rivals) overall recruit from the state of Georgia ... also a basketball and track and

**PERSONAL:** Birthday is November 30 ... son of Carla Bacon ... has two sisters, Mikayla and Ca'liyah ... studying in the College of Business at Auburn



# **JOHN SAMUEL SHENKER** 6-3 • 248 • So. • 1L Albany, Ga. (Colquitt County)

2019: Tight end who played in every game with four starts ... caught a 6-yard TD pass from Joey Gatewood at Texas A&M ... first start came at LSU

**Business** 

2018: Redshirt freshman tight end ... saw first career action vs. Washington ... 26-yard reception vs. Mississippi State ... first-quarter touchdown at Georgia on a 9-yard reception from JaTarvious Whitlow

2017: Redshirted ... Academic Top Tiger and SEC first-year academic honor roll HIGH SCHOOL: Versatile athlete for Coach Rush Propst and the Colquitt County High School Packers ... as a senior, had 30 receptions for 451 yards and two touchdowns ... a top 100 tight end according to 247 Sports and the third best tight end in Georgia via Scout ... first team all-state ... regional special teams player of year ... standout infielder on 2015 and 2016 state champion baseball teams at Deerfield-Windsor ... USA Baseball U17 national team development program roster

PERSONAL: Birthday is September 2 ... son of Tom and Melody Shenker ... father played football at Harding University ... has one brother, Garrison ... enjoys playing golf and fishing ... studying in the College of Business

# SHENKER'S CAREER RECEIVING STATS

YEAR	G/GS	NO	YDS	AVG	TD	LP/OPPONENT	
2018	13/0	3	40	13.3	1	26/Mississippi State	
2019	12/4	3	21	7.0	1	9/Tulane	
Total	25/4	6	61	10.2	2	26/Mississippi State	

# SHENKER'S CAREER GAME HIGH STATS

Receptions1	6x (last: at LSU)	10/26/19
Rec. Yards 26	at Mississippi St.	10/6/18
Rec. Long 26	at Mississippi St.	10/6/18
Rec. TD1	2x (last: at Texas A&M)	9/21/19

# SHENKER'S GAME-BY-GAME RECEIVING STATS

DATE	OPPONENT	REU	105	Avg.	עו	<u>8טץ עו</u>
9/1/18	vs. Washington	1	5	5.0	0	
9/8/18	ALABAMA STATE	0	0	0.0	0	
9/15/18	LSU		DI	D NOT PLA	Υ	
9/22/18	ARKANSAS	0	0	0.0	0	
9/29/18	SOUTHERN MISS	0	0	0.0	0	
10/6/18	at Mississippi State	1	26	26.0	0	
10/13/18	TENNESSEE	0	0	0.0	0	
10/20/18	at Ole Miss	0	0	0.0	0	
11/3/18	TEXAS A&M	0	0	0.0	0	
11/10/18	at Georgia	1	9	9.0	1	9
11/17/18	LIBERTY	0	0	0.0	0	
11/24/18	at Alabama	0	0	0.0	0	
12/28/18	vs. Purdue (Music City)	0	0	0.0	0	
DATE	OPPONENT	REC	YDS	Avg.	TD	TD YDS
8/31/19	vs. Oregon	0	0	0.0	0	
9/7/19	Tulane	1	9	9.0	0	
9/14/19	Kent State	0	0	0.0	0	
9/21/19	at Texas A&M	1	6	6.0	1	6
9/28/19	Mississippi St.	0	0	0.0	0	
10/5/19	at Florida	0	0	0.0	0	
10/19/19	at Arkansas	0	0	0.0	0	
10/26/19	* at LSU	1	6	6.0	0	
11/2/19	Ole Miss	0	0	0.0	0	
11/16/19	* Georgia	0	0	0.0	0	
11/23/19	* Samford	0	0	0.0	0	
11/30/19	* Alabama	0	0	0.0	0	

# <u>Player Bios</u>



# SAM DB

# **SHERROD**

5-11 • 194 • Jr. • 1L

Birmingham, Ala. (Briarwood Christian) **Business** 

2019: Senior safety who saw first game action of season against Kent State

2018: Reserve safety ... first career action came against Alabama State ... SEC Academic Honor Roll and AD Honor Roll

2017: Did not see any game action ... SEC Academic Honor Roll and Academic Top Tiger

2016: Did not see action ... SEC first-year Academic Honor Roll

HIGH SCHOOL: Team captain for Coach Fred Yancey at Briarwood Christian ... won the leadership award for the school ... also played lacrosse

PERSONAL: Birthday is August 8 ... son of David and Veronica Sherrod ... has two siblings, Andrew and Ellie ... Eagle Scout ... studying in the College of Business



# **JAMIEN SHERWOOD** DB

6-2 • 204 • So. • 1L Jensen Beach, Fla. (Jensen Beach) **Business** 

**2019:** Reserve safety ... pair of tackles vs. Oregon ... two tackles vs. Kent State ... career-best 5 tackles at Texas A&M ... tackle, 2 PBU vs. Mississippi State ... 2 tackles at Florida ... team-high 5 tackles, TFL at Arkansas ... first start came at LSU, where he recorded 10 tackles and a fumble recovery ... 6 tackles, TFL against Ole Miss ... 3 tackles, TFL vs. Georgia ... ejected for targeting vs. Samford ... 2 tackles in Iron

2018: Defender who enrolled in January ... true freshman who recorded 23 tackles, 1.5 sacks, 3 PBU for season ... saw first game action at strong safety vs. Washington ... interception, four tackles against Alabama State ... three tackles vs. Arkansas ... two solo stops vs. Southern Miss ... 10-yard sack and three tackles at Ole Miss ... two solo tackles at Georgia ... three tackles and a half-sack at Alabama

HIGH SCHOOL: Terrific safety prospect ... TCPalm all-area defensive player of the year finalist with 71 tackles and three interceptions as a senior ... high school coach was Tim Caffey ... Offense-Defense All-American Bowl ... nominated for U.S. Army All-American Bowl ... all-state and all-area ... ESPN, Rivals, 247Sports four star ... also a track and field letterman in the sprints and enjoys playing basketball

PERSONAL: Birthday is January 12 ... son of Venetia Johnson and David Sherwood ... has five siblings: Jordan, Jarrard, Jazmyne, David and Delisha ... enrolled in the College of Business

# SHERWOOD'S CAREER DEFENSIVE STATS

YEAR	G/GS	TT	UT	ΑT	TFL-YDS	QBS-YDS	FF/FR	PD	I/YDS	
2018	13/0	23	12	11	1.5-15	1.5-15	0/0	4	1/0	
2019	12/2	42	21	21	4.0-11	0.0-0	0/1	5	0/0	
Total	25/0	65	33	32	5 5-26	1 5-15	0/1	a	1/0	

# SHERWOOD'S CAREER GAME HIGH STATS

Tackles10	at LSU	10/26/19
TFL1.0	5x (last: Samford)	11/23/19
Sacks1.0	at Ole Miss	10/20/18
INT1	Alabama St.	9/8/18
PRII 2	3v (last: at LSII)	10/26/19

# SHERWOOD'S GAME-BY-GAME DEFENSIVE STATS

DATE	OPPONENT		UT	AT	PD	INT-YDS
9/1/18	vs. Washington	0	0	0	0	0-0
9/8/18	ALABAMA STATE	4	2	2	1	1-0
9/15/18	LSU	1	0	1	0	0-0
9/22/18	ARKANSAS	3	2	1	1	0-0
9/29/18	SOUTHERN MISS	2	2	0	0	0-0
10/6/18	at Mississippi State	1	0	1	1	0-0
10/13/18	TENNESSEE	0	0	0	0	0-0
10/20/18	at Ole Miss	3	1	2	0	0-0
11/3/18	TEXAS A&M	1	1	0	0	0-0
11/10/18	at Georgia	2	2	0	0	0-0
11/17/18	LIBERTY	1	0	1	0	0-0
11/24/18	at Alabama	3	1	2	0	0-0
12/28/18	vs. Purdue (Music City)	2	1	1	0	0-0
DATE	OPPONENT	TT	UT	AT	PD	INT-YDS
8/31/19	vs. Oregon	TT 2	1	<u>AT</u> 1	0	0-0
8/31/19 9/7/19	vs. Oregon TULANE	2	1	1 1	0	0-0 0-0
8/31/19 9/7/19 9/14/19	vs. Oregon TULANE KENT STATE	2 1 2	1 0 0	1 1 2	0 0 0	0-0 0-0 0-0
8/31/19 9/7/19 9/14/19 9/21/19	vs. Oregon TULANE KENT STATE at Texas A&M	2	1	1 1	0 0 0	0-0 0-0 0-0 0-0
8/31/19 9/7/19 9/14/19 9/21/19 9/28/19	vs. Oregon TULANE KENT STATE at Texas A&M MISSISSIPPI STATE	2 1 2 5 1	1 0 0	1 1 2	0 0 0 0 2	0-0 0-0 0-0 0-0 0-0
8/31/19 9/7/19 9/14/19 9/21/19 9/28/19 10/5/19	vs. Oregon TULANE KENT STATE at Texas A&M MISSISSIPPI STATE at Florida	2 1 2 5 1 2	1 0 0 2 1	1 1 2 3 0 1	0 0 0	0-0 0-0 0-0 0-0 0-0 0-0
8/31/19 9/7/19 9/14/19 9/21/19 9/28/19 10/5/19 10/19/19	vs. Oregon TULANE KENT STATE at Texas A&M MISSISSIPPI STATE at Florida at Arkansas	2 1 2 5 1 2 5	1 0 0 2 1 1 2	1 1 2 3 0 1 3	0 0 0 0 2 0	0-0 0-0 0-0 0-0 0-0 0-0 0-0
8/31/19 9/7/19 9/14/19 9/21/19 9/28/19 10/5/19 10/19/19 10/26/19	vs. Oregon TULANE KENT STATE at Texas A&M MISSISSIPPI STATE at Florida at Arkansas * at LSU	2 1 2 5 1 2 5 10	1 0 0 2 1 1 2 3	1 1 2 3 0 1	0 0 0 0 2 0 1 2	0-0 0-0 0-0 0-0 0-0 0-0 0-0 0-0
8/31/19 9/7/19 9/14/19 9/21/19 9/28/19 10/5/19 10/5/19 10/26/19 11/2/19	vs. Oregon TULANE KENT STATE at Texas A&M MISSISSIPPI STATE at Florida at Arkansas  * at LSU  * OLE MISS	2 1 2 5 1 2 5 10 6	1 0 0 2 1 1 2 3 5	1 1 2 3 0 1 3	0 0 0 0 2 0	0-0 0-0 0-0 0-0 0-0 0-0 0-0 0-0
8/31/19 9/7/19 9/14/19 9/24/19 9/28/19 9/28/19 10/5/19 10/26/19 11/2/19 11/16/19	vs. Oregon TULANE KENT STATE at Texas A&M MISSISSIPPI STATE at Florida at Arkansas * at LSU * OLE MISS GEORGIA	2 1 2 5 1 2 5 10 6 3	1 0 0 2 1 1 2 3 5 2	1 1 2 3 0 1 3 7 1	0 0 0 0 2 0 1 2 0	0-0 0-0 0-0 0-0 0-0 0-0 0-0 0-0 0-0
8/31/19 9/7/19 9/14/19 9/21/19 9/28/19 10/5/19 10/6/19 11/2/19 11/6/19 11/23/19	vs. Oregon TULANE KENT STATE at Texas A&M MISSISSIPPI STATE at Florida at Arkansas * at LSU * OLE MISS GEORGIA SAMFORD	2 1 2 5 1 2 5 10 6 3 3	1 0 0 2 1 1 2 3 5	1 1 2 3 0 1 3	0 0 0 0 2 0 1 2 0 0	0-0 0-0 0-0 0-0 0-0 0-0 0-0 0-0 0-0 0-0
8/31/19 9/7/19 9/14/19 9/24/19 9/28/19 9/28/19 10/5/19 10/26/19 11/2/19 11/16/19	vs. Oregon TULANE KENT STATE at Texas A&M MISSISSIPPI STATE at Florida at Arkansas * at LSU * OLE MISS GEORGIA	2 1 2 5 1 2 5 10 6 3	1 0 0 2 1 1 2 3 5 2	1 1 2 3 0 1 3 7 1	0 0 0 0 2 0 1 2 0	0-0 0-0 0-0 0-0 0-0 0-0 0-0 0-0 0-0



# **SHAUN SHIVERS**

5-7 • 179 • So. • 1L

Ft. Lauderdale, Fla. (Chaminade-Madonna) Business

2019: Speedy tailback ... also a kick returner ... 277 yards rushing for the season ... 102 yards rushing on 12 carries vs. Kent State ... 6-yard TD run at Arkansas ... 22 yards rushing and a 27-yard kickoff return at LSU ... leading rusher vs. Samford, gaining 55 yards on nine carries with a 4-yard TD run ... 11-yard touchdown run in fourth quarter of the Iron Bowl

2018: True freshman in the tailback rotation ... 371 yards rushing on 70 carries for season with three scores ... rushed for 117 yards in 13 carries vs. Alabama State, all in the second half, scoring on a 2-yard TD run ... starter against LSU, scoring on a 7-yard rush ... gained 45 yards on 10 carries at Ole Miss ... leading rusher at Georgia with 43 yards on four carries ... 45 yards rushing vs. Liberty, with a 25-yard TD run ... 33 yards rushing vs. Purdue in Music City Bowl

HIGH SCHOOL: Electric all-purpose back from Chaminade-Madonna Prep ... led the Lions to the Florida Class 3A state championships ... high school coach was Dameon Jones ... rushed for more than 6,000 yards in his prep career ... all-Broward offensive player of year ... ESPN, Rivals, 247Sports four star ... one of the fastest prep sprinters in the nation, running the 100m in 10.29 and the 200m in 20.81

PERSONAL: Birthday is July 20 ... son of Joy McIntyre ... has a sister, Shankeise, and a brother, Marcus ... cousin Harry Adams was an All-America sprinter at Auburn ... studying in the College of Business

# SHIVERS' CAREER RUSHING STATS

YEAR	G/GS	NO	YDS	AVG	TD	LP/OPPONENT	
2018	13/1	70	371	5.3	3	30/Georgia	
2019	11/2	52	277	5.3	3	27/Kent State	
Total	24/3	122	648	5.3	6	30/Georgia	

## SHIVERS' CAREER RECEIVING STATS

YEAR	G/GS	NO	YDS	AVG	TD	LP/OPPONENT
2018	13/1	2	-8	-4.0	0	-2/Tennessee
2019	11/2	4	1	0.3	0	3/Samford
Total	24/3	6	-7	-1.2	0	3/Samford

# SHIVERS' CAREER GAME HIGH STATS

Rush Attempts 13	Alabama St.	9/8/18
Rush Yards117	Alabama St.	9/8/18
Rush Long 30	at Georgia	11/10/18
Rush TD 1	6x (last: Alabama)	11/30/19
Receptions1	6x (last: Alabama)	11/30/19
Rec. Yards3	Samford	11/23/19
Rec. Long3	Samford	11/23/19
KO Returns2	Alabama	11/30/19
KOR Yards 27	at LSU	10/26/19
KOR Long 27	at I SII	10/26/19

### SHIVERS' GAME-BY-GAME RUSHING STATS

	OIII I EIG GIII II EI	0111		0111	110011	110
DATE	OPPONENT	ATT	YDS	Avg.	TD	TD YDS
9/1/18	vs. Washington	1	7	7.0	0	
9/8/18	ALABAMA STATE	13	117	9.0	1	2
9/15/18	* LSU	7	25	3.6	1	7
9/22/18	ARKANSAS	2	1	0.5	0	
9/29/18	SOUTHERN MISS	2	1	0.5	0	
10/6/18	at Mississippi State	1	8	8.0	0	
10/13/18	TENNESSEE	1	8	8.0	0	
10/20/18	at Ole Miss	10	45	4.5	0	
11/3/18	TEXAS A&M	2	11	5.5	0	
11/10/18	at Georgia	4	43	10.8	0	
11/17/18	LIBERTY	6	45	7.5	1	25
11/24/18	at Alabama	10	27	2.7	0	
12/28/18	vs. Purdue (Music City)	11	33	3.0	0	
DATE	OPPONENT	ATT	YDS	Avg.	TD	TD YDS
8/31/19	* vs. Oregon	4	2	0.5	0	
9/7/19	TULANE	1	4	4.0	0	
9/14/19	KENT STATE	12	102	8.5	0	
9/21/19	* at Texas A&M	6	14	2.3	0	
9/28/19	MISSISSIPPI STATE	4	22	5.5	0	
10/5/19	at Florida	DI	D NOT F	PLAY		
10/19/19	at Arkansas	5	28	5.6	1	6
10/26/19	at LSU	4	22	5.5	0	
11/2/19	OLE MISS	5	14	2.8	0	
11/16/19	GEORGIA	1	3	3.0	0	
11/23/19	SAMFORD	9	55	6.1	1	4
11/30/19	ALABAMA	1	11	11.0	1	11



# **JAYLIN SIMPSON** 6-0 • 162 • Fr. • HS Brunswick, Ga. (Frederic Academy) **Business**

**2019:** True freshman safety who played in four games ... two tackles for season HIGH SCHOOL: Talented defender who projects as a safety ... 48 tackles, four interceptions as a senior for Coach Brandon Derrick's Knights at Frederica Academy, helping them to the state championship ... GISA all-state and all-region 2-3A ... consensus four-star recruit ... PrepStar All-America ... state high jump champion and a basketball and baseball letterman

PERSONAL: Birthday is March 17 ... son of Thaquanna Cannon ... has two siblings, Shakira and Lync ... a battle rapper ... studying in the College of Business at Auburn



# **ARRYN SIPOSS** 6-3 • 212 • Jr. • 1L

Melbourne, Australia (Hallam Senior) Education

2019: Returning starter at punter ... averaging 43.8 yds on 57 punts for the season ... also serves as the backup holder ... six punts averaged 45.0 yards vs. Oregon ... 43.8 average on eight punts at Texas A&M with long of 54 ... 8 punts averaged 40.8 yds at Florida ... career-high 10 punts at LSU with a season long of 55 ... averaged 45.1 ypk on seven punts vs. Georgia, with 3 of 50+ and 3 landing inside the 20 ... Ray Guy Award weekly Ray's 8 (Texas A&M) ... Preseason: All-America 2nd team (PFF); Ray Guy Award watch list; All-SEC 2nd team (Athlon, Phil Steele), 3rd team (SEC media)

2018: Punter getting his first experience with American football ... honorable mention All-America (Pro Football Focus)  $\dots$  earned the starting job before the Alabama State game ... averaged 44.2 yards per kick for the season (18th nationally), with 23-56 fair caught and 17 inside the 20 ... 10 kicks of 50+ ... long punt is 60 yards vs. Arkansas  $\dots$  three kicks of 50+ in Texas A&M win  $\dots$  two 50-yard punts

BEFORE AUBURN: Punter who trained with Pro Kick Australia and Coach Nathan Chapman  $\dots$  played five seasons of professional football with St. Kilda in the Australian Football League, scoring 22 career goals ... graduate of Hallam Senior Secondary College in Hallam, Victoria ... captained his high school team

PERSONAL: Birthday is November 25 ... son of Attila and Meredith Siposs ... has a sister, Vanessa, and a brother, Tom ... married to Rachael Green ... studying in the College of Education ... enjoys playing golf

# SIPOSS'S CAREER PUNTING STATS

YEAR	G	NO	YDS	AVG	TB	FC	120	50+	LP/OPPONENT
2018	13	56	2476	44.2	4	23	17	10	60/Arkansas
2019	12	57	2498	43.8	2	26	15	10	55/LSU
Total	25	113	4974	44.0	6	49	32	20	60/Arkansas

# SIPOSS' CAREER GAME HIGH STATS

Punts 10	at LSU	10/26/19
Punt Avg 48.2	! Texas A&M	11/3/18
Long Punt 60	Arkansas	9/22/18
Inside 20 3	2x (last: Georgia)	11/16/19

# SIPOSS' GAME-BY-GAME PUNTING STATS

DATE	OPPONENT	NO	YDS	AVG	IN20	Long
9/1/18	vs. Washington	2	87	43.5	0	47
9/8/18	ALABAMA STATE	2	76	38.0	1	40
9/15/18	LSU	5	235	47.0	1	55
9/22/18	ARKANSAS	5	236	47.2	2	60
9/29/18	SOUTHERN MISS	8	353	44.1	2	53
10/6/18	at Mississippi State	3	141	47.0	1	49
10/13/18	TENNESSEE	3	133	44.3	1	46
10/20/18	at Ole Miss	3	134	44.7	2	47
11/3/18	TEXAS A&M	8	386	48.2	1	54
11/10/18	at Georgia	6	242	40.3	2	44
11/17/18	LIBERTY	3	122	40.7	2	44
11/24/18	at Alabama	7	282	40.3	2	50
12/28/18	vs. Purdue (Music City)	1	49	49.0	0	4
DATE	OPPONENT	NO	YDS	AVG	IN20	Long
DATE 8/31/19	OPPONENT vs. Oregon	NO 6	YDS 270	AVG 45.0	IN20 2	Long 49
8/31/19	vs. Oregon	6	270	45.0	2	49
8/31/19 9/7/19	vs. Oregon TULANE	6 6	270 263	45.0 43.8	2	49 49
8/31/19 9/7/19 9/14/19	vs. Oregon TULANE KENT STATE	6 6 1	270 263 41	45.0 43.8 41.0	2 0 0	49 49 41
8/31/19 9/7/19 9/14/19 9/21/19	vs. Oregon TULANE KENT STATE at Texas A&M	6 6 1 8 1 8	270 263 41 350	45.0 43.8 41.0 43.8	2 0 0 1	49 49 41 54
8/31/19 9/7/19 9/14/19 9/21/19 9/28/19	vs. Oregon TULANE KENT STATE at Texas A&M MISSISSIPPI STATE	6 6 1 8 1	270 263 41 350 43	45.0 43.8 41.0 43.8 43.0	2 0 0 1 0	49 49 41 54 43
8/31/19 9/7/19 9/14/19 9/21/19 9/28/19 10/5/19	vs. Oregon TULANE KENT STATE at Texas A&M MISSISSIPPI STATE at Florida	6 6 1 8 1 8	270 263 41 350 43 326	45.0 43.8 41.0 43.8 43.0 40.8	2 0 0 1 0 1 1 3	49 49 41 54 43
8/31/19 9/7/19 9/14/19 9/21/19 9/28/19 10/5/19 10/19/19	vs. Oregon TULANE KENT STATE at Texas A&M MISSISSIPPI STATE at Florida at Arkansas	6 6 1 8 1 8 2	270 263 41 350 43 326 94	45.0 43.8 41.0 43.8 43.0 40.8 47.0	2 0 0 1 0 1 1 3 2	49 49 41 54 43 47 48
8/31/19 9/7/19 9/14/19 9/21/19 9/28/19 10/5/19 10/19/19 10/26/19	vs. Oregon TULANE KENT STATE at Texas A&M MISSISSIPPI STATE at Florida at Arkansas at LSU	6 6 1 8 1 8 2 10 3 7	270 263 41 350 43 326 94 462	45.0 43.8 41.0 43.8 43.0 40.8 47.0 46.2	2 0 0 1 0 1 1 3	49 49 41 54 43 47 48 55
8/31/19 9/7/19 9/14/19 9/21/19 9/28/19 10/5/19 10/19/19 10/26/19 11/2/19	vs. Oregon TULANE KENT STATE at Texas A&M MISSISSIPPI STATE at Florida at Arkansas at LSU OLE MISS	6 6 1 8 1 8 2 10 3	270 263 41 350 43 326 94 462 114	45.0 43.8 41.0 43.8 43.0 40.8 47.0 46.2 38.0	2 0 0 1 0 1 1 3 2	49 49 41 54 43 47 48 55 44
8/31/19 9/7/19 9/14/19 9/21/19 9/28/19 10/5/19 10/19/19 10/26/19 11/2/19	vs. Oregon TULANE KENT STATE at Texas A&M MISSISSIPPI STATE at Florida at Arkansas at LSU OLE MISS GEORGIA	6 6 1 8 1 8 2 10 3 7	270 263 41 350 43 326 94 462 114 316	45.0 43.8 41.0 43.8 43.0 40.8 47.0 46.2 38.0 45.1	2 0 0 1 0 1 1 3 2 3	49 49 41 54 43 47 48 55 44 52



CLARKE #53
SMITH LS
6-3 • 231 • Jr. • 1L
Leeds, Ala. (Leeds)
Engineering

**2019:** Backup long snapper ... has become the regular punt snapper with the injury to Bill Taylor at LSU ... played in four games

2018: Back-up long snapper ... saw first career action vs. Alabama State

2017: Did not see any game action

2016: Did not see any game action ... SEC first-year Academic Honor Roll

HIGH SCHOOL: Back-to-back state champions (2014 & 2015) under Coach Keith Etheredge at Leeds High ... three time region champion ... also played golf, basketball, baseball and track and field ... member of National Honor Society, Quill and Scroll, Mu Alpha Theta ... student ambassador at Leeds

**PERSONAL**: Birthday is April 8 ... son of Anita Carlisle and stepson of Vic Williams ... has two sisters, Whitney and Hannah ... sister Whitney and cousin Carlisle were collegiate athletes ... studying in the College of Engineering ... AUConnect leader



FLI #12
STOVE WR
6-0 • 188 • Jr. • 2L
Niceville, Fla. (Niceville)
University

2019: Veteran receiver returning from knee injury that forced him to redshirt 2018 season ... 36 catches for 310 yards this season with three TD catches ... 11-yard TD catch in third quarter from Bo Nix was one of three receptions vs. Oregon, along with a 36-yard rush ... 7 catches vs. Tulane and scored on a 4-yd TD run ... 49-yard touchdown catch from Nix was one of six receptions vs. Kent State ... 27-yard reception vs. Mississippi State ... two catches for 14 yards at Florida ... two catches at LSU ... five receptions gained 44 yards vs. Ole Miss ... three receptions gained 20 yards vs. Georgia, with a 3-yard TD catch ... four receptions gained 31 yards in Iron Bowl

**2018:** Veteran receiver recovering from spring ACL injury  $\dots$  5-yard reception vs. LSU  $\dots$  returned to action at Alabama with two receptions

2017: In the mix among the starting wide receivers ... 29 receptions for season ... three receptions against Georgia Southern for 22 yards ... four catches gained 45 yards vs. Mercer ... gained 56 yards rushing on three carries at Missouri ... 105 all-purpose yards vs. Mississippi State, with a 30-yard run and receptions of 57 and 18 yards ... three catches vs. Ole Miss ... three catches at Arkansas and a 45-yard rush, his longest of the season ... four catches gained 40 yards at Texas A&M, where he scored on a 4-yard rush ... four catches and rushed for 55 yards on four carries vs. Georgia ... 26-yard reception in SEC championship ... scored on a 7-yard run vs. UCF in Peach Bowl

**2016:** Appeared in 12 games as a true freshman with six starts ... 23 receptions for 224 yards for season ... 23 catches are sixth most by an Auburn freshman alltime ... saw first action against Arkansas State ... gained 20 yards on two catches vs. ULM ... 78-yard TD run on first play of Arkansas game was 16th-longest run in AU history and third-longest by a freshman ... finished with 94 yards on three carries against the Razorbacks ... five catches for 37 yards at Ole Miss ... two receptions vs. Vanderbilt and at Georgia ... had three receptions against Alabama  $A\&M \dots 55$ -yard reception from John Franklin III at Alabama was Auburn's longest completion of the regular season ... team-best four receptions in Sugar Bowl against Oklahoma for 39 yards

HIGH SCHOOL: Elusive receiver with career receiving totals of 1,878 yards on

136 catches with 22 TD for Coach John Hicks at Niceville High, helping the Eagles to the regional finals ... 978 all-purpose yards and 11 TD as a senior ... Under Armour All-America Game ... first team Class 6A all-state and NWF Daily News all-area and Dandy Dozen ... Rivals and ESPN rate him among top 15 WR prospects ... also a track letterman

**PERSONAL**: Birthday is January 21 ... son of Langston and Felicia Stove ... has two brothers, Zac and Jon ... musician who plays several instruments ... studying in the University College

### STOVE'S CAREER RECEIVING STATS

YEAR	G/GS	NO	YDS	AVG	TD	LP/OPPONENT	
2016	12/6	23	224	9.7	0	55/Alabama	
2017	14/6	29	265	9.1	0	57/Mississippi St	
2018	3/1	3	17	5.7	0	8/Alabama	
2019	12/8	36	310	8.6	3	49/Kent State	_
Total	41/21	91	816	9.0	3	57/Mississippi St	

### STOVE'S CAREER RUSHING STATS

YEAR	G/GS	NO	YDS	AVG	TD	LP/OPPONENT	
2016	12/6	11	131	11.9	1	78/Arkansas	
2017	14/6	30	315	10.5	2	45/Arkansas	
2018	3/1	0	0	0.0	0	-	
2019	12/8	7	57	8.1	1	36/Oregon	
Total	41/21	48	503	10.5	4	78/Arkansas	

### STOVE'S CAREER GAME HIGH STATS

Rush Attempts3	2x (last: vs. UCF)	1/1/18
Rush Yds94	Arkansas	10/22/16
Rush Long78	Arkansas	10/22/16
Rush TD1	4x (last: Tulane)	9/7/19
Receptions6	Kent State	9/14/19
Rec. Yds88	Kent State	9/14/19
Rec. Long57	Mississippi State	9/30/17
A-P Yards 106	Arkansas	10/22/16

# STOVE'S GAME-BY-GAME RECEIVING STATS

	0101	L 5 GIIIIL DI	GILIVII	J I(L)	CLIVIII		110
DATE		OPPONENT	REC	YDS	Avg.	TD	TD YDS
9/3/16		CLEMSON		D	ID NOT PLAY		
9/10/16		ARKANSAS STATE	0	0	0.0	0	
9/17/16		TEXAS A&M	0	0	0.0	0	
9/24/16		LSU	0	0	0.0	0	
10/1/16		ULM	2	20	10.0	0	
10/8/16		at Mississippi State	0	0	0.0	0	
10/22/16	*	ARKANSAS	1	12	12.0	0	
10/29/16	*	at Ole Miss	5	37	7.4	0	
11/5/16		VANDERBILT	2	9	4.5	0	
11/12/16	*	at Georgia	2	13	6.5	0	
11/19/16	*	ALABAMA A&M	3	7	2.3	0	
11/26/16	*	at Alabama	4	87	21.8	0	
1/2/17	*	vs. Oklahoma (Sugar)	4	39	9.8	0	
		( 0 . /					
DATE		OPPONENT	REC	YDS	Avg.	TD	TD YDS
9/2/17	*	GA SOUTHERN	3	22	7.3	0	
9/9/17	*	at Clemson	0	0	0.0	0	
9/16/17		MERCER	4	45	11.3	0	
9/23/17		at Missouri	1	3	3.0	0	
9/30/17		MISSISSIPPI STATE	2	75	37.5	0	
10/7/17	*	OLE MISS	3	17	5.7	0	
10/14/17		at LSU	0	0	0.0	0	
10/21/17		at Arkansas	3	6	2.0	0	
11/4/17		at Texas A&M	4	40	10.0	0	
11/11/17	*	GEORGIA	4	14	3.5	0	
11/18/17	*	ULM	2	16	8.0	0	
11/25/17		ALABAMA	1	0	0	0	
12/2/17	*	vs. Georgia (SEC)	1	26	26.0	0	
1/1/18		vs. UCF (Peach)	1	1	1.0	0	
		( ,					
DATE		OPPONENT	REC	YDS	Avg.	TD	TD YDS
9/1/18		vs. Washington		D	ID NOT PLAY		
9/8/18		ALABAMA STATE	0	0	0.0	0	
9/15/18	*	LSU	1	5	5.0	0	
9/22/18		ARKANSAS		-	ID NOT PLAY	•	
9/29/18		SOUTHERN MISS			ID NOT PLAY		
10/3/18		at Mississippi State			ID NOT PLAY		
10/0/10		at imoolooippi otato		D	ID NOT LAT		

# <u>Player Bios</u>

10/13/18 10/20/18 11/3/18 11/10/18 11/17/18 11/24/18	TENNESSEE at Ole Miss TEXAS A&M at Georgia LIBERTY at Alabama	2	DI DI	ID NOT PI ID NOT PI ID NOT PI ID NOT PI ID NOT PI 6.0	LAY LAY LAY	-
DATE	OPPONENT	REC	YDS	Avg.	TD	TD YDS
8/31/19	* vs. Oregon	3	18	6.0	1	11
9/7/19	* TULANE	7	27	3.9	0	
9/14/19	* KENT STATE	6	88	14.7	1	49
9/21/19	* at Texas A&M	1	17	17.0	0	
9/28/19	* MISSISSIPPI STATE	1	27	27.0	0	
10/5/19	* at Florida	2	14	7.0	0	
10/19/19	at Arkansas	0	0	0.0	0	
10/26/19	* at LSU	2	12	6.0	0	
11/2/19	OLE MISS	5	44	8.8	0	
11/16/19	* GEORGIA	3	20	6.7	1	3
11/23/19	SAMFORD	2	12	6.0	0	
11/30/19	ALABAMA	4	31	7.8	0	

# STOVE'S CAME-RV-CAME DIISHING STATS

STOVE'S GAME-BY	-GAM	E RU	JSHIN	NG STA	TS
OPPONENT		YDS	Avg.	TD	TD YDS
CLEMSON		DI	D NOT PL	AY	
ARKANSAS STATE	0	0	0.0	0	
TEXAS A&M		0	0.0	0	
LSU		0	0.0	0	
ULM		20	10.0	0	
at Mississippi State	0	0	0.0	0	
* ARKANSAS	3	94	31.3	1	78
* at Ole Miss	1	-2	-2.0	0	
VANDERBILT	1	-1	-1.0	0	
* at Georgia	1	12	12.0	0	
ALADAIVIA AQIVI		0	0.0	0	
at Alaballia		0		0	
* vs. Oklahoma (Sugar)	2	8	4.0	0	-
OPPONENT	ATT	YDS	Ava.	TD	TD YDS
				0	
	1				
	0				
					4
	2				
				-	
					7
vs. oor (readil)	3	20	1.1	'	,
OPPONENT	ATT	YDS	Avg.	TD	TD YDS
				-	-
IULANL				-	4
NEINI SIAIE					
at 16xas Axivi					
WIGGIGGIFFIGIATE					
at Lou					
		-		-	-
			0.0		-
ALABAMA	0	0	0.0	0	
	OPPONENT CLEMSON ARKANSAS STATE TEXAS A&M LSU ULM at Mississippi State * ARKANSAS * at Ole Miss VANDERBILT * at Georgia * ALABAMA A&M * at Alabama * vs. Oklahoma (Sugar)  OPPONENT * GA SOUTHERN * at Clemson MERCER at Missouri MISSISSIPPI STATE * OLE MISS at LSU at Arkansas at Texas A&M * GEORGIA * ULM ALABAMA * vs. Georgia (SEC) vs. UCF (Peach)	OPPONENT         ATT           CLEMSON         ARKANSAS STATE         0           ARKANSAS STATE         0         1           TEXAS A&M         0         1           ULM         2         at Mississispipi State         0           * ARKANSAS         3         3           * at Ole Miss         1         VANDERBILT         1           * at Georgia         1         1           * ALABAMA A&M         0         0           * at ALABAMA A&M         0         2           OPPONENT         ATT         4           * GA SOUTHERN         2         2           * at Clemson         1         MERCER         0           at Missouri         3         3         MISSISSIPPI STATE         1           * OLE MISS         2         at LSU         3           at Arkansas         1         at Texas A&M         3           * GEORGIA         4         ULM         2           * ALABAMA         2         * vs. Georgia (SEC)         3           vs. UCF (Peach)         3         vs. UCF (Peach)         3           * OPPONENT         ATT         * vs. Oregon         1	OPPONENT         ATT         YDS           CLEMSON         DI           ARKANSAS STATE         0         0           TEXAS A&M         0         0           LSU         1         0           ULM         2         20           at Mississispipi State         0         0           * ARKANSAS         3         94           * at Ole Miss         1         -2           VANDERBILT         1         -1           * at Georgia         1         12           * ALABAMA A&M         0         0           * at Alabama         0         0           * vs. Oklahoma (Sugar)         2         8           OPPONENT         ATT         YDS           * GA SOUTHERN         2         7           * at Clemson         1         6           MERCER         0         0           at Missouri         3         56           MISSISSIPPI STATE         1         30           * OLE MISS         2         36           at LSU         3         15           at Arkansas         1         45           at Texas A&M         3         <	OPPONENT         ATT         YDS         Avg.           CLEMSON         DID NOT PL           ARKANSAS STATE         0         0         0.0           TEXAS A&M         0         0         0.0           LSU         1         0         0.0           ULM         2         20         10.0           at Mississippi State         0         0         0.0           * ARKANSAS         3         94         31.3           * at Ole Miss         1         -2         -2.0           VANDERBILT         1         -1         -1.0           * at Georgia         1         12         12.0           * ALABAMA A&M         0         0         0.0           * at Alabama         0         0         0.0           * vs. Oklahoma (Sugar)         2         8         4.0           OPPONENT         ATT         YDS         Avg.           * GA SOUTHERN         2         7         3.5           * at Clemson         1         6         6.0           MERCER         0         0         0.0           at Missouri         3         15         5.0	CLEMSON



# **KAMERON STUTTS** 6-4 • 320 • RFr. • RS Killen, Ala. (Brooks) Education

2019: Reserve offensive lineman who has played in 11 games

2018: Freshman offensive lineman ... saw first career action vs. Alabama State

HIGH SCHOOL: Agile offensive line prospect who helped the Brooks Lions to the Alabama state Class 5A playoffs ... high school coach was Brad Black ... Mr. Football finalist and Lauderdale County athlete of the year ... two-year first team all-state and super all-state as a senior ... Alabama-Mississippi All-Star Game ... two-year Times-Daily all-area in football and track and field ... ESPN, Rivals, 247Sports three star ... two-time state shot put champion ... member of National Honor Society, Boys' State delegate, FBLA state finalist

PERSONAL: Birthday is February 8 ... son of Stephanie Stutts ... has one sister, Krisslynn ... studying in the College of Education



# BILL **#60 TAYLOR** 6-3 • 226 • So. • 1L Northport, Ala. (American Christian Academy) **Business**

2019: Returning starter at long snapper ... injured at LSU ... missed the Ole Miss and Georgia games

2018: Redshirt freshman who is the starting long snapper ... played in every game ... SEC Academic Honor Roll

2017: Backup long snapper who redshirted the 2017 season ... Academic Top Tiger and SEC first-year academic honor roll

HIGH SCHOOL: Athletic long snapper who played for Coach Chris Smelley at American Christian Academy ... five-star prospect rated No. 2 nationally by Kohl's Kicking ... four-year starter for the Patriots ... National Honor Society president ... AB Honor Roll ... Tuscaloosa Forerunners leadership organization

PERSONAL: Birthday is August 28 ... son of Rafe and Cynthia Taylor ... dad was a long snapper and linebacker at Alabama ... has three siblings, Olivia, Trent and Mary Madison ... studying in the College of Business



# THOMAS 5-11 • 209 • Sr. • 3L Montgomery, Ala. (Robert E. Lee)

2019: Returning starter at safety ... 193 career tackles, 5 interceptions ... team captain ... 68 tackles for season, second on squad ... five tackles vs. Oregon ... team-best six tackles vs. Tulane ... five stops vs. Kent State ... forced and recovered a Texas A&M fumble, along with 3 tackles ... team-best 6 tackles vs. Mississippi State ... 3 tackles, TFL at Florida ... 12 tackles at LSU ... team-best 7 tackles vs. Ole Miss ... 6 tackles, 2 TFL vs. Georgia ... 8 tackles, TFL in Iron Bowl ... Preseason: All-SEC 2nd team (Athlon, PFF), 3rd team (Lindy's, Phil Steele, SEC media, SEC coaches); Reese's Senior Bowl watch list

**2018:** Starter at strong safety ... PBU vs. Washington ... two interceptions vs. Alabama State, including a 29-yard touchdown ... four tackles vs. LSU ... leading tackler with six stops and a 40-yard fumble recovery against Arkansas ... three tackles vs. Southern Miss ... eight tackles vs. Mississippi State ... six tackles vs. Tennessee ... 10 tackles at Ole Miss ... career-best 12 tackles, a forced fumble and a TFL in the Texas A&M win ... nine tackles and forced a Georgia fumble ... six tackles at Alabama

2017: Strong safety contributor who often plays nickel  $\dots$  three career interceptions  $\dots$  35 tackles for season  $\dots$  interception, PBU, 2 tackles against Georgia Southern  $\dots$  3 tackles vs. Mercer  $\dots$  4 tackles and a fumble recovery at Missouri  $\dots$  5 tackles, PBU against Mississippi State  $\dots$  5 tackles vs. Ole Miss  $\dots$  6 tackles at LSU  $\dots$  4 tackles at Arkansas

**2016:** SEC all-freshman second team (Athlon) ... true freshman defensive backwho played in 11 games ... saw first action against Arkansas State ... had one tackle vs. ULM ... two tackles at Mississippi State ... tackle at Ole Miss ... led team with five tackles, 1.5 TFL against Alabama A&M ... two interceptions in Alabama game, along with six tackles ... first Auburn freshman with two picks in a game since 2009 season ... first start came in Sugar Bowl against Oklahoma

HIGH SCHOOL: Speedy safety who recorded 87 tackles, five TFL, seven interceptions, two interception TD and three punt return TD as a senior for Coach Tyrone Rogers at Robert E. Lee High ... first team all-metro ... second team ASWA Class 7A all-state ... top 100 position prospect by Scout, 247 Sports ... National Honor Society ... also played basketball, track and tennis

**PERSONAL**: Birthday is July 1 ... son of Regina and Stanley Thomas ... has three brothers, Davy, Mario and Joshua ... received the 2019 Hard-Fighting Soldier award from the Fellowship of Christian Athletes ... studying in the College of Business

# THOMAS' CAREER DEFENSIVE STATS

YEAR	G/GS	TT	UT	AT	TFL-YDS	QBS-YDS	FF/FR	PD	I/YDS	
2016	11/1	16	10	6	1.5-2	0.0-0	0/0	3	2/29	
2017	14/1	35	19	16	0.0-0	0.0-0	0/1	4	1/0	
2018	13/13	74	48	26	2.0-7	0.0-0	2/1	5	2/29	
2019	12/12	68	42	26	4.5-14	0.0-0	1/1	0	0/0	
Total	50/27	193	119	74	8 0-23	0.0-0	3/3	12	5/58	

# THOMAS' CAREER GAME HIGH STATS

Tackles12	2x (last: at LSU)	10/26/19
TFL2.0	Georgia	11/16/19
PBU2	3x (last: Alabama St.)	9/8/18
Interceptions2	2x (last: Alabama St.)	9/8/18
FF1	3x (last: at Texas A&M)	9/21/19
FR1	3x (last: at Texas A&M)	9/21/19

# THOMAS' GAME-BY-GAME DEFENSIVE STATS

DATE	OPPONENT	TT	UT	AT	PD	INT-YDS	
9/3/16	CLEMSON	DID NOT PLAY					
9/10/16	ARKANSAS STATE	0	0	0	1	0-0	
9/17/16	TEXAS A&M	DID NOT PLAY					
9/24/16	LSU	0	0	0	0	0-0	
10/1/16	ULM	1	0	1	0	0-0	
10/8/16	at Mississippi State	2	1	1	0	0-0	
10/22/16	ARKANSAS	0	0	0	0	0-0	

10/29/16 11/5/16 11/12/16 11/19/16 11/28/16 1/2/17	at Ole Miss VANDERBILT at Georgia ALABAMA A&M at Alabama * vs. Oklahoma (Sugar)	1 0 0 5 6 1	0 0 0 4 5	1 0 0 1 1	0 0 0 0 0	0-0 0-0 0-0 0-0 2-29 0-0
DATE	OPPONENT	TT	UT	AT	PD	INT-YDS
9/2/17	GA SOUTHERN	2	1	1	1	1-0
9/9/17	at Clemson	0	0	0	0	0-0
9/16/17	MERCER	3	2	1	0	0-0
9/23/17	at Missouri	4	2	2	0	0-0
9/30/17	MISSISSIPPI STATE	5	4	1	1	0-0
10/7/17	OLE MISS	5	3	2	0	0-0
10/14/17	at LSU	6	4	2	1	0-0
10/21/17	* at Arkansas at Texas A&M	4 0	2	2	0	0-0 0-0
11/4/17 11/11/17	at iexas A&M GEORGIA	0	0	0	0	0-0
11/18/17	ULM	1	0	1	0	0-0
11/25/17	ALABAMA	1	0	i	0	0-0
12/2/17	vs. Georgia (SEC)	1	0	1	0	0-0
1/1/18	vs. UCF (Peach)	3	1	2	0	0-0
DATE	OPPONENT	TT	UT	AT	PD	INT-YDS
9/1/18	* vs. Washington	8	7	1	1	0-0
9/8/18	* ALABAMA STATE	0	0	0	0	2-29
9/15/18	* LSU	4	2	2	0	0-0
9/22/18	* ARKANSAS	6	6	0	0	0-0
9/29/18	* SOUTHERN MISS	3	1	2	1	0-0
10/6/18	<ul> <li>* at Mississippi State</li> </ul>	8	2	6	1	0-0
10/13/18	* TENNESSEE	6	4	2	0	0-0
10/20/18	* at Ole Miss	10	5	5	0	0-0
11/3/18	* TEXAS A&M	12	9	3	0	0-0
11/10/18	* at Georgia	9	8	1	0	0-0
11/17/18	* LIBERTY	0	0	0	0	0-0
11/24/18	* at Alabama	6	3	3	0	0-0
12/28/18	* vs. Purdue (Music City)	2	1	1	0	0-0
DATE	OPPONENT	TT	UT	AT	PD	INT-YDS
8/31/19	* vs. Oregon	5	4	1	0	0-0
9/7/19	* TULANE	6	4	2	0	0-0
9/14/19	* KENT STATE  * at Tayas A&M	5 3	2	3	0	0-0
9/21/19	at iekas haivi	3 6	2 4	1 2	0	0-0
9/28/19 10/5/19	* MISSISSIPPI STATE * at Florida	3	1	2	0	0-0 0-0
10/19/19	* at Arkansas	4	3	1	0	0-0
10/19/19	* at LSU	12	4	8	0	0-0
11/2/19	* OLE MISS	7	5	2	0	0-0
11/16/19	* GEORGIA	6	4	2	0	0-0
11/23/19	* SAMFORD	3	3	0	0	0-0
11/30/19	* ALABAMA	8	6	2	0	0-0



# BARRETT TINDALL 6-0 • 219 • So. • 1L Birmingham, Ala. (Briarwood) Engineering

2019: Reserve linebacker who has not seen game action this season

 ${\bf 2018:}$  Walk-on linebacker  $\dots$  saw first game action against Liberty  $\dots$  SEC Academic Honor Roll

2017: Joined the team as a walk-on but did not see game action ... Academic Top Tiger and SEC first-year academic honor roll

**HIGH SCHOOL:** Three-year letterman for Coach Fred Yancey at Briarwood Christian ... first team All Over The Mountain ... Lions were 12-2 and state semifinalists his senior season ... first-team all-area in basketball, where he was team MVP and team captain ... also played lacrosse ... National Honor Society, Mu Alpha Theta math honor society, honors graduate

**PERSONAL:** Birthday is May 19 ... son of Craig and Amanda Tindall ... has two siblings, Sawyer and Mathis ... member of Phil Gamma Delta fraternity ... studying in the College of Engineering



**TRENT** #98 **TOWNSEND DL**6-4 • 269 • Fr. • HS

Kennesaw, Ga. (Kennesaw Mountain) Engineering

**2019:** Walk-on defensive lineman who saw first game action against Kent State **HIGH SCHOOL:** Outstanding two-way performer for Coach Caleb Carmean at Kennesaw Mountain High ... Georgia Elite Classic All-Star Game ... also a wrestling letterman

**PERSONAL:** Birthday is March 24 ... son of Lemarcus Townsend and Chantel Townsend ... father played basketball at Lincoln ... has three siblings: Stevey, Raeya and Kaeydyn ... studying in the College of Engineering



AUSTIN
TROXELL
6-6 • 310 • So. • 1L
Huntsville, Ala. (Madison Academy)
Business

2019: Offensive tackle who was sidelined by injury for the season

**2018:** Second on the depth chart at right tackle  $\dots$  saw first action against Washington  $\dots$  played in 12 games

2017: Did not see any game action while redshirting ... Academic Top Tiger

HIGH SCHOOL: Versatile lineman who played both sides of the line of scrimmage for Coach Grant Reynolds and the Madison Academy Mustangs ... first team ASWA all-state and Class 4A all-Region 7 team ... Under Armour All-America Game ... ranked in ESPN's top 300 overall players and is a top 200 player according to 247 Sports and Scout ... consensus top 25 overall offensive tackle ... Rivals and ESPN top 15 player from Alabama ... 247 Sports state top 10 ... Scout No. 2 lineman in the state ... also played basketball

**PERSONAL:** Birthday is December 21 ... son of Matt and Christy Troxell ... has a brother, Alan, and a sister, Kayla ... studying in the College of Business



TYRONE #94
TRUESDELL DT
6-2 • 310 • Jr. • 2L
Augusta, Ga. (Lucy Laney)
Business

**2019:** Defensive lineman who earned a starting job at tackle ... 28 tackles, 5.0 TFL for season ... six tackles, TFL, 0.5 sack against Oregon, including a fourth-quarter tackle on 4th-and-one vs. Oregon ... first start came against Tulane ... 5 tackles, 2.0 TFL, 1.5 sacks against Kent State ... 5-yard sack at Texas A&M ... fumble recovery, 3 tackles, TFL at Florida ... 3 tackles at LSU ... 3 stops vs. Ole Miss ... 2 tackles vs. Georgia and Alabama

 ${\bf 2018} :$  Second on the depth chart at defensive tackle .. three tackles, 0.5 TFL against Alabama State

**2017:** True freshman playing at defensive tackle ... TFL and fumble recovery at Missouri ... tackle and QB hurry vs. Ole Miss

HIGH SCHOOL: Run-stuffing defensive lineman who played for Coach Rodney McFadden and the Lucy Laney Wildcats ... 39 tackles, seven TFL, 2.5 sacks as a senior ... Border Bowl Team Georgia ... Augusta Chronicle Dream 16 ... first team all-Region 4AA and all-area ... ESPN four-star rating ... ranked among Top 40 prospects at his position by 247 Sports, ESPN, Rivals ... Top 50 prospect from state of Georgia by Scout, Rivals, ESPN, 247 Sports ... also throws the shot put

**PERSONAL:** Birthday is July 17 ... son of Lorraine Truesdell ... studying in the College of Business

# TRUESDELL'S CAREER DEFENSIVE STATS

YEAR	G/GS	TT	UT	AT	TFL-YDS	QBS-YDS	FF/FR	PD	I/YDS	
2017	9/0	5	4	1	1.0-2	0.0-0	0/1	0	0/0	
2018	12/0	9	5	4	0.5-1	0.0-0	0/0	1	0/0	
2019	12/9	28	9	19	5.0-20	3.0-15	0/1	0	0/0	
Total	33/9	42	18	24	6.5-23	3.0-15	0/2	1	0/0	

# TRUESDELL'S CAREER GAME HIGH STATS

Tackles6	vs. Oregon	8/31/19
TFL2.0	Kent State	9/14/19
Sacks1.5	Kent State	9/14/19
FR1	2x (last: at Florida)	10/5/19
PBU1	vs. Purdue	12/28/18

# TRUESDELL'S GAME-BY-GAME DEFENSIVE STATS

ותו	DESDELL'S GAME-D	I GA		LLL	MOIAE	SIAIS
DATE	OPPONENT	TT	UT	AT	TFL-YDS	QBS-YDS
9/2/17	GA SOUTHERN	1	1	0	0.0-0	0.0-0
9/9/17	at Clemson		DIE	NOT P	LAY	
9/16/17	MERCER	0	0	0	0.0-0	0.0-0
9/23/17	at Missouri	1	1	0	1.0-2	0.0-0
9/30/17	MISSISSIPPI STATE	0	0	0	0.0-0	0.0-0
10/7/17	OLE MISS	1	1	0	0.0-0	0.0-0
10/14/17	at LSU	0	0	0	0.0-0	0.0-0
10/21/17	at Arkansas	1	0	1	0.0-0	0.0-0
11/4/17	at Texas A&M	0	0	0	0.0-0	0.0-0
11/11/17	GEORGIA		DIE	NOT P	LAY	
11/18/17	ULM	1	1	0	0.0-0	0.0-0
11/25/17	ALABAMA		DIE	NOT P	LAY	
12/2/17	vs. Georgia (SEC)			NOT P		
1/1/18	vs. UCF (Peach)		DIE	NOT P	LAY	
DATE	OPPONENT	TT	UT	AT	TFL-YDS	QBS-YDS
9/1/18	vs. Washington		DIE	NOT P	LAY	
9/8/18	ALABAMA STATE	3	1	2	0.5-1	0.0-0
9/15/18	LSU	1	1	0	0.0-0	0.0-0
9/22/18	ARKANSAS	1	1	0	0.0-0	0.0-0
9/29/18	SOUTHERN MISS	0	0	0	0.0-0	0.0-0
10/6/18	at Mississippi State	0	0	0	0.0-0	0.0-0
10/13/18	TENNESSEE	0	0	0	0.0-0	0.0-0
10/20/18	at Ole Miss	1	0	1	0.0-0	0.0-0
11/3/18	TEXAS A&M	1	0	1	0.0-0	0.0-0
11/10/18	at Georgia	0	0	0	0.0-0	0.0-0
11/17/18	LIBERTY	1	1	0	0.0-0	0.0-0
11/24/18	at Alabama	1	1	0	0.0-0	0.0-0
12/28/18	vs. Purdue (Music City)	0	0	0	0.0-0	0.0-0
DATE	OPPONENT	TT	UT	AT	TFL-YDS	
8/31/19	vs. Oregon	6	2	4	1.0-5	0.5-4
9/7/19	* TULANE	0	0	0	0.0-0	0.0-0
9/14/19	* KENT STATE	5	2	3	2.0-8	1.5-6
9/21/19	<ul><li>* at Texas A&amp;M</li></ul>	1	1	0	1.0-5	1.0-5
9/28/19	* MISSISSIPPI STATE	0	0	0	0.0-0	0.0-0
10/5/19	* at Florida	3	0	3	1.0-2	0.0-0
10/19/19	* at Arkansas	2	1	1	0.0-0	0.0-0
10/26/19	at LSU	3	0	3	0.0-0	0.0-0
11/2/19	* OLE MISS	3	2	1	0.0-0	0.0-0
11/16/19	* GEORGIA	2	0	2	0.0-0	0.0-0
11/23/19	SAMFORD	1	0	1	0.0-0	0.0-0
11/23/19	* ALABAMA	2	0	2	0.0-0	0.0-0



# **CHRISTIAN** #6 TUTT DB 5-11 • 190 • So. • 1L Thomson, Ga. (Thomson) Business

2019: Second-team all-SEC return specialist (coaches) ... Cornerback who is the starter in nickel ... ranks third nationally in punt return average (14.7 ypr) ... 32 tackles, 4.0 TFL, 2 interceptions for season ... five tackles vs. Oregon; five punt returns gained 64 yards vs. the Ducks, with a long of 41 ... 4 tackles and a TFL at Texas A&M, along with punt returns of 30 and 22 yards ... 3 punt returns gained 34 yards vs. Mississippi State  $\dots$  forced a fumble, 7-yard sack at Florida  $\dots$  four solo tackles, TFL, PBU, QB hurry at Arkansas ... 3 tackles at LSU ... 57-yard interception return to expire the clock vs. Ole Miss along with four solo tackles ... 4 tackles, 3 punt returns vs. Georgia ... 26-yard interception return, 8-yard fumble return and TFL against Samford

2018: True freshman key in the rotation at cornerback ... 25 tackles for season ... four tackles, 32-yard punt return against Alabama State ... 23-yard interception in the fourth quarter of the Southern Miss game ... three tackles at Mississippi State ... first start came at Ole Miss, where he recorded four tackles ... 6-yard sack and key fourth-quarter 28-yard punt return in the Texas A&M win ... six tackles at Georgia ... five solo tackles vs. Purdue in Music City Bowl ... outstanding cornerback prospect who enrolled in January

HIGH SCHOOL: As a senior scored rushing, receiving, kick return and punt return touchdowns as a senior for Coach Rob Ridings at Thomson High ... led the Thomson Bulldogs to a 10-2 record and the semifinals of the Georgia 4A state playoffs ... compiled 51 tackles and had 522 yards of total offense with 11 touchdowns as a senior ... U.S. Army All-American Bowl ... ESPN, Rivals, 247Sports four star ... also ran track and played basketball

PERSONAL: Birthday is December 7 ... son of Chris and Rochelle Tutt ... has one brother, Christopher ... nephew of former NFL linebacker Danny Verdun Wheeler ... enrolled in the College of Business

# **TUTT'S CAREER DEFENSIVE STATS**

YEAR	G/GS	TT	UT	ΑT	TFL-YDS	QBS-YDS	FF/FR	PD	I/YDS	
2018	11/2	25	17	8	1.0-6	1.0-6	0/0	1	1/23	
2019	12/11	32	27	5	4.0-12	1.0-7	1/1	4	2/83	
Total	23/13	57	44	13	5.0-18	2.0-13	1/1	5	3/106	

# **TUTT'S CAREER GAME HIGH STATS**

Tackles6	at Georgia	11/10/18
TFL1.0	5x (last: Samford)	11/23/19
Sacks1.0	2x (last: at Florida)	10/5/19
FF1	at Florida	10/5/19
PBU1	3x (last: at Arkansas)	10/19/19
Interceptions1	3x (last: Samford)	11/23/19
Punt Ret5	vs. Oregon	8/31/19
Punt Ret. Yards64	vs. Oregon	8/31/19
Punt Reg. Long41	vs. Oregon	8/31/19

# TUTT'S GAME-BY-GAME DEFENSIVE STATS

DATE		OPPONENT	TT	UT	AT	PD	INT-YDS	
9/1/18		vs. Washington		DID NOT PLAY				
9/8/18		ALABAMA STATE	4	2	2	0	0-0	
9/15/18		LSU		DID	NOT PLAY			
9/22/18		ARKANSAS	0	0	0	0	0-0	
9/29/18		SOUTHERN MISS	1	1	0	0	1-23	
10/6/18		at Mississippi State	3	2	1	0	0-0	
10/13/18		TENNESSEE	1	0	1	0	0-0	
10/20/18	*	at Ole Miss	4	2	2	0	0-0	
11/3/18		TEXAS A&M	1	1	0	0	0-0	
11/10/18	*	at Georgia	6	4	2	0	0-0	
11/17/18		LIBERTY	0	0	0	0	0-0	
11/24/18		at Alabama	0	0	0	0	0-0	
12/12/18		vs. Purdue (Music City)	5	5	0	0	0-0	
DATE		OPPONENT	TT	UT	AT	PD	INT-YDS	
8/31/19	*	vs. Oregon	5	4	1	0	0-0	

9/7/19	* TULANE	2	2	0	0	0-0
9/14/19	* KENT STATE	0	0	0	0	0-0
9/21/19	* at Texas A&M	4	4	0	0	0-0
9/28/19	* MISSISSIPPI STATE	1	0	1	0	0-0
10/5/19	* at Florida	2	2	0	1	0-0
10/19/19	* at Arkansas	4	0	4	1	0-0
10/26/19	at LSU	3	1	2	0	0-0
11/2/19	* OLE MISS	4	0	4	0	1-57
11/16/19	* GEORGIA	4	3	1	0	0-0
11/23/19	* SAMFORD	2	0	2	0	1-26
11/30/19	* ALABAMA	1	1	0	0	0-0



# **JACOB VonESCHENBACH** 6-1 • 211 • Jr. • 1L Enterprise, Ala. (Enterprise) Engineering

2019: Senior defensive lineman who saw first game action of season against Kent

2018: Walk-on defensive lineman ... saw first career action vs. Alabama State

HIGH SCHOOL: Two-time defensive player of the week as a senior at Enterprise High ... led the Wildcats in TFL and recorded six sacks,, four forced fumbles and four fumble recoveries as a senior ... high school coach was David Faulkner ... a state qualifier in the discus ... National Honor Society, senior class treasurer, TSA treasurer

PERSONAL: Birthday is February 15 ... son of Thomas and Melissa vonEschenbach ... mother was a Tiger Paw at Auburn ... has two brothers, Josh and Jack ... IISE member ... played two years of rugby at Auburn before trying out for football ... studying in the College of Engineering



**GARY** WALKER 6-0 • 283 • Sr. • 3L Toccoa, Ga. (Stephens County) **A**ariculture

2019: Veteran providing depth on defensive line ... QB hurry and PBU vs. Kent

2018: Veteran defensive end ... recovered a Liberty fumble

2017: Veteran defensive tackle ... saw action in five games

2016: Played in three games ... saw first career action against ULM, tackling their QB in the end zone for a safety ... solo tackle against Arkansas ... QB hurry vs. Alabama A&M

2015: Redshirted; did not see any game action

HIGH SCHOOL: Selected as MVP on defense for Coach Frank Barden at Stephens County High ... state runner-up in wrestling ... four-year track letterman ... golden mastery cords for all As his senior year

PERSONAL: Birthday is September 7 ... son of Sabrina and Gary Walker ... father played at Auburn and 11 years in the NFL ... has three siblings: Gavin, Garrison and Samara ... received his bachelor's degree from the College of Agriculture in May, 2019

# <u>Player Bios</u>

# WALKER'S CAREER DEFENSIVE STATS

YEAR	G/GS	TT	UT	AT	TFL-YDS	QBS-YDS	FF/FR	PD	QBH	
2016	3/0	2	2	0	1.0-1	0.0-0	0/0	0	1	
2017	6/0	0	0	0	0.0-0	0.0-0	0/0	0	0	
2018	6/0	2	0	2	0.0-0	0.0-0	0/1	0	0	
2019	7/0	0	0	0	0.0-0	0.0-0	0/0	1	1	
Totals	22/0	4	2	2	1 0-1	0.0-0	0/1	1	2	



**BROOKS WALTON** 5-11 • 197 • R-Fr. • RS Little Rock, Ark. (Pulaski Academy) Engineering

2019: Walk-on linebacker who has not seen game action

HIGH SCHOOL: Team captain for Coach Kevin Kelley at Pulaski Academy ... helped the Bruins win four state titles ... 124 tackles, 10 sacks as a senior ... allstate linebacker as a junior and senior ... also a baseball and wrestling letterman ... National Honor Society, Mu Alpha Theta, National Merit Scholar

PERSONAL: Birthday is September 1 ... son of Kim and Jason Walton ... dad played baseball at Baylor, where mom was a member of the dance team ... has one sister, Malia ... member of Phi Gamma Delta and Auburn for Water ... studying in the College of Engineering ... SEC first-year academic honor roll



# **PRINCE TEGA #76** WANOGHO JR. 6-7 • 305 • Sr. • 3L Delta State, Nigeria/Montgomery, Ala. (Edgewood)

2019: Returning starter at left tackle ... 31 career starts ... did not play vs. Kent State due to injury ... Reese's Senior Bowl invitation ... Preseason: All-America 2nd team (Lindy's, PFF), 3rd team (Athlon), 4th team (Phil Steele); Outland Trophy watch list; All-SEC 1st team (Athlon, Lindy's, SEC media, SEC coaches, PFF), 2nd team (Phil Steele); Bruce Feldman CFB Freaks (#24); Reese's Senior Bowl watch list

University College

2018: Starter at left tackle ... started every game ... all-SEC first team (Pro

2017: Began season as starter at left tackle ... could also wear jersey #98 ... starter at left tackle the first four games of the season, at LSU and Arkansas and ULM

2016: Reserve offensive tackle ... played in 10 games ... saw first career action against Arkansas State ... SEC Academic Honor Roll

2015: Redshirted while recovering from injury ... Academic Top Tiger and SEC first-year Academic Honor Roll

HIGH SCHOOL: Outstanding line prospect with unlimited potential ... played his senior season for Coach Bobby Carr at Edgewood Academy ... AL.com A-List ... Rivals, Scout, 247 Sports and ESPN ranked him among the top 10 prospects in Alabama ... listed in 247 Sports and Rivals top 10 strong-side defensive ends ... also played basketball ... an accomplished swimmer

PERSONAL: Native of Delta State, Nigeria ... son of Prince Philip U.D. and Princess Onome Wanogho ... siblings: Kelvin, Tina, Princess, Dolly, Joy, Mimi, Gloria and Victoria ... home is Delta State, Nigeria ... birthday is November 22 ... earned his bachelor's degree in December, 2018, from the University College



# **JATARVIOUS WHITLOW** 6-0 • 210 • So. • 1L LaFayette, Ala. (LaFayette) Education

2019: Returning starter at tailback ... 1,526 career yards rushing, 15 rush TD, 2 receiving TD ... ranks 31st among Auburn career rushers ... underwent knee surgery Oct 8; returned to limited action for LSU game ... 110 yards rushing on career best 24 carries vs. Oregon ... 96 yards rushing with a 14-yard TD run and a 25-yard reception against Tulane ... 135 yards rushing with two rush TD (3 & 16 yds) vs. Kent State ... 67 yards rushing in second half at Texas A&M, with an 8-yd TD run ... scored 3 first-half rushing TD vs. Mississippi State on runs of 30 (first play of game), 3 and 3 yards ... 81 yards rushing at Florida ... missed the Arkansas game with injury ... limited action in wildcat vs. LSU ... scored first-half rush TDs of 1 and 3 yards vs. Samford ... 114 yards rushing on 16 carries vs. Alabama ... Preseason: All-SEC 4th team (Athlon)

2018: Redshirt freshman tailback ... SEC all-freshman team ... third among Auburn all-time freshman rushers with 787 yards ... eight touchdowns for the season (6 rushing, 2 receiving) ... rushed for 28 yards on eight carries vs. Washington, scoring the game-winning TD on a 10-yard run with 6:15 remaining ... 122 yards rushing on 14 carries vs. Alabama State, all in the first half ... 104 yards rushing on 22 carries with a 7-yard touchdown run against LSU ... two rushing TD against Arkansas ... first start vs. Southern Miss ... 88 yards rushing at Mississippi State ... 170 yards rushing on 19 carries at Ole Miss; four catches for 38 yards and a TD gave him 208 all-purpose for the day ... threw a 9-yard TD pass to John Samuel Shenker at Georgia along with 26 yards rushing  $\dots$  61 yards rushing at Alabama  $\dots$  Auburn bowl record scoring three touchdowns vs. Purdue on a 66-yard reception and runs of 2 and 1 yards, all in the first quarter

2017: Did not see any game action ... redshirted 2017 season

**HIGH SCHOOL:** Talented athlete who was a three-sport all-state performer ... ASWA Class 2A back of the year for Coach James Lucas' LaFayette Bulldogs ... passed for 2,292 yards, 29 touchdowns and rushed for 2,147 yards, 30 touchdowns as a senior ... Offense/Defense All-American Bowl offensive MVP ... 247 Sports ranks him among top 25 prospects in Alabama ... all-state in basketball and finalist for player of the year ... selected for AHSAA North-South basketball all-star game ... state champion in the long jump, triple jump, 200 meters and 400 meters

PERSONAL: Birthday is May 26 ... son of Pamela and Terrence Holloway ... has two brothers, Quan and T.Q., and two sisters, DeeDee and Tweety ... both brothers were collegiate athletes ... likes to sing ... studying in the College of Education

# WHITLOW'S CAREER RUSHING STATS

YEAR	G/GS	NO	YDS	AVG	TD	LP/OPPONENT	
2018	13/5	150	787	5.2	6	54/Ole Miss	
2019	10/4	147	739	5.0	9	39/Kent State	
Total	23/9	297	1526	5.1	15	54/Ole Miss	

# WHITLOW'S CAREER RECEIVING STATS

YEAR	G/GS	NO	YDS	AVG	TD	LP/OPPONENT	
2018	13/5	15	173	11.5	2	66/Purdue	
2019	10/4	6	106	17.7	0	36/Samford	
Total	23/9	21	279	13.3	2	36/Samford	

### WHITLOW'S CAREER GAME HIGH STATS

Rush Attempts24	vs. Oregon	8/31/19
Rush Yds170	at Ole Miss	10/20/18
Rush Long54	at Ole Miss	10/20/18
Rush TD3	Mississippi St.	9/28/19
Receptions4	at Ole Miss	10/20/18
Rec. Yards66	vs. Purdue	12/28/18
Rec. Long66	vs. Purdue	12/28/18
Rec. TD1	2x (last: vs. Purdue)	12/28/18
Pts Scored18	2x (last Mississippi St.)	9/28/19
Kick Ret2	vs. Washington	9/1/18
Kick Ret. Yds44	vs. Washington	9/1/18
Kick Ret. Long36	LSU	9/15/18

# <u> Player Bios</u>

	WHITLOW'S GAME-I	BY-GA	ME	RUSHI	NG S'	ΓATS
DATE	OPPONENT	ATT	YDS	Avg.	TD	TD YDS
9/1/18	vs. Washington	8	28	3.5	1	10
9/8/18	ALABAMA STATE	14	122	8.7	0	
9/15/18	LSU	22	104	4.7	1	7
9/22/18	ARKANSAS	13	49	3.8	2	5,15
9/29/18	* SOUTHERN MISS	4	23	5.8	0	
10/3/18	at Mississippi State	8	88	11.0	0	
10/13/18	* TENNESSEE	12	42	3.5	0	
10/20/18	* at Ole Miss	19	170	8.9	0	
11/3/18	TEXAS A&M	8	16	2.0	0	
11/10/18	* at Georgia	9	26	2.9	0	
11/17/18	LIBERTY	7	48	6.9	0	-
11/24/18	* at Alabama	19	61	3.2	0	
12/28/18	vs. Purdue (Music City)	7	10	1.4	2	2,1
DATE	OPPONENT	ATT	YDS	Avg.	TD	TD YDS
8/31/19	* vs. Oregon	24	110	4.6	0	
9/7/19	* TULANE	23	96	4.2	1	14
9/14/19	* KENT STATE	17	135	7.9	2	3&16
9/21/19	* at Texas A&M	18	67	3.7	1	8
9/28/19	* MISSISSIPPI STATE	10	55	5.5	3	30,3 & 3
10/5/19	* at Florida	18	81	4.5	0	-
10/19/19	at Arkansas			ID NOT PLAY		
10/26/19	* at LSU	3	9	3.0	0	-
11/2/19	OLE MISS			ID NOT PLAY		
11/16/19	* GEORGIA	11	23	2.1	0	-
11/23/19	SAMFORD	7	49	7.0	2	1 & 3
11/30/19	ALABAMA	16	114	7.1	0	

WH	HTLO	OW'S GAME-B	Y-GA	ME 1	RECE	IVING	STATS
DATE		OPPONENT	REC	YDS	Avg.	TD	TD YDS
9/1/18		vs. Washington	1	5	5.0	C	
9/8/18		ALABAMA STATE	0	0	0.0	C	
9/15/18		LSU	0	0	0.0	C	
9/22/18		ARKANSAS	0	0	0.0	C	
9/29/18	*	SOUTHERN MISS	2	20	10.0	C	
10/3/18		at Mississippi State	1	3	3.0	C	
10/13/18	*	TENNESSEE	1	3	3.0	C	
10/20/18		at Ole Miss	4	38	9.5	1	3
11/3/18		TEXAS A&M	1	15	15.0	C	)
11/10/18		at Georgia	2	-4	-2.0	C	)
11/17/18		LIBERTY	0	0	0.0	C	
11/24/18	*	at Alabama	2	27	13.5	C	)
12/28/18		vs. Purdue (Music City)	1	66	66.0	1	66
DATE		OPPONENT	REC	YDS	Avg.	TD	TD YDS
8/31/19	*	vs. Oregon	0	0	0.0	C	
9/7/19	*	TULANE	1	25	25.0	C	
9/14/19	*	KENT STATE	0	0	0.0	C	
9/21/19	*	at Texas A&M	0	0	0.0	C	
9/28/19	*	MISSISSIPPI STATE	0	0	0.0	C	
10/5/19	*	at Florida	0	0	0.0	C	
10/19/19		at Arkansas		[	DID NOT F	PLAY	
10/26/19	*	at LSU	0	0	0.0	C	
11/2/19		OLE MISS		1	DID NOT F	PLAY	
11/16/19	*	GEORGIA	1	6	6.0	C	
11/23/19		SAMFORD	2	46	23.0	C	

29 14.5

11/30/19

AI ARAMA



# D.J. **WILLIAMS** 5-10 • 216 • Fr. • HS Lake Placid, Fla. (Sebring) **Business**

2019: True freshman tailback who ranks 17th among all-time Auburn freshman rushers with 387 yards ... also deep on kick returns ... first action came vs. Oregon ... 7 carries for 32 yards vs. Mississippi State ... 11 carries for 48 yards at Arkansas  $\dots$  13 carries gained 130 yards at LSU, with a long run of 70 yards  $\dots$  93 yards on 24 carries vs. Ole Miss, with a 1-yard TD ... 42 yards rushing vs. Samford

HIGH SCHOOL: Gifted running back who enrolled at Auburn in January ... had an outstanding senior season, rushing for 1,221 yards, 21 TD and passing for 1,113 yards, 13 TD for Coach LaVaar Scott and the Sebring High Blue Streaks ... two-year all-Highlands ... ESPN rates him as a four-star prospect at running back  $\dots$  ranked as the No. 24 (24/7), 27 (ESPN), 29 (Rivals) overall running back recruit nationally ... also a baseball letterman

PERSONAL: Birthday is November 15 ... son of Ayicia Goldsmith and Dederrian Williams ... has nine siblings: Koel, Bailey, Brasen, Keelan, Qui, Si, Ney, Kayla and Tay ... nephew of NFL great Edgerrin James ... studying in the College of Busi-

# WILLIAMS' CAREER RUSHING STATS

YEAR	G/GS	NO	YDS	AVG	TD	LP/OPPONENT	
2019	9/2	79	387	4.9	2	70/LSU	

# WILLIAMS' CAREER RECEIVING STATS

YEAR	G/GS	NO	YDS	AVG	TD	LP/OPPONENT	
2019	9/2	5	32	6.4	0	15/Ole Miss	

# WILLIAMS' CAREER GAME HIGH STATS

Ole Miss	11/2/19
at LSU	10/26/19
at LSU	10/26/19
2x (last: Samford)	11/23/19
	at LSU at LSU

# WILLIAMS' GAME-BY-GAME RUSHING STATS

DATE	OPPONENT	ATT	YDS	Avg.	TD	TD YDS
8/31/19	vs. Oregon	0	0	0.0	0	
9/7/19	TULANE		DI	D NOT PLAY		
9/14/19	KENT STATE		DI	D NOT PLAY		
9/21/19	at Texas A&M	0	0	0.0	0	-
9/28/19	MISSISSIPPI STATE	7	32	4.6	0	
10/5/19	at Florida		DI	D NOT PLAY		
10/19/19	at Arkansas	11	48	4.4	0	
10/26/19	at LSU	13	130	10.0	0	-
11/2/19	OLE MISS	24	93	3.9	1	1
11/16/19	* GEORGIA	8	26	3.3	0	
11/23/19	* SAMFORD	8	42	5.3	1	2
11/30/19	ALABAMA	8	19	2.0	0	



# SETH #18 WILLIAMS WR 6-3 • 224 • So. • 1L Cottondale, Ala. (Bryant) University College

2019: Returning starter at receiver ... ranks 18th in Auburn career receiving with 1,335 yards ... for the season, 55 receptions for 801 yards and eight scores ... four catches for 41 yards vs. Oregon, three of them on the final drive, including the game-winner for 26 yards from Bo Nix with 0:09 remaining ... 40-yard reception from Nix before leaving Tulane game with injury ... did not play against Kent State ... 4 catches gained 47 yards at Texas A&M, including a 9-yard TD from Bo Nix ... career-best 161 receiving yards on 8 catches vs. Mississippi State, scoring TDs of 39 and 32 yards ... four catches gained 79 yards at Florida, including a 32-yard TD reception from Nix ... four catches for 90 yards at Arkansas, including TDs of 48 and 15 yards ... 5-yard TD catch was one of 4 receptions at LSU ... 6 catches gained 46 yards vs. Ole Miss ... 13 receptions for 121 yards against Georgia ... 4 catches gained 45 yards vs. Samford ... three catches for 66 yards vs. Alabama ... Preseason: All-SEC 3rd team (SEC media), 4th team (Athlon)

2018: True freshman receiver with nine starts for the season ... SEC all-freshman team ... 534 yards receiving on 26 catches (20.5 avg. led the SEC) with five touchdowns ... among all-time Auburn freshman receivers, ranks second in touchdowns scored (5), third in receiving yards (534) and fourth in catches made (26) ... two catches for 37 yards in his first college game vs. Washington ... starter vs. Alabama State ... two receptions gained 35 yards vs. LSU ... 10-yard reception vs. Arkansas ... 46-yard touchdown catch from Stidham vs. Southern Miss ... 14-yard touchdown catch in fourth quarter against Tennessee ... catches of 62 and 21 yards at Ole Miss ... two 11-yard TD catches from Stidham in the Texas A&M victory, including the gamewinner with 1:41 remaining ... 109 yards receiving on five catches vs. Liberty, with a 45-yard touchdown reception from Stidham ... two receptions gained 55 yards vs. Purdue in Music City Bowl ... SEC freshman of week: Texas A&M

HIGH SCHOOL: Versatile contributor at receiver and safety who helped Bryant High to an Alabama Class 6A state playoff berth ... high school coach was Eldrick Hill ... Alabama-Mississippi All-Star Game ... ESPN, Rivals, 247Sports four star ... fifth-rated player in Alabama according to 247Sports ... ranked as the No. 10 athlete nationally by ESPN ...also an all-state honoree in basketball and a state medalist in the long jump and high jump

PERSONAL: Birthday is April 10 ... son of Robert Williams and Tonya Williams ... has one sister, Shanquela ... studying in the University College

### WILLIAMS' CAREER RECEIVING STATS

YEAR	G/GS	NO	YDS	AVG	TD	LP/OPPONENT	
2018	13/9	26	534	20.5	5	62/Ole Miss	
2019	11/7	55	801	14.6	8	48/Arkansas	
Total	24/16	81	1335	16.5	13	62/Ole Miss	

### WILLIAMS' CAREER GAME HIGH STATS

Receptions13	Georgia	11/16/19
Rec. Yards121	Georgia	11/16/19
Rec. Long62	Ole Miss	10/20/18
Rec. TD2	3x (last: at Arkansas)	10/19/19

### WILLIAMS' GAME-BY-GAME RECEIVING STATS

	WILLIAMS GAME DI	OIL	IL I		ULITU	11110
DATE	OPPONENT	REC	YDS	Avg.	TD	TD YDS
9/1/18	vs. Washington	2	37	18.5	0	
9/8/18	* ALABAMA STATE	0	0	0.0	0	
9/15/18	LSU	2	35	17.5	0	
9/22/18	ARKANSAS	1	10	10.0	0	
9/29/18	* SOUTHERN MISS	2	60	30.0	1	46
10/3/18	<ul> <li>* at Mississippi State</li> </ul>	0	0	0.0	0	
10/13/18	* TENNESSEE	5	85	17.0	1	14
10/20/18	* at Ole Miss	2	83	41.5	0	
11/3/18	* TEXAS A&M	2	22	11.0	2	11,11
11/10/18	at Georgia	3	38	12.7	0	
11/17/18	* LIBERTY	5	109	21.8	1	45

11/24/18	* at Alabama	0	0	0.0	0	
12/28/18	* vs. Purdue (Music City)	2	55	27.5	0	
DATE	OPPONENT	REC	YDS	Avg.	TD	TD YDS
8/31/19	vs. Oregon	4	41	10.3	1	26
9/7/19	* TULANE	1	40	40.0	0	
9/14/19	KENT STATE		DI	D NOT PLAY		
9/21/19	* at Texas A&M	4	47	11.8	1	9
9/28/19	* MISSISSIPPI STATE	8	161	20.1	2	39 & 32
10/5/19	* at Florida	4	79	19.8	1	32
10/19/19	* at Arkansas	4	90	22.5	2	48 & 15
10/26/19	at LSU	4	65	16.3	1	5
11/2/19	* OLE MISS	6	46	7.7	0	
11/16/19	GEORGIA	13	121	9.3	0	
11/23/19	* SAMFORD	4	45	11.3	0	
11/30/19	ALABAMA	3	66	22.0	0	



JAY JAY	<b>#42</b>
WILSON	HB
6-3 • 249 • Sr.	
Valencia, Calif. (Valencia)	
Education	

**2019:** Grad transfer from Arizona State ... 12 catches gained 121 yards for season ... three receptions gained 21 yards vs. Kent State ... 2 catches vs. Texas A&M ... 16-yard reception vs. Mississippi State ... 5-yard reception at Florida ... 17-yard touchdown catch from Joey Gatewood at Arkansas ... two catches at LSU ... pair of receptions gained 47 yards vs. Ole Miss ... Preseason: Reese's Senior Bowl watch list

ARIZONA STATE: Played in only four games during the 2018 season ... moved to linebacker during the 2017 campaign ... 12 tackles vs. North Carolina State in the Sun Bowl ... interception returned for touchdown vs. Utah ... scored three receiving touchdowns (two vs. Washington) in 2016 as a sophomore ... played in 11 games as a freshman on special teams in 2015

**HIGH SCHOOL:** Productive player at Valencia High for Coach Larry Muir ... 165 career catches for 2,538 yards (15.4 avg.) with 19 touchdowns ... 714 career rushing yards with 18 scores ... 56 tackles and two interceptions as a Senior ... four-star prospect according to 247 Sports, Rivals, Scout

**PERSONAL:** Birthday is September 13  $\dots$  son of Joe Wilson  $\dots$  one of 16 siblings in his extended family  $\dots$  younger brother Jayvaun plays football for Oregon  $\dots$  earned his bachelor's degree in liberal studies from Arizona State in May, 2019  $\dots$  working toward a master's degree in adult education in the College of Education at Auburn

### WILSON'S CAREER RECEIVING STATS

YEAR	G/GS	NO	YDS	AVG	TD	LP/OPPONENT	
2019	11/1	12	121	10.1	1	31/Ole Miss	

### WILSON'S CAREER GAME HIGH STATS

Receptions	Keni State	9/14/19
Rec. Yards47	Ole Miss	11/2/19
Rec. Long31	Ole Miss	11/2/19
Rec. TD1	at Arkansas	10/19/19

# WILSON'S GAME-BY-GAME RECEIVING STATS

DATE		OPPONENT	REC	YDS	Avg.	TD	TD YDS
8/31/19		vs. Oregon	0	0	0.0	0	
9/7/19		TULANE	0	0	0.0	0	
9/14/19		KENT STATE	3	21	7.0	0	
9/21/19		at Texas A&M	2	6	3.0	0	
9/28/19		MISSISSIPPI STATE	1	16	16.0	0	
10/5/19		at Florida	1	5	5.0	0	
10/19/19		at Arkansas	1	17	17.0	1	17
10/26/19		at LSU	2	9	4.5	0	
11/2/19		OLE MISS	2	47	23.5	0	
11/16/19		GEORGIA	0	0	0.0	0	
11/23/19		SAMFORD		DI	D NOT PLAY		
11/30/19	*	ALABAMA	0	0	0.0	0	
	8/31/19 9/7/19 9/14/19 9/21/19 9/28/19 10/5/19 10/26/19 11/2/19 11/16/19 11/23/19	8/31/19 9/7/19 9/14/19 9/24/19 9/28/19 10/5/19 10/19/19 10/26/19 11/2/19 11/16/19 11/23/19	8/31/19 vs. Oregon 9/7/19 TULANE 9/14/19 KENT STATE 9/14/19 at Texas A&M 9/28/19 MISSISSIPPI STATE 10/5/19 at Florida 10/19/19 at Arkansas 10/26/19 at LSU 11/2/19 OLE MISS 11/16/19 GEORGIA 11/23/19 SAMFORD	8/31/19         vs. Oregon         0           9/7/19         TULANE         0           9/14/19         KENT STATE         3           9/21/19         at Texas A&M         2           9/28/19         MISSISSIPPI STATE         1           10/5/19         at Florida         1           10/19/19         at Arkansas         1           10/26/19         at LSU         2           11/2/19         OLE MISS         2           11/16/19         GEORGIA         0           11/23/19         SAMFORD	8/31/19         vs. Oregon         0         0           9/7/19         TULANE         0         0           9/14/19         KENT STATE         3         21           9/21/19         at Texas A&M         2         6           9/28/19         MISSISSIPPI STATE         1         16           10/5/19         at Florida         1         5           10/19/19         at Arkansas         1         17           10/26/19         at LSU         2         9           11/2/19         OLE MISS         2         47           11/6/19         GEORGIA         0         0           11/23/19         SAMFORD         DI	8/31/19         vs. Oregon         0         0         0.0           9/7/19         TULANE         0         0         0.0           9/14/19         KENT STATE         3         21         7.0           9/21/19         at Texas A&M         2         6         3.0           9/28/19         MISSISSIPPI STATE         1         16         16.0           10/5/19         at Florida         1         5         5.0           10/19/19         at Arkansas         1         17         17.0           10/26/19         at LSU         2         9         4.5           11/2/19         OLE MISS         2         47         23.5           11/16/19         GEORGIA         0         0         0.0           11/23/19         SAMFORD         DID NOT PLAY	8/31/19         vs. Oregon         0         0         0.0         0           9/7/19         TULANE         0         0         0.0         0           9/14/19         KENT STATE         3         21         7.0         0           9/21/19         at Texas A&M         2         6         3.0         0           9/28/19         MISSISSIPPI STATE         1         16         16.0         0           10/5/19         at Florida         1         5         5.0         0           10/19/19         at Arkansas         1         17         17.0         1           10/26/19         at LSU         2         9         4.5         0           11/2/19         OLE MISS         2         47         23.5         0           11/16/19         GEORGIA         0         0         0.0         0           11/23/19         SAMFORD         DID NOT PLAY



# COLBY #25 WOODEN Buck

6-4 • 243 • Fr. • HS Lawrenceville, Ga. (Archer) Engineering

**2019:** True freshman defensive lineman who has played in three games  $\dots$  four tackles for the season  $\dots$  first action came against Kent State

HIGH SCHOOL: Athletic defender with plenty of potential ... enrolled at Auburn in January ... key contributor for Coach Andy Dyer and the Archer High Tigers, advancing to the state Class 7A semifinals ... first team all-state, all-county and all-region ... 24/7 and Rivals rate him as a four-star prospect ... ranked No. 19 (Rivals), 21 (24/7), 28 (PrepStar) overall nationally at his position and No. 34 (Rivals), 38 (24/7) among recruits from the state of Georgia

**PERSONAL:** Birthday is December 21  $\dots$  son of Nicole and Irvin Wooden  $\dots$  has a younger brother, Caleb  $\dots$  studying in the College of Engineering

### WOODEN'S CAREER DEFENSIVE STATS

YEAR	G/GS	TT	UT	AT	TFL-YDS	QBS-YDS	FF/FR	PD	QBH	INT
2019	3/0	4	2	2	0.5-1	0.0-0	0/0	0	0	0



# CHANDLER #31 WOOTEN 6-2 • 228 • Jr. • 2L Acworth, Ga. (North Cobb)

**2019:** Veteran in the linebacking corps ... 26 tackles, 4.5 TFL for season ... two tackles vs. Oregon ... pair of tackles vs. Tulane ... two solo tackles, TFL vs. Kent State ... 2 stops against Texas A&M ... 3 tackles, TFL vs. Mississippi State ... fumble recovery, 3 tackles, TFL at Florida ... interception on an Arkansas fake punt attempt ... 5 tackles, TFL at LSU ... 2 tackles, TFL vs. Samford ... two tackles in Iron Bowl

Liberal Arts

**2018:** Second on the depth chart at sam linebacker  $\dots$  10 tackles for season  $\dots$  three tackles vs. Alabama State  $\dots$  first start came against Tennessee  $\dots$  two tackles vs. Liberty

**2017:** True freshman in a backup role at middle linebacker  $\dots$  two tackles against Mississippi State  $\dots$  four tackles vs. Ole Miss  $\dots$  two tackles at Arkansas  $\dots$   $\dots$  enrolled in January

**HIGH SCHOOL:** Registered 124 tackles and 15 TFL as a senior at North Cobb High ... Class 7A all-state and regional defensive player of the year for Coach Shane Queen ... Under Armour All-America Game

**PERSONAL:** Birthday is April 25 ... son of Kelvin and Sandra Wooten ... has two brothers, Preston and Grant ... received the 2019 Hard-Fighting Soldier award from the Fellowship of Christian Athletes ... earned his bachelor's degree from the College of Liberal Arts in December, 2019

## WOOTEN'S CAREER DEFENSIVE STATS

YEAR	G/GS	TT	UT	ΑT	TFL-YDS	QBS-YDS	FF/FR	PD	QBH	
2017	8/0	8	4	4	0.0-0	0.0-0	0/0	0	0	
2018	9/2	10	2	8	0.0-0	0.0-0	0/0	0	0	
2019	12/0	26	17	9	4.5-7	0.0-0	0/1	1	1	
Total	29/2	44	23	21	4 5-7	0.0-0	0/1	1	1	

# **WOOTEN'S CAREER GAME HIGH STATS**

Tackles5	at LSU	10/26/19
TFL1.0	4x (last: Samford)	11/23/19
FR1	at Florida	10/5/19

	<b>WOOTEN'S GAME-B</b>	Y-GAN	ME D	EFEN	ISIVE S	STATS
DATE	OPPONENT	TT	UT	AT	TFL-YDS	QBS-YDS
9/2/17	GA SOUTHERN	0	0	0	0.0-0	0.0-0
9/9/17	at Clemson		DI	D NOT P	LAY	
9/16/17	MERCER		DI	D NOT P	LAY	
9/23/17	at Missouri	0	0	0	0.0-0	0.0-0
9/30/17	MISSISSIPPI STATE	2	1	1	0.0-0	0.0-0
10/7/17	OLE MISS	4	3	1	0.0-0	0.0-0
10/14/17	at LSU	0	0	0	0.0-0	0.0-0
10/21/17	at Arkansas	2	0	2	0.0-0	0.0-0
11/4/17	at Texas A&M	0	0	0	0.0-0	0.0-0
11/11/17	GEORGIA		DI	D NOT P	LAY	
11/18/17	ULM	0	0	0	0.0-0	0.0-0
11/25/17	ALABAMA		DI	D NOT P	LAY	
12/2/17	vs. Georgia (SEC)		DI	D NOT P	LAY	
1/1/18	vs. UCF (Peach)		DI	D NOT P	LAY	
DATE	OPPONENT	TT	UT	AT	TFL-YDS	QBS-YDS
9/1/18	vs. Washington		DI	D NOT P		
9/8/18	ALABAMA STATE	3	1	2	0.0-0	0.0-0
9/15/18	LSU	0	0	0	0.0-0	0.0-0
9/22/18	ARKANSAS	0	0	0	0.0-0	0.0-0
9/29/18	SOUTHERN MISS		DI	D NOT P	LAY	
10/6/18	at Mississippi State		DI	D NOT P	LAY	
10/13/18	* TENNESSEE	3	1	2	0.0-0	0.0-0
10/20/18	at Ole Miss	1	0	1	0.0-0	0.0-0
11/3/18	* TEXAS A&M	1	0	1	0.0-0	0.0-0
11/10/18	at Georgia		DI	D NOT P	LAY	
11/17/18	LIBERTY	2	0	2	0.0-0	0.0-0
11/24/18	at Alabama	0	0	0	0.0-0	0.0-0
12/28/18	vs. Purdue	0	0	0	0.0-0	0.0-0
DATE	OPPONENT	TT	UT	AT	TFL-YDS	QBS-YDS
8/31/19	vs. Oregon	2	1	1	0.0-0	0.0-0
9/7/19	TULANE	2	2	0	0.0-0	0.0-0
9/14/19	KENT STATE	2	2	0	1.0-1	0.0-0
9/21/19	at Texas A&M	2	1	1	0.0-0	0.0-0
9/28/19	MISSISSIPPI STATE	3	2	1	1.0-2	0.0-0
10/5/19	at Florida	3	2	1	1.0-1	0.0-0
10/19/19	at Arkansas	3	1	2	0.0-0	0.0-0
10/26/19	at LSU	5	2	3	0.5-1	0.0-0
11/2/19	OLE MISS	0	0	0	0.0-0	0.0-0
11/16/19	GEORGIA	0	0	0	0.0-0	0.0-0
11/23/19	SAMFORD	2	2	0	1.0-2	0.0-0
11/30/19	ALABAMA	2	2	0	1.0-2	0.0-0

# GAME 1 // #16 AUBURN 27, #11 OREGON 21 // AUGUST 31, 2019 // ABC // AT&T STADIUM (60,662) // DALLAS, TEXAS

True freshman quarterback Bo Nix tossed a 26-yard touchdown pass to Seth Williams with nine seconds left to lead the Tigers past No. 11 Oregon, 27-21, in the season opener.

On the play before, Nix completed a 13-yard pass to Williams to put the Tigers in field-goal range with a chance to win. But rather than play it safe, he took a shot on the next play, throwing a jump ball to Williams who wrestled it away from the defender at the goal

The touchdown gave Auburn its first lead of the game and capped a 15-point second-half comeback. It was the largest comeback since the 2010 Alabama game when the Tigers overcame a 24-point deficit to win 28-27.

What changed? For starters, the defense clamped down in the second half and made a huge stop on fourth down midway through the fourth quarter to thwart an Oregon drive and keep it a one-point game. The offense also found its rhythm with Nix under center. Nix, the first rue freshman to start at quarterback for Auburn since 1946, threw for 177 yards and two touchdowns and also rushed for 42 yards in his first college game. His first career touchdown pass came late in the third quarter when he threw a quick pass to Eli Stove who took it in from 11 yards out to cut the Oregon lead to 21-13.

On the opening drive of the fourth quarter, Auburn used a heavy dose of running back Ja Tarvious Whitlow to get down to the goal line where it was backup quarterback Ioey Gatewood who took his first snap and scored on a 1-yard touchdown run to make it 21-20. Whitlow recorded his fourth career 100-yard rushing game with 110 yards on 24 carries. The sophomore also surpassed 1,000 career all-purpose yards (897 rushing, 173 receiving). As a team, the Tigers ran for 206 yards and threw for 177 yards in Saturday's

Defensively, senior safety Jeremiah Dinson led Auburn with 13 tackles, two tackles for loss and a sack - the third of his career. K.J. Britt, making his first at middle linebacker, finished second on the team with seven tackles, including 1.5 tackles for loss.

It was also a career night for defensive lineman Tyrone Truesdell, another first-time starter, who made two clutch stops late and recorded six tackles, one tackle for loss and half a sack.

At the half, Auburn trailed, 14-6, and it could have been worse if not for an 83-yard fumble recovery from Big Kat Bryant that led to an Anders Carlson field goal and swung the momentum. It was the longest fumble return by an Auburn player through records dating back to 1996.

	1		2	3	4	OT	FINAL	FIELD GOAL BRE	EAKDOWN
#11 OREGON	14		0	7	0		21	Lewis 20 WR	
#16 AUBURN	3		3	7	14	-	27	Carlson (40) (25)	42 WR
TEAM	QTR.	TIME	SCO	RING PLAY				DRIVE	SCORE
Oregon	1	10:13	CJ Ve	erdell 1 yd run (L	ewis kick)			11-74 (4:47)	0-7
Auburn	1	3:17	Ande	rs Carlson 40 yd	FG			6-58 (1:25)	3-7
Oregon	1	2:11	Spen	cer Webb 20 yd	pass from Herb	ert (Lewis kick)		3-75 (1:06)	3-14
Auburn	2	4:41	Ande	rs Carlson 25 yd	FG			4-(-4) (1:34)	6-14
Oregon	3	9:23	Darria	an Felix 6 yd run	(Stack kick)			9-53 (3:28)	6-21
Auburn	3	4:20	Eli St	ove 11 yd pass fi	rom Nix (Carlso	n kick)		4-58 (1:11)	13-21
Auburn	4	9:48	Joey	Gatewood 1 yd r	run (Carlson kicl	k)		8-69 (2:56)	20-21
Auburn	4	0:09	Seth	Williams 26 vd p	ass from Nix (C	arlson kick)		11-60 (2:05)	27-21





TEAM STATISTICS	UO	AU
First Downs	17	22
Rushes-Yards	33-90	43-206
Passing Yards	242	177
Comp-Att-Int	28-37-0	13-32-2
Total Plays-Yards	70-332	75-383
Punts-Avg.	7-48.9	6-45.0
Fumbles-Lost	1-1	1-0
Penalties-Yards	7-58	7-60
3rd Down Conv.	4-of-14	7-of-17
Time of Possession	32:28	27:32

### INDIVIDUAL STATISTICS RUSHING

UO - Verdell 14-76 (TD), Dye 6-23, Felix 2-7 (TD), Habibi-Likio 2-5, TEAM 1-(-5), Herbert 8-(-16) AU - Whitlow 24-110, Nix 7-42, Stove 1-36, Martin 4-11, Hill 1-7, Shivers 4-2, Gatewood 1-1 (TD), TEAM 1-(-3)

### **PASSING**

UO - Herbert 28-37-0-242 (TD) AU - Nix 13-31-2-177 (2 TD), TEAM 0-1-0-0

UO - Redd 9-64, Johnson III 7-98, Breeland 4-26, Webb 3-28 (TD), Verdell 2-4, Delgado 1-9, Dye 1-7, Addison 1-6 AU - Williams 4-41 (TD), Stove 3-18 (TD), Cannella 2-42, Hastings 1-38, Joiner 1-28, Nigh 1-9, Hill 1-1

### INTERCEPTIONS

UO - Holland 1-2, Graham Jr. 1-2

# GAME 2 // #10 AUBURN 24, TULANE 6 // SEPTEMBER 7, 2019 // ESPN2 // JORDAN-HARE STADIUM (85,317) // AUBURN, ALA.

Auburn did not allow a touchdown in the No. 10 Tigers' 24-6 home-opening win Saturday over Tulane.

Jeremiah Dinson's interception led to a touchdown as the Tigers shut out the Green Wave in the second half.

After Dinson picked off Tulane at Auburn's 18-yard line, the Tigers drove 82 yards in 11 plays with JaTarvious Whitlow rushing for a 14-yard touchdown and a 21-6 Auburn lead with 1:51 left in the third quarter.

Whitlow led Auburn with 96 yards on 23 carries.

Anders Carlson kicked a 22-yard field goal with 12:36 left in the game for the final score.

Bo Nix completed 19 of 37 passes for 207 yards and a touchdown.

Dinson, Daniel Thomas and Marlon Davidson paced Auburn's defense with six tackles each. Davidson made two of Auburn's five

The Tigers gained 152 of their 172 rushing yards in the second half, outgaining Tulane 379-223 for the game.

Trailing 3-0 after the first quarter, Nix hit Will Hastings for a 31-yard touchdown pass to give Auburn a 7-3 lead with 12:54 left in the half. Hastings gained 75 yards on five receptions.

After Auburn's defense forced a three-and-out, Nix connected with Seth Williams for a 40-yard gain to Tulane's 1.

Eli Stove capped the drive with a 4-yard touchdown run to increase Auburn's lead to 14-3. Tulane kicked a 32-yard field goal with 40 seconds left in the second quarter to make it 14-6 at the half.

	1		2	3	4	OT	FINAL	FIELD GOAL BREA	KDOWN
TULANE	3		3	0	0		6	Glover (44) (32)	
#10 AUBURN	0		14	7	3		24	Carlson (22)	
TEAM	QTR.	TIME	SCO	RING PLAY				DRIVE	SCORE
Tulane	1	10:13	Mere	k Glover 44 yd F0	3			9-48 (3:17)	0-3
Auburn	2	12:54	Will F	lastings 31 yd pa	ss from Nix (Ca	arlson kick)		5-66 (1:48)	7-3
Auburn	2	9:37	Eli St	ove 4 yd run (Cai	rlson kick)	· ·		7-58 (2:11)	14-3
Tulane	2	0:40	Mere	k Glover 32 yd F0	g ´			8-40 (1:54)	14-6
Auburn	3	1:51	JaTaı	vious Whitlow 14	yd run (Carlso	n kick)		11-82 (5:20)	21-6
Auburn	4	12:36	Ande	rs Carlson 22 yd	FG	,		10-59 (3:44)	24-6





TEAM STATISTICS	TU	AU
First Downs	12	20
Rushes-Yards	30-120	45-172
Passing Yards	103	207
Comp-Att-Int	10-34-1	19-37-0
Total Plays-Yards	64-223	82-379
Punts-Avg.	8-40.1	6-43.8
Fumbles-Lost	2-0	3-2
Penalties-Yards	11-80	5-51
3rd Down Conv.	2-of-15	10-of-19
Time of Possession	25:27	34:33

### INDIVIDUAL STATISTICS RUSHING

TU - McMillan 7-54, Bradwell 12-30, Dauphine 5-23, Jones 6-13 AU - Whitlow 23-96 (TD), Martin 10-32, Gatewood 6-21, Nix 2-16, Stove 2-4 (TD), Shivers 1-4, TEAM 1-(-1)

TU - McMillan 10-33-1-103, Jones 0-1-0-0 AU - Nix 19-37-0-207 (TD)

### RECEIVING

TU - Mooney 3-48, Jones 3-29, Toles 1-19, Robertson 1-3, Vallien 1-2, McCleskey 1-2 AU - Stove 7-27, Hastings 5-75 (TD), Martin 2-11, Williams 1-40, Whitlow 1-25, Hill 1-10, Cannella 1-10, Shenker 1-9

### INTERCEPTIONS

AU - Dinson 1-0

# GAME 3 // #8 AUBURN 55, KENT STATE 16 // SEPTEMBER 14, 2019 // ESPN2 // JORDAN-HARE STADIUM (84,542) // AUBURN, ALA.

Revving up the running game, No. 8 Auburn rushed for 467 yards and six touchdowns in a 55-16 Homecoming win over Kent State Saturday in the Tigers' tune-up for SEC play.

JaTarvious Whitlow gained 135 yards on 17 carries with two touchdowns. Shaun Shivers and Joey Gatewood each rushed for 102 yards. It's the first time since 1983 a trio of Auburn rushers has topped the 100-yard mark.

Kam Martin added 71 yards and a touchdown on seven carries. Quarterbacks Bo Nix (one) and Gatewood (two) added rushing touchdowns. The Tigers averaged 7.5 yards on 62 carries.

SEC Defensive Lineman of the Week Marlon Davidson recorded 2.5 of Auburn's five sacks. Tyrone Truesdell had 1.5 sacks with Big Kat Bryant getting one.

After Kent State kicked a field goal on the game's opening drive, Auburn answered with Whitlow rushing for a 3-yard TD with 5:47 left in the first quarter to give the Tigers a 7-3 lead.

Martin made it 14-3 on a 35-yard scoring run with 11 seconds remaining in the opening quarter.

After a Kent State 53-yard touchdown pass, Nix hit Sal Cannella on a 27-yard pass to set up Nix's 1-yard TD run.

Anders Carlson kicked a 45-yard field goal at the end of the half to give Auburn a 24-10 halftime lead.

Whitlow scored his second rushing touchdown on the opening drive of the second half putting the Tigers on top 31-10.

Nix hit Eli Stove on a 49-yard flea-flicker for a 38-10 Auburn lead. Nix was 12 of 16 for 161 yards and a touchdown.

Shivers' 27-yard run set up Carlson's second field goal, a 37-yarder on the opening play of the fourth quarter to make it 41-10. After Kent State's second touchdown, Malcolm Askew intercepted the Golden Flashes' pass to negate a two-point attempt.

Gatewood scored on a pair of 2-yard runs in the fourth quarter.

A Homecoming crowd of 84,542 saw the Tigers improve to 26-6 in non-conference games in the Malzahn era.

	1		2 3	4	OT	FINAL	FIELD GOAL BREA	KDOWN_
KENT STATE	3		7 0	6		16	Trickett (21) 39 WL	
#8 AUBURN	14		10 14	17	-	55	Carlson (45) (37)	
TEAM	QTR.	TIME	SCORING PLA	Y			DRIVE	SCORE
Kent State	1	8:42	Matthew Tricke	tt 21 yd FG			17-71 (6:18)	0-3
Auburn	1	5:47	JaTarvious Whi	tlow 3 yd run (Carlsor	kick)		8-69 (2:55)	7-3
Auburn	1	0:11	Kam Martin 35	yd run (Carlson kick)			7-93 (3:12)	14-3
Kent State	2	10:47	Isaiah McKoy 5	3 yd pass from Crum	(Trickett kick)		4-86 (1:13)	14-10
Auburn	2	8:16	Bo Nix 1 yd run	(Carlson kick)	` ,		7-60 (2:30)	21-10
Auburn	2	0:00	Anders Carlson	45 yd FG			12-58 (2:34)	24-10
Auburn	3	12:02	JaTarvious Whi	tlow 16 yd run (Carlso	n kick)		8-67 (2:53)	31-10
Auburn	3	5:59	Eli Stove 49 yd	pass from Nix (Carlso	on kick)		5-77 (2:11)	38-10
Auburn	4	14:55	Anders Carlson		,		9-61 (4:38)	41-10
Kent State	4	12:36		15 yd pass from Barre	tt (2-pt failed)		10-75 (2:19)	41-16
Auburn	4	8:49		2 yd run (Ledbetter k			7-69 (3:47)	48-16
Auburn	4	2:27		d 2 yd run (Ledbetter k			9-69 (4:40)	55-16





TEAM STATISTICS	KSU	AU
First Downs	19	32
Rushes-Yards	32-92	62-467
Passing Yards	229	166
Comp-Att-Int	18-36-0	13-17-0
Total Plays-Yards	68-321	79-633
Punts-Avg.	7-43.7	2-36.0
Fumbles-Lost 0-0	2-0	
Penalties-Yards	5-53	6-59
3rd Down Conv.	9-of-18	8-of-13
Time of Possession	26:37	33:23

# INDIVIDUAL STATISTICS

### RUSHING

KSU - Crum 11-30, Barrett 4-27, Banga 4-14, Shaw 6-9, Elmore 1-5, Williams 5-4, Price 1-3

AU - Whitlow 17-135 (2 TD), Gatewood 12-102 (2 TD), Shivers 12-102, Martin 7-71 (TD), Nix 7-21 (TD), Joiner 4-19, Miller 2-13, Sandberg 1-4

### PASSING

KSU- Crum 15-24-198-0 (TD), Barrett 3-11-31-0 (TD) AU - Nix 12-16-161-0 (TD), Gatewood 1-1-5-0

### RECEIVING

KSU - McKoy 4-85 (TD), Price 4-41 (TD), Dixon 4-30, Dulka 2-34, Shaw 2-33, Carrigan 2-6

AU - Stove 6-88 (TD), Wilson 3-21, Cannella 1-27, Schwartz 1-13, Hastings 1-11, Joiner 1-6

INTERCEPTIONS

None

### GAME 4 // #8 AUBURN 28, #17 TEXAS A&M 20 // SEPTEMBER 21, 2019 // CBS // KYLE FIELD (101,681) // COLLEGE STATION, TEXAS

Auburn's perfect record in Kyle Field remains intact after the 8th-ranked Tigers went on the road Saturday and knocked off No. 17 Texas A&M, 28-20, in their first SEC game of 2019. With the win, Auburn is now 4-0 all-time in College Station.

The Tigers struck early and often in Saturday's contest. On their opening drive, sophomore wide receiver Anthony Schwartz took a reverse and went 57 yards to the house to make it 7-0. It was Auburn's longest rush of the season and the longest rush in Schwartz's career. It was also the longest rush by any Auburn in the series against Texas A&M.

Two drives later, Auburn found the end zone again. This time, it was backup quarterback Joey Gatewood who connected with John Samuel Shenker on a six-yard touchdown pass. For Gatewood, it was his first career touchdown pass.

The Tigers took a 14-3 lead into the locker room at halftime.

In the second half, it was the Auburn defense that served as the catalyst. After allowing just 12 yards rushing to Texas A&M in the first half, the Tigers caused a turnover on the first play of the second half when safety Daniel Thomas forced a fumble and recovered it himself.

The turnover led to another Auburn score as starting quarterback Bo Nix marched the offense down the field and found Seth Williams for a 9-yard touchdown reception to make it 21-3.

Nix, a true freshman who was playing in his first true road game, finished 12 of 20 through the air for 100 yards and the touchdown. He also rushed 12 times for 38 yards, including a 7-yard run on third-and-five late in the fourth quarter to put the game away. As a team, the Tigers outgained Texas A&M on the ground, 193-56.

The Aggies didn't score their first touchdown until early in the fourth quarter, but Auburn responded with a 12-play, 69-yard drive that took over six minutes and was capped off by an 8-yard touchdown run from JaTarvious Whitlow. The sophomore running back led the Tigers with 67 yards on 18 carries.

Senior Derrick Brown was dominant for the Auburn defense with four tackles, three tackles for loss, two sacks, two pass break-ups and a forced fumble. The two sacks and three tackles for loss were single-game career highs for the preseason All-American.

Fellow defensive lineman Tyrone Truesdell also added a sack, and the Tigers won the battle up front as they recorded seven tackles for loss, seven quarterback hurries and held Texas A&M to just 56 yards rushing, the fewest by the Aggies all-time in the series.

	1		2	3	4	OT	FINAL	FIELD GOAL BRE	AKDOWN
#8 AUBURN	14		0	7	7		28	-	
#17 TEXAS A&M	0		3	0	17	-	20	47 WL (33) 52 WL	(23)
TEAM	QTR.	TIME	SCO	RING PLAY				DRIVE	SCORE
Auburn	1	13:19	Antho	ny Schwartz 57	yd run (Carlson	kick)		7-75 (1:41)	7-0
Auburn	1	0:39	John (	Samuel Shenker 6	yd pass from Ga	tewood (Carlson kick	()	6-46 (2:36)	14-0
Texas A&M	2	12:59	Seth	Small 33 yd FG				6-64 (2:40)	14-3
Auburn	3	12:05	Seth	Williams 9 yd pa	ss from Nix (Car	rlson kick)		6-38 (2:47)	21-3
Texas A&M	4	14:28	Quart	ney Davis 27 yd	pass from Mon	d (Small kick)		8-85 (3:38)	21-10
Auburn	4	8:27	JaTar	vious Whitlow 8	yd run (Carlson	kick)		12-69 (6:01)	28-10
Texas A&M	4	5:36	Seth	Small 23 yd FG	` `	,		12-69 (2:51)	28-13
Texas A&M	4	2:12	Ainias	s Smith 15 yd pa	ss from Mond (S	Small kick)		8-81 (2:18)	28-10





AU	TAMU
16	23
42-193	21-56
106	335
13-21-0	31-49-0
63-299	70-391
8-43.8	6-56.0
1-0	3-1
12-74	8-50
4-of-12	5-of-14
28:22	31:38
	16 42-193 106 13-21-0 63-299 8-43.8 1-0 12-74 4-of-12

# INDIVIDUAL STATISTICS

### RUSHIN

AU - Whitlow 12-67 (TD), Schwartz 1-57 (TD), Nix 12-38, Shivers 6-14, Stove 2-13, Gatewood 1-4, Miller 1-2, TEAM 1-(-2) TAMU - Mond 9-26, Kibodi 6-21, Spiller 6-9

### PASSING

AU - Nix 12-20-100-0 (TD), Gatewood 1-1-5-0 (TD) TAMU - Mond 31-49-335-0 (2 TD)

## RECEIVING

AU - Williams 4-47 (TD), Schwartz 2-30, Joiner 2-6, Wilson 2-6, Stove 1-17, Shenker 1-6, Shivers 1-(-6)
TAMU - Ausbon 8-111, Davis 5-82 (TD), Rogers 4-45, Kibodi

4-21, Wydermyer 3-20, Spiller 3-19, Buckley 2-22, Smith 1-15 (TD), Beal 1-0

# INTERCEPTIONS

None

# GAME 5 // #7 AUBURN 56, MISSISSIPPI STATE 26 // SEPTEMBER 28, 2019 // ESPN // JORDAN-HARE STADIUM (87,451) // AUBURN, ALA.

A touchdown on the Tigers' first offensive play set the tone Saturday in No. 7 Auburn's 56-23 dismantling of Mississippi State at sold-out Jordan-Hare Stadium

Quarterback Bo Nix completed 16 of 21 passes for 335 yards and two touchdowns, adding 56 rushing yards and a third touchdown.

Auburn (5-0) scored six touchdowns in the first half and led 42-9 at intermission.

JaTarvious Whitlow scored three touchdowns in the first half, including a 30-yarder on Auburn's first play.

The Tigers forced three-and-outs on State's first two possessions, after which the Bulldogs' rushing yardage was minus-19.

Nix scored on a nine-yard touchdown run to give Auburn a 14-0 lead with 9:46 left in the first quarter.

After Jordyn Peters recovered a fumble at State's 18-yard line, Malik Miller's block paved the way for Anthony Schwartz on a 13-yard TD sweep to make it 21-0 just six minutes into the game.

After a Mississippi State touchdown, Whitlow scored his second touchdown from three yards out to put Auburn ahead 28-6 with 13:18 left in the second quarter.

Nix's 39-yard touchdown pass to Seth Williams gave Auburn a 35-9 lead at the 5:33 mark.

Jeremiah Dinson recovered a fumble late in the half. Nix connected with Schwartz for a 48-yard pass, the game's longest play. With 12 seconds left in the half. Whitlow scored his third touchdown.

Auburn kept the pressure on in the second half, scoring on the opening drive on Nix's 32-yard pass to Williams. Nix and Williams teamed up eight times for 161 yards and two touchdowns. Nix went over the 300-yard mark for the first time in his Auburn career on a 31-yard pass to Sal Cannella.

Kam Martin scored Auburn's final touchdown on a 7-yard run with 14:16 left in the fourth quarter. The Tigers gained 578 yards. Auburn forced two turnovers and limited State's Kylin Hill, the SEC's leading rusher, to 45 yards on 17 carries, a 2.6 per carry average, less than half of his 6.1 average.

Daniel Thomas led Auburn with six tackles. K.J. Britt added five, including two of the Tigers' five tackles for loss.

	1		2 3	4	OT	FINAL	FIELD GOAL BREA	AKDOWN
MISSISSIPPI STATE	6		3 7	7		23	Christmann (27)	
#7 AUBURN	21	2	1 7	7	-	56	-	
TEAM	QTR.	TIME	SCORING PLAY				DRIVE	SCORE
Auburn	1	12:55	JaTarvious Whitlow 30	yd run (Carlso	n kick)		1-30 (0:09)	7-0
Auburn	1	9:46	Bo Nix 9 yd run (Carlso	on kick)	,		5-47 (1:24)	14-0
Auburn	1	8:59	Anthony Schwartz 13 y	d run (Carlson	kick)		2-18 (0:42)	21-0
Mississippi State	1	2:20	Stephen Guidry 9 yd pass	from Shrader (0	Christmann kick failed)		12-75 (6:39)	21-6
Auburn	2	13:18	JaTarvious Whitlow 3 y	d run (Carlson	kick)		11-78 (3:52)	28-6
Mississippi State	2	7:55	Jace Christmann 27 yo	IFG `	,		11-66 (5:23)	28-9
Auburn	2	5:33	Seth Williams 39 yd pa	iss from Nix (C	arlson kick)		5-74 (2:22)	35-9
Auburn	2	0:12	JaTarvious Whitlow 3 y	d run (Carlson	kick)		11-92 (2:32)	42-9
Auburn	3	13:28	Seth Williams 32 yd pa				4-75 (1:32)	49-9
Mississippi State	3	2:13	Osirus Mitchell 21 yd p				6-65 (3:16)	49-16
Auburn	4	14:16	Kam Martin 7 yd run (C		,		7-75 (2:57)	56-16
Mississippi State	4	0:50	Garrett Shrader 7 yd ru		kick)		8-78 (3:13)	56-23





TEAM STATISTICS	MS	AU
First Downs	21	25
Rushes-Yards	38-118	45-217
Passing Yards	216	361
Comp-Att-Int	13-26-0	18-24-0
Total Plays-Yards	64-334	69-578
Punts-Avg.	6-41.7	1-43.0
Fumbles-Lost	3-2	4-3
Penalties-Yards	9-70	5-37
3rd Down Conv.	3-of-12	6-of-10
Time of Possession	32:35	27:25

# INDIVIDUAL STATISTICS RUSHING

MSU - Shrader 16-89 (TD), Hill 17-45, Witherspoon 2-3, Gibson 1-(-1), TEAM 1-(-2), Stevens 1-(-16)

AU - Nix 7-56 (TD), Whitlow 10-55 (3 TD), Williams 7-32, Martin 8-31 (TD), Schwartz 3-25 (TD), Shivers 4-22, Stove 1-3, Miller 1-1, TEAM 2-(-2), Gatewood 2-(-6)

### PASSING

MSU - Shrader 12-23-0-209 (2 TD), Stevens 1-3-0-7 AU - Nix 16-21-0-335 (2 TD), Gatewood 2-3-0-26

### RECEIVING

MSU - Green 3-69, Mitchell 2-33 (TD), Thomas 2-22, Hill 2-21, Payton 1-30, Zuber 1-20, Spivey 1-12, Guidry 1-9 (TD) AU - Williams 8-161 (2 TD), Schwartz 2-67, Cannella 2-39, Hastings 2-25, Stove 1-27, Miller 1-16, Wilson 1-16, Farrar 1-10

# INTERCEPTIONS

None

# GAME 6 // #10 FLORIDA 24, #7 AUBURN 13 // OCTOBER 5, 2019 // CBS // BHG STADIUM (90,584) // GAINESVILLE, FLA.

No. 7 Auburn suffered its first loss of the season Saturday as the Tigers dropped a 24-13 contest on the road at No. 10 Florida.

The Gators struck first with a long touchdown on their first possession, but the Auburn defense responded with three turnovers on the next four Florida drives. Two of the turnovers led to field goals (48, 39) by Anders Carlson, who made it 7-6 at the end of the first quarter.

Sophomore Christian Tutt forced the first turnover when he sacked Florida quarterback Kyle Trask and jarred the ball loose. Chandler Wooten fell it on it for the for the fumble recovery. It was the first career forced fumble for Tutt and first career fumble recovery for Wooten.

Then, on the very next Florida possession, Auburn linebacker K.J. Britt made a big hit on the running back to pop the ball loose. This time, it was defensive lineman Tyrone Truesdell who came up with it for his second career fumble recovery.

And then with Florida knocking on the door late in the quarter, it was the Auburn defense that came up with yet another fumble and recovery. Senior Marlon Davidson shot off the edge and hit Trask just as he was trying to throw the football. Fellow defensive lineman Derrick Brown picked up the loose ball and returned it 42 yards.

In records dating back through 1996, this was the first game the Tigers recovered three fumbles in a quarter.

The Auburn offense found the end zone early in the second quarter when, on the first play after a failed fake punt attempt, quarterback Bo Nix connected with Seth Williams on a 32-yard touchdown pass. It was Nix's eighth touchdown pass this season, and the fifth receiving touchdown for Williams, who now has 10 for his career.

Williams led the Tigers with four catches for 79 yards and the touchdown.

Auburn still trailed 17-13 at the half, and it stayed that way for most of the second half until late in the fourth quarter when Florida extended the lead with an 88-yard touchdown run from Lamical Perine.

Prior to that, Brown made another game-changing play early in the fourth quarter when he got to Trask, knocked the ball away and then grabbed it out of the air for his second fumble recovery of the game. The last Auburn player to with two fumble recoveries in a game was Montravius Adams at Mississippi State in 2016.

As a unit, the Auburn defense finished with seven tackles for loss, four sacks and the four fumble recoveries. Sophomore linebacker Zakoby McClain led the way with 10 tackles.

	1		2	3	4	OT	FINAL	FIELD GOAL BREA	AKDOWN
#7 AUBURN	6		7	0	0	-	13	Carlson (48) (39)	
#10 FLORIDA	7		10	0	7		24	McPherson (41)	
TEAM	QTR.	TIME	SCOF	RING PLAY				DRIVE	SCORE
Florida	1	13:12	Fredd	ie Swain 64 yd pa	ss from Trask	(McPherson kick)		2-64 (0:40)	0-7
Auburn	1	7:11	Ander	s Carlson 48 yd F	G			4-9 (1:37)	3-7
Auburn	1	3:01	Ander	s Carlson 39 yd F	G			7-23 (3:13)	6-7
Florida	2	13:28	Josh I	Hammond 13 yd p	ass from Tras	k (McPherson kick)		2-18 (0:45)	6-14
Auburn	2	10:23	Seth \	Nilliams 32 yd pa:	ss from Nix (Ca	arlson kick)		1-32 (0:07)	13-14
Florida	2	5:49	Evan	McPherson 41 yd	FG			10-51 (4:34)	13-17
Florida	4	9:04	Lamic	al Perine 88 yd ru	ın (McPherson	kick)		1-88 (0:15)	13-24





TEAM STATISTICS	AU	UF
First Downs	12	19
Rushes-Yards	34-124	33-132
Passing Yards	145	266
Comp-Att-Int	11-27-3	25-39-0
Total Plays-Yards	61-269	72-398
Punts-Avg.	8-40.8	7-47.1
Fumbles-Lost	2-1	4-4
Penalties-Yards	9-70	6-55
3rd Down Conv.	2-of-14	4-of-15
Time of Possession	26:19	33:41

# INDIVIDUAL STATISTICS

### RUSHING

AU - Whitlow 18-81, Martin 5-29, Nix 10-29, Schwartz 1-(-4) UF - Perine 14-130 (TD), Davis 5-16, Jones 3-13,

Hammond 1-6, Pierce 1-3, Townsend 1-(-1), Trask 8-(-35)

### PASSING

AU - Nix 11-27-3-145 (TD)

UF - Trask 19-31-0-234 (2 TD), Jones 5-7-0-28, Krull 1-1-0-4

### RECEIVING

AU - Williams 4-79 (TD), Miller 2-22, Stove 2-14, Hastings 1-13, Cannella 1-12, Wilson 1-5 UF - Pitts 8-65, Swain 6-146 (TD), Perine 4-15, Hammond 2-23, Cleveland 2-(-1), Jefferson 1-10, Grimes 1-4, Trask 1-4

# INTERCEPTIONS

UF- Davis 1-41, Wilson 1-0, Stiner 1-0

# GAME 7 // #11 AUBURN 51, ARKANSAS 10 // OCTOBER 19, 2019 // SECN // DWRR STADIUM (54,619) // FAYETTEVILLE, ARK.

Marlon Davidson and Derrick Brown set the tone on the opening series while the Tigers' quick-strike offense scored seven touchdowns in No. 11 Auburn's 51-10 SEC West victory at Arkansas.

Arkansas won the toss and elected to receive, hoping to gain early momentum. Instead, it was Auburn's defense making a statement from the get-go.

On the second play, the 320-pound Brown ran down Razorbacks running back Rakeem Boyd for no gain. On the next play, Davidson sacked quarterback Ben Hicks, forcing and recovering a fumble at the Arkansas 22-yard line.

Two Bo Nix passes to Anthony Schwartz gained 18 yards, then Nix kept for a 4-yard touchdown run and a 7-0 Auburn lead with 12:38 left in the first quarter.

After Auburn's defense forced a three-and-out, Kam Martin began another three-play touchdown drive by racing down the right sideline 52 yards to the Razorbacks' 11-vard-line.

Shaun Shivers' 6-yard TD run put Auburn ahead 14-0 fewer than five minutes into the game.

Auburn made it 17-0 with 51 seconds left in the first on Anders Carlson's 44-yard field goal, capping a 13-play, 55-yard drive. Davidson recorded his second sack on third-and-8 early in the second quarter. On the next play, Chandler Wooten made his first career interception on Arkansas' fake punt pass.

The Razorbacks kicked a 27-yard field goal after a 16-play, 77-yard drive that took half of the third quarter to make it 17-3. Auburn answered quickly, scoring 14 points in 22 seconds, with Nix hitting Seth Williams for a 48-yard touchdown pass at the 4:10

Carlson's extra point was Auburn's 303rd consecutive PAT, an NCAA record streak that started in 2013.

Javaris Davis' diving interception immediately regained possession for Auburn, then after Schwartz gained 28 yards on a reverse, Nix and Schwartz combined for a 28-yard touchdown pass and 31-3 Auburn lead.

Arkansas scored its only touchdown on a 45-yard pass after recovering a fumble, trimming Auburn's lead to 31-10 after three quarters.

Nix and Williams hooked up for their second touchdown of the game and seventh TD of the season to put Auburn on top 37-10. Davidson, Brown, Roger McCreary and Jamien Sherwood each tallied five tackles to lead Auburn's defense. Michael Harris recovered a fumble for Auburn's fourth takeaway.

	1		2	3	4	OT	FINAL	FIELD GOAL BREAK	KDOWN
#11 AUBURN	17		0	14	20		51	Carlson (44) 48 WR	
ARKANSAS	0		0	10	0		10	Limpert 44 WR (28)	
TEAM	QTR.	TIME	SCC	RING PLAY				DRIVE	SCORE
Auburn	1	12:38	Bo N	lix 4 yd run (Carls	son kick)			3-22 (1:02)	7-0
Auburn	1	10:48	Shar	ın Shivers 6 yd ru	ın (Carlson kick	)		3-63 (0:57)	14-0
Auburn	1	0:51	Ande	ers Carlson 44 yd	FĠ			13-55 (5:32)	17-0
Arkansas	3	5:53	Con	nor Limpert 28 yd	FG			16-77 (7:30)	17-3
Auburn	3	4:19	Seth	Williams 48 yd p	ass from Nix (C	arlson kick)		5-72 (1:34)	24-3
Auburn	3	3:57	Anth	ony Schwartz 28	yd pass from N	ix (Carlson kick)		2-56 (0:16)	31-3
Arkansas	3	0:14	Che	enne O'Grady 45	yd pass from I	Hicks (Limpert kick)		1-45 (0:10)	31-10
Auburn	4	11:54	Seth	Williams 15 yd p	ass from Nix (C	arlson kick failed)		8-64 (3:20)	37-10
Auburn	4	7:03	Jay .	Jay Wilson 17 yd	pass from Gate	wood (Carlson kick)		8-59 (4:21)	44-10
Auburn	4	2:27		ld Joiner 32 yd ru				5-65 (3:02)	51-10





TEAM STATISTICS	AU	ARK
First Downs	24	14
Rushes-Yards	51-298	28-52
Passing Yards	193	182
Comp-Att-Int	13-19-0	19-40-0
Total Plays-Yards	70-491	68-234
Punts-Avg.	2-47.0	6-36.8
Fumbles-Lost	1-1	2-2
Penalties-Yards	5-45	4-34
3rd Down Conv.	7-of-13	4-of-16
Time of Possession	30:25	29:35

# INDIVIDUAL STATISTICS RUSHING

AU - Martin 10-84, Joiner 4-59 (TD), D. Williams 11-48, Schwartz 2-30, Gatewood 6-24, Nix 8-19 (TD), Miller 2-9, TEAM 3-(-3)

ARK - Boyd 13-39, Whaley 4-12, Hammonds 1-3, O'Grady 1-3, Burks 2-(-1), Hicks 7-(-4)

### PASSING

AU - Nix 12-17-176-0 (3 TD), Gatewood 1-2-17-0, (TD) ARK - Hicks 19-39-182-1 (TD), Loy 0-1-0-1

### RECEIVING

AU - Schwartz 6-73 (TD), Williams 4-90 (2 TD), Wilson 1-17 (TD), Cannella 1-7, Jackson 1-6 ARK - O'Grady 7-72 (TD), Knox 3-34, Burks 3-28, Boyd 2-26, Whaley 2-19, Morris 1-8, Hammonds 1-(-5)

# INTERCEPTIONS

AU - Wooten 1-2, Davis 1-0

# GAME 8 // #2 LSU 23, #9 AUBURN 20 // OCTOBER 26, 2019 // CBS // TIGER STADIUM (102,160) // BATON ROUGE, LA.

No. 9 Auburn, playing in its second top-10 matchup of October, held No. 2 LSU to a season-low 23 points Saturday, but the upset bid from the visiting Tigers came up short in a 23-20 loss on the road.

Auburn was up to the challenge early, holding LSU to 47 total yards and no points in the first quarter. It was only the second quarter this season that LSU was held scoreless. Thanks to a 30-yard field goal from Anders Carlson, Auburn led 3-0 after the first quarter. Following an LSU touchdown, Auburn answered with a touchdown of its own when quarterback Bo Nix took it in from a yard out on 4th-and-1 to give his team the lead back late in the first half. The drive started deep in LSU territory after Jeremiah Dinson forced

a fumble on a punt return that was recovered by teammate Jamien Sherwood.

LSU tacked on a late field goal to tie the score, 10-10, going into the locker room at halftime.

Auburn jumped out early in the third behind a 70-yard run from freshman D.J. Williams that led to another Carlson field goal to put the visitors back on top, 13-10. Williams recorded his first career 100-yard rushing performance with 130 yards on 13 carries.

It was the defense's turn after that as Auburn came up with two critical stops in the third quarter to keep LSU off the board. First, the defense made a goal-line stand. Auburn stuffed three straight runs inside the 3-yard line, and on 4th-and-goal, Dinson and Noah Igbinoghene converged to make the tackle for no gain on a screen pass. Then, on the very next drive, sophomore corner-back Roger McCreary intercepted LSU quarterback Joe Burrow at the 1-yard line.

For McCreary, it was his first career interception at Auburn. It was only the fourth interception thrown by Burrow this year.

Burrow and the LSU offense responded, however, with a touchdown late in the third quarter and then another one early in the fourth to take a 23-13 lead.

Auburn continued to fight and with 2:32 to go, Nix connected with Seth Williams on a 5-yard touchdown pass to make it 23-20. The ensuing onside kick was recovered by LSU, which all but sealed the outcome.

Defensively, five different Auburn players finished with 10 or more tackles – led by Dinson, who tied his career high with 15 tackles. Freshman linebacker Owen Pappoe also had a career high in tackles with seven and recorded 1.5 tackles for loss and a sack.

It was another outstanding performance from senior defensive lineman Derrick Brown, who finished with seven tackles, two tackles for loss and a sack.

1		2	3	4	OT	FINAL	FIELD GOAL BREA	<u>AKDOWN</u>
3		7	3	7		20	Carlson (30) (23)	
0		10	6	7		23	York (20)	
QTR.	TIME	SCOF	RING PLAY				DRIVE	SCORE
1	8:39	Ande	s Carlson 30 yd F	-G			14-42 (4:07)	3-0
2	12:28	Terrace Marshall Jr. 20 yd pass from Burrow (York kick)					10-89 (3:34)	3-7
2	3:06	Bo Ni	x 1 yd run (Carlso	n kick)			7-22 (3:18)	10-7
2	0:33	Cade	Cade York 20 yd FG				10-73 (2:33)	10-10
3	11:42	Ande					5-73 (2:08)	13-10
3	4:58				kick failed)		4-45 (0:55)	13-16
4	13:29						11-67 (4:23)	13-23
4	2:32	Seth 1	Nilliams 5 yd pas	s from Ńix (Ca	rlson kick)		4-49 (0:54)	20-23
	QTR.  1 2 2 2 3 3 4	QTR. TIME  1 8:39 2 12:28 2 3:06 2 0:33 3 11:42 3 4:58 4 13:29	QTR.         TIME         SCOF           1         8:39         Ander           2         12:28         Terrac           2         3:06         Bo Ni           2         0:33         Cade           3         11:42         Ander           3         4:58         Clyde           4         13:29         Joe B	QTR.         TIME         SCORING PLAY           1         8:39         Anders Carlson 30 yd F           2         12:28         Terrace Marshall Jr. 20           2         3:06         Bo Nix 1 yd run (Carlsot           2         0:33         Cade York 20 yd FG           3         11:42         Anders Carlson 23 yd F           3         4:58         Clyde Edwards-Helaire           4         13:29         Joe Burrow 6 yd run (Y	QTR.         TIME         SCORING PLAY           1         8:39         Anders Carlson 30 yd FG           2         12:28         Terrace Marshall Jr. 20 yd pass from           2         3:06         Bo Nix 1 yd run (Carlson kick)           2         0:33         Cade York 20 yd FG           3         11:42         Anders Carlson 23 yd FG           3         4:58         Clyde Edwards-Helaire 6 yd run (York kick)           4         13:29         Joe Burrow 6 yd run (York kick)	3 7 3 7 0 10 6 7  OTR. TIME SCORING PLAY 1 8:39 Anders Carlson 30 yd FG 2 12:28 Terrace Marshall Jr. 20 yd pass from Burrow (York kick) 2 3:06 Bo Nix 1 yd run (Carlson kick) 2 0:33 Cade York 20 yd FG 3 11:42 Anders Carlson 23 yd FG 3 11:42 Anders Carlson 23 yd FG 4 13:29 Joe Burrow 6 yd run (York kick failed) Joe Burrow 6 yd run (York kick)	3 7 3 7 20 0 10 6 7 23  OTR. TIME SCORING PLAY 1 8:39 Anders Carlson 30 yd FG 2 12:28 Terrace Marshall Jr. 20 yd pass from Burrow (York kick) 2 3:06 Bo Nix 1 yd run (Carlson kick) 2 0:33 Cade York 20 yd FG 3 11:42 Anders Carlson 23 yd FG 3 4:58 Clyde Edwards-Helaire 6 yd run (York kick failed) 4 13:29 Joe Burrow 6 yd run (York kick)	3 7 3 7 - 20 Cartson (30) (23) 0 10 6 7 - 23 York (20)  OTR. TIME SCORING PLAY DRIVE 1 8:39 Anders Carlson 30 yd FG 14-42 (4:07) 2 12:28 Terrace Marshall Jr. 20 yd pass from Burrow (York kick) 10-89 (3:34) 2 3:06 Bo Nix 1 yd run (Carlson kick) 7-22 (3:18) 2 0:33 Cade York 20 yd FG 10-73 (2:33) 3 11:42 Anders Carlson 23 yd FG 5-73 (2:08) 3 4:58 Clyde Edwards-Helaire 6 yd run (York kick failed) 4-45 (0:55) 4 13:29 Joe Burrow 6 yd run (York kick) 11-67 (4:23)





TEAM CTATICTICS	AII	1.011
TEAM STATISTICS	AU	LSU
First Downs	16	30
Rushes-Yards	33-130	46-187
Passing Yards	157	321
Comp-Att-Int	15-36-1	32-42-1
Total Plays-Yards	69-287	88-508
Punts-Avg.	10-46.2	6-38.2
Fumbles-Lost	1-0	1-1
Penalties-Yards	15-98	12-118
3rd Down Conv.	5-of-18	9-of-19
Time of Possession	26:58	33:02

# INDIVIDUAL STATISTICS RUSHING

AU - Williams 13-130, Shivers 4-22, Whitlow 3-9, Gatewood 1-2, Martin 1-2, Miller 1-1, Nix 9-(-16) (TD), TEAM 1-(-20) LSU - Edwards-Helaire 26-136 (TD), Burrow 13-31 (TD), Davis-Price 4-22, TEAM 3-(-2)

### **PASSING**

AU - Nix 15-35-157-1 (TD), TEAM 0-1-0-0 LSU - Burrow 32-42-321-1 (TD)

### RECEIVING

AU - S. Williams 4-65 (TD), Schwartz 3-33, D. Williams 2-21, Stove 2-12, Wilson 2-9, Miller 1-11, Shenker 1-6 LSU - Chase 8-123, Jefferson 7-60, Edwards-Helaire 7-51, Moss 7-45, Marshall Jr. 2-29 (TD), Davis-Price 1-13

INTERCEPTIONS AUBURN - McCreary 1-0 LSU - Stingley Jr. 1-0

# GAME 9 // #11 AUBURN 20, OLE MISS 14 // NOVEMBER 2, 2019 // ESPN // JORDAN-HARE STADIUM (87,451) // AUBURN, ALA.

A touchdown on the Tigers' first offensive play set the tone Saturday in No. 7 Auburn's 56-23 dismantling of Mississippi State at sold-out Jordan-Hare Stadium

Quarterback Bo Nix completed 16 of 21 passes for 335 yards and two touchdowns, adding 56 rushing yards and a third touchdown.

Auburn (5-0) scored six touchdowns in the first half and led 42-9 at intermission.

JaTarvious Whitlow scored three touchdowns in the first half, including a 30-yarder on Auburn's first play.

The Tigers forced three-and-outs on State's first two possessions, after which the Bulldogs' rushing yardage was minus-19.

Nix scored on a nine-yard touchdown run to give Auburn a 14-0 lead with 9:46 left in the first quarter.

After Jordyn Peters recovered a fumble at State's 18-yard line, Malik Miller's block paved the way for Anthony Schwartz on a 13yard TD sweep to make it 21-0 just six minutes into the game.

After a Mississippi State touchdown, Whitlow scored his second touchdown from three yards out to put Auburn ahead 28-6 with

Nix's 39-yard touchdown pass to Seth Williams gave Auburn a 35-9 lead at the 5:33 mark.

Jeremiah Dinson recovered a fumble late in the half. Nix connected with Schwartz for a 48-yard pass, the game's longest play. With 12 seconds left in the half. Whitlow scored his third touchdown.

Auburn kept the pressure on in the second half, scoring on the opening drive on Nix's 32-yard pass to Williams. Nix and Williams teamed up eight times for 161 yards and two touchdowns. Nix went over the 300-yard mark for the first time in his Auburn career on a 31-yard pass to Sal Cannella.

Kam Martin scored Auburn's final touchdown on a 7-yard run with 14:16 left in the fourth quarter. The Tigers gained 578 yards. Auburn forced two turnovers and limited State's Kylin Hill, the SEC's leading rusher, to 45 yards on 17 carries, a 2.6 per carry average, less than half of his 6.1 average.

Daniel Thomas led Auburn with six tackles. K.J. Britt added five, including two of the Tigers' five tackles for loss.

	1		2	3	4	OT	FINAL	FIELD GOAL BRE	AKDOWN
OLE MISS	0		7	0	7		14	-	
#11 AUBURN	0		10	10	0		20	Carlson 42 WL 49 V	VR (20) (38) 49 WR
TEAM	QTR.	TIME	SC	ORING PLAY				DRIVE	SCORE
Auburn	2	6:03	Anders Carlson 20 yd FG					14-72 (4:59)	3-0
Auburn	2	2:34	D.J	. Williams 1 yd run	(Carlson kick)			3-80 (2:34)	10-0
Ole Miss	2	0:44	Joh	n Rhys Plumlee 4 y	d run (Logan k	ick)		3-23 (0:22)	10-7
Auburn	3	10:09	Во	Nix 1 yd run (Carlso	on kick)		13-54 (4:43)	17-7	
Auburn	3	4:15	An	ders Carlson 38 yd I	-G		13-53 (4:54)	20-7	
Ole Miss	4	5:45	Sne	Snoop Conner 1 yd run (Logan kick)				15-91 (5:35)	20-14





TEAM STATISTICS	OM	AU
First Downs	16	26
Rushes-Yards	42-167	46-167
Passing Yards	99	340
Comp-Att-Int	14-27-1	30-44-0
Total Plays-Yards	69-266	90-507
Punts-Avg.	8-42.6	3-38.0
Fumbles-Lost	1-0	2-1
Penalties-Yards	2-25	3-44
3rd Down Conv.	3-of-15	12-of-21
Time of Possession	23:57	36:03

### INDIVIDUAL STATISTICS RUSHING

UM - Plumlee 17-92 (TD), Ealy 14-48, Conner 6-20 (TD), Corral 3-20, Phillips 1-4, TEAM 1-(-13)

AU - D.J. Williams 24-93 (TD), Martin 7-33, Nix 8-28 (TD), Shivers 5-14, Schwartz 1-4, Joiner 1-3

### **PASSING**

UM - Plumlee 11-21-1-86, Corral 3-6-0-13 AU - Nix 30-44-0-340

UM - Ealy 4-16, Moore 3-14, Conner 2-33, Knight 2-7, Sanders 1-17, Cooley 1-6, Jackson 1-6

AU - Schwartz 8-89, S. Williams 6-46, Stove 5-44, D.J. Williams 3-11, Wilson 2-47, Hastings 2-12, Joiner 1-78

### INTERCEPTIONS

AU - Tutt 1-57

# GAME 10 // #5 GEORGIA 21, #13 AUBURN 14 // NOVEMBER 16, 2019 // CBS // JORDAN-HARE STADIUM (87,451) // AUBURN, ALA

No. 13 Auburn rallied for two fourth-quarter touchdowns to earn two opportunities for game-tying drives before falling 21-14 Saturday to No. 5 Georgia at a sold-out Jordan-Hare Stadium in the Deep South's Oldest Rivalry.

Trailing 21-0 after three quarters, Auburn's comeback began with Bo Nix's 3-yard touchdown pass to Eli Stove with 10:04 left in the fourth quarter, capping a 12-play, 75-yard drive.

After a three-and-out by Auburn's defense, Auburn struck quickly, driving 57 yards on five plays in 68 seconds. Nix's 2-yard touchdown run, the first rushing TD allowed by Georgia this season, pulled Auburn within seven points with 7:03 remaining.

Again, the Tigers' defense came through, forcing a three-and-out to regain possession for Auburn at its 28-yard line with 6 minutes to play. On fourth-and-5 from midfield, Nix scrambled for 8 yards to keep Auburn's hopes alive at Georgia's 42. On fourth-and-2 at UGA's 34, Nix's pass to Harold Joiner was incomplete, giving the ball back to Georgia.

Once again, Auburn's defense forced a three-and-out, giving the Tigers' possession at Auburn's 30 with 2:03 to play, but the Tigers

Nix completed 30-of-50 passes for 245 yards and touchdown, adding 42 rushing yards on 13 carries and a TD.

Seth Williams made 13 receptions for 121 yards. Jeremiah Dinson led the defensive effort with eight tackles, while Daniel Thomas made two of Auburn's five tackles for loss.

Auburn trailed 21-0 heading to the fourth quarter after Georgia drove 88 yards on 12 plays, scoring on Jake Fromm's third touchdown pass, a 5-yarder to Eli Wolf with 13 seconds remaining in the third quarter.

Auburn then forced a three-and-out on Georgia's first possession, but the Bulldogs scored on their second drive on a 51-yard touchdown pass from Fromm to Dominick Blaylock for a 7-0 lead with 5:56 left in the first quarter.

Near the end of the quarter, Auburn defensive linemen Derrick Brown and Marlon Davidson made tackles for loss on successive plays, with Brown's TFL on second-and-10 preceding Davidson's sack on third-and-12.

Auburn drove again into Georgia territory before being stopped on fourth-and-1 from the 37.

The Tigers' defense delivered three consecutive three-and-outs, allowing zero yards on nine plays.

After the second three-and-out, Nix and Williams connected on another slant for 28 yards, Auburn's biggest play of the half, advancing to Auburn's 45. In the half, Williams made seven receptions for 66 yards.

Georgia drove 81 yards to take a 14-0 lead on Fromm's 5-yard pass to Brian Herrien with 20 seconds left in the half.

	1		2	3	4	OT	FINAL	FIELD GOAL BRE	AKDOWN
#5 GEORGIA	7		7	7	0	-	21		
#13 AUBURN	0		0	0	14		14	Carlson 47 WR	
TEAM	QTR.	TIME	SCOR	ING PLAY				DRIVE	SCORE
Georgia	1	5:56	Domini	Dominick Blaylock 51 yd pass from Fromm (Blankenship kick)				3-61 (1:22)	0-7
Georgia	2	0:20	Brian I	Herrien 5 yd pa	ss from Fromm (	Blankenship kick)		7-81 (0:59)	0-14
Georgia	3	0:13	Eli Wo	Eli Wolf 5 yd pass from Fromm (Blankenship kick)				12-88 (6:27)	0-21
Auburn	4	10:04	Eli Sto	Eli Stove 3 yd pass from Nix (Carlson kick)				12-75 (5:09)	7-21
Auburn	4	7:03	Bo Nix	2 yd run (Carls	son kick)			5-57 (1:08)	14-21





TEAM STATISTICS	UGA	AU
First Downs	16	22
Rushes-Yards	36-141	36-84
Passing Yards	110	245
Comp-Att-Int	13-28-0	30-50-0
Total Plays-Yards	64-251	86-329
Punts-Avg.	11-50.7	7-45.1
Fumbles-Lost	1-0	2-1
Penalties-Yards	7-56	4-35
3rd Down Conv.	3-of-15	5-of-18
Time of Possession	27:43	32:17

# INDIVIDUAL STATISTICS

# RUSHING

UGA - Swift 17-106; Herrien 7-24; White 3-10; Jackson 1-9; Robertson 2-3, Cook 1-1, Fromm 2-(-8

AU - Nix 13-42 (TD), Williams 8-26, Whitlow 11-23, Shivers 1-3, Stove 1-1, TEAM 1-(-3), Schwartz 1-(-8)

### PASSING

UGA - Fromm 13-28-0-110 (3 TD) AU - Nix 30-50-0-245 (TD)

UGA - Blavlock 2-50 (TD), Robertson 3-20, Jackson 1-13, Pickens 1-11, Herrien 2-8 (TD), Cager 1-6, Wolf 2-5 (TD), Swift

AU - S. Williams 13-121, Schwartz 7-48, Jackson 1-25, Hastings 4-23, Stove 3-20 (TD), Whitlow 1-6, Shivers 1-2

### INTERCEPTIONS

# GAME 11 // #16 AUBURN 52, SAMFORD 0 // NOVEMBER 23, 2019 // SECN // JORDAN-HARE STADIUM (80,692) // AUBURN, ALA.

Holding Samford to 114 yards while forcing four turnovers, No. 16 Auburn tuned up for the Iron Bowl with a 52-0 shutout Saturday at rainy Jordan-Hare Stadium.

In the first half, Auburn held the Bulldogs to 35 yards while recovering two fumbles and making an interception.

The takeaway parade began on the game's opening drive, when Christian Tutt recovered a fourth-down fumble and returned it 8 vards to midfield.

Auburn promptly drove 51 yards in nine plays with JaTarvious Whitlow's 1-yard touchdown run giving the Tigers a 7-0 lead. Jeremiah Dinson intercepted Samford's next play.

Whitlow made it 14-0 Auburn early in the second quarter with a 3-yard touchdown run after a 31-yard gain.

Auburn forced a third consecutive three-and-out, setting up Nix's 10-yard touchdown pass to Harold Joiner. Nix's 185 completions broke Stan White's freshman season record from 1990 and his 14th touchdown pass tied White's mark. He needs 49 more passing yards to break White's freshman record of 2,242.

Nix was 15 of 23 for 150 yards and a touchdown. Auburn gained 544 yards, including 293 rushing yards.

On back-to-back plays, Zakoby McClain made a tackle for a loss and forced a fumble, which Roger McCreary returned 15 yards to Samford's 19, Auburn's third turnover of the first half.

Auburn scored quickly, needing only three plays to make it 28-0 on Shaun Shivers' 4-yard touchdown run at the 7:14 mark of the second quarter. Anders Carlson's 29-yard field goal gave Auburn a 31-0 halftime lead.

Early in the third quarter, Tutt returned an interception, Auburn's fourth takeaway, 26 yards to Samford's 9. Two plays later, D.J. Williams put Auburn ahead 38-0 with a 2-yard touchdown run.

Cord Sandberg relieved Nix and threw a pair of fourth-quarter touchdown passes to Zach Farrar covering 27 and 4 yards, respectively. Sandberg was 5-for-7 for 84 yards and two touchdowns, adding 31 rushing yards on six carries.

Auburn made 13 tackles for loss, including 2.5 from Marlon Davidson, who also had a sack.

	1		2	3	4	OT	FINAL	FIELD GOAL BRE	AKDOWN
SAMFORD	0		0	0	0		0	-	
#16 AUBURN	7		24	7	14		52	Carlson 43 BL (29)	
TEAM	QTR.	TIME	SCO	RING PLAY				DRIVE	SCORE
Auburn	1	8:13	JaTar	vious Whitlow 1	yd run (Carlson	kick)		9-51 (3:16)	7-0
Auburn	2	14:08		vious Whitlow 3				4-47 (1:16)	14-0
Auburn	2	9:37	Harol	d Joiner 10 yd pa	ass from Nix (Ca	arlson kick)		9-56 (2:57)	21-0
Auburn	2	7:14	Shau	n Shivers 4 yd ru	n (Carlson kick)	)		3-19 (:46)	28-0
Auburn	2	1:16	Ande	rs Carlson 29 yd	FĠ			9-65 (3:14)	31-0
Auburn	3	12:35	D.J. \	Villiams 2 yd run	(Carlson kick)			2-9 (:16)	38-0
Auburn	4	13:32	Zach	Farrar 27 yd pas	s from Sandber	g (Patton kick)		10-68 (4:50)	45-0
Auburn	4	9:23	Zach	Farrar 4 vd pass	from Sandberg	(Patton kick)		5-59 (1:59)	52-0





TEAM STATISTICS	SU	AU
First Downs	11	28
Rushes-Yards	30-51	53-293
Passing Yards	63	251
Comp-Att-Int	15-26-2	22-32-0
Total Plays-Yards	56-114	85-544
Punts-Avg.	6-44.5	3-40.3
Fumbles-Lost	3-2	0-0
Penalties-Yards	3-25	9-65
3rd Down Conv.	2-of-13	3-of-11
Time of Possession	24:40	35:20

### INDIVIDUAL STATISTICS

RUSHING

SU - Stanton 10-19, D. Walker 3-15, L. Welch 11-10 AU - Shivers 9-55 (TD), Whitlow 7-39 (2 TD), D.J. Williams 8-42 (TD), K. Martin 8-39, Sandberg 6-31

### **PASSING**

SU - Welch 12-23-2, 66

AU - Nix 15-23-0, 150 (TD), Sandberg 5-7-0, 84 (2 TD), Appleton 2-2-0, 17

### DECEIVING

SU - Watson 3-17, Adams 3-15, Vice 2-0, Creamer 1-20 AU - S. Williams 4-45, Schwartz 4-25, Hill 3-25, Whitlow 2-46, Farrar 2-31 (2 TD), Stove 2-12, McClain 1-37, Ozmint 1-13, Joiner 1-10 (TD)

### INTERCEPTIONS

AU - Dinson 1-0, Tutt 1-15

# GAME 12 // #16 AUBURN 48, #5 ALABAMA 45 // NOVEMBER 30, 2019 // CBS // JORDAN-HARE STADIUM (87,451) // AUBURN, ALA.

No. 16 Auburn returned two interceptions for touchdowns, Anders Carlson kicked four long field goals and Shaun Shivers scored the game-winning touchdown in a back-and-forth 48-45 victory over No. 5 Alabama.

Smoke Monday and Zakoby McClain both returned interceptions to put the Tigers in front, but each time, the visitors responded with quick touchdowns in a game that featured 11 lead changes.

After Jaylen Waddle's fourth touchdown gave Alabama a 45-40 lead early in the fourth quarter, Auburn answered with a 77-yard game-winning drive, with Shivers crashing in on a sweep from the 11 for the go-ahead score. Bo Nix passed to Shedrick Jackson on the two-point conversion to put Auburn on top 48-45 with 8:08 remaining.

Alabama drove to Auburn's 10 before a potential game-tying 30-yard field goal attempt bounced off the left upright with two minutes to play. Needing one first down to run out the clock, the Tigers confused Alabama on fourth down by lining up Arryn Siposs at receiver with the regular offensive unit, resulting in an illegal substitution penalty on UA that effectively secured the win.

Auburn trailed 31-27 after a wild first half. After an early Alabama field goal, Christian Tutt's 36-yard punt return set up Bo Nix's 7-yard touchdown run with 2:07 left in the first quarter.

After Najee Harris' 6-yard TD run put Alabama ahead 10-7, Carlson kicked his first field goal, a 43-yarder, to tie it at 10-10.

Playing centerfield, Monday intercepted an overthrown pass, returning it 29 yards to give Auburn a 17-10 lead with 5:36 left in the half. Waddle returned the ensuing kick 98 yards to even the score at 17-17, then after an Auburn fumble, Alabama took a 24-17 lead on a 3-yard touchdown pass with 4:12 to go.

Auburn drove 75 yards, with Nix hitting Sal Cannella on a 14-yard touchdown, evening it 24-24 with 1:06 remaining in the half. Waddle's 58-yard reception, put Alabama back on top 31-24 with only 33 seconds left in the half, but Auburn drove to the 34 with one second left, allowing Carlson to drill a 52-yarder to make it 31-27 as the half expired.

Carlson connected from 43 yards early in the third quarter to pull the Tigers within one point at 31-30.

Alabama drove to Auburn's 2-yard line, but Zakoby McClain intercepted a tipped pass in the end zone and returned it 100 yards to give Auburn a 37-31 lead. Waddle's third touchdown, a 12-yarder, regained the lead for Alabama at 38-37 with 4:57 to go in the third quarter. Carlson's fourth field goal, a 44-yarder, gave Auburn the lead once more at 40-38 with 49 seconds left in the third quarter.

Waddle scored again early in the fourth quarter on a 28-yard pass to give Alabama a 45-40 lead, setting the stage for Shivers' game-winning score on an 11-play drive that consumed five and a half minutes.

	1		2	3	4	OT	FINAL	FIELD GOAL BRE	<u>AKDOWN</u>
#5 ALABAMA	3		28	7	7		45	Bulovas (43) 30 W	L
#16 AUBURN	7		20	13	8		48	Carlson (43) (52) (	43) (44)
TEAM	QTR.	TIME	SCORING	PI AY				DRIVE	SCORE
Alabama	1	8:27		lovas 43 yd	FG			10-55 (4:30)	0-3
Auburn	i	2:07		d run (Carls				3-32 (0:58)	7-3
Alabama	ż	10:16	Naiee Harr	is 6 vd run	Bulovas kick)			14-75 (6:51)	7-10
Auburn	2	7:04		rlson 43 yd				11-50 (3:12)	10-10
Auburn	2	5:36			INT return (Carls	son kick)		-	17-10
Alabama	2	5:22		ddle 98 KO		,		-	17-17
Alabama	2	4:12	Henry Rug	as 3 vd pas	s from Jones (Br	ulovas kick)		4-37 (0:58)	17-24
Auburn	2	1:06	Sal Ćanne	lla 14 yd pa	ss from Nix (Car	lson kick)		7-75 (3:06)	24-24
Alabama	2	0:33	Jaylen Wa	ddle 58 yd p	ass from Jones	(Bulovas kick)		2-62 (0:27)	24-31
Auburn	2	0:00	Anders Ca	rlson 52 vď	FG	,		6-31 (0:33)	27-31
Auburn	3	11:49	Anders Ca	rlson 43 vd	FG			7-17 (2:15)	30-31
Auburn	3	6:31	Zakoby Mo	:Clain 100 y	d INT return (Ca	rlson kick)		- ` ′	37-31
Alabama	3	4:57	Jaylen Wa	ddle 12 yd r	ass from Jones	(Bulovas kick)		5-63 (1:34)	37-38
Auburn	3	0:49	Anders Ca	rlson 44 yď	FG	,		5-32 (1:36)	40-38
Alabama	4	13:44	Jaylen Wa	ddle 28 yd p	ass from Jones	(Bulovas kick)		6-90 (1:58)	40-45
Auburn	4	8:08	Shaun Shi	vers 11 ýd r	un (Shedrick Jac	kson pass from Nix	()	11-77 (5:32)	48-45





TEAM STATISTICS	UA	AU
First Downs	28	23
Rushes-Yards	38-180	34-181
Passing Yards	335	173
Comp-Att-Int	26-39-2	15-31-0
Total Plays-Yards	77-515	65-354
Punts-Avg.	3-45.0	3-46.7
Fumbles-Lost	1-0	3-1
Penalties-Yards	13-96	9-60
3rd Down Conv.	6-of-14	5-of-13
Time of Possession	35:52	24:08

# INDIVIDUAL STATISTICS RUSHING

(USHING

UA - Harris 27-146 (TD), Jones 8-32, Bolden 1-3, Robinson 2-(-1)

AU - Whitlow 16-114, Nix 6-44 (TD), D.J. Williams 8-16, Shivers 1-11 (TD), Joiner 1-1, TEAM 2-(-5)

### PASSIN(

UA - Jones 26-39-2, 335 (4 TD)

 $AU - Nix \ 15\text{-}30\text{-}0, \ 173 \ (TD), \ TEAM \ 0\text{-}1\text{-}0, \ 0$ 

### RECEIVING

UA - Ruggs 6-99 (TD), Smith 5-80, Jeudy 5-26, Waddle 4-98 (3 TD), Harris 4-26, Robinson 1-7, Jones 1-(-1) AU - Stove 4-31, S. Williams 3-66, Whitlow 2-29, Hill 2-7, Can-

nella 1-14 (TD), Schwartz 1-13, Hastings 1-11, Shivers 1-2

# INTERCEPTIONS

AU - McClain 1-100 (TD), Monday 1-29 (TD)

# 2019 Statistics

			<u> LUI</u>	
RECORDOVERALL	HOME	AWAY	NEUTRAL	SCORE BY QUARTERS1st 2nd 3rd 4th Total
ALL GAMES9-3		2-2	1-0	Auburn92 116 89 111 408
CONFERENCE5-3	3-1	2-2	0-0	Opponents43 78 44 58 223
NON-CONFERENCE4-0		0-0	1-0	
NON-CONTENENCE4-0	3-0	0-0	1-0	
DATEOPPONENT	W/L	SCORE	ATTEND	RUSHINGGP Att Gain Loss Net Avg TD Long Avg/G
8/31/19vs. #11 Oregon	W	27-21	60,662	JaTarvious Whitlow 10 147 770 31 739 5.0 9 39 73.9
9/7/19TULANE	W	24-6	85,317	'
				D.J. Williams
9/14/19 KENT STATE	W	55-16	84,542	Kam Martin
9/21/19* at #17 Texas A&M	W	28-20	101,681	Bo Nix
9/28/19* MISSISSIPPI STATI	E W	56-23	87,451	
10/5/19* at #10 Florida	L	24-13		Shaun Shivers
			90,584	Joey Gatewood
10/19/19* at Arkansas	W	51-10	54,619	Anthony Schwartz 12 11 130 12 118 10.7 2 57 9.8
10/26/19* at #2 LSU	L	23-20	102,160	
11/2/19* OLE MISS	W	20-14	87,451	
				Eli Stove
11/16/19* #5 GEORGIA	L	21-14	87,451	Malik Miller11 12 43 1 42 3.5 0 8 3.8
11/23/19SAMFORD	W	52-0	80,692	Cord Sandberg
11/30/19* #5 ALABAMA	W	48-45	87,451	
			ŕ	Jashawn Sheffield
THE A M CHIAPTERING	ATT	ODD		Matthew Hill
TEAM STATISTICS	AU	<u>OPP</u>		TEAM10 14 0 42 -42 -3.0 0 0 -4.2
SCORING	408	223		
Points Per Game	34.0	18.6		Total
Points Off Turnovers		21		Opponents
FIRST DOWNS		226		
Rushing	132	84		DICODIC C EC C ACCE DE VI MD V C
Passing	114	109		PASSINGG Effic Cmp-Att-Int Pct Yds TD Lng Avg/G
				Bo Nix
Penalty		33		Joey Gatewood 7 230.51 5-7-0 71.4 54 2 17 7.7
RUSHING YARDAGE	2532	1386		
Yards gained rushing	2792	1715		Cord Sandberg 2 266.51 5-7-0 71.4 84 2 37 42.0
Yards lost rushing		329		TEAM
				Wil Appleton 1 171.40 2-2-0 100.0 17 0 13 17.0
Rushing Attempts	524	407		
Average Per Rush	4.8	3.4		Total
Average Per Game		115.5		Opponents
		9		
TDs Rushing				
PASSING YARDAGE	2521	2501		
Comp-Att-Int	212-370-6	244-423-9		RECEIVINGG No. Yds Avg TD Long Avg/G
Average Per Pass		5.9		Seth Williams11 55 801 14.6 8 48 72.8
				Eli Stove
Average Per Catch		10.2		
Average Per Game	210.1	208.4		Anthony Schwartz
TDs Passing		18		Will Hastings
TOTAL OFFENSE		3887		Jay Jay Wilson
				[S.] Compalls 12 0 151 160 1 21 120
Total Plays	894	830		Sal Cannella
Average Per Play	5.7	4.7		Matthew Hill
Average Per Game		323.9		Harold Joiner
				JaTarvious Whitlow10 6 106 17.7 0 36 10.6
KICK RETURNS: #-Yards		20-446		
PUNT RETURNS: #-Yards	22-304	13-241		D.J. Williams
INT RETURNS: #-Yards	9-214	6-45		Malik Miller
KICK RETURN AVERAGE	10.6	22.3		Shaun Shivers
DINT DETUNATED AGE	12.0			
PUNT RETURN AVERAGE		18.5		Zach Farrar 3 3 41 13.7 2 27 13.7
INT RETURN AVERAGE	23.8	7.5		Kam Martin
FUMBLES-LOST	23-10	22-13		John Samuel Shenker 12 3 21 7.0 1 9 1.8
PENALTIES-Yards		87-720		Shedrick Jackson
Average Per Game	58.2	60.0		Marquis McClain
PUNTS-Yards	59-2571	81-3636		Pace Ozmint 1 1 13 13.0 0 13 13.0
Average Per Punt		44.9		Spencer Nigh
		38.7		
Net punt average				J. McFadden 1 1 4 4.0 0 4 4.0
KICKOFFS-Yards		49-2723		Total12 212 2521 11.9 19 78 210.1
Average Per Kick		55.6		Opponents12 244 2501 10.2 18 64 208.4
Net kick average		37.6		
				DEDUCT DESCRIPTION OF A STATE OF THE STATE O
TIME OF POSSESSION/Game		29:46		PUNT RETURNS No. Yds Avg TD Long
3RD-DOWN Conversions	74/179	54/180		Christian Tutt
3rd-Down Pct		30%		TEAM 1 -5 -5.0 0 0
4TH-DOWN Conversions		8/22		
				Total22 304 13.8 0 41
4th-Down Pct	46%	36%		Opponents
SACKS BY-Yards	28-180	16-122		**
MISC YARDS		0		INTERCEPTIONS No. VI. A TO I
				INTERCEPTIONS No. Yds Avg TD Long
TOUCHDOWNS SCORED		28		Christian Tutt
FIELD GOALS-ATTEMPTS	17-24	10-17		Jeremiah Dinson2 0 0.0 0
ON-SIDE KICKS		0-1		
				Smoke Monday 1 29 29.0 1 29
RED-ZONE SCORES(		(25-35) 71%		Roger McCreary 1 0 0.0 0
RED-ZONE TOUCHDOWNS(		(18-35) 51%		Zakoby McClain 1 100 100.0 1 100
PAT-ATTEMPTS(	49-50) 98%	(25-27) 93%		Chandler Wooten
ATTENDANCE		349044		
				<u>Javaris Davis</u> 1 0 0.0 0
Games/Avg Per Game		4/87261		Total9 214 23.8 2 100
Neutral Site Games		1/60662		Opponents
				Trondition

# **2019 Statistics**

KICK RETURNS No.	Yds	Avg	TD	Long
Noah Igbinoghene8	211	26.4	0	46
Shaun Shivers4	67	16.8	0	27
Spencer Nigh2	23	11.5	0	12
Matthew Hill1	22	22.0	0	22
John Samuel Shenker 1	10	10.0	0	10
Malik Miller1	0	0.0	0	0
Total17	333	19.6	0	46
Opponents20	446	22.3	1	98
FUMBLE RETURNS No.	Yds	Avg	TD	Long
Derrick Brown2	53	26.5	0	42
Christian Tutt1	8	8.0	0	8
Roger McCreary1	15	15.0	0	15
Big Kat Bryant1	83	83.0	0	83
Total5	159	31.8	0	83
Opponents0	0	0.0	0	0

			PA	Ts				
SCORINGTD	FGs	Kick	Rush	Rcv	Pass	DXP	Saf	<b>Points</b>
Anders Carlson 0	17-24	45-46	0-0	0	0-0	0	0	96
JaTarvious Whitlow 9	0-0	0-0	0-0	0	0-0	0	0	54
Seth Williams8	0-0	0-0	0-0	0	0-0	0	0	48
Bo Nix7	0-0	0-0	0-0	0	1-1	0	0	42
Eli Stove 4	0-0	0-0	0-0	0	0-0	0	0	24
Joey Gatewood3	0-0	0-0	0-0	0	0-0	0	0	18
Shaun Shivers 3	0-0	0-0	0-0	0	0-0	0	0	18
Anthony Schwartz 3	0-0	0-0	0-0	0	0-0	0	0	18
Kam Martin 2	0-0	0-0	0-0	0	0-0	0	0	12
Harold Joiner 2	0-0	0-0	0-0	0	0-0	0	0	12
D.J. Williams2	0-0	0-0	0-0	0	0-0	0	0	12
Zach Farrar2	0-0	0-0	0-0	0	0-0	0	0	12
Will Hastings 1	0-0	0-0	0-0	0	0-0	0	0	6
Jay Jay Wilson1	0-0	0-0	0-0	0	0-0	0	0	6
Sal Cannella1	0-0	0-0	0-0	0	0-0	0	0	6
John Samuel Shenker 1	0-0	0-0	0-0	0	0-0	0	0	6
Zakoby McClain 1	0-0	0-0	0-0	0	0-0	0	0	6
Smoke Monday 1	0-0	0-0	0-0	0	0-0	0	0	6
Sage Ledbetter 0	0-0	2-2	0-0	0	0-0	0	0	2
Shedrick Jackson0	0-0	0-0	0-0	1	0-0	0	0	2
Ben Patton0	0-0	2-2	0-0	0	0-0	0	0	2
Total51	17-24	49-50	0-0	1	1-1	0	0	408
Opponents28	10-17	25-27	0-0	0	0-1	0	0	223

TOTAL OFFENSEG	Plays	Rush	Pass	Total	Avg/G
Bo Nix12	442	301	2366	2667	222.2
JaTarvious Whitlow10	147	739	0	739	73.9
D.J. Williams9	79	387	0	387	43.0
Kam Martin11	60	332	0	332	30.2
Shaun Shivers11	52	277	0	277	25.2
Joey Gatewood7	36	148	54	202	28.9
Cord Sandberg2	14	35	84	119	59.5
Anthony Schwartz12	11	118	0	118	9.8
Harold Joiner12	11	99	0	99	8.2
Eli Stove12	7	57	0	57	4.8
Malik Miller11	12	42	0	42	3.8
Jashawn Sheffield1	2	30	0	30	30.0
Wil Appleton 1	2	0	17	17	17.0
Matthew Hill12	2	9	0	9	0.8
TEAM10	17	-42	0	-42	-4.2
Total12	894	2532	2521	5053	421.1
Opponents12	830	1386	2501	3887	323.9

FIELD GOALSFGM-FGA	Pct	01-19	20-29	30-39	40-49	50-99	Lg	Blk
Anders Carlson 17-24	70.8	0-0	5-5	4-4	7-14	1-1	52	1

FG SEQUENCE (made)	Auburn	Opponents
Oregon	(40),(25),42	20
Tulane	(22)	(44),(32)
Kent State	(45),(37)	(21),39
Texas A&M	-	47,(33),52,(23)
Mississippi State	-	(27)
Florida	(48),(39)	(41)
Arkansas	(44),48	44,(28)
LSU	(30),(23)	(20)
Ole Miss	42,49,(20),(38),49	=
Georgia	47	-
Samford	43,(29)	50
Alabama	(43),(52),(43),(44)	(43),30
PUNTINGNo		Long TB FC I20 5

PUNTING	No	Yds	Avg	Long	TB	FC	I20	50+	Blkd
Arryn Siposs	57	2498	43.8	55	2	26	15	10	0
Bo Nix	2	73	36.5	42	1	0	1	0	0
Total	56	2431	43.4	55	2	26	14	9	0
Opponents	78	3501	44 9	68	10	22	22	25	0

KICKOFFSNo.	Yds	Avg	TB	OB	Retn	Net	YdLn
Anders Carlson73	4356	59.7	42	1			
Sage Ledbetter2	105	52.5	1	0			
Ben Patton2	98	49.0	0	0			
Total77	4559	59.2	43	1	446	39.5	25
Opponents49	2723	55.6	22	0	333	37.6	27

ALL PURPOSEG	Rush	Rec	PR	KOR	IR	Tot	Avg/G
JaTarvious Whitlow 10	739	106	0	0	0	845	84.5
Seth Williams11	0	801	0	0	0	801	72.8
Anthony Schwartz 12	118	391	0	0	0	509	42.4
D.J. Williams9	387	32	0	0	0	419	46.6
Christian Tutt12	0	0	309	0	83	392	32.7
Eli Stove12	57	310	0	0	0	367	30.6
Kam Martin11	332	21	0	0	0	353	32.1
Shaun Shivers11	277	1	0	67	0	345	31.4
Bo Nix12	301	0	0	0	0	301	25.1
Harold Joiner12	99	128	0	0	0	227	18.9
Noah Igbinoghene12	0	0	0	211	0	211	17.6
Will Hastings12	0	208	0	0	0	208	17.3
Sal Cannella12	0	151	0	0	0	151	12.6
Joey Gatewood7	148	0	0	0	0	148	21.1
Jay Jay Wilson11	0	121	0	0	0	121	11.0
Zakoby McClain12	0	0	0	0	100	100	8.3
Malik Miller11	42	49	0	0	0	91	8.3
Matthew Hill12	9	46	0	22	0	77	6.4
Zach Farrar3	0	41	0	0	0	41	13.7
Marquis McClain 10	0	37	0	0	0	37	3.7
Cord Sandberg2	35	0	0	0	0	35	17.5
Spencer Nigh12	0	9	0	23	0	32	2.7
Shedrick Jackson 8	0	31	0	0	0	31	3.9
John Samuel Shenker 12	0	21	0	10	0	31	2.6
Jashawn Sheffield 1	30	0	0	0	0	30	30.0
Smoke Monday12	0	0	0	0	29	29	2.4
Pace Ozmint1	0	13	0	0	0	13	13.0
J. McFadden1	0	4	0	0	0	4	4.0
Chandler Wooten 12	0	0	0	0	2	2	0.2
TEAM10	-42	0	-5	0	0	-47	-4.7
Total12	2532	2521	304	333	214	5904	492.0
Opponents 12	1386	2501	241	446	45	4619	384.9

# **2019 Statistics**

		.		Tackles			-Sacks-	Pass De	£		Fumbles	Blkd		
DEF	ENSIVE LEADERS		Solo	Ast	Total	TFL/Yds	No-Yards	Int-Yds	BrUp	QBH	Rcv-Yds	FF	Kick	Saf
20	Jeremiah Dinson		50	29	79	4.5-26	2.0-22	2-0	1		1-0	1		
24	Daniel Thomas	12	42	26	68	4.5-14					1-0	1		
33	K.J. Britt	12	32	29	61	9.0-31	2.5-19		1	1		1		
5	Derrick Brown	12	30	20	50	12.5-49	4.0-29		4	2	2-53	2		
35	Zakoby McClain	12	26	22	48	4.5-9	0.5-5	1-100				3		
3	Marlon Davidson	11	27	18	45	12.5-57	7.5-41		1	5	1-0	2		
9	Jamien Sherwood	12	21	21	42	4.0-11			5	1	1-0	•		
10	Owen Pappoe	12	19	23	42	3.0-4	2.0-3		2	4		1		
13	Javaris Davis	12	27	14	41	1.0-2		1-0	6					
4	Noah Igbinoghene	12	24	14	38				7		•			
23	Roger McCreary	12	28	6	34	1.0-3	•	1-0	10		1-15			
6	Christian Tutt	12	27	5	32	4.0-12	1.0-7	2-83	2	1	1-8	1		
94	Tyrone Truesdell	12	9	19	28	5.0-20	3.0-15				1-0			
31	Chandler Wooten	12	17	9	26	4.5-7		1-2		1	1-0			
21	Smoke Monday	12	13	7	20	2.0-9	1.0-8	1-29		1	•			
1	Big Kat Bryant	12	6	10	16	2.0-11	1.5-10		2	9	1-83			
91	Nick Coe	11	5	10	15	3.0-5	•			3				
29	Derick Hall	10	7	3	10	1.5-4				2				
15	Jordyn Peters	11	10		10	1.0-3			1		1-0			
96	Jaren Handy	6	4	3	7	1.0-1				1				
45	Caleb Johnson	. 4	5	1	6	2.0-13	1.0-11							
27	Tanner Dean	12	4	1	5	1.0-2	•							
44	DaQuan Newkirk	11	2	3	5	2.0-8	1.0-7			1		1		
55	T.D. Moultry	11	2	2	4	1.0-3	1.0-3			4				
25	Colby Wooden	. 3	2	2	4	0.5-1	•							
8	Coynis Miller	9	2	2	4	0.5-2			2		•			
18	Nehemiah Pritchett	. 5	4		4		•				•			
11	Zion Puckett	. 4	4		4	1.0-1	•		1					
30	Michael Harris	11	3		3		•				1-0	1		
19	Matthew Hill	12	2		2									
48	O.C. Brothers	. 2	2		2	1.0-1								
36	Josh Marsh	. 2	1	1	2									
16	Malcolm Askew	6	1	1	2									
26	Jaylin Simpson	. 4		2	2	0.5-0								
32	Sam Sherrod		1		1		•		1					
60	Bill Taylor			1	1									
53	Clarke Smith		1		1		•							
17	Marquis McClain		1		1		•							
73	Gabe Brinson		1		1		•							
42	Jay Jay Wilson		1	•	1		•				•	•		
80	Sal Cannella		1	•	1		•				•	•		
12	Eli Stove		1		1	•					•			
3	D.J. Williams		1		1						•			
5	Anthony Schwartz		1		1	•					•			
	TEAM		1	•	1	•		•		•		1		•
	Devan Barrett			•						1	•	•		
_ 97	Gary Walker								1	1				•
	Total		468	304	772	90-309	28-180	9-214	47	38	13-159	15		•
	Opponents	12	546	264	810	63.0-238	16-122	6-45	23	24	10-0	16	1	

# **Special Teams Tackles**

'	Tackle	s	]	Tackles	s
SPECIAL TEAMSTotal	КО	<b>Punt</b>	SPECIAL TEAMSTotal	KO	Punt
Jeremiah Dinson4	0	4	T.D. Moultry 1	1	0
Jamien Sherwood4	2	2	Jordyn Peters1	1	0
Tanner Dean3	3	0	Anthony Schwartz1	0	1
Zakoby McClain3	3	0	Clarke Smith1	0	1
Michael Harris2	2	0	Bill Taylor1	0	1
Matthew Hill2	2	0	Christian Tutt1	1	0
Daniel Thomas2	0	2	D.J. Williams1	1	0
Malcolm Askew1	1	0	Jay Jay Wilson1	1	0
Marquis McClain1	0	1	Chandler Wooten 1	1	0
Roger McCreary1	0	1	Totals	19	13

# **2019 Scoring Drives**

		Yards	TOP	Qtr	Scoring Play			Yards	TOP	Qtr	Scoring Play
OREGO	ON					ARKA	NSAS				
	6	58	1:25		Anders Carlson 40 yd FG		3	22	1:02		Bo Nix 4 yd run (Carlson kick)
	4	-4	1:34	2	Anders Carlson 25 yd FG		3	63	:57	1	
	4 8	58	1:11	3	Eli Stove 11 yd pass from Nix (Carlson kick)		13 5	55 72	5:32 1:34	1	Anders Carlson 44 yd FG
	8 11	69 60	2:56 2:05		Joey Gatewood 1 yd run (Carlson kick) Seth Williams 26 yd pass from Nix (Carlson kick)		2	56	:16	3	Seth Williams 48 yd pass from Nix (Carlson kick) Anthony Schwartz 28 yd pass from Nix (Carlson kick)
Total	33	241	9:11	4	(5 scoring drives)		8	64	3:20	4	
Avg.	6.6	48.3	1:50		(Season: 5 scoring drives, 33 plays, 241 yards)		8	59	4:21		Jay Jay Wilson 17 yd pass from Gatewood (Carlson kick)
wg.	0.0	10.5	1.50		(Scason: 5 scoring drives, 55 plays, 241 yards)	Total	42	391	17:02	7	(7 scoring drives)
TULAN	NE.					Avg.	6.0	55.9	2:26		(Season: 39 scoring drives, 254 plays, 2,243 yards)
	5	66	1:48	2	Will Hastings 31 yd pass from Nix (Carlson kick)						ξ · · · · · · · · · · · · · · · · · · ·
	7	58	2:11	2	Eli Stove 4 yd run (Carlson kick)	LSU					
	11	82	5:20		JaTarvious Whitlow 14 yd run (Carlson kick)		14	42	4:07		Anders Carlson 30 yd FG
	10	59	3:44	4	Anders Carlson 22 yd FG		7	22	3:18		Bo Nix 1 yd run (Carlson kick)
otal	33	265	13:03		(4 scoring drives)		5	73	2:08		Anders Carlson 23 yd FG
Avg.	8.3	66.3	3:16		(Season: 9 scoring drives, 66 plays, 506 yards)		4	49	:54	4	Seth Williams 5 yd pass from Nix (Carlson kick)
ZED 100 4						Total	30	186	10:27		(4 scoring drives)
ENT S			2.55	,	I.T	Avg.	7.5	46.5	2:37		(Season: 43 scoring drives, 284 plays, 2,429 yards)
	8 7	69	2:55	1	JaTarvious Whitlow 3 yd run (Carlson kick)	OLEA	ATCC.				
	7	93 60	3:12 2:30		Kam Martin 35 yd run (Carlson kick) Bo Nix 1 yd run (Carlson kick)	OLE N	1133	72	4:59	2	Anders Carlson 20 yd FG
	8	67	2:53	3	JaTarvious Whitlow 16 yd run (Carlson kick)		3	80	1:16		D.J. Williams 1 yd run (Carlson kick)
	5	77	2:11	3	Eli Stove 49 yd pass from Nix (Carlson kick)		13	54	4:43	3	Bo Nix 1 yd run (Carlson kick)
	9	61	4:38	4	Anders Carlson 37 yd FG		13	53	4:54		Anders Carlson 38 yd FG
	7	69	3:47	4	Joey Gatewood 2 yd run (Ledbetter kick)	Total	43	259	15:52		(4 scoring drives)
	9	69	4:40	4	Joey Gatewood 2 yd run (Ledbetter kick)	Avg.	10.8	64.8	3:58		(Season: 47 scoring drives, 327 plays, 2,688 yards)
Total	60	565	26:46		(8 scoring drives)						β 1 γ γ γ
lvg.	7.5	70.6	3:51		(Season: 17 scoring drives, 126 plays, 1,071 yards)	GEOR	GIA				
•							12	75	5:09		Eli Stove 3 yd pass from Nix (Carlson kick)
EXAS	A&M						5	57	1:08	4	Bo Nix 2 yd run (Carlson kick)
	4	75	1:41		Anthony Schwartz 57 yd run (Carlson kick)	Total	17	132	6:17		(2 scoring drives)
	6	46	2:36	1	John Samuel Shenker 6 yd pass from Gatewood (Carlson kick)	Avg.	8.5	66.0	3:08		(Season: 49 scoring drives, 344 plays, 2,820 yards)
	6	38	2:47		Seth Williams 9 yd pass from Nix (Carlson kick)	CANT	ODD				
1	12	69	2:51	4	JaTarvious Whitlow 8 yd run (Carlson kick)	SAME			2.16	1	I-T
otal	28 7.0	228 57.0	9:55 2:28		(4 scoring drives) (Season: 21 scoring drives, 154 plays, 1,299 yards)		9 4	51 47	3:16 1:16		JaTarvious Whitlow 1 yd run (Carlson kick) JaTarvious Whitlow 3 yd run (Carlson kick)
wg.	7.0	37.0	2:20		(Season: 21 scoring urives, 134 plays, 1,299 yards)		9	56	2:57		Harold Joiner 10 yd pass from Nix (Carlson kick)
AISSIS	SIPPI	STATE					3	19	:46	2	
110010	1	30	:09	1	JaTarvious Whitlow 30 yd run (Carlson kick)		9	65	3:14		Anders Carlson 29 yd FG
	5	47	1:24		Bo Nix 9 yd run (Carlson kick)		2	9	:16		D.J. Williams 2 yd run (Carlson kick)
	2	18	:42	1	Anthony Schwartz 13 yd run (Carlson kick)		10	68	4:50		Zach Farrar 27 yd pass from Cord Sandberg (Patton kick)
	11	78	3:52	2	JaTarvious Whitlow 3 yd run (Carlson kick)		5	59	1:59	4	Zach Farrar 4 yd pass from Cord Sandberg (Patton kick)
	5	74	2:22	2	Seth Williams 39 yd pass from Nix (Carlson kick)	Total	51	374	18:34		(8 scoring drives)
	11	92	2:32	2	JaTarvious Whitlow 3 yd run (Carlson kick)	Avg.	6.3	46.7	2:19		(Season: 57 scoring drives, 395 plays, 3,194 yards)
	4	75	1:32	3	Seth Williams 32 yd pass from Nix (Carlson kick)						
	7	75	2:57	4	Kam Martin 7 yd run (Carlson kick)	ALAB					
otal	46	489	15:30		(8 scoring drives)		3	32	0:58	1	Bo Nix 7 yd run (Carlson kick)
vg.	5.8	61.1	1:56		(Season: 29 scoring drives, 200 plays, 1,788 yards)		11	50	3:12		
TORE	D.A						7	75 21	3:06	2	
LORII		0	1.27	1	Anders Carleen 49 vd EC		6	31	0:33		Anders Carlson 52 yd FG
	4 7	9 23	1:37 3:13		Anders Carlson 48 yd FG Anders Carlson 39 yd FG		7 5	17 32	2:15 1:36	3	Anders Carlson 43 yd FG Anders Carlson 44 yd FG
	/		3:13 :07		Seth Williams 32 yd pass from Nix (Carlson kick)		11	32 77	5:32		Shaun Shivers 11 yd run (Nix to Jackson for 2)
	1						11	//	1:1/.	4	
'otal	1	32 64				Total	50			-	
Total Avg.	1 12 4.0	64 21.3	4:57 1:39	_	(3 scoring drives) (Season: 32 scoring drives, 212 plays, 1,852 yards)	Total Avg.	50 7.1	314 44.9	17:12 2:27	-	(7 scoring drives) (Season: 64 scoring drives, 445 plays, 3,508 yards)

Average Scoring Drive: Plays: 7.0 • Yards: 54.8 • Time: 2:20

# **Miscellaneous Statistics**

# **Average Time of Possession (by Quarter)**

9	- /	•		
1	2	3	4	Total
AUBURN83:02 (6:55)	84:27 (7:02)	88:48 (7:24)	106:28 (8:52)	362:45 (30:13)
Opponents96:58 (8:04)	95:33 (7:57)	91:12 (7:36)	73:32 (6:07)	357:15 (29:46)

# Third Down Conversions (by Quarter)

	1	2	3	4	OT	Total
AUBURN	16-42	21-52	15-40	22-45		74-179
Pct.	38.1%	40.4%	37.5%	48.9%		41.3%
Opponents	16-47	15-54	14-40	9-39		54-180
Pct.	34.0%	27.8%	35.0%	23.1%		30.0%

# Third Down Conversions (by Yardage)

. /			
4-6	7-9	10+	Total
14-36	13-42	12-46	74-179
38.9%	31.0%	26.1%	41.3%
13-45	9-43	12-55	54-180
28.9%	20.9%	21.8%	30.0%
	14-36 38.9% 13-45	14-36 13-42 38.9% 31.0% 13-45 9-43	14-36 13-42 12-46 38.9% 31.0% 26.1% 13-45 9-43 12-55

# **Red Zone**

AU Scores/Times in Red Zone: 45/50 (90.0%)
AU TDs/Times in Red Zone: 36/50 (72.0%)
Scores (45): 36 TD, 9 FG
Non-Scores (5): 1 FGA, 2 INT, 2 End of Game
Opp. Scores/Times in Red Zone: 25/35 (71.4%)
Opp. TDs/Times in Red Zone: 18/35 (51.4%)
Scores (25): 18 TD, 7 FG
Non-Scores (10): 4 Fumbles, 3 FGA, 2 Downs, 1 INT

# **Turnovers**

Takeaways — 22, Giveaways — 16 Difference — + Points Off TOs — AU 93, Opp. 21 Points Off TOs/Game — AU 7.8, Opp. 1.8

# Kickoffs

Kickoffs — 69 for 4,389 yards (63.6 avg.) Carlson — 60 KO, 47 TB, 1 OB, 1 FC, 11 Ret On-side kicks — 0-for-1 Opp. Returns — 11 for 215 yards (19.5 avg.) Game-By-Game Team Stats

		First	Downs	Rushing	Passii	1σ		Total Off.	Punts	Fum.	Penalties	3rd	Time of
Game	Score	Tot	Ru-Pa-Pe	No-Yds-TD	C-A-I	Yds	TD	Pl-Yds	No-Avg	F-L	No-Yds	Downs	Poss
Auburn (#16)	27	22	13-7-2	43-206-1	13-32-2	177	2	75-383	6-45.0	1-0	7-60	7-of-17	27:32
vs. Oregon (#11)	21	17	6-10-1	33-90-2	28-37-0	242	1	70-332	7-48.9	1-1	7-58	4-of-14	32:28
Auburn (#10)	24	20	9-9-2	45-172-2	19-37-0	207	1	82-379	6-43.8	4-2	5-51	10-of-19	34:33
vs. Tulane	6	12	6-4-2	30-120-0	10-34-1	103	0	64-223	8-40.1	2-0	11-80	2-of-15	25:27
Auburn (#8)	55	32	25-7-0	62-467-6	13-17-0	166	1	79-633	2-36.0	2-0	6-59	8-of-13	33:23
vs. Kent State	16	19	6-10-3	32-92-0	18-36-0	229	2	68-321	7-43.7	0-0	5-53	9-0f-18	26:37
Auburn (#8)	28	16	10-6-0	42-193-2	13-21-0	106	2	63-299	8-43.8	1-0	12-74	4-of-12	28:22
at Texas A&M (#17)	20	23	3-18-2	21-56-0	31-49-0	335	2	70-391	5-56.0	3-1	8-50	5-of-14	31:38
Auburn (#7)	56	25	9-13-3	45-217-6	18-24-0	361	2	69-578	1-43.0	4-3	5-37	6-of-10	27:25
vs. Mississippi State	23	21	8-10-3	38-118-1	13-26-0	216	2	64-334	6-41.7	3-2	9-70	3-of-12	32:35
Auburn (#7)	13	12	6-6-0	34-124-0	11-27-3	145	1	61-269	8-40.8	2-1	9-70	2-of-14	26:19
at Florida (#10)	24	19	3-12-4	33-132-1	25-39-0	266	2	72-398	7-47.1	4-4	6-55	4-of-15	33:41
Auburn (#11)	51	24	13-10-1	51-298-3	13-19-0	193	4	70-491	2-47.0	1-1	5-45	7-of-13	30:25
at Arkansas	10	14	4-7-1	28-52-0	19-40-2	182	1	68-234	6-36.8	2-2	4-34	4-of-16	29:35
Auburn (#9)	20	16	4-9-3	33-130-1	15-36-1	157	1	69-287	10-46.2	1-0	15-98	5-of-18	26:58
at LSU (#2)	23	30	13-14-3	46-187-2	32-42-1	321	1	88-508	6-38.2	1-1	12-118	9-of-19	33:02
Auburn (#11)	20	26	12-13-1	46-167-2	30-44-0	340	0	90-507	3-38.0	2-1	3-44	12-of-21	36:03
vs. Ole Miss	14	16	9-4-3	42-167-2	14-27-1	99	0	69-266	8-42.6	1-0	2-25	3-of-15	23:57
Auburn (#13)	14	22	7-13-2	36-84-1	30-50-1	245	1	86-329	7-45.1	2-1	4-35	5-of-18	32:17
vs. Georgia (#5)	21	16	8-5-3	36-141-0	13-28-0	110	3	64-251	11-50.7	1-0	7-56	3-of-15	27:43
Auburn (#16)	52	28	16-11-1	53-293-4	22-32-0	251	3	85-544	3-40.3	0-0	9-65	3-of-11	35:20
vs. Samford	0	11	6-3-2	51-30-0	15-26-2	114	0	56-114	6-44.5	3-2	3-25	2-of-13	24:40
Auburn (#16)	48	23	8-10-5	34-181-2	15-31-0	173	1	65-354	3-46.7	3-1	9-60	5-of-13	24:08
vs. Alabama (#5)	45	28	12-12-4	38-180-1	26-39-2	335	4	77-515	3-45.0	1-0	13-96	6-of-14	35:52

# **Starting Lineups**

OFFENSE	QB	RB	HB/WR/TE	WR/TE	WR	WR	LT	LG	С	RG	RT
vs. Oregon (#11)	Nix	Shivers	Nigh (HB)	McClain	Stove	Cannella	Wanogho	Harrell	Kim	Horton	Driscoll
TULANE	Nix	Whitlow	Nigh (HB)	Hastings	Stove	S. Williams	Wanogho	Harrell	Kim	Horton	Driscoll
KENT STATE	Nix	Whitlow	Nigh (HB)	Hastings	Stove	Cannella	Sharp	Harrell	Kim	Horton	Driscoll
at Texas A&M (#17)	Nix	Shivers	Owens Moss (WR	S. Williams	Stove	Cannella	Wanogho	Harrell	Kim	Horton	Driscoll
MISSISSIPPI STATE	Nix	Whitlow	Nigh (HB)	S. Williams	Stove	Cannella	Wanogho	Harrell	Kim	Horton	Driscoll
at Florida (#10)	Nix	Whitlow	Nigh (HB)	S. Williams	Stove	Cannella	Wanogho	Harrell	Kim	Horton	Driscoll
at Arkansas	Nix	Martin	Nigh (HB)	S. Williams	Jackson	Schwartz	Wanogho	Harrell	Kim	Horton	Driscoll
at LSU (#2)	Nix	Martin	Nigh (HB)	Shenker (TE)	Stove	Cannella	Wanogho	Harrell	Kim	Horton	Driscoll
OLE MISS	Nix	Martin	Nigh (HB)	S. Williams	Schwartz	Cannella	Wanogho	Harrell	Brahms	Horton	Driscoll
GEORGIA (#5)	Nix	D.J. Williams	Sharp (TE)	Shenker (TE)	Stove	S. Jackson	Wanogho	Harrell	Brahms	Horton	Driscoll
SAMFORD	Nix	D.J. Williams	Shenker (TE)	S. Williams	S. Jackson	Schwartz	Wanogho	Harrell	Brahms	Kim	Driscoll
ALABAMA (#5)	Nix	Martin	Wilson (HB)	Shenker (TE)	Schwartz	Jackson	Wanogho	Harrell	Brahms	Horton	Driscoll
DEFENSE	BUCK	DT	DT	DE	MLB	SLB	WLB/Nickel/CB	СВ	СВ	SAF	SAF
vs. Oregon (#11)	BUCK Bryant	DT Brown	DT Coe	<b>DE</b> Davidson	MLB Britt	SLB Pappoe	WLB/Nickel/CB Tutt (CB)	<b>CB</b> Davis	CB Igbinoghene	SAF Thomas	SAF Dinson
vs. Oregon (#11)	Bryant	Brown	Coe	Davidson	Britt	Pappoe	Tutt (CB)	Davis	Igbinoghene	Thomas	Dinson
vs. Oregon (#11) TULANE	Bryant Bryant	Brown Brown	Coe Truesdell	Davidson Davidson	Britt Britt	Pappoe Pappoe	Tutt (CB) Tutt (CB)	Davis Davis	Igbinoghene Igbinoghene	Thomas Thomas	Dinson Dinson
vs. Oregon (#11) TULANE KENT STATE	Bryant Bryant Bryant	Brown Brown Brown	Coe Truesdell Truesdell	Davidson Davidson Davidson	Britt Britt Britt	Pappoe Pappoe Pappoe	Tutt (CB) Tutt (CB) Tutt (CB)	Davis Davis Davis	Igbinoghene Igbinoghene Igbinoghene	Thomas Thomas Thomas	Dinson Dinson Dinson
vs. Oregon (#11) TULANE KENT STATE at Texas A&M (#17)	Bryant Bryant Bryant Bryant	Brown Brown Brown Brown	Coe Truesdell Truesdell Truesdell	Davidson Davidson Davidson Davidson	Britt Britt Britt Britt	Pappoe Pappoe Pappoe Pappoe	Tutt (CB) Tutt (CB) Tutt (CB) Tutt (CB)	Davis Davis Davis Davis	Igbinoghene Igbinoghene Igbinoghene Igbinoghene	Thomas Thomas Thomas Thomas	Dinson Dinson Dinson Dinson
vs. Oregon (#11) TULANE KENT STATE at Texas A&M (#17) MISSISSIPPI STATE	Bryant Bryant Bryant Bryant Bryant	Brown Brown Brown Brown Brown	Coe Truesdell Truesdell Truesdell Truesdell	Davidson Davidson Davidson Davidson Davidson Davidson	Britt Britt Britt Britt Britt	Pappoe Pappoe Pappoe Pappoe Pappoe	Tutt (CB) Tutt (CB) Tutt (CB) Tutt (CB) Tutt (CB)	Davis Davis Davis Davis Davis Davis	Igbinoghene Igbinoghene Igbinoghene Igbinoghene Igbinoghene	Thomas Thomas Thomas Thomas Thomas	Dinson Dinson Dinson Dinson Dinson
vs. Oregon (#11) TULANE KENT STATE at Texas A&M (#17) MISSISSIPPI STATE at Florida (#10)	Bryant Bryant Bryant Bryant Bryant Bryant Bryant	Brown Brown Brown Brown Brown Brown	Coe Truesdell Truesdell Truesdell Truesdell	Davidson Davidson Davidson Davidson Davidson Davidson Davidson	Britt Britt Britt Britt Britt Britt Britt	Pappoe Pappoe Pappoe Pappoe Pappoe Pappoe Pappoe	Tutt (CB)	Davis Davis Davis Davis Davis Davis Davis	Igbinoghene Igbinoghene Igbinoghene Igbinoghene Igbinoghene Igbinoghene	Thomas Thomas Thomas Thomas Thomas Thomas Thomas	Dinson Dinson Dinson Dinson Dinson Dinson
vs. Oregon (#11) TULANE KENT STATE at Texas A&M (#17) MISSISSIPPI STATE at Florida (#10) at Arkansas	Bryant Bryant Bryant Bryant Bryant Bryant Bryant Bryant Bryant	Brown Brown Brown Brown Brown Brown Brown Brown	Coe Truesdell Truesdell Truesdell Truesdell Truesdell Truesdell	Davidson Davidson Davidson Davidson Davidson Davidson Davidson Davidson	Britt Britt Britt Britt Britt Britt Britt Britt Britt	Pappoe           Pappoe           Pappoe           Pappoe           Pappoe           Pappoe           Pappoe           Pappoe	Tutt (CB)	Davis Davis Davis Davis Davis Davis Davis Davis	Igbinoghene Igbinoghene Igbinoghene Igbinoghene Igbinoghene Igbinoghene Igbinoghene Igbinoghene	Thomas Thomas Thomas Thomas Thomas Thomas Thomas Thomas	Dinson Dinson Dinson Dinson Dinson Dinson Dinson Dinson
vs. Oregon (#11) TULANE KENT STATE at Texas A&M (#17) MISSISSIPPI STATE at Florida (#10) at Arkansas at LSU (#2)	Bryant	Brown Brown Brown Brown Brown Brown Brown Brown Brown	Coe Truesdell Truesdell Truesdell Truesdell Truesdell Truesdell Truesdell Truesdell Pappoe (LB)	Davidson	Britt Britt Britt Britt Britt Britt Britt Britt Britt Monday (S)	Pappoe Pappoe Pappoe Pappoe Pappoe Pappoe Pappoe Pappoe Sherwood (S)	Tutt (CB) McCreary (CB)	Davis	Igbinoghene	Thomas Thomas Thomas Thomas Thomas Thomas Thomas Thomas Thomas	Dinson
vs. Oregon (#11) TULANE KENT STATE at Texas A&M (#17) MISSISSIPPI STATE at Florida (#10) at Arkansas at LSU (#2) OLE MISS	Bryant	Brown	Coe Truesdell Truesdell Truesdell Truesdell Truesdell Truesdell Truesdell Truesdell Truesdell Pappoe (LB) Truesdell	Davidson Hall	Britt	Pappoe Pappoe Pappoe Pappoe Pappoe Pappoe Pappoe Pappoe Sherwood (S) Pappoe	Tutt (CB)	Davis	Igbinoghene	Thomas	Dinson Sherwood

# 2019 Game-By-Game Individual Stats

(Made), Missed

**Passing** 

#10 Nix

C-A-Yds-Int, TD

**Field Goals** 

#26 Carlson

**Punting** 

#90 Siposs

No.-Avg, In 20

C II Ius II		# IU IIIA		ide), 1/1133ed	# 20 Carison			#70 01p033
vs. Oregon	rs. Oregon (#11) 13-32-177-2, 2 vs. Oregon (#11)		Oregon (#11)	(42), (25), 42	vs. Oreg	gon (#11)	6-45.0, 2	
TULANE		19-37-207-0, 1	TULANE		(22)	TULAN	VE	6-43.8, 0
KENT STA	TE	12-16-161-0, 1	KEN	NT STATE	(45), (37)	KENT S	STATE	1-41.0, 0
at Texas A&		12-20-100-0, 1		exas A&M (#17)	-		A&M (#17)	8-43.8, 1
MISSISSIPI		16-21-335-0, 2		SSISSIPPI STATE	-		SIPPI STATE	1-43.0, 0
at Florida (#		11-27-145-3, 1		lorida (#10)	(48), (39)	at Florio	, ,	8-40.8, 1
at Arkansas	3	12-17-176-0, 3	at A	rkansas	(44), 48	at Arkaı	nsas	2-47.0, 1
at LSU (#2)		15-35-157-1, 1	at L	SU (#2)	(30), (23)	at LSU (	(#2)	10-46.2, 3
OLE MISS		30-44-340-0, 0		E MISS	42, 49, (20), (38), 49			3-38.0, 2
GEORGIA	(#E)	30-50-245-0, 1		ORGIA (#5)	47		GIA (#5)	7-45.1, 3
SAMFORD		15-23-150-0, 1		MFORD	43, (29)	SAMFC		3-40.3, 0
ALABAMA	A (#5)	15-30-173-0, 1	ALA	ABAMA	(43), (52), (43), (44)	) ALABA	.MA	2-49.0, 2
				Numbers in (par	entheses) = made			
			'					
Rushing								
NoYds, TD	#3 Williams	#5 Schwartz	#8 Shivers	#9 Martin	#10 Nix	#12 Stove	#28 Whitlow	#32 Miller
vs. Oregon (#11)	0-0, 0	0-0, 0	4-2, 0	4-11, 0	7-42, 0	1-36, 0	24-110, 0	0-0, 0
e e								
TULANE	DNP	0-0, 0	1-4, 0	10-32, 0	2-16, 0	2-4, 1	23-96, 1	0-0, 0
KENT STATE	DNP	0-0, 0	12-102, 0	7-71, 1	7-21, 1	0-0, 0	17-135, 2	2-13, 0
at Texas A&M (#17)	0-0, 0	1-57, 1	6-14, 0	0-0, 0	12-38, 0	2-13, 0	18-67, 1	1-2, 0
MISSISSIPPI STATE	7-32, 0	3-25, 1	4-22, 0	8-31, 1	7-56, 1	1-3, 0	10-55, 3	1-1, 0
at Florida (#10)	DNP	1-(-4), 0	DNP	5-29, 0	10-18, 0	0-0, 0	18-81, 0	0-0, 0
at Arkansas	11-48, 0	2-30, 0	5-28, 1	10-84, 0	8-19, 1	0-0, 0	DNP	2-9, 0
at LSU (#2)	13-130, 0	0-0, 0	4-22, 0	1-2, 0	9-(-16), 1	0-0, 0	3-9, 0	1-1, 0
OLE MISS	24-93, 1	1-4, 0	5-14, 0	7-33, 0	8-28, 1	0-0, 0	DNP	DNP
GEORGIA (#5)	8-26, 0	1-(-8), 0	1-3, 0	DNP	13-42, 1	1-1, 0	11-23, 0	0-0, 0
SAMFORD	8-42, 1	2-14, 0	9-55, 1	8-39, 0	2-1, 0	0-0, 0	7-49, 2	5-16, 0
ALABAMA (#5)	8-16, 0	0-0, 0	1-11, 1	0-0, 0	6-44, 1	0-0, 0	16-114, 0	0-0, 0
ALADAMA (#3)	0-10, 0	0-0, 0	1-11, 1	0-0, 0	0-44, 1	0-0, 0	10-114, 0	0-0, 0
Receiving								
IVCCCIAIIIA								
	#E Calarrants	#12 Ctorro	#17 MaClair	410 Williams	#10 TT:11	#22 Taiman	#20 TATh: 41 av.	#22 IIaatimaa
NoYds, TD	#5 Schwartz	#12 Stove	#17 McClair			#22 Joiner	#28 Whitlow	#33 Hastings
NoYds, TD vs. Oregon (#11)	0-0, 0	3-18, 1	0-0, 0	4-41, 1	1-1, 0	1-28, 0	0-0, 0	1-38, 0
NoYds, TD vs. Oregon (#11) TULANE	0-0, 0 0-0, 0	3-18, 1 7-27, 0	0-0, 0 0-0, 0	4-41, 1 1-40, 0	1-1, 0 1-10, 0	1-28, 0 0-0, 0	0-0, 0 1-25, 0	1-38, 0 5-75, 1
NoYds, TD vs. Oregon (#11)	0-0, 0	3-18, 1	0-0, 0	4-41, 1	1-1, 0	1-28, 0	0-0, 0	1-38, 0
NoYds, TD vs. Oregon (#11) TULANE	0-0, 0 0-0, 0	3-18, 1 7-27, 0	0-0, 0 0-0, 0	4-41, 1 1-40, 0	1-1, 0 1-10, 0	1-28, 0 0-0, 0	0-0, 0 1-25, 0	1-38, 0 5-75, 1
NoYds, TD vs. Oregon (#11) TULANE KENT STATE at Texas A&M (#17)	0-0, 0 0-0, 0 1-13, 0 2-30, 0	3-18, 1 7-27, 0 6-88, 1 1-17, 0	0-0, 0 0-0, 0 0-0, 0 0-0, 0	4-41, 1 1-40, 0 0-0, 0 4-47, 1	1-1, 0 1-10, 0 0-0, 0 0-0, 0	1-28, 0 0-0, 0 1-6, 0 2-6, 0	0-0, 0 1-25, 0 0-0, 0 0-0, 0	1-38, 0 5-75, 1 1-11, 0 0-0, 0
NoYds, TD vs. Oregon (#11) TULANE KENT STATE at Texas A&M (#17) MISSISSIPPI STATE	0-0, 0 0-0, 0 1-13, 0 2-30, 0 2-67, 0	3-18, 1 7-27, 0 6-88, 1 1-17, 0 1-27, 0	0-0, 0 0-0, 0 0-0, 0 0-0, 0 0-0, 0	4-41, 1 1-40, 0 0-0, 0 4-47, 1 8-161, 2	1-1, 0 1-10, 0 0-0, 0 0-0, 0 0-0, 0	1-28, 0 0-0, 0 1-6, 0 2-6, 0 0-0, 0	0-0, 0 1-25, 0 0-0, 0 0-0, 0 0-0, 0	1-38, 0 5-75, 1 1-11, 0 0-0, 0 2-25, 0
NoYds, TD vs. Oregon (#11) TULANE KENT STATE at Texas A&M (#17) MISSISSIPPI STATE at Florida (#10)	0-0, 0 0-0, 0 1-13, 0 2-30, 0 2-67, 0 0-0, 0	3-18, 1 7-27, 0 6-88, 1 1-17, 0 1-27, 0 2-14, 0	0-0, 0 0-0, 0 0-0, 0 0-0, 0 0-0, 0 0-0, 0	4-41, 1 1-40, 0 0-0, 0 4-47, 1 8-161, 2 4-79, 1	1-1, 0 1-10, 0 0-0, 0 0-0, 0 0-0, 0 0-0, 0	1-28, 0 0-0, 0 1-6, 0 2-6, 0 0-0, 0	0-0, 0 1-25, 0 0-0, 0 0-0, 0 0-0, 0 0-0, 0	1-38, 0 5-75, 1 1-11, 0 0-0, 0 2-25, 0 1-13, 0
NoYds, TD vs. Oregon (#11) TULANE KENT STATE at Texas A&M (#17) MISSISSIPPI STATE at Florida (#10) at Arkansas	0-0, 0 0-0, 0 1-13, 0 2-30, 0 2-67, 0 0-0, 0 6-73, 1	3-18, 1 7-27, 0 6-88, 1 1-17, 0 1-27, 0 2-14, 0 0-0, 0	0-0, 0 0-0, 0 0-0, 0 0-0, 0 0-0, 0 0-0, 0 0-0, 0	4-41, 1 1-40, 0 0-0, 0 4-47, 1 8-161, 2 4-79, 1 4-90, 2	1-1, 0 1-10, 0 0-0, 0 0-0, 0 0-0, 0 0-0, 0 0-0, 0	1-28, 0 0-0, 0 1-6, 0 2-6, 0 0-0, 0 0-0, 0	0-0, 0 1-25, 0 0-0, 0 0-0, 0 0-0, 0 0-0, 0 DNP	1-38, 0 5-75, 1 1-11, 0 0-0, 0 2-25, 0 1-13, 0 0-0, 0
NoYds, TD vs. Oregon (#11) TULANE KENT STATE at Texas A&M (#17) MISSISSIPPI STATE at Florida (#10) at Arkansas at LSU (#2)	0-0, 0 0-0, 0 1-13, 0 2-30, 0 2-67, 0 0-0, 0 6-73, 1 3-33, 0	3-18, 1 7-27, 0 6-88, 1 1-17, 0 1-27, 0 2-14, 0 0-0, 0 2-12, 0	0-0, 0 0-0, 0 0-0, 0 0-0, 0 0-0, 0 0-0, 0 0-0, 0 0-0, 0	4-41, 1 1-40, 0 0-0, 0 4-47, 1 8-161, 2 4-79, 1 4-90, 2 4-65, 1	1-1, 0 1-10, 0 0-0, 0 0-0, 0 0-0, 0 0-0, 0 0-0, 0 0-0, 0	1-28, 0 0-0, 0 1-6, 0 2-6, 0 0-0, 0 0-0, 0 0-0, 0 0-0, 0	0-0, 0 1-25, 0 0-0, 0 0-0, 0 0-0, 0 0-0, 0 DNP 0-0, 0	1-38, 0 5-75, 1 1-11, 0 0-0, 0 2-25, 0 1-13, 0 0-0, 0 0-0, 0
NoYds, TD vs. Oregon (#11) TULANE KENT STATE at Texas A&M (#17) MISSISSIPPI STATE at Florida (#10) at Arkansas	0-0, 0 0-0, 0 1-13, 0 2-30, 0 2-67, 0 0-0, 0 6-73, 1	3-18, 1 7-27, 0 6-88, 1 1-17, 0 1-27, 0 2-14, 0 0-0, 0	0-0, 0 0-0, 0 0-0, 0 0-0, 0 0-0, 0 0-0, 0 0-0, 0	4-41, 1 1-40, 0 0-0, 0 4-47, 1 8-161, 2 4-79, 1 4-90, 2	1-1, 0 1-10, 0 0-0, 0 0-0, 0 0-0, 0 0-0, 0 0-0, 0	1-28, 0 0-0, 0 1-6, 0 2-6, 0 0-0, 0 0-0, 0	0-0, 0 1-25, 0 0-0, 0 0-0, 0 0-0, 0 0-0, 0 DNP	1-38, 0 5-75, 1 1-11, 0 0-0, 0 2-25, 0 1-13, 0 0-0, 0
NoYds, TD vs. Oregon (#11) TULANE KENT STATE at Texas A&M (#17) MISSISSIPPI STATE at Florida (#10) at Arkansas at LSU (#2) OLE MISS	0-0, 0 0-0, 0 1-13, 0 2-30, 0 2-67, 0 0-0, 0 6-73, 1 3-33, 0	3-18, 1 7-27, 0 6-88, 1 1-17, 0 1-27, 0 2-14, 0 0-0, 0 2-12, 0 5-44, 0	0-0, 0 0-0, 0 0-0, 0 0-0, 0 0-0, 0 0-0, 0 0-0, 0 0-0, 0 0-0, 0	4-41, 1 1-40, 0 0-0, 0 4-47, 1 8-161, 2 4-79, 1 4-90, 2 4-65, 1 6-46, 0	1-1, 0 1-10, 0 0-0, 0 0-0, 0 0-0, 0 0-0, 0 0-0, 0 0-0, 0 1-3, 0	1-28, 0 0-0, 0 1-6, 0 2-6, 0 0-0, 0 0-0, 0 0-0, 0 0-0, 0 1-78, 0	0-0, 0 1-25, 0 0-0, 0 0-0, 0 0-0, 0 0-0, 0 DNP 0-0, 0 DNP	1-38, 0 5-75, 1 1-11, 0 0-0, 0 2-25, 0 1-13, 0 0-0, 0 0-0, 0 2-12, 0
NoYds, TD vs. Oregon (#11) TULANE KENT STATE at Texas A&M (#17) MISSISSIPPI STATE at Florida (#10) at Arkansas at LSU (#2) OLE MISS GEORGIA (#5)	0-0, 0 0-0, 0 1-13, 0 2-30, 0 2-67, 0 0-0, 0 6-73, 1 3-33, 0 9-89, 0 7-48, 0	3-18, 1 7-27, 0 6-88, 1 1-17, 0 1-27, 0 2-14, 0 0-0, 0 2-12, 0 5-44, 0 3-20, 1	0-0, 0 0-0, 0 0-0, 0 0-0, 0 0-0, 0 0-0, 0 0-0, 0 0-0, 0 0-0, 0 DNP	4-41, 1 1-40, 0 0-0, 0 4-47, 1 8-161, 2 4-79, 1 4-90, 2 4-65, 1 6-46, 0 13-121, 0	1-1, 0 1-10, 0 0-0, 0 0-0, 0 0-0, 0 0-0, 0 0-0, 0 0-0, 0 1-3, 0 0-0, 0	1-28, 0 0-0, 0 1-6, 0 2-6, 0 0-0, 0 0-0, 0 0-0, 0 0-0, 0 1-78, 0 0-0, 0	0-0, 0 1-25, 0 0-0, 0 0-0, 0 0-0, 0 0-0, 0 DNP 0-0, 0 DNP 1-6, 0	1-38, 0 5-75, 1 1-11, 0 0-0, 0 2-25, 0 1-13, 0 0-0, 0 0-0, 0 2-12, 0 4-23, 0
NoYds, TD vs. Oregon (#11) TULANE KENT STATE at Texas A&M (#17) MISSISSIPPI STATE at Florida (#10) at Arkansas at LSU (#2) OLE MISS GEORGIA (#5) SAMFORD	0-0, 0 0-0, 0 1-13, 0 2-30, 0 2-67, 0 0-0, 0 6-73, 1 3-33, 0 9-89, 0 7-48, 0 4-25, 0	3-18, 1 7-27, 0 6-88, 1 1-17, 0 1-27, 0 2-14, 0 0-0, 0 2-12, 0 5-44, 0 3-20, 1 2-12, 0	0-0, 0 0-0, 0 0-0, 0 0-0, 0 0-0, 0 0-0, 0 0-0, 0 0-0, 0 0-0, 0 DNP 1-37, 0	4-41, 1 1-40, 0 0-0, 0 4-47, 1 8-161, 2 4-79, 1 4-90, 2 4-65, 1 6-46, 0 13-121, 0 4-45, 0	1-1, 0 1-10, 0 0-0, 0 0-0, 0 0-0, 0 0-0, 0 0-0, 0 0-0, 0 1-3, 0 0-0, 0 3-25, 0	1-28, 0 0-0, 0 1-6, 0 2-6, 0 0-0, 0 0-0, 0 0-0, 0 1-78, 0 0-0, 0 1-10, 1	0-0, 0 1-25, 0 0-0, 0 0-0, 0 0-0, 0 0-0, 0 DNP 0-0, 0 DNP 1-6, 0 2-46, 0	1-38, 0 5-75, 1 1-11, 0 0-0, 0 2-25, 0 1-13, 0 0-0, 0 0-0, 0 2-12, 0 4-23, 0 0-0, 0
NoYds, TD vs. Oregon (#11) TULANE KENT STATE at Texas A&M (#17) MISSISSIPPI STATE at Florida (#10) at Arkansas at LSU (#2) OLE MISS GEORGIA (#5)	0-0, 0 0-0, 0 1-13, 0 2-30, 0 2-67, 0 0-0, 0 6-73, 1 3-33, 0 9-89, 0 7-48, 0	3-18, 1 7-27, 0 6-88, 1 1-17, 0 1-27, 0 2-14, 0 0-0, 0 2-12, 0 5-44, 0 3-20, 1	0-0, 0 0-0, 0 0-0, 0 0-0, 0 0-0, 0 0-0, 0 0-0, 0 0-0, 0 0-0, 0 DNP	4-41, 1 1-40, 0 0-0, 0 4-47, 1 8-161, 2 4-79, 1 4-90, 2 4-65, 1 6-46, 0 13-121, 0	1-1, 0 1-10, 0 0-0, 0 0-0, 0 0-0, 0 0-0, 0 0-0, 0 0-0, 0 1-3, 0 0-0, 0	1-28, 0 0-0, 0 1-6, 0 2-6, 0 0-0, 0 0-0, 0 0-0, 0 0-0, 0 1-78, 0 0-0, 0	0-0, 0 1-25, 0 0-0, 0 0-0, 0 0-0, 0 0-0, 0 DNP 0-0, 0 DNP 1-6, 0	1-38, 0 5-75, 1 1-11, 0 0-0, 0 2-25, 0 1-13, 0 0-0, 0 0-0, 0 2-12, 0 4-23, 0
NoYds, TD vs. Oregon (#11) TULANE KENT STATE at Texas A&M (#17) MISSISSIPPI STATE at Florida (#10) at Arkansas at LSU (#2) OLE MISS GEORGIA (#5) SAMFORD	0-0, 0 0-0, 0 1-13, 0 2-30, 0 2-67, 0 0-0, 0 6-73, 1 3-33, 0 9-89, 0 7-48, 0 4-25, 0	3-18, 1 7-27, 0 6-88, 1 1-17, 0 1-27, 0 2-14, 0 0-0, 0 2-12, 0 5-44, 0 3-20, 1 2-12, 0	0-0, 0 0-0, 0 0-0, 0 0-0, 0 0-0, 0 0-0, 0 0-0, 0 0-0, 0 0-0, 0 DNP 1-37, 0	4-41, 1 1-40, 0 0-0, 0 4-47, 1 8-161, 2 4-79, 1 4-90, 2 4-65, 1 6-46, 0 13-121, 0 4-45, 0	1-1, 0 1-10, 0 0-0, 0 0-0, 0 0-0, 0 0-0, 0 0-0, 0 0-0, 0 1-3, 0 0-0, 0 3-25, 0	1-28, 0 0-0, 0 1-6, 0 2-6, 0 0-0, 0 0-0, 0 0-0, 0 1-78, 0 0-0, 0 1-10, 1	0-0, 0 1-25, 0 0-0, 0 0-0, 0 0-0, 0 0-0, 0 DNP 0-0, 0 DNP 1-6, 0 2-46, 0	1-38, 0 5-75, 1 1-11, 0 0-0, 0 2-25, 0 1-13, 0 0-0, 0 0-0, 0 2-12, 0 4-23, 0 0-0, 0
NoYds, TD vs. Oregon (#11) TULANE KENT STATE at Texas A&M (#17) MISSISSIPPI STATE at Florida (#10) at Arkansas at LSU (#2) OLE MISS GEORGIA (#5) SAMFORD ALABAMA (#5)	0-0, 0 0-0, 0 1-13, 0 2-30, 0 2-67, 0 0-0, 0 6-73, 1 3-33, 0 9-89, 0 7-48, 0 4-25, 0 1-13, 0	3-18, 1 7-27, 0 6-88, 1 1-17, 0 1-27, 0 2-14, 0 0-0, 0 2-12, 0 5-44, 0 3-20, 1 2-12, 0 4-31, 0	0-0, 0 0-0, 0 0-0, 0 0-0, 0 0-0, 0 0-0, 0 0-0, 0 0-0, 0 0-0, 0 DNP 1-37, 0 DNP	4-41, 1 1-40, 0 0-0, 0 4-47, 1 8-161, 2 4-79, 1 4-90, 2 4-65, 1 6-46, 0 13-121, 0 4-45, 0 3-66, 0	1-1, 0 1-10, 0 0-0, 0 0-0, 0 0-0, 0 0-0, 0 0-0, 0 0-0, 0 1-3, 0 0-0, 0 3-25, 0 2-7, 0	1-28, 0 0-0, 0 1-6, 0 2-6, 0 0-0, 0 0-0, 0 0-0, 0 1-78, 0 0-0, 0 1-10, 1	0-0, 0 1-25, 0 0-0, 0 0-0, 0 0-0, 0 0-0, 0 DNP 0-0, 0 DNP 1-6, 0 2-46, 0	1-38, 0 5-75, 1 1-11, 0 0-0, 0 2-25, 0 1-13, 0 0-0, 0 0-0, 0 2-12, 0 4-23, 0 0-0, 0
NoYds, TD vs. Oregon (#11) TULANE KENT STATE at Texas A&M (#17) MISSISSIPPI STATE at Florida (#10) at Arkansas at LSU (#2) OLE MISS GEORGIA (#5) SAMFORD ALABAMA (#5)  NoYds, TD	0-0, 0 0-0, 0 1-13, 0 2-30, 0 2-67, 0 0-0, 0 6-73, 1 3-33, 0 9-89, 0 7-48, 0 4-25, 0 1-13, 0	3-18, 1 7-27, 0 6-88, 1 1-17, 0 1-27, 0 2-14, 0 0-0, 0 2-12, 0 5-44, 0 3-20, 1 2-12, 0 4-31, 0	0-0, 0 0-0, 0 0-0, 0 0-0, 0 0-0, 0 0-0, 0 0-0, 0 0-0, 0 DNP 1-37, 0 DNP	4-41, 1 1-40, 0 0-0, 0 4-47, 1 8-161, 2 4-79, 1 4-90, 2 4-65, 1 6-46, 0 13-121, 0 4-45, 0 3-66, 0	1-1, 0 1-10, 0 0-0, 0 0-0, 0 0-0, 0 0-0, 0 0-0, 0 0-0, 0 1-3, 0 0-0, 0 3-25, 0 2-7, 0	1-28, 0 0-0, 0 1-6, 0 2-6, 0 0-0, 0 0-0, 0 0-0, 0 1-78, 0 0-0, 0 1-10, 1	0-0, 0 1-25, 0 0-0, 0 0-0, 0 0-0, 0 0-0, 0 DNP 0-0, 0 DNP 1-6, 0 2-46, 0	1-38, 0 5-75, 1 1-11, 0 0-0, 0 2-25, 0 1-13, 0 0-0, 0 0-0, 0 2-12, 0 4-23, 0 0-0, 0
NoYds, TD vs. Oregon (#11) TULANE KENT STATE at Texas A&M (#17) MISSISSIPPI STATE at Florida (#10) at Arkansas at LSU (#2) OLE MISS GEORGIA (#5) SAMFORD ALABAMA (#5)  NoYds, TD vs. Oregon (#11)	0-0, 0 0-0, 0 1-13, 0 2-30, 0 2-67, 0 0-0, 0 6-73, 1 3-33, 0 9-89, 0 7-48, 0 4-25, 0 1-13, 0	3-18, 1 7-27, 0 6-88, 1 1-17, 0 1-27, 0 2-14, 0 0-0, 0 2-12, 0 5-44, 0 3-20, 1 2-12, 0 4-31, 0  #47 Shenker 0-0, 0	0-0, 0 0-0, 0 0-0, 0 0-0, 0 0-0, 0 0-0, 0 0-0, 0 0-0, 0 DNP 1-37, 0 DNP	4-41, 1 1-40, 0 0-0, 0 4-47, 1 8-161, 2 4-79, 1 4-90, 2 4-65, 1 6-46, 0 13-121, 0 4-45, 0 3-66, 0	1-1, 0 1-10, 0 0-0, 0 0-0, 0 0-0, 0 0-0, 0 0-0, 0 0-0, 0 1-3, 0 0-0, 0 3-25, 0 2-7, 0	1-28, 0 0-0, 0 1-6, 0 2-6, 0 0-0, 0 0-0, 0 0-0, 0 1-78, 0 0-0, 0 1-10, 1	0-0, 0 1-25, 0 0-0, 0 0-0, 0 0-0, 0 0-0, 0 DNP 0-0, 0 DNP 1-6, 0 2-46, 0	1-38, 0 5-75, 1 1-11, 0 0-0, 0 2-25, 0 1-13, 0 0-0, 0 0-0, 0 2-12, 0 4-23, 0 0-0, 0
NoYds, TD vs. Oregon (#11) TULANE KENT STATE at Texas A&M (#17) MISSISSIPPI STATE at Florida (#10) at Arkansas at LSU (#2) OLE MISS GEORGIA (#5) SAMFORD ALABAMA (#5)  NoYds, TD	0-0, 0 0-0, 0 1-13, 0 2-30, 0 2-67, 0 0-0, 0 6-73, 1 3-33, 0 9-89, 0 7-48, 0 4-25, 0 1-13, 0	3-18, 1 7-27, 0 6-88, 1 1-17, 0 1-27, 0 2-14, 0 0-0, 0 2-12, 0 5-44, 0 3-20, 1 2-12, 0 4-31, 0	0-0, 0 0-0, 0 0-0, 0 0-0, 0 0-0, 0 0-0, 0 0-0, 0 0-0, 0 DNP 1-37, 0 DNP	4-41, 1 1-40, 0 0-0, 0 4-47, 1 8-161, 2 4-79, 1 4-90, 2 4-65, 1 6-46, 0 13-121, 0 4-45, 0 3-66, 0	1-1, 0 1-10, 0 0-0, 0 0-0, 0 0-0, 0 0-0, 0 0-0, 0 0-0, 0 1-3, 0 0-0, 0 3-25, 0 2-7, 0	1-28, 0 0-0, 0 1-6, 0 2-6, 0 0-0, 0 0-0, 0 0-0, 0 1-78, 0 0-0, 0 1-10, 1	0-0, 0 1-25, 0 0-0, 0 0-0, 0 0-0, 0 0-0, 0 DNP 0-0, 0 DNP 1-6, 0 2-46, 0	1-38, 0 5-75, 1 1-11, 0 0-0, 0 2-25, 0 1-13, 0 0-0, 0 0-0, 0 2-12, 0 4-23, 0 0-0, 0
NoYds, TD vs. Oregon (#11) TULANE KENT STATE at Texas A&M (#17) MISSISSIPPI STATE at Florida (#10) at Arkansas at LSU (#2) OLE MISS GEORGIA (#5) SAMFORD ALABAMA (#5)  NoYds, TD vs. Oregon (#11) TULANE	0-0, 0 0-0, 0 1-13, 0 2-30, 0 2-67, 0 0-0, 0 6-73, 1 3-33, 0 9-89, 0 7-48, 0 4-25, 0 1-13, 0  #42 Wilson 0-0, 0 0-0, 0	3-18, 1 7-27, 0 6-88, 1 1-17, 0 1-27, 0 2-14, 0 0-0, 0 2-12, 0 5-44, 0 3-20, 1 2-12, 0 4-31, 0  #47 Shenker 0-0, 0 1-9, 0	0-0, 0 0-0, 0 0-0, 0 0-0, 0 0-0, 0 0-0, 0 0-0, 0 0-0, 0 DNP 1-37, 0 DNP	4-41, 1 1-40, 0 0-0, 0 4-47, 1 8-161, 2 4-79, 1 4-90, 2 4-65, 1 6-46, 0 13-121, 0 4-45, 0 3-66, 0   #99 Nigh  1-9, 0 0-0, 0	1-1, 0 1-10, 0 0-0, 0 0-0, 0 0-0, 0 0-0, 0 0-0, 0 0-0, 0 1-3, 0 0-0, 0 3-25, 0 2-7, 0 #14 Farrar DNP DNP	1-28, 0 0-0, 0 1-6, 0 2-6, 0 0-0, 0 0-0, 0 0-0, 0 1-78, 0 0-0, 0 1-10, 1	0-0, 0 1-25, 0 0-0, 0 0-0, 0 0-0, 0 0-0, 0 DNP 0-0, 0 DNP 1-6, 0 2-46, 0	1-38, 0 5-75, 1 1-11, 0 0-0, 0 2-25, 0 1-13, 0 0-0, 0 0-0, 0 2-12, 0 4-23, 0 0-0, 0
NoYds, TD vs. Oregon (#11) TULANE KENT STATE at Texas A&M (#17) MISSISSIPPI STATE at Florida (#10) at Arkansas at LSU (#2) OLE MISS GEORGIA (#5) SAMFORD ALABAMA (#5)  NoYds, TD vs. Oregon (#11) TULANE KENT STATE	0-0, 0 0-0, 0 1-13, 0 2-30, 0 2-67, 0 0-0, 0 6-73, 1 3-33, 0 9-89, 0 7-48, 0 4-25, 0 1-13, 0  #42 Wilson  0-0, 0 0-0, 0 3-21, 0	3-18, 1 7-27, 0 6-88, 1 1-17, 0 1-27, 0 2-14, 0 0-0, 0 2-12, 0 5-44, 0 3-20, 1 2-12, 0 4-31, 0  #47 Shenker 0-0, 0 1-9, 0 0-0, 0	0-0, 0 0-0, 0 0-0, 0 0-0, 0 0-0, 0 0-0, 0 0-0, 0 0-0, 0 DNP 1-37, 0 DNP 2-42, 0 1-10, 0 1-27, 0	4-41, 1 1-40, 0 0-0, 0 4-47, 1 8-161, 2 4-79, 1 4-90, 2 4-65, 1 6-46, 0 13-121, 0 4-45, 0 3-66, 0    #99 Nigh  1-9, 0 0-0, 0 0-0, 0	1-1, 0 1-10, 0 0-0, 0 0-0, 0 0-0, 0 0-0, 0 0-0, 0 0-0, 0 1-3, 0 0-0, 0 3-25, 0 2-7, 0 #14 Farrar DNP DNP 0-0, 0	1-28, 0 0-0, 0 1-6, 0 2-6, 0 0-0, 0 0-0, 0 0-0, 0 1-78, 0 0-0, 0 1-10, 1	0-0, 0 1-25, 0 0-0, 0 0-0, 0 0-0, 0 0-0, 0 DNP 0-0, 0 DNP 1-6, 0 2-46, 0	1-38, 0 5-75, 1 1-11, 0 0-0, 0 2-25, 0 1-13, 0 0-0, 0 0-0, 0 2-12, 0 4-23, 0 0-0, 0
NoYds, TD vs. Oregon (#11) TULANE KENT STATE at Texas A&M (#17) MISSISSIPPI STATE at Florida (#10) at Arkansas at LSU (#2) OLE MISS GEORGIA (#5) SAMFORD ALABAMA (#5)  NoYds, TD vs. Oregon (#11) TULANE KENT STATE at Texas A&M (#17)	0-0, 0 0-0, 0 1-13, 0 2-30, 0 2-67, 0 0-0, 0 6-73, 1 3-33, 0 9-89, 0 7-48, 0 4-25, 0 1-13, 0  #42 Wilson 0-0, 0 0-0, 0 3-21, 0 2-6, 0	3-18, 1 7-27, 0 6-88, 1 1-17, 0 1-27, 0 2-14, 0 0-0, 0 2-12, 0 5-44, 0 3-20, 1 2-12, 0 4-31, 0  #47 Shenker  0-0, 0 1-9, 0 0-0, 0 1-6, 1	0-0, 0 0-0, 0 0-0, 0 0-0, 0 0-0, 0 0-0, 0 0-0, 0 0-0, 0 DNP 1-37, 0 DNP **80 Cannell: 2-42, 0 1-10, 0 1-27, 0 0-0, 0	4-41, 1 1-40, 0 0-0, 0 4-47, 1 8-161, 2 4-79, 1 4-90, 2 4-65, 1 6-46, 0 13-121, 0 4-45, 0 3-66, 0    #99 Nigh  1-9, 0 0-0, 0 0-0, 0 0-0, 0	1-1, 0 1-10, 0 0-0, 0 0-0, 0 0-0, 0 0-0, 0 0-0, 0 0-0, 0 1-3, 0 0-0, 0 3-25, 0 2-7, 0  #14 Farrar  DNP DNP 0-0, 0 DNP	1-28, 0 0-0, 0 1-6, 0 2-6, 0 0-0, 0 0-0, 0 0-0, 0 1-78, 0 0-0, 0 1-10, 1	0-0, 0 1-25, 0 0-0, 0 0-0, 0 0-0, 0 0-0, 0 DNP 0-0, 0 DNP 1-6, 0 2-46, 0	1-38, 0 5-75, 1 1-11, 0 0-0, 0 2-25, 0 1-13, 0 0-0, 0 0-0, 0 2-12, 0 4-23, 0 0-0, 0
NoYds, TD vs. Oregon (#11) TULANE KENT STATE at Texas A&M (#17) MISSISSIPPI STATE at Florida (#10) at Arkansas at LSU (#2) OLE MISS GEORGIA (#5) SAMFORD ALABAMA (#5)  NoYds, TD vs. Oregon (#11) TULANE KENT STATE at Texas A&M (#17) MISSISSIPPI STATE	0-0, 0 0-0, 0 1-13, 0 2-30, 0 2-67, 0 0-0, 0 6-73, 1 3-33, 0 9-89, 0 7-48, 0 4-25, 0 1-13, 0  #42 Wilson 0-0, 0 0-0, 0 3-21, 0 2-6, 0 1-16, 0	3-18, 1 7-27, 0 6-88, 1 1-17, 0 1-27, 0 2-14, 0 0-0, 0 2-12, 0 5-44, 0 3-20, 1 2-12, 0 4-31, 0  #47 Shenker  0-0, 0 1-9, 0 0-0, 0 1-6, 1 0-0, 0	0-0, 0 0-0, 0 0-0, 0 0-0, 0 0-0, 0 0-0, 0 0-0, 0 0-0, 0 DNP 1-37, 0 DNP #80 Cannell: 2-42, 0 1-10, 0 1-27, 0 0-0, 0 2-39, 0	4-41, 1 1-40, 0 0-0, 0 4-47, 1 8-161, 2 4-79, 1 4-90, 2 4-65, 1 6-46, 0 13-121, 0 4-45, 0 3-66, 0    #99 Nigh  1-9, 0 0-0, 0 0-0, 0 0-0, 0 0-0, 0 0-0, 0	1-1, 0 1-10, 0 0-0, 0 0-0, 0 0-0, 0 0-0, 0 0-0, 0 0-0, 0 1-3, 0 0-0, 0 3-25, 0 2-7, 0  #14 Farrar  DNP DNP 0-0, 0 DNP 1-10, 0	1-28, 0 0-0, 0 1-6, 0 2-6, 0 0-0, 0 0-0, 0 0-0, 0 1-78, 0 0-0, 0 1-10, 1	0-0, 0 1-25, 0 0-0, 0 0-0, 0 0-0, 0 0-0, 0 DNP 0-0, 0 DNP 1-6, 0 2-46, 0	1-38, 0 5-75, 1 1-11, 0 0-0, 0 2-25, 0 1-13, 0 0-0, 0 0-0, 0 2-12, 0 4-23, 0 0-0, 0
NoYds, TD vs. Oregon (#11) TULANE KENT STATE at Texas A&M (#17) MISSISSIPPI STATE at Florida (#10) at Arkansas at LSU (#2) OLE MISS GEORGIA (#5) SAMFORD ALABAMA (#5)  NoYds, TD vs. Oregon (#11) TULANE KENT STATE at Texas A&M (#17) MISSISSIPPI STATE at Florida (#10)	0-0, 0 0-0, 0 1-13, 0 2-30, 0 2-67, 0 0-0, 0 6-73, 1 3-33, 0 9-89, 0 7-48, 0 4-25, 0 1-13, 0  #42 Wilson  0-0, 0 0-0, 0 3-21, 0 2-6, 0 1-16, 0 1-5, 0	3-18, 1 7-27, 0 6-88, 1 1-17, 0 1-27, 0 2-14, 0 0-0, 0 2-12, 0 5-44, 0 3-20, 1 2-12, 0 4-31, 0  #47 Shenker  0-0, 0 1-9, 0 0-0, 0 1-6, 1 0-0, 0 0-0, 0	0-0, 0 0-0, 0 0-0, 0 0-0, 0 0-0, 0 0-0, 0 0-0, 0 0-0, 0 DNP 1-37, 0 DNP #80 Cannell: 2-42, 0 1-10, 0 1-27, 0 0-0, 0 2-39, 0 1-12, 0	4-41, 1 1-40, 0 0-0, 0 4-47, 1 8-161, 2 4-79, 1 4-90, 2 4-65, 1 6-46, 0 13-121, 0 4-45, 0 3-66, 0    #99 Nigh  1-9, 0 0-0, 0 0-0, 0 0-0, 0 0-0, 0 0-0, 0 0-0, 0	1-1, 0 1-10, 0 0-0, 0 0-0, 0 0-0, 0 0-0, 0 0-0, 0 0-0, 0 1-3, 0 0-0, 0 3-25, 0 2-7, 0  #14 Farrar  DNP DNP 0-0, 0 DNP 1-10, 0 DNP	1-28, 0 0-0, 0 1-6, 0 2-6, 0 0-0, 0 0-0, 0 0-0, 0 1-78, 0 0-0, 0 1-10, 1	0-0, 0 1-25, 0 0-0, 0 0-0, 0 0-0, 0 0-0, 0 DNP 0-0, 0 DNP 1-6, 0 2-46, 0	1-38, 0 5-75, 1 1-11, 0 0-0, 0 2-25, 0 1-13, 0 0-0, 0 0-0, 0 2-12, 0 4-23, 0 0-0, 0
NoYds, TD vs. Oregon (#11) TULANE KENT STATE at Texas A&M (#17) MISSISSIPPI STATE at Florida (#10) at Arkansas at LSU (#2) OLE MISS GEORGIA (#5) SAMFORD ALABAMA (#5)  NoYds, TD vs. Oregon (#11) TULANE KENT STATE at Texas A&M (#17) MISSISSIPPI STATE	0-0, 0 0-0, 0 1-13, 0 2-30, 0 2-67, 0 0-0, 0 6-73, 1 3-33, 0 9-89, 0 7-48, 0 4-25, 0 1-13, 0  #42 Wilson  0-0, 0 0-0, 0 3-21, 0 2-6, 0 1-16, 0 1-5, 0 1-17, 1	3-18, 1 7-27, 0 6-88, 1 1-17, 0 1-27, 0 2-14, 0 0-0, 0 2-12, 0 5-44, 0 3-20, 1 2-12, 0 4-31, 0  #47 Shenker  0-0, 0 1-9, 0 0-0, 0 1-6, 1 0-0, 0	0-0, 0 0-0, 0 0-0, 0 0-0, 0 0-0, 0 0-0, 0 0-0, 0 0-0, 0 DNP 1-37, 0 DNP **80 Cannell: 2-42, 0 1-10, 0 1-27, 0 0-0, 0 2-39, 0 1-7, 0	4-41, 1 1-40, 0 0-0, 0 4-47, 1 8-161, 2 4-79, 1 4-90, 2 4-65, 1 6-46, 0 13-121, 0 4-45, 0 3-66, 0    #99 Nigh  1-9, 0 0-0, 0 0-0, 0 0-0, 0 0-0, 0 0-0, 0	1-1, 0 1-10, 0 0-0, 0 0-0, 0 0-0, 0 0-0, 0 0-0, 0 0-0, 0 1-3, 0 0-0, 0 3-25, 0 2-7, 0  #14 Farrar  DNP DNP 0-0, 0 DNP 1-10, 0	1-28, 0 0-0, 0 1-6, 0 2-6, 0 0-0, 0 0-0, 0 0-0, 0 1-78, 0 0-0, 0 1-10, 1	0-0, 0 1-25, 0 0-0, 0 0-0, 0 0-0, 0 0-0, 0 DNP 0-0, 0 DNP 1-6, 0 2-46, 0	1-38, 0 5-75, 1 1-11, 0 0-0, 0 2-25, 0 1-13, 0 0-0, 0 0-0, 0 2-12, 0 4-23, 0 0-0, 0
NoYds, TD vs. Oregon (#11) TULANE KENT STATE at Texas A&M (#17) MISSISSIPPI STATE at Florida (#10) at Arkansas at LSU (#2) OLE MISS GEORGIA (#5) SAMFORD ALABAMA (#5)  NoYds, TD vs. Oregon (#11) TULANE KENT STATE at Texas A&M (#17) MISSISSIPPI STATE at Florida (#10)	0-0, 0 0-0, 0 1-13, 0 2-30, 0 2-67, 0 0-0, 0 6-73, 1 3-33, 0 9-89, 0 7-48, 0 4-25, 0 1-13, 0  #42 Wilson  0-0, 0 0-0, 0 3-21, 0 2-6, 0 1-16, 0 1-5, 0	3-18, 1 7-27, 0 6-88, 1 1-17, 0 1-27, 0 2-14, 0 0-0, 0 2-12, 0 5-44, 0 3-20, 1 2-12, 0 4-31, 0  #47 Shenker  0-0, 0 1-9, 0 0-0, 0 1-6, 1 0-0, 0 0-0, 0	0-0, 0 0-0, 0 0-0, 0 0-0, 0 0-0, 0 0-0, 0 0-0, 0 0-0, 0 DNP 1-37, 0 DNP #80 Cannell: 2-42, 0 1-10, 0 1-27, 0 0-0, 0 2-39, 0 1-12, 0	4-41, 1 1-40, 0 0-0, 0 4-47, 1 8-161, 2 4-79, 1 4-90, 2 4-65, 1 6-46, 0 13-121, 0 4-45, 0 3-66, 0    #99 Nigh  1-9, 0 0-0, 0 0-0, 0 0-0, 0 0-0, 0 0-0, 0 0-0, 0	1-1, 0 1-10, 0 0-0, 0 0-0, 0 0-0, 0 0-0, 0 0-0, 0 0-0, 0 1-3, 0 0-0, 0 3-25, 0 2-7, 0  #14 Farrar  DNP DNP 0-0, 0 DNP 1-10, 0 DNP	1-28, 0 0-0, 0 1-6, 0 2-6, 0 0-0, 0 0-0, 0 0-0, 0 1-78, 0 0-0, 0 1-10, 1	0-0, 0 1-25, 0 0-0, 0 0-0, 0 0-0, 0 0-0, 0 DNP 0-0, 0 DNP 1-6, 0 2-46, 0	1-38, 0 5-75, 1 1-11, 0 0-0, 0 2-25, 0 1-13, 0 0-0, 0 0-0, 0 2-12, 0 4-23, 0 0-0, 0
NoYds, TD vs. Oregon (#11) TULANE KENT STATE at Texas A&M (#17) MISSISSIPPI STATE at Florida (#10) at Arkansas at LSU (#2) OLE MISS GEORGIA (#5) SAMFORD ALABAMA (#5)  NoYds, TD vs. Oregon (#11) TULANE KENT STATE at Texas A&M (#17) MISSISSIPPI STATE at Florida (#10) at Arkansas at LSU (#2)	0-0, 0 0-0, 0 1-13, 0 2-30, 0 2-67, 0 0-0, 0 6-73, 1 3-33, 0 9-89, 0 7-48, 0 4-25, 0 1-13, 0  #42 Wilson  0-0, 0 0-0, 0 3-21, 0 2-6, 0 1-16, 0 1-5, 0 1-17, 1	3-18, 1 7-27, 0 6-88, 1 1-17, 0 1-27, 0 2-14, 0 0-0, 0 2-12, 0 5-44, 0 3-20, 1 2-12, 0 4-31, 0  #47 Shenker  0-0, 0 1-9, 0 0-0, 0 1-6, 1 0-0, 0 0-0, 0 1-6, 0	0-0, 0 0-0, 0 0-0, 0 0-0, 0 0-0, 0 0-0, 0 0-0, 0 0-0, 0 DNP 1-37, 0 DNP #80 Cannell 2-42, 0 1-10, 0 1-27, 0 0-0, 0 2-39, 0 1-12, 0 1-7, 0 0-0, 0	4-41, 1 1-40, 0 0-0, 0 4-47, 1 8-161, 2 4-79, 1 4-90, 2 4-65, 1 6-46, 0 13-121, 0 4-45, 0 3-66, 0    #99 Nigh  1-9, 0 0-0, 0 0-0, 0 0-0, 0 0-0, 0 0-0, 0 0-0, 0 0-0, 0 0-0, 0 0-0, 0 0-0, 0	1-1, 0 1-10, 0 0-0, 0 0-0, 0 0-0, 0 0-0, 0 0-0, 0 0-0, 0 1-3, 0 0-0, 0 3-25, 0 2-7, 0  #14 Farrar  DNP DNP 0-0, 0 DNP 1-10, 0 DNP DNP	1-28, 0 0-0, 0 1-6, 0 2-6, 0 0-0, 0 0-0, 0 0-0, 0 1-78, 0 0-0, 0 1-10, 1	0-0, 0 1-25, 0 0-0, 0 0-0, 0 0-0, 0 0-0, 0 DNP 0-0, 0 DNP 1-6, 0 2-46, 0	1-38, 0 5-75, 1 1-11, 0 0-0, 0 2-25, 0 1-13, 0 0-0, 0 0-0, 0 2-12, 0 4-23, 0 0-0, 0
NoYds, TD vs. Oregon (#11) TULANE KENT STATE at Texas A&M (#17) MISSISSIPPI STATE at Florida (#10) at Arkansas at LSU (#2) OLE MISS GEORGIA (#5) SAMFORD ALABAMA (#5)  NoYds, TD vs. Oregon (#11) TULANE KENT STATE at Texas A&M (#17) MISSISSIPPI STATE at Florida (#10) at Arkansas at LSU (#2) OLE MISS	0-0, 0 0-0, 0 1-13, 0 2-30, 0 2-67, 0 0-0, 0 6-73, 1 3-33, 0 9-89, 0 7-48, 0 4-25, 0 1-13, 0  #42 Wilson  0-0, 0 0-0, 0 3-21, 0 2-6, 0 1-16, 0 1-5, 0 1-17, 1 2-9, 0 2-47, 0	3-18, 1 7-27, 0 6-88, 1 1-17, 0 1-27, 0 2-14, 0 0-0, 0 2-12, 0 5-44, 0 3-20, 1 2-12, 0 4-31, 0  #47 Shenker  0-0, 0 1-9, 0 0-0, 0 1-6, 1 0-0, 0 0-0, 0 1-6, 0 0-0, 0 1-6, 0 0-0, 0	0-0, 0 0-0, 0 0-0, 0 0-0, 0 0-0, 0 0-0, 0 0-0, 0 0-0, 0 DNP 1-37, 0 DNP **80 Cannell: 2-42, 0 1-10, 0 1-27, 0 0-0, 0 2-39, 0 1-12, 0 1-7, 0 0-0, 0	4-41, 1 1-40, 0 0-0, 0 4-47, 1 8-161, 2 4-79, 1 4-90, 2 4-65, 1 6-46, 0 13-121, 0 4-45, 0 3-66, 0    #99 Nigh  1-9, 0 0-0, 0 0-0, 0 0-0, 0 0-0, 0 0-0, 0 0-0, 0 0-0, 0 0-0, 0 0-0, 0 0-0, 0 0-0, 0 0-0, 0 0-0, 0 0-0, 0 0-0, 0	1-1, 0 1-10, 0 0-0, 0 0-0, 0 0-0, 0 0-0, 0 0-0, 0 0-0, 0 1-3, 0 0-0, 0 3-25, 0 2-7, 0  #14 Farrar  DNP DNP 0-0, 0 DNP 1-10, 0 DNP	1-28, 0 0-0, 0 1-6, 0 2-6, 0 0-0, 0 0-0, 0 0-0, 0 1-78, 0 0-0, 0 1-10, 1	0-0, 0 1-25, 0 0-0, 0 0-0, 0 0-0, 0 0-0, 0 DNP 0-0, 0 DNP 1-6, 0 2-46, 0	1-38, 0 5-75, 1 1-11, 0 0-0, 0 2-25, 0 1-13, 0 0-0, 0 0-0, 0 2-12, 0 4-23, 0 0-0, 0
NoYds, TD vs. Oregon (#11) TULANE KENT STATE at Texas A&M (#17) MISSISSIPPI STATE at Florida (#10) at Arkansas at LSU (#2) OLE MISS GEORGIA (#5) SAMFORD ALABAMA (#5)  NoYds, TD vs. Oregon (#11) TULANE KENT STATE at Texas A&M (#17) MISSISSIPPI STATE at Florida (#10) at Arkansas at LSU (#2) OLE MISS GEORGIA (#5)	0-0, 0 0-0, 0 1-13, 0 2-30, 0 2-67, 0 0-0, 0 6-73, 1 3-33, 0 9-89, 0 7-48, 0 4-25, 0 1-13, 0  #42 Wilson  0-0, 0 0-0, 0 3-21, 0 2-6, 0 1-16, 0 1-5, 0 1-17, 1 2-9, 0 2-47, 0 0-0, 0	3-18, 1 7-27, 0 6-88, 1 1-17, 0 1-27, 0 2-14, 0 0-0, 0 2-12, 0 5-44, 0 3-20, 1 2-12, 0 4-31, 0  #47 Shenker  0-0, 0 1-9, 0 0-0, 0 1-6, 1 0-0, 0 0-0, 0 1-6, 0 0-0, 0 1-6, 0 0-0, 0 0-0, 0 0-0, 0 0-0, 0	0-0, 0 0-0, 0 0-0, 0 0-0, 0 0-0, 0 0-0, 0 0-0, 0 0-0, 0 DNP 1-37, 0 DNP #80 Cannell 2-42, 0 1-10, 0 1-27, 0 0-0, 0 2-39, 0 1-12, 0 1-7, 0 0-0, 0 0-0, 0	4-41, 1 1-40, 0 0-0, 0 4-47, 1 8-161, 2 4-79, 1 4-90, 2 4-65, 1 6-46, 0 13-121, 0 4-45, 0 3-66, 0    #99 Nigh  1-9, 0 0-0, 0	1-1, 0 1-10, 0 0-0, 0 0-0, 0 0-0, 0 0-0, 0 0-0, 0 0-0, 0 1-3, 0 0-0, 0 3-25, 0 2-7, 0  #14 Farrar  DNP DNP 0-0, 0 DNP 1-10, 0 DNP	1-28, 0 0-0, 0 1-6, 0 2-6, 0 0-0, 0 0-0, 0 0-0, 0 1-78, 0 0-0, 0 1-10, 1	0-0, 0 1-25, 0 0-0, 0 0-0, 0 0-0, 0 0-0, 0 DNP 0-0, 0 DNP 1-6, 0 2-46, 0	1-38, 0 5-75, 1 1-11, 0 0-0, 0 2-25, 0 1-13, 0 0-0, 0 0-0, 0 2-12, 0 4-23, 0 0-0, 0
NoYds, TD vs. Oregon (#11) TULANE KENT STATE at Texas A&M (#17) MISSISSIPPI STATE at Florida (#10) at Arkansas at LSU (#2) OLE MISS GEORGIA (#5) SAMFORD ALABAMA (#5)  NoYds, TD vs. Oregon (#11) TULANE KENT STATE at Texas A&M (#17) MISSISSIPPI STATE at Florida (#10) at Arkansas at LSU (#2) OLE MISS GEORGIA (#5) SAMFORD	0-0, 0 0-0, 0 1-13, 0 2-30, 0 2-67, 0 0-0, 0 6-73, 1 3-33, 0 9-89, 0 7-48, 0 4-25, 0 1-13, 0  #42 Wilson  0-0, 0 0-0, 0 3-21, 0 2-6, 0 1-16, 0 1-5, 0 1-17, 1 2-9, 0 2-47, 0 0-0, 0 DNP	3-18, 1 7-27, 0 6-88, 1 1-17, 0 1-27, 0 2-14, 0 0-0, 0 2-12, 0 5-44, 0 3-20, 1 2-12, 0 4-31, 0  #47 Shenker  0-0, 0 1-9, 0 0-0, 0 1-6, 1 0-0, 0 0-0, 0 1-6, 0 0-0, 0 0-0, 0 0-0, 0 0-0, 0 0-0, 0 0-0, 0 0-0, 0 0-0, 0 0-0, 0 0-0, 0	0-0, 0 0-0, 0 0-0, 0 0-0, 0 0-0, 0 0-0, 0 0-0, 0 0-0, 0 0-0, 0 DNP 1-37, 0 DNP  2-42, 0 1-10, 0 1-27, 0 0-0, 0 2-39, 0 1-12, 0 1-7, 0 0-0, 0 0-0, 0 0-0, 0 0-0, 0 0-0, 0 0-0, 0	4-41, 1 1-40, 0 0-0, 0 4-47, 1 8-161, 2 4-79, 1 4-90, 2 4-65, 1 6-46, 0 13-121, 0 4-45, 0 3-66, 0   a #99 Nigh  1-9, 0 0-0, 0 0-0, 0 0-0, 0 0-0, 0 0-0, 0 0-0, 0 0-0, 0 0-0, 0 0-0, 0 0-0, 0 0-0, 0 0-0, 0 0-0, 0 0-0, 0 0-0, 0 0-0, 0 0-0, 0 0-0, 0 0-0, 0	1-1, 0 1-10, 0 0-0, 0 0-0, 0 0-0, 0 0-0, 0 0-0, 0 0-0, 0 1-3, 0 0-0, 0 3-25, 0 2-7, 0  #14 Farrar  DNP DNP 0-0, 0 DNP 1-10, 0 DNP	1-28, 0 0-0, 0 1-6, 0 2-6, 0 0-0, 0 0-0, 0 0-0, 0 1-78, 0 0-0, 0 1-10, 1	0-0, 0 1-25, 0 0-0, 0 0-0, 0 0-0, 0 0-0, 0 DNP 0-0, 0 DNP 1-6, 0 2-46, 0	1-38, 0 5-75, 1 1-11, 0 0-0, 0 2-25, 0 1-13, 0 0-0, 0 0-0, 0 2-12, 0 4-23, 0 0-0, 0
NoYds, TD vs. Oregon (#11) TULANE KENT STATE at Texas A&M (#17) MISSISSIPPI STATE at Florida (#10) at Arkansas at LSU (#2) OLE MISS GEORGIA (#5) SAMFORD ALABAMA (#5)  NoYds, TD vs. Oregon (#11) TULANE KENT STATE at Texas A&M (#17) MISSISSIPPI STATE at Florida (#10) at Arkansas at LSU (#2) OLE MISS GEORGIA (#5)	0-0, 0 0-0, 0 1-13, 0 2-30, 0 2-67, 0 0-0, 0 6-73, 1 3-33, 0 9-89, 0 7-48, 0 4-25, 0 1-13, 0  #42 Wilson  0-0, 0 0-0, 0 3-21, 0 2-6, 0 1-16, 0 1-5, 0 1-17, 1 2-9, 0 2-47, 0 0-0, 0	3-18, 1 7-27, 0 6-88, 1 1-17, 0 1-27, 0 2-14, 0 0-0, 0 2-12, 0 5-44, 0 3-20, 1 2-12, 0 4-31, 0  #47 Shenker  0-0, 0 1-9, 0 0-0, 0 1-6, 1 0-0, 0 0-0, 0 1-6, 0 0-0, 0 1-6, 0 0-0, 0 0-0, 0 0-0, 0 0-0, 0	0-0, 0 0-0, 0 0-0, 0 0-0, 0 0-0, 0 0-0, 0 0-0, 0 0-0, 0 DNP 1-37, 0 DNP #80 Cannell 2-42, 0 1-10, 0 1-27, 0 0-0, 0 2-39, 0 1-12, 0 1-7, 0 0-0, 0 0-0, 0	4-41, 1 1-40, 0 0-0, 0 4-47, 1 8-161, 2 4-79, 1 4-90, 2 4-65, 1 6-46, 0 13-121, 0 4-45, 0 3-66, 0    #99 Nigh  1-9, 0 0-0, 0	1-1, 0 1-10, 0 0-0, 0 0-0, 0 0-0, 0 0-0, 0 0-0, 0 0-0, 0 1-3, 0 0-0, 0 3-25, 0 2-7, 0  #14 Farrar  DNP DNP 0-0, 0 DNP 1-10, 0 DNP	1-28, 0 0-0, 0 1-6, 0 2-6, 0 0-0, 0 0-0, 0 0-0, 0 1-78, 0 0-0, 0 1-10, 1	0-0, 0 1-25, 0 0-0, 0 0-0, 0 0-0, 0 0-0, 0 DNP 0-0, 0 DNP 1-6, 0 2-46, 0	1-38, 0 5-75, 1 1-11, 0 0-0, 0 2-25, 0 1-13, 0 0-0, 0 0-0, 0 2-12, 0 4-23, 0 0-0, 0

### 2019 Game-By-Game Individual Stats

<b>Defensive Linemen</b>								
Solo+Ast=Total	#1 Bryant	#3 Davidson	#5 Brown	#8 Miller	#29 Hall	#55 Moultry	#91 Coe	#94 Truesdell
vs. Oregon (#11)	1+1=2	1+1=2	2+1=3	0+0=0	0+0=0	0+0=0	2+1=3	2+4=6
TULANE	1+0=1	2+4=6	3+1=4	DNP	0+0=0	0+0=0	0+2=2	0+0=0
KENT STATE	1+0=1	4+2=6	0+0=0	0+0=0	2+0=2	0+0=0	0+0=0	2+3=5
at Texas A&M (#17)	0+0=0	2+1=3	3+1=4	DNP	DNP	0+0=0	1+2=3	1+1=0
MISSISSIPPI STATE	0+1=1	3+1=4	1+1=2	1+0=1	DNP	0+0=0	0+0=0	0+0=0
at Florida (#10)	0+3=3	2+1=3	3+2=5	0+0=0	0+1=1	1+0=1	0+2=2	0+3=3
at Arkansas	0+2=2	4+1=5	3+2=5	0+1=1	1+1=2	0+0=0	DNP	1+1=2
at LSU (#2)	0+2=2	2+3=5	2+5=7	0+0=0	0+0=0	0+0=0	0+1=1	0+3=3
OLE MISS	0+0=0	DNP	5+2=7	1+1=2	2+1=3	0+1=1	1+1=2	2+1=3
GEORGIA (#5)	2+0=2	3+2=5	3+3=6	DNP	0+0=0	0+0=0	0+0=0	0+2=2
SAMFORD	0+1=1	3+1=4	0+0=0	0+0=0	2+0=2	0+0=0	1+0=1	1+0=1
ALABAMA (#5)	1+0=1	1+1=2	5+2=7	DNP	0+0=0	1+1=2	0+1=1	0+2=2

#### Linebackers

Solo+Ast=Total	#10 Pappoe	#31 Wooten	#33 Britt	#35 McClain
vs. Oregon (#11)	4+1=5	1+1=2	2+5=7	2+2=4
TULANE	0+1=1	2+0=2	1+2=3	1+0=1
KENT STATE	0+2=2	2+0=2	4+0=4	1+2=3
at Texas A&M (#17)	0+2=2	1+1=2	4+3=7	1+3=4
MISSISSIPPI STATE	2+0=2	2+1=3	3+2=5	3+1=4
at Florida (#10)	1+4=5	2+1=3	1+5=6	4+6=10
at Arkansas	2+1=3	1+2=3	0+1=1	3+1=4
at LSU (#2)	3+4=7	2+3=5	4+2=6	0+0=0
OLE MISS	3+2=5	0+0=0	5+1=6	2+0=2
GEORGIA (#5)	1+0=1	0+0=0	4+2=6	1+1=2
SAMFORD	2+2=4	2+0=2	2+2=4	2+1=3
ALABAMA (#5)	1+4=5	2+0=2	2+4=6	6+5=11

#### **Defensive Backs**

Solo+Ast=Total	#4 Igbinoghene	#6 Tutt	#9 Sherwood	#13 Davis	#20 Dinson	#21 Monday	#23 McCreary	#24 Thomas
vs. Oregon (#11)	2+1=3	4+1=5	1+1=2	3+1=4	8+5=13	0+0=0	2+0=2	4+1=5
TULANE	1+1=2	2+0=2	0+1=1	3+0=3	5+1=6	1+0=1	2+1=3	4+2=6
KENT STATE	3+3=6	0+0=0	0+2=2	2+0=2	6+2=8	3+0=3	0+0=0	2+3=5
at Texas A&M (#17)	8+0=8	4+0=4	2+3=5	4+0=4	2+1=3	1+0=1	4+2=6	2+1=3
MISSISSIPPI STATE	0+0=0	0+1=1	1+0=1	3+0=3	4+0=4	2+1=3	1+0=1	4+2=6
at Florida (#10)	2+2=4	2+0=2	1+1=2	3+2=5	5+4=9	0+0=0	3+0=3	1+2=3
at Arkansas	1+0=1	4+0=4	2+3=5	0+0=0	2+1=3	0+0=0	5+0=5	3+1=4
at LSU (#2)	3+3=6	1+2=3	3+7=10	2+8=10	6+9=15	0+5=5	7+3=10	4+8=12
OLE MISS	0+0=0	4+0=4	5+1=6	2+2=4	DNP	1+0=1	1+0=1	5+2=7
GEORGIA (#5)	1+2=3	3+1=4	2+1=3	2+1=3	7+1=8	1+0=1	1+0=1	4+2=6
SAMFORD	0+0=0	2+0=2	3+0=3	0+0=0	0+0=0	0+0=0	0+0=0	3+0=3
ALABAMA (#5)	3+2=5	1+0=1	1+1=2	3+0=3	5+5=10	4+0=4	2+0=2	6+2=8

### 2019 Superlatives

Auburn Team Superlatives				
Rushes62	vs Kent State (Sep 14, 2019)			
Yards Rushing467	vs Kent State (Sep 14, 2019)			
Yards Per Rush7.5	vs Kent State (Sep 14, 2019)			
TD Rushes6	vs Kent State (Sep 14, 2019)			
	vs Mississippi State (Sep 28, 2019)			
Pass attempts50	vs Georgia (Nov 16, 2019)			
Pass completions30	vs Ole Miss (Nov 02, 2019)			
	vs Georgia (Nov 16, 2019)			
Yards Passing361	vs Mississippi State (Sep 28, 2019)			
Yards Per Pass15.0	vs Mississippi State (Sep 28, 2019)			
TD Passes 4	at Arkansas (Oct 19, 2019)			
Total Plays90	vs Ole Miss (Nov 02, 2019)			
Total Offense633	vs Kent State (Sep 14, 2019)			
Yards Per Play8.4	vs Mississippi State (Sep 28, 2019)			
Points56	vs Mississippi State (Sep 28, 2019)			
Sacks By 5	vs Kent State (Sep 14, 2019)			
First Downs32	vs Kent State (Sep 14, 2019)			
Penalties15	at LSU (Oct 26, 2019)			
Penalty Yards98	at LSU (Oct 26, 2019)			
Turnovers 4	at Florida (Oct 05, 2019)			
Interceptions By2	at Arkansas (Oct 19, 2019)			
	vs Samford (Nov 23, 2019)			
	vs Alabama (Nov 30, 2019)			
Punts10	at LSU (Oct 26, 2019)			
Punting Avg47.0	at Arkansas (Oct 19, 2019)			
Long Punt55	at LSU (Oct 26, 2019)			
Punts inside 20 3	at LSU (Oct 26, 2019)			
	vs Georgia (Nov 16, 2019)			
Long Punt Return 41	vs Oregon (Aug 31, 2019)			
Aub	urn Individual Superlatives			

#### Auburn Individual Superlatives

	Rushes24	JaTarvious Whitlow vs Oregon (Aug 31, 2019)
TD Rushes		D.J. Williams vs Ole Miss (Nov 02, 2019)
TD Rushes	Yards Rushing135	JaTarvious Whitlow vs Kent State (Sep 14, 2019)
Pass attempts	•	JaTarvious Whitlow vs Mississippi State (Sep 28, 2019)
Pass attempts	Long Rush70	D.J. Williams at LSU (Oct 26, 2019)
Bo Nix vs Georgia (Nov 16, 2019)           Yards Passing         340         Bo Nix vs Ole Miss (Nov 02, 2019)           TD Passes         3         Bo Nix at Arkansas (Oct 19, 2019)           Long Pass         78         Bo Nix vs Ole Miss (Nov 02, 2019)           Receptions         13         Seth Williams vs Georgia (Nov 16, 2019)           Yards Receiving         161         Seth Williams vs Mississippi State (Sep 28, 2019)           TD Receptions         2         Seth Williams vs Mississippi State (Sep 28, 2019)           Seth Williams at Arkansas (Oct 19, 2019)         Seth Williams at Arkansas (Oct 19, 2019)           Long Reception         78         Harold Joiner vs Ole Miss (Nov 02, 2019)           Long Reception         4         Anders Carlson vs Alabama (Nov 30, 2019)           Long Field Goal         52         Anders Carlson vs Alabama (Nov 30, 2019)           Punts         10         Arryn Siposs at LSU (Oct 26, 2019)           Punting Avg         49.0         Arryn Siposs vs Alabama (Nov 30, 2019)           Long Punt         55         Arryn Siposs at LSU (Oct 26, 2019)           Punts inside 20         3         Arryn Siposs at LSU (Oct 26, 2019)           Long Punt Return         41         Christian Tutt vs Oregon (Aug 31, 2019)           Long Kickoff Return         46         Noah Igbi	Pass attempts50	Bo Nix vs Georgia (Nov 16, 2019)
Bo Nix vs Georgia (Nov 16, 2019)           Yards Passing         340         Bo Nix vs Ole Miss (Nov 02, 2019)           TD Passes         3         Bo Nix at Arkansas (Oct 19, 2019)           Long Pass         78         Bo Nix vs Ole Miss (Nov 02, 2019)           Receptions         13         Seth Williams vs Georgia (Nov 16, 2019)           Yards Receiving         161         Seth Williams vs Mississippi State (Sep 28, 2019)           TD Receptions         2         Seth Williams vs Mississippi State (Sep 28, 2019)           Seth Williams at Arkansas (Oct 19, 2019)         Seth Williams at Arkansas (Oct 19, 2019)           Long Reception         78         Harold Joiner vs Ole Miss (Nov 02, 2019)           Long Reception         4         Anders Carlson vs Alabama (Nov 30, 2019)           Long Field Goal         52         Anders Carlson vs Alabama (Nov 30, 2019)           Punts         10         Arryn Siposs at LSU (Oct 26, 2019)           Punting Avg         49.0         Arryn Siposs vs Alabama (Nov 30, 2019)           Long Punt         55         Arryn Siposs at LSU (Oct 26, 2019)           Punts inside 20         3         Arryn Siposs at LSU (Oct 26, 2019)           Long Punt Return         41         Christian Tutt vs Oregon (Aug 31, 2019)           Long Kickoff Return         46         Noah Igbi	Pass completions30	Bo Nix vs Ole Miss (Nov 02, 2019)
TD Passes         3         Bo Nix at Arkansas (Oct 19, 2019)           Long Pass         78         Bo Nix vs Ole Miss (Nov 02, 2019)           Receptions         13         Seth Williams vs Georgia (Nov 16, 2019)           Yards Receiving         161         Seth Williams vs Mississippi State (Sep 28, 2019)           TD Receptions         2         Seth Williams vs Mississippi State (Sep 28, 2019)           Seth Williams vs Mississippi State (Sep 28, 2019)         Seth Williams at Arkansas (Oct 19, 2019)           Long Reception         78         Harold Joiner vs Ole Miss (Nov 02, 2019)           Field Goals         4         Anders Carlson vs Alabama (Nov 30, 2019)           Long Field Goal         52         Anders Carlson vs Alabama (Nov 30, 2019)           Punts         10         Arryn Siposs at LSU (Oct 26, 2019)           Punting Avg         49.0         Arryn Siposs vs Alabama (Nov 30, 2019)           Long Punt         55         Arryn Siposs at LSU (Oct 26, 2019)           Punts inside 20         3         Arryn Siposs at LSU (Oct 26, 2019)           Arryn Siposs vs Georgia (Nov 16, 2019)         Arryn Siposs vs Georgia (Nov 16, 2019)           Long Punt Return         41         Christian Tutt vs Oregon (Aug 31, 2019)           Long Kickoff Return         46         Noah Igbinoghene vs Ole Miss (Nov 02, 2019)	=	Bo Nix vs Georgia (Nov 16, 2019)
Long Pass.         78         Bo Nix vs Ole Miss (Nov 02, 2019)           Receptions.         13         Seth Williams vs Georgia (Nov 16, 2019)           Yards Receiving.         161         Seth Williams vs Mississippi State (Sep 28, 2019)           TD Receptions.         2         Seth Williams vs Mississippi State (Sep 28, 2019)           Seth Williams at Arkansas (Oct 19, 2019)         Seth Williams at Arkansas (Oct 19, 2019)           Long Reception.         78         Harold Joiner vs Ole Miss (Nov 02, 2019)           Field Goals.         4         Anders Carlson vs Alabama (Nov 30, 2019)           Long Field Goal.         52         Anders Carlson vs Alabama (Nov 30, 2019)           Punts         10         Arryn Siposs at LSU (Oct 26, 2019)           Punting Avg.         49.0         Arryn Siposs vs Alabama (Nov 30, 2019)           Long Punt.         55         Arryn Siposs at LSU (Oct 26, 2019)           Punts inside 20.         3         Arryn Siposs at LSU (Oct 26, 2019)           Arryn Siposs vs Georgia (Nov 16, 2019)         Arryn Siposs vs Georgia (Nov 16, 2019)           Long Punt Return.         41         Christian Tutt vs Oregon (Aug 31, 2019)           Long Kickoff Return.         46         Noah Igbinoghene vs Ole Miss (Nov 02, 2019)           Tackles.         15         Jeremiah Dinson at LSU (Oct 26, 2019) <td>Yards Passing340</td> <td>Bo Nix vs Ole Miss (Nov 02, 2019)</td>	Yards Passing340	Bo Nix vs Ole Miss (Nov 02, 2019)
Receptions13Seth Williams vs Georgia (Nov 16, 2019)Yards Receiving161Seth Williams vs Mississippi State (Sep 28, 2019)TD Receptions2Seth Williams vs Mississippi State (Sep 28, 2019)Seth Williams vs Mississippi State (Sep 28, 2019)Seth Williams at Arkansas (Oct 19, 2019)Long Reception78Harold Joiner vs Ole Miss (Nov 23, 2019)Long Reception4Anders Carlson vs Alabama (Nov 30, 2019)Long Field Goals52Anders Carlson vs Alabama (Nov 30, 2019)Punts10Arryn Siposs at LSU (Oct 26, 2019)Punting Avg49.0Arryn Siposs vs Alabama (Nov 30, 2019)Long Punt55Arryn Siposs at LSU (Oct 26, 2019)Punts inside 203Arryn Siposs at LSU (Oct 26, 2019)Arryn Siposs vs Georgia (Nov 16, 2019)Arryn Siposs vs Georgia (Nov 16, 2019)Long Punt Return41Christian Tutt vs Oregon (Aug 31, 2019)Long Kickoff Return46Noah Igbinoghene vs Ole Miss (Nov 02, 2019)Tackles15Jeremiah Dinson at LSU (Oct 26, 2019)	TD Passes3	Bo Nix at Arkansas (Oct 19, 2019)
Yards Receiving	Long Pass78	Bo Nix vs Ole Miss (Nov 02, 2019)
TD Receptions       2       Seth Williams vs Mississippi State (Sep 28, 2019)         Seth Williams at Arkansas (Oct 19, 2019)       Seth Williams at Arkansas (Oct 19, 2019)         Long Reception       78       Harold Joiner vs Ole Miss (Nov 02, 2019)         Field Goals       4       Anders Carlson vs Alabama (Nov 30, 2019)         Long Field Goal       52       Anders Carlson vs Alabama (Nov 30, 2019)         Punts       10       Arryn Siposs at LSU (Oct 26, 2019)         Punting Avg       49.0       Arryn Siposs vs Alabama (Nov 30, 2019)         Long Punt       55       Arryn Siposs at LSU (Oct 26, 2019)         Punts inside 20       3       Arryn Siposs at LSU (Oct 26, 2019)         Arryn Siposs vs Georgia (Nov 16, 2019)       Arryn Siposs vs Georgia (Nov 16, 2019)         Long Punt Return       41       Christian Tutt vs Oregon (Aug 31, 2019)         Long Kickoff Return       46       Noah Igbinoghene vs Ole Miss (Nov 02, 2019)         Tackles       15       Jeremiah Dinson at LSU (Oct 26, 2019)	Receptions13	Seth Williams vs Georgia (Nov 16, 2019)
Seth Williams at Arkansas (Oct 19, 2019)           Zach Farrar vs Samford (Nov 23, 2019)           Long Reception         78         Harold Joiner vs Ole Miss (Nov 02, 2019)           Field Goals         4         Anders Carlson vs Alabama (Nov 30, 2019)           Long Field Goal         52         Anders Carlson vs Alabama (Nov 30, 2019)           Punts         10         Arryn Siposs at LSU (Oct 26, 2019)           Punting Avg         49.0         Arryn Siposs vs Alabama (Nov 30, 2019)           Long Punt         55         Arryn Siposs at LSU (Oct 26, 2019)           Punts inside 20         3         Arryn Siposs at LSU (Oct 26, 2019)           Arryn Siposs vs Georgia (Nov 16, 2019)         Arryn Siposs vs Georgia (Nov 16, 2019)           Long Punt Return         41         Christian Tutt vs Oregon (Aug 31, 2019)           Long Kickoff Return         46         Noah Igbinoghene vs Ole Miss (Nov 02, 2019)           Tackles         15         Jeremiah Dinson at LSU (Oct 26, 2019)	Yards Receiving161	Seth Williams vs Mississippi State (Sep 28, 2019)
Zach Farrar vs Samford (Nov 23, 2019)         Long Reception       78       Harold Joiner vs Ole Miss (Nov 02, 2019)         Field Goals       4       Anders Carlson vs Alabama (Nov 30, 2019)         Long Field Goal       52       Anders Carlson vs Alabama (Nov 30, 2019)         Punts       10       Arryn Siposs at LSU (Oct 26, 2019)         Punting Avg       49.0       Arryn Siposs vs Alabama (Nov 30, 2019)         Long Punt       55       Arryn Siposs at LSU (Oct 26, 2019)         Punts inside 20       3       Arryn Siposs at LSU (Oct 26, 2019)         Arryn Siposs vs Georgia (Nov 16, 2019)       Arryn Siposs vs Georgia (Nov 16, 2019)         Long Punt Return       41       Christian Tutt vs Oregon (Aug 31, 2019)         Long Kickoff Return       46       Noah Igbinoghene vs Ole Miss (Nov 02, 2019)         Tackles       15       Jeremiah Dinson at LSU (Oct 26, 2019)	TD Receptions2	Seth Williams vs Mississippi State (Sep 28, 2019)
Long Reception       78       Harold Joiner vs Ole Miss (Nov 02, 2019)         Field Goals       4       Anders Carlson vs Alabama (Nov 30, 2019)         Long Field Goal       52       Anders Carlson vs Alabama (Nov 30, 2019)         Punts       10       Arryn Siposs at LSU (Oct 26, 2019)         Punting Avg       49.0       Arryn Siposs vs Alabama (Nov 30, 2019)         Long Punt       55       Arryn Siposs at LSU (Oct 26, 2019)         Punts inside 20       3       Arryn Siposs at LSU (Oct 26, 2019)         Arryn Siposs vs Georgia (Nov 16, 2019)       Arryn Siposs vs Georgia (Nov 16, 2019)         Long Punt Return       41       Christian Tutt vs Oregon (Aug 31, 2019)         Long Kickoff Return       46       Noah Igbinoghene vs Ole Miss (Nov 02, 2019)         Tackles       15       Jeremiah Dinson at LSU (Oct 26, 2019)		Seth Williams at Arkansas (Oct 19, 2019)
Field Goals       4       Anders Carlson vs Alabama (Nov 30, 2019)         Long Field Goal       52       Anders Carlson vs Alabama (Nov 30, 2019)         Punts       10       Arryn Siposs at LSU (Oct 26, 2019)         Punting Avg       49.0       Arryn Siposs vs Alabama (Nov 30, 2019)         Long Punt       55       Arryn Siposs at LSU (Oct 26, 2019)         Punts inside 20       3       Arryn Siposs at LSU (Oct 26, 2019)         Arryn Siposs vs Georgia (Nov 16, 2019)       Arryn Siposs vs Georgia (Nov 16, 2019)         Long Punt Return       41       Christian Tutt vs Oregon (Aug 31, 2019)         Long Kickoff Return       46       Noah Igbinoghene vs Ole Miss (Nov 02, 2019)         Tackles       15       Jeremiah Dinson at LSU (Oct 26, 2019)		Zach Farrar vs Samford (Nov 23, 2019)
Long Field Goal	Long Reception78	Harold Joiner vs Ole Miss (Nov 02, 2019)
Punts       10       Arryn Siposs at LSU (Oct 26, 2019)         Punting Avg       49.0       Arryn Siposs vs Alabama (Nov 30, 2019)         Long Punt       55       Arryn Siposs at LSU (Oct 26, 2019)         Punts inside 20       3       Arryn Siposs at LSU (Oct 26, 2019)         Arryn Siposs vs Georgia (Nov 16, 2019)       Arryn Siposs vs Georgia (Nov 16, 2019)         Long Punt Return       41       Christian Tutt vs Oregon (Aug 31, 2019)         Long Kickoff Return       46       Noah Igbinoghene vs Ole Miss (Nov 02, 2019)         Tackles       15       Jeremiah Dinson at LSU (Oct 26, 2019)	Field Goals4	Anders Carlson vs Alabama (Nov 30, 2019)
Punting Avg	Long Field Goal52	Anders Carlson vs Alabama (Nov 30, 2019)
Long Punt	Punts 10	Arryn Siposs at LSU (Oct 26, 2019)
Punts inside 20	Punting Avg49.0	Arryn Siposs vs Alabama (Nov 30, 2019)
	Long Punt55	Arryn Siposs at LSU (Oct 26, 2019)
Long Punt Return41 Christian Tutt vs Oregon (Aug 31, 2019) Long Kickoff Return46 Noah Igbinoghene vs Ole Miss (Nov 02, 2019) Tackles	Punts inside 20 3	Arryn Siposs at LSU (Oct 26, 2019)
Long Kickoff Return 46 Noah Igbinoghene vs Ole Miss (Nov 02, 2019) Tackles		Arryn Siposs vs Georgia (Nov 16, 2019)
Tackles15 Jeremiah Dinson at LSU (Oct 26, 2019)	Long Punt Return 41	Christian Tutt vs Oregon (Aug 31, 2019)
	Long Kickoff Return 46	Noah Igbinoghene vs Ole Miss (Nov 02, 2019)
Sacks2.5 Marlon Davidson vs Kent State (Sep 14, 2019)		
·		
Tackles For Loss 3.5 Derrick Brown vs Alabama (Nov 30, 2019)		
Interceptions 1 (9x) last Zakoby McClain vs Alabama (Nov 30, 2019)	Interceptions1 (9x)	last Zakoby McClain vs Alabama (Nov 30, 2019)

#### **Opponent Team Superlatives**

Οþ	poneni icani sopenanite
Rushes46	at LSU (Oct 26, 2019)
Yards Rushing187	at LSU (Oct 26, 2019)
Yards Per Rush4.7	vs Alabama (Nov 30, 2019)
TD Rushes2	vs Oregon (Aug 31, 2019)
	at LSU (Oct 26, 2019)
	vs Ole Miss (Nov 02, 2019)
Pass attempts49	at Texas A&M (Sep 21, 2019)
Pass completions32	at LSU (Oct 26, 2019)
Yards Passing335	at Texas A&M (Sep 21, 2019)
	vs Alabama (Nov 30, 2019)
Yards Per Pass8.6	vs Alabama (Nov 30, 2019)
TD Passes4	vs Alabama (Nov 30, 2019)
Total Plays88	at LSU (Oct 26, 2019)
Total Offense515	vs Alabama (Nov 30, 2019)
Yards Per Play6.7	vs Alabama (Nov 30, 2019)
Points45	vs Alabama (Nov 30, 2019)
Sacks By 3	at LSU (Oct 26, 2019)
First Downs30	at LSU (Oct 26, 2019)
Penalties13	vs Alabama (Nov 30, 2019)
Penalty Yards118	at LSU (Oct 26, 2019)
Turnovers4	at Florida (Oct 05, 2019)
	at Arkansas (Oct 19, 2019)
	vs Samford (Nov 23, 2019)
Interceptions By 3	at Florida (Oct 05, 2019)
Punts11	vs Georgia (Nov 16, 2019)
Punting Avg56.0	at Texas A&M (Sep 21, 2019)
Long Punt68	at Texas A&M (Sep 21, 2019)
Punts inside 20 4	vs Georgia (Nov 16, 2019)
Long Punt Return 81	vs Oregon (Aug 31, 2019)

Орро	nent Individual Superlatives
Rushes27	Najee Harris, vs Alabama (Nov 30, 2019)
Yards Rushing146	Najee Harris, vs Alabama (Nov 30, 2019)
TD Rushes1 (9x)	last Najee Harris, vs Alabama (Nov 30, 2019)
Long Rush 88	L. Perine, at Florida (Oct 05, 2019)
Pass attempts49	Kellen Mond, at Texas A&M (Sep 21, 2019)
Pass completions32	Joe Burrow, at LSU (Oct 26, 2019)
Yards Passing335	Kellen Mond, at Texas A&M (Sep 21, 2019)
	Mac Jones, vs Alabama (Nov 30, 2019)
TD Passes 4	Mac Jones, vs Alabama (Nov 30, 2019)
Long Pass64	K. Trask, at Florida (Oct 05, 2019)
Receptions9	Redd, Jaylon, vs Oregon (Aug 31, 2019)
Yards Receiving146	F. Swain, at Florida (Oct 05, 2019)
TD Receptions3	Jaylen Waddle, vs Alabama (Nov 30, 2019)
Long Reception64	F. Swain, at Florida (Oct 05, 2019)
Field Goals2	Glover, M., vs Tulane (Sep 07, 2019)
	Seth Small, at Texas A&M (Sep 21, 2019)
Long Field Goal44	Glover, M., vs Tulane (Sep 07, 2019)
Punts11	Jake Camarda, vs Georgia (Nov 16, 2019)
Punting Avg56.0	Braden Mann, at Texas A&M (Sep 21, 2019)
Long Punt68	Braden Mann, at Texas A&M (Sep 21, 2019)
Punts inside 20 4	Jake Camarda, vs Georgia (Nov 16, 2019)
Long Punt Return 81	Holland, Jevon, vs Oregon (Aug 31, 2019)
Long Kickoff Return 98	Jaylen Waddle, vs Alabama (Nov 30, 2019)
Tackles15	Dye, Troy, vs Oregon (Aug 31, 2019)
Sacks1.0 (15x)	last Travon Walker, vs Georgia (Nov 16, 2019)
Tackles For Loss 2.0 (5x)	last Brett Granger, vs Samford (Nov 23, 2019)
Interceptions1 (6x)	last Derek Stingley, at LSU (Oct 26, 2019)

### 2019 Plays of 20+ Yards

			TIGYS OF EO	TIMIMS
Yards	Type	Player(s)	Opponent	Qtr.
83	FR	Big Kat Bryant	Oregon	2
78	Pass	Harold Joiner from Bo Nix	Ole Miss	2
70	Rush	D.J. Williams	LSU	3
57* 52	Rush Rush	Anthony Schwartz Kam Martin	Texas A&M Arkansas	1
50	Pass	Anthony Schwartz from Bo Nix	Ole Miss	1
49*	Pass	Eli Stove from Bo Nix	Kent State	3
48	Pass	Anthony Schwartz from Bo Nix	Mississippi State	2
48*	Pass	Seth Williams from Bo Nix	Arkansas	3
46	Pass	Seth Williams from Bo Nix	Florida	3
46	KR	Noah Igbinoghene	Ole Miss	3
42	FR	Derrick Brown	Florida	1
41	PR	Christian Tutt	Oregon	2
41	Rush	D.J. Williams	LSU	2
40	Pass	Seth Williams	Tulane	2
39 39*	Rush Pass	JaTarvious Whitlow	Kent State	2
38	Pass	Seth Williams from Bo Nix Will Hastings from Bo Nix	Mississippi State Oregon	1
37	Pass	Marquis McClain from Cord Sandberg	Samford	4
36	Rush	Eli Stove	Oregon	3
36	Pass	JaTarvious Whitlow from Bo Nix	Samford	2
35*	Rush	Kam Martin	Kent State	1
34	Pass	Seth Williams from Bo Nix	LSU	4
32*	Pass	Seth Williams from Bo Nix	Mississippi State	3
32*	Pass	Seth Williams from Bo Nix	Florida	2
32*	Rush	Harold Joiner	Arkansas	4
32	KR	Noah Igbinoghene	LSU	4
31	Rush	JaTarvious Whitlow	Oregon	4
31*	Pass KR	Will Hastings from Bo Nix	Tulane	4
31 31	Pass	Noah Igbinoghene Sal Cannella from Bo Nix	Texas A&M Mississippi State	3
31	Pass	Jay Jay Wilson from Bo Nix	Ole Miss	3
31	Run	JaTarvious Whitlow	Samford	2
30	PR	Christian Tutt	Texas A&M	1
30*	Rush	JaTarvious Whitlow	Mississippi State	1
30	Pass	Seth Williams from Bo Nix	Mississippi State	1
30	Rush	Bo Nix	Mississippi State	2
28	Pass	Harold Joiner from Bo Nix	Oregon	2
28	Rush	Anthony Schwartz	Arkansas	3
28*	Pass	Anthony Schwartz from Bo Nix Seth Williams from Bo Nix	Arkansas	3
28 27	Pass Pass	Sal Cannella from Bo Nix	Georgia Kent State	2 2
27	Rush	Shaun Shivers	Kent State	3
27	Pass	Eli Stove from Bo Nix	Mississippi State	3
27	KR	Shaun Shivers	LSU	2
27*	Pass	Zach Farrar from Cord Sandberg	Samford	4
26*	Pass	Seth Williams from Bo Nix	Oregon	4
26	INT	Christian Tutt	Samford	3
25	Pass	JaTarvious Whitlow from Bo Nix	Tulane	2
25	Pass	Shedrick Jackson from Bo Nix	Georgia	4
24	Rush	JaTarvious Whitlow	Tulane	4
24	Pass	Seth Williams from Bo Nix	Georgia	4
23	Pass Rush	Will Hastings from Bo Nix	Tulane	4
23	PR	Shaun Shivers Christian Tutt	Kent State Tulane	2
22 22	PR	Christian Tutt Christian Tutt	Texas A&M	3
22	Pass	Seth Williams from Bo Nix	Mississippi State	1
22	KR	Noah Igbinoghene	Florida	1
22	KR	Matthew Hill	Arkansas	3
21	Pass	Sal Cannella from Bo Nix	Oregon	2
21	Pass	Sal Cannella from Bo Nix	Oregon	4
21	***	Noah Igbinoghene	Mississippi State	1
21	KR			
21	Pass	Will Hastings from Bo Nix	Mississippi State	3
				3 1 1

Play Breakdown
Total65
BY PLAY         Pass       34         Rush       16         Kickoff Return       8         Punt Return       4         Fumble Return       2         Interception Return       1         Blocked Field Goal Return       0
BY GAME         vs. Oregon
BY QUARTER       1st     16       2nd     19       3rd     17       4th     13
RUSHING         JaTarvious Whitlow       5         Kam Martin       2         Anthony Schwartz       2         Shaun Shivers       2         D.J. Williams       2         Harold Joiner       1         Bo Nix       1         Eli Stove       1
PASSING         32           Bo Nix         32           Cord Sandberg         2
RECEIVING           Seth Williams         13           Sal Cannella         4           Will Hastings         4           Anthony Schwartz         3           Harold Joiner         2           Eli Stove         2           JaTarvious Whitlow         2           Zach Farrar         1           Shedrick Jackson         1           Marquis McClain         1           Jay Jay Wilson         1
KICKOFF RETURN Noah Igbinoghene 6 Matthew Hill 1 Shaun Shivers 1
PUNT RETURN Christian Tutt
INTERCEPTION RETURN Christian Tutt
FUMBLE RETURN           Derrick Brown         1           Big Kat Bryant         1
BLOCKED FIELD GOAL RETURN0

### The Last Time

#### TEAM

#### **TEAM SCORING**

50 Points Scored by Team Auburn: #16 Auburn 52, Samford 0, Nov. 23, 2019 Opponent: #1 Alabama 52, Auburn 21, Nov. 24, 2018

40 Points Scored by Team Auburn: #16 Auburn 48, #5 Alabama 45, Nov. 30, 2019 Opponent: #16 Auburn 48, #5 Alabama 45, Nov. 30, 2019

30 Points Scored by Team Auburn: #16 Auburn 48, #5 Alabama 45, Nov. 30, 2019 Opponent: #16 Auburn 48, #5 Alabama 45, Nov. 30, 2019

#### **TEAM OFFENSE**

35 First Downs Auburn: 36 vs. ULM, Oct. 1, 2016 Opponent: --

**30 First Downs** Auburn: 32 vs. Kent State, Sept. 14, 2019 Opponent: 30 by #2 LSU, Oct. 26, 2019

#### TEAM RUSHING

500 Yards Rushing Auburn: 543 vs. #17 Arkansas, Oct. 22, 2016 Opponent: --

**400 Yards Rushing** Auburn: 467 vs. Kent State, Sept. 14, 2019 Opponent: 411 by LSU, Sept. 19, 2015

**300 Yards Rushing** Auburn: 467 vs. Kent State, Sept. 14, 2019 Opponent: 303 by #5 Georgia, Nov. 10, 2018

**300 Yards Rushing In Consecutive Games** Auburn: 307 at Ole Miss & 543 vs. #17 Arkansas, Oct. 22 & 29, 2016

**70 Rushing Attempts**Auburn: 74 vs. #5 Missouri [SECCG], Dec. 7, 2013
Opponent: --

**60 Rushing Attempts** Auburn: 62 vs. Kent State, Sept. 14, 2019 Opponent: 63 by Mississippi St., Sept. 10, 2011

**50 Rushing Attempts** Auburn: 53 vs. Samford, Nov. 23, 2019 Opponent: 57 by Mississippi St, Oct. 6, 2018

**7+ Rushing TDs**Auburn: 7 vs. #17 Arkansas, Oct. 22, 2016
Opponent: --

**6+ Rushing TDs**Auburn: 6 vs. Mississippi State, Sept. 28, 2019
Opponent: 6 by #22 Texas A&M, Oct. 27, 2012

5+ Rushing TDs Auburn: 6 vs. Mississippi State, Sept. 28, 2019 Opponent: 5 by #13 LSU, Sept. 19, 2015

**4+ Rushing TDs**Auburn: 4 vs. Samford, Nov. 23, 2019
Opponent: 4 by Arkansas, Oct. 24, 2015 [4 OT]

#### TEAM PASSING

450 Yards Passing Auburn: 456 at #2 Alabama, Nov. 29, 2014 Opponent: 500 by Northwestern, Jan. 1, 2010 [Outback]

**400 Yards Passing** Auburn: 456 at #2 Alabama, Nov. 29, 2014 Opponent: 465 by Ole Miss, Oct. 29, 2016

**350 Yards Passing**Auburn: 361 vs. Mississippi State, Sept. 28, 2019
Opponent: 377 by #1 Alabama, Nov. 24, 2018

**300 Yards Passing** Auburn: 340 vs. Ole Miss, Nov. 2, 2019 Opponent: 335 by #5 Alabama, Nov. 30, 2019

**50+ Passing Attempts** Auburn: 50 vs. Georgia, Nov. 16, 2019 Opponent: 51 vs. Ole Miss, Oct. 7, 2017

**30+ Pass Completions** Auburn: 30 vs. Georgia, Nov. 16, 2019 Opponent: 32 by #2 LSU, Oct. 26, 2019

5+ Passing TDs

Auburn: 5 vs. Purdue, Dec. 28, 2018 [Music City] Opponent: 6 by #1 Alabama, Nov. 24, 2018

4+ Passing TDs Auburn: 4 at Arkansas, Oct. 19, 2019 Opponent: 4 by #5 Alabama, Nov. 30, 2019

**3+ Passing TDs**Auburn: 3 vs. Samford, Nov. 23, 2019
Opponent: 4 by #5 Alabama, Nov. 30, 2019

#### TOTAL OFFENSE

700+ Yards

Auburn: 706 vs. Arkansas St., Sept. 10, 2016 Opponent: -

Auburn: 633 vs. Kent State, Sept. 14, 2019 Opponent: 602 by Texas A&M, Oct. 19, 2013

**500+ Yards** Auburn: 544 vs. Samford, Nov. 23, 2019 Opponent: 515 by #5 Alabama, Nov. 30, 2019

Ran 90+ Plays Auburn: 90 vs. Ole Miss, Nov. 2, 2019 Opponent: 90 by Ole Miss, Oct. 29, 2016

Auburn: 85 vs. Samford, Nov. 23, 2019 Opponent: 88 by #2 LSU, Oct. 26, 2019

#### **TOTAL DEFENSE**

Auburn: 52-0 vs. Samford, Nov. 23, 2019 Opponent: 49-0 at #2 Alabama, Nov. 24, 2012

Did not allow an offensive touchdown Auburn: 52-0 vs. Samford, Nov. 23, 2019 Opponent: 23-9 at Mississippi St., Oct. 6, 2018

Held Opponent to 300 Yards Total Offense Auburn: 114 vs. Samford, Nov. 23, 2019 Opponent: 287 by #2 LSU, Oct. 26, 2019

**Held Opponent to 200 Yards Total Offense** Auburn: 114 vs. Samford, Nov. 23, 2019 Opponent: 150 by #3 Clemson , Sept. 9, 2017

Held Opponent to 100 Yards Rushing Auburn: 51 vs. Samford, Nov. 23, 2019 Opponent: 19 by #25 Texas A&M, Nov. 3, 2018

Held Opponent to 50 Yards Rushing Auburn: 45 vs. Southern Miss, Sept. 29, 2018 Opponent: 19 by #25 Texas A&M, Nov. 3, 2018

**Held Opponent to 100 Yards Passing** Auburn: 63 vs. Samford, Nov. 23, 2019 Opponent: 79 by Clemson, Sept. 9, 2017

Held Opponent to 10 or Fewer First Downs Auburn: 7 vs. Liberty, Nov. 17, 2018 Opponent: 7 by #1 Alabama, Nov. 26, 2016

Recorded 10+ Sacks Auburn: 11 vs. #8 Alabama, Nov. 19, 2005 Opponent: 11 by Clemson, Sept. 9, 2017

3+ Interceptions

Auburn: 3 vs. Alabama St., Sept. 8, 2018 Opponent: 3 by #10 Florida,Oct.5, 2019

Scored a Safety Auburn: vs. Liberty (Jordyn Peters), Nov. 17, 2018 Opponent: by Alabama St.(Ricky Haley), Sept. 8, 2018

#### **MISCELLANEOUS**

Did Not Commit a Turnover Auburn: vs. Samford, Nov. 23, 2019 Opponent: by Kent State, Sept. 14, 2019

Scored on Offense, Defense & Special Teams
Auburn: vs. Liberty., Nov. 17, 2018 (5 offense [2 pass, 3 rush],
1 defense [interception return], 2 special teams [INT return, blocked punt for safety])

Scored a 2-Point Conversion

Auburn: vs. #5 Alabama [Shedrick Jackson pass from Bo Nix], Nov. 30, 2019

Opponent: by #6 Georgia [Terry Godwin pass from Jake Fromm], Dec. 2, 2017 [SECCG]

#### **INDIVIDUAL - OFFENSE**

#### **RUSHING**

200 Yards Rushing Auburn: 204 by Kerryon Johnson vs. Ole Miss, Oct. 7, 2017 Opponent: 271 by Derrick Henry of #2 Alabama, Nov. 28, 2015

**150 Yards Rushing**Auburn: 170 by Ja Tarvious Whitlow at Ole Miss, Oct. 20, 2018
Opponent: 186 by D'Andre Swift of #5 Georgia, Nov. 10, 2018

100 Yards Rushing Auburn: 114 by JaTarvious Whitlow vs. #5 Alabama, Nov. 30, 2019

Opponent: 146 by Najee Harris of #5 Alabama, Nov. 30, 2019

100 Yards Rushing in the First Half Auburn: 112 (15 att.) by Kam Martin vs. Liberty, Nov. 17, 2018

**100 Yards Rushing in the First Quarter** Auburn: 141 (6 att.) by Tre Mason vs. Alabama A&M, Nov. 17, 2012

100 Yards Rushing In Consecutive Games JaTarvious Whitlow vs. Alabama St. (122) and #12 LSU (104), 2018

100 Yards Rushing In Three Consecutive Games Kerryon Johnson at Texas A&M (145), vs. #1 Georgia (167), vs. ULM (137), vs. #1 Alabama (104), 2017

3 Players with 100 Yards Rushing Auburn: 135 by JaTarvious Whitlow, 102 by Joey Gatewood and 102 by Shaun Shivers vs. Kent State, Sept. 14, 2019

2 Players with 100 Yards Rushing

Auburn: 135 by JaTarvious Whitlow, 102 by Joey Gatewood and 102 by Shaun Shivers vs. Kent State, Sept. 14, 2019
Opponent: 195 by Nick Fitzgerald & 126 by Kylin Hill of Mississippi St., Oct. 6, 2018

Auburn: 5 by Kerryon Johnson at Missouri, Sept. 23, 2017 Opponent: --

Auburn: 3 by JaTarvious Whitlow vs. Mississippi State, Sept. 28, 2019 Opponent: 3 by Leonard Fournette of LSU, Sept. 19, 2015

Auburn: 2 by JaTarvious Whitlow vs. Samford, Nov. 23, 2019 Opponent: 2 by Trayveon Williams of #25 Texas A&M, Nov. 3, 2018

Had an 80-Yard Run Auburn: 82 by John Franklin III vs. ULM, Oct. 1, 2016 Opponent: 88 by Lamical Perine of #10 Florida, Oct. 5, 2019

Had a 70-Yard Run

Auburn: 70 by D.J. Williams at #2 LSU, Oct. 26, 2019 Opponent: 88 by Lamical Perine of #10 Florida, Oct. 5, 2019

**Had a 60-Yard Run**Auburn: 70 by D.J. Williams at #2 LSU, Oct. 26, 2019
Opponent: 88 by Lamical Perine of #10 Florida, Oct. 5, 2019

#### RECEIVING

**200 Yards Receiving**Auburn: 206 by Sammie Coates at #2 Alabama, Nov. 29, 2014
Opponent: 224 by Amari Cooper of #2 Alabama, Nov. 29,

150 Yards Receiving Auburn: 161 by Seth Williams vs. Mississippi State, Sept. 28,

Opponent: 155 by A.J. Brown of Ole Miss, Oct. 20, 2018

100 Yards Receiving Auburn: 121 by Seth Williams vs. Georgia, Nov. 16, 2019 Opponent: 123 by Ja'Marr Chase of #2 LSU, Oct. 26, 2019

### The Last Time

100 Yards Receiving In Consecutive Games Sammie Coates at #7 Texas A&M (104) & vs. Florida Atlantic (113) & at Arkansas (102), 2013

100 Yards Receiving In Three Consecutive Games Sammie Coates at #7 Texas A&M (104) & vs. Florida Atlantic (113) & at Arkansas (102), 2013

**2 Players with 100 Yards Receiving**Auburn: 206 by Sammie Coates & 121 by D'haquille Williams at #2 Alabama, Nov. 29, 2014 Opponent: 161 by Callen Hightower & 118 by Trent Cowan

of Idaho, Nov. 21, 2015

Auburn: 4 by Alexander Wright vs. Pacific, Sept. 9, 1989 Opponent: 4 by Mike Evans of #7 Texas A&M, Oct. 19, 2013

3+ TDs

Auburn: 3 by Darvin Adams vs. Furman, Nov. 7, 2009 Opponent: 3 by Jaylen Waddle of #5 Alabama, Nov. 30, 2019

Auburn: 2 by Zach Farrar vs. Samford, Nov. 23, 2019 Opponent: 3 by Jaylen Waddle of #5 Alabama, Nov. 30, 2019

Caught a TD in Consecutive Games

Seth Williams at #17 Texas A&M (1), vs. Mississippi State (2), at #10 Florida (1) and at Arkansas (2), 2019

Caught a TD in 3 Consecutive Games
Seth Williams at #17 Texas A&M (1), vs. Mississippi State (2) ,
at #10 Florida (1) and at Arkansas (2), 2019

Caught a TD in 4 Consecutive Games Seth Williams at #17 Texas A&M (1), vs. Mississippi State (2) , at #10 Florida (1) and at Arkansas (2), 2019

Caught 15 Passes in a Game Auburn: 17 by Willie Gosha at Arkansas, Oct. 28, 1995 Opponent: --

Caught 10 Passes in a Game

Auburn: 13 by Seth Williams vs. Georgia, Nov. 16, 2019 Opponent: 11 by Rondale Moore of Purdue, Dec. 28, 2018 [Music City]

Caught 7+ Passes in a Game
Auburn: 13 by Seth Williams; 7 by Anthony Schwartz vs.
Georgia, Nov. 16, 2019
Opponent: 8 by Ja'Marr Chase and 7 by Justin Jefferson, Clyde
Edwards-Helaire and Thaddeus Moss of #2 LSU, Oct. 26,

#### **PASSING**

**400 Yards Passing**Auburn: 456 by Nick Marshall at #2 Alabama, Nov. 29, 2014
Opponent: 465 by Chad Kelly of Ole Miss, Oct. 29, 2016

**300 Yards Receiving**Auburn: 340 by Bo Nix vs. Ole Miss, Nov. 2, 2019
Opponent: 335 by Mac Jones of #5 Alabama, Nov. 30, 2019

**50+ Pass Attempts** Auburn: 50 by Bo Nix vs. Georgia, Nov. 16, 2019 Opponent: 51 by Shea Patterson of Ole Miss, Oct. 7, 2017

**40+ Pass Attempts** Auburn: 50 by Bo Nix vs. Georgia, Nov. 16, 2019 Opponent: 42 by Joe Burrow of #2 LSU, Oct. 26, 2019

**30+ Pass Completions** Auburn: 30 by Bo Nix vs. Georgia, Nov. 16, 2019 Opponent: 32 by Joe Burrow of #2 LSU, Oct. 26, 2019

Auburn: 5 by Jarrett Stidham vs. Purdue, Dec. 28, 2018 [Music

Opponent: 5 by Tua Tagovailoa of #1 Alabama, Nov. 24, 2018

4+ TDs

Auburn: 5 by Jarrett Stidham vs. Purdue, Dec. 28, 2018 [Music City

Opponent: 4 by Mac Jones of #5 Alabama, Nov. 30, 2019

Auburn: 3 by Bo Nix at Arkansas, Oct. 19, 2019 Opponent: 4 by Mac Jones of #5 Alabama, Nov. 30, 2019

Threw 3+ TDs in Consecutive Games

Loran Carter vs. #9 Miami (3), at #20 Florida (3), vs. #5 Tennessee (3), 1968

Completed an 80-Yard Pass

Auburn: 88 by Nick Marshall to Sammie Coates at Arkansas, Nov. 2, 2013

Opponent: 99 by AJ McCarron to Amari Cooper of #1 Alabama, Nov. 30, 2013

Completed a 70-Yard Pass

Auburn: 78 by Bo Nix to Harold Joiner vs. Ole Miss, Nov. 2, 2019

Opponent: 71 by Joe Burrow to Derrick Dillon of #12 LSU, Sept. 15, 2018

Completed a 60-Yard Pass

Auburn: 78 by Bo Nix to Harold Joiner vs. Ole Miss, Nov. 2, 2019

Opponent: 64 by Kyle Trask to Freddie Swain of #10 Florida, Oct. 5, 2019

#### **INDIVIDUAL - DEFENSE**

#### **TACKLES**

Had 15+ Tackles in a Game

Auburn: 15 by Jeremiah Dinson at #2 LSU, Oct 26, 2019 Opponent: 15 by Troy Dye of #11 Oregon, Aug. 31, 2019

Had 10+ Tackles in a Game Auburn: 11 by Zakoby McClain and 10 by Jeremiah Dinson vs. #5 Alabama, Nov. 30, 2019 Opponent: 10 by Jon Haynes of Ole Miss, Nov. 2, 2019

Had 3.0+ TFL in a Game

Auburn: 3.5 by Derrick Brown vs. #5 Alabama, Nov. 30, 2019 Opponent: 3.0 by Derrick Barnes of Purdue, Dec. 28, 2018 [Music City]

Had 3.0+ Sacks in a Game

Auburn: 3.0 by Nick Coe at Ole Miss, Oct. 20, 2018 Opponent: 3.0 by Montez Sweat of Mississippi St., Oct. 6, 2018

#### INTERCEPTIONS

Intercepted 3+ Passes in a Game Auburn: 3 by Junior Rosegreen at #10 Tennessee, Oct. 2, 2004

Intercepted 2+ Passes in a Game

Auburn: 2 by Daniel Thomas vs. Alabama St., Sept. 8, 2018 Opponent:

Intercepted a Pass in Consecutive Games
Jeremiah Dinson vs. Southern Miss (Sept. 29) & at Mississippi
St. (Oct. 6), 2018

Returned an INT for a TD

Returned an INT for a 1D Auburn: by Zakoby McClain [100 yards] and Smoke Monday [29 yards] vs. #5 Alabama, Nov. 30, 2019 Opponent: by Chequan Burkett of #10 UCF [45 yards], Jan. 1, 2018 [Péach]

#### FUMBLE RECOVERIES / FORCED FUMBLES

Recovered 2+ Fumbles in a Game

Auburn: 2 by Derrick Brown at #10 Florida, Oct. 5, 2019 Opponent: 2 by Leo Lewis of Mississippi State, Sept. 28, 2019

Forced 2+ Fumbles in a Game

Auburn: 2 by Jeff Holland at Arkansas, Oct. 21, 2017 Opponent: 2 by Tim Washington of Mississippi State, Sept. 28, 2019

Forced & Recovered a Fumble in a Game

Auburn: by Marlon Davidson and Michael Harris at Arkansas, Oct. 19, 2019 Opponent: by Christian Harris of #5 Alabama, Nov. 30, 2019

**Returned a Fumble for a TD**Auburn: by Montravius Adams at Mississippi St. [13 yards], Oct. 8, 2016

Opponent: by Alontae Taylor of Tennessee [8 yards], Oct. 13, 2018

#### **SPECIAL TEAMS**

#### KICKING

Kicked 6+ Field Goals in a Game

Auburn: 6 by Daniel Carlson vs. #17 LSU, Sept. 24, 2016 Opponent:

Kicked 5+ Field Goals in a Game Auburn: 6 by Daniel Carlson vs. #17 LSU, Sept. 24, 2016 Opponent: 5 by Daniel LaCamera of #17 Texas A&M, Sept. 17, 2016

Kicked 4+ Field Goals in a Game Auburn: 4 by Anders Carlson vs. #5 Alabama, Nov. 30, 2019 Opponent: 5 by Daniel LaCamera of #17 Texas A&M, Sept. 17, 2016

Kicked a 50-Yard Field Goal

Auburn: 52 by Anders Carlson vs. #5 Alabama, Nov. 30, 2019 Opponent: 51 by Parker Shaunfield of Southern Miss, Sept. 29, 2018

Kicked 2+ 50-Yard Field Goals in a Game

Auburn: Daniel Carlson (52, 54) at Missouri, Sept. 23, 2017

Kicked a 50-Yard Field Goal in Consecutive Games Daniel Carlson vs. Wisconsin (51) [Outback] and vs. Louisville (56), 2015

#### <u>PUNTING</u>

Had a 70-Yard Punt

Auburn: 70 by Aiden Marshall at Texas A&M, Nov. 4, 2017 Opponent: 70 by JK Scott of #2 Alabama, Nov. 29, 2014

Had a 60-Yard Punt

Auburn: 60 by Aaron Siposs vs. Arkansas, Sept. 22, 2018 Opponent: 62, 61 by Tommy Townsend of #10 Florida, Oct. 5, 2019

**Had 4+ Punts Inside the 20 in a Game** Auburn: 4 by Kevin Phillips at Georgia, Nov. 12, 2016 Opponent: 4 by Jake Camarda of Georgia, Nov. 16, 2019

#### **BLOCKS**

Blocked a Field Goal

Auburn: by Marlon Davidson at Ole Miss, Oct. 20, 2018 Opponent: by Joshua Carter of Samford, Nov. 23, 2019

Blocked 2 Field Goals Auburn: 2 by Alton Moore at #19 Georgia, Nov. 10, 2001

Blocked a Field Goal in Consecutive Games

Marlon Davidson at Mississippi St. & vs. Tennessee, Oct. 6 &

Blocked a Field Goal in 3 Consecutive Games

Marlon Davidson at Mississippi St., vs. Tennessee, at Ole Miss, Oct. 6, 13 & 20, 2018

Auburn: 1 by Smoke Monday at #1 Alabama, Nov. 24, 2018 Opponent: 1 by P. Hanraham of Mississippi St., Sept. 12, 2009

Blocked 2+ Punts Auburn: 2 by Justin Fetsko vs. ULM, Nov. 1, 2003

Blocked a PAT

Auburn: 1 by Montravius Adams at Ole Miss, Oct. 29, 2016 Opponent: 1 by Daniel McCullers of Tennessee, Nov. 9, 2013

Blocked 2+ PATs

Auburn: 2 by Charles Dorsey vs. LSU, Sept. 19, 1998

#### **RETURNS**

Returned a Kickoff for a TD

Auburn: by Noah Igbinoghene vs. Arkansas [96 yards], Sept. 22, 2018

Opponent: Jaylen Waddle of #5 Alabama [98 yards], Nov. 30,

Returned a Punt for a TD

Auburn: by Quan Bray vs. La. Tech [76 yards], Sept. 27, 2014 Opponent: by DJ Chark of LSU [75 yards], Oct. 13, 2017

### **Head Coach Gus Malzahn**



In seven years as head coach at Auburn, Gus Malzahn has led the Tigers to seven consecutive bowl games, a Southeastern Conference Championship, two SEC West Division titles and an appearance in the 2014 BCS National Championship Game. Malzahn has directed Auburn to five New Year's Day bowl games.

Malzahn, 79-36 in seven seasons as a head coach, has directed teams to seven conference championship game appearances in his 14 seasons as a collegiate coach, including a pair of SEC Championships at Auburn (2010, 2013) and a Sun Belt Championship at Arkansas State in 2012.

The 2013 Bear Bryant, Bobby Bowden, Eddie Robinson, Home Depot, Sporting News, SB Nation, Liberty Mutual and Associated Press National Coach of the Year, Malzahn earned SEC Coach of the Year honors after guiding Auburn to the biggest turnaround in SEC history.

He led the Tigers to a 12-2 record and one of the most memorable seasons in school history in 2013, with historic wins over Georgia and Alabama and a record-setting SEC Championship win over Missouri. He became just the third coach in SEC history to win an SEC title in his first year at a school, joining LSU's Bernie Moore in 1935 and Ole Miss' John Vaught in 1947.

The second-longest active tenured head coach at one school in the SEC, Malzahn is one of only nine active FBS head coaches that have played in a national championship game. During his time at Auburn, the Tigers are one of three SEC schools to play in multiple SEC Championships games and play for a national championship.

This season, the Tigers had one of the nation's most difficult schedules while posting a 9-3 record with wins over nationally ranked Oregon and Alabama to bookmark the regular season schedule. Auburn's schedule included four games against teams in the top nine of the final CFP rankings. Senior Derrick Brown was a consensus All-America and SEC Defensive Player of the Year while helping a Tiger defense rank in the top 20 nationally. Offensively, Auburn was led by true freshman quarterback Bo Nix, who was named the SEC Freshman of the Year. The Tigers concluded the regular season third in the SEC in scoring offense and fourth in total offense.

In 2018, the Tigers posted a 8-5 regular season record while facing six opponents that were ranked in the final College Football Playoff Top 25 (four of those played away from home), including four teams of the top 11 teams. The Tigers capped the season with an impressive 63-14 win over Purdue in the Music City Bowl. With Malzahn at the helm calling the plays, the Tigers' 63 points were a new SEC bowl game record for points, and the 56 first-half points were the most ever by a college football team in one half of a bowl game.

In 2017, Malzahn's team reached as high as No. 2 in the College Football Playoff Poll and played in the SEC Championship Game for the second time in five seasons, knocking off No. 1 Georgia and No. 1 Alabama in a November to remember on The Plains. It was the first time in poll history that a program has defeated two top-ranked teams during the same regular season.

The 2017 Tigers were one of four FBS teams to average more than 225 yards rushing and 225 yards passing and averaged 37.1 points per game in league play. Auburn averaged 40.9 points and 491.1 yards in SEC action, both program bests, while winning five of seven conference games by 21 points or more.

In 2016, Malzahn's team won six consecutive games, the third longest win streak by Auburn in 12 years, while finishing second in the nation's most difficult division, the SEC West. Under his direction, the 2016 Tigers ranked in the top 50 nationally in total offense and total defense, an Auburn first since 2005.

Auburn's balance in 2016 was displayed by a team that ranked first in the SEC and sixth nationally in rushing, coupled with a defense that was seventh

#### **PERSONAL**

Hometown Fort Smith, Arkansas

Wife Kristi

Children daughters: Kylie and Kenzie

#### **EDUCATION**

College Henderson State University (1990)

#### PLAYING EXPERIENCE

1984-85 Arkansas (wide receiver) 1988-89 Henderson State (receiver, punter)

#### COACHING EXPERIENCE

1991-95 Hughes High School (Ark.)
Defensive Coordinator (1991)

Head Coach (1992-95)

1996-2000 Shiloh High School (Ark.)

Head Coach

2001-05 Springdale High School (Ark.)

Head Coach

2006 Arkansas

Offensive Coordinator/Wide Receivers

2007-08 Tulsa

Assistant Head Coach

Co-Offensive Coordinator/Quarterbacks

2009-11 Auburn

Offensive Coordinator/Quarterbacks

2012 Arkansas State
Head Coach
2013- Auburn
Head Coach

#### **BOWL EXPERIENCE**

Player - 1984 Liberty, 1985 Holiday

Coach – 2007 Capital One, 2008 GMAC, 2009 GMAC, 2010 Outback, 2011 BCS National Championship Game, 2011 Chick-fil-A Bowl, 2014 BCS National Championship Game, 2015 Outback, 2015 Birmingham, 2017 Sugar, 2018 Peach, 2018 Music City

in the country in scoring defense and 28th in total defense. The special team units, traditionally been a strong point under Malzahn, were led by the strong leg of All-America and Groza Award finalist kicker Daniel Carlson.

In 2015, the youthful Tigers, which lost 14 players to the NFL from the previous season, faced 11 bowl teams en route to a Birmingham Bowl victory over Memphis. Malzahn's 2014 team was ranked in the nation's top 10 for a majority of the season before finishing 8-5 after navigating the nation's most difficult schedule featuring seven ranked foes.

He has produced 15 1,000-yard rushers in 14 seasons as a college coach, including Heisman Trophy finalist Tre Mason (1,816) and Nick Marshall (1,068) in 2013 and Cameron Artis-Payne (1,608) in 2014. Kamryn Pettway ran for 1,123 yards in 2016 despite missing significant time with injuries and Kerryon Johnson led the SEC with 1,320 yards in 2017.

On three occasions, Malzahn has had two 1,000-yard rushers in the same season: 2013 (Auburn), 2010 (Auburn) and 2006 (Arkansas). Malzahn has also coached five 1,000-yard receivers and three 3,000-yard passers. His 2007 Tulsa team had three 1,000-yard receivers.

Since Malzahn's arrival, Auburn has the top rushing offense in the SEC, averaging 236.9 yards per game. In 2013, Auburn led the nation in rushing at 328.3 yards per game, the first SEC team ever to do so. Three of the top six team rushing totals in SEC history (2010, 2013, 2016) have come under Malzahn's leadership.

Auburn was just the second team in SEC history to gain more than 7,000 yards of total offense in a season in 2013, finishing the year with 7,018 yards; the other was Texas A&M in 2012.

The Tigers set a school record with 48 rushing touchdowns in 2013 and

### **Head Coach Gus Malzahn**

set a school record against SEC opponents with 677 yards of total offense vs. No. 5 Missouri in the SEC Championship Game. The Tigers set SEC Championship Game team records with 26 rushing first downs, 74 rushing attempts, 545 rushing yards and seven rushing touchdowns.

Tre Mason, a Heisman Trophy finalist and 2013 SEC Player of the Year, ranked third in the nation with 23 touchdowns, was fifth nationally with 1,816 yards rushing, while setting the Auburn single-season record with 1,816 rushing yards and 2,374 all-purpose yards. His 46 rushing attempts and 304 rushing yards vs. No. 5 Missouri set SEC Championship Game records and fell three yards shy of the Auburn record.

In Malzahn's seven seasons, a total of 206 players have been selected in the National Football League draft, including first round picks Greg Robinson (No. 2 overall) and Dee Ford (No. 23) of the 2014 draft. In the 2019 draft, Auburn had six players drafted, the most Tigers selected in one draft in the common draft era.

Malzahn has coached 13 All-Americans as head coach at Auburn while having one national award winner in Reese Dismukes who was named the 2014 Rimington Award winner as the nation's top center.

The Tigers have faced the nation's most difficult schedule collectively during Malzahn's seven years on The Plains facing 34 ranked opponents, including 18 in the top 10. Auburn was the nation's only program in 2016 to face both the No. 1 and No. 2 ranked programs and in 2017 it faced three of the four CFP Semifinalists a total of four times, earning two wins.

Malzahn and his coaching staff have been highly successful on the recruiting trail, recording five consecutive Top 10 nationally ranked recruiting classes, a first in the program's history.

Academically, Malzahn's Tigers have excelled as 100-plus players have graduated since his arrival. In the fall 2016 semester a program-best 56 players posted a 3.0 grade point average.

Malzahn, who won the Broyles Award as the nation's top assistant coach in 2010 while helping the Tigers to the national title, returned to Auburn after serving as the head coach at Arkansas State in 2012, where he led the program to the Sun Belt Conference title.

As offensive coordinator, Malzahn made an immediate impact during his tenure at Auburn, highlighted by a record-setting offense in 2010 when the Tigers finished 14-0 and claimed the school's first national title since 1957.

Malzahn's arrival in 2009 and style of offense marked a drastic turnaround from the 2008 season when Auburn struggled offensively. In a two-year period, the Tigers improved from a tie for 110th to seventh in the nation in scoring offense (from 17.3 to 41.2) and from 104th to seventh in total offense.

The 2010 Auburn offense set nine school records, while leading the SEC and finished in the top 10 nationally in six statistical categories. He coached Heisman Trophy winner Cam Newton, who had one of the best single-season performances at the position in college football history. Newton threw for 2,908 yards and 30 touchdowns, while rushing for 1,586 yards and 20 TDs. Newton, the No. 1 overall draft pick in the 2011 NFL Draft, also won the Davey O'Brien, Manning and Maxwell Award.

During two seasons (2007-08) at Tulsa, Malzahn's offenses were among the nation's finest, ranking first nationally in total offense. Tulsa's offense in 2007 established nine team and 12 individual school records; the 2008 Tulsa offense averaged 569.9 yards per game and was second nationally averaging 47.2 points per games. Malzahn spent one season at Arkansas as offensive coordinator, coaching Heisman Trophy runner-up Darren McFadden and helping the SEC West champion Razorbacks finish fourth nationally in rushing offense.

Malzahn's coaching career began in his home state of Arkansas at the high school level. In 14 seasons as a high school head coach, Malzahn led seven teams to the state championship game and won three titles. In July 2013, he was inducted into the Arkansas High School Sports Hall of Fame.

Born in Irving, Texas, Malzahn graduated from high school in Fort Smith, Ark., and played football at Arkansas and Henderson State, earning his bachelor's degree from Henderson in 1990.

Malzahn is married to the former Kristi Otwell and they are the parents of two daughters, Kylie (Collin) Peek and Kenzie (Charl) Stander. The Malzahns have two grandsons, Anderson James Peek (March 2018) and Arthur Elliott Peak (December 2019).

### Malzahn Year-By-Year

#### **HEAD COACH**

Year	School	Record	Conf.	Notes
2012	Arkansas State	9-3	7-1	Sun Belt Champions
2013	Auburn	12-2	7-1	SEC Champions
				BCS Title Game
2014	Auburn	8-5	4-4	Outback Bowl
2015	Auburn	7-6	2-6	Birmingham Bowl
2016	Auburn	8-5	5-3	Sugar Bowl
2017	Auburn	10-4	7-1	SEC West Champions
				Chick-fil-A Peach Bowl
2018	Auburn	8-5	3-5	Music City Bowl
2019	Auburn	9-3	5-3	Outback Bowl
<b>Arkansas State Totals</b>		9-3	7-1	
<b>Auburn Totals</b>		62-30	33-23	
Head Coach Totals		71-33	40-24	

#### **COLLEGIATE ASSISTANT**

2006 Arkansas	10-4	7-1	Offensive Coordinator
<b>Arkansas Totals</b>	10-4	7-1	
2007 Tulsa	10-4	6-3	Asst. Head Coach/Co-OC
2008 Tulsa	11-3	7-2	Asst. Head Coach/Co-OC
Tulsa Totals	21-7	13-5	
2009 Auburn	8-5	3-5	Offensive Coord./QB Coach
2010 Auburn	14-0	8-0	Offensive Coord./QB Coach
2011 Auburn	8-5	4-4	Offensive Coord./QB Coach
<b>Auburn Totals</b>	30-10	15-9	

#### **BOWL GAMES**

61-21 35-15

1984 Liberty BowlAuburn defeated Arkansas, 21-15 [player]
1985 Holiday Bowl Arkansas defeated Arizona State, 18-17 [player]
2007 Capital One BowlArkansas lost to Wisconsin, 17-14
2008 GMAC BowlTulsa defeated Bowling Green, 63-7
2009 GMAC BowlTulsa defeated Ball State, 45-13
2010 Outback BowlAuburn defeated Northwestern, 38-35 [OT]
2011 BCS National ChampionshipAuburn defeated Oregon, 22-19
2012 Chick-fil-A Bowl Auburn defeated Virginia, 43-24
2014 BCS National ChampionshipAuburn lost to Florida State 34-31
2015 Outback Bowl Auburn lost to Wisconsin, 34-31 [OT]
2015 Birmingham Bowl Auburn defeated Memphis, 31-10
2017 Sugar Bowl Auburn lost to Oklahoma, 35-19
2018 Chick-fil-A Peach Bowl Auburn lost to UCF, 34-27
2018 Music City Bowl Auburn defeated Purdue, 63-14
2020 Outback Bowlversus Minnesota

**Assistant Coach Totals** 

### Football Staff



Kodi Burns
Co-Offensive Coord./Passing Game
Coord./Wide Receivers



Rodney Garner
Associate Head Coach/
Defensive Line



J.B. Grimes
Offensive Line



Wesley McGriff
Defensive Backs



**Chad Morris**Offensive Coordinator/Quarterbacks



Larry Porter
Tight Ends/H-backs
Speccial Teams Coordinator



Ryan Russell
Assistant Athletic Director for
Athletic Performance



Kevin Steele

Defensive Coordinator



Carnell Williams
Running backs



**Travis Williams**Co-Defensive Coord./Linebackers



Marcus Woodson

Defensive Backs/
Recruiting Coordinator

### Football Support Staff



**Dr. Siraj Abdullah** Associate Primary Care Team Physician



**Dr. James Andrews**Orthopaedic Surgeon



**Joyce Boles** *Executive Secretary* 



Jorrell Bostrom

Director of Player

Development



Beth Burkett
Coordinator of
On-Campus Recruiting



Ken Carter
Defensive Analyst



Andrew Crane
Assistant Athletic
Trainer



Marcus Davis
Assistant Director of Player
Personnel/Development



**Dr. Jos Edison**Associate Primary Care
Team Physician



**Dr. Benton A. Emblom** *Orthopaedic Surgeon* 



Will Flowers

Director of Branding/

Creative Services



Claudia Gleaton
Administrative Asst.
Recruiting



Dr. Michael Goodlett

Team Physician



**Doug Goodwin**Director of High School
Relations/NFL Liaison



**Levorn Harbin**Director of Recruiting



Steve Haunga Offensive Graduate Assistant



Morris Henry Assistant Strength and Conditioning Coach



**Adam Herring** Defensive Analyst



Anthony Kincy
Assistant Strength and
Conditioning Coach



**Bo Larkin**Director of Football
Technology/Video Coordinator



Dana Marquez
Associate AD/
Equipment Operations



Connor Mielke
Assistant Strength and
Conditioning Coach



Charles Moore
Defensive Graduate
Assistant



Mollie Moore
Director of On-Campus
Recruiting

### Football Support Staff



Kirk Nielsen Senior Athletic Trainer



John Perkins Assistant Equipment Manager



Joe-Joe Petrone **Director of Sports** Medicine



**Courtney Prince** Defensive Graduate Assistant



**Brad Rapacz** Director of Equipment



**Taylor Reed** Offensive Graduate Assistant



**Jeremy Roberts** Associate AD/ **Operations** 



Jonathan Rutledge Special Teams Analyst



Natasha Sanders Coordinator of On-Campus Recruiting



Lauren Silvio Sports Dietitian



**Kendall Simmons** Offensive Analyst



**Hunter Smithwick** Assistant Equipment Manager



**Robbie Stewart** Head Athletic Trainer



J.T. Thomas Assistant Equipment Manager



**Bryan Tatum** Assistant Strength and **Conditioning Coach** 



**Emily Ann Tatum** Assistant to the Head Coach



**Lewie Thompson** Assistant Video Coordinator



**Ryan Trichel** Director of Player Personnel



**Barrett Trotter** Offensive Analyst



**David Walsh** Manager of Plainsman Park Physical Therapy



**Brett Whiteside** Director of Football Operations/Administration



**Addison Williams** Analyst/Assistant to the Head Coach



**Rev. Chette Williams** Team Chaplain

### **Administration**



Dr. Jay Goque Auburn University Interim President

Dr. Jay Gogue returned to his alma mater on July 16, 2007, as Auburn University's 18th president and retired as president emeritus on July 1, 2017. He was appointed by the university's Board of Trustees to serve as interim president

effective July 8, 2019. The Waycross, Ga., native earned bachelor's and master's degrees from Auburn and a doctorate in horticulture from Michigan State University.

During his tenure as president, the academic strength of Auburn's student population increased, a new research center was established in Huntsville, Ala., a common book program that generates a shared academic experience was instituted, and outreach partnerships with underserved schools in surrounding communities were established. His leadership during a period of sharp reductions in state support for the university budget protected Auburn's academic quality and prevented elimination of academic programs. Since his retirement, Dr. Gogue has remained engaged in the realm of academia, advising colleagues at numerous universities and teaching a course on higher education leadership to Auburn students.

Dr. Gogue was selected in 2013 for the Michigan State University Distinguished Alumni Award. In 2012, he was inducted into the Alabama Academy of Honor, a group of 100 Alabamians "chosen for accomplishment or service greatly benefitting or reflecting great credit on the State."

Before returning to Auburn, Dr. Gogue served as president of New Mexico State University beginning in 2000 and, in 2003, he was named president of the University of Houston and chancellor of the University of Houston System. He started his higher education administration career in 1986 at Clemson University as vice president for research and vice president/vice provost for agriculture and natural resources. Utah State University selected him as provost in 1995.

Dr. Gogue is a member of the Phi Kappa Phi and Golden Key honor societies, Sigma Chi Fraternity, Sigma Xi scientific research society and the National Society of Scabbard and Blade, the honorary military society for all branches of service. He met his wife, Susie, in the 8th grade, and they married during their undergraduate years at Auburn. Like Dr. Gogue, Mrs. Gogue also earned two Auburn degrees. They are the parents of three children and have one grandchild.



Allen Greene Athletics Director

Allen Greene, known as a dynamic and energetic leader, is in his second year at Auburn after being named the program's 15th director of athletics on January 18, 2018. Greene served in the same capacity at the University at Buffalo from November

2015 until his arrival at Auburn.

One of the youngest athletics directors in the NCAA power five ranks, Greene, 42, is highly regarded by his peers. He is actively engaged in the National Association of Collegiate Directors of Athletics, Minority Opportunities Athletics Association, and LEAD1, an association dedicated to preparing today's students to be tomorrow's leaders.

Auburn has achieved great success competitively under Greene's leadership as 22 programs have finished ranked in the top 25 nationally, including eight programs in the top 10. The Auburn equestrian program has won a pair of national championships since his arrival and the men's and women's golf programs each advanced to the national semifinals once.

The 2018-19 academic year was historic as the men's basketball program made its first-ever trip to the Final Four, while the baseball program returned to the College World Series for the first time in 22 years.

Academically during Greene's time at Auburn, 177 athletes have earned their degrees and 331 have been named to the SEC Academic Honor Roll.

Greene's tenure as director of athletics at the University at Buffalo is noted for success on the field and in the classroom, as well as donor and corporate development efforts that led to an array of facility enhancements.

Prior to being named AD at Buffalo, Greene served as the senior associate athletic director for administration and deputy director of athletics at UB. Greene previously worked in fundraising at Ole Miss and two years as an athletics fundraiser for Notre Dame and five years in its compliance office.

A graduate of Notre Dame with a degree in finance, Greene was a three-year starter for the Fighting Irish baseball team and played three years in the New York Yankees minor league system. Greene later received his master's degree from Indiana University's South Bend campus.

Greene and his wife, Christy, have three children, daughters Rian and Seneca, and son Samuel.

### **Bowl History**

### Auburn in Bowl Games (24-17-2)

Season	Bowl	Opponent	Score	W-L-T	AU Coach	Date
1936	Bacardi	Villanova	7-7	T	Jack Meagher	1/1/1937
1937	Orange	Michigan State	6-0	W	Jack Meagher	1/1/1938
1953	Gator	Texas Tech	13-35	L	Shug Jordan	1/1/1954
1954	Gator	Baylor	33-13	W	Shug Jordan	12/31/1954
1955	Gator	Vanderbilt	13-25	L	Shug Jordan	12/31/1955
1963	Orange	Nebraska	7-13	L	Shug Jordan	1/1/1964
1965	Liberty	Ole Miss	7-13	L	Shug Jordan	12/18/1965
1968	Sun	Arizona	34-10	W	Shug Jordan	12/28/1968
1969	Astro-Bluebonnet	Houston	7-36	L	Shug Jordan	12/31/1969
1970	Gator	Ole Miss	35-28	W	Shug Jordan	1/2/1971
1971	Sugar	Oklahoma	22-40	L	Shug Jordan	1/1/1972
1972	Gator	Colorado	24-3	W	Shug Jordan	12/30/1972
1973	Sun	Missouri	17-34	L	Shug Jordan	12/29/1973
1974	Gator	Texas	27-3	W	Shug Jordan	12/30/1974
1982	Tangerine	Boston College	33-26	W	Pat Dye	12/18/1982
1983	Sugar	Michigan	9-7	W	Pat Dye	1/2/1984
1984	Liberty	Arkansas	21-15	W	Pat Dye	12/27/1984
1985	Cotton	Texas A&M	16-36	L	Pat Dye	1/1/1986
1986	Citrus	Southern Cal	16-7	W	Pat Dye	1/1/1987
1987	Sugar	Syracuse	16-16	T	Pat Dye	1/1/1988
1988	Sugar	Florida State	7-13	L	Pat Dye	1/2/1989
1989	Hall of Fame	Ohio State	31-14	W	Pat Dye	1/1/1990
1990	Peach	Indiana	27-23	W	Pat Dye	12/29/1990
1995	Outback	Penn State	13-43	L	Terry Bowden	1/1/1996
1996	Independence	Army	32-29	W	Terry Bowden	12/31/1996
1997	Peach	Clemson	21-17	W	Terry Bowden	1/2/1998
2000	Citrus	Michigan	28-31	L	Tommy Tuberville	1/1/2001
2001	Peach	North Carolina	10-16	L	Tommy Tuberville	12/31/2001
2002	Capital One	Penn State	13-9	W	Tommy Tuberville	1/1/2003
2003	Music City	Wisconsin	28-14	W	Tommy Tuberville	12/31/2003
2004	Sugar	Virginia Tech	16-13	W	Tommy Tuberville	1/3/2005
2005	Capital One	Wisconsin	10-24	L	Tommy Tuberville	1/2/2006
2006	Cotton	Nebraska	17-14	W	Tommy Tuberville	1/1/2007
2007	Chick-fil-A	Clemson	23-20 [OT]	W	Tommy Tuberville	12/31/2007
2009	Outback	Northwestern	38-35 [OT]	W	Gene Chizik	1/1/2010
2010	BCS National Championship	Oregon	22-19	W	Gene Chizik	1/10/2011
2011	Chick-fil-A	Virginia	43-24	W	Gene Chizik	12/31/2011
2013	BCS National Championship	Florida State	31-34	L	Gus Malzahn	1/6/2014
2014	Outback	Wisconsin	31-34 [OT]	L	Gus Malzahn	1/1/2015
2015	Birmingham	Memphis	31-10	W	Gus Malzahn	12/30/15
2016	Sugar	Oklahoma	19-35	L	Gus Malzahn	1/2/2017
2017	Chick-fil-A Peach	UCF	27-34	L	Gus Malzahn	1/1/2018
2018	Music City	Purdue	63-14	W	Gus Malzahn	12/28/2018

### **Bowl History**

### **Auburn's Bowl Series Record**

Bowl	<b>Appearances</b>	W-L-T	Pct.	Seasons
Gator	6	4-2	.667	1954-54-55-70-72-74
Sugar	6	2-3-1	.417	1971-84-88-89-04-16
Chick-fil-A/Peach	6	4-2	.667	1990-97-01-07-11-18
Capital One (Citrus/Tar	ngerine)5	3-2	.600	1982-87-00-02-05
Outback (Hall of Fame	)4	2-2	.500	1990-95-09-14-19
Cotton	2	1-1	.500	1986-06
Sun	2	1-1	.500	1968-73
Orange	2	1-1	.500	1938-64
Liberty	2	1-1	.500	1965-84
BCS National Champio	nship2	1-1	.500	2010-13
Birmingham		1-0	1.000	2015
Music City	2	2-0	1.000	2003-18
Independence		1-0	1.000	1996
Bacardi		0-0-1	.500	1937
Astro-Bluebonnet		0-1	.000	1969
TOTALS	43	24-17-2	.571	

### **Auburn's Bowl MVPs**

<b>BCS</b> Nati	onal Championship Game
2010	Michael Dyer (offense)
	Nick Fairley (defense)

Birmingha	m Bowl MVP
2015	Jovon Robinson

<u>Tangerine</u>	e/Citrus/Capital One Bowl MVP
1982	Randy Campbell
1987	Aundray Bruce
2001	Ben Leard (offense)
	Javor Mills (defense)
2003	Ronnie Brown (MVP)

Ronnie Brown (MVP)
Dontarrious Thomas (defense)

#### Cotton Bowl MVP

1986	Bo Jackson
2007	Courtney Taylor (offense)
	Will Herring (defense)

#### Gator Bowl MVP

#### Independence Bowl MVP

1996 Dameyune Craig (offense) Ricky Neal (co-defense) Takeo Spikes (co-defense)

#### Liberty Bowl MVP

1965	Tom Bryan
1984	Bo Jackson

#### Music City Bowl MVP

2003	Jason Campbell
2018	Jarrett Stidham

#### Outback Bowl MVP

1990	Reggie Slack
2010	Darvin Adams

#### Peach/Chick-fil-A Bowl MVP

1990	Stan White (offense)
	Darrel Crawford (defense)
1998	Dameyune Craig (offense)
	Takeo Spikes (defense)
2007	Pat Sims
2011	Onterio McCalebb (offense)
	Chris Davis (defense)

#### Sugar Bowl MVP

1984	Bo Jackson
2005	Jason Campbel

#### Sun Bowl MVP

968 Buddy McClinton (defense)
David Campbell (offense)

### **All-Time Bowl Appearances**

School  1. Alabama 2. Texas Georgia 4. Tennessee		<u>Appearances</u>				
1.	Alabama	72				
2.	Texas	57				
	Georgia	57				
4.	Tennessee	54				
	Southern Ca	al 54				
6.	Nebraska	53				
	Oklahoma	53				
8.	LSU	51				
9.	Penn State	51				
10.	Ohio State	50				
11.	Michigan	49				
12.	Florida State	e 48				
13.	Florida	46				
14.	Georgia Tec	h 45				
	Clemson	45				
16.	Auburn	44				
17.	Arkansas	42				
	Texas A&M	42				
19.	Miami (Fla.	) 41				
20.	Washington	40				

#### **All-Time Bowl Wins**

School Wins						
1.	Alabama	41				
2.	Southern Cal	34				
3.	Georgia	31				
4.	Oklahoma	29				
	Penn State	29				
	Texas	29				
7.	Tennessee	28				
	Florida State	28				
9.	Nebraska	26				
	LSU	26				
11.	Georgia Tech	25				
	Ohio State	25				
13.	Auburn	24				
	Clemson	24				
	Ole Miss	24				
16.	Florida	23				
17.	Michigan	21				
18.	Miami (Fla.)	19				
	Oklahoma State	19				
20.	Texas A&M	18				

### **Auburn Individual Bowl Records**

#### **Auburn Individual Records**

#### **RUSHING ATTEMPTS**

- Ronnie Brown vs. Penn State, 2003 Capital One
- Tre Mason vs. Florida State, 2014 BCS Championship
- Bo Jackson vs. Texas A&M, 1986 Cotton
- Brent Fullwood vs. USC, 1987 Citrus
- Jovon Robinson vs. Memphis, 2015 Birmingham
- Cameron Artis-Payne vs. Wisconsin, 2015 Outback
- Rudi Johnson vs. Michigan, 2001 Citrus
- Kamryn Pettway vs. Oklahoma, 2017 Sugar
- Kenny Irons vs. Nebraska, 2007 Cotton
- Cam Newton vs. Oregon, 2011 BCS Championship
- Michael Dyer vs. Oregon, 2011 BCS Championship Kenny Irons vs. Wisconsin, 2006 Capital One

- Bo Jackson vs. Michigan, 1984 Sugar Kerryon Johnson vs. UCF, 2018 Chick-fil-A Peach

#### RUSHING YARDS

- Tre Mason vs. Florida St. (34 carries, 1 TD), 2014 BCS Championship
- Ronnie Brown vs. Penn State (37 carries, 1 TD), 2003 Capital One
- Brent Fullwood vs. USC (28 carries, 1 TD), 1987 Citrus
- Michael Dyer vs. Oregon (22 carries), 2011 BCS Championship
- Joe Childress vs. Baylor (20 carries, 2 TD), 1954 Gator 134
- Bo Jackson vs. Michigan (22 carries), 1984 Sugar Bo Jackson vs. Texas A&M (31 carries, 1 TD), 1986 Cotton 130
- 129
- 126 Cameron Artis-Payne vs. Wisconsin (26 carries, 2 TD), 2015 Outback
- 126 Jovon Robinson vs. Memphis, 2015 Birmingham
- Stephen Davis vs. Penn State (12 carries), 1996 Outback
- Tom Bryan vs. Ole Miss (19 carries, 1 TD), 1965 Liberty

#### MOST RUSHING TOUCHDOWNS

- JaTarvious Whitlow vs. Purdue, 2018 Music City
- Cameron Artis-Payne vs. Wisconsin, 2015 Outback
- Kiehl Frazier vs. Virginia, 2011 Chick-fil-A
- Ben Tate vs. Northwestern, 2010 Outback
- Ronnie Brown v. Penn St. 2002 Captl One; Wisconsin 2003 Music City
- Carnell Williams vs. Wisconsin, 2003 Music City
- Stan White vs. Indiana, 1990 Peach
- Bo Jackson vs. Boston College, 1982 Tangerine; Arkansas, 1984 Liberty
- Joe Childress vs. Baylor, 1954 Gator

#### PASS ATTEMPTS

- Stan White vs. Indiana, 1990 Peach
- Dameyune Craig vs. Clemson, 1998 Peach
- Pat Sullivan vs. Ole Miss, 1971 Gator; Oklahoma, 1972 Sugar
- Jarrett Stidham vs. UCF, 2018 Chick-fil-A Peach
- Dameyune Craig vs. Army, 1996 Independence

#### PASS COMPLETIONS

- Stan White vs. Indiana, 1990 Peach
- Ben Leard vs. Michigan, 2001 Citrus
- Jarrett Stidham vs. UCF, 2018 Chick-fil-A Peach
- Pat Sullivan vs. Ole Miss, 1971 Gator
- Brandon Cox vs. Clemson, 2007 Chick-fil-A
- Jeff Burger vs. Syracuse, 1988 Sugar
- Dameyune Craig vs. Army, 1996 Independence

- Ben Leard vs. Michigan (28-37-2, 3 TD), 2001 Citrus
- Jarrett Stidham vs. Purdue (15-21-0, 5 TD), 2018 Music City Dameyune Craig vs. Army (24-42-1, 2 TD), 1996 Independence
- Stan White vs. Indiana (31-48-0, 1 TD), 1990 Peach 351
- Pat Sullivan vs. Ole Miss (27-43-1, 2 TD), 1971 Gator 351
- Jarrett Stidham vs. UCF, 2018 Chick-fil-A Peach
- Cam Newton vs. Oregon (20-34-1, 2 TD), 2011 BCS Championship

#### MOST TOUCHDOWN PASSES

- Jarrett Stidham vs. Purdue, 2018 Music City
- Ben Leard vs. Michigan, 2001 Citrus
- Reggie Slack vs. Ohio State, 1990 Hall of Fame
- Cam Newton vs. Oregon, 2011 BCS Championship
- Dameyune Craig vs. Army, 1996 Independence Loran Carter vs. Arizona, 1968 Sun
- Pat Sullivan vs. Ole Miss, 1971 Gator
- Phil Gargis vs. Missouri, 1973 Sun; vs. Texas, 1974 Gator
- Nick Marshall vs. Florida St, 2014 BCS; vs. Wisconsin, 2015 Outback

#### RECEPTIONS

- Darvin Adams vs. Northwestern (142 yards), 2010 Outback Willie Gosha vs. Army (132 yards, 1 TD), 1996 Independence
- Victor Hall vs. Indiana (74 yards), 1990 Peach
- Terry Beasley vs. Ole Miss (143 yards, 1 TD), 1971 Gator
- Ryan Davis vs. UCF (47 yards), 2018 Chick-fil-A Peach
- Ronney Daniels vs. Michigan (98 yards, 1 TD), 2001 Citrus Herbert Casey vs. Indiana (159 yards), 1990 Peach
- Stacy Danley vs. Syracuse (34 yards), 1988 Sugar

#### RECEIVING YARDS

- Darius Slayton vs. Purdue, 2018 Music City
- Herbert Casey vs. Indiana, 1990 Peach
- Terry Beasley vs. Ole Miss, 1971 Gator 143
- Darvin Adams vs. Northwestern, 2010 Outback 142
- Willie Gosha vs. Army, 1996 Independence
- Lawyer Tillman vs. Syracuse, 1988 Sugar 125
- Karsten Bailey vs. Clemson, 1998 Peach
- Will Hastings vs. UCF, 2018 Chick-fil-A Peach 117
- Emory Blake vs. Virginia, 2011 Chick-fil-A

#### RECEIVING TOUCHDOWNS

- Darius Slayton vs. Purdue, 2018 Music City
- Thom Gossom vs. Missouri, 1973 Sun
- Ed Butler vs. Texas, 1974 Gator
- Greg Taylor vs. Ohio State, 1990 Hall of Fame

#### **SCORING**

- Darius Slayton vs. Purdue (3 TD), 2018 Music City
- JaTarvious Whitlow vs. Purdue (3 TD), 2018 Music City
- Joe Childress vs. Baylor (2 TD, 3 PAT), 1954 Gator
- Carl Stewart (2 TD), 2007 Cotton 12
- Ronnie Brown vs. Wisconsin (2 TD), 2003 Music City 12
- Carnell Williams vs. Wisconsin (2 TD), 2003 Music City 12
- Ronnie Brown vs. Penn State (2 TD), 2002 Capital One
- Stan White vs. Indiana (2 TD), 1990 Peach
- Greg Taylor vs. Ohio State (2 TD), 1990 Hall of Fame
- 12 Ed Butler vs. Texas (2 TD), 1974 Gator
- Thom Gossom vs. Missouri (2 TD), 1973 Sun 12
- Kiehl Frazier vs. Virginia (2 TD), 2011 Chick-fil-A 12
- 12 Onterio McCalebb vs. Virginia (2 TD), 2011 Chick-fil-A
- Tre Mason vs. Missouri (2 TD), 2014 BCS Championship Cameron Artis-Payne vs. Wisconsin (2 TD), 2015 Outback

#### LONGEST FIELD GOAL

- Jaret Holmes vs. Clemson, 1998 Peach
- John Riley vs. Arizona, 1968 Sun
- Daniel Carlson vs. Wisconsin, 2015 Outback

#### LONGEST TOUCHDOWN RUNS

- Tom Bryan vs. Ole Miss, 1965 Liberty
- Fob James vs. Baylor, 1954 Gator
- Billy Hitchcock vs. Villanova, 1937 Bacardi
- Bo Jackson vs. Arkansas, 1984 Liberty Pat Sullivan vs. Ole Miss, 1971 Gator
  - Tre Mason vs. Missouri, 2014 BCS Championship

#### **LONGEST TOUCHDOWN PASSES**

- Jarrett Stidham to Darius Slayton vs. Purdue, 2018 Music City
- Pat Washington to Bo Jackson vs. Texas A&M, 1986 Cotton
- Jarrett Stidham to JaTarvious Whitlow vs. Purdue, 2018 Music City
- 66 Nick Marshall to Ricardo Louis vs. Wisconsin, 2015 Outback
- Loran Carter to Mickey Zofko vs. Arizona, 1968 Sun 65
- Jarrett Stidham to Darius Slayton vs. Purdue, 2018 Music City 52 Nick Marshall to Melvin Ray, 2014 BCS Championship

#### LONGEST INTERCEPTION RETURN FOR A TOUCHDOWN

- Walter McFadden vs. Northwestern, 2010 Outback
- Kevin Porter vs. Arkansas, 1984 Liberty
- Buddy McClinton vs. Arizona, 1968 Sun Big Kat Bryant vs. Purdue, 2018 Music City

#### MOST INTERCEPTIONS

- Buddy McClinton vs. Arizona, 1968 Sun
- Walter McFadden vs. Northwestern, 2010 Outback
- T'Sharvan Bell vs. Northwestern, 2010 Outback Jermaine Whitehead vs. Wisconsin, 2015 Outback

### **Opponent Individual Bowl Records**

#### **Opponent Individual Records**

#### **RUSHING ATTEMPTS**

- 34 Jim Strong, Houston, 1969 Astro-Bluebonnet
- 34 Melvin Gordon, Wisconsin, 2015 Outback
- Anthony Thomas, Michigan, 2001 Capital One
- Brian Calhoun, Wisconsin, 2006 Capital One
- 30 Jack Mildren, Oklahoma, 1972 Sugar
- Ray Bybee, Missouri, 1973 Sun
- Marlon Lucky, Nebraska, 2007 Cotton
- 24 Sammie Smith, Florida State, 1989 Sugar

- 251 Melvin Gordon, Wisconsin, 2015 Outback
- 213 Brian Calhoun, Wisconsin, 2006 Capital One
- 184 Jim Strong, Houston, 1969 Astro-Bluebonnet
- 182 Anthony Thomas, Michigan, 2001 Capital One
- Jack Mildren, Oklahoma, 1972 Sugar
- 141 Bobby Cavazos, Texas Tech, 1954 Gator
- 131 Willie Parker, North Carolina, 2001 Chick-fil-A Peach

#### **MOST RUSHING TOUCHDOWNS**

- 3 Trent Green, Indiana, 1990 Peach
- 3 Jack Mildren, Oklahoma, 1972 Sugar
- Melvin Gordon, Wisconsin, 2015 Outback
- 2 Joe Mixon, Oklahoma, 2017 Sugar
- Anthony Thomas, Michigan, 2001 Capital One
- 2 Bobby Williams, Army, 1996 Independence
- Jim Strong, Houston, 1969 Astro-Bluebonnet
- 2 Bobby Cavazos, Texas Tech, 1954 Gator

#### PASS ATTEMPTS

- 78 Mike Kafka, Northwestern, 2010 Outback
- 41 Michael Rocco, Virginia, 2011 Chick-fil-A
- 40 Darron Thomas, Oregon, 2011 BCS Championship
- Bryan Randall, Virginia Tech, 2005 Sugar
- 38 Doug Flutie, Boston College, 1982 Tangerine
- 37 David Blough, Purdue, 2018 Music City
- Paxton Lynch, Memphis, 2015 Birmingham
- Jameis Winston, Florida State, 2014 BCS Championship
- 35 McKenzie Milton, UCF, 2018 Chick-fil-A Peach
- 34 Brad Taylor, Arkansas, 1984 Liberty

#### PASS COMPLETIONS

- Mike Kafka, Northwestern, 2010 Outback
- 27 Darron Thomas, Oregon, 2011 BCS Championship
- 26 Michael Rocco, Virginia, 2011 Chick-fil-A
- David Blough, Purdue, 2018 Music City
- 22 Doug Flutie, Boston College, 1982 Tangerine
- Bryan Randall, Virginia Tech, 2005 Sugar
- Jameis Winston, Florida State, 2014 BCS Championship
- 19 Baker Mayfield, Oklahoma, 2017 Sugar
- 19 Archie Manning, Ole Miss, 1971 Gator
- 18 Brad Taylor, Arkansas, 1984 Liberty

#### PASSING YARDS

- 532 Mike Kafka, Northwestern, 2010 Outback
- 363 Darron Thomas, Oregon, 2011 BCS Championship
- Michael Rocco, Virginia, 2011 Chick-fil-AJohn Stocco, Wisconsin, 2006 Capital One
- 299 Bryan Randall, Virginia Tech, 2005 Sugar
- 299 Doug Flutie, Boston College, 1982 Tangerine
- Baker Mayfield, Oklahoma, 2017 Sugar
- 294 Drew Henson, Michigan, 2001 Capital One Florida Citrus
- 292 Kevin Murray, Texas A&M, 1986 Cotton

#### MOST TOUCHDOWN PASSES

- 4 Mike Kafka, Northwestern, 2010 Outback
- Wally Richardson, Penn State, 1996 Outback
- 2 by 11 individuals;
  - latest, McKenzie Milton, UCF, 2018 Chick-fil-A Peach

#### RECEPTIONS

- 12 Zeke Markshausen, Northwestern, 2010 Outback
- Rondale Moore, Purdue, 2018 Music City
- Sidney Stewart, Northwestern, 2010 Outback
- 10 Bobby Joe Edmonds, Arkansas, 1984 Liberty
- Jeff Maehl, Oregon, 2011 BCS Championship
- Jim Poole, Ole Miss, 1971 Gator
- Rashad Greene, Florida State, 2014 BCS Championship
- by five individuals; latest Perry Jones, Virginia, 2012 Chick-fil-A

#### RECEIVING YARDS

- 173 Brandon Williams, Wisconsin, 2006 Capital One
- 149 Brian Brennan, Boston College, 1982 Tangerine
- Rashad Greene, Florida State, 2014 BCS Championship
- 136 David Terrell, Michigan, 2001 Florida Citrus
- 133 Jeff Maehl, Oregon, 2011 BCS Championship
- 133 Andrew Brewer, Northwestern, 2010 Outback
- 126 Josh Morgan, Virginia Tech, 2005 Sugar
- 120 Drake Dunsmore, Northwestern, 2010 Outback
- 113 Bobby Engram, Penn State, 1996 Outback
- Jim Poole, Ole Miss, 1971 Gator 111
- Rod Bernstine, Texas A&M, 1986 Cotton
- Jeff Graham, Ohio State, 1990 Hall of Fame
- Kris Burd, Virginia, 2011 Chick-fil-A
- 100 Marquise Walker, Michigan, 2001 Florida Citrus

#### RECEIVING TOUCHDOWNS

- LaMichael James, Oregon, 2011 BCS Championship 2
- Andrew Brewer, Northwestern, 2010 Outback
- Josh Morgan, Virginia Tech, 2005 Sugar
- Bobby Engram, Penn State, 1996 Outback
- John Kelsey, Missouri, 1973 Sun Kris Burd, Virginia, 2011 Chick-fil-A

#### **SCORING**

- 18 Trent Green, Indiana (3 TD), 1990 Peach
- 18 Jack Mildren, Oklahoma (3 TD), 1972 Sugar
- Bobby Cavazos, Texas Tech (3 TD), 1954 Gator
- 18 Melvin Gordon, Wisconsin (3 TD), 2015 Outback
- 14 Bobby Williams, Army (2 TD, 2-pt conversion), 1996 Independence
- 13 Brett Conway, Penn State (3 FG, 4 PAT), 1996 Outback

#### LONGEST FIELD GOAL

- 53 John Carroll, Oklahoma, 1972 Sugar
- Jake Elliott, Memphis, 2015 Birmingham
- David Richardson, Clemson, 1998 Chick-fil-A Peach
- Matthew Wright, UCF, 2018 Chick-fil-A Peach
- Scott Bonnell, Indiana, 1990 Peach
- Johnny Keyes, Ole Miss, 1965 Liberty
- Roberto Aguayo, Florida State, 2014 BCS Championship

#### LONGEST TOUCHDOWN RUNS

- 83 C.J. Spiller, Clemson, 2007 Chick-fil-A
- 68 Dennis Claridge, Nebraska, 1964 Orange
- Ronald Curry, North Carolina, 2001 Chick-fil-A Peach
- Bobby Cavazos, Texas Tech, 1954 Gator
- 53 Melvin Gordon, Wisconsin, 2015 Outback
- L.G. Dupre, Baylor, 1954 Gator
- 33 Brian Calhoun, Wisconsin, 2006 Capital One

#### LONGEST TOUCHDOWN PASSES

- 80 Bryan Randall to Josh Morgan, Virginia Tech, 2005 Sugar
- 66 Mike Kafka to Drake Dunsmore, Northwestern, 2010 Outback
- Jack Kirkpatrick to Paul Erwin, Texas Tech, 1954 Gator
- Mike Kafka to Andrew Brewer, Northwestern, 2010 Outback Chuck Link to John Kelsey, Missouri, 1973 Sun
- Mike Kafka to Andrew Brewer, Northwestern, 2010 Outback
- Archie Manning to Floyd Franks, Ole Miss, 1971 Gator
- 31 Drew Henson to David Terrell, Michigan, 2001 Florida Citrus

### LONGEST INTERCEPTION RETURN FOR A TOUCHDOWN 53 Reggis Ball, Memphis, 2015 Birmingham

- 45 Chequan Burkett, UCF, 2018 Chick-fil-A Peach
- 24 Marcus Cotton, Southern California, 1987 Citrus

### **Auburn Team Bowl Records**

#### **Auburn Team Records**

#### **SCORING**

Most Auburn Points — 63 vs. Purdue, 2018 Music City Most Opponent Points — 43 by Penn State, 1996 Outback Most Points, Both Teams — 77 (AU 63, Purdue 14), 2018 Music City Fewest Points, Both Teams — 6 (AU 6, Mich. State 0), 1938 Orange Largest Margin of Victory, Auburn — 49 points (AU 63, Purdue 14), 2018 Music City

Largest Margin of Defeat, Auburn — 29 points (Houston 36, AU 7), 1969 Astro-Bluebonnet; (Penn State 42, AU 13), 1996 Outback

Most by Auburn — 28 vs. Oregon, 2011 BCS Championship 28 vs. UCF, 2018 Chick-fil-A Peach Most by Opponent — 33 by Northwestern, 2010 Outback Fewest by Auburn — 9 vs. Villanova, 1937 Bacardi Fewest by Opponent — 2 by Michigan State, 1938 Orange

#### **RUSHING**

Most Yards, Auburn — 423 vs. Baylor, 1954 Gator Most Yards, Opponents — 439 by Oklahoma, 1972 Sugar Fewest Yards, Auburn — 1 vs. Houston, 1969 Astro-Bluebonnet Fewest Yards, Opponent — 32 by Michigan State, 1938 Orange

#### **PASSING**

Most Yards, Auburn — 394 vs. Michigan, 2001 Citrus Most Yards, Opponent — 532 by Northwestern, 2010 Outback Fewest Yards, Auburn — 21 vs. Michigan, 1984 Sugar Fewest Yards, Opponent — 11 by Oklahoma, 1972 Sugar Most Attempted, Auburn — 48 vs. Indiana, 1990 Peach Most Attempted, Opponent — 78 by Northwestern, 2010 Outback Fewest Attempted, Auburn — 6 vs. Michigan, 1984 Sugar Fewest Attempted, Opponent — 4 by Oklahoma, 1972 Sugar Most Completed, Auburn — 31 vs. Indiana, 1990 Peach Most Completed, Opponent — 47 by Northwestern, 2010 Outback Fewest Completed, Auburn — 2 vs. Villanova, 1937 Bacardi; 2 vs. Michigan, 1984 Sugar Fewest Completed, Opponent — 1 by Oklahoma, 1972 Sugar

Best Completion Percentage, Auburn (min. 10 att.) — .757 (28-37) vs. Michigan, 2001 Citrus

Best Completion Percentage, Opponent (min. 10 att.) — .714 (15-21) by Michigan, 2001 Citrus

Worst Completion Percentage, Auburn — .167 (2-12) vs. Villanova, 1937 Bacardi

Worst Completion Percentage, Opponent — .222 (2-9) by Michigan State, 1938 Orange

#### TOTAL OFFENSE

Most Yards, Auburn — 586 vs. Purdue, 2018 Music City Most Yards, Opponent — 625 by Northwestern, 2010 Outback Fewest Yards, Auburn — 178 vs. Nebraska, 2007 Cotton Fewest Yards, Opponent — 57 by Michigan State, 1938 Orange

#### TOTAL OFFENSE, BOTH TEAMS

Most Yards — 1,050 in 2010 Outback (Auburn 425, Northwestern 621) Fewest Yards — 334 in 1937 Bacardi (Auburn 181, Villanova 153)

#### **PUNTING**

Best Avg., Auburn — 49.3 (9 punts) vs. North Carolina, 2001 Peach Best Avg., Opponent — 47.3 (6 punts) by Ole Miss, 1971 Gator Worst Avg., Auburn — 23.0 (3 punts) vs. Indiana, 1990 Peach Worst Avg., Opponent — 13.0 (3 punts) by Virginia, 2011 Chick-fil-A Most Punts, Auburn — 10 vs. Michigan State, 1938 Orange Most Punts, Opponent — 12 by Michigan State, 1938 Orange Fewest Punts, Auburn — 1 vs. Purdue, 2018 Music City Fewest Punts, Opponent — 2 by Houston, 1969 Astro-Bluebonnet

Most, Auburn — 7 vs. Texas 1974 Gator Most, Opponent — 5 by Texas, 1974 Gator Most Lost, Auburn — 5 vs. Texas, 1974 Gator 5 vs. Vanderbilt, 1955 Gator Most Lost, Opponent — 4 by Texas, 1974 Gator

#### PENALTY YARDS

Most, Auburn — 84 vs. Southern Cal, 1987 Citrus; 84 vs. Penn State, 2002 Capital One Most, Opponent — 100 by Oklahoma, 2017 Sugar

### 1937 Bacardi Bowl



### Auburn Villanova

January 1, 1937 Cuban National Sports Festival Havana, Cuba

Auburn's bowl history began in 1937 when the Tigers and Villanova tied 7-7 in the Bacardi Bowl, sometimes referred to as the Rhumba Bowl or the Cigar Bowl, the climaxing event of Cuba's annual National Sports Festival.

The game was played in Havana, Cuba, and was the first bowl game to ever be played outside the United States.

An Auburn drive in the first quarter stalled on the 10-yard line where the Wildcats took over on downs. After a Villanova punt, Auburn back Billy Hitchcock broke loose around left end and rambled 40 yards for the Tigers only score. The score at the half was Auburn 7, Villanova 0.

Auburn stopped a Villanova drive on its own 12-yard line during the third quarter but couldn't get field position. Villanova was able to tie the score when they blocked an Auburn quick kick and the ball bounced into the endzone where Wildcat lineman Matthews Kuber fell on it for the score. The PAT tied up the game.

Auburn's return to the States marked an end to more than 11,000 miles of football travel for the 7-2-2 Tigers that finished the season ranked 13th in the nation under coach Jack Meagher.

The game was played in a revolutionary atmosphere. Fulgencio Batista, the dictator who would be overthrown by Fidel Castro 22 years

Auburn	0	7	0	0	_	7
Villanova	0	0	0	7	_	7
AU - Hitchcock 40 i	run (ki	ick), 2	nd			
VU - Kuber recover	ed blo	ocked	kick in	enda	zone, 4	th
			Δ	U		VU
First Downs			-			7
Rushing Yards						129
Passing Yards				29		24
Passing (C-A-I)						2-6-2
Total Offense						153
Punts-Avg						37.0
Fumbles Lost						1
Penalty Yards				20		20
Attendance: 12	,000					

later, had just assumed power. The game was almost canceled because Batista's picture was not in the game program. A quick trip to the printer saved the Bacardi Bowl and allowed Auburn's bowl history to get off to a significant and historical beginning.

### 1938 Orange Bowl



Auburn Michigan State January 1, 1938 Orange Bowl

Southeastern Conference officials lifted a ban which forbade SEC teams to play postseason games in bowls other than the Rose and Sugar Bowls and

allowed Auburn to play Michigan State

A capacity crowd of 19,000 fans watched an aggressive Auburn team defeat the powerful Spartans, 6-0 limiting Michigan State to only two first downs, the first coming late in the third quarter, and 57 total offensive yards, 32 yards rushing and 25 passing. Auburn racked up 233 yards on the ground and 79 through the air for 312 total yards.

in the Orange Bowl.

Auburn's only score was set up by a George Kenmore 60-yard punt return that put the Tigers on the Spartan 36-yard line. On the first play from scrimmage Kenmore passed to Ralph O'Gwynne at the Spartan

two-yard line. On fourth and goal from the one, O'Gwynne circled left end for the only score of the game.

Coach Jack Meagher's Tigers finished the season with a 6-2-3 record.

Auburn Michigan St.	0	6	0	0	Ξ	6 0
AU - O'Gwynne 2 ru	ın (ki	ck fail	ed), 2r	ıd		
			Α	U	ı	MSU
First Downs				12		2
Rushing Yards			19	97		40
Passing Yards				81		25
Passing (C-A-I)						2-9-2
Total Offense .			2	78		65
Punts-Avg			10-32	2.3	12	-40.4
Fumbles/Lost .			0	)/0		0/0
Penalty Yards.				50		40
Attendance: 18,	972					

### 1954 Gator Bowl



Auburn 13 **Texas Tech** 35 January 1, 1954

**Gator Bowl** Jacksonville, Florida

In Auburn's first bowl appearance in 15 years, and first bowl game under Ralph "Shug" Jordan, the Tigers starting offensive backfield included a future Governor of Alabama (Fob James) and a future coach of the University of

Georgia (Vince Dooley), but Texas Tech was not impressed and handed the Tigers a 35-13 defeat.

Dooley guided Auburn to a touchdown the first time they had the ball as the Tigers went 60 yards in 10 plays, with James' 21-yard run being a key play in the drive. Bobby Duke scored from the one. A tough Auburn defense held the Red Raiders, the nation's highest scoring team, to just 11 yards in the first quarter. But it wasn't long before they would get on track.

Texas Tech scored early in the second period on a 30-yard pass

Auburn Texas Tech 0 7 14 14 - 35 AU - Duke 1 run (kick), 1st TT - Cavazos 30 pass from Kirkpatrick (kick), 2nd AU - Dooley 10 run (kick failed), 2nd TT - Erwin 53 pass from Kirkpatrick (kick), 3rd TT - Cavazos 2 run (kick), 3rd TT - Fumble recovered in endzone (kick), 4th TT - Cavazos 59 run (kick), 4th

	AU	TT
First Downs	12	11
Rushing Yards	195	226
Passing Yards	72	145
Passing (C-A-I)	6-16-2	6-12-1
Total Offense	267	371
Punts-Avg	6-30.5	6-33.1
Fumbles Lost	2	0
Penalty Yards	66	83

**RUSHING:** (AU) Dooley 16-56 (TD), James 6-28, Duke 4-37 (TD), Minor 4-32, Hataway 3-16; (TTU) Cavazos 13-141 (3TD), Jones 2-44, Johnson 7-31, Lewis 5-12, Green 1-11.

PASSING: (AU) Dooley 4-8-1, 49, Freeman 2-7-1, 23, Davis 0-1-0, 0; *(TTU)* Kirkpatrick 3-4-0, 95, Johnson 1-2-0, 6, Hill 1-1-0, 31, Lewis 1-1-0, 13. RECEIVING: (AU) N/A.

Attendance: 28.641

### 1954 Gator Bowl



33 **Auburn Baylor** 13 December 31, 1954

**Gator Bowl** Jacksonville, Florida

Auburn became the first team to play in the same bowl game twice in the same year when they defeated Baylor 33-13 in the 1954 Gator Bowl. The Tigers had met Texas Tech in the Jan. 1, 1954, Gator Bowl, but then Gator Bowl

officials decided to move the game away from New Year's Day.

Baylor fumbled the opening kickoff, Auburn recovered and five plays later "Joltin Joe" Childress scored the first Auburn touchdown.

Baylor came back with a nine-play, 63-yard drive to tie the score at 7-7 at the end of the first quarter.

Auburn's two possessions of the second quarter resulted in a pair of touchdowns, a 43-yard run by Fob James and a four-yard Bobby Freeman to Jimmy Long pass which capped a 92-yard drive. Auburn led at the half, 21-7.

The Tigers scored twice in the second half, sandwiching their scores around a five-play, 66-yard drive by the Bears. Childress capped an

87-yard Auburn drive with a three-yard run, and the Tigers ended the scoring with a threeplay 67-yard drive to win going away, 33-13.

Childress was the game's MVP with 134 yards on 20 car-

Auburn finished the season with an 8-3 record under Coach Ralph "Shug" Jordan.

ccona perioa on a 30-yara pass
from Jack Kirkpatrick to Bobby
Cavazos. Auburn came back
after an intercepted pass, and
Dooley scored on a 10-yard run
to end the drive. The Tigers led
13-7 at halftime, but it was all
downhill from there.

Texas Tech scored the first two times they had the ball in the second half, once after blocking an Auburn punt, to lead at the end of three quarters, 21-13. Two touchdowns on two possessions in the fourth quarter made the final score read Texas Tech 35, Auburn 13.

BU - Saage 1 run (kick), 1st AU - James 43 run (kick), 2nd AU - Long 4 pass from Freeman (kick), 2nd AU - Childress 3 run (kick failed), 3rd BU - Dupre 38 run (kick blocked), 3rd AU - Freeman 5 run (kick failed), 3rd						
	AU	BU				
First Downs	25	16				
Rushing Yards		105				
Passing Yards	53	134				
Passing (C-A-I)	. 3-7-1	10-18-0				
Total Offense	476	239				
Punts-Avg	2-41.0	3-42.0				
Fumbles Lost	2	4				
Penalty Yards	52	25				
RUSHING: (AU) Childress 20-134 (2TD), Freeman 12-80 (TD), Middleton 12-60, James 6-71 (TD); (BU) N/A.  PASSING: (AU) Freeman 3-7-1, 53 (TD); (BU) N/A.  RECEIVING: (AU) Hall 1-33, Pyborn 1-16, Long 1-4 (TD); (BU) N/A.						
Attendance: 28,426						

7 14 12 0 — 33

7 0 6 0 — 13

#### Did You Know?

Baylor

AU - Childress 7 run (kick), 1st

Auburn has played two bowl games in one calendar year 10 times. They are:

1954: Gator Bowl, Jan. 1 vs. Texas Tech and the Gator Bowl, Dec. 31 against Baylor.

1972: Sugar Bowl, Jan. 1 vs. Oklahoma and the Gator Bowl, Dec. 30 vs. Colorado

1984: Sugar Bowl, Jan. 2 vs. Michigan and the Liberty Bowl, Dec. 27 vs. Arkansas.

1990: Hall of Fame Bowl, Jan. 1 vs. Ohio State and the Peach Bowl, Dec. 29 vs. Indiana.

1996: Outback Bowl, Jan. 1 vs. Penn State and the Independence Bowl, Dec. 31 vs. Army.

2001: Citrus Bowl, Jan. 1 vs. Michigan and the Peach Bowl, Dec. 31 vs. North Carolina.

2003: Capital One Bowl, Jan. 1 vs. Penn State and the Music City Bowl, Dec. 31 vs. Wisconsin

2007: Cotton Bowl, Jan. 1 vs. Nebraska and the Chick-fil-A Bowl, Dec. 31 vs. Clemson

2011: BCS National Championship Game, Jan. 10 vs. Oregon and the Chick-fil-A Bowl, Dec. 31 vs. Virginia

2015: Outback Bowl, Jan. 1 vs. Wisconsin and the Birmingham Bowl, Dec. 30 vs. Memphis

### 1955 Gator Bowl



**Auburn** 13 **Vanderbilt** 25 December 31, 1955 **Gator Bowl** Jacksonville, Florida

It was Auburn's third straight trip to the Gator Bowl and Vanderbilt's first bowl game ever, and that might tell the story of Auburn's 25-13 upset loss to the Commodores.

Vanderbilt scored first on a seven-

yard Don Orr to Joe Stephenson pass which was set up by a Howell Tubbs fumble, the first of three for him that day, which gave the Commodores the ball on the Tigers' 39-yard line. Auburn scored early in the second quarter, driving 72 yards for the TD. Tubbs passed to Fob James for 38 yards and the touchdown. Vanderbilt scored quickly, going 76 yards in four plays as Orr scored from the three-yard line. The extra point was not good and the Commodores led at the half, 13-7.

Another Tubbs fumble set up Vanderbilt's first scoring drive of the second half. Recovering at the Auburn 45-yard line, Vanderbilt took eight plays to score with Phil King going over from the one, giving Vanderbilt a 19-7 lead. A poor punt and a 15-yard penalty gave the Commodores the ball on the Auburn 26-yard line after the Tigers were unable to move. On the first play of the fourth quarter, Charlie Horton scored from the Auburn one to give Vanderbilt a 25-7 lead. Auburn finished the scoring with a seven-yard Jimmy Cook to Red Phillips pass at the end of a six-play, 66-yard drive to make the final score 25-13.

Auburn fumbled five times with Vanderbilt recovering all five to

nubum	umin	rcu	11 / C		iiics	WILLI	variation recovering an live to
Auburn /anderbilt	_	-	_	_	_		set up the Tigers' most disap- pointing loss of the 1955 cam- paign. The Tigers finished with
/U - Stephenson IU - James 38 p /U - Orr 3 run (k	ass from	1 Tubb	s (kick				an 8-2-1 record.  Joe Childress was voted


zoted Auburn's outstanding player.

Auburn Vanderbilt	0 7	7 6	0 6	6	=	13 25
VU - Stephenson 7 AU - James 38 pas VU - Orr 3 run (kick VU - King 1 run (kick VU - Horton 1 run ( AU - Phillips 4 pass	s fror faile ck fail kick b	n Tub d), 2n ed), 3 olocke	bs (kicl d rd d), 4th	k), 2n	id	
			Δ	U		VU
First Downs						15
Rushing Yards						177
Passing Yards						94
Passing (C-A-I)						5-8-0
Total Offense						271
Punts-Avg						4-32.0
Fumbles Lost						1
Penalty Yards						54
RUSHING: ( James 9-43 (TD), h 13-57 (TD), Orr 1 Morgan 1-6, Scalen PASSING: ( 3-3-0, 41 (TD), Bu (TD), Sturm 1-2-0:	Hoppe 0-43 1-3, (AU) rbank	e 6-33 (TD), Jakale Tubb	, Cook Hunt ey 1-(- s 4-9-0	2-6; 6-39, 1), Pe	( <i>VU</i> ) King Poy 2	Horton 10-33, 2-(-3), .

RECEIVING: (AU) James 2-51 (TD), Elliott 2-41, Phillips 2-28 (TD), Childress 1-22; (VU) Scalen 2-44, Stephenson 2-23, Brown 1-27

Attendance: 32,175

### 1964 Orange Bowl



Auburn 7 Nebraska 13 January 1, 1964 **Orange Bowl** Miami, Florida

A trip to the Orange Bowl capped near perfect season for the Auburn Tigers. Coach "Shug" Jordan led his Tigers to a 9-1 record with a rugged defense and an option offense featuring All-America quarterback Jimmy Sidle

and halfback Tucker Frederickson. Auburn had defeated Alabama 10-8 to earn the chance to play the Big Eight powerhouse Nebraska Cornhuskers.

Auburn found itself in the hole on the second play from scrimmage as Nebraska quarterback Dennis Claridge sneaked off right guard for a 68-yard touchdown gallop that left Auburn trailing 7-0 before most of the fans were seated. Two Dave Theissen field goals gave the Cornhuskers a 13-0 lead with over 10 minutes remaining in the first half. That is the lead the Nebraska team took in the locker room.

The "Jekyll and Hyde" Auburn team was as dominating in the second half as they were inept in the first half. Sidle led the resurgence of the Tigers by capping off their only scoring drive with a 13-yard run in the third quarter. With only 1:30 left in the game, the Tigers were on the Nebraska 10-yard line. But a costly motion penalty and an incomplete fourth down desperation pass sealed the Cornhusker victory.

						_
Auburn Nebraska	0 10	0 3	7 0	0	_	7 13
NU - Claridge 68 NU - Theisen 31 NU - Theisen 36 AU - Sidle 13 run	FG, 5:2 FG, 13:	6, 1st 05, 2n	ıd			
			Α	U		NU
First Downs .				17		11
Rushing Yard	ds		1:	26		204
Passing Yard	ls		1	57		30
Passing (C-A						4-9-0
Total Offense			2	33		234
Punts-Avg			. 6-35	.2		7-38.3
Fumbles/Los	t		3	/1		2/1
Penalty Yards	s			39		65
RUSHING: Frederickson 3-4						

PASSING: (AU) Sidle 12-25, 141, Rose 2-2, 16 RECEIVING: (AU) Simpson 4-39, Rose 3-37, Waid

Attendance: 72 647

Auburn dominated in the second half, combining for 110 rushing yards and 101 passing yards while limiting Nebraska to 43 yards on the ground and nine in the air.

Sidle finished the day with 96 yards rushing on 21 carries.

### 1965 Liberty Bowl



Auburn 7 Ole Miss 13 December 18, 1965 **Liberty Bowl Memorial Stadium** Memphis, Tennessee

It was the Seventh Annual Liberty Bowl, but the first to be played in the present site of Memphis, Tenn., that saw the Ole Miss Rebels hold off a gallant Auburn comeback to win 13-7.

Ole Miss got the scoring started

when Johnny Keyes connected on a 42-yard field goal in the first period. Auburn marched right back and scored when fullback Tom Bryan broke off left tackle and raced 44 yards for the touchdown. The score at halftime was Auburn 7, Ole Miss 3.

The Rebels took the opening kickoff and ran off nine consecutive rushing plays to march to the Tiger six-yard line. From there reserve quarterback Joe Graves went to the air and found wingback Doug Cunningham for a six-yard touchdown pass. The extra point gave Ole Miss a 10-7 lead. Keyes added another field goal to complete the scoring but not the action. Auburn marched deep into Rebel territory. But, with only seconds remaining, the Tigers' desperation fourth down pass fell incomplete, preserving the win for the Rebels.

Auburn Ole Miss	0	7	0 7	0 3	=	7 13		
OM - Keyes 42 FG, 2nd AU - Bryan 44 run (Lewis kick), 6:58, 2nd OM - Cunningham 6 pass from Graves (Keyes kick), 3rd OM - Keyes 30 FG, 11:55, 4th								
			А	ш		ОМ		
First Downs						12		
Rushing Yards						189		
Passing Yards						24		
Passing (C-A-					_	1-12-0		
Total Offense						213		
Punts-Avg					9	9-34.8		
Fumbles/Lost						0/0		
Penalty-Yards						5-25		
RUSHING: (AU) Bryan 19-111 1 TD; (OM) Dennis 15-75, Heidel 16-72, Wade 13-43.  PASSING: (AU) Bowden 11-24-1-112; (OM) Graves 2-10-0-15 1 TD, Heidel 2-2-0-9.  RECEIVING: (AU) Hardy 4-46, Bryan 3-23; (OM) Matthews 2-9.								
Attendance: 38	3,607							

Auburn's Bryan was selected as the game's Most Valuable Player and the Outstanding Back. He finished with 111 rushing yards on 19 carries. Tiger back Robert Fulghum was selected as the Outstanding Defensive Back. Coach "Shug" Jordan's team finished with a 5-5-1 record.

### 1968 Sun Bowl



#### **Auburn** 34 Arizona 10

December 28, 1968 **Sun Bowl Stadium** El Paso, Texas

The Tigers broke open a 10-10 halftime deadlock and exploded to a 31st Annual Sun Bowl win in El Paso, Texas.

Auburn jumped to a 10-0 lead early in the game behind a 65-yard scoring pass from quarterback Loran Carter to

halfback Mickey Zofko and a 52-yard field goal by John Riley. Arizona came back with a touchdown pass and field goal of their own to tie the score as the players headed for the locker room at the half.

Auburn reserve quarterback Tommy Traylor scampered nine yards to open the second half scoring for the Tigers on their first possession of the half. Two plays later, Buddy McClinton picked off an errant Wildcat pass, one of three interceptions for McClinton, and raced 32 yards for another Auburn score. Riley added another field goal and

Arizona	_		0	_		10
Auburn	10	U	14	10	_	34
AU - Riley 52 F	G 2·19	1st				
AU - Zofko 65 r			er (Rile	ey kick	), 0:17	7, 1st
UA - Hurley 37	FG, 7:5	1, 2nd	`	•	,.	
UA - Aranson 1	2 pass f	rom Le	e (Hu	rley ki	ck), 0:	54, 2nd
AU - Traylor 9 r						
AU - McClinton	31 inter	ceptio	n retur	n (Rile	y kick	),
2:51, 3rd	40	, ,		D., .		
AU - Christian 4 14:19, 4th	12 pass 1	rom C	arter (	Riley I	KICK),	
AU - Riley 41 F	G 11·14	L 4th				
7.0 1.1.0y 411	0, 11.17	,				
			ι	JA		AU
First Downs				.16		12
Rushing Ya						147
Passing Yar						156
Passing (C-						7-28-3
Total Offens						303
Punts-Ava			11-3	43		7-26 4

	JA AU
First Downs	.16 12
Rushing Yards	.70 147
Passing Yards	164 156
Passing (C-A-I) 13-4	4-8 7-28-3
Total Offense	234 303
Punts-Avg	4.3 7-26.4
Fumbles/Lost	2/1 3/2
Penalty-Yards 4	-38 4-36

**RUSHING:** *(UA)* Fuimaono 18-48, Hustead 16-35, Gardin 1-22, Lee 2-(-15), Driscoll 8-(-20); *(AU)* 16-35, Gardin 1-22, Lee 2-[-15], Driscoii 6-[-20]; (AU) Hurston 14-49, Currier 11-29, Zofko 9-26, Traylor 4-20, Carter 7-14, Ellis 3-8, Clark 4-1, Crawford 2-0. PASSING: (UA) Lee 6-24-6-89 1 TD, Driscoil 7-20-2-75; (AU) Carter 7-28-3-156 2 TD.

RECEIVING: (UA) Gardin 5-74, Sherwood 2-40, Coddington 2-32, Fuimaono 2-4, Aranson 1-12 1 TD, Mitchell 1-2; (AU) Christian 3-62 1 TD, Zofko 1-65 1

Attendance: 32 302

Carter flipped a 43-yard touchdown pass to Tim Christian to complete the Tiger scoring.

The game's oddest play occurred when Auburn punter Connie Frederick had a punt blocked by Arizona. The Wildcats almost recovered the loose ball for a touchdown but Frederick managed to get to the ball first and was able to punt the ball a second time.

Auburn's defense combined for a Sun Bowl record of eight interceptions.

McClinton was named the game's Most Valuable Player while teammate David Campbell was named Most Valuable Lineman from his defensive tackle position.

### 1969 Astro-Bluebonnet Bowl



#### 7 **Auburn** 36 Houston December 31, 1969

Astrodome Houston, Texas

Auburn played its first football game indoors losing to Houston 36-7 in the Astro-Bluebonnet Bowl.

Houston executed its veer offense to perfection and executed Auburn in the process. Behind the leadership of

sophomore quarterback Gary Mullins, the Cougars piled up Astro-Bluebonnet records for rushing yards with 376 and total yards with 516.

Auburn's Terry Beasley, just a sophomore, fumbled the ball away at the Tiger 29-vard line on the opening kickoff. The Cougars covered those 29 yards in seven plays with Mullins sneaking over from the one-yard line.

Later, Houston capped an 80-yard drive with a Carlos Lopez 27-yard field goal to take a 10-0 lead early in the second quarter. A bowl record 57-yard punt by Auburn's Connie Frederick put Houston back at its own 16-yard line, but the Cougars stormed away with an 84-yard, five-play drive. Strong went 74 yards on the first play of the drive and scored the touchdown on fourth and goal from the one.

Auburn mounted its only scoring drive of the game, going 67 yards in five short plays in the second quarter. A 36-yard halfback pass from Mickey Zofko to Frederick finished the drive. The Tigers seemed to take the momentum into the locker room after blocking a Cougar 25-yard field goal attempt late in the quarter.

,	0					
Auburn Houston	0 7	7 9	_	0 14		7 36
UH - Mullins 1 r UH - Lopez 27 l UH - Strong 1 r AU - Frederick 3 UH - Heiskell 16 UH - Strong 12 UH - Mazsiek 20	FG, 2nd un (kick fa 36 pass fr 3 run (pas run (kick)	ailed), rom Zo ss faile , 4th	ofko (l ed), 3r	ď		
			A	λU		UH
First Downs				.14		25
Rushing Yar	rds			1		376
Passing Yar						140
Passing (C-/					10	)-19-2
	e		- 1			516
Total Offens						
Punts-Avg.			. 6-3	6.8	:	2-42.5
			. 6-3	6.8	:	

PASSING: (UH) Mullins 9-17-2-120 1TD, Clark 1-2-0-20 0 TD; (AU) Sullivan 10-30-1-132 0 TD, Zofko 1-1-0-36 1 TD, Traylor 2-5-0-20, Eisenacker 0-1-1-0.

**RECEIVING:** (*UH*) Wright 4-62, Thomas 2-35, Odoms 2-19, Mozisek 1-20 1 TD, Achey 1-4; (*AU*) Beasley 6-76, Fredericks 3-59 1 TD, Clark 2-25,

Schmalz 1-17, Ross 1-11

Attendance: 55, 203

But Houston took command early in the second half. After receiving the second half kickoff, the Cougars marched 73 yards in eight rushing plays and scored when Ted Heiskell cracked over from the one vard line. The twopoint conversion attempt failed and Houston led 22-7. Auburn drove to the Houston 28-yard line before a Rat Riley 45-yard field goal was blocked. Auburn never recovered.

### 1971 Gator Bowl



Ole Miss Auburn January 2, 1971 28

35

**Gator Bowl** Jacksonville, Florida

This game was billed as the "Battle of the Quarterbacks," and it was that and more. Auburn had Pat Sullivan, heir apparent to the Heisman Trophy the next year, and Ole Miss had Archie Manning, one of the top QBs in SEC his-

Auburn started off quickly as it was the familiar combination of Sullivan to Terry Beasley for a 13-yard scoring strike with just over three minutes gone in the game. Auburn scored twice more before Ole Miss could retaliate. Sullivan connected with Alvin Bresler for an eight-yard touchdown pass. On the first play from scrimmage after the kickoff, Auburn recovered a Rebel fumble and went up 21 points as Sullivan executed the quarterback draw for 37 yards and a touchdown.

Manning led a Rebel comeback by directing his team to a 79-yard, 10-play drive capping it off with a one-yard run. Manning later connected with Floyd Franks on a 34-yard touchdown pass to cut Auburn's lead to 21-14 at the half.

A 42-yard, Sullivan-to-Beasley pass set up Auburn's first score in

Ole Miss	0	14	7	7	_	28	
Auburn	14	7	14	0	_	35	
AU - Beasley 13 1st	pass fr	om Su	ıllivan (	Jett k	ick), 1	1:37,	
AU - Bresler 8 pa AU - Sullivan 37 OM - Manning 1	run (Je	tt kick	), 14:̀07	7, 2nd	ľ	6, 1st	
OM - Franks 34   3:47, 2nd	oass fro	om Ma	inning (	Poole	e kick),		
AU - Zofko 6 run	(Jett ki	ick), 9:	24, 3rd	ł			
OM - Poole 23 pa 4:49, 3rd	ass fror	m Chu	mbler (	Poole	kick),		
AU - Willingham OM - Chumbler 1						3rd	

	OM AU
First Downs	21 23
Rushing Yards	.209 208
Passing Yards	.256 351
Passing (C-A-I) 23-	-39-1 27-44-1
Total Offense	.465 559
Punts-Avg 6-	-47.3 4-40.5
Fumbles/Lost	. 3/2 5/3
Penalty-Yards	2-13 6-63

**RUSHING:** (OM) Manning 11-95 1 TD, Ainsworth 11-68, Porter 6-31, Reed 4-16, Knight 1-5, Havard 1-0, Chumbler 4-(-6); (AU) Clark 14-108, Sullivan 10-35,

Zofko 11-23, Unger 2-34, Lowry 2-4, Beasley 1-4.

PASSING: (OM) Manning 19-28-1-180 1 TD,
Chumbler 4-11-0-76 1 TD; (AU) Sullivan 27-43-1-351 2 TD. Zofko 0-1-0 0

RECEIVING: (OM) Poole 9-111 1 TD, Franks 7-78 1 TD, Studdard 4-48, Ainsworth 3-19; (AU) Beasley 8-143 1 TD, Clark 7-23, Bresler 4-102 TD, Ross 4-37, Zofko 2-16, Lowry 1-25, Schmalz 1-5.

Attendance: 71.136

the second half, as Mickey Zofko hit off right tackle for a six yard touchdown run early in the third quarter. Manning led his team back again with a 42-yard run to put the Rebels at the Auburn 23-yard line.

Auburn's final score came on a Larry Willingham 55-yard punt return with only nine seconds remaining in the third quarter, to take the Tigers to a 35-21 advantage.

Manning was again the key to the Rebels' final score as he scrambled for a 37-yard gain to the Auburn 34. From there Chumbler went over from the one to cut the Tigers' lead to seven.

### 1972 Sugar Bowl



#### **Auburn** 22 40 Oklahoma

January 1, 1972 **Tulane Stadium** 

New Orleans, Louisiana

The game was not as close as the score indicated and the score was bad enough. Auburn's long-dreamedof, much-hoped-for trip to the Sugar Bowl turned into a nightmare as the Oklahoma Sooners, capitalizing on

three first half turnovers, executed their wishbone offense to perfection in building up a 31-0 halftime lead before cruising back to Norman with a 40-22 win.

The Sooners took the opening kickoff 77 yards in 13 plays and ran off over six minutes on the clock as they scored their first touchdown of the day on a Leon Crosswhite four-yard run, giving Oklahoma a quick 6-0 lead. The option was working to perfection five minutes later as quarterback Jack Mildren kept the ball for a five-yard touchdown run. A 71-yard punt return for a touchdown by Joe Wylie following Auburn's next possession opened the flood gates. Mildren scored twice more before the half on runs of four and seven yards to complete the first half whitewash and head into the locker room with a 31-0 lead.

After a 53-yard field goal by the Sooners, Auburn finally got on the scoreboard when Harry Unger dove over right guard from the one yard line. Oklahoma again scored on the option, this time Greg Pruitt sweeping around the left side from two yards out to make the

score 40-7.

Two Oklahoma fumbles set up the Tigers' last two scores as Sullivan connected with Sandy Cannon for an 11 yard touchdown pass and Unger again dove over from the one yard line. Final score, Oklahoma 40 -Auburn 22.

Auburn	0	0	7	15	_	22
OU - Crosswhite 4 OU - Mildren 5 run OU - Wylie 71 punt OU - Mildren 4 run OU - Mildren 7 run OU - Carroll 53 FG AU - Unger 1 run (k AU - Cannon 11 pa AU - Unger 1 run (k	return (run f (pass , 8:57 lett kind ick fai ss fro	oll kick n (pas ailed), failed , 3rd ck), 7: led), 9 m Sull	s), 3:0 s faile 3:28, ), 0:4 54, 3: 54, 3: livan	95, 1st ed), 1:5 , 2nd 7, 2nd rd 4th (Jett k	55, 1st	
First Downs			4	139 .11 4-0 450 5.4 5/2		40 250 0-45-2 290 5-45.2 4/1 0-0
RUSHING: 18-95 1 TD, Cross 6-27, Wylie 5-25, M 2-(-8); (AU) Unger Sullivan 3-(-18). PASSING: Sullivan 20-44-1-25	white larsha 6-38	17-78 all 2-16 2 TD,	, 1 Ti 8, Sto Lowi	D, Bel okely 2 ry 5-12 1-4-	I 5-37, !-18, H !, Henl 0-11;	Welch larrison

RECEIVING: (OU) Chandler 1-11; (AU)

Beasley 6-117, Unger 5-36, Schmalz 3-52, Henley 3-28,

Cannon 1-11 1 TD, Lowry 1-6, Robinette 1-0.

Attendance: 84.031

Oklahoma 19 12 3 6 — 40

### 1972 Gator Bowl



#### Auburn Colorado

24 3

December 30, 1972 **Gator Bowl** Jacksonville, Florida

No one gave Auburn much of a chance in this, the 28th Annual Gator Bowl Classic. The Colorado Buffaloes were bigger, stronger and said to be quicker and meaner. Auburn lost its starting quarterback Randy Walls to a

knee injury at the start of the bowl practice and had to bring on virtually unknown and untested Wade Whatley to lead the offense. Those experts who didn't think Auburn had a chance just didn't know these Tigers. The Tigers were predicted to finish with a 2-9 record against the nation's toughest schedule. Instead they finished with a 10-1 record and earned the nickname "The Amazin's" because they never seemed to know the odds and they never admitted defeat. The Tigers defeated No. 2 ranked and unbeaten Alabama 17-16 after blocking two consecutive punts for touchdowns in the final minutes of the game. Coach "Shug" Jordan called "The Amazin's" his favorite team.

Gardner Jett opened the Tiger scoring in the Gator Bowl with a 27-yard field goal early in the second quarter of action. A Colorado fumble on the ensuing possession gave the ball to the Tigers on the Buffalo 16-yard line. Five plays later, Whatley slid over from the one for Auburn's first touchdown.

Auburn's second touchdown of the game came with just over six minutes to play in third quarter when the Tigers executed the halfback pass to perfection. Mike Fuller received the pitch from Whatley and connected with Rob Spivey for a 22-yard score capping a six-play,

56-yard drive. Colorado scored its only points of the game on a 33-yard Fred Lima field goal with 7:30 left to play in the game, which ended an 80-yard 14-play

The Tigers retaliated with a fake field goal that resulted in Auburn's final score. Holder Dave Beck took the snap, straightened up and threw to Dan Nugent for a 16-yard touchdown with one minute left to play to make the final score.

Colorado Auburn	0	0 10	0 7	3 7	Ξ	24
AU - Jett 52 FG, 1 AU - Whatley 1 ru AU - Spivey 22 pa CU - Lima 33 FG, AU - Nugent 16 pa	n (Jet ss fro 7:31,	t kick), m Fulle 4th	er (Jett	kick)		
			_			۸.

CU	AU
First Downs	13
Rushing Yards	153
Passing Yards204	80
Passing (C-A-I) 20-33-2	5-8-0
Total Offense267	233
Punts-Avg 5-39.8	7-40.7
Fumbles/Lost	3/1
Penalty-Yards 5-47	4-30
Time of Possession 25:05	34:55

RUSHING: (CU) Matthews 8-34, Davis 14-12, Johnson 6-10, Campbell 1-7; *(AU)* R.Fuller 12-72, Linderman 15-37, Henley 18-24, Whatley 13-20 1 TD. **PASSING:** *(CU)* Johnson 17-29-2-169, Duenas

3-4-0-35; (AU) Whatley 3-6-0-42, M.Fuller 1-1-0-22 1 TD. Beck 1-1-0-16 1 TD.

RECEIVING: (CU) Davis 7-10, Cain 4-45, Keyworth 3-55, Elwood 3-49, Collier 2-43, Campbell 1-2; (AU) Spivey 1-22 1 TD, Cannon 1-17, Nugent 1-16 1 TD, Henley 1-13, Gates 1-12.

Attendance: 71,114

### 1973 Sun Bowl



#### Auburn 17 Missouri 34 December 29, 1973

Sun Bowl
El Paso, Texas

Missouri's defense kept Auburn's offense off balance from the opening kickoff and stormed away with a 34-17 win in the 39th Annual Sun Bowl.

Auburn was able to score first following a Missouri fumble which

Auburn's Rusty Deen recovered at the Missouri 49. Auburn's seven play drive could only muster 30 yards and the Tigers settled for a 35-yard Roger Pruett field goal.

After an exchange of punts, Missouri recovered an Auburn fumble at the AU 35-yard line. One play later, Missouri had the lead as quarterback Chuck Link passed to John Kelsey for the TD.

Missouri scored again one minute later following another Auburn fumble. Ray Bybee scored on a two-yard run capping a three-play, 24-yard drive.

Missouri continued to move the ball, scoring on a 10 play 48-yard drive, with Ray Smith connecting with Kelsey from two yards for his

second touchdown, and a 21-3 Missouri lead.

With 3:08 to play in the first

half, Auburn started on its only

real offensive threat of the game.

Quarterback Phil Gargis passed

to Thomas Gossom from 17

yards out. Only eight seconds

remained in the half and Auburn

Missouri's John Moseley took

the ball 84 yards for the touch-

down. Missouri went to the

locker room with a comfortable

ond half scoring on a five-play,

33-yard drive that began after

recovering an Auburn fumble.

Smith found Jim Sharp in the

corner of the endzone on a

14-yard scoring strike to make

Missouri's lead 34-10.

Missouri opened the sec-

On the ensuing kickoff,

had cut the lead to 21-10.

## Auburn 0 10 7 0 — 17 Missouri 0 28 6 0 — 34 AU - Pruett 35 FG, 13:39, 2nd MU - Kelsey 35 pass from Link (Hill kick), 10:14, 2nd MU - Bybee 2 run (Hill kick), 9:16, 2nd MU - Kelsey 2 pass from Smith (Hill kick), 3:08, 2nd AU - Gossom 17 pass from Gargis (Pruett kick), 0:08, 2nd

MU - Moseley 84 kickoff return (Hill kick), 0:00, 2nd MU - Sharp 15 pass from Smith (kick failed), 4:11, 3rd AU - Gossom 32 pass from Gargis (Pruett kick),

AU - Gossom 32 pass from Gargis (Pruett kick), 0:34, 3rd

AU	MU
First Downs	20
Rushing Yards	295
Passing Yards120	95
Passing (C-A-I) 7-15-1	7-14-1
Total Offense233	390
Punts-Avg 6-45.7	6-37.0
Fumbles/Lost5/4	4/1
Penalty-Yards 1-5	2-29

RUSHING: (AU) McIntyre 10-46, Neel 7-26, Fuller 5-11, Linderman 3-9, Harbuck 2-9, Gargis 8-6, Ward 1-5, Whatley 5-1; (MU) Bybee 27-127 1 TD, Reamon 23-110, Moss 6-23, Smith 5-18, Muse 1-16, Kelsey 2-14, Mulkey 3-4, Cook 1-2.

**PASSING:** (AU) Gargis 7-15-1-120 2 TD; (MU) Smith 7-12-0-60 2 TD, Link 1-2-1-35 1 TD.

**RECEIVING:** *(AU)* Spivey 3-56, Gossom 2-39 2 TD, Arnold 1-10, McIntyre 1-5; *(MU)* Kelsey 2-37 2 TD, Sharp 2-26 1 TD, Reamon 2-22, Bybee 2-11.

Attendance: 30,127

# GO BALL ON OTR.

### 1974 Gator Bowl

Texas 3
Auburn 27
December 30, 1974
Gator Bowl
Jacksonville, Florida

The Auburn Tigers made their sixth Gator Bowl appearance, and their third in five years, a success when they defeated the Darrell Royal-coached Texas Longhorns 27-3. Had not Auburn fumbled seven times, a bowl record, the

score might have been even more embarrassing as the Tigers dominated from the opening kickoff.

The Tigers stopped the Longhorns on the Texas four-yard line following the opening kickoff and Texas never seemed to recover. Auburn got its first chance with the ball at its 40-yard line and promptly drove 60 yards for its first touchdown. The drive was capped when quarterback Phil Gargis connected with Ed Butler for a seven-yard score.

A Longhorn fumble gave the Tigers the ball at the Texas 27. Two Mitzi Jackson runs covered the distance to the endzone as Auburn went up 14-0 with only nine minutes gone in the game.

Texas started a drive on its own 23-yard line. The Longhorns moved the ball to the Auburn 18-yard line, behind the running of freshman running back, Earl Campbell, before the drive sputtered. The Longhorns settled for a Billy Scott 35-yard field goal with 1:00 left

Texas 3 0 0 0 — 3
Auburn 14 2 0 11 — 27

AU - Butler 7 pass from Gargis (Wilson kick), 8:08, 1st

AU - Jackson 2 run (Wilson kick), 6:25, 1st UT - Schott 35 FG, 0:59, 1st

AU - Safety, punt blocked through endzone, 6:38, 2nd AU - Butler 14 pass from Gargis (Gargis pass to Nugent), 5:34, 4th

AU - Wilson 28 FG, 0:09, 4th

UI	AU
First Downs	19
Rushing Yards	256
Passing Yards98	70
Passing (C-A-I) 10-21-3	7-13-2
Total Offense301	326
Punts-Avg 4-28.8	2-45.5
Fumbles/Lost5/4	7/5
Penalty-Yards 5-37	6-70
Time of Possession 28:06	31:54

RUSHING: (UT) Campbell 23-91, Akins 11-40, Wyatt 5-33, Clayburn 5-21, Ingram 1-13, Walker 1-3, Pressley 3-2; (AU) McIntyre 19-89, Jackson 10-64 1 TD, Gargis 14-51, Neel 6-24, Burks 4-16, Henley 1-5, Gates 1-4, Harbuck 1-3, Ward 1-2, Vacarella 3-{-2}.

PASSING: (UT) Akins 9-16-1-70, Pressley 1-5-2-28; (AU) Gargis 6-11-2-60 2 TD, Vacarella 1-1-0-10, Neel (1-1-0-0)

RECEIVING: (UT) Clayburn 3-16, Ingram 2-19, Padgett 2-15, Thompson 1-28, Samford 1-14, Wyatt 1-8; (AU) Nugent 2-22, Butler 2-21 2 TD, Neel 1-15, Henley 1-10, Gossom 1-2.

Attendance: 63,811

to play in the first quarter and Auburn led 14-3.

When Texas tried to punt the ball away from inside its own 10-yard line, Auburn's Jim McKinney blocked the punt out of the endzone for a safety.

Auburn scored its final points in the fourth quarter. Gargis passed to Butler for 14 yards and a touchdown for one score. The Tiger 29-yard drive was set up by a Mike Fuller interception of a Texas pass. Gargis passed to Dan Nugent for the two-point conversion. Chris Wilson kicked a 28 yard field goal with 0:09 showing on the game clock.

### 1982 Tangerine Bowl



Boston College 26 Auburn 33

December 18, 1982 Tangerine Bowl Orlando, Florida

The Auburn Tigers, 8-3 on the year and yearning for national recognition, defeated Boston College 33-26 before a sellout crowd of 51,296 in the Tangerine Bowl.

game's most valuable defensive

as well as air. Ten Auburn backs

carried the football, with James'

101 yards and Bo Jackson's two

touchdowns leading the way.

In all, Auburn gained 490 yards

against BC; 313 rushing, 177

and stretched the lead to 33-10

before Boston College mount-

ed a comeback against Auburn

reserves. The Eagles scored on

the last play of the game for the

Auburn led 23-10 at the half

The Tigers traveled by land

The Tigers faced one of the nation's best passers in BC quarterback Doug Flutie, but in the end it was Auburn, not Boston College, who lived by the pass. Auburn QB Randy Campbell was named the game's Most Valuable Player, narrowly edging teammates Lionel James who gained 101 yards on 18 carries, and Mark Dorminey, who intercepted one of Flutie's passes and was the

player.

passing.

33-26 final.

вс	7	3	0	16	_	26	
Auburn	3	20	10	0	_	33	

BC - Flutie 5 run (Snow kick), 10:49, 1st

- AU Del Greco 19 FG, 5:07, 1st
- AU Jackson 1 run (Del Greco kick), 11:34, 2nd
- AU Howell 2 run (Del Greco kick), 4:49, 2nd
- BC Snow 34 FG, 3:41, 2nd
- AU Jackson 6 run (pass failed), 0:46, 2nd
- AU Del Greco 23 FG, 8:44, 3rd AU - Pratt 15 run (Del Greco kick), 1:10, 3rd
- BC Nizolek 2 pass from Flutie (Flutie pass to Nizolek),
- BC Brennan 16 pass from Flutie (Flutie run), 0:00, 4th

BC	AU
First Downs	27
Rushing Yards	313
Passing Yards299	177
Passing (C-A-I) 22-38-2	10-16-1
Total Offense414	490
<b>Punts-Avg.</b> 3-34.3	2-32.0
Fumbles/Lost 3/3	4/1
Penalty-Yards 2-38	3-30
Time of Possession 24:47	35:13

RUSHING: (*BC*) Stradford 15-67, Krystoforski 3-19, Brennan 1-17, Flutie 14-12 1 TD, Bell 1-0; (*AU*) James 17-101, Jackson 14-64 2 TD, Pratt 9-59, Evans 2-30, C.Campbell 2-21, R.Campbell 9-17, O'Neal 7-17, Walker 1-3, Howell 1-2, Washington 2-(-1).

**PASSING:** (*BC*) Flutie 22-38-2-299 2 TD; (*AU*) R.Campbell 10-16-1-177.

RÉCEIVING: (BC) Brennan 7-149 1 TD, Phelan 4-69, Nizolek 3-12 1 TD, Schoen 2-19, Krystoforski 2-15, Stradford 2-13, Zdanek 1-23, Biestek 1-(-1): (AU) Woods 3-67, Edwards 3-55, Beauford 1-34, West 1-14, Jackson 1-11, Walker 1-(-4).

Attendance: 51,296

### 1984 Sugar Bowl



Michigan Auburn **7** 9

January 2, 1984 Louisiana Superdome New Orleans, Louisiana

Al Del Greco's 19-yard field goal with 23 seconds remaining in the game gave Auburn a hard fought 9-7 win over Michigan and its first Sugar Bowl Championship.

It was Del Greco's third field goal of

the night as the Coral Gables, Fla., senior accounted for all of Auburn's scoring. In addition to the game winner, Del Greco had kicks of 31 and 32 yards.

Auburn's Bo Jackson was the game's leading rusher, gaining 130 yards on 22 carries. Jackson, closing out a brilliant sophomore season which saw him become a consensus All-American, was named winner of the Miller-Digby Trophy as the game's outstanding player.

Auburn's winning drive covered 60 yards in 16 plays. The Tigers took possession on their own 39 with 7:44 left in the game. The ball was on the Michigan one when Auburn elected to kick the field goal

rather than go for a touchdown on fourth and one.

Michigan 7 0 0 0 — 7
Auburn 0 0 3 6 — 9

UM - S.Smith 4 run (Bergemo kick), 7:30, 1st
AU - Del Greco 31 FG, 6:17, 3rd
AU - Del Greco 19 FG, 0:23, 4th
AU - Del Greco 19 FG, 0:23, 4th

UM	AU
First Downs	21
Rushing Yards	301
Passing Yards125	21
Passing (C-A-I) 9-25-1	2-6-1
Total Offense243	322
Punts-Avg 8-38.3	4-42.0
Fumbles/Lost 2/1	4/3
Penalty-Yards 6-49	3-15
Time of Possession 22:28	37:32

**RUSHING:** *(UM)* Rogers 17-86, S.Smith 9-14 1 TD, Garrett 5-18; *(AU)* Jackson 22-130, Agee 16-93, James 18-83, Collins 2-1, Campbell 9-(-6).

PASSING: (UM) S.Smith 9-25-1-125; (AU)
Campbell 2-6-1-21.
RECEIVING: (UM) Markray 3-68, Bean 3-32,

**RECEIVING:** *(UM)* Markray 3-68, Bean 3-32. Nelson 3-20; *(AU)* James 1-15, Jackson 1-6.

Attendance: 77,893

Coach Pat Dye's Tigers finished with an 11-1 record, the SEC Championship, and a third place national ranking in the AP, UPI and USA Today polls. The New York Times computer poll ranked the Tigers No. 1 based on results and schedule difficulty. Auburn's 1984 opponents averaged winning 70 percent of their games, not counting the games with Auburn.

### 1984 Liberty Bowl



#### Auburn 21 Arkansas 15

December 27, 1984 **Liberty Bowl Memorial Stadium** Memphis, Tennessee

Halfback Bo Jackson closed out his injury-shortened junior season with a Liberty Bowl MVP performance against the Razorbacks of Arkansas. Jackson gained 88 yards on 18 carries and scored two touchdowns, with his final score the

difference in the game.

Arkansas scored first with 7:27 in the first quarter on a 31-yard field goal by Greg Horne. But with 3:00 left in the first period, Jackson capped off an 80-yard drive as he scored on a 2-yard run. Robert McGinty's PAT attempt was no good.

Auburn scored again before the first quarter was over when freshman cornerback Kevin Porter stepped in front of Arkansas quarterback Brad Taylor's intended receiver and raced 35 yards for a touchdown. Quarterback Pat Washington ran in for the two-point conversion. Porter's interception was the first of four interceptions the Auburn defense recorded in the game.

Arkansas made the score 14-9 with 11:56 remaining in the game when fullback Marshall Foreman scored from two yards out, three plays after Arkansas had recovered an Auburn fumble on the Tiger

6-yard line. The Hogs' two-point attempt failed.

> Then, with 5:38 remaining to be played, Jackson took a pitch around left end and took it 39 yards for the touchdown to make the score 21-9.

> Arkansas scored with 3:10 remaining in the game on a 25-yard pass from Taylor to receiver James Shibest, but Auburn defensive end Kevin Greene blocked the extra point attempt.

> The Auburn defense held strong on the final Razorback offensive series and the Tigers held on to win 21-15. The victory marked the third consecutive bowl victory for the Tigers and gave Auburn the best threeyear record in the Southeastern Conference with 29 total victo-

Auburn Arkansas 0 0 12 - 15 UA - Horne 31 FG, 7:27, 1st AU - Jackson 2 run (kick failed), 3:00, 1st AU - Porter 35 interception return (Washington run), UA - Foreman 2 run (pass failed), 11:56, 4th AU - Jackson 39 run (Knapp kick), 5:38, 4th UA - Shibest 25 pass from Taylor (kick blocked), 3:10. 4th

AU	UA
First Downs	20
Rushing Yards	130
Passing Yards84	226
Passing (C-A-I) 5-15-0	19-40-4
Total Offense252	356
Punts-Avg 9-37.9	4-38.3
Fumbles/Lost 1/1	0/0
Penalty-Yards 8-56	8-60
Time of Possession 29:42	30:18

RUSHING: (AU) Jackson 18-88 2 TD, Agee 4-29, Campbell 2-21, Ware 6-14, Jessie 3-9, Fullwood 11-4, Washington 3-4, Burger 1-1, Mann 1-(-2); (UA) Foreman 15-62 1 TD, Thomas 9-56, Forte 1-11, Edmonds 3-8, Tatum 1-3, Nutt 1-1, Taylor 7-(-11).

**PASSING:** (AU) Washington 5-12-0-84, Burger 0-2-0-0, Mann 0-1-0-0; (UA) Taylor 18-34-2-201 1 TD,

RECEIVING: (AU) Jackson 1-25, Beauford 1-24, Gainous 1-17, Weygand 1-10, Collins 1-8; *(UA)* Edmonds 10-68, Shibest 5-84 1 TD, Young 1-32, White 1-24, Lueders 1-15, Miller 1-3.

Attendance: 50,180

### 1986 Cotton Bowl



Auburn 16 Texas A&M 36 January 1, 1986 **Cotton Bowl** Dallas, Texas

Auburn took its 8-3 regular season record to Dallas, Texas, to face SWC Champion Texas A&M in the 50th annual Cotton Bowl Classic. The bowl marked the fourth-consecutive bowl game for the Tigers and the fulfillment

of a commitment by the players to play in a New Year's Day contest.

Heisman Trophy winner Bo Jackson's five-yard touchdown burst early in the first quarter gave the Tigers an early 7-0 lead, but two score by the Aggies gave A&M the lead, 12-7, at the end of the first

With 8:28 remaining in the first half, Jackson took a pass from QB Pat Washington and raced 73 yards for a touchdown to again give Auburn the lead 13-12. But a 26-yard field goal by Aggie PK Scott Slater with 50 seconds remaining in the half would give Texas A&M the lead for good.

#### Auburn Texas A&M 12 3 6 15

AU - Jackson 5 run (C.Johnson kick), 13:52, 1st A&M - H.Johnson 11 run (kick failed), 6:12, 1st A&M - Woodside 22 run (pass failed), 3:00, 1st AU - Jackson 73 pass from Washington (run failed), 8:28. 2nd

A&M - Slater 26 FG, 0:50, 2nd A&M - Tony 21 run (pass failed), 12:13, 3rd AU - C.Johnson 26 FG, 7:19, 3rd A&M - Woodside 9 pass from Murray (Bernstine run), 2:22. 4th

A&M - Toney 1 run (Slater kick), 0:03, 4th

***	
AU	A&M
First Downs	21
Rushing Yards	186
Passing Yards154	292
Passing (C-A-I) 7-17-2	16-26-1
Total Offense352	478
Punts-Avg 5-43.8	5-45.0
Fumbles/Lost 2/1	1/1
Penalty-Yards 1-5	5-45
Time of Possession 30:46	29:14

**RUSHING:** (AU) Jackson 31-129 1 TD, Agee 5-36, Ware 8-31, Fullwood 5-25, Washington 5-(-23); (A&M) Toney 17-72 1 TD, Vick 15-67, Woodside 3-32 1 TD, H.Johnson 5-22 1 TD, Nelson 1-2, Murray 4-(-9). PASSING: (AU) Washington 2-7-0-82 1 TD, Burger 5-10-2-72; (A&M) Murray 16-26-1-292 1 TD.

RECEIVING: (AU) Jackson 2-73 1 TD, Parks 2-32, Weygand 1-31, Agee 1-9, Tillman 1-9; (A&M) Bernstine 6-108, Woodside 3-88 1 TD, Walker 3-40, Thompson 1-19, Nelson 1-14, Harris 1-13, Webb 1-10.

Attendance: 73 137

Auburn managed only a field goal in the second half, a 26-yarder by freshman Chris Johnson, while Texas A&M romped to a 36-16 victory.

Twice in the fourth quarter, Auburn failed to convert fourth-down situations, one halting a drive at the Aggie twoyard line.

QB Pat Washington was two of seven for 82 yards and was replaced due to injury in the second quarter by Jeff Burger, who was five for 10 for 72 yards. Bo Jackson capped off his Heisman season by rushing for 129 yards on 31 carries and one touchdown and catching two passes for 73 yards and a touchdown. He was named the offensive Player of the Game.

### 1987 Citrus Bowl



#### Auburn 16 Southern Cal January 1, 1987 Florida Citrus Bowl Orlando, Florida

Auburn's January 1 date with Southern California in Orlando's Citrus Bowl marked the fifth consecutive bowl game for the Tigers, the third New Year's Day Bowl.

The Tigers' 9-2 regular season had

left them one victory shy of becoming only the fifth team in Auburn history to win 10 games in a single season. Auburn's all-time football record stood at 499 victories. A 16-7 triumph over USC, the nation's winningest bowl team, gave the Tigers their 10-2 record and the 500th all-time Auburn win.

USC was the first on the scoreboard when linebacker Marcus Cotton intercepted a Jeff Burger pass and returned it 24 yards for a Trojan touchdown. But those were the only points USC scored the rest of the day.

In the second period, the Tigers culminated an 80-yard drive with Burger hitting tight end Walter Reeves with a three-yard touchdown pass. With 1:30 remaining in the first half, All-America tailback Brent Fullwood ran in from four yards out for a score. PK Chris Knapp kicked his second PAT of the quarter to give Auburn a 14-7 lead.

With 4:48 left, OLB Aundray Bruce hit USC QB Rodney Peete in the backfield, causing a fumble which was recovered by a teammate, Nate

0 14 0 2 - 16

USC - Cotton 24 pass interception (Shafer kick),

AU - Fullwood 4 run (Knapp kick), 1:30, 2nd AU - Safety, Peete tackled by Rocker in endzone

AU - Reeves 3 pass from Burger (Knapp kick), 8:04,

Hill on the Auburn 48-yard line.

The Auburn defense held strong throughout the second half. In the fourth quarter, Auburn DT Tracy Rocker dropped Peete for a 13-yard sack and a safety, making the score

Bruce, who recorded three QB sacks and caused a fumble which set up an Auburn scoring drive, was voted the overall Citrus Bowl MVP.

Auburn finished the season ranked sixth in the nation in the final AP poll and eighth in the UPI rankings.

### 1988 Sugar Bowl



16 Syracuse Auburn 16

January 1, 1988 **Louisiana Superdome New Orleans, Louisiana** 

A 9-1-1 regular-season record and the 1987 Southeastern Conference championship earned the Tigers a trip to New Orleans and a January 1 date with unbeaten Syracuse in the USF&G Sugar Bowl.

Sophomore kicker Win Lyle's 30-yard field goal with one second remaining in the game gave the Sugar Bowl the first tie in its 54-year history, a 16-16 deadlock.

The game matched the best of the South against the best of the East — the sixth-ranked Tigers and the fourth-ranked Orangemen. Auburn's first touchdown was set up on a 58-yard flanker reverse pass from wide receiver Duke Donaldson to wide receiver Lawyer Tillman. With 5:45 remaining in the first quarter, quarterback Jeff Burger hit

good.

Tillman for a 17-yard score. Syracuse Auburn

AU - Tillman 17 pass from Burger (Lyle kick), 5:47, 1st SU - Glover 12 pass from McPherson (Vesling kick),

AU - Lyle 40 FG, 0:47, 2nd SU - Vesling 27 FG, 5:34, 3rd AU - Lyle 41 FG, 13:27, 4th

SU - Vesling 32 FG, 8:53, 4th

SU - Vesling 38 FG, 2:04, 4th AU - Lyle 30 FG, 0:01, 4th

SU	AU
First Downs	14
Rushing Yards	41
Passing Yards140	229
Passing (C-A-I) 11-21-0	25-34-1
Total Offense314	270
Punts-Avg 5-35.6	6-44.8
Fumbles/Lost	1/0
Penalty-Yards 2-20	5-43
Time of Possession 37:35	22:25

**RUSHING:** (SU) Orummon 17-82, Johnston 14-50, McPherson 20-31, Owens 4-11; (AU) Danley 13-42, Ware 4-3, Weygand 1-(-2), Burger 4-(-2).

PASSING: (SU) McPherson 11-21-0-140 1 TD; (AU) Burger 24-33-1-171 1 TD, Donaldson 1-1-0-58. RECEIVING: (SU) Glover 6-91 1 TD, Kane 2-30, Kelly 1-8, Johnston 1-6, Drummond 1-5; (AU) Danley 7-34, Tillman 6-125 1 TD, Donaldson 4-14, Reeves 3-20 Weygand 2-15, Ware 2-0, Bolton 1-15.

Attendance: 75,495

The Tigers held a 10-7 lead at halftime, but the Orangemen tied it at 10-10 by the end of the third quarter. Syracuse kicker Tim Vesling booted field goals of 32 and 38 yards in the fourth quarter while Auburn's Lyle was good on tries of 41 and 30 yards, the final kick tying the game for

Tillman, the game's leading receiver with six catches for 125 yards, was named the game's offensive MVP by ABC-TV.

The trip to New Orleans was Auburn's fourth New Year's Day bowl game in five years.

8:35, 4th		
	USC	AU
First Downs	10	19
Rushing Yards	44	200
Passing Yards	113	90
Passing (C-A-I)		8-18-2
Total Offense		290
Punts-Avg		8-37.9
Fumbles/Lost		2/2
Penalty-Yards		9-84
Time of Possession	23:00	37:00
RUSHING: (USC) Emanuel 3-4, Peete 10-(-3); TD, Harris 12-31, Jessie 10- Joseph 3-6, Ware 2-3, Burger PASSING: (USC) Pc 0-1-0-0; (AU) Burger 8-18-2- RECEIVING: (USC) Green 1-8, Jackson 1-8, McK 1-2; (AU) Reeves 3-23 1 TE 2-15, Harris 1-12.	(AU) Fullwo 23, Bolton 1 4-(-31). eete 12-30-4 90 1 TD. Affholter 6-66 ee 1-8, Tann	ood 28-152 1 -9, Agee 2-7, -113, Tanner 5, White 1-17, er 1-4, Knight
Attendance: 51,113		

Auburn

10:17, 1st

### 1989 Sugar Bowl



#### Florida State 13 Auburn 7

January 2, 1989 Louisiana Superdome New Orleans, Louisiana

Auburn lost to Florida State 13-7 in one of the most exciting Sugar Bowls ever played.

The Tigers spotted FSU a 13-0 lead early in the second quarter, then came roaring back and almost overtook the

Seminoles in the final seconds of the game.

Seminole tailback Sammie Smith became the first back in more than two years to gain 100 yards rushing against Auburn.

Then the Tigers began their run. Auburn scored on a 20-yard pass from Reggie Slack to All-America tight end Walter Reeves to cut the FSU lead to six points.

Florida St. Auburn	10 0	3 7	0	0	=	13 7
FSU - D.Williams FSU - Mason 35 FSU - Mason 31 AU - Reeves 20 p	FG, 5:5 FG, 11:	7, 1st 00, 2r	ıd	,		9, 2nd
			FS	U		AU
First Downs .				21		18
Rushing Yard	ls		1	48		108
Passing Yard	s		1	57		162
Passing (C-A	-I)		14-27	7-1	19	9-33-3
Total Offense			3	05		270
Punts-Avg			. 4-35	5.0	4	4-35.8
Fumbles/Lost	t		2	2/1		3/2
Penalty-Yards	S		6-	45		5-65
Time of Poss	essio	n	33:	35		26:25

RUSHING: (FSU) Smith 24-115, Carter 7-25, Williams 7-16 1 TD, Butts 1-6, Floyd 1-5, Dawsey 1-0, S.Ferguson 6-(-19); (AU) Danley 19-68, Joseph 8-47,

Harris 4-6, Weygand 1-(-4), Slack 4-(-9). **PASSING:** (FSU) S.Ferguson 14-26-1-157, Johnson 0-1-0-0; (AU) Slack 19-33-3-162 1 TD.

RECEIVING: (FSU) Anthony 3-47, Carter 3-25, O'Malley 2-31, Williams 2-20, Dawsey 2-10, Johnson 1-16, Butts 1-8; **(AU)** Taylor 5-35, Danley 5-2, Tillman 4-48, Weygand 3-40, Reeves 2-37 1TD.


Attendance: 61,934

The Tigers had another firsthalf threat when linebacker Smokey Hodge intercepted an FSU pass and returned it to the FSU 25, but a fumble at the 12 cost Auburn a scoring oppor-

Time and time again in the second half, the Auburn defense stopped Florida State scoring threats, and with three minutes left, the Tigers began their move to glory from their own four-yard

Auburn converted three fourth down plays as it moved down field, but with five seconds left, an intercepted pass ended Auburn's hopes of victory and gave Auburn a 1-1-1 record in three Sugar Bowl appearances under Coach Pat Dye.

### 1990 Hall of Fame Bowl



#### Ohio State Auburn

14 31

January 1, 1990 Tampa Stadium Tampa, Florida

Reggie Slack led the No. 9-ranked Tigers to victory on New Year's Day as they defeated the Ohio State Buckeyes. Auburn started off slow with Slack throwing two interceptions in the first minutes of play. But when Stacy Danley

got the wind knocked out of him, the Tigers began playing a different

With the Buckeyes leading 14-3 in the second quarter, Shane Wasden returned a punt 34 yards to Ohio State's 33. As the clock was ticking down, Slack threw 11 yards to Greg Taylor for a touchdown.

In their first three possessions in the second half, the Tigers scored three times and led OSU 31-14. The big drive came in the second possession of third quarter with Auburn winning 17-14. The Tigers went 80 yards in 16 plays. On third and 11 at the OSU 41, Slack threw to

-	_	-					
Ohio State Auburn	7 3	7 7		0 14	=	14 31	
OSU - Snow 1 run (O'Morrow kick), 6:50, 1st AU - Lyle 19 FG, 2:14, 1st OSU - B. Stableim 9 pass from Frey (O'Morrow kick), 13:36, 2nd AU - Taylor 11 pass from Slack (Lyle kick), 0:11, 2nd AU - Taylor 4 pass from Slack (Lyle kick), 9:50, 3rd							
AU - Slack 5 run (L AU - Casey 2 pass	_yle kid	ck), 9:	22, 41	th			
			0	SU		ΑU	
First Downs				.18		21	
Rushing Yards	<b>.</b>			.66		171	
Passing Yards				232		141	
Passing (C-A-I	)		16-3	1-1	1	6-23-2	
Total Offense				298		312	
Dunto Ava			7.4	11		E 10 0	

OSU	AU
First Downs	21
Rushing Yards	171
Passing Yards232	141
Passing (C-A-I) 16-31-1	16-23-2
Total Offense298	312
Punts-Avg 7-41.1	5-40.8
Fumbles/Lost 1/0	1/0
Penalty-Yards 5-33	2-15
Time of Possession 28:13	31:47

**RUSHING:** *(OSU)* S.Graham 12-53, Snow 13-42 1 TD, Lee 2-0, Dumas 1-(-1), Frey 8-(-28); *(AU)* Danley 20-85, Williams 10-46, Joseph 7-43, Strong 2-7, A.Wright 1-4, Slack 5-(-14) 1 TD.

PASSING: (OSU) Frey 16-31-1-232 1 TD; (AU) Slack 16-22-2-141 3 TD, McIntosh 0-1-0-0.

**RECEIVING:** (*OSU*) J.Graham 5-103, Olive 4-55, Snow 3-30, Palmer 1-25, B.Stableim 1-9 1 TD, Lee 1-5, S.Graham 1-5; (*AU*) A.Wright 4-59, Taylor 4-33, 2 TD, Joseph 3-20, Casey 2-15, 1 TD, Wasder 1-9, Danley 1-8, Cherry 1-(-3).

Attendance: 61,934

Wasden for nine yards. He then threw to Alexander Wright on fourth and 2. Finally, three plays later, Slack raced up the middle seven yards for a touchdown with 8:33 to go in the game.

Auburn clinched the win with a 32-yard drive at the end of the game. When Ohio State failed at a fake punt attempt, Auburn used it to its advantage. Slack threw to Casey for a twoyard touchdown, putting the Tigers out of reach.

Reggie Slack was MVP of the game. He completed 16 of 22 passes for 141 yards, three touchdowns and rushed for a touchdown. Auburn ended the season with a 10-2 record.

### 1990 Peach Bowl



#### 23 Indiana Auburn 27

December 29, 1990 **Atlanta-Fulton County Stadium** Atlanta, Georgia

Quarterback Stan White put the lid on a late Auburn come-from-behind win when he scampered one yard on a fourth-down bootleg to lift Auburn to a 27-23 win over Indiana in the 1990 Peach Bowl.

scored from three yards out.

Auburn scored on an 11-yard

White to Alex Smith pass and

tacked on a 26-yard Jim Von

Wyl field goal to take a 17-10

period, the Hoosiers took a

23-17 lead into the game's final

minutes on the strength of two

more touchdown runs by Green.

Green's third touchdown of the

day came with just 2:27 to play.

Casey converted on a pair of

critical third down situations on

Auburn's final drive of the game

to set up White's game winner

in the last bowl game Auburn

would play with Pat Dye as head

White and receiver Herbert

Following a scoreless third

lead into the half.

White's game-winning touchdown was his second of the day as the Tigers finished the 1990 season 8-3-1. For his efforts the freshman was named the Offensive MVP of the game. Auburn linebacker Darrel Crawford was named the Defensive MVP as the Tigers limited Indiana to just 220 yards total offense.

Auburn opened the scoring with White's first touchdown of the day, a six-yard run with 3:37 to play in the first quarter. Indiana tied the game at 7-7 on the final play of the first period when Trent Green

12-75

coach.

0 13 — 23 0 10 — 27 Auburn 7 10

AU - White 5 run (Von Wyl kick), 11:23, 1st IU - Green 3 run (Bonnell kick), 0:00, 1st

- AU Smith 11 pass from White (Von Wyl kick), 12:09,
- IU Bonnell 42 FG, 5:57, 2nd AU Von Wyl 26 FG, 1:23, 2nd
- AU Von Wyl 43 FG, 11:34, 4th
- IU Green 2 run (run failed), 6:32, 4th
- IU Green 6 run (Bonnell kick), 2:27, 4th
- AU White 1 run (Von Wyl kick), 0:39, 4th
- First Downs ..... Passing Yards Passing (C-A-I). Total Offense . . 31-48-0 .220 Punts-Avg.... 3-23.0 Fumbles/Lost 1/1 2/2

**RUSHING:** (*IU*) Dunbar 21-81, Thompson 5-17, Miller 3-16, Green 14-7 3 TD; (*AU*) Williams 12-52, Smith 5-24, Joseph 5-20, Richardson 3-4, White 5-(-2) 2

PASSING: (IU) Green 10-19-0-99; (AU) White

RECEIVING: (IU) Thomas 3-43, Turner 3-26, Coleman 2-26, Dunbar 2-4; (AU) Hall 9-74, Casey 7-159. Baxter 4-22. Wasden 3-21. Hines 2-25. Joseph 2-16, Williams 2-12, Smith 1-11 1 TD, Overton 1-11.

Attendance: 38.912

Penalty-Yards Time of Possession.....

### 1996 Outback Bowl



#### **Penn State Auburn**

43 14

January 1, 1996 Tampa Stadium Tampa, Florida

Under dark skies and incessant rain, Auburn's first bowl appearance in five years was anything but pleasant. Penn State routed the Tigers, 43-14.

Penn State opened the game with a 64-yard drive, but was stopped at the

Auburn one after three downs inside the Tiger five. Brett Conway converted a 19-yard field goal for a 3-0 lead.

PSU's Richardson was intercepted by Dell McGee at the Penn State 36. Five downs later, Auburn quarterback Patrick Nix connected with freshman receiver Robert Baker for a 25-yard touchdown and a 7-3

Conway field goals of 22- and 38-yards put Penn State on top to stay at 9-7.

#### Penn State Auburn

PSU - Conway 19 FG, 8:18, 1st

AU - Baker 25 pass fro Nix (Hawkins kick), 12:39, 2nd

PSU - Conway 22 FG, 9:14, 2nd PSU - Conway 38 FG, 1:43, 2nd

PSU - Archie 8 pass from Richardson (Conway kick) 0:05, 2nd

PSU - Engram 9 pass from Richardson (Conway kick),

PSU - Pitts 4 pass from Richardson (pass failed). 7:27, 3rd

PSU - Enis 1 run (Conway kick), 4:20, 3rd

PSU - Engram 20 pass from Richardson (Conway kick) 3:21 3rd

AU - McLeod 12 run (Hawkins kick), 5:49, 4th

PSU	AU
First Downs	19
Rushing Yards	220
Passing Yards221	94
Passing (C-A-I) 14-29-1	8-33-2
Total Offense487	314
<b>Punts-Avg.</b> 4-35.7	8-39.1
Fumbles/Lost 1/0	5/2
Penalty-Yards 6-35	5-39
Time of Possession 32:11	27:49

**RUSHING:** *(PSU)* Pitts 15-118, Milne 12-82, Archie 5-41, Enis 12-24, 1 TD, Sload 2-4, Eberly 1-(-1), McQueary 1(-1), D.Ostrosky 1(-1); *(AU)* Davis 12-119, Morrow 10-39, Craig 11-34, McLeod 2-20 1 TD, Beasley 2-9, Goodson 0-4, Nix 3-(-5).

PASSING: (PSU) Richardson 13-24-1-217 4 TD, McQueary 1-4-0-4, Archie 0-1-0-0; (AU) Nix 5-25-2-48 1 TD, Craig 3-8-0-46.

RECEIVING: (PSU) Engram 4-113 2 TD, Olsommer 2-21, Scott 2-17, Archie 2-14 1 TD, Jurevicius 1-43, Milne 1-5, Pitts 1-4 1 TD, Stephenson 1-4; (AU) Bailey 1-32, Baker 1-25 1 TD, Dillard 1-12, Hand 1-8, Goodson 1-8, Gosha 1-5, Fuller 1-4, McLeod 1-2.

Attendance: 65,313

Auburn took possession deep in its own territory with 1:43 remaining in the half. On third down with 19 seconds left, Nix, on the run, threw an ill-advised pass down the sideline that fell into the hands of free safety Kim Herring.

Penn State quickly went to work. Richardson completed a 43-yard pass down the left sideline to Joe Jurevicius at the Auburn eight. With five seconds left, Richardson found running back Mike Archie over the middle for a score.

The Nittany Lions scored on all four possessions in the third quarter. In the first drive, Richardson capped an eightyyard effort with a nine-yard strike to Engram.

Midway through the fourth, following a Penn State fumble, Auburn mounted a 43-yard scoring drive. Fullback Kevin McLeod raced up the middle for a touchdown and a final margin of 43-14.

### 1996 Independence Bowl



29 Army 32 **Auburn** 

December 31, 1996 **Independence Stadium** Shreveport, Louisiana

Army's J. Parker's 27-yard field goal attempt with 29 seconds remaining sailed wide right as Auburn held off a late Cadet charge to win the 1996 Independence Bowl, 32-29.

In winning its first bowl game in six

years, Auburn utilized the talents of quarterback Dameyune Craig. Craig threw for an Independence and Auburn bowl record 370 yards while rushing for 75 more in earning Offensive MVP honors.

Craig led Auburn to the game's first 20 points, throwing touchdown strikes to Tyrone Goodson (30 yards) and Willie Gosha (seven yards) and setting up a pair of Jaret Holmes field goals.

Meanwhile, the Tiger defense held Army's option attack in check for most of the first half. The Cadets finally got on the scoreboard when Bobby Williams scored with 1:27 remaining in the first half to make it 20-7, Auburn.

Auburn built its lead to 32-7 in the third quarter on a 33-yard scram-

Army Auburn	10	7 10	12	0		32
AU - Holmes 31 AU - Goodson 3	- , -			Holme	s kick)	,
5:20, 1st AU - Gosha 7 p 2nd	ass from	Craig	(Holn	nes kid	ck), 12	:17,
AU - Holmes 49 ARMY - B.Willia				:k), 1:1	5, 2nd	ı
AU - Craig 33 rr AU - R.Williams					3rd	
ARMY - Perry 1 ARMY - B.Willia	2 run (P	arker	kick), <sup>′</sup>	12:44,	4th	
ARMY - Richard	dson 30 ¡					iams
run), 1:27, 4	+UT1					

	ARMY	AU
First Downs	21	27
Rushing AttYards	58-239	36-161
Passing Yards	148	370
Passing (C-A-I)	9-16-0	24-42-1
Total Offense	387	531
Punts-Avg	6-43.0	2-41.5
Fumbles/Lost	1/1	3/2
Penalty-Yards	3-20	5-47
3rd Down Conv	4-of-13	7-of-16
Time of Possession	30:12	29:48

RUSHING: (ARMY) Perry 19-80 1 TD, B.Williams 11-79 2 TD, McAda 13-46, Brizic 9-33, Hewitt 5-21, Thomas 1-(-20); (AU) Craig 13-75 1 TD, R.Williams 12-72 1 TD, Beasley 8-5, McLeod 2-5,

PASSING: (ARMY) McAda 9-16-0-148 1 TD;

(AU) Craig 24-42-1-370 2 TD.

RECEIVING: (ARMY) B.Williams 3-74,
Richardson 2-59 1 TD, Thomas 1-13, Brizic 1-6, Leshinski 1-5, Perry 1-(-9); (AU) Gosha 10-132 1 TD, Baker 5-103, Bailey 4-39, Goodson 2-78 1 TD, Cooper 2-15. McCovery 1-3

Attendance: 41,366

0 7 0 22 \_ 29 ble by Craig and an 18-yard burst by Rusty Williams. Two-point attempts after both scores failed.

> Army made a valiant comeback in the fourth quarter as Demetrius Perry and Bobby Williams both scored touchdowns to cut Auburn's lead to 32-21 with 5:52 left. Cadet quarterback Ronnie McAda then found Rod Richardson on a 30-yard catch-and-run for another touchdown with 1:27 remaining. Williams' two-point run made the score 32-29.

> After recovering the ensuing on-side kick and moving the ball to Auburn's 10, Army tried the 27-yard field goal attempt by Parker on third down.

### 1998 Peach Bowl



Clemson Auburn

17 21

January 2, 1998 **Georgia Dome** Atlanta, Georgia

Auburn scored 15 fourth-quarter points to support a tenacious Tiger defensive effort in a 21-17 Peach Bowl win over Clemson.

Auburn trailed 17-6 entering the final stanza, but cut the lead to 17-12

on Dameyune Craig's 22-yard scramble early in the quarter.

Five minutes later, Rusty Williams put the Tigers ahead to stay, 18-17, with a seven-yard run. Jaret Holmes added a 22-yard field goal, his third of the day, with 4:11 left.

Auburn's defense dominated the game, holding Clemson under

Clemson Auburn	0	7	10 0	0 15	17 21	
ALL - Holmes 52 FG	9.49	1st				

CU - Speck 18 blocked punt return (Richardson kick),

AU - Holmes 24 FG, 4:15, 2nd

CU - Witherspoon 2 run (Richardson kick), 5:15, 3rd CU - Richardson 48 FG, 1:48, 3rd

AU - Craig 22 run (pass failed), 13:29, 4th

AU - R.Williams 7 run (pass failed), 8:45, 4th AU - Holmes 22 FG, 4:11, 4th

CU	AU
First Downs	18
Rushing AttYards27-60	36-107
Passing Yards86	259
Passing (C-A-I) 11-25-1	15-44-0
Total Offense146	366
Punts-Avg 9-43.7	6-25.8
Fumbles/Lost	1/1
Penalty-Yards 5-59	7-63
<b>3rd Down Conv.</b> 1-of-14	5-of-18
Time of Possession28:06	31:54

**RUSHING:** *(CU)* Priester 19-74, Austin 3-3, Witherspoon 1-2 1 TD, Greene 4-(-7); *(AU)* R.Williams 18-71 1 TD, Craig 9-25 1 TD, Carter 4-7, Beasley 5-4. PASSING: (CU) Greene 11-25-1-86; (AU)

Craig 15-44-0-259.

RECEIVING: (CU) Austin 3-32, Horne 2-10, Hall, 2-6, Wofford, 2-5, Gardner 1-27, Lawyer 1-6; (AU) Bailey 4-119, Goodson 4-65, Poor 4-43, R.Williams 1-33, Lowe 1-8, Beasley 1-(-9)

Attendance: 71,212

100 yards in both rushing (60) and passing (86) and to just 146 yards total. Auburn held Clemson to just four first downs and had just one of 14 third-down attempts converted against it.

Holmes' career-long 52-yard field goal gave Auburn a 3-0 with 9:49 left in the first quarter. But Clemson took the lead midway through the second quarter after blocking a Holmes' punt. Chad Speck returned the block 18 yards for a touchdown and a 7-3 Clemson lead.

Auburn trimmed the lead to 7-6 with a 24-yard Holmes field goal before halftime, but another blocked punt set up another Clemson touchdown with 5:15 left in the third.

### 2001 Florida Citrus Bowl



Auburn 28 Michigan 31 January 1, 2001

Florida Citrus Bowl Orlando, Florida

The 20th-ranked Auburn Tigers made a late fourth quarter charge, but fell short, losing to 17th-ranked Michigan Wolverines, 31-28, in the Capital One Florida Citrus Bowl.

The Tigers utilized the arm of senior

quarterback Ben Leard, who set two Auburn bowl records by throwing for 394 yards and three touchdowns. Answering a first quarter 31-yard Wolverine touchdown pass from Drew Henson to David Terrell, Leard threw his first touchdown to Ronney Daniels in the second quarter to tie the game at 7-7.

Auburn took the lead as Leard hit senior Clifton Robinson on a 20-yard touchdown with 11:04 before the half. But Henson connected on a four-yard pass to B.J. Askew to tie the game at 14-14. Michigan regained the lead on an 11-yard scamper from Anthony Thomas to end the first half at 21-14.

Michigan built its lead to 28-14 in the third quarter as Thomas, named the game's MVP, entered the endzone on a 25-yard burst,

Michigan	7 1	4 10	0	_	31	
UM - Terrell 31 pass from Henson (Epstein kick), 6:27, 1st						
AU - Daniels 19 pass from Leard (Duval kick), 14:17,						
AU - C. Robinson 20 pass from Leard (Duval kick), 11:04, 2nd						
UM - Askew 4 pass from Henson (Epstein kick), 6:41, 2nd						
UM - Thomas 11	run (Epste	ein kick),	0:54,	2nd		
UM - Thomas 25	run (Epste	ein kick),	6:41,	3rd		
AU - Johnson 12				ď		
UM - Epstein 41 f						
AU - Green 21 pa	ss from L	eard (Du	val kic	k), 2:2	6, 4th	
					1184	
		,	٩U		UIVI	

Auburn

0 14 7 7 — 28

	AU	UM
First Downs		21
Rushing AttYards	35-92	42-159
Passing Yards	394	294
Passing (C-A-I)	28-37-2	15-21-0
Total Offense	486	453
Punts-Avg	3-42.7	4-43.5
Fumbles/Lost	2/1	2/1
Penalty-Yards	7-60	2-20
Time of Possession.	30:03	29:57

**RUSHING:** (AU) Johnson 25-85 (TD), Evans 3-16, C. Robinson 1-4, Carter 2-(-2), Leard 4-(-11); (UM) Thomas 32-182 (2 TD), Bellamy 3-13, Cross 1-0, Henson 64-28)

PASSING: (AU) Leard 28-37-2, 394 (3 TD); (UM) Henson 15-20-0, 294 (2 TD), Thomas 0-1-0, 0. RECEIVING: (AU) Daniels 7-98 (TD), Willis 5-69, Evans 4-51, Green 4-49 (TD), C. Robinson 3-70 (TD), Carter 3-42, Johnson 2-15; (UM) Terrell 4-136 (TD),

Walker 4-100. Thomas 4-32. Askew 3-26 (TD).

Attendance: 66,928

his longest of the day. Auburn junior running back Rudi Johnson crossed the goal line with 4:08 to go in the third, to bring Auburn within seven, 28-21. The Wolverines connected on a 41-yard field goal by Hayden Epstein to increase their lead to 31-21 to end the quarter.

Leard responded by connecting with freshman Deandre Green on a 21-yard pass in the endzone to trim Michigan's lead to three, 31-28, with 2:26 to go.

Duval's ensuing on-side kick was recovered by Michigan and the Wolverines ran out the clock to earn the 31-28 win.

Leard was named Auburn's offensive MVP while Javor Mills, who recorded six tackles and two sacks, was the Tigers' defensive MVP.

### 2001 Chick-fil-A Peach Bowl



Auburn 10
North Carolina 16
December 31, 2001
Georgia Dome
Atlanta, Georgia

A New Year's Eve invitation to the Chick-fil-A Peach Bowl pitted 7-4 Auburn against 7-5 North Carolina. In a defensive battle, North Carolina held off a late fourth quarter charge to beat Auburn, 16-10, in the Georgia Dome in

Atlanta.

In the first quarter, North Carolina recovered a fumble and returned it 18 yards to the Tiger 10-yard line. Two plays later, North Carolina tailback Willie Parker took the ball off right end for the UNC touchdown.

The only other score in the half came when the Tar Heels drove the ball 84 yards resulting in a field goal by kicker Jeff Reed.

North Carolina came out of halftime and added to their lead as Peach Bowl Offensive MVP QB Ronald Curry scrambled 62 yards for a touchdown putting UNC ahead 16-0.

The Auburn defense responded well, not allowing any more points for the rest of the game and treated football fans to a play that will be remembered in Auburn football history.

An errant Darian Durant pass was snatched out of the air by whip Karlos Dansby as he was falling out of bounds. Dansby then tossed the ball to linebacker Dontarrious Thomas to complete an amazing interception. The play was later nominated for the ESPY Awards' "Most

Spectacular Play" of the year.

The Auburn offense, feeding off the momentum from the interception, moved the ball down the field. Jason Campbell connected with Casinious Moore on an 11-yard pass that set up Damon Duval's 34-yard field goal with 13:16 left in the

After recovering a muffed snap late in the fourth quarter, backup QB Daniel Cobb connected with tight end Lorenzo Diamond, who rumbled 12 yards for an Auburn touchdown, pulling the Tigers within six points.

North Carolina recovered the ensuing onside kick to hold on for the 16-10 win.

	N. Carolina Auburn	7 0	3	6	•	=	16 10
UNC - Parker 10 run (Reed kick), 9:34, 1st UNC - Reed 22 field goal, 0:55, 2nd UNC - Curry 62 run (Reed kick failed), 8:25, 3rd							
	AU - Duval 34 field AU - Diamond 12 r				Duval	kick)	1.18 4

UNC	AU
First Downs	12
Rushing AttYards40-174	32-31
Passing Yards114	145
Passing (C-A-I) 13-21-1	18-28-2
Total Offense288	186
Punts-Avg 3-39.8	9-49.3
Fumbles/Lost 1/1	0/0
Penalty-Yards 9-73	4-26
<b>3rd Down Conv.</b> 4-of-15	2-of-13
Time of Possession 32:02	27:58

RUSHING: (UNC) Parker 19-131 (TD), Curry 10-67; Lewis 3-6, Williams 2-0, Team 3-(-5), Durant 2-(-12), Lafferty 1-(-13); (AU) Brown 6-28, Butler 8-22, March 5-21, Campbell 8-1, Johnson 1-0, Carter 1-(-7), Team 3-(-34).

**PASSING:** (UNC) Durant 7-14-1, 76; Curry 5-6-0, 25; Lafferty 1-1-0, 13; (AU) Campbell 12-18-1, 74; Cobb 6-10-1, 71 (TD).

**RECEIVING:** *(UNC)* Aiken 7-73, Parker 3-24, Daniels 3-27, Willis 3-17, Dannold 2-17 (TD), Moore 2-16, Walkins 2-16, Johnson 2-14, Carter 1-21, Ratliff 1-18, McIntyre 1-8, Brown 1-(-4)

Attendance: 71, 827

### 2003 Capital One Bowl



#### **Auburn** 13 Penn State January 1, 2003 Florida Citrus Bowl

Orlando, Florida

On a warm and windy day in Orlando, the 19th-ranked Auburn Tigers knocked off 10th-ranked Penn State behind a stymieing defense and Capital One Bowl MVP Ronnie Brown's 184-yard, two-touchdown

performance. Penn State's Larry Johnson, who finished third in the Heisman Trophy balloting, was unable to get on track as Auburn's defense limited him to only 72 yards on 20 carries.

Auburn fumbled on its first possession giving Penn State the ball on the 15-yard line, but the Nittany Lions were forced to settle for a 21-yard Robbie Gould field goal.

The Auburn defense held the Nittany Lion offense the rest of the half, allowing only a 27-yard field goal by Gould.

After a sluggish first half, the Tigers came out in the third quarter with a run-dominated offensive scheme and Ronnie Brown punished the Penn State defenders to the tune of 119 second-half yards.

Auburn took its first possession of the second half and marched 74 yards, scoring on a one-yard Brown touchdown run, which put Auburn ahead, 7-6. The fast Tiger defense took control, allowing Penn State only 31 yards of offense in the third quarter.

Penn State replaced quarterback Zack Mills with Michael Robinson, who sparked the Nittany Lion offense to a fourth quarter field goal, putting Penn State up 9-7.

On Auburn's next possession, Damon Duval's punt was downed at the one-yard line pinning Penn State deep in its own territory.

After a short punt by Penn State, Auburn drove the ball inside the red zone, where Ronnie Brown bounced a run to the outside taking it 17 yards for the game winning touchdown.

Brown's 184 yards rushing were the most ever by an Auburn player in a bowl, and it was the most yards rushing by anyone in the 2003 bowl season. Dontarrious Thomas was named the game's defensive MVP after helping hold Penn State to just 268 yards.

Penn State Auburn	3 0	3 0	0 7	3 6	=	9 13
PSU - Gould 21 fie PSU - Gould 27 fie AU - Brown 1 run ( PSU - Gould 31 fie AU - Brown 17 run	eld goa (Duval eld goa	l, 1:44 kick), l, 10:1	3:52, 0, 4th	3rd		
			PS	U		ΑU
First Downs				15		12
Rushing AttY	'ards		. 36-1	70	5	0-200
Passing Yards						78
Passing (C-A-I					10	)-17-1
Total Offense						278
Punts-Avg					4	1-48.2
Fumbles/Lost						3/1
Penalty-Yards 3rd Down Con					7	9-84 -of-16
Time of Posse						32:11
111116 01 1 0336	33101	•	21 .	70		JZ.11
RUSHING: Robinson 5-30, Sn 37-184 (2 TD), Sm PASSING: 2-3-0, 31; (AU) C RECEIVING Kranchick 2-15, L McHugh 1-8, Willia Johnson 2-17, Dia 1-9, M. Willis 1-6, S	nith 1-1 iith 5-1 (PSU) ampbe 3: (I John ams 1-1 mond Smith	10, Jet 0, Ca 1 Mills 11 10-1 PSU, nson 6; (Al 1-11,	ferson mpbell 8-24-1 17-1, 7 17-1, 7 17-1, 7 2-8, 1 17) Ard Obom	1-2; 8-6. I, 67; 8. Joh M. Ro mash anu 1	M. Rol	Brown binson 2-54, n 2-7, -18, R.
Attendance: 66	3,334					

### 2003 Gaylord Hotels Music City Bowl



#### Wisconsin 14 28 Auburn

December 31, 2003 The Coliseum Nashville, Tennessee

With the combination of a stellar defensive performance that included six sacks and the leadership of MVP Jason Campbell, Auburn put together 14 fourth-quarter points en route to a 28-14 Music City Bowl win over Wisconsin.

After a scoreless first period, Wisconsin started the second quarter by driving to the Auburn seven-yard line where the Badgers had a first and goal, but Auburn's defense forced Wisconsin to settle for a 20-yard field goal for a 3-0 lead.

Auburn responded on the next drive as Ronnie Brown gained 43 yards on six carries culminating with a one-yard touchdown to give the Tigers a 7-3 lead. Wisconsin managed another field goal before the half to make the score 7-6 at the intermission.

Auburn struck first in the second half, going 80 yards on 16 plays and taking 7:16 off the clock. Carnell Williams finished the drive with a one-yard plunge up the middle for the touchdown.

In the fourth quarter, Jim Sorgi led Wisconsin on a 52-yard drive, capping it with a 12-yard pass to Lee Evans for a touchdown and a twopoint conversion pass to tie the game at 14.

The Badgers seemed to have the momentum in their favor until Carlos Rogers deflected a pass that Will Herring intercepted on the Auburn 13-yard line. Two plays later, Campbell connected with Jeris McIntyre on third and eight for a 51-yard gain to the Wisconsin 34-yard line. It took Auburn just three more plays to put it in the end zone as

Brown scored for the second time from two yards out.

> Auburn put an exclamation point on the game during the ensuing Wisconsin drive when Reggie Torbor and Karlos Dansby sandwiched Sorgi, causing a fumble. T.J. Jackson recovered it, and two plays later Auburn put the final points on the board with a one-yard run by Williams to make the score 28-14.

Campbell passed for 138 yards, rushed for 67 yards and engineered two fourth-quarter scoring drives. Auburn's defense held Wisconsin to 261 yards. Torbor collected 2.5 sacks and Dansby totaled a team-high 10 tackles including 1.5 sacks.

Wisconsin Auburn	0	6 7	0 7	8 14	Ξ	1-2
UW - Allen 20 field				7 0		
AU - Brown 1 run UW - Allen 35 field				7, ZIIC	1	
AU - Williams 1 ru						
UW - Evans 12 pa Sorgi), 8:52, 4		n Sorg	gi (Da	niels p	oass fr	om
AU - Brown 2 run						
AU - Williams 1 ru	n (Vau	ıann kı	ICK). 1	:31.4	tn	

UW	AU
First Downs	15
Rushing AttYards37-128	40-203
Passing Yards203	157
Passing (C-A-I) 17-29-1	11-23-1
Total Offense331	360
Punts-Avg 4-38.5	8-45.2
Fumbles/Lost 0/0	0/0
Penalty-Yards 4-25	8-66
3rd Down Conv6-of-14	6-of-14
Time of Possession 31:00	29:00

RUSHING: (UW) Davis 17-77, Evans 3-19, Bernstein 1-2, Smith 4-1, Stocco 1-(-14), Sorgi 10-(-26); *(AU)* Williams 18-68 (2 TD), Campbell 9-67, Brown 13-62 (2 TD).

**PASSING:** (*UW*) Sorgi 13-22-1, 169 (TD); Stocco 4-7-0, 34; (*AU*) Campbell 10-22-1, 138; Williams 1-1-0, 19.

RECEIVING: (UW) Williams 6-57, Evans 4-51, Charles 3-48, Daniels 1-14, Bernstein 1-8, Smith 1-6; (AU) McIntyre 3-74, Daniels 3-40, Johnson 2-21, Taylor 1-13, Obomanu 1-6, Brown 1-3.

Attendance: 55,109

### 2005 NOKIA Sugar Bowl



### Virginia Tech 13 Auburn 16

January 3, 2005 Louisiana Superdome New Orleans, Louisiana

Auburn completed a perfect season as the No. 3 Tigers held off a late Virginia Tech rally for a 16-13 victory in the NOKIA Sugar Bowl at the Louisiana Superdome. The win improved the Tigers' record to 13-0

and ensured the first 13-win season in school history.

Auburn, just the seventh team to go undefeated in league play since the Southeastern Conference went to divisional play in 1992, jumped out to a 16-0 lead in the first three quarters before the Hokies got on the board. Two late fourth-quarter scores allowed Virginia Tech back into the game, but an onside kick with two minutes left was recovered by the Tigers.

Jason Campbell, voted the NOKIA Sugar Bowl's Most Valuable Player, threw for 189 yards on 11-of-16 passing and one score. Campbell, who played his last game in an Auburn uniform, connected with Devin Aromashodu on a 5-yard touchdown pass late in the third quarter, giving the Tigers a 16-0 advantage.

The tandem of senior running backs Ronnie Brown and Carnell Williams rushed for 68 and 61 yards, respectively.

Placekicker John Vaughn connected on three field goals in the first half from 23, 19 and 24 yards to send the Tigers to a 9-0 lead entering halftime. The three field goals tied an Auburn record in a bowl game, last set by Jaret Holmes at the 1998 Peach Bowl.

4-35

6-of-15

After Campbell connected with Aromashodu for a 16-0

Auburn	6	3	7	0	_	16
AU - Vaughn 23 fie AU - Vaughn 19 fie AU - Vaughn 24 fie AU - Aromashodu : 10:39, 3rd VT - Morgan 29 pa failed), 6:58, 4t VT - Morgan 80 pa 4th	eld goa eld goa 5 pass ass fron	l, 1:10 l, 1:50 from n Rar	0, 1st 0, 2nd Camp ndall (F	Randa	all pas	s
			١	/Τ		AU
First Downs				19		14
Rushing AttY	ards.		22-	76		43-110
Passing Yards			2	99		189
Passing (C-A-I	)		21-38	3-2	1	1-16-1
Total Offense			3	75		299
Punts-Avg			. 5-35	5.2		4-43.0

Virginia Tech 0 0 0 13 — 13

**RUSHING:** (VT) Randall 9-45, Imoh 6-16, Humes 6-10, Hamilton 1-5; (AU) Brown 14-68, C. Williams 19-61.

**3rd Down Conv....** 3-of-12

Time of Possession . . . . . 26:26

**PASSING:** (VT) Randall 21-38-2, 299 (2 TD); (AU) J. Campbell 11-16-1, 189 (TD).

**RECEIVING:** (VT) Hyman 5-71, Morgan 3-126 (2 TD), Royal 3-37, King 3-12, Clowney 2-23, Mazzetta 1-20, Humes 1-10; (AU) Taylor 5-87, Mix 2-68, C. Williams 2-(-6), Wallace 1-35, Aromashodu 1-5 (TD).

Attendance: 77,349

AU lead, Virginia Tech's Josh Morgan found the end zone twice -- the first on a 29-yard reception from Bryan Randall and the second on an 80-yarder with two minutes to play.

The win gave Auburn three straight bowl game victories, a first for the school since 1982-84. It also sent Auburn to its 15th straight victory dating back to the 2003 season, the program's longest since 1993-94 and second longest streak in school history. The 15 consecutive wins gave the Tigers national prominence as the third-longest in the nation at the end of the season, trailing only Southern California and Utah.

### 2006 Capital One Bowl



#### Wisconsin Auburn

24 10

January 2, 2006 Citrus Bowl Orlando, Florida

Brian Calhoun rushed for 213 yards and one touchdown and John Stocco passed for 301 yards and two scores as Wisconsin defeated Auburn, 24-10, in the 2006 Capital One Bowl. The loss snapped Auburn's three-game bowl win-

ning streak.

Wisconsin took a 17-0 lead into halftime, but the Tigers scored 10 straight points to pull within 17-10 early in the fourth quarter. Brandon Cox found Courtney Taylor for a 9-yard score at the 14:49 mark of the fourth to pull Auburn within seven.

However, Calhoun rushed for a 33-yard touchdown less than two minutes later, giving the Badgers the final 24-10 outcome.

Cox finished 15-of-33 for 137 yards and one touchdown, while Kenny Irons rushed for 88 yards -- giving him 1,293 on the season - the sixth-best single-season mark in Auburn history.

Ben Obomanu ended his Auburn career with five receptions for 62 yards. His senior counterpart, Anthony Mix, caught two passes for 11 yards, giving him 1,010 yards in his career.

Wisconsin opened the game's scoring when Stocco found Brandon Williams on a 30-yard reception at the 7:55 mark of the first quarter.

UW's Taylor Mehlhaff connected on his only field goal of the day, a 19-yarder, at the end of the first quarter, then watched as Stocco found

Owen Daniels for a 13-yard touchdown pass in the second quarter.

John Vaughn connected on a 19-yard field goal, his 12th of the season, in the third quarter to put Auburn on the board.

Defensively, David Irons led the Tigers with 11 tackles.

Senior Wayne Dickens posted his second multiple-sack game of the season, finishing with two, while Stanley McClover had one.

Wisconsin	10	7	0	7	_	24	
Auburn	0	0	3	7	_	10	

UW - B. Williams 30 pass from Stocco (Mehlhaff kick), 7:55, 1st

UW - Mehlhaff 19 field goal, 0:21, 1st UW - Daniels 13 pass from Stocco (Mehlhaff kick), 7:19, 2nd

7:19, 2nd AU - Vaughn 19 field goal, 11:54, 3rd

AU - Taylor 9 pass from Cox (Vaughn kick), 14:49, 4th UW - Calhoun 33 run (Mehlhaff kick), 13:22, 4th

UW	AU
First Downs	19
Rushing AttYards42-247	35-99
Passing Yards301	137
Passing (C-A-I) 15-27-0	15-33-1
Total Offense69-548	68-236
Punts-Avg 3-45.3	6-45.7
Fumbles/Lost 2/1	1/1
Penalty-Yards 7-56	5-35
<b>3rd Down Conv.</b> 7-of-15	4-of-14
Time of Possession 31:48	29:12

RUSHING: (UW) Calhoun 20-213 (TD), B. Williams 4-35, Walker 2-9, Team 1-0, Stocco 5-(-10); (AU) K. Irons 22-88, Lester 7-31, Obomanu 1-8, Cox 5-(-28)

**PASSING:** *(UW)* Stocco 15-27-0, 301 (2TD). *(AU)* Cox 15-33-1, 137 (TD).

RECEIVING: (UW) B. Williams 6-173 (TD), Orr 4-74, Daniels 3-46 (TD), Calhoun 1-8, J. Walker 1-0; (AU) Obomanu 5-62, Aromashodu 2-16, Taylor 2-14 (TD), Mix 2-11, K. Irons 1-21, Lester 1-9, Wallace 1-4, Slauchter 1-0.

Attendance: 57,221

### 2007 AT&T Cotton Bowl Classic



#### Auburn 17 14 Nebraska

January 1, 2007 **Cotton Bowl** Dallas, Texas

John Vaughn's 42-yard field goal in the third quarter proved to be the game winner as Auburn took the 71st AT&T Cotton Bowl Classic with a 17-14 victory over Nebraska in Dallas.

Vaughn connected on his 20th field goal of the season at the 6:20 mark of the

third quarter, the game's only points of the second half, to give Auburn its 11th win of the season for the fourth time in school history.

The Auburn defense was stout against Nebraska, limiting the Cornhuskers to just 230 yards of total offense, including 73 in the second half. Karibi Dede began the defense's dominance in the first half, intercepting a Zac Taylor pass and returning it 52 yards to the Nebraska 9-yard line.

Just two plays later, the Auburn offense punched it in the end zone when Brandon Cox found Carl Stewart for a 9-yard score with 56 seconds remaining in the first quarter, evening the score at 7.

Early in the second quarter, the Tigers recovered a fumble at the Cornhuskers' 14 on a failed fake punt attempt. Four plays later, Stewart scored his second TD on a 1-yard run.

After Vaughn's third quarter field goal, the Huskers managed to get in Auburn territory just twice. They punted from Auburn's 34 in the third quarter, and Taylor threw a fourth-down incompletion from Auburn's 30 late in the fourth quarter.

The Tiger defense finished with two sacks and 11 tackles for loss, highlighted by Sen'Derrick Marks' 2.5. Will Herring finished with seven solo

7	3	0	_	17	
7	0	0	_	14	

NU - Swift 13 pass from Taylor (Congdon kick), 7:37, 1st

AU - Stewart 9 pass from Cox (Vaughn kick), 0:56, 1st AU - Stewart 1 run (Vaughn kick), 12:22, 2nd

NU - Jackson 20 run (Congdon kick), 9:00, 2nd AU - Vaughn 42 field goal, 6:20, 3rd

**Auburn** 

Nebraska

AU	NU
First Downs	17
Rushing AttYards35-67	38-104
Passing Yards111	126
Passing (C-A-I) 10-21-0	14-27-1
Total Offense	65-230
Punts-Avg 6-43.0	6-40.2
Fumbles/Lost	1/1
Penalty-Yards 6-45	4-45
<b>3rd Down Conv.</b> 4-of-12	5-of-14
Time of Possession27:00	33:00

RUSHING: (AU) K. Irons 24-72, Tate 4-23, Taylor 1-3, Stewart 1-1 (TD), Cox 5-(-32); (NU) Lucky 25-88, Jackson 7-38 (TD), Nunn 1-(-2), Taylor 4-(-5), Todd 1-(-

PASSING: (AU) Cox 21-10-0, 111 (TD); (NU)

Taylor 26-14-1, 126 (TD), Team 1-0-0, 0.

RECEIVING: (AU) Taylor 6-70, Rodriguez 1-18, McKenzie 1-12, Stewart 1-9 (TD), K. Irons 1-2; (NU) Lucky 6-67, Swift 3-44 (TD), Jackson 2-(-6), Purify 1-9, Nunn 1-8. Todd 1-4.

Attendance: 66,777

tackles, including two for loss, and was named the game's outstanding defensive player.

Cox finished the game 10-of-21 passing for 111 yards and one score. Of those 10 completions, six were to Courtney Taylor, who, on his fourth catch of the game, broke the Auburn school record for most receptions in a career. He finished with 153.

Kenny Irons paced the Tiger rushing game with 72 yards on 24

Nebraska started the game's scoring on a Nate Swift 13-yard touchdown reception from Taylor at the 7:37 mark of the first quarter.

With Auburn up 14-7 after Stewart's second quarter touchdown run, Brandon Jackson scored from 20 yards out to cap a 7-play, 72-yard drive that sent the teams into halftime tied at 14.

The win improved Auburn to 18-13-2 all-time in bowl games and 4-3 under head coach Tommy

### 2007 Chick-fil-A Bowl



Clemson 20 готі 23 Auburn December 31, 2007 Georgia Dome Atlanta, Georgia

Kodi Burns scored on a 7-yard run in overtime to lift No. 22 Auburn to a 23-20 victory over No. 15 Clemson in the Chick-fil-A Bowl, in the first overtime game in Auburn's bowl history.

Burns' score put the finishing touches on a performance that saw the

Tigers record season highs in plays and yards with a spread offense. Auburn ran 90 plays for 423 yards, including 47 rushes and a seasonhigh 43 passes.

Auburn scored first in a low-scoring first half, following a threeand-out by Clemson on the opening possession with an 11-play, 58-yard drive that culminated in Wes Byrum's 36-yard field goal.

After managing just 52 yards of offense in the first quarter, Clemson's C.J. Spiller raced 83 yards down the left sideline to give Clemson a 7-3 lead.

Auburn took the opening kickoff in the second half and marched 78 yards on 10 plays as Burns hit Mario Fannin with a 22-yard pass to give Auburn a 10-7 lead.

Clemson finished an 11-play drive with a 22-yard field goal on the first play of the fourth quarter, knotting the score at 10-10.

After Cox was intercepted, Clemson quickly drove 32 yards for the go-ahead score when James Davis plunged in from a yard out with

11:24 remaining.

Clemson 0 7 Auburn 3 0 7 7 6 — 23 AU- Byrum 36 field goal, 4:16, 1st CU - C.J. Spiller 83 yd run (Mark Buchholz kick), 13:14. 2nd AU - Mario Fannin 22 yd pass from Kodi Burns (Wes Byrum kick), 11:33, 3rd CU - Mark Buchholz 22 yd field goal, 14:58, 4th CU - James Davis 1 yd run (Mark Buchholz kick), AU - Ben Tate 1 yd run (Wes Byrum kick), 8:27, 4th CU - Mark Buchholz 25 yd field goal, OT

CU	AU
First Downs12	24
Rushing AttYards40-189	47-190
Passing Yards104	233
Passing (C-A-I) 14-33-0	26-43-1
Total Offense 73-293	90-423
Punts-Avg 8-43.1	8-38.6
Fumbles/Lost 1/0	0/0
Penalty-Yards 1-5	6-40
3rd Down Conv5-of-19	7-of-19
Time of Possession 29:14	30:46

AU - Kodi Burns 7 yd run, OT

**RUSHING: (AU)** Burns 13-69 (TD), Lester 14-57, Tate 14-54 (TD), Fannin 3-18, Cox 3-(-1); **(CU)** Spiller 8-112 (TD), Davis 23-72 (TD), Grisham 1-8, Harper 8-(-3) **PASSING:** (AU) Cox 39-25-1, 211, Burns 4-1-0, 22 (TD); (CU) Harper 33-14-0, 104

RECEIVING: (AU) Fannin 5-53 (TD), Dunn 5-39, R. Smith 4-45, Lester 3-24, Tate 3-19, Bennett 2-16, Billings 1-13, Hawthorne 1-12, Rodriguez 1-8, Trott 1-4 (CU) Kelly 4-36, Taylor 3-32, Grisham 2-24, Harris 2-12, Spiller 2-(-

Attendance: 74,413

Auburn answered right back, again mixing Cox and Burns in the backfield successfully during an 11-play, 70-yard drive. Cox's 18-yard pass to Robert Dunn and a 15-yard rush by Burns set up Ben Tate for a 1-yard run that tied the score at 17-17 with 8:27

In overtime, Clemson settled for a 25-yard field goal on its first possession.

On Auburn's overtime possession, Cox found Rod Smith for 12 yards on 3rd-and-13, then snuck ahead for 2 yards and the first down. Two plays later, Burns powered in for the score, sending the Auburn sideline into a frenzy.

Cox connected on 25-of-39 passes for 211 yards in his final game for Auburn.

The Auburn defense, led by defensive MVP Pat Sims, held Clemson to just 293 yards of offense and 12 first downs.

### 2010 Outback Bowl



#### Northwestern 35 [от] 38 Auburn

January 1, 2010 **Raymond James Stadium** Tampa, Florida

Neiko Thorpe tackled Zeke Markshausen the Auburn 2-yard line on a fake field goal attempt from the 5-yard line to preserve Auburn's 38-35 overtime victory over Northwestern after Wes Byrum's 21-yard field goal gave the Tigers the lead.

With the score tied 21-21, Ben Tate rushed for two touchdowns in the first eight minutes of the fourth quarter. The first came from 5 yards out with 10:10 left and the second was a 7-yard run that seemed to put the Tigers in control, 35-21 with 7:32 left.

Northwestern closed to 35-27 on a 2-yard Mike Kafka touchdown run with 3:20 remaining but the PAT was blocked by Antonio Coleman. With Auburn trying to run out the clock, Brad Phillips forced a Tate fumble at the Northwestern 31 with 3:11 to play. The Wildcats then drove 69 yards to score on a 18-yard touchdown pass from Kafka to Sidney Stewart with 1:15 to play and a tied the game on a successful two-point conversion.

Auburn's Demond Washington returned the ensuing kickoff to midfield before he fumbled, giving the ball back to the Wildcats with 1:03 to play. Northwestern then drove to the Auburn 26 where Demos missed a potential game-winning 44-yard field goal as time expired.

Auburn's defense picked off five Northwestern passes, with Walter

1140	uiii	3 U	CICI	isc p	ICK	cu c	111	11 4
N'Western Auburn		0 7	14 0	14 14	0 3	=	35 38	
AU - Burns 1 AU - McFadd kick), 4 NU - Brewer	en 100 1:37, 1	) yd i st	interce	eption r	eturn	(Byrur		
2:04, 1	st			,				
AU - Carr 46 NU - Brewer 3 3rd								nd
NU - Dunsmo 0:27, 3		yd pa	ass fro	m Kafk	a (De	emos k	ick),	
AU - Tate 5 y AU - Tate 7 y						1		
NU - Kafka 2						th		
NU - Stewart Brewer	), 1:15	, 4th		,	litchel	l pass	from	
AU - Byrum 2	1 yd fi	eld g	joal, C	) [				
				N	U		ΔI	J

NU	AU AU
First Downs34	18
Rushing AttYards37-89	39-190
Passing Yards532	235
Passing (C-A-I) 47-78-5	20-33-2
Total Offense	72-425
Punts-Avg 5-31.6	6-42.2
Fumbles/Lost0/0	3/2
Penalty-Yards 3-25	12-140
3rd Down Conv6-of-23	4-of-13
Time of Possession 34:11	25:49

RUSHING: (AU) - Tate 20-108 (2 TD); Zachery 1-50; McCalebb 6-18; Burns 5-16 (TD); Fannin 2-14; Todd 4-minus 15. (NU) - Schmidt 8-36; Kafka 20-30 (TD); A. Fields 3-8; Simmons 3-7; Markshausen 2-7; Concannon

PASSING: (AU) - Todd 20-31-0-235 (TD); Burns
0-2-2-0.(NU) - Kafka 47-78-5-532 (4 TD).
RECEIVING: (AU) - Adams 12-142; Fannin
3-10; Zachery 2-11; Carr 1-46 (TD); Burns 1-23; Blake
1-3.(NU) - Markshausen 12-84; Stewart 10-97 (TD);
Dunsmore 9-120 (TD); Brewer 8-133 (2 TD); Ebert 6-64; D. Fields 1-26; A. Fields 1-8.

Attendance: 49.383

McFadden and T'Sharvan Bell collecting two each and Thorpe one. McFadden's two interceptions came on Northwestern's first two drives and helped stake Auburn to an early 14-0 lead. His second interception was returned 100 yards for a touchdown.

Auburn took a 21-7 lead on a 46-yard Chris Todd pass to Quindarius Carr with 8:54 to go in the half. Northwestern drove the ball 90 yards from its own 6-yard line late in the half before Kafka threw his third interception, as Bell picked him off in the end zone with 29 seconds remain-

Northwestern closed to within 21-14 on a 35-yard touchdown pass on another Kafka to Brewer hookup with 2:42 remaining in the third. On their next play from scrimmage, Drake Dunsmore scored on a 66-yard pass from Kafka to tie the score.

Darvin Adams was named the Outback Bowl MVP after grabbing an Outback Bowl record-tying 12 receptions for a career-high 142 vards.

Twenty-one Outback Bowl records were broken and 11 more tied during the game. The Wildcats' total plays broke an NCAA record, as did the 98 plays for Kafka (78 passes, 20 rushes). The teams combined for Outback Bowl records of 73 points, 1046 yards of offense and 187 plays from scrimmage.

### **2011 BCS National Championship**



**Oregon** 19 **Auburn** 22 January 10, 2011 **University of Phoenix Stadium** Glendale, Arizona

Wes Byrum kicked the sixth and biggest game-winning field goal of his career on the last play of the game from 19 yards to give No. 1 Auburn a 22-19 victory over Oregon in the BCS National Championship Game. It was Auburn's second national title in history and ninth comeback win in 14 games during

the 2010 season.

After Oregon had tied the score at 19 with a touchdown and two point conversion with 2:33 to go, the biggest drive in Auburn history began at its own 25-yard line. After a 15-yard pass from Cam Newton to Emory Blake, Michael Dyer, who was named the Offensive Player of the Game after rushing for 143 yards on 22 carries, looked to be tackled after a short gain, but was never down while laying on top of an Oregon defender, and he bounced up to complete a 37-yard run to the Oregon 23.

After short gains by Dyer and Newton, Dyer followed with a 16-yard gain up the middle to the 1 with 10 seconds remaining. One play later, Byrum provided the final heroics.

Oregon scored on the second play of the second quarter on a 26-yard field goal by Rob Beard for the first points of the game. On Auburn's next possession, Newton threw a 35-yard touchdown pass to Kodi Burns for a 7-3 Auburn lead.

Oregon responded after taking over at the Duck 7 as Thomas threw an 81-yard pass on first down to Meahl, then found James on an 8-yard TD pass. A 2-point conversion run by kicker Rob Beard on a fake gave Oregon an 11-7 lead.

The Tigers then drove to the Oregon 1, but Newton's fourth-down pass

to Eric Smith fell incomplete. On first down, Mike Blanc tackled James in the end zone for a safety to draw the Tigers to within 11-9 with 3:26 left in

After Oregon kicked off following the safety, Auburn quickly covered 66 yards in six plays, capped by a Newton to Blake 30-yard touchdown pass to give the Tigers a 16-11 lead at the half.

On the opening drive of the second half, Wes Byrum kicked a 28-yard field goal to give Auburn a 19-11 lead.

Oregon then reached a first-andgoal on the Auburn 3, but the Tigers held the Ducks for four plays, capped by a stop on fourth and goal from the 1 as Mike McNeil and Nick Fairley hit Kenjon Barner just shy of the goal line. Fairley was named the Defensive Player of the Game after recording five tackles, including three for losses and one sack, while also forcing a

Auburn ran a season-high and BCS Championship Game record 85 plays. The Tigers outgained the Ducks 519 yards to 449 as Newton was 20-of-34 for 265 yards and two touchdowns. He also rushed for 64 yards on 22 carries.

Oregon	0	11	0	8	_	19
Auburn	0	16	3	3	_	22

UO - Beard 26 yd field goal, 14:13, 2nd AU - Burns 35 yd pass from Newton (Byrum kick), 12:00. 2nd

UO - James 8 yd pass from Thomas (Beard rush), 10:58, 2nd

AU - Blanc safety, 3:26, 2nd

AU - Blake 30 yd pass from Newton (Byrum kick),

AU - Byrum 28 yd field goal, 11:30, 3rd

UO - James 8 yd pass from Thomas (Maehl pass from Thomas), 2:33, 4th

AU - Byrum 19 yd field goal, 0:00, 4th

U	O AU
First Downs	23 28
Rushing AttYards32-7	75 50-254
Passing Yards	74 265
Passing (C-A-I) 28-41	-2 20-35-1
Total Offense73-44	19 85-519
Punts-Avg 5-36	.8 6-40.4
Fumbles/Lost1	/0 2/1
Penalty-Yards 6-3	
3rd Down Conv8-of-1	15 9-of-17
Time of Possession 27:0	32:57

**RUSHING: (UO)** - James 13-49; Barner 11-32; Thomas 8-(-6). **(AU)** - Dyer 22-143; Newton 22-64; McCalebb 6-47.

PASSING: (UO) - Thomas 27-40-2-363 (2TD); Rice 1-1-0-11. (AU) - Newton 20-34-1-265 (2TD); TEAM

**RECEIVING: (UO)** - Maehl 9-133; Davis 6-60; James 4-39 (2TD); Tuinei 3-75; Paulson 3-48; Barner 2-8; Johnson 1-11. **(AU)** - Zachery 6-48; Adams 4-54; Blake 4-54 (TD); Lutzenkirchen 2-48; McCalebb 2-10; Burns 1-35 (TD); Fannin 1-16.

Attendance: 78,603

### 2011 Chick-fil-A Bowl



#### Virginia 24 **Auburn** 43

December 31, 2011 **Georgia Dome** Atlanta, Georgia

Offensive MVP Onterio McCalebb rushed for a season-high 109 yards and had 180 allpurpose yards, Emory Blake caught six passes for a career-high tying 108 yards and Barrett Trotter came off the bench to throw for 175 vards and one touchdown to lead Auburn to a 43-24 victory over Virginia in the Chick-fil-A Bowl in the Georgia Dome on Dec. 31.

Trotter completed 11-of-18 passes after he and Kiehl Frazier came in for injured starter Clint Moseley in the first quarter. Frazier had 16 carries for 55 yards and became the ninth Tiger to score two touchdowns in a bowl game. Tre Mason gained 64 yards on nine carries and had his first career rushing touchdown.

Auburn used a big second quarter as it scored 21 consecutive points to take control of the game, 28-14. After Virginia took a 14-7 lead, Auburn quickly answered as McCalebb ran it in from three yards out on third down to tie it 14-14 with 10:33 left in the half.

Then, Parkey successfully recovered his onside kick at the Auburn 41 as the Tigers went on to take the lead for good, 21-14, on Frazier's 1-yard third down rush with 8:44 left. Trotter completed a 50-yard pass to Blake to the Virginia 5.

Auburn's 14 consecutive points came on 11 plays and 144 yards in 4:08.

On the ensuing possession, Chris Davis snuffed out a Virginia fake field goal after Eltoro Freeman broke up a Cavalier pass in the end zone the play before. Auburn scored a touchdown on its third-straight possession as Trotter completed a 29-yard touchdown pass to McCalebb with 59 seconds left in the half to give Auburn a 28-14 lead

Virginia scored first, but walk-on Garrett Harper stepped up to help the Tigers even the score on the next possession. Harper blocked the first punt of his

Virginia 7 21 12 3 — 43 Auburn

VA - Burd 27 yd pass from Rocco (Randolph kick), 8:05, 1st

AU - Frazier 3 yd run (Parkey kick), 4:02, 1st

VA - Burd 6 yd pass from Rocco (Randolph kick), 12:59, 2nd AU - McCalebb 3 yd run (Parkey kick), 10:33, 2nd AU - Frazier 1 yd run (Parkey kick), 8:44, 2nd

AU - McCalebb 25 yd pass from Trotter (Parkey kick), 0:59, 2nd

vA - Randolph 24 yd field goal, 0:00, 2nd AU - Mason 22 yd run (Parkey kick), 11:09, 3rd VA - Parks 1 yd run (Randolph kick), 6:20, 3rd AU - TEAM Safety, 1:57, 3rd AU - Parkey 45 yd field goal, 0:47, 3rd

AU - Parkey 37 yd field goal, 8:09, 4th

VA	AU
First Downs	22
Rushing AttYards30-123	44-273
Passing Yards312	181
Passing (C-A-I) 26-41-1	12-23-0
Total Offense	454
Punts-Avg 1-39.0	3-49.0
Fumbles/Lost 1/1	2/0
Penalty-Yards 3-35	6-65
<b>3rd Down Conv.</b> 8-of-13	4-of-11
Time of Possession 28:40	31:20

RUSHING: (VA) - Parks 11-48 (TD): Richardson 6-33: Jones 8-32; Jennings 1-5; Millien 1-5; Hodges 1-3; Rocco 2-minus 3. (AU) - McCalebb 10-109 (TD); Mason 9-64 (TD); Frazier 16-55 (2TD); Trotter 5-32; Bray 1-16; Moseley 1-minus 1; TEAM 2-minus 2.

PASSING: (VA) - Rocco 26-41-1-312 (2TD). (AU) Trotter 11-18-0-175 (TD); Moseley 1-4-0-6; Bray 0-1-0-0.

RECEIVING: (VA) - Jones 7-90; Burd 6-103 (2TD); Jennings 4-35; Keys 2-24; Milien 2-23; Phillips 2-7; Terrell 1-29; Snyder 1-5; Parks 1-minus 4. (AU) - Blake 6-108; Bray 3-12; McCalebb 2-53 (TD); Wisner 1-8.

Attendance: 72,919

### **2014 BCS National Championship**



Auburn Florida State

January 6, 2014 Rose Bowl Pasadena, California 34

Auburn came with a blink of an eye of winning its second national championship in the last four years.

FSU stole a page out of Auburn's playbook for the dramatic finish when Kermit Whitfield re-turned a kickoff 100 yards with 4:31 for a brief lead, and then Jameis Winston threw a 2-yard touchdown pass to Kelvin Benjamin with 13

seconds remaining to send Florida State to 34-31 victory in the BCS Championship Game on Monday night in the Rose Bowl. It prevented the biggest comeback story in college football history, though Auburn still finished with a remarkable season and a 12-2 record. The Tigers came within seconds of winning their second national title in the last four seasons.

Oh, Auburn tried to win with its usual heroics. Tre Mason broke Bo Jackson's single-season rushing record when he scored on a 37-yard run with 1:19 remaining to give Auburn a 31-27 lead. But Winston, the Heisman Trophy winner, drove the Seminoles in for the game-winner.

Auburn had beaten Georgia, Alabama, and Missouri to get this far, and won four games in the final minute, or second. But not this night. Florida State was the one with the heroics.

Auburn led 21-3, then found itself up 21-20 with 10:55 left in the game. Florida State took the lead in the fourth quarter, but Mason's TD run gave the Tigers a late

Auburn found new pages in its playbook in the first half, throwing touchdown passes to Tre Mason and Melvin Ray for the first time in their careers as Marshall out-played the Heisman winner Winston in the first half.

Marshall completed passes to seven different receivers in the first half. But even

with the passing, Auburn stuck with its familiar successful formula of letting Ma-

237 20-35-0

66-385

6-42.8

2/1

8-60

son run. The tailback who went for 304 yards on 46 carries hit halftime Monday night with 96 yards on 18 carries.

Marshall hit the break having hit 7-of-13 passes for 113 yards and those two touchdown. Winston was only 6-of-15 passing for 62 yards and no touchdowns, though he did set up FSU's only first-half touchdown with a nice scramble to the Auburn 3.

Auburn got two early sacks against him, then forced him to fumble to set up the Tigers' third touchdown.

Credit punter Steven Clark for setting up Auburn's first touchdown when he flipped the field when he kicked the ball dead at the Florida State 2. The Seminoles couldn't move it, and, after a Chris Davis punt return, the Tigers found themselves in great field position at the FSU 25. Six plays later, Marshall threw a 12-yard touchdown pass to Mason to make it 7-3 Auburn with 3:07 left in the first quarter.

Auburn scored on its next possession in a most surprising way when Marshall found Ray running alone down the middle of the field for a 50-yard touchdown pass and a 14-3 lead with 13:48 left in the second quarter.

Auburn kept hammering away at Winston, and, after a short run, recovered his fumble at the FSU 27. Marshall made it 21-3 when he ran around end on a 4-yard run with 5:01 left in the second quarter. Florida State got that touchdown back after successfully faking a punt, watching Winston run for 21 to the Auburn 3 and scoring on the next play on a Devonta Freeman run. That made the halftime score 21-10.

career as Auburn took over on the Virginia 15. The Tigers tied it 7 14 0 10 — 31 3 7 3 21 — 34 Auburn FSU 7-7 as Frazier scored on a 3-yard touchdown run up the middle with 4:02 left in the opening FSU -Aguayo 35 yd field goal, 9:53, 1st AU - Mason 12 yd pass from Marshall (Parkey kick), quarter. McCalebb set it up with 3:07. 1st

2nd

00:13, 4th

Penalty-Yards....

Punts-Avg. . . . . . . Fumbles/Lost . . . .

First Downs

a 12-yard run the play before. Mason scored his first career rushing touchdown to open the third quarter with a 22-yarder to put Auburn up 35-17 almost four minutes in.

Virginia scored with 6:20 left in the third, cutting the lead to 35-24, but the Cavaliers would come no closer.

Steven Clark pinned Virginia at its own 6-yard line and the Tigers defense held the Cavs to three and out as Gabe Wright made his first career sack at the 1-yard line. Then, Angelo Blackson blocked UVa's punt out of the end zone for a safety and a 37-24 lead with 1:57 remaining in the third. It's the first time Auburn had blocked two punts in the same game since 2003 vs. Louisiana-Monroe.

Quan Bray took the ensuing kickoff and returned it 57 yards to the Virginia 15. Parkey nailed a 45-yard field goal after a personal foul and false start penalty to make it 40-24 with 47 seconds to go in the third.

Parkey drilled his second field goal of the game, a 37-yarder, to give Auburn a 43-24 lead with 8:09 remaining.

16-45 (TD); Artis-Payne 1-1; Corey Grant 1-minus 3; Ricardo Louis 1-minus 6. (FSU) - Freeman 11-73 (TD); Winston 11-26; Williams 5-25; Wilder 3-21; Abram 1-3.

PASSING: (AU) - Marshall 14-27-1-217 (2 TD).

(FSU) - Winston 20-35-0-237 (2 TD).

RUSHING: (AU) - Mason 34-195 (TD); Marshall

AU - Ray 50 yd pass from Marshall (Parkey kick), 13:48,

AU - Marshall 4 yd run (Parkey kick), 5:01, 2nd

FSU - Aguayo 41 yd field goal, 6:05, 3rd

FSU - Freeman 3 yd run (Aguayo kick), 1:28, 2nd

FSU - Abram 11 yd pass from Winston (Aguayo kick),

AU - Parkey 22 yd field goal, 4:42, 4th FSU - Whitfield 100 yd kickoff return (Aguayo kick),

FSU - Benjamin 2 yd pass from Winston (Aguayo kick),

14-27-2

. 80-449

6-43.2

. 2/0

AU - Mason 37 yd run (Parkey kick), 1:19, 4th

3rd Down Conv......10-of-18

RECEIVING: (AU) - Coates 4-61; Bray 3-4; Louis 2-28; Uzomah 2-8; Ray 1-50 (TD); Mason 1-42 (TD); Davis 1-26. (FSU) - Green 9-147; Benjamin 4-54 (TD); Freeman 3-21; Shaw 2-4; Abram 1-11 (TD);

Attendance: 92,542

### 2015 Outback Bowl



**Auburn** 31 [OT] 34 Wisconsin January 1, 2015 **Raymond James Stadium** 

Auburn played it to the end, and then some, but it wasn't enough to beat Wisconsin and Melvin Gordon in the Outback Bowl on

Tampa, Florida

The Badgers won 34-31 in over-time when they made a field goal on their first possession, and Auburn missed a 45yard try when it got the ball.

Gordon rushed for 251 yards and three touchdowns, though Auburn had the lead with eight seconds left in regulation. Wisconsin tied the game a second later on a field goal, and won it in the first overtime period.

The end of the game was like the rest of the game, a see-saw affair that featured big runs and good plays.

Auburn quarterback Nick Marshall picked one good play, and then another, in two drives near the end that gave the Tigers two leads. That's when Auburn found the proper balance between the run and the pass.

The Tigers answered two Wisconsin leads with decisive drives. Cameron Artis-Payne scored on a 2-yard run with 2:55 remaining. Before that, the Tigers had taken the lead a drive that saw Artis-Payne rip off a 21-yard run, Corey Grant run for 21, too, and Marshall throw a 21-yard touchdown pass to C.J. Uzomah.

Marshall came through after that, too. He led the Tigers to the Wisconsin 7, and, on fourth down, his pass to Sammie Coates may have been a TD had it not been for pass interference. It didn't matter.

Artis-Payne scored on the next play.

#### 3 14 0 — 31 7 7 Wisconsin 0 14 10 3 —

UW - Clement 7 yd pass from Stave (Gaglianone kick), 1st,

AU - Artis-Payne 2 yd run (Carlson kick), 1st, 2:16 AU - Louis 66 yd pass from Marshall (Carlson kick), 2nd. 8:01

UW - Gordon 25 yd run (Gaglianone kick), 3rd, 12:09 AU - Carlson 51 yd field goal, 3rd, 9:32 UW - Gordon 53 yd run (Gaglianone kick), 3rd, :20

AU - Uzomah 20 yd pass from Marshall, 4th, 11:21 UW - Gorodn 6 yd run (Gaglianone kick), 4th, 7:58

AU - Artis-Payne 2 yd run (Carlson kick), 4th, 2:55 UW - Gaglianone 29 yd field goal, 4th, :07 UW - Gaglianone 25 yd field goal, OT, 15:00

	AU UW
First Downs	.21 31
Rushing AttYards 43-	219 54-400
Passing Yards	.216 121
Passing (C-A-I)	23-0 14-27-3
Total Offense 66-	435 81-521
Punts-Avg 4-4	45.8 3-26.3
Fumbles/Lost	. 0/0 0/0
Penalty-Yards	9-75 3-28
3rd Down Conv4-0	f-12 3-of-12
Time of Possession 20	6:56 33:04

RUSHING: (AU) - Artis-Payne 26-126 (2 TD), Louis 3-41, Grant 5-30, Marshall 7-18, Bray 1-5; (UW) - Gordon 34-251 (3 TD), Clement 15-105, Doe 2-39, Rushing

PASSING: (AU) - Marshall 15-22-0-217 (2 TD);

(UW) - Stave 14-27-3-121 (TD). RECEIVING: (AU) - Bray 5-63, Coates 4-24, Davis 2-21, Louis 1-66 (TD), Uzomah 1-20 (TD), Artis-Payne 1-18, Ray 1-5, Marshall 1-(-1); (UW) - Erickson 4-38, Arneson 2-33, Fumagalli 2-18, Clement 2-11 (TD), Gordon 2-2, Doe 1-10, Fredrick 1-9.

Attendance: 44,023

Auburn finished the season with a 8-5 record. Wisconsin finished at 11-

The Tigers led at the half, but Gordon carried four times for 55 yards, including the final 25, on the first series of the second half to tie Auburn at

On fourth-and-1, Gordon broke loose for a 53-yard touchdown run to give Wisconsin a 21-17 lead with 20 seconds left in the third quarter.

But Auburn mixed it up on the Badgers from there, with Artis-Payne ripping off a 21-yard run, with Corey Grant doing the same, and with Marshall throwing a 21-yard touchdown pass to Uzomah for a 24-21 lead with 11:21 left in the fourth quarter.

Auburn regained the lead on a career-long 51-yard field goal by Daniel

Wisconsin scored on its first series on a 7-yard pass from Joel Stave to Corey Clement, but the Tigers tied the game on a 2-yard touchdown run with 2:16 left in the first quarter, and went ahead on a Marshall 66-yard TD pass to Ricardo Louis.

Those plays, and interceptions by Trovon Reed and Jermaine Whitehead, had Auburn ahead 14-7 at the

The first half was more of the same for Marshall, who threw for a singlegame school record of 456 yards against Alabama in the previous game, then threw for 131 more in the first half against Wisconsin.

Auburn hit halftime with those 131 yards passing and 46 yards rushing.

### 2015 Birmingham Bowl



31 Auburn **Memphis** 10 December 30, 2015 **Legion Field** Birmingham, Alabama

Jeremy Johnson helped Auburn close its 2015 season in fine fashion when he came off the bench to lead the Tigers to a 31-10 victory over Memphis in the Birmingham

Johnson threw the go-ahead touchdown pass in the third quarter, ran for another

score early in the fourth and brought life to what had been a hard-fought game. It was 10-10 on a rainy day before the dramatics began in front of a Birmingham Bowl-record crowd of 59,430 in venerable Legion Field.

Auburn running back Jovon Robinson was named the game's MVP after rushing for 126 yards. The Tigers' defense turned in an MVP performance, too, holding previously-potent Memphis to 205 total yards.

Johnson's play, coupled with an Auburn defense that allowed just three points and Peyton Barber crossing the 1,000-yard rushing barrier for the season, allowed the Tigers to finish the season with a 7-6 record. Memphis finished at

Johnson, subbing for starter Sean White, threw an 11-yard touchdown pass to Jason Smith for the lead with 3:12 left in the third quarter. His 5-yard touchdown run on the first play of the fourth quarter made it 24-10.

Auburn Memphis	10 0	0 10	7 0	14 0	0 10	_	31 10
AU - Carlson 2 AU - K. Johns UM - Elliott 53 UM - Ball 53	son 8 y 3 yd fie	yd run eld goa	(Carls	on kic 1, 10:0	3		
AU - J. Smith 3rd, 3:12 AU - J. Johns	11 yd	pass	from J	. John	son (C	arlson	kick),

AU - Robinson 4 yd run (Carlson kick), 4th, 12:57

AU	UM
First Downs	13
Rushing AttYards 56-252	31-99
Passing Yards	106
Passing (C-A-I) 10-16-3	16-37-1
Total Offense	68-205
Punts-Avg 3-39.7	6-47.2
Fumbles/Lost 0/0	1/0
Penalty-Yards3-45	6-40
3rd Down Conv6-13	8-19
Time of Possession 34:17	25:43

RUSHING: (AU) - Robinson 27-126; Barber 12-41; Thomas 5-29; J. Johnson 3-26 (TD); K. Johnson 6-24 (TD); Smith 1-6; Louis 1-0; White 1-0; (UM) Dorceus 11-48; Cooper 4-26; Craft 5-12; Henderson 2-10; Frazier 3-6; Lynch 5- -1; Cross 1- -2 PASSING: (AU) - White 8-13-2-102; J. Johnson

1-1-0-11 (TD); Phillips 1-1-0-37; Smith 0-1-1-0; (**MEM**) Lynch 16-27-1-106

**RECEIVING: (AU)** - Ray 2-50; Stevens 2-25; M. Davis 2-7; K. Johnson 1-37; Louis 1-17; Smith 1-11 (TD), Barber 1-3; (UM) Frazier 4-47; Mayhue 4-26; Jones 3-16; Miller 3-10; Henderson 1-7; Cross 1-0

Attendance: 59,430

Barber's running allowed Auburn to have at least one 1,000-yard rusher in seven straight seasons.

Auburn showed a little trickery early in the game before pounding away at Memphis in the second half.

A fake punt set up a 20-yard Daniel Carlson field goal for Auburn's first score and Kerryon Johnson scored on an 8-yard run out of the wildcat formation for a 10-0 first quarter lead. Carlson's field goal was a record-setter. It gave him 23 on the season, a single-season Auburn record. Johnson's TD run came with 1:58 left in the first quarter.

A Memphis field goal and a Reggis Ball 56-yard interception return tied things up in the second quarter. Blake Countess came through with another big play for Auburn, blocking a Jake Elliott field goal try with 5:55 left before halftime.

### 2017 Allstate Sugar Bowl



#### Auburn 19 Oklahoma 35

**January 2, 2017 Mercedes-Benz Superdome New Orleans, Louisiana** 

Starting quarterback Sean White suffered broken forearm on the first drive of the game and Oklahoma ran past the Tigers in the second half in a 35-19 victory in the Superdome.

Running back Kerryon Johnson threw a 1-yard touchdown pass to Jalen Harris on the last play of the game, but that was Au-

burn's first touchdown since the first series of the game.

It was the most points Auburn allowed this season, and not even a 103 rushing game by Auburn 1,000-yard rusher Kamryn Pettway could change that.

The Tigers had surprised the skeptics this year. Auburn, picked to finish sixth in the SEC West in a preseason poll, finished tied for the second-best record in the league, and qualified for the Sugar Bowl as the highest-ranked SEC team outside of the playoffs. Auburn, which won six straight games when most everybody was healthy, finished 8-5, struggling late in the season as the injuries mounted. Oklahoma won its 10th straight game to finish 11-2.

White's star-crossed career includes touchdowns and injuries in each of his two seasons. He missed games last year, and then the final two regular-season game this season as well.

Coach Gus Malzahn said White was finally fully healthy in the days leading up to the Sugar Bowl. But the Sugar Bowl injury, likely in the first quarter, sidelined White again.

White knows the feeling. He suffered a shoulder injury at midseason this season and played through it before missing the Alabama A&M and Alabama games after aggravating the injury against Georgia in the 10th game of the sea-

Oklahoma quarterback Baker Mayfield, a Heisman Trophy finalist, simply

#### 7 6 0 6 — 19 0 14 14 7 — 35 Oklahoma

AU - Cox 3 yd run (Carlson kick), 9:04, 1st OU - Andrews 13 yd pass from Mayfield (Seibert kick),

11:24, 2nd AU - Carlson 49 yd field goal, 7:16, 2nd

OU - Mixon 3 yd run (Seibert kick), 3:37, 2nd

AU - Carlson 39 yd field goal, 0:41, 2nd

OU - Westbrook 7 yd pass from Mayfield (Seibert kick), 12:39, 3rd

OU - Mixon 4 yd run (Seibert kick), 2:28, 3rd

OU - Perine 2 yd run (Seibert kick), 12:40, 4th AU - Harris 1 yd pass from K. Johnson, 0:00, 4th

	AU	OU
First Downs	22	28
Rushing AttYards	46-185	43-228
Passing Yards	154	296
Passing (C-A-I)	13-27-1	19-28-0
Total Offense		524
Punts-Avg	5-49.2	3-45.7
Fumbles/Lost	0/0	2/0
Penalty-Yards	6-63	10-100
3rd Down Conv	5-of-15	5-of-10
Time of Possession	26:42	33:18

RUSHING: (AU) - Pettway 24-101, K. Johnson 9-33, Franklin 5-16, White 3-15, J. Johnson 1-10, Stove 2-8, Cox 1-3 (TD), R. Davis 1-(-1). (OU) - Mixon 19-91 (2 TD), Perine 17-86 (TD), Mayfield 4-34, Westbrook 3-17.

PASSING: (AU) - White 4-10-0-35, J. Johnson 5-9-1-93, Franklin 37-0-025, K. Johnson 1-1-0-1 (TD). (OU) - Mayfield

RECEIVING: (AU) - Stove 4-39, Stevens 2-21, Slayton 1-56, K. Davis 1-13, Craig-Myers 1-12, K. Johnson 1-5, Truitt 1-4, Hastings 1-3, Harris 1-1 (TD). (OU) - Westbrook 6-59 (TD), Mixon 5-89, Andrews 3-69 (TD), Lewis 2-40, Mead 2-27, Basquine 1-13.

Attendance: 54.077

kept playing, scrambling and throwing touchdown passes. He raised his season TD total to 40 against Auburn.

The first half was a game of starts and stops. There were 11 penalties in the first 20 minutes. Most of them were by Oklahoma. The Sooners cleaned that up in the second half.

Auburn's offense looked good early, mixing things up, moving the ball smartly and scoring on its first drive of the game. Chandler Cox darted in from the 3 to give Auburn a 7-0 lead with 9:04 left in the first quarter.

With White hurt, the Tigers turned to ol' reliable Daniel Carlson for their next two scores of the first half, a 49-yard field goal to put Auburn up 10-7 with 7:16 left in the second quarter, and a 39-yard field goal about 6 1/2 minutes later.

But Oklahoma hit halftime up 14-13 thanks to a 13-yard scoring pass from Baker Mayfield to Mark Andrews, then a 3-yard run by Joe Mixon. Oklahoma outscored Auburn 14-0 in the third quarter, on a Mayfieldto-Dede Westbrook 7-yard pass and a 4-yard run by Mixon. Then Samaje Perine scored on a 2-yard run to make it 35-13 with 12:40 left in the fourth quarter.

Oklahoma finished with 524 yards. Auburn had 339.

### 2018 Chick-fil-A Peach Bowl



UCF 34 27 Auburn

January 1, 2018 **Mercedes-Benz Stadium** Atlanta, Georgia

Auburn's bid to win 11 games came up short Monday as the Tigers dropped a 34-27 decision to UCF in the Chickfil-A Peach Bowl.

Despite the loss, it was a game where Auburn never stopped fighting.

After falling behind 13-6 in the first half, the Tigers scored two quick touchdowns in the second half to take back the lead. It began with a 72-yard kickoff return from Noah Igbinoghene that got the crowd at Mercedes-Benz Stadium back in it. Then two plays later, Jarrett Stidham connected with Will Hastings for 26 yards and a touchdown to tie the game.

Hastings finished with six receptions for 117 yards, both career

The next time Auburn got the ball, the offense went 82 yards on 10 plays and scored on a four-yard touchdown run from Kerryon Johnson. It was Johnson's 18th rushing touchdown of the season and his 20th touchdown overall.

Johnson, who finished with 71 yards rushing on 22 carries, passed Stacy Danley for 11th on the Auburn career rushing list.

UCF responded with back-to-back touchdowns, but Auburn defensive tackle Derrick Brown kept the Tigers in it when he blocked a 23-yard field goal to keep it a one-possession game with just less than seven minutes remaining.

#### 0 13 7 14 — 34 3 14 14 7 — 27 UCF Auburn

AU - Carlson 25 yd field goal, 7:01, 1st

UCF - Wright 33 yd field goal, 11:11, 2nd

UCF - Milton 18 yd run (Wright kick), 8:51, 2nd AU - Carlson 46 yd field goal, 0:45, 2nd UCF - Wright 45 yd field goal, 0:00, 2nd

AU - Hastings 26 yd pass from Stidham (Carlson kick), 14:05 3rd

AU - K. Johnson 4 yd run (Carlson kick), 7:55, 3rd UCF - Anderson 12 yd pass from Milton (Wright kick), 1:30,

UCF - Snelson 8 yd pass from Milton (Wright kick), 11:36, 4th UCF - Burkett 45 yd interception return (Wright kick), 5:56, 4th AU - Stove 7 yd run (Carlson kick), 4:12, 4th

	UCF	AU
First Downs	20	28
Rushing AttYards	36-169	44-90
Passing Yards	242	331
Passing (C-A-I)	. 16-35-0	28-43-2
Total Offense		421
Punts-Avg	5-40.2	5-39.2
Fumbles/Lost		1/1
Penalty-Yards		8-61
3rd Down Conv	6-of-14	9-of-18
Time of Possession	25:45	34:15

RUSHING: (UCF) - Milton 13-116 (TD), Anderson 11-38. Killins, Jr. 10-28, Team 2-(-13). (AU) - K. Johnson 22-71 (TD), Martin 6-24, Stove 3-23 (TD), Barett 1-(-3), Stidham 12-(-25).

PASSING: (UCF) - Milton 16-35-0-242 (2 TD), (AU) Stidham 28-43-2-331 (TD).

RECEIVING: (UCF) - T. Smith 5-89, Snelson 4-39 (TD), Akins 2-56, G. Davis 2-38, Anderson 2-17 (TD), Killins, Jr. 1-3. (AU) - R. Davis 8-47, Hastings 6-117 (TD), Slayton 5-69, Craig-Myers 3-54, Cox 2-23, McClain 1-10, K. Johnson 1-6, Barrett 1-4. Stove 1-1.

Attendance: 71.109

Even after Stidham threw an interception that was returned for a touchdown on the following drive, the sophomore quarterback responded with an impressive six-play, 89-yard drive that made it a one-possession game once again. Eli Stove capped the drive with a seven-vard touchdown run, but Stidham completed three straight passes to Hastings for 61 yards.

For the game, Stidham finished 28 of 43 for 331

Ultimately, Auburn's comeback bid fell short. The Tigers got down to the UCF 21-yard line with a chance to tie the game, but Stidham's last-gasp attempt was intercepted in the end zone.

It was a disappointing end to a season that included 10 wins, wins over Alabama and Georgia, and a division title. It was also the final game for a group of 19 seniors that left their mark both on and off the field during their time at Auburn.

### 2018 Music City Bowl



63 Auburn **Purdue** 14

December 28, 2018 Nissan Stadium Nashville, Tennessee

Auburn blew out Purdue, 63-14, to win the Franklin American Mortgage Music City Bowl. The 63 points was a new SEC record for points scored in a bowl game, and the Tigers set a FBS bowl record with 56 of those 63 points in the first half.

The offense scored touchdowns on all seven of its first-half drives and finished with 586 total yards. Quarterback Jarrett Stidham completed 15 of 21 passes for 373 yards and a career-best five touchdown passes - which tied Auburn's single-game record.

His first touchdown toss came on the third play of the game when he connected with running back JaTarvious Whitlow on a 66-yard touchdown pass to put Auburn on the board first. It was Whitlow who scored again on the next drive, plunging in from two yards out, and after a Javaris Davis interception, the freshman tacked on a third touchdown, a 1-yard run, in the first six minutes to give Auburn the early 21-0 lead.

After Whitlow scored his three TDs, it was Darius Slayton's turn to get into the act. The junior wide receiver caught a 74-yard touchdown pass at the end of the first quarter and then scored on a 52-yard pass the very next drive to make it 35-7. He later added a third touchdown reception in the first half, hauling in a 34-yard reception over the top of a Purdue defender.

Auburn	28	28	7	0	_	63
Purdue	7	0	7	0	_	14

AU - Whitlow 66 yd pass from Stidham (Carlson kick), 1st, 13:57

AU - Whitlow 2 yd run (Carlson kick), 1st, 8:18 AU- Whitlow 1 yd run (Carlson kick), 1st, 6:59 PU - R. Moore 7 yd run (Evans kick), 1st, 3:25

AU- Slayton 74 yd pass from Stidham (Carlson kick), 1st, 2:48 AU - Slayton 52 yd pass from Stidham (Carlson kick), 2nd,

AU - Bryant 20 yd INT return (Carlson kick), 2nd, 12:29 AU- Schwartz 6 yd run (Carlson kick), 2nd, 5:36

AU- Slayton 34 yd pass from Stidham (Carlson kick), 2nd, 2:01 AU- R. Davis 5 yd pass from Stidham (Carlson kick), 3rd, 7:16

PU - Blough 22 yd run (Evans kick), 3rd, 5:29

	AU	PU
First Downs	24	17
Rushing AttYards	52-208	27-79
Passing Yards		184
Passing (C-A-I)	16-23-0	22-38-2
Total Offense	75-586	65-263
Punts-Avg	1-49.0	6-38.2
Fumbles/Lost	0/0	0/0
Penalty-Yards	3-35	6-60
3rd Down Conv	7-of-14	5-of-13
Time of Possession	34:11	25:49

RUSHING: (AU) - K. Martin 11-58, Willis 3-52, Shivers 11-33, Gatewood 3-28, Schwartz 4-12 (TD), Whitlow 7-10 (2 TD), Tolbert 6-9, Stidham 1-6, Miller 2-4, Hill 1-(-1), TEAM 3-(-3); (Purdue)- Purdue - M. Jones 10-35, Blough 7-19 (TD), Knox 7-15, R.Moore 3-10 (TD)

PASSING: (AU) -Stidham 15-21-0-373 (5 TD), Gatewood 0-1-0-0, Willis 1-1-0-5; (Purdue)- Blough 22-37-2-184, R.

RECEIVING: (AU) - R. Davis 5-23 (TD), Slayton 3-160 (3 TD), Schwartz 3-50, S. Williams 2-55, Whitlow 1-66 (TD) Cannella 1-16, King 1-8; (Purdue) - R. Moore 11-94, Zico 3-31, M. Jones 3-23, Herdman 3-17. Hopkins 2-19

Attendance: 59.024

With 160 yards receiving on the day, Slayton posted the third 100-yard receiving game of his career.

The other first-half TD came courtesy of the defense when Big Kat Bryant returned an interception 20 yards to the end zone on a ball that was deflected at the line of scrimmage by Tyrone Truesdell. It was Bryant's first career interception and score.

Not to be outdone by the offense, Auburn's defense held a high-octane Purdue to 14 points and 263 total yards. The Tigers finished with seven TFL and three sacks, including a sack from senior LB Deshaun Davis, who led the way with nine tackles. Auburn scored another touchdown on its opening drive of the second half as the Tigers went 78 yards on 12 plays and found the end zone on a 5-yard pass to Ryan Davis, the first touchdown catch of the season for the senior.



# LOTT IMPACT WINNER - UNANIMOUS ALL-AMERICAN DEFENSIVE PLAYER OF THE YEAR DERRICK BROWN

