

2022 AUBURN BASEBALL

AUBURN ATHLETICS COMMUNICATIONS: 392 SOUTH DONAHUE DRIVE || AUBURN, AL 36849 || AUBURNTIGERS.COM || @AUBURN_BASEBALL

20	22 SCH	EDULE	
Day	Date	Opponent	Time/Result
Fri	Feb. 18	vs. Oklahoma	L, 0-3
Sat	Feb. 19	vs. #12 Texas Tech	W, 2-1
Sun	Feb. 20	vs. Kansas State	W, 12-1
WED	FEB. 23	TROY	W, 13-1
FRI	FEB. 25	YALE	W, 9-0
SAT	FEB. 26	YALE	W, 4-3
SAT	FEB. 26	YALE	L, 4-5 (10)
TUE	MAR. 1	ALABAMA STATE	6 PM
WED	MAR. 2	UAB	6 PM
FRI	MAR. 4	RHODE ISLAND	6 PM
SAT	MAR. 5	RHODE ISLAND (DH)	2 PM
SUN	MAR. 6	RHODE ISLAND	1 PM
Tue	Mar. 8	vs. Tennessee Tech	6 pm
FRI	MAR. 11	MIDDLE TENNESSEE	6 PM
SAT SUN	MAR. 12 MAR. 13	MIDDLE TENNESSEE MIDDLE TENNESSEE	2 PM 1 PM
TUE	MAR. 13 MAR. 15	KENNESAW STATE	6 PM
THU	MAR. 15	#6 OLE MISS	6 PM
FRI	MAR. 17	#6 OLE MISS	6 PM
SAT	MAR. 19	#6 OLE MISS	2 PM
Tue	Mar. 22	vs. South Alabama	6 pm
Fri	Mar. 25	at Texas A&M	6:30 pm
Sat	Mar. 26	at Texas A&M	2 pm
Sun	Mar. 27	at Texas A&M	1 pm
TUE	MAR. 29	JACKSONVILLE STATE	6 PM
Thu	Mar. 31	at #7 LSU	6 pm
Fri	Apr. 1	at #7 LSU	6:30 pm
Sat	Apr. 2	at #7 LSU	1 pm
Tue	Apr. 5	at UAB	6 pm
FRI	APR. 8	#2 VANDERBILT	6 PM
SAT	APR. 9	#2 VANDERBILT	TBA
SUN	APR. 10	#2 VANDERBILT	1 PM
TUE	APR. 12	SAMFORD	6 PM
Thu Fri	Apr. 14	at #3 Miss. State at #3 Miss. State	7 pm
Sat	Apr. 15 Apr. 16	at #3 Miss. State	6 pm 1 pm
TUE	APR. 19	ALABAMA STATE	6 PM
FRI	APR. 22	SOUTH CAROLINA	6 PM
SAT	APR. 23	SOUTH CAROLINA	2 PM
SUN	APR. 24	SOUTH CAROLINE	1 PM
Tue	Apr. 26	at Jacksonville State	6 pm
Fri	Apr. 29	at #16 Tennessee	6 pm
Sat	Apr. 30	at #16 Tennessee	6 pm
Sun	Apr. 31	at #16 Tennessee	1 pm
FRI	MAY 6	#4 ARKANSAS	6 PM
SAT	MAY 7	#4 ARKANSAS	4:30 PM
SUN	8 YAM	#4 ARKANSAS	1 PM
Tue	May 10	at Troy	6 pm
FRI	MAY 13	ALABAMA	7:30 PM
SAT	MAY 14	ALABAMA	2 PM
SUN	MAY 15	ALABAMA	3 PM
Tue	May 17	at Samford	6 pm
Thu	May 19	at Kentucky at Kentucky	5:30 pm
Fri Sat	May 20 May 21	at Kentucky at Kentucky	5:30 pm 1 pm
Jal	IVIAY ZI	αι κεπιμική	ı þill
POST:	SEASON		
May 2		SEC Tournament	TBA
June 3		NCAA Regionals	TBA
June 1		NCAA Super Regionals	TBA
June 1	/-27	College World Series	TBA

Home games in **BOLD CAPS**

All home games at Plainsman Park | All times central
^ SEC Tournament



GAMES 8-9 AUBURN, ALA. (Samford Stadium-Hitchock Field at Plainsman Park)



AUBURN TIGERS (5-2, 0-0 SEC)

Head Coach: Butch Thompson (Birmingham-Southern, 1992)

Career Record: 223-165 (8th season) | Record at Auburn: 184-144 (7th season)



VS.

ALABAMA STATE HORNETS (3-5, 0-0 SWAC)

Head Coach: Jose Vazquez (Alabama State, 2002)

Career Record: 129-101 (6th season) | Record at ASU: 129-101 (6th season)



UAB BLAZERS (6-1, 0-0 C-USA)

Head Coach: Casey Dunn (Auburn, 1999)

Career Record: 415-423 (19th season) | Record at UAB: 6-1 (1st season)

>> QUICK HITTERS

- Tuesday's game is the first of six games in six days at Plainsman Park this week.
- Starting last Wednesday, the Tigers will have played 10 games in 12 days by the end of the week.
- Auburn's pitching staff has allowed 14 runs in the first seven games, the fewest since allowing 10 runs in the first seven games of the 1996 season.
- Auburn is 72-23 (.758) against non-conference opponents in the regular season since the start of the 2018 season, including 39-12 (.765) on the weekend.
- Junior college transfer Konner Copeland is set to start and make his Auburn debut Tuesday.
- Auburn is 11-1 all-time against Alabama State and 51-11 against UAB, including 31-3 at home.

PITCHING MATCHUP		
AUBURN	ALABAMA STATE	
TUE SO LHP Konner Copeland	(0-0, 0.00) vs. SO LHP Adiel Melendez	(0-0, 1.29)
AUBURN	UAB	
WED JR RHP Mason Barnett	(0-0, 0.00) vs. FR RHP Thomas Ballard	(1-0, 0.00)

GAME INFO

Date: Tuesday-Wednesday, Mar. 10-11, 2020

Game Time: 6 pm / 6 pm

Site: Auburn, Ala./ Plainsman Park (4,096)

TV: SEC Network+ (Wednesday)

Talent: Wiley Ballard (pxp), Mark Fuller (color)

Radio: 93.9/95.9 FM | AuburnTigers.com

Talent: Brad Law, Paul Ellen, Jason Caldwell

ALADAMA CTATE

ALABAMA STATE 3-5, 0-0 SWAC

Team Leaders

Batting Average: SO IF Corey King (.414)
Runs: SO IF Corey King (7)
2B: JR C Hunter May (3)
HR: Four tied (1)
RBI: SO IF Corey King (8)
Stolen Bases: SR IF Dilan Espinal (2-2)

AUBURN 5-2, 0-0 SEC

Team Leaders

Batting Average: SR IF Sonny DiChiara (.545)
Runs: SR IF Sonny DiChiara (11)
2B: SR IF Sonny DiChiara (6)
HR: SR IF Sonny DiChiara (3)
RBI: SO IF Cole Foster (9)
Stolen Bases: R-JR IF Blake Rambusch (3-4)

UAB 6-1, 0-0 <u>C-USA</u>

Team Leaders

Batting Average: FR C Henry Hunter (.421)
Runs: FR C Henry Hunter (8)
2B: R-SR IF Josh Sears (3)
HR: Two tied (2)
RBI: R-SR IF Josh Sears (10)
Stolen Bases: SR OF Caleb Floyd (4-4)

POTENTIAL STARTING LINEUP												
Pos.	#	Player	AVG	AB	R	Н	2B	3B	HR	RBI	SB-SBA	ВВ
С	6	Ryan Dyal	.238	21	8	5	1	0	0	4	0-0	6
1B	17	Sonny DiChiara	.545	22	11	12	6	0	3	7	0-0	5
2B	7	Cole Foster	.217	23	0	5	1	0	0	9	0-1	3
3B	11	Blake Rambusch	.321	28	7	9	0	0	1	3	3-4	1
SS	4	Brody Moore	.269	26	6	7	1	0	0	0	0-0	2
LF	8	Bryson Ware	.176	17	3	3	1	0	1	7	2-2	3
CF	5	Kason Howell	.280	25	5	7	0	0	1	7	1-1	4
RF	2	Josh Hall	.364	11	2	4	1	0	0	0	1-1	2
DH	16	Cam Hill	.000	5	0	0	0	0	0	0	0-0	0



AUBURN'S RECORD WHEN...

AGBORN S RECORD WITEN		Under
	2022	Thompson
Overall	5-2	184-144
SEC	0-0	63-86
Non-Conference	5-2	109-47
Postseason	0-0	15-14
Home	3-1	124-64
Away Neutral	<u>0-0</u> 2-1	42-61 16-17
Current streak	2-1_ L1	16-1/ L1
Last 5 games	4-1	4-1
Last 10 games		
Situational:	2.0	125 10
AU scores first	3-0 2-2	126-48 58-96
Opp. scores first AU scores 4+ runs	<u> </u>	166-64
AU scores 3 runs or less	1-1	18-80
AU leads after 7 innings	4-1	149-15
8 innings	4-1	169-13
AU trails after 7 innings	0-1	12-104
8 innings	0-1	4-113
Game tied after 7 innings	1-0	19-22
8 innings	1-0	6-13
Extra Innings	0-1	9-16
1-run games	2-1	38-40
2-run games	0-0	21-14
3-run games Games decided by 5+ runs	<u>0-1</u> 3-0	20-19 87-43
vs. LH Starter	0-1	<u> </u>
vs. RH Starter	5-1	130-96
More hits than opponent	3-0	137-25
Fewer hits than opponent	1-2	30-109
Hits are tied	1-0	15-11
AU has 10+ hits	3-0	<u>111-56</u>
Opp. has 10+ hits	0-0	43-90
Hit a home run	3-1	120-58
Opp. hits a home run	<u>0-2</u> 0-1	75-91 C1 31
AU quality start Opp. quality start	0-1	61-21 25-56
AU commits no errors	3-1	80-37
Opp. commits no error	3-1	48-73
By Day:	1 0	מת מכ
Sunday	1-0	29-26 1-2
Monday Tuesday	<u> </u>	37-16
Wednesday	1-0	15-6
Thursday	0-0	7-14
Friday	1-1	45-33
Saturday	2-1	47-45
Day Games (first pitch before 6 p.m.)	4-2	110-77
Night Games (first pitch after 6 p.m.)	1-0	74-67
Doubleheaders	0-0	21-13
By Month:		
February	5-2	45-14
March	0-0	61-35
April	0-0	38-46
May	0-0	28-41
_June	0-0	10-7
By Jersey:		
White	1-0	<u>51-30</u>
Blue	0-2	33-31
Orange	2-0	41-29
Gray Pinstripes	1-0 1-0	21-35 28-17
Cream Throwback	0-0	8-2
		<u> </u>

UNIVERSITY INFORMATION

Location	Auburn, Ala.
Enrollment	31,526
Founded	October 1, 1856
Nickname	Tigers
Colors	Burnt Orange and Navy Blue
President	Dr. Jay Gogue
Athletics Director	Allen Greene
Conference	Southeastern (SEC West)
Stadium / Capacity	Samford Stadium-Hitchcock Field
	at Plainsman Park / 4,096
Ticket Office Phone	855-282-2010

BASEBALL COACHING / SUPPORT STAFF

Head Coach	Butch Thomp	son (Birmingham-Southern, 1992)			
Record at Auburn /	Seasons	184-144 (.561) / 7th			
Career Coaching Rec	ord / Seasons	223-165 (.575) / 8th			
Assistant Coach	K	arl Nonemaker (Vanderbilt, 2002)			
Assistant Coach		Gabe Gross (Auburn, 2012)			
Volunteer Assistant		Tim Hudson (Auburn, 2021)			
Director of Player Deve	elopment	Aaron Everett (UT Martin, 2012)			
Director of Operations		Greg Drye (Southern Miss, 1998)			
Athletic Trainer	Anthony Sand	ersen (South Dakota State, 2004)			
Strength & Conditioning Chris Joyner (Minnesota State - Mankato, 20					

PROGRAM HISTORY

Modern Era Program Record (sin	ıce 1949)	1,993-1,377-4 (.591)
College World Series Appearanc	es / Last	5 / 2019
College World Series Record		3-10 (.231)
NCAA Regional Appearances/ La	ast	22 / 2019
NCAA Regional Record		51-45 (.531)
NCAA Super Regional Appearan	ces / Last	3 / 2019
NCAA Super Regional Record		3-5 (.375)
Last Postseason Opponent	Louisville /	2019 College World Series
Result		Lost, 5-3

POSTSEASON HISTORY

College World Series Appearances: 5 (1967, 1976, 1994, 1997, 2019)

Super Regional Appearances: 3 (1999, 2018, 2019)

NCAA Regional Appearances: 22 (1963, 1967, 1976, 1978, 1987, 1989, 1993-95, 1997-2003, 2005, 2010, 2015, 2017, 2018, 2019)

NCAA Regional Titles: 7 (1967, 1976, 1994, 1997, 1999, 2018, 2019)

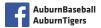
MEDIA RELATIONS

Baseball Contact: George Nunnelley, Asst. Director - Athletics Comm.

Cell: 502-609-9982

Email: gnunnelley@auburn.edu

Twitter: @gnunnelley
Associate AD: Kirk Sampson







2022 AUBURN BASEBALL ROSTER Wt. Exp. Ht. No. Name Pos. CI. B/T Hometown (Previous School) Blake Rambusch IF/OF R-Jr. R/R 5-9 JC Austin, Texas (Grayson College) 1 175 2 Iosh Hall 0F R-Jr. L/R 5-9 192 1L Birmingham, Ala. (Ole Miss) 3 OF 5-9 2L Brayton Brown 180 Selma, Ala. (Morgan Academy) Jr. R/R 4 **Brody Moore** IF Sr. R/R 5-11 183 3L Oneonta, Ala. (Oneonta) 5 Kason Howell OF 3L Argyle, Texas (Liberty Christian) Sr. R/R 6-0 180 6 R-So. L/R Senoia, Ga. (East Coweta) Ryan Dyal C 5-10 197 1L 7 Cole Foster IF So. 190 1L Plano, Texas (Plano Senior) S/R 6-1 8 Bryson Ware 0F Jr. R/R 6-2 193 1L Madison, Miss. (Pearl River CC) 9 RHP 6-3 220 HS Franklin, Tenn. (Brentwood) Cade Granzow Fr. R/R 11 Garrett Farguhar IF 5th R/R 5-11 187 2L Hoover, Ala. (Shelton State CC) 13 Ben Schorr C R-Fr. R/R 6-0 185 RS Columbus, Ga. (Columbus) Auburn, Ala. (Auburn) 14 Brooks Fuller LHP Sr. L/L 6-3 210 3L 16 Cam Hill IF/LHP So. L/L 6-5 214 1L Madison, Ala. (Bob Jones) 17 Sonny DiChiara IF 263 TR Hoover, Ala. (Samford) Sr. R/R 6-1 18 Mason Barnett RHP lr. R/R 6-0 218 2L Cartersville, Ga. (Cartersville) 19 IF 5-11 192 TR Mobile, Ala. (Samford) **Brooks Carlson** Gr. R/R 20 Hayden Mullins LHP Jr. L/L 6-0 194 2L Gallatin, Tenn. (Hendersonville) 21 RHP 6-4 199 2L Montgomery, Ala. (Trinity Presbyterian) Trace Bright lr. R/R 22 Garrett Wade LHP R-Jr. L/L 6-3 199 2L Hartselle, Ala. (Hartselle) 23 Parker Carlson 170 HS Mobile, Ala. (Faith Academy) RHP Fr. R/R 6-1 27 **Bobby Peirce** OF R-Jr. R/R 6-2 181 1L Scottsdale, Ariz. (South Mountain CC) 28 Nate LaRue C/RHP lr. R/R 6-3 217 2L Mobile, Ala. (McGill-Toolen) 29 6-2 3L Trussville, Ala. (Trussville) Carson Skipper LHP Sr. L/L 211 31 Mike Bello ΩF Fr. L/L 6-1 190 HS Oak Ridge, N.J. (Pope John XXIII) 32 Smiths Station, Ala. (Smiths Station) Carson Swilling RHP So. 196 1L R/R 5-11 34 Ben Bosse RHP Fr. R/R 6-1 194 HS Brenham, Texas (Brenham) 37 Mason Land IF L/R 5-10 173 JC Cantonment, Fla. (Chattahoochee Valley CC) Jr. 40 204 2L Dothan, Ala. (Northview) Blake Burkhalter RHP R/R 6-0 Jr. 41 RHP 5-11 200 HS Marietta, Ga. (Harrison) Iohn Armstrong Fr. R/R 43 Chase Isbell RHP R/R 6-2 198 TR Springville, Ala. (Samford) Jr. 44 Grant Newton RHP R-Jr. R/R 6-4 236 TR Orange County, Calif. (Santa Ana College) 45 Joseph Gonzalez RHP So. R/R 6-4 230 1L Humacao, P.R. (Leadership Christian Academy) 46 Chase Allsup RHP Fr. R/R 6-1 220 HS Dothan, Ala. (Dothan) 47 Tommy Sheehan LHP 209 TR Brielle, N.J. (Notre Dame) Gr. L/L 6-0 50 Jake Wyandt CR/R 5-11 195 TR Laurel, Md. (Presbyterian) Gr. JC 51 Luke Burk IF R/R 6-0 219 Galena, Mo. (Neosho County CC) Jr. 52 Jordan Armstrong RHP Sr. R/R 6-2 184 JC McDonough, Ga. (Chattahoochee Valley CC) 54 6-2 178 JC Mobile, Ala. (Pensacola State CC) Konner Copeland LHP So. L/L 57 Tyler Drabick TR Canton, Ohio (Lipscomb) RHP Gr. R/R 6-2 193 72 IF HS Helena, Ala. (Helena) Brody Moss Fr. L/R 5-11 173

COACHES & STAFF

30	Butch Thompson	Head Coach
35	Karl Nonemaker	Assistant Coach
39	Gabe Gross	Assistant Coach
15	Tim Hudson	Volunteer Assistant Coach
	Aaron Everett	Director of Player Development
	Greg Drye	Director of Operations
	Chris Joyner	Strength & Conditioning
	Anthony Sandersen	Athletic Trainer
	Jeremy Page	Athletic Trainer Intern

PRONUNCIATION GUIDE	
Ben BOSSE	
Sonny DICHIARA	. De-SHARE-uh
Ryan DYAL	DIAL
Garrett FARQUHAR	
Cade GRANZOW	Gran-ZO
KASON Howell	KAY-son
Chase ISBELL	IZ-bull
Ben SCHORR	SHORE
Jake WYANDT	Why-ANDT





BUTCH THOMPSON

HEAD COACH

THE AUBURN SKIPPER

- Eight College World Series appearances / 17 postseason appearances
- 2013 National Runner-up (Mississippi State)
- · 2001 National Champion (Birmingham-Southern)
- 2014 Baseball America/ABCA National Assistant Coach of the Year
- · 2006 FCA Coach of the Year
- Coached 18 pitchers who went on to pitch in the Major Leagues
- Recruited and coached 33 pitchers who were drafted out of college that weren't drafted out of high school

Butch Thompson enters his seventh season at the helm of the program in 2021, posting a record of 179-142 in his first six seasons. He led the program to the first College World Series appearance in 22 years in 2019 and took the Tigers to three straight regionals for the first time since 2001-03.

Butch Thompson was named Auburn's head baseball coach on October 22, 2015 and enters his seventh season with the Tigers in 2021.

Thompson, who spent three seasons as an assistant coach and recruiting coordinator at Auburn from 2006-08, returned to The Plains after seven seasons at Mississippi State as both associate head coach and pitching coach.

A native of Amory, Miss., Thompson has coached 31 Division I All-Americans and 40 all-conference performers. He has seen 18 of his former pitchers make their Major League Baseball debuts, including 12 since 2014, Thompson has also turned 33 pitchers who went undrafted out of high school into MLB draft picks.

Thompson had three pitchers drafted in the first 11 rounds in 2014 and five pitchers drafted, including three in the top 10 rounds, in 2013. He added a first-round selection in the 2016 draft, a third-round pick in Keegan Thompson in 2017 and the first No. 1 overall pick in program history in Casey Mize in 2018. With Tanner Burns also going as a supplemental first round pick in 2020, Auburn became one of four programs with a pair of pitchers drafted in the first round from 2018-20.

Along with his pitching pedigree, Thompson is also considered one of the top recruiters in the country. Since 2003, he has secured 14 recruiting classes that were ranked in the top 10 by either Baseball America or Perfect Game, including the No. 5 signing class in 2017 and a program record No. 4 class in 2018. His classes signed from 2006-08 at Auburn each ranked in the top 18 nationally, including the No. 5 class in 2008, which included All-American and SEC Player of the Year Hunter Morris.


In 29 years of coaching at the collegiate level, including 20 in the Southeastern Conference, Thompson has coached eight College World Series participants, including leading the Tigers to the program's first trip to the College World Series in 22 years in 2019. Thompson has also coached one national champion and a national runner-up, won nine conference championships and made 17 postseason appearances. He has also served as an assistant under three National Coach of the Year recipients.

Thompson was named the 2006 Fellowship of Christian Athletes SEC Coach of the Year while at Auburn and the 2014 Baseball America and American Baseball Coaches Association (ABCA) National Assistant Coach of the Year while at Mississippi State.

Thompson has returned the Tigers to prominence in five seasons on The Plains as he has guided the team to a 179-142 overall record and took the team to three straight NCAA Tournament appearances for the first time since 2001-03, including back-to-back super regionals for the first time in program history. After advancing to the College World Series in 2019 and a winner-take-all game three in the Gainesville Super Regional in 2018, the Tigers finished those respective seasons ranked as high as No. 8 and No. 9. It marked the third time in program history the team has finished back-to-back seasons in the top 10.

Entering the 2019 postseason as the No. 2 seed in the Atlanta Regional, Auburn became the only program to sweep a regional on the road in each of the last two potseasons before also becoming the first team to defeat North Carolina in a Chapel Hill Super Regional in 2019, punching its ticket to Omaha for the first time since 1997.

In seven seasons at MSU, Thompson made four NCAA regional trips, two Super Regionals, won the SEC Tournament and advanced to the College World Series finishing as NCAA runner-up in 2013. In three of his last four seasons in Starkville, the Bulldogs' staff ERA finished no higher than 3.06. Thompson's 2013 pitching staff was one of two nationally to finish in the top 15 in ERA, strikeouts per nine innings and hits allowed per nine innings.



In addition to his experience at Auburn and Mississippi State. Thompson also spent four seasons at Georgia from 2002-05, including a trip to the College World Series in 2004. While there, he guided the development of future Major Leaguers Josh Fields, Mitchell Boggs and Brooks Brown.

Thompson launched his coaching career as pitching coach and top assistant at Huntingdon College (Ala.) in 1993, before returning to his alma mater in Birmingham, where he helped lead the Panthers to back-to-back Southern States Conference Championships and in 1995 coached BSC to its first NAIA World Series berth.

Thompson left BSC briefly to serve as head coach at Jefferson State Community College in Birmingham in 1997. While at JSCC, he was honored as the Regional Tournament Coach of the Year, the ABCA Alabama Junior College Coach of the Year and the Southeast Region Coach of the Year after guiding ISCC to a 39-21 mark, the AJCAA Region 22 State Championship and a thirdplace finish in the NJCAA Division II World Series.

He returned to Birmingham-Southern as top assistant the following season, beginning a four-year run during the most successful span in BSC baseball history. The Panthers won 196 games and four TranSouth Conference Championships and made three-consecutive appearances in the NAIA World Series. BSC's 2001 team posted a school-best 55-11 mark and captured the NAIA National Championship.

In 2002, Thompson joined the SEC baseball coaching fraternity as a pitching coach and recruiting coordinator at Georgia and has been a part of the league for the past 17 seasons.

Thompson currently serves as the large-school representative for the Alabama Baseball Coaches Association and is an All-American committee member representing the South region for the ABCA.

Thompson prepped at Amory (Miss.) High School and later starred as a pitcher at Itawamba (Miss.) Community College from 1989-90. He is a member of both the ICC Athletic Hall of Fame (Class of 2014) and MACCC Hall of Fame (Class of 2021).

Thompson earned a Bachelor's Degree in History at BSC in 1992 and completed a Master's Degree in Sports Administration at UAB in 1996. He is married to the former Robin Ashe of Birmingham, Ala., and they are the parents of three daughters --- Anna, Olivia and Madelyn Gail.



NATIONAL POLLS

BASEBALL AMERICA

Feb. 28

- 1. Texas
- 2. Stanford
- 3. Notre Dame
- 4. Oklahoma State
- 5. Virginia
- 6. Ole Miss*
- 7. Vanderbilt*
- 8. LSU*
- 9. Oregon State
- 10. Arkansas*
- 11. Mississippi State*
- 12. Florida State
- 13. Arizona
- 14. Georgia
- 15. N.C. State
- 16. Tennessee*
- 17. Liberty
- 18. Florida
- 19. Georgia Tech
- 20. Sacramento State
- 21. Maryland
- 22. Long Beach State
- 23. UCLA
- 24. Old Dominion
- 25. Miami

D₁ BASEBALL

Feb. 28

- 1. Texas
- 2. Ole Miss*
- 3. Arkansas*
- 4. Oklahoma State
- 5. Vanderbilt*
- 6. Stanford
- 7. LSU*
- 8. N.C. State
- 9. Mississippi State*
- 10. Florida State
- 11. Arizona
- 12. Notre Dame
- 13. Oregon State
- 14. Florida
- 15. Georgia
- 16. TCU
- 17. Tennessee*
- 18. Georgia Tech
- 19. Texas Tech*
- 20. Liberty
- 21. Maryland
- 22. Miami
- 23. Sacramento State
- 24. North Carolina
- 25. Long Beach State

USA TODAY

Feb. 28

- 1. Texas
- 2. Ole Miss
- 3. Stanford
- 4. N.C. State 5. Vanderhilt*
- 6. Arkansas*
- 7. LSU*
- 8. Oklahoma State
- 9. Oregon State
- 10. Arizona
- 11. Tennessee*
- 12. Notre Dame
- 13. Georgia
- 14. TCU
- 15. Mississippi State*
- 16. Florida
- 17. Florida State
- 18. Texas Tech*
- 19. Liberty
- 20. Georgia Tech
- 21. Maryland
- 22. Virginia
- 23. Miami
- 24. North Carolina
- 25. Sacramento State

COLLEGIATE BASEBALL

Feb. 28

NEWS & NOTES

SCOUTING THE HORNETS

- · Alabama State is 3-5 overall, coming off a series win against UT Martin last weekend.
- Three of the team's five losses are by two or fewer runs.
- Offensively, infielders Corey King (.414) and Chris Lewis (.407) lead the way for a club hitting .258 as a team.
- On the mound, Adiel Melendez makes his second start after allowing one run in 7.0 innings against Samford last

SCOUTING THE BLAZERS

- UAB enters the week with a 6-1 overall record, coming off a series win at Southeastern Louisiana after sweeping Northwestern in four games to start the season.
- Former Auburn great Casey Dunn is in his first season at the helm of the UAB program after spending the previous 18 seasons at Samford.
- Offensively, the Blazers are hitting .316 as a team with four players hitting .400 or better through seven games.

ROSTER AT A GLANCE

• Auburn's 2022 roster consists of 21 returners and 19 newcomers, including seven freshmen and 12 transfers (six four-year, six JUCO).

LEGACY LEADERS

· Seniors Garrett Farquhar, Kason Howell, Brody Moore and Carson Skipper have been voted by their coaches and teammates as the Legacy Group for the 2022 season.

PITCHING ON POINT

- The Auburn pitching staff has allowed 14 runs (13 earned) through the first seven games of the season.
- The 14 runs through seven games are the fewest allowed since allowing 10 runs through seven games in 1996.
- · The four earned runs allowed in the State Farm Showdown to begin the season were the fewest in three games against Power 5 competition since 2019 (UT).

STRIKING 'EM OUT

- Auburn struck out a season high 19 batters in the series opener against Yale.
- The 19 strikeouts were the most in a game since striking out 20 in a 15-inning contest against Arkansas in 2019 and tied for the most in a nine-inning game in the Stat Crew era (since at least 1994).

SOLID STARTS

- Auburn starting pitchers are 3-0 with a 1.27 ERA and 31 strikeouts in 28.1 innings this season.
- Jordan Armstrong and Trace Bright started and finished the Yale series with a combined 17 strikeouts and three walks in 11.1 scoreless innings.
- · Bright turned in the first quality start of the season in game two of Saturday's doubleheader.

THE ARMSTRONGS

- John and Jordan Armstrong (unrelated) have yet to allow a run in a combined six appearances and 12.1 innings to begin their Auburn careers.
- · Jordan made his first career start in the series opener against Yale and pitched 5.1 scoreless innings with a career best 11 strikeouts and no walks.

NCBWA Feb. 21

- 1. Texas
- 2. Ole Miss* 3. Arkansas*
- 4. Stanford
- 5. Oklahoma State
- 6. LSU*
- 7. N.C. State
- 8. Arizona
- 9. Vanderbilt* 10. Mississippi State*
- 11. Florida State
- 12. Oregon State
- 13. Notre Dame
- 14. Long Beach State
- 15. Tennessee* 16. Georgia
- 17. Florida

21. Texas Tech*

- 18. Georgia Tech 19. TCU
- 20. Virginia
- 22. Miami 23. UCLA
- 24. Liberty 25. Maryland

PERFECT GAME Feb. 28

- 1. Texas
- 2. Stanford
- 3. LSU*
- 4. Oklahoma State 5. Vanderbilt*
- 6. Notre Dame
- 7. N.C. State
- 8. TCU
- 9. Ole Miss*
- 10. Georgia Tech
- 11. Arkansas 12. Arizona
- 13. Liberty
- 14. Tennessee*
- 15. Florida State
- 16. Oregon State
- 17. Mississippi State*
- 18. Miami
- 19. Texas Tech*
- 20. UCLA 21. Maryland
- 22. UC Irvine
- 23. Long Beach State
- 24. Georgia 25. West Virginia

- 1. Texas
- 2. Stanford
- 3. LSU*
- 4. Vanderbilt* 5. Georgia
- 6. Tennessee*
- 7. Oregon State
- 8. Oklahoma State 9. Notre Dame
- 10. Georgia Tech
- 11. Ole Miss
- 12. Virginia 13. N.C. State
- 14. Arizona
- 15. Liberty
- 16. Florida 17. Florida State
- 18. TCU
- 19. Maryland
- 20. Arkansas*
- 21. North Carolina 22. Miami
- 23. Texas Tech* 24. Mississippi State* 25. Louisiana Tech

AUBURN IN THE POLLS

BA D1 CB NC PG USA







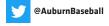












SONNY STARTS SLUGGING

- Senior transfer Sonny DiChiara leads the SEC in double (6) and ranks in the top three in average (.545), slugging (1.227), on-base percentage (.645), home runs (3) and total bases (27) through two weeks.
- Nine of DiChiara's first 12 hits are for extra bases and he has an extra-base hit in six of seven games this season, including multiple extra-base hits on three occasions.
- DiChiara is riding a seven-game hitting streak and has reached multiple times in all seven games. He reached safely in 11 of 12 plate appearances from Feb. 20-25 with the lone time he was put out coming on a sac fly.
- The senior slugger homered in each of his first three home games at Plainsman Park.

RAMBUSCH RAKES

- Junior college transfer Blake Rambusch, who ranked 11th in the NJCAA with a .444 average a season ago, is second on the team with a .321 average in his first seven games.
- The redshirt junior has reached base in 64 of the last 65 games dating back to the final 13 games of his freshman season at Grayson College in 2019.
- Rambusch hit his first career home run in the series finale against Yale, a go-ahead solo homer in the 8th inning.

HOWELL'S HEATING UP

- After going hitless in the first three games of the season, senior outfielder Kason Howell tied for the team lead with seven hits last week, including a career best three hits in back-to-back games to start the Yale series.
- Howell went 3-for-4 with a walk-off home run to clinch the series in game two against the Bulldogs.
- The walk-off homer was the first of Howell's career and the first by an Auburn player since Steven Williams in the 2019 Atlanta Regional.

BIG FLY FROM B-WARE

- Junior outfielder Bryson Ware hit his first career grand slam in the first inning of last Wednesday's 13-1 win against Troy.
- The grand slam was just the third by an Auburn player since 2018.
- Ware ultimately drove in a career high six runs in the contest.

SPEED KILLS

- Redshirt junior outfielder Josh Hall executed a straight steal of home in last Sunday's win vs. Kansas State.
- It marked the first time an Auburn player stole home since Justin Hargett pulled it off against Davidson on Mar. 3, 2010.

LIKE FATHER, LIKE SON

- Senior infielder Brody Moore is the son of former Auburn and All-SEC shortstop Brandon Moore (1991-94).
- After wearing No. 19 and playing second base/utility in his first three seasons on the Plains, Brody has a new number and position in 2022 No. 4 and shortstop just like his dad.
- Brody is 3-for-7 and has scored five runs in the last two games.
- Brandon hit .332 in four years and 242 games in an Auburn uniform. Brody is a .302 career hitter in parts of three seasons and 86 games.

BURKY AND SKIP IN THE BULLPEN

- Junior Blake Burkhalter and senior Carson Skipper were two of nine SEC relievers named to the NCBWA Stopper of the Year Watch List.
- Auburn is one of two SEC programs with multiple honorees.
- It marks the fifth straight season an Auburn pitcher has been recognized on the list, including the second straight for Skipper.
- The duo hasn't allowed a run and has surrendered just one hit in a combined four appearances and 8.0 innings.
- Burkhalter earned a two-inning save in his season debut vs. Texas Tech and the win last Saturday vs. Yale.

ONE-RUN AFFAIRS

- After going 6-11 one-run games last year, Auburn is 2-1 in one-run games this season.
- A year ago, thirteen of Auburn's 30 SEC games, including seven of its first 10, were decided by one run and seven more were decided by two runs.
- The Tigers went 4-9 in one-run games and 6-14 in games decided by two runs or less in league play.

BIG SHOES TO FILL

- Auburn is forced to replace its top three hitters and five everyday starters from a year ago in shortstop Ryan Bliss, third baseman Rankin Woley, first baseman Tyler Miller and outfielders Steven Williams and Judd Ward.
- The quintet combined to hit .296 with 192 runs, 50 doubles, 58 home runs and 191 RBI.

TWENTY-SIX YEARS IN THE MAKING

• Volunteer assistant and pitching coach Tim Hudson, who began his time on the Plains as a player in the fall of 1995, recently earned his degree in interdisciplinary studies with emphases on health promotion and philanthropy studies on Dec. 11, 2021.

MLB SUCCESS ON STAFF

- Auburn's coaching staff has 54 years of experience in professional baseball, including 32 years in the MLB between pitching coach Tim Hudson (17 years), hitting coach Gabe Gross (seven years), strength coach Chris Joyner (eight years).
- Other members of the coaching and support staff with professional experience include assistant coach Karl Nonemaker, director of player development Aaron Everett and athletic trainer Anthony Sandersen.

AUBURN IN THE MLB DRAFT

- The 2021 MLB Draft marked the 47th consecutive year Auburn had at least one player selected, tied for the longest active streak in the SEC.
- Ryan Bliss was drafted by the Arizona Diamondbacks in the second round with the 42nd overall pick in last year's draft, becoming the fifth-highest position player and ninth-highest draft pick overall in Auburn history.
- It marked the sixth straight season Auburn had a top-five-round pick, marking the first time in program history to accomplish the feat.

AUBURN IN THE NATIONAL AND SEC RANKINGS

(as of Feb. 28)

TEAM Hits/9.0 IP Fielding percentage ERA Hit by pitches Shutouts Sacrifice flies	TOTAL 5.14 0.988 1.86 16 1 5	NCAA 7 12 14 18 21 25	SEC 2 4 3 2 5 6
41 JOHN ARMSTRONG Appearances	TOTAL 4	NCAA 18	SEC 2
52 JOR. ARMSTRONG ERA	TOTAL 0.00	NCAA 1	SEC 1
21TRACE BRIGHT ERA Starts	TOTAL 0.00 2	NCAA 1 4	SEC 1 2
17 SONNY DICHIARA Doubles Sluggin percentage Total bases Average On-base percentage Home runs	TOTAL 6 1.227 27 .545 .645 3	NCAA 2 5 11 17 18 23	SEC 1 2 3 3 2 3
6 RYAN DYAL Hit by pitch	TOTAL 4	NCAA 22	SEC 3
45 J. GONZALEZ Starts	TOTAL 2	NCAA 4	SEC 2
28 NATE LARUE	TOTAL	NCAA	SEC
Sacrifice flies	2	8	3





THE LAST TIME...

BATTING SUPERLATIVES

5 hits in a game 6 hits in a game

Reached base 6 times

4 runs in a game 5 runs in a game 6 runs in a game

10-game hitting streak 15-game hitting streak 20-game hitting streak 25-game hitting streak 30-game hitting streak

3 doubles in a game 4 doubles in a game

2 triples in a game 3 triples in a game

2 home runs in one game 3 home runs in one game

7 RBI in a game 8 RBI in a game 9 RBI in a game 10 RBI in a game

Grand slam home run

Inside-the-park home run HR to begin game Two HR in one inning HR in consecutive at-bats HR in three consecutive at-bats

HR in consecutive games
HR in three consecutive games
HR in three consecutive SEC games HR in four consecutive games
HR in four consecutive SEC games HR in five consecutive games

Walk-off HR Pinch-hit HR

Pinch-hit grand slam HR in first at-bat of season HR in both games of DH

Hit for the cycle

Hit from both sides of plate in same inning Two hits in same inning

Stole home Stole two bases in a game Stole three bases in a game

Hit by a pitch 2 times in a game Hit by a pitch 3+ times in a game

Scored 20 or more runs Scored 25 or more runs Scored 30 or more runs

Scored 5 runs in an Inning Scored 6 runs in an Inning Scored 7 runs in an Inning Scored 8 runs in an Inning Scored 9 runs in an Inning Scored 10+ runs in an Inning Recorded 10+ hits in an Inning Scored in every inning

Recorded 15-19 hits

Recorded 20 or more hits

Hit 3 or more home runs in an inning Hit 3 or more home runs in a game Hit 5 or more home runs in a game Hit 7 or more home runs in a game Hit back-to-back home runs Hit back-to-back-to-back home runs

Had 5 doubles Had 6 doubles Had 7 doubles Had 8 doubles

Had 9+ doubles

Stole 5 bases in a game Stole 6 bases in a game Stole 7 bases in a game Stole 8 bases in a game

Walked 10+ times Did not strike out in a game Anfernee Grier at Kennesaw St. [5-for-6] (4/12/16) Tyler Johnstone vs. Elon [6-for-7, 2B, 3B] (2/25/05)

Bryson Ware vs. Alabama A&M [3-5, 3 BB] (2/24/21)

Blake Rambusch vs. Kansas State (2/20/22) Rankin Woley vs. #18 Boston College (3/6/21) Bryson Ware vs. Alabama A&M (2/24/21)

Rankin Woley, 12 games (2/28-3/21/21) Jonah Todd, 16 games, (4/8-5/7/17) A. Grier, 22 games, (5/31/15-3/22/16) Justin Fradejas, 27 games (3/23-5/7/10) Casey Dunn, 31 games (2/22 [G1]-4/15/97)

Ryan Bliss vs. LSU (5/6/21) Ken Dempsey vs. Georgia (1971)

Jay Gonzalez vs. Alabama State (2/28/12)

Kason Howell at Missouri (5/20/21) Tony Caldwell at Kentucky (4/9/11)

Brody Moore vs. Alabama A&M (2/24/21) Justin Bryant at Georgia (3/19/10) Hunter Morris at Georgia (3/21/10) Bob Berry vs. Huntington (4/15/82)

Bryson Ware vs. Troy (2/23/22)
Kason Howell at Alabama (4/15/21)
Ryan Bliss vs. #11 Ole Miss (5/25/21)
Dan Glevenyak at Jacksonville State (8th) (5/7/13)
Steven Williams vs. Texas A&M (5/15/21)
Edouard Julien vs. Alabama A&M/at UCF (2/20-22/19)
Sonny DiChiara vs. Yale (2/25-26/22)
Sonny DiChiara vs. Troy & Yale (2/23-26/22)
Trent Mummey (4/17-23/10)
Joseph Sanders (5/10-15/08)
Mike Bianucci (5/2-9/08)

Mike Bianucci (5/2-9/08 Tim Lemons (4/6-10/85)
Kason Howell vs. Yale (G1 - 2/26/22)

Cam Hill vs. Kentucky (3/26/21) Edouard Julien vs. BYU (G1 - 3/3/18) Steven Williams vs. Longwood (2/17/18) Dylan Ingram at #7 Mississippi St. (4/29/17)

Judd Ward [3B, 1B, HR, 2B] vs. Illinois-Chicago (G1 - 2/15/20)

Damon Haecker [5th inn.] vs. Jacksonvile St. (3/15/17) Bliss [1B, 1B] & Woley [2B, 1B] at #4 Ole Miss [8th] (3/21/21)

> Josh Hall vs. Kansas State (2/20/22) Blake Rambusch vs. Troy (2/23/22) Anfernee Grier vs. Southern (2/26/16)

Ryan Dyal vs. Yale (G1 - 2/26/22) Dan Glevenyak at Alabama (4) (4/11/14)

20 vs. Wright State (2/29/20) 25 vs. Longwood (2/17/18) 33 vs. Alabama A&M (2/24/21)

5, vs. Kansas State (5th) (2/20/22) 6, at Missouri (8th) (5/20/21) 7, vs. Chicago State (3rd) (3/8/20) 8, at UAB (5th) (3/19/19) 9, at #4 Ole Miss (8th) (3/21/21

14, vs. Alabama A&M (4th) (2/24/21) 11, vs. Furman (5th) (2/12/00) vs. Coppin State (3/18/14)

> 15, vs. Yale (2/25/22) 27, vs. Alabama A&M (2/24/21)

3, vs. Northeastern (6th) (G1 - 3/10/18) 3, at Missouri (5/20/21) 6, vs. Texas A&M (5/15/21) 7, vs. Mississippi State (5/8/10)

R. Woley & S. Williams vs. Samford (3rd) (4/20/21) R. Bliss, T. Miller & R. Woley vs. Texas A&M (1st) (5/15/21) **5, vs. Yale (2/25/22)** 6, vs. Jacksonville State (4/21/21) 7, vs. Chicago State (3/8/20) 8, vs. BYU (G1 - 3/3/18) 11, vs. Alabama A&M (2/24/21)

> 5, vs. Bethune-Cookman (5/6/14) 6, vs. #21 Tennessee (3/17/19) 7, vs. Presbyterian (5/8/12) 8, vs. Alcorn State (2/22/12)

> > 10, vs. Yale (G2 - 2/26/22) vs. Belmont (3/11/12)

PITCHING SUPERLATIVES

INDIVIDUAL

Nine-inning no-hitter Casev Mize vs. Northeasterm (3/9/18) (combined)

Mike Mueller [2.0], Lee Carter [1.0],
Brandon Channell [1.0], Reid Price [1.0], Andrew Skinner [1.0], Arnold
Hughey [1.0], Ken Clayton [1.0], Cory Dueitt [0.2], Sean Jones [0.1] Nine-inning no-hitter (combined) vs. UAB (3/19/02)

Seven-inning no-hitter Jason Johnson vs. LaGrange College (4/30/91)

Nine-inning perfect game Seven-inning perfect game Eric Brandon vs. Murray State (3/2/02) Jason Johnson vs. LaGrange College (4/30/91)

Nine-inning one-hitter (individual) Nine-inning one-hitter (combined) Keegan Thompson vs. Presbyterian (3/1/14) Tanner Burns [7.0], Cody Greenhill [2.0] vs. Chicago State (3/6/20) Kevin Davis [3.2], Jacob Milliman [1.1], vs. Radford (2/22/15) Five-inning one-hitter

Nine-inning two-hitter Tanner Burns [9.0] vs. Cincinnati (3/1/19)

Jack Owen vs. UTSA (3/9/19) Jack Owen vs. UTSA (3/9/19) K. Thompson vs. Arkansas & LSU (4/4 & 4/11/15) Complete game Complete game shutout Consecutive complete games

10 by Tanner Burns vs. Chicago State (3/6/20) 11 by Jordan Armstrong vs. Yale (2/25/22) Struck out 10 batters Struck out 11 batters Struck out 12 batters 12 by Casey Mize at Kentucky (3/23/18) 13 by Casey Mize vs. Texas A&M (3/16/18) Struck out 13 batters Struck out 15 batters 15 by Tanner Burns vs. Cincinnati (3/1/19)

TEAM Struck out 15+ batters

Jor. Armstrong [11], Joh. Armstrong [2], Allsup [2],

Swilling [1], Bosse [3] vs. Yale (2/25/22)
Fuller [4], Watson [4], Anderson [3], Greenhill [4],
Skipper [3], Wade [2] vs. #9 Arkansas (4/5/19)
vs. Ga State, at Missouri (4/5-7/16) Struck out 20+ batters Struck out 15 batters consecutive games

9-0 vs. Little Rock / 6-0 vs. Little Rock (3/12-13/21) 2-0 vs. UT Martin / 6-0 vs. UTSA / 5-0 vs. UTSA (3/6-9/19) Shut out an opponent Consecutive shutouts
Three straight shutouts Shut out an SEC opponent
Shut out an SEC opponent on the road
Consecutive SEC shutouts

3-0 at Missouri (5/21/21) 3-0 at Missouri (5/21/21) 3-0 at Missouri (5/21/21) 5-0 and 4-0 at Miss. State (3/27-28/15) 5-0 and 4-0 at Miss. State (3/27-28/15) 3-0 vs. 0klahoma (2/18/22) vs. #24 Missouri (4/11/18) Consecutive SEC shutouts on the road Was shut out Was held to one hit vs. #13 Arkansas (5/25/17) Was no hit

FIELDING SUPERLATIVES

Rankin Woley vs. Texas A&M (5/16/21) Luke Jarvis vs. Presbyterian (3/11/17) 2 errors in a game 3 errors in a game Brett Burnham at Alabama (4/5/00) 4 errors in a game

3 double plays turned in a game 4 double plays turned in a game vs. Baylor (2/27/21) at #1 Arkansas (4/3/21) 5 double plays turned in a game

Triple play (Auburn) vs. Memphis (5/22/78) Triple play (Opponent) at Florida [4th] (3/15/08)

Threw a runner out at HP to end game Will Holland vs. Presbyterian (3/12/17)

MISC. SUPERLATIVES

Won 10 or more consecutive games 15 (2/24-3/22/19) Won 15 or more consecutive games Won 8 or more consecutive SEC games 15 (2/24-3/22/19) 9 (4/1-21/95) Lost 5 or more consecutive games 5 (4/2-11/21)

Home winning streak 21 (1964-66) Road winning streak 14 (1967/1995) Season-opening winning streak

Extra-innings victory 10-6, at #20 Georgia [14 inn] (4/30/21) **Extra-innings loss** 4-5, vs. Yale [10 inn] (G2 - 5/26/22)

Swept a 3-game series Swept a road series Swept a road SEC series Swept a SEC series Swept a 4-game series Swept a doubleheader

Allowed 3 runs or fewer in a series Allowed 3 runs or fewer in a SEC series Allowed 4 runs or fewer in a series Allowed 4 runs or fewer in a SEC series Allowed 3 runs or fewer in a road series Allowed 3 runs or fewer in a SEC road series

Overcome a deficit of 7+ runs

Won a 1-0 game Lost a 1-0 game

Walk-off win Walk-off loss 17 (2/7-3/5/97)

vs. Presbyterian (2/19-21/21) at Alabama (4/20-21/18) at Alabama (4/20-21/18) vs. #21 Tennessee (3/15-17/19) Illinois-Chicago (2/14-16/20) Illinois-Chicago (2/15/20)

2, vs. Chicago State (3/6-8/20) 3 vs. Miss. State (3/27-29/15) 3 vs. UTSA (3/8-9/19) 4, vs. Georgia (4/23-25/15) 3 vs. Miss. State (3/27-29/15) 3 vs. Miss. State (3/27-29/15)

7 runs, [7-0, 12-8] vs. Florida A&M (2/22/17)

vs. Mercer (5/30/15) [NCAA Regional] vs. Ohio State (2/15/14)

vs. Yale [9 inn.] (G1 - 2/26/22) at Alabama [9 inn.] (4/17 /21)





HITTER PROFILES

31 • MIKE BELLO

6-1 • 190 • FR • Oak Ridge, N.J. • Pope John XXIII Roped a single thru the right side in his first career atbat vs. K-State (2/20)

CAREER STATISTICS

YEAR AVG GP-GS AB 2022 .500 2-0 2 2B 3B HR RBI SB-A 2 0 1 0 0 0 0 0-0

SEASON HIGHS **CAREER HIGHS** AB: 1, two times 1, two times H: 1. vs. Kansas State (2/20) 1. vs. Kansas State (2/20/22)

HR: --

3 • BRAYTON BROWN OF

5-9 • 180 • JR • Selma, Ala. • Morgan Academy

· Matched a career high with 3 RBI vs. K-State (2/20)

CAREER STATISTICS

YEAR	AVG	GP-GS	AB	R	н	2B	3B	HR	RBI	SB-A
2020	.267	14-7	30	6	8	2	0	1	4	0-0
2021	.200	18-4	25	7	5	1	0	2	8	0-0
2022	.111	3-3	9	0	1	0	0	0	3	0-0
TOTAL	.219	35-14	64	13	14	3	0	3	15	0-0

SEASON HIGHS CAREER HIGHS AB: 4, vs. Kansas State (2/20) 5, vs. AAMU (2/26/20) 3. vs. Oakland (2/19/20) H: 1 vs Kansas State (2/20) 2. vs. AAMU (2/24/21) 1, three times 2B: --RRI: 3 vs. Kansas State (2/20) 3 two times

51 • LUKE BURK ΙF

6-0 • 219 • JR • Galena, Mo. • Neosho County CC

CAREER STATISTICS

YEAR	AVG	GP-GS	AB	R	Н	2B	3B	HR	RBI	SB-A
2020*	.460	17-/	50	14	23	4	0	3	13	3-4
2021*	.270	39-/	126	31	34	6	0	5	22	0-1
2022	.000	2-0	2	0	0	0	0	0	0	0-0
TOTAL	.320	58-0	178	45	57	10	Ω	8	35	3-5

SEASON HIGHS CAREER HIGHS AB: 1, two times 6, at Allen County (3/7/20) 4. vs. Allen County (3/5/20) H: --2, vs. Ottawa (3/1/20) 2B: --HR: --1, eight times RBI: --3. five times

19 • BROOKS CARLSON ΙF

5-11 • 192 • GR • Mobile, Ala. • Samford

Rated by Baseball America as the No. 21 impact transfer

Two-time All-SoCon, 2020 All-America

CAREER STATISTICS YEAR AVG GP-GS AB R H 2B 3B HR RBI SB-A .343 62-61 230 2018* 48 79 16 10 1-3 .345 59-59 226 47 78 17 6 41 ∩-1 2020* .500 15-15 50 18 25 19 4 0 0-1 .301 50-49 186 38 56 37 2-2 TOTAL .344 186-184 692 151 238 50 4 25 144 3-7

SEASON HIGHS CAREER HIGHS AB: --6. three times 3, eight times H: --4. four times 2, five times 2B: --HD: --1. 25 times 7. at VMI (5/7/21) RBI: --

17 • SONNY DICHIARA

6-1 • 263 • SR • Hoover, Ala. • Samford

Leads the SEC in doubles and ranks top three in AVG, OBP, SLG, home runs and total bases

Riding a seven-game hit streak and has reached multiple times in all seven games

Rated by Baseball America as the No. 14 impact transfer

Rated by D1 Baseball as the No. 15 first baseman

Two-time All-SoCon, 2019 Freshman All-America

CAREER STATISTICS YEAR AVG GP-GS AB HR RBI SB-A 2019* .293 55-55 198 40 58 21 55 0-0 0 .273 56-56 194 44 53 Ω 18 46 0-0 22 11 12 0-0 2022 TOTAL .301 133-133 475 104 143 25 0 44 129

SEASON HIGHS CAREER HIGHS

AB: 5, vs. Yale (2/25) 6, two times R: 3, two times 3, five times H: 3, vs. Yale (2/25) 4. at Austin Peav (2/21/21) 2B: 2, vs. Oklahoma (2/18) 2, vs. Oklahoma (2/18/22) HR: 1, three times 2, eight times RBI: 4. vs. Trov (2/23) 6. at Wofford (4/26/21)

6 • RYAN DYAL

5-10 • 197 • R-SO • Senoia, Ga. • East Coweta

· Matched a career high in hits and RBI vs. K-State (2/20)

CAREER STATISTICS

YEAR	AVG	GP-GS	AB	R	н	2B	3B	HR	RBI	SB-A	
2021	.200	31-22	70	18	14	2	0	3	7	1-1	
2022	.273	4-4	11	5	3	0	0	0	3	0-0	
TOTAL	.210	35-26	81	23	17	2	0	3	10	1-1	

SEASON HIGHS CAREER HIGHS 5, two times AB: 4, three times R: 3, vs. Troy (2/23) 3, two times H: 2 two times 2 two times 2B: --1, two times 1, three times RBI: 3. vs. Kansas State (2/20) 3. vs. Kansas State (2/20/22)

11 • GARRETT FARQUHAR ΙF

5-11 • 187 • 5th • Hoover, Ala. • Shelton State

CAREER STATISTICS

YEAR	AVG	GP-GS	AB	R	Н	2B	3B	HR	RBI	SB-A
2018*	.331	52-/	175	39	58	8	2	1	32	10-13
2019*	.363	55-/	168	54	61	11	2	2	31	14-16
2020	.263	13-10	38	15	10	2	0	0	10	1-1
2021	.375	20-5	32	8	12	4	0	0	7	1-1
2022	.000	7-3	11	0	0	0	0	0	0	0-0
TOTAL	272	40-18	81	23	22	6	0	0	17	2-2
TOTAL	.333	147-18	424	116	141	25	4	3	80	26-31

SEASON HIGHS CAREER HIGHS AB: 3, three times 5, six times 4, two times H: --3. seven times 2, two times HR: --1. three times RBI: --4. two times

7 • COLE FOSTER

ΙF

6-1 • 190 • SO • Plano, Texas • Plano Senior

Hit a bases-clearing double against Troy (2/23) Rated by D1 Baseball as the No. 32 second baseman and No. 19 SEC prospect for the 2023 MLB Draft Rated by Perfect Game as the No. 58 sophomore

CAREER STATISTICS

YEAR	AVG	GP-GS	AB	R	Н	2B	3B	HR	RBI	SB-A
2021	.292	15-4	24	5	7	3	0	0	1	0-0
2022	.217	7-7	23	0	5	1	0	0	9	0-1
ΤΩΤΔΙ	255	22-11	47	5	17	4	Π	Π	10	∩-1

CAREER HIGHS SEASON HIGHS AB: 4, three times 4, five times 3. vs. AAMU (2/24/21) H: 2, vs. Troy (2/23) 2. two times 2B: 1, vs. Troy (2/23) 1, four times

RBI: 3, vs. Troy (2/23) 3, vs. Troy (2/23)

2 · JOSH HALL

OF

5-9 • 192 • R-JR • Homewood, Ala • Ole Miss

Went 2-for-6 with a double in two games vs. Yale Collected two hits and became the first AU player since 2010 to steal home vs. K-State (2/20)

CAREER STATISTICS

YEAR	AVG	GP-GS	AB	R	н	2B	3B	HR	RBI	SB-A	
2019*	.171	54-9	35	12	6	0	1	1	7	10-11	
2021	.326	20-10	43	10	14	2	2	0	9	5-6	
2022	.364	4-3	11	2	4	1	0	0	0	1-1	
TOTAL	.333	24-13	54	12	18	3	2	0	9	6-7	
TOTAL	.265	78-22	89	24	24	3	3	1	16	16-18	

SEASON HIGHS **CAREER HIGHS** AB: 5, vs. Kansas State (2/20) 5. two times 3, vs. AAMU (2/23/21) R: 1, two times 3, vs. AAMU (2/23/21) H: 2, vs. Kansas State (2/20) 2B: 1, vs. Yale (2/25) 1. three times 1, vs. Ark-Pine Bluff (3/20/19) RBI: --3, vs. AAMU (2/23/21)

16 • CAM HILL

6-5 • 214 • SO • Madison, Ala • Bob Jones

• Rated by Perfect Game as the No. 88 sophomore

CAREER STATISTICS

YEAR	AVG	GP-GS	AB	R	н	2B	3B	HR	RBI	SB-A
2021	.270	35-30	111	19	30	6	1	5	22	0-0
2022	.000	3-1	5	0	0	0	0	0	0	0-0
TOTAL	.259	38-31	116	19	30	6	1	5	22	0-0

SEASON HIGHS **CAREER HIGHS** AB: 3, vs. Oklahoma (2/18) 5, two times 4. at Missouri (5/20/21) R: -ш. ... 3. three times 2. vs. Texas A&M (5/16/21) 2B: --HR: 1, five times 4, vs. Boston College (3/6/21) RBI: --

5 • KASON HOWELL

6-0 • 180 • SR • Argyle, Texas • Liberty Christian

0F

- · Went 6-for-13 with a walk-off homer against Yale
- Matched a career high in hits in back-to-back games Rated by D1 Baseball as the No. 116 outfielder

CAREER STATISTICS

YEAR	AVG	GP-GS	AB	R	Н	2B	3B	HR	RBI	SB-A
2019	.262	63-63	225	31	59	10	0	0	28	14-16
2020	.359	11-10	39	8	14	7	0	0	6	0-0
2021	.260	52-51	177	29	46	12	0	8	30	8-13
2022	.280	7-7	25	5	7	0	0	1	7	1-1
TOTAL	.270	133-131	466	73	126	29	0	9	71	23-30

CAREER HIGHS SEASON HIGHS AB: 5, vs. Yale (2/25) 6, three times R: 2. vs. Yale (2/25) 3. three times H: 3, two times 3. seven times 2, vs. North Alabama (5/18/21) HR: 1. vs. Yale (2/26) 2. two times 5, at Missouri (5/20/21) RBI: 2, two times

37 • MASON LAND

5-10 • 173 • JR • Cantonment, Fla. • Chatt Valley

CAREER STATISTICS

YEAR	AVG	GP-GS	AB	R	Н	2B	3B	HR	RBI	SB-A
2020*	.250	3-1	4	2	1	0	0	0	0	0-0
2021*	.367	51-/	166	58	61	10	1	7	43	4-4
2022	.000	3-0	1	0	0	0	0	0	0	0-0
TOTAL	.363	57-1	171	60	62	10	1	7	43	4-4

CAREER HIGHS SEASON HIGHS AB: 1, vs. Troy (2/23) R: --4 two times H: --4, two times 2B: --2, vs. Snead State (5/9/21) HR: --2 vs Wallace-Dothan (4/29/21) RBI: -5, at Lurleen B. Wallace (4/7/21)

28 • NATE LARUE

6-3 • 217 • JR • Mobile, Ala. • McGill-Toolen · Rated by D1 Baseball as the No. 66 SEC prospect

CAPEED STATISTICS

YEAR	AVG	GP-GS	AB	R	Н	2B	3B	HR	RBI	SB-A
2020	.294	8-3	17	6	5	1	0	0	2	0-0
2021	.219	16-10	32	8	7	2	0	2	5	0-0
2022	.167	4-3	12	2	2	0	0	0	3	0-0
TOTAL	.230	28-16	61	16	14	3	Π	2	10	n-n

SEASON HIGHS **CAREER HIGHS** AB: 4. three times 5. vs. UIC (2/15/20) R: 1, two times 2, three times H: 1, two times 2, two times 2R: --1 three times 1, two times RBI: 2, vs. Kansas State (2/20) 2, two times

4 • BRODY MOORE IF

5-11 • 183 • SR • Oneonta, Ala. • Oneonta

CAREER STATISTICS

YEAR	AVG	GP-GS	AB	R	н	2B	3B	HR	RBI	SB-A
2019	.333	13-4	27	6	9	1	1	0	4	0-1
2020	.339	17-14	56	11	19	1	1	0	9	5-5
2021	.292	49-49	192	25	56	11	0	2	32	1-4
2022	.269	7-7	26	6	7	1	0	0	0	0-0
TOTAL	.302	86-74	301	48	91	14	2	2	45	6-10

SEASON HIGHS **CAREER HIGHS** AB: 5, vs. Yale (2/25) R: 3, vs. Troy (2/23) H: 2. two times 2B: 1, vs. Yale (2/25) 2, vs. AAMU (2/24/21) HR: --7. vs. AAMU (2/24/21) RBI: --





6. two times

3, two times

4. two times

1, two times

1 • BLAKE RAMBUSCH

5-9 • 175 • R-JR • Austin, Texas • Grayson

- Hit his first career AU homer in the finale vs. Yale Has reached base in 64 of the last 65 games dating
- back to the final 13 games of 2019 Rated by D1 Baseball as the No. 28 third baseman and No. 60 SEC prospect for the 2022 MLB Draft
- Ranked 11th in NJCAA with .444 average in 2021

CAREER STATISTICS

YEAR	AVG	GP-GS	AB	R	н	2B	3B	HR	RBI	SB-A
2019*	.333	55-/	174	52	58	14	2	4	46	4-4
2021*	.444	45-/	160	60	71	16	3	3	40	33-34
2022	.321	7-7	28	7	9	0	0	1	3	3-4
TOTAL	.381	107-7	362	119	138	30	5	8	89	40-42

SEASON HIGHS AB: 5. vs. Kansas State (2/20)

R: 4, vs. Kansas State (2/20) H: 3, two times 2B: --

4, four times 4. four times 3. vs. W. OK State (3/6/21) HR: 1, vs. Yale (2/26) 1, eight times RBI: 2, vs. Yale (2/25) 4, two times

8 • BRYSON WARE

OF

CAREER HIGHS

7. at McLennan (3/18/21)

6-2 • 193 • JR • Madison, Miss. • Pearl River

- · Hit his first career grand slam and drove in a career high 6 runs vs. Troy (2/23)
- Turned in an outfield assist to preserve a 1-0 lead vs. Texas Tech (2/19)

CAREER STATISTICS

YEAR	AVG	GP-GS	AB	R	н	2B	3B	HR	RBI	SB-A
2020*	.321	16-/	53	14	17	3	3	5	17	4-5
2021	.254	43-37	138	36	35	6	1	6	26	4-5
2022	.176	7-5	17	3	3	1	0	1	7	2-2
TOTAL	.245	50-42	155	39	38	7	1	7	33	6-7
TOTAL	.264	66-42	208	53	55	10	4	12	50	10-12

SEASON HIGHS AB: 5, vs. Yale (2/25) R: 1, three times

H: 2, vs. Troy (2/23) 2B: 1. vs. Yale (2/25) HR: 1, vs. Troy (2/23) RBI: 6, vs. Troy (2/23) CAREER HIGHS 5. five times

CAREER HIGHS

5, three times

2, five times

1, six times

2, five times

6, vs. AAMU (2/24/21) 3, four times 1, nine times 1, 12 times 6, vs. Troy (2/23)

50 • JAKE WYANDT C

5-11 • 185 • GR • Laurel, Md. • Presbyterian

CAREER STATISTICS

YEAR	AVG	GP-GS	AB	R	н	2B	3B	HR	RBI	SB-A
2018*	.208	30-/	53	22	11	2	0	2	14	11-14
2019*	.253	40-/	91	29	23	4	1	1	12	17-18
2020*	.133	10-7	15	0	2	0	0	0	0	0-0
2021*	.228	41-39	123	21	28	6	1	3	16	3-8
2022	.000	4-3	9	0	0	0	0	0	0	0-0
All*	.221	125-49	291	72	64	12	2	6	42	31-40

SEASON HIGHS

AB: 4, vs. Troy (2/23) R: --3, at Auburn (2/20/21) 2B: --2, at EKU (2/27/21 - G2) HR: --

PITCHER PROFILES

46 • CHASE ALLSUP

6-1 • 220 • FR • Dothan, Ala. • Dothan

Struck out the side in his AU debut vs. K-State (2/20)

CAREER STATISTICS

YEAR	ERA	W-L	G/S	ΙP	н	R	ER	BB	K	BAA
2022	0.00	0-0	2/0	2.0	0	0	0	2	5	.000
SEASO	N HIG	HS							CA	REER HIGHS
IP: 1.0,	two ti	mes							1.	0, two times
H:										
R:										
ER:										
K: 3	vs. K-	State (2/20)					3, vs. k	(-Sta	te (2/20/22)
BB: 2,	vs. Yale	e (2/25)					2, ۱	/s. Ya	ale (2/25/22)
PC: 25,	vs. Ya	le (2/2	5)					25, \	/s. Ya	ale (2/25/22)

41 • I. ARMSTRONG

RHP

5-11 • 200 • FR • Marietta, Ga. • Harrison

Leads the team and ranks top 25 in NCAA in apps

CAREER STATISTICS

PC: 13, vs. Texas Tech (2/19)

YEAR	ERA	W-L	G/S	IP	н	R	ER	BB	K	BAA
2022	0.00	0-0	4/0	3.0	1	0	0	1	4	.125

SEASON HIGHS	CAREER HIGHS
IP: 1.0, vs. OU (2/18)	1.0, vs. OU (2/18/22)
H: 1, vs. Yale (2/26)	2, vs. Yale (2/26/22)
R:	
ER:	
K: 2, vs. Yale (2/25)	2, vs. Yale (2/25/22)
BB: 1, vs. Texas Tech (2/19)	1, vs. Texas Tech (2/19/22)

52 • J. ARMSTRONG

RHP

73, vs. Yale (2/25/22)

5, vs. Kentucky (3/27/21) 9, vs. Little Rock (3/13/21)

5, at Arkansas (4/3/21)

91, vs. Little Rock (3/13/21)

13, vs. Texas Tech (2/19/22)

6-2 • 184 • SR • McDonough, Ga. • Chatt Valley

- Pitched 5.1 scoreless and struck out a career high 11 in his first career AU start vs. Yale (2/25)
- 2021 NJCAA Second Team All-America and Alabama Community College Conference Pitcher of the Year
- Ranked second in NJCAA in ERA in 2021

CAREER STATISTICS

YEAR	ERA	W-L	G/S	IP	н	R	ER	BB	K	BAA	
2019*	3.19	8-4	17/13	79.0	70	38	28	29	77	.222	
2020*	2.57	2-2	6/6	35.0	34	15	10	4	41	.245	
2021*	1.65	11-0	13/13	71.0	48	23	13	15	79	.179	
2022	0.00	1-0	2/1	9.1	5	0	0	2	16	.156	
TOTAL	2.36	22-6	38/33	194.1	157	76	51	50	213		

SEASON HIGHS	CAREER HIGHS
IP: 5.1, vs. Yale (2/25)	8.0, at Coastal Ala-Monroeville (5/8/21)
H: 4, vs. Yale (2/25)	11, at Coastal Ala-Bay Minette (3/30/19)
R:	6, three times
ER:	5, vs. Gordon State (2/2/19)
K: 11, vs. Yale (2/25)	11, vs. Yale (2/25/22)
BB: 2, vs. OU (2/18)	4, two times

18 • MASON BARNETT RHP

6-0 • 218 • JR • Cartersville, Ga. • Cartersville

- Rated by D1 Baseball as the No. 89 starting pitcher and No. 23 SEC prospect for the 2022 MLB Draft
- Rated by Perfect Game as the No. 48 junior

CAREER STATISTICS

PC: 73, vs. Yale (2/25)

YEAR	ERA	W-L	G/S	IΡ	н	R	ER	BB	K	BAA
2020	3.52	0-0	6/0	7.2	5	4	3	3	16	.192
2021	5.40	2-4	16/6	40.0	39	28	24	21	43	.265
2022	0.00	0-0	3/0	3.0	1	0	0	2	0	.100
TOTAL	4.80	2-4	25/6	50.2	45	32	27	26	59	.246

SEASON HIGHS **CAREER HIGHS** IP: 1.0. three times 7.0, vs. Little Rock (3/13/21) H: 1, vs. Yale (2/26) 6, vs. Kentucky (3/27/21) 6, at Ole Miss (3/20/21)

ER: --K: --**BB:** 1, vs. K-State (2/20) PC: 20, vs. Yale (2/26)

34 • BEN BOSSE

6-1 • 194 • FR • Brenham, Texas • Brenham

Struck out the side in his AU debut vs. Yale (2/25)

CAREER STATISTICS

BB: 1, vs. Yale (2/26)

PC: 18, vs. Yale (2/25)

YEAR	ERA	W-L	G/S	IP	Н	R	ER	BB	К	BAA	
2022	9.00	0-0	2/0	1.0	0	1	1	1	3	.000	
SEASO	N HIG	HS							CA	REER H	IGHS
IP: 1.0	vs. Ya	le (2/2	5)					1.0 ,	vs. Y	ale (2/25	5/22)
H:											
R: 1, vs	s. Yale	(2/26)						1,	vs. Ya	ale (2/26	5/22)
ER: 1, \	/s. Yale	(2/26)					1,	vs. Ya	ale (2/26	5/22)
K: 3. v	s. Yale	(2/25)						3.1	vs. Y	ale (2/25	(/22)

21 • TRACE BRIGHT

RHP

1, vs. Yale (2/26/22)

18, vs. Yale (2/25/22)

6-4 • 199 • JR • Montgomery, Ala. • Trinity

- Hasn't allowed an earned run in two starts and 11.0 IP
- Matched a career best with 6.0 IP vs. Yale (2/26)

CAREER STATISTICS

YEAI	R ERA	W-L	G/S	ΙP	н	R	ER	BB	K	BAA
2020	8.38	1-1	3/3	9.2	10	9	9	7	12	.278
2021	6.98	4-4	19/11	49.0	53	42	38	18	43	.276
2022	0.00	1-0	2/2	11.0	5	1	0	5	11	.139
TOTA	AL 6.07	6-5	24/16	69.2	68	52	47	30	66	.258

SEASON HIGHS **CAREER HIGHS**

IP: 6.0, vs. Yale (2/26) 6.0, two times 6, vs. Texas A&M (5/16/21) H: 3. vs. Yale (2/26) 7. at Ole Miss (3/21/21) R: 1. vs. Kansas State (2/20) 7, at Ole Miss (3/21/21) K: 6. vs. Yale (2/26) 7, vs. AAMU (2/23/21) 3. three times BB: 3. vs. Yale (2/26) PC: 83, vs. Yale (2/26) 86, vs. Texas A&M (2/28/21)

40 • B. BURKHALTER RHP

6-0 • 204 • JR • Dothan, Ala. • Northview

- Earned a save and win in his first two appearances
- Named to the NCBWA Stopper of the Year watch list

ID U D ED DD

- Has retired all 12 batters faced this season
- Rated by D1 Baseball as the No. 23 relief pitcher

CAREER STATISTICS

TEAR	EKA	VV-L	u/3	IP	п	ĸ	EK	DD	I.	DAA	
2020	2.08	0-0	4/0	4.1	6	1	1	3	3	.462	
2021	1.71	1-0	17/0	21.0	14	5	4	16	30	.182	
2022	0.00	1-0	2/0	4.0	0	0	0	0	3	.000	
TOTAL	1.53	2-0	23/0	29.1	20	6	5	19	36	.196	
SEASO	N HIGI	HS							CA	REER H	IGHS

SEASON HIGHS

2.1, two times
3, two times
2, at Lipscomb (3/16/21)
1, five times
4, three times
2, four times
48, vs. North Alabama (5/18/21)

23 • P. CARLSON

RHP

6-1 • 170 • FR • Mobile, Ala. • Faith Academy

ID U D ED DD

CAREER STATISTICS

TEAR	ERA	44-F	u/3	11	п	ĸ	ER	DD	- 1	DAA	
2022	4.50	0-0	2/0	2.0	2	1	1	0	2	.250	
SEAS0	N HIGI	HS		CA	REER HI	GHS					
ID. 1 0	two ti	mor							1	O two ti	mor

1.0, two times H: 2, vs. Yale (2/26) 2, vs. Yale (2/26/22) R: 1. vs. Yale (2/26) 1. vs. Yale (2/26/22) ER: 1, vs. Yale (2/26) 1, vs. Yale (2/26/22) K: 1, two times 1, two times BR: --PC: 17, vs. Yale (2/26) 17, vs. Yale (2/26/22)

54 • K. COPELAND

6-2 • 178 • SO • Mobile, Ala. • Pensacola State

- 2021 NJCAA Third Team All-America and Florida Panhandle Conference Pitcher of the Year
- · Ranked fourth in NJCAA in ERA in 2021

CAREER STATISTICS

PC: -

 YEAR
 ERA
 W-L
 G/S
 IP
 H
 R
 ER
 BB
 K
 BAA

 2021*
 1.74
 7-1
 12/8
 57.0
 43
 14
 11
 16
 81
 .211

SEASON HIGHS CAREER HIGHS 7.0, two times

H: --11, at Chipola (3/20/21) R: --4 two times 4, vs. Miami-Dade (5/6/21) ER: -12, at NW FL State (4/30/21) К: --BB: --2. six times





57 • TYLER DRABICK RHP

6-2 • 193 • GR • Canton, Ohio • Lipscomb

· Rated by Baseball America as the No. 94 impact transfer

CAREE	CAREER STATISTICS													
YEAR	ERA	W-L	G/S	ΙP	н	R	ER	BB	K	BAA				
2018*	3.52	0-0	11/1	15.1	12	7	6	6	14	.203				
2019*	3.73	1-0	14/0	31.1	20	20	13	15	29	.163				
2020*	11.57	0-1	5/0	4.2	10	6	6	2	3	.435				
2021*	2.81	1-0	23/0	32.0	20	11	10	13	46	.180				
TOTAL	3.78	2-1	53/1	83.1	62	44	35	36	92	.196				

SEASON HIGHS	CAREER HIGHS
IP:	3.2, vs. Toledo (5/3/19)
H:	5, two times
R:	5, at Northern Illinois (4/19/19)
ER:	5, at Northern Illinois (4/19/19)
K:	5, three times
BB:	2, seven times
PC:	N/A

14 • BROOKS FULLER LHP

6-3 • 210 • SR • Auburn, Ala. • Auburn

CAREE	CAREER STATISTICS										
YEAR	ERA	W-L	G/S	ΙP	Н	R	ER	BB	K	BAA	
2019	4.50	2-2	20/8	44.0	39	30	22	35	36	.239	
2020	2.25	1-1	3/2	8.0	11	3	2	1	7	.333	
2021	8.50	0-0	16/0	18.0	24	18	17	17	20	.316	
2022	0.00	0-0	1/0	1.0	1	0	0	1	2	.250	
TOTAL	5.20	3-3	40/10	71.0	75	51	41	54	65	.272	

101712 3120 3 3 10/10 7110 73	31 11 31 03 12/2						
SEASON HIGHS	CAREER HIGHS						
IP: 1.0, vs. Troy (2/23)	6.0, at Texas A&M (4/13/19)						
H: 1, vs. Troy (2/23)	5, three times						
R:	5, vs. Baylor (2/27/21)						
ER:	5, vs. Baylor (2/27/21)						
K: 2, vs. Troy (2/23)	6, vs. Ole Miss (4/20/19)						
BB: 1, vs. Troy (2/23)	4, at South Carolina (3/30/19)						
PC: 26. vs. Trov (2/23)	93, at Texas A&M (4/13/19)						

45 • J. GONZALEZ RHP

6-4 • 230 • SO • Humacao, PR • Leadership CA

- Earned the win in 5.0 scoreless vs. Texas Tech (2/19),
- matching a career high in IP Rated by Baseball America as the No. 41 college prospect for the 2023 MLB Draft

CAREER STATISTICS

YEAR	ERA	W-L	G/S	IP	н	R	ER	BB	K	BAA
2021	6.17	2-3	21/5	42.1	51	30	29	10	30	.293
2022	3.38	1-0	2/2	8.0	10	3	3	3	7	.345
TOTAL	5 72	3-3	23/7	50.1	61	33	32	13	37	300

CAREER HIGHS
5.0, three times
vs. Kentucky (3/27/21)
s. Miss. State (4/11/21)
s. Miss. State (4/11/21)
7, at UAB (3/9/21)
5, at Arkansas (4/3/21)
6, at Arkansas (4/3/21)

9 • CADE GRANZOW RHP

6-3 • 220 • FR • Franklin, Tenn. • Brentwood

CAREER STATISTICS											
YEAR	ERA	W-L	G/S	ΙP	Н	R	ER	ВВ	K	BAA	
2022	0.00	0-0	2/0	1.2	2	0	0	1	2	.333	

SEASON HIGHS	CAREER HIGHS
IP: 1.0, vs. K-State (2/20)	1.0, vs. K-State (2/20/22)
H: 1, two times	1, vs. K-State (2/20/22)
R:	
ER:	
K: 1, two times	1, two times

ER:	==
K: 1, two times	1, two times
BB: 1, vs. Yale (2/26)	1, vs. Yale (2/26/22)
PC : 18, vs. Yale (2/26)	18, vs. Yale (2/26/22)

16 • CAM HILL LHP

6-5 • 214 • SO • Madison, Ala. • Bob Jones

CAREER STATISTICS

YEAR ERA W-L G/S IP H R ER BB K BAA 2021 19.29 2-0 10/0 7.0 14 16 15 11 8 .438

SEASON HIGHS	CAREER HIGHS
IP:	1.0, five times
H:	4, vs. Boston College (3/7/21)
R:	5, vs. Boston College (3/7/21)
ER:	5, vs. Boston College (3/7/21)
K:	2, two times
BB:	3, two times
PC:	35, vs. North Alabama (5/18/21)

28 • NATE LARUE

6-3 • 217 • JR • Mobile, Ala. • McGill-Toolen

RHP

CAREER STATISTICS										
YEAR	ERA	W-L	G/S	IP	н	R	ER	BB	K	BAA
2021	9.00	0-0	1/0	1.0	2	1	1	0	1	.500
2022	0.00	0-0	1/0	1.0	2	0	0	0	1	.400
TOTAL	4.50	0-0	2/0	2.0	4	1	1	0	2	.444

SEASON HIGHS	CAREER HIGHS
IP: 1.0, vs. Troy (2/23)	1.0, two times
H: 2, vs. Troy (2/23)	2, two times
R:	1, vs. JSU (4/21/21)
ER:	1, vs. JSU (4/21/21)
K: 1, vs. Troy (2/23)	1, two times
BB:	
PC: 17, vs. Troy (2/23)	17, two times

20 • HAYDEN MULLINS LHP

6-0 • 194 • JR • Gallatin, Tenn. • Hendersonville

• Rated by D1 Baseball as the No. 72 SEC prospect

CAREER STATISTICS										
YEAR	ERA	W-L	G/S	ΙP	Н	R	ER	BB	K	BAA
2020	3.68	1-0	5/0	7.1	4	3	3	6	10	.174
2021	2.38	2-0	7/0	11.1	10	4	3	4	19	.222
2022	8.31	1-1	3/0	4.1	4	4	4	3	3	.267
TOTAL	3.91	4-1	15/0	23.0	18	11	10	13	32	.217

TUTAL 3.91	4-1	15/0	23.0	18	11	IU	13	32	.21/	
SEASON HIGH	1S							CAF	REER H	IGHS
IP: 2.0, two ti	mes						4.0), at L	JAB (3/	9/21)
H: 2, vs. OU (2	/18)					3, v	s. Lit	tle Ro	ck (3/1	4/21)
R: 3, vs. OU (2	/18)								3, two 1	imes
ER: 3, vs. OU (2/18)								3, two 1	imes
K: 2, vs. Troy ((2/23)						8	3, at L	JAB (3/	9/21)
BB: 2, vs. OU (2/18)					3	, vs. \	Woffo	ord (3/1	1/20)
PC: 36, vs. OU	(2/18)						5!	5, at L	JAB (3/	9/21)

47 • TOMMY SHEEHAN LHP

6-0 • 209 • GR • Brielle, N.J. • Notre Dame

- Made his fourth straight Opening Day start vs. OU Pitched 3.0 scoreless innings in his 2nd start vs. Troy
- Rated by D1 Baseball as the No. 34 impact transfer

CAREER STATISTICS

YEAR	ERA	W-L	G/S	IP	н	R	ER	BB	K	BAA
2018*	5.74	2-4	14/14	62.2	62	43	40	41	27	.264
2019*	4.58	5-6	15/15	92.1	100	62	47	23	62	.268
2020*	2.70	3-0	4/4	23.1	18	7	7	5	22	.202
2021*	6.75	0-1	2/2	8.0	10	6	6	5	10	.303
2022	2.25	0-0	2/2	4.0	2	1	1	4	2	.143
TOTAL	4.78	10-11	37/37	190.1	192	119	101	78	123	.258

SEASON HIGHS	CAREER HIGHS
IP: 3.0, vs. Troy (2/23)	9.0, two times
H: 1, two times	13, vs. North Carolina (4/13/19)
R: 1, vs. Troy (2/23)	11, vs. North Carolina (4/13/19)
ER: 1, vs. Troy (2/23)	8, vs. North Carolina (4/13/19)
K: 1, two times	9, at UAB (2/14/20)
BB: 3, vs. Troy (2/23)	6, vs. Purdue (2/24/18)
PC: 43, vs. Troy (2/23)	112, vs. North Carolina (4/13/19)

29 • CARSON SKIPPER LHP

6-2 • 211 • SR • Trussville, Ala. • Hewitt-Trussville

Named to the NCBWA Stopper of the Year watch list for the second straight season

CAREER STATISTICS

PC: 57, vs. Yale (2/26)

YEAR	ERA	W-L	G/S	ΙP	н	R	ER	BB	K	BAA
2019	7.46	3-3	17/8	35.0	45	33	29	23	38	.306
2020	1.00	0-0	7/0	9.0	5	1	1	3	12	.167
2021	4.25	2-2	19/0	29.2	29	16	14	9	37	.248
2022	0.00	0-0	2/0	4.0	1	0	0	3	5	.077
TOTAL	5.10	5-5	45/8	77.2	80	50	44	38	92	.261

SEASON HIGHS	CAREER HIGHS
IP: 3.0, vs. Yale (2/26)	4.2, vs. UTSA (3/9/19)
H: 1, vs. Yale (2/26)	5, four times
R:	5, two times
ER:	5, vs. Arkansas (4/5/19)
K: 4, vs. Yale (2/26)	8, vs. AAMU (2/19/19)
BB: 2, vs. Yale (2/26)	4, at Georgia Tech (4/16/19)

78, vs. Arkansas (4/5/19)

32 • CARSON SWILLING

5-11 • 196 • SO • Smiths Station, Ala. • Smiths

 RHP

CAREER STATISTICS YEAR ERA W-L G/S IP H $2021 \quad 3.34 \quad 1\text{--}2 \quad 21/0 \quad 29.2 \quad 28 \quad 15 \quad 11 \quad 14 \quad 33 \quad .248$ 2022 3.00 0-1 3/0 3.0 0 1 3 .000 TOTAL 3.31 1-3 24/0 32.2 28 16 12 17 36 .231

SEASON HIGHS	CAREER HIGHS
IP: 1.0, three times	3.2, at Lipscomb (3/16/21)
H:	5, at Georgia (5/1/21)
R: 1, vs. Yale (2/26)	3, three times
ER: 1, vs. Yale (2/26)	3, two times
K: 1, three times	5, at Georgia (5/1/21)
BB: 2, vs. Yale (2/26)	3, two times
PC: 24. vs. Yale (2/26)	67. at Georgia (5/1/21)

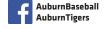
22 • GARRETT WADE LHP

6-3 • 199 • R-JR • Hartselle, Ala. • Hartselle

· Made his first appearance since March 2020 vs. TTU

LARE	LAREER STATISTICS													
YEAR	ERA	W-L	G/S	ΙP	Н	R	ER	BB	K	BAA				
2019	4.86	3-0	15/7	33.1	33	23	18	27	41	.260				
2020	0.00	0-0	4/0	4.0	1	0	0	4	5	.100				
2022	27.00	0-0	2/0	0.2	0	2	2	3	2	.000				
TOTAL	171	2.0	21/7	20 N	24	25	20	24	40	245				

TOTAL 4.74	3-0	21/7	38.0	34	25	20	34	48	.245	
SEASON HIG	GHS						1	CARE	ER HIGH	5
IP: 0.1, two tir	nes							5.	0, two time	S
H:								6, vs.	JSU (4/9/19	J)
R: 1, two time	S							5, vs.	JSU (4/9/19	J)
ER: 1, two tim	es							5, vs.	JSU (4/9/19	J)
K: 1, two time	S								8, two time	S
BB: 2, vs. Texa	is Tec	h (2/19	3)			5	, vs. A	labar	na (3/26/19	J)
PC: 15, vs. Tex	as Teo	:h (2/1	9)		91	at So	outh A	Alabai	ma (3/12/19	J)





@AUBURNBASEBALL A

ום	TCHING CAREER	<u> </u>										
PI	ICHING CAREER	3										
<u> 2022 -</u>	CHASE ALLSUP FRESHMAN YEAR											
<u>Date</u> 2/20	Opp (Res.) vs. Kansas State (W, 12-1)	DEC -	QS -	1.0	<u>Н</u>	R 0	ER 0	<u>BB</u>	<u>50</u> 3	HR 0	0.00	<u>NP</u> 14
2/25	YALE (W, 9-0)	-	-	1.0	0		0	2	2	0	0.00	25
	JOHN ARMSTRON	IG'S (CAR	EER	API	PE/	ARA	NCE:	<u>s</u>			
2022 - Date	FRESHMAN YEAR Opp (Res.)	DEC	ns	ΙP	н	R	FR	ВВ	รก	HR	ERA	NP
2/18	vs. Oklahoma (L, 0-3)	-	-	1.0	0	0	0	0	1	0	0.00	8
2/19 2/25	vs. #12 Texas Tech (W, 2-1) YALE (W, 9-0)	-	-	0.2	0	0	0	1	0	0	0.00	13 9
2/26	YALE-G2 (L, 4-5 [10])	-	-	0.2	1	0	0	0	1	0	0.00	12
* 61	JORDAN ARMSTRO	NG'S	CA	REEF	R AI	PPI	EAR	ANC	ES			
*-Star 2019 -	FRESHMAN YEAR AT CHATTAHO	ОСНЕ	EE V	ALLE	Υ							
Date 2/2	Opp (Res.) *vs. Gordon State (L, 2-6)	DEC L	QS	IP 4.0	H 3	R 6	ER 5	<u>BB</u>	<u>50</u>	HR 1	ERA 11.25	NP
2/9	*at Pensacola State (W, 9-3)	W	-	5.2	7	3	2	1	9	0	6.52	
2/15 2/22	ABRAHAM BALDWIN (W, 11-7) at Tallahassee (W, 6-4)	- W	-	2.0 4.1	2	2	2 1	1	2	0	6.94 5.63	
3/5	GORDON STATE (L, 2-12)	-	-	1.0	1	0	0	0	2	0	5.29	
3/5 3/16	*at Wallace-Selma (W, 7-4) *ENTERPRISE STATE (W, 10-2)	W	Χ	7.0 5.0	4	3	3	2	5 6	0	4.88 4.03	
3/23	at Lawson State (L, 1-6)	-	-	3.0	2	1	1	0	2	0	3.94	
3/30 4/7	*at Coastal Alabama-BM (W, 9-8 *at Coastal Alabama-BR (L, 2-3)	3) - L	- X	5.0 6.1	11 8	3	1	2	2 9	0 2	3.65 3.74	
4/12	*at Coastal Alabama-MO (L, 1-2)	Ĺ	x	6.0	2	2	1	2	7	0	3.47	
4/20 4/27	*BISHOP STATE (W, 3-2) *WALLACE-DOTHAN (W, 4-0)	W	X	6.0 7.0	2	2	2	2	7 3	0	3.42 3.03	
5/4	*LURLEEN B. WALLACE (W, 12-2)		-	3.0	2	0	0	3	3	0	2.89	
5/10 5/15	*at Wallace State (W, 7-2) *vs. Lurleen B. Wallace (W, 9-8)	W	Χ	6.0 3.0	5 4	2	2	2	7 5	0 1	2.90 3.15	
5/27	*vs. Central Arizona (L, 2-10)	L	-	4.2	7	6	2	1	2	Ó	3.19	
2020 -	SOPHOMORE YEAR AT CHATTAL	1000	HE \	/ALL	ΕY							
Date		DEC	QS	IP 4.0	Н	R 3	ER 2	BB 0	50	HR 0	ERA	NP
2/1 2/8	*at LaGrange (W, 11-5) *vs. St. Johns River State (L, 1-2)	L	-	5.0	8	2	2	1	6 8	0	4.50 4.00	
2/15	*SNEAD STATE (L, 1-4)	L W	-	6.0 7.0	7 4	4	4 0	0	9	1	4.80	
2/22 2/29	*at Tallahassee (W, 7-1) *at Gordon State (L, 5-6)	-	X -	6.0	6	5	2	3	3	0	3.27 3.21	
3/8	*COASTAL ALABAMA-BM (W, 1-0)	W	Χ	7.0	3	0	0	0	6	0	2.57	
2021 - Date	JUNIOR YEAR AT CHATTAHOOCH Opp (Res.)	E VAI			Н	D	ER	DD	cn	HR	ERA	NP
2/2	*GORDON STATE (W, 7-2)	-	-	1.0	0	0	0	1	2	0	0.00	
2/4 2/19	*CALHOUN (W, 10-0) *vs. John A. Logan (W, 8-2)	W	-	4.0 5.0	1 3	0	0 1	1	4 7	0	0.00 0.90	
2/15	*at Snead State (W, 13-5)	W	-	4.0	4	4	4	4	6	1	3.21	
3/6 3/13	*at Coastal Alabama-Mo (W, 1-0 *at Wallace-Selma (W, 14-1)) W W	Χ	7.0 5.0	3	0	0	1	6 4	0	2.14 1.73	
3/20	*COASTAL ALABAMA-BR (W, 4-1)	W	Χ	7.0	5	1	1	1	10	0	1.64	
3/27 4/3	*at Coastal Alabama-BM (L, 3-4) *ENTERPRISE STATE (W, 5-0)	W	X	5.0 7.0	6 4	3	2	3	3 8	0	1.89 1.60	
4/11	*LURLEEN B. WALLACE (W, 4-3)	W	Χ	6.0	4	3	2	0	8	0	1.76	
4/18 4/29	*vs. Bishop State (W, 10-0) *WALLACE-DOTHAN (W, 8-3)	W	- X	5.0 7.0	2	0	0 1	0 1	5 7	0	1.61 1.57	
5/8	*at Coastal Alabama-Mo (W, 14-6)		-	8.0		6	2	1	9	0	1.65	
	SENIOR YEAR	DEC	0.5	15		_				ш	ED A	ND
<u>Date</u> 2/18	Opp (Res.) vs. Oklahoma (L, 0-3)	DEC -	<u>-</u>	4.0	<u>H</u> 1	0	0	BB 2	50	0	0.00	<u>NP</u> 64
2/25	*YALE (W, 9-0)	W	-	5.1	4	0	0	0	11	0	0.00	73
*-Star	MASON BARNET	T'S C	ARE	ER A	۱PP	EA	RAI	ICES	5			
2020 -	FRESHMAN YEAR					_						
<u>Date</u> 2/15	Opp (Res.) ILLINOIS-CHICAGO (W, 7-3)	DEC -	<u>QS</u>	<u>IP</u> 1.0	<u>H</u>	<u>R</u> 3	<u>ER</u> 3	<u>BB</u>	2	HR 0	ERA 27.00	<u>NP</u> 32
2/19	OAKLAND (W, 17-1)	-	-	1.0	0	0	0	0	2	0	13.50	10
2/25 3/1	ALABAMA A&M (W, 10-0) WRIGHT STATE (W, 6-0)	-	-	1.0 1.0	0	0	0	1 1	2	0	9.00 6.75	17 21
3/8	CHICAGO STATE (W, 9-0)	-	-	1.0	1	0	0	0	3	0	5.40	19
3/10	GEORGIA TECH (L, 2-6)	-	-	2.2	0	1	0	0	5	0	3.52	35
2021 - Date	SOPHOMORE YEAR Opp (Res.)	DEC	05	ΙP	Н	R	ER	ВВ	รถ	HR	ERA	NP
2/21	*PRESBYTERIAN (W, 2-1 [10])	-	-	4.0	3	0	0	2	4	0	0.00	65
2/26 3/6	vs. #25 Oklahoma (L, 3-4 [10]) *#18 BOSTON COLLEGE (W, 16-1	-) W	-	1.1 5.1	2	1	1 0	3 2	1 3	0	1.69 0.84	42 75
3/13	*LITTLE ROCK (W, 6-0)	W	Χ	7.0	2	0	0	1	9	0	0.51	91
3/20 3/27	*at #4 Ole Miss (L, 5-6) *KENTUCKY (L, 6-7)	L -	-	3.0 5.1	5 6	6 5	4 5	2	4 8	0 2	2.18 3.46	72 84
4/1	at #1 Arkansas (W, 2-1)	S	-	1.0	0	0	0	1	0	0	3.33	15
4/3 4/11	at #1 Arkanass (L, 5-6 [10]) #4 MISSISSIPPI STATE (L, 10-19)	-	-	1.2 2.0	2 4	1	1 2	5 0	0 1	0	3.45 3.82	45 33
4/17	at Alabama (L, 9-10)	L	-	1.1	4	2	2	2	1	0	4.22	34
4/21 4/25	*JAX STATE (W, 8-7 [10]) #10 FLORIDA (L, 4-6)	- L	-	1.0 3.0	0 2	0	0	0	1 4	0	4.09 3.75	14 42
4/29	at #20 Georgia (L, 0-4)	-	-	1.0	2	2	2	1	2	1	4.14	24

	@AUBURNBASEBALL 👸											
5/6 5/15 5/22	LSU (L, 3-8) TEXAS A&M (L, 9-11) at Missouri (L, 6-7)	- - L	-	1.0 2.0 0.0	2 1 2	1 3 3	1 3 3	0 1 1	2 3 0	0 0 0	4.26 4.72 5.40	18 36 14
Date 2/20 2/23	UNIOR YEAR Opp (Res.) vs. Kansas State (W, 12-1) TROY (W, 13-1)	DEC - -	-	1.0 1.0	0	0	0	1 0	0	0	ERA 0.00 0.00	NP 13 6
2/26	YALE-G1 (W, 4-3) BEN BOSSE'S	CAR	- EER	1.0 APP	1 EA	0 RAI	0 NCE	1 S	0	0	0.00	20
2022 - Date	- <u>FRESHMAN YEAR</u> Opp (Res.)	DEC	ns	ΙP	н	R	FR	ВВ	รก	HR	ERA	NP
2/25	YALE (W, 9-0)	-	-	1.0	0	0	0	0	3	0	0.00	18
2/26	YALE-G2 (L, 4-5 [10])	-	-	0.0	0	1	1	1	0	0	9.00	5
× c.	TRACE BRIGHT	'S CA	REE	R AF	PE	AR	ANG	ES				
*-Stai 2020 ·	rter - FRESHMAN YEAR											
Date	Opp (Res.) *OAKLAND (W, 17-1)	DEC W	QS	1P 3.0	<u>Н</u>	<u>R</u>	ER 1	<u>BB</u>	<u>50</u>	HR 1	3.00	NP 59
2/19 2/26 3/11	*ALABAMA A&M (W, 12-6) *WOFFORD (L, 3-4)	- L	-	4.2	3	4	4	3	6	0	5.87 8.38	80 50
	SOPHOMORE YEAR	-		2.0	,			,	Ü	J	0.50	30
	Opp (Res.) PRESBYTERIAN (W, 14-3)	DEC		1.0	<u>Н</u>	R 0	ER 0	<u>BB</u>	<u>50</u> 2	HR 0	0.00	NP 28
2/19 2/23	*ALABAMA A&M (W, 14-3)	W	-	4.0	2	2	1	0	7	0	1.80	26 55
2/28 3/7	*vs. Texas A&M (W, 6-1) *#18 BOSTON COLLEGE (L, 9-11 [10	W _	X	6.0 5.0	3	0 1	0 1	2 1	1	0	0.82 1.12	86 69
3/14	*LITTLE ROCK (L, 6-12)	L	-	4.1	5	6	6	0	5	2	3.54	74
3/21 3/26	*at #4 Ole Miss (L, 11-19) KENTUCKY (L, 6-8 [10])	L -	-	1.1 3.0	4 5	7 4	7 4	3	2	0	6.23 6.93	53 58
4/2	at #1 Arkansas (L, 5-6)	-	-	1.0	3	3	3	0	2	0	7.71	24
4/3 4/10	at #1 Arkansas (L, 5-6 [10]) #4 MISSISSIPPI STATE (L, 2-7)	L	-	0.2 3.1	2	1	1	1	0	0 1	7.86 7.28	11 38
4/13	*at #20 Georgia Tech (W, 7-3)	W	-	4.0	3	2	2	1	1	1	6.95	39
4/17 4/20	at Alabama (L, 9-10) *SAMFORD (W, 6-4)	-	-	1.2 1.0	2	2	2	1	3	1 1	7.13 7.43	38 19
4/23	#10 FLORIDA (L, 2-4)	L	-	1.1	1	2	2	2	2	0	7.65	32
5/1 5/7	*at #20 Georgia (W, 9-7) *LSU (L, 6-9)	W	-	2.0	2	2	2	2	2	0	7.71 7.68	42 20
5/12	at Samford (L, 1-6)	-	-	0.2	1	2	2	1	1	1	7.99	22
5/16 5/22	*TEXAS A&M (W, 5-4) *at Missouri (L, 6-7)	-	-	4.0 3.1	6 5	3	1 0	0	3 2	1 0	7.49 6.98	74 40
	- <u>JUNIOR YEAR</u> Opp (Res.)	DEC	QS		Н	R	ER	ВВ	50	HR	ERA	NP
2/20 2/26	*vs. Kansas State (W, 12-1) *YALE-G2 (L, 4-5 [10])	W	- ×	5.0 6.0	2	1 0	0	2	5 6	0	0.00	75 83
2,20											0.00	05
2020	BLAKE BURKHALT - FRESHMAN YEAR	ER'S	LAI	KEER	AF	PP	AR/	ANCI	:5			
Date	Opp (Res.) ILLINOIS-CHICAGO (W, 7-3)	DEC		1.0	<u>Н</u>	R 0	ER 0	<u>BB</u>	<u>50</u>	HR 0	ERA	<u>NP</u> 14
2/15 2/23	UCF (L, 2-12)	-	-	1.0	3	1	1	1	0	0	0.00 4.50	20
2/26 3/8	ALABAMA A&M (W, 12-6) CHICAGO STATE (W, 9-0)	-	-	1.1 1.0	1 1	0	0	1 0	2 0	0	2.70 2.08	23 8
	SOPHOMORE YEAR	DEC	٥٢	ID.		_				p	ED 4	ND
<u>Date</u> 2/20	Opp (Res.) PRESBYTERIAN (W, 6-1)	DEC -	- -	1.0	<u>н</u> 2	0	0	1	1	0	0.00	<u>NP</u> 25
2/24	ALABAMA A&M (W, 33-0) vs. Texas A&M (W, 6-1)	-	-	1.0 1.0	0	0	0	0 1	2	0	0.00	19 11
2/28 3/7	#18 BOSTON COLLEGE (L,9-11 [10]	-) -	-	2.1	0		0	1	3	0	0.00	35
3/13 3/16	LITTLE ROCK (W, 6-0) at Lipscomb (W, 9-7)	-	-	2.0	2	0	0 1	1	4	0 1	0.00 1.12	34 25
3/10	at #4 Ole Miss (L, 5-6)	-	-	1.0		0	0	2	0	Ö	1.00	18
3/27 4/2	KENTUCKY (L, 6-7) at #1 Arkansas (L, 5-6)	-	-	1.2 0.2	1 0	1 0	1 0	1	3	1 0	1.69 1.59	22 19
4/11	#4 MISSISSIPPI STATE (L, 10-19)	-	-	0.1	0	0	0	2	1	0	1.54	14
4/21 5/1	JAX STATE (W, 8-7 [10]) at #20 Georgia (W, 9-7)	-	-	2.0 1.0	1	1 0	1 0	0	2	1 0	1.98 1.84	31 21
5/7	LSU (L, 6-9)	-	-	0.2	0	0	0	0	1	0	1.76	8
5/12 5/15	at Samford () TEXAS A&M (L, 9-11)	-	-	1.0		1 0	1 0	2	1	0	2.20 2.12	27 8
5/18 5/22	NORTH ALABAMA (W, 14-6) at Missouri (L, 6-7)	W	-	2.1	3	0	0	1		0	1.86	48 31
				-	•	_	-	J	•	-		
Date	- <u>JUNIOR YEAR</u> Opp (Res.)	DEC	QS	IP	Н	R	ER	ВВ	50	HR	ERA	NP
2/19	vs. #12 Texas Tech (W, 2-1)	S	-	2.0			0	0	1	0	0.00	16
2/26	YALE-G1 (W, 4-3)	W	-	2.0			0	0		0	0.00	21
2022 -	PARKER CARLSO FRESHMAN YEAR	N'S	CAR	EER	APF	PEA	RA	NCE:	5			
Date	Opp (Res.)	DEC									ERA	NP
2/23 2/26	TROY (W, 13-1) YALE-G2 (L, 4-5 [10])	-	-	1.0 1.0		0 1	0 1	0	1 1	0 1	0.00 4.50	8 17
	KONNER COPELA	ND'S	CAF	REER	ΑP	PE	AR/	NCE	5			
*-Stai 2021 -	rter FRESHMAN YEAR AT PENSACOL	A ST	ΔTE									
Date	Opp (Res.)		QS					BB			ERA	NP
1/22 1/30	vs. Seminole State (L, 6-7) vs. Coastal Alabama - Br (W, 4-0	-) S	-	3.0 1.0			0	1 0	2 0	0	0.00	
., 50	2003ta. / 100dilla Di (11, 4 0	, ,			,	_	J	J	J	0	5.55	

	2022 AUBURN BASEBA	LL G	ΑN	4E N	101	ΓΕ	S					
2/8	LURLEEN B. WALLACE (L, 2-3)	-	-		0	0	0	2	5	0	0.00	
2/21 2/27	at Delgado (L, 1-2) *COASTAL ALABAMA - BM (W, 11-0)	- \//	- X	4.2	1 2	0	0	1	8 7	0	0.00	
3/6	*DELGADO (W, 2-1)	W	X	6.0		1	1	1	8	1	0.40	
3/20	*at Chipola (W, 15-5)	W	-		11	4	3	0 1	6 8	0	1.38	
4/3 4/11	*TALLAHASSEE (W, 9-0) *GULF COAST STATE (W, 5-3)	W	X	6.0	1 4	3	0 2	2	9	0	1.09 1.38	
4/23	*at Gulf Coast State (W, 10-2)	W	X	6.0		2	1	2	9	0	1.40	
4/30 5/6	*at NW Florida State (W, 4-0) *vs. Miami Dade (L, 5-9)	W	X -	7.0 5.0		0	0 4	2	12 7	0	1.21 1.74	
5,0									•			
*-Star		2'S C/	ARI	ER A	PP	EAI	RAN	ILES				
<u>2019 -</u> Date	FRESHMAN YEAR Opp (Res.)	DEC	ns	i IP	Н	R	FR	ВВ	sn	HR	ERA	NP
2/16	GEORGIA SOUTHERN (L, 5-7)	-	-	1.0	1	1	1	1	0	1	9.00	21
2/20 3/2	*ALABAMA A&M (W, 10-2) CINCINNATI (W, 9-5)	-	-	3.0 1.2	2	2	0	2	3 1	0	2.25 1.59	46 14
3/5	UT MARTIN (W, 15-9)	-	-	2.2	2	3	0	3	Ó	0	1.08	42
3/9 3/16	UTSA (W, 8-3) #21 TENNESSEE (W, 5-2)	w	-	1.0 3.2	0	0	0	1	0	0	0.96 1.38	17 63
3/10	at #4 Mississippi State (L, 2-15)	-	-	3.2	4	1	1	3	3	0	1.62	67
3/30	*at South Carolina (L, 0-4)	L	-	5.0	3	2	2	4	4	1	2.08	88 70
4/5 4/9	*#9 ARKANSAS (L, 6-9) JACKSONVILLE STATE (L, 6-11)	-	-	3.1 0.0	3	э 1	1	2	0	0	2.52 2.88	76 15
4/13	*at #12 Texas A&M (W, 7-0)	W	Χ		4	0	0	3	4	0	2.32	93
4/20 4/26	*#17 OLE MISS (W, 6-5) *at #4 Vanderbilt (L, 5-9)	L	_	4.2 1.2	5 4	3 4	3	2	6 1	2 1	2.78 3.13	79 37
5/4	*ALABAMA (L, 6-7)	-	-	3.0	3	2	2	2	3	0	3.35	61
5/11 5/14	#7 GEORGIA (L, 8-10) *NORTH ALABAMA (W, 8-7)	-	-	0.2 1.1	0	0 4	0 4	0	1 1	0	3.29 4.04	4 36
5/17	at #20 LSU (L, 1-5)	-	-	1.0	1	1	1	1	1	0	4.15	16
5/18 5/22	at #20 LSU (W, 5-4) vs. #2 Vanderbilt (L, 1-11)	-	-	0.1 0.1	0	0	0 2	0	0 1	0	4.12 4.50	3 17
5/23	vs. #17 LSU (L, 3-4)	-	-	0.0	0	0	0	0	0	0	4.50	2
	SOPHOMORE YEAR											
<u>Date</u> 2/16	Opp (Res.) [ILLINOIS-CHICAGO (W, 14-0)	DEC (<u>IP</u> 2.0	<u>H</u> 2	0 0	ER O	<u>BBS</u> 0	<u>0 F</u>	<u>IR</u> 0	ERA 0.00	<u>NP</u> 34
2/25	*ALABAMA A&M (W, 10-0)	W	-	4.0	5	0	0	0	3	0	0.00	60
3/10	*GEORGIA TECH (L, 2-6)	L	-	2.0	4	3	2	1	1	0	2.25	42
	JUNIOR YEAR					_						
<u>Date</u> 2/19	Opp (Res.) PRESBYTERIAN (W, 14-3)	DEC -	QS -	1.0	<u>H</u> 2	<u>R</u>	ER 0	<u>BB</u> 0	<u>50</u> 1	HR 0	ERA_ 0.00	<u>NP</u> 15
2/21	PRESBYTERIAN (W, 2-1 [10])	-	-	2.1	2	1	1	1	3	0	2.70	38
2/27 3/5	vs. Baylor (L, 6-12) #18 BOSTON COLLEGE (L, 2-8)	-	-	1.2 1.2	5 1	5	5 2	3 1	2	0 1	10.80 10.80	58 34
3/9	at UAB (W, 6-5)	-	-	0.0	1	3	3	2	0	0	14.85	17
3/14 3/20	LITTLE ROCK (L, 6-12) at #4 Ole Miss (L, 5-6)	-	-	0.2 2.1	2	0	0	0	0	0	13.50 10.24	9 47
3/27	KENTUCKY (L, 4-6)	-	-	2.1	1	0	0	1	2	0	8.25	36
4/2 4/11	at #1 Arkansas (L, 5-6) #4 MISSISSIPPI STATE (L, 10-19)	-	-	0.0	0	0	0	1	0	0	8.25 9.69	5 18
4/21	JAX STATE (W, 8-7 [10])	-	-	1.0	1	1	1	1	1	0	9.64	22
5/7	LSU (L, 6-9) at Samford (L, 1-6)	-	-	0.1 1.0	0 1	0	0	0	0	0	9.42 8.80	4 16
5/12 5/15	TEXAS A&M (L, 9-11)	-	-	0.0	0	0	0	1	0	0	8.80	6
5/18 5/20	NORTH ALABAMA (W, 14-6)	-	-	2.0 0.2	1	0	0	1	1 1	0	7.79 8.50	22 30
	at Missouri (W, 15-6)			0.2	_	_	2	2	•	U	0.50	30
<u>2022 -</u> Date	SENIOR YEAR Opp (Res.)	DEC	QS	IP.	Н	R	ER	ВВ	50	HR	ERA	NP
2/23	TROY (W, 13-1)	-	-	1.0	1		0	1	2	0	0.00	26
v =.	JOSEPH GONZALE	Z'S (AR	EER	API	PE/	ARA	NCE:	<u>s</u>			
*-Star 2021 -	ter FRESHMAN YEAR											
Date	Opp (Res.)	DEC		IP.							ERA	NP 13
2/20 2/24	PRESBYTERIAN (W, 6-1) ALABAMA A&M (W, 33-0)	-	-	1.0 1.0	2	0	0	0	1 2	0	0.00	12 11
2/26	vs. #25 Oklahoma (L, 3-4 [10])	-	-	1.1	4	1	1	0	0	0	2.70	25
3/9 3/14	*at UAB (W, 6-5) LITTLE ROCK (L, 6-12)	-	-	5.0 0.2	1 2	1	1	0	7 0	0	2.16 3.00	60 12
3/16	at Lipscomb (W, 9-7)	-	-	1.1	1	0	0	0	1	0	2.61	17
3/19 3/27	at #4 Ole Miss (L, 0-1) *KENTUCKY (L, 4-6)	L	-	1.0 4.0	1 8	1 5	1 5	0	0 4	1 0	3.18 5.28	16 71
4/3	*at #1 Arkansas (L, 5-6 [10])	-	-	5.0	2	2	2	5	1	0	4.87	86
4/11 4/17	*#4 MISSISSIPPI STATE (L, 10-19) L	-	0.2 1.1	7 4	9	9	1 0	9	0	8.57 9.27	44 29
4/17 4/21	*at Alabama (L, 9-10) JAX STATE (W, 8-7 [10])	-	-	3.1	3	0	0	0	3	0	8.06	55 55
4/25	#10 FLORIDA (W, 10-8 [7])	W	-	2.2	3	2	2	1	0	0	7.94	43
4/30 5/1	at #20 Georgia (W, 10-6 [14]) at #20 Georgia (W, 9-7)	-	-	1.0 2.2	2	0	0 2	0	0 3	0 1	7.67 7.59	16 29
5/7	LSU (L, 6-9)	-	-	3.1	3	1	1	0	4	0	7.13	51
5/12 5/14	at Samford (L, 1-6) TEXAS A&M (W, 5-4)	-	-	1.0 1.0	0	0	0	1 0	1 0	0	6.94 6.75	12 9
5/16	TEXAS A&M (W, 8-5)	W	-	3.2	3	2	1	0	3	0	6.37	40
5/22 5/25	at Missouri (L, 6-7) vs. #11 Ole Miss (L, 4-7)	-	-	1.0 0.1	2	0	0	0	0	0	6.21 6.17	14 3
			-	0.1	J	J	J	J	J	J	5.17	,
2022 - Date		DEC	QS	i IP	Н	R	ER	ВВ	50	HR	ERA	NP
2/19 2/26	*vs. #12 Texas Tech (W, 2-1) *YALE (W, 4-3)	W	-	5.0 3.0	3 7	0	0	3	5 2	0	0.00 3.38	81 47
						-	-	-		-		

CADE	GRANZOW'S	CARFFR	APPFAR	ANCES

2022 -	FRESHMAN YEAR											
Date	Opp (Res.)	DEC	QS	ΙP	Н	R	ER	BB	SO	HR	ERA	NP
2/20	vs. Kansas State (W, 12-1)	-	-	1.0	1	0	0	0	1	0	0.00	16
2/26	YALE-G2 (L, 4-5 [10])	-	-	0.2	1	0	0	1	1	0	0.00	18

CAM HILL'S CAREER APPEARANCES

<u> 2021 - </u>	FRESHMAN YEAR											
Date	Opp (Res.)	DEC	QS	ΙP	Н	R	ER	BB	50	HR	ERA	NP
2/21	PRESBYTERIAN (W, 2-1 [10])	W	-	1.0	0	0	0	0	2	0	0.00	12
2/28	vs. Texas A&M (W, 6-1)	-	-	1.0	1	1	1	1	2	0	4.50	29
3/7	#18 BOSTON COLLEGE (L, 9-11 [10]) -	-	0.2	4	5	5	0	0	0	20.25	30
3/14	LITTLE ROCK (L, 6-12)	-	-	0.1	3	4	4	1	0	0	30.00	20
3/21	at #4 Ole Miss (L, 11-19)	-	-	0.0	2	3	2	3	0	0	36.00	22
3/27	KENTUCKY (L, 4-6)	-	-	1.0	0	0	0	0	1	0	27.00	10
4/13	at #20 Georgia Tech (W, 7-3)	-	-	0.1	1	1	1	2	1	0	27.00	15
4/21	JAX STATE (W, 8-7 [10])	W	-	1.0	0	0	0	1	0	0	21.94	9
5/12	at Samford (L, 1-6)	-	-	1.0	2	1	1	0	1	0	19.89	23
5/18	NORTH ALABAMA (W, 14-6)	-	-	0.2	1	1	1	3	1	0	19.29	35

NATE LARUE'S CAREER APPEARANCES - SOPHOMORE YEAR

2021 -	SUPHUMURE YEAR										
Date	Opp (Res.)	DEC	QS	ΙP	Н	R ER	BB	50	HR	ERA	NP
4/21	JAX STATE (W, 8-7 [10])	-	-	1.0	1	1 1	0	1	1	9.00	17
	JUNIOR YEAR										

Date Opp (Res.) DEC QS IP H R ER BB SO HR ERA NP 2/23 TROY (W, 13-1) 1.0 2 0 0 0 1 0 0.00 17

	HAYDEN MULL	INS' C	ARE	ER A	PP	EΑ	RAN	ICES				
2020	- FRESHMAN YEAR											
Date	Opp (Res.)	DEC	QS	ΙP	Н	R	ER	BB	50	HR	ERA	NP
2/16	ILLINOIS-CHICAGO (W, 14-0)	-	-	1.0	1	0	0	0	1	0	0.00	13
2/23	UCF (L, 2-12)	-	-	1.2	2	3	3	1	4	1	10.12	38
2/26	ALABAMA A&M (W, 12-6)	W	-	1.1	0	0	0	0	2	0	6.75	14
3/1	WRIGHT STATE (W, 6-0)	-	-	0.2	0	0	0	2	1	0	5.79	18
3/11	WOFFORD (L, 3-4)	-	-	2.2	1	0	0	3	2	0	3.68	52
2021	CODUCAMORE VEAR											

2021 -	SOPHOMORE YEAR											
Date	Opp (Res.)	DEC	QS	ΙP	Н	R	ER	BB	50	HR	ERA	NP
2/20	PRESBYTERIAN (W, 6-1)	W	-	1.0	2	0	0	1	2	0	0.00	29
2/24	ALABAMA A&M (W, 33-0)	-	-	1.0	0	0	0	0	2	0	0.00	17
2/26	vs. #25 Oklahoma (L, 3-4 [10])	-	-	0.0	1	0	0	1	0	0	0.00	10
3/6	#18 BOSTON COLLEGE (W, 16-1)	-	-	2.0	0	0	0	1	4	0	0.00	31
3/9	at UAB (W, 6-5)	W	-	4.0	2	1	0	0	8	0	0.00	56
3/14	LITTLE ROCK (L, 6-12)	-	-	3.0	3	1	1	0	3	0	0.82	34
4/11	#4 MISSISSIPPI STATE (L, 10-19)	-	-	0.1	2	2	2	1	0	0	2.38	18

	JUNIOR YEAR Opp (Res.)	DEC	nc	ID	ш	п	ED	DD	c٥	ЦD	ERA	ND
			_									
2/18	vs. Oklahoms (L, 0-3)	L	-	2.0	2	3	3	2	0	1	13.50	36
2/23	TROY (W. 13-1)	W	-	2.0	1	0	0	0	2	0	5.75	29
2/26	YALE-G2 (L. 4-5)	-	-	0.1	1	1	1	1	1	0	8.31	20

TOMMY SHEEHAN'S CAREER APPEARANCES

ı	*-Star	ter											
	2018 -	FRESHMAN YEAR AT NOTRE DAI	ME										
	Date	Opp (Res.)	DEC	QS	ΙP	Н	R	ER	BB	50	HR	ERA	NP
	2/17	*at LSU (W, 10-5)	W	-	5.0	6	4	4	3	2	1	7.20	75
	2/24	*vs.Purdue (W, 4-2)	-	-	5.0	4	2	2	6	2	0	5.40	83
	3/3	*vs. Seton Hall (W, 9-8)	-	-	1.1	1	4	3	4	2	0	7.15	40
	3/10	*at Miami (L, 0-9)	L	Χ	6.0	4	2	2	2	2	1	5.71	81
	3/17	*at Florida State (L, 4-6)	-	-	4.1	2	2	1	5	1	0	4.98	85
	3/24	*WAKE FOREST (W, 7-6)	-	-	4.0	5	4	4	4	2	1	5.61	73
	3/31	*at Duke (L, 3-6)	L	-	6.0	5	4	3	3	0	0	5.40	93
	4/8	*CLEMSON (L, 3-6)	L	-	6.0	6	6	6	3	3	3	5.97	105
	4/14	*at NC State (L, 2-12)	L	-	4.2	8	6	6	2	1	0	6.59	95
	4/25	*VALPARAISO (W, 6-5)	W	Χ	6.0	4	1	1	3	4	1	5.96	95
	5/1	*WESTERN MICHIGAN (W, 14-4)	-	-	4.0	4	1	1	1	2	0	5.68	63
	5/6	*PITTSBURGH (L, 7-8)	-	-	4.0	6	4	4	2	3	0	5.91	77
	5/15	*at Northwestern (W, 19-10)	-	-	4.0	3	0	0	0	3	0	5.52	48
	5/19	*at Louisville (L, 7-10)	-	-	2.1	4	3	3	3	0	0	5.74	58

2019 -	SOPHOMORE YEAR AT NOTRE DA	АМЕ										
Date	Opp (Res.)	DEC	QS	ΙP	Н	R	ER	ВВ	SO	HR	ERA	NP
2/15	*at Arizona State (L, 1-10)	L	-	2.2	4	5	1	3	3	0	3.38	74
2/21	*vs. Eastern Michigan (W, 11-3)	W	Χ	7.0	6	2	2	1	8	0	2.79	107
3/1	*vs. Charleston Southern (W, 7-4)	W	-	8.0	5	4	4	1	6	0	3.57	103
3/9	*at Wake Forest (W, 7-4)	-	-	5.2	8	4	3	2	4	3	3.86	101
3/15	*at Clemson (W, 9-2)	W	Χ	9.0	7	2	2	3	4	0	3.34	-
3/23	*FLORIDA STATE (L, 1-7)	L	-	6.0	7	5	5	2	4	1	3.99	105
3/29	*at Georgia Tech (W, 9-6)	W	-	5.0	9	6	5	0	6	2	4.57	99
4/5	*VIRGINIA (W, 5-2)	W	Χ	9.0	9	2	1	1	2	0	3.96	100
4/13	*NORTH CAROLINA (L, 6-13)	L	-	6.0	13	11	8	2	3	5	4.78	112
4/20	*at Piitsburgh (L, 2-4)	L	Χ	7.0	5	3	2	0	3	0	4.55	90
4/26	*NC STATE (W, 5-4)	-	-	6.0	7	4	3	1	3	2	4.54	100
5/3	*LOUISVILLE (L, 0-2)	L	-	5.1	4	2	2	3	4	0	4.46	107
5/11	*CANISIUS (W, 5-4)	-	Χ	7.2	4	2	0	1	2	0	4.06	100
5/17	*at Boston College (L, 8-9)	-	-	5.0	9	5	5	0	4	0	4.33	97
5/22	*vs. Georgia Tech (L, 6-12)	L	-	3.0	3	5	4	3	6	0	4.58	85

2020 -	JUNIOR YEAR AT NOTRE DAME											
Date	Opp (Res.)	DEC	QS	ΙP	Н	R	ER	BB	50	HR	ERA	NP
2/14	*at UAB (W, 4-2)	W	Χ	7.0	1	0	0	1	9	0	0.00	89
2/21	*vs. Incarnate Word (W, 12-1)	W	Χ	6.0	5	1	1	0	5	0	0.69	100
2/28	*at Presbyterian (W, 13-5)	W	-	6.1	7	4	4	1	6	0	2.33	84





|--|

3/6	*at North Carolina (M. 9 E)	_		4.0	_	ז	2	3	2	0	2.70	75
	*at North Carolina (W, 8-5) - SENIOR YEAR AT NOTRE DAME			4.0	J	2	2	5	2	U	2.70	/3
Date	Opp (Res.)			IP				ВВ			ERA	NP
2/27 3/5	*at Wake Forest (L, 8-10) *at Clemson (L, 7-13)	Ĺ	-	4.0 4.0	4 6	1 5	1 5	3 2	7 3	0 1	2.25 6.75	88
	- FIFTH YEAR	DEC	O.C.	IP	ш	п	ED	ВВ	co	UП	ERA	NP
<u>Date</u> 2/18	Opp (Res.) *vs. Oklahoma (L, 0-3)	DEC -	- -	1.0	1		0	1	1	0	0.00	33
2/23	*TROY (W, 13-1)	-	-	3.0	1	1	1	3	1	0	2.25	43
	CARSON SKIPP	ER'S (ARI	EER /	APP	EΑ	RAN	ICES	<u>.</u>			
*-Sta 2019 -	rter - FRESHMAN YEAR											
Date	Opp (Res.)	DEC	QS	IP	Н	R	ER	ВВ	SO	HR	ERA	NP
2/15	GEORGIA SOUTHERN (W, 11-2)	-	-	3.0	3	0	0	1	1	0	0.00	48
2/19 2/24	*ALABAMA A&M (W, 10-1) at UCF (W, 13-9)	W	-	4.0	2	1 3	0	0	8	0 1	0.00 3.00	67 58
3/2	*CINCINNATI (W, 9-5)	-	-	3.0		4	3	0	4	1	4.50	59
3/6	UT MARTIN (W, 2-0)	-	-	2.1		0	0	0	5	0	3.77	31
3/9 3/17	*UTSA (W, 8-3) *#21 TENNESSEE (W, 5-3)	W	-	4.2 3.0	5	0	0 1	0 1	5 1	0	2.84 2.86	70 46
3/23	*at #4 Mississippi State (L, 2-1	5) L	-	0.2	_	5	4	2	1	0	4.37	35
3/24	at #4 Mississippi State (L, 15-20		-	0.1	2	3	3	1	0	1	5.48	9
3/30 4/5	*at South Carolina (W, 7-5) #9 ARKANSAS (W, 6-3)	-	-	1.0 0.2	4	3	3	2	1	0	6.38 6.20	43 8
4/5	#9 ARKANSAS (L, 6-9)	L	-	3.0	3	5	5	3	3	2	7.16	78
4/9 4/10	JACKSONVILLE STATE (L, 6-11)	-	-	0.0		0	0	2	0	0	7.16	10
4/16 4/23	*at #16 Georgia Tech (L, 6-11) at Jacksonville State (W, 14-2)	_	-	2.1 1.0	1 0	0	1 0	4 1	3	0	6.82 6.61	53 17
4/25	at #4 Vanderbilt (L, 6-12)	-	-	1.1	3	2	2	3	1	0	6.89	43
5/7	*UAB (L, 4-6)	L	-	2.1	5	4	4	0	3	0	7.46	48
	- SOPHOMORE YEAR	DEC :	nc	ID	ш	ים	ED	ססר	י ח	חו	ED A	ND
2/15	Opp (Res.) ILLINOIS-CHICAGO (W, 7-3)	DEC (1.0	<u>н</u> 0	0	0	<u>BBS</u> 0	2	0	0.00	<u>NP</u> 16
2/19	OAKLAND (W, 17-1)	-		2.0	2	0	0	0	2	0	0.00	28
2/22 2/25	UCF (L, 3-7) ALABAMA A&M (W, 10-0)	-	_	1.1 1.0	1 0	0	0	0	2	0	0.00	20 11
	WRIGHT STATE (W, 7-2)	_		1.0		0	0	1	1	0	0.00	14
3/8	CHICAGO STATE (W, 9-0)	-	-	1.0	0	0	0	1	2	0	0.00	16
3/10	GEORGIA TECH (L, 2-6)	-	-	1.2	2	1	1	1	1	0	1.00	37
2021 - Date		DEC	QS	IP				BB		HR	ERA	NP
2/20		-	-	1.0	1		0	0	1	0	0.00	9
2/24 2/26	ALABAMA A&M (W, 33-0) vs. #25 Oklahoma (L, 3-4 [10])	_	-	1.0	1		0	0 1	0	0	0.00	8 39
2/28	vs. Texas A&M (W, 6-1)	_	-	1.0	0	0	0	0	1	0	0.00	15
3/7	#18 BOSTON COLLEGE (L, 9-11 [10)]) -	-	0.2		0	0	0	1	0	0.00	13
4/1 4/3	at #1 Arkansas (W, 2-1) at #1 Arkansas (L, 5-6 [10])	_	-	1.0	2	2	0	0 1	0	0	0.00 2.08	15 43
4/9	#4 MISSISSIPPI STATE (L, 5-6)	L	-	2.0	1	1	1	1	2	0	2.53	38
4/15 4/17	at Alabama (L, 7-8 [10])	L	-	1.0	3 4	1	1	0	2	0	3.09	26 19
4/17 4/20	at Alabama (L, 9-10) SAMFORD (W, 6-4)	_	-	0.2 1.0	4	3	3	0	2	2 0	5.11 4.72	18 18
4/25	#10 FLORIDA (W, 10-8 [7])	-	-	1.2	2	2	0	0	2	0	4.20	41
4/30	at #20 Georgia (W, 10-6 [14])	-	-	3.0 n 1	4	1	1 3	0	0 1	1	4.00	32
5/6 5/8	LSU (L, 3-8) LSU (W, 2-1)	W	-	0.1 2.1		3	0	3 1	4	0	5.40 4.79	25 38
5/14	TEXAS A&M (W, 5-4)	W	-	3.0	2	1	1	0	4	1	4.56	50
5/16 5/21	TEXAS A&M (W, 8-5) at Missouri (W, 3-0)	S S	-	1.1 1.0		0	0	0 1	3 1	0	4.32 4.15	17 26
5/25	vs. #11 Ole Miss (L, 4-7)	-	-			2	2	1	6	1	4.15	68
2022 -	- SENIOR YEAR											
	Opp (Res.) vs. #12 Texas Tech (W, 2-1)	DEC -	QS -	1.0	<u>Н</u>		ER 0	<u>BB</u>	<u>50</u>	HR 0	ERA 0.00	<u>NP</u> 17
2/19	YALE-G1 (W, 4-3)	-	-	3.0		0	0	2	4	0	0.00	57
	CARSON SWILLI	NG'S	CAR	EER	API	PE/	ARA	NCE:	<u>s</u>			
2021 - Date	FRESHMAN YEAR Opp (Res.)	DEC	QS	IP	Н	R	ER	BB	<u>5</u> 0	HR	ERA	NP
2/19	PRESBYTERIAN (W, 14-3)	-	-	1.0	0	0	0	0	1	0	0.00	11
2/23 3/6	ALABAMA A&M (W, 18-2 [7]) #18 BOSTON COLLEGE (W, 16-1)	-) -	-	1.0 1.2		0	0	0 1	2	0	0.00	15 40
3/6 3/12	LITTLE ROCK (W, 7-0)) - -	-	1.0			0	0	1	0	0.00	10
3/16	at Lipscomb (W, 9-7)	W	-	3.2	3	1	1	0	2	1	1.08	42
3/20	at #4 Ole Miss (L, 5-6)	-	-	1.2		0	0	1	3	0	0.90	45 10
3/27 4/2	KENTUCKY (L, 4-6) at #1 Arkansas (L, 5-6)	- L	-	1.0 0.2		1	1	1 2	0	0	1.64 2.31	16 14
1/11	#4 MISSISSIPPI STATE (L, 10-19	9) -	-	2.0	2	3	3	3	1	0	3.95	40
1/13	at #20 Georgia Tech (W, 7-3)	· -	-	1.0		0	0	0	3	0	3.68	16
4/16 4/20	at Alabama (W, 5-4) SAMFORD (W, 6-4)	S -	-			1	0	0	3	0	3.24 2.89	38 27
4/23	#10 FLORIDA (L, 2-4)	-	-	0.2		0	0	0	0	0	2.79	10
4/25	#10 FLORIDA (L, 4-6)	-	-	0.2	0	0	0	0	1	0	2.70	14
4/20		- S	-	1.0		0	0	0	0	0	2.57	10 67
4/30		``	-	3.1	5	ゴ	3	1	5	0	3.33	67
5/1	at #20 Georgia (W, 9-7) LSU (L. 3-8)	-	-		1	0	Ŋ	Ω	1	Ŋ	3.24	15
5/1 5/6 5/8	LSU (L, 3-8) LSU (W, 2-1)		-	0.2 0.2	1	0	0	0 2	1 1	0	3.24 3.16	15 22
5/1 5/6 5/8 5/15	LSU (L, 3-8) LSU (W, 2-1) TEXAS A&M (L, 9-11)	- - L	-	0.2 0.2 1.2	1 2	0	0 0	2 3	1 4	0	3.16 2.96	22 51
5/1 5/6 5/8	LSU (L, 3-8) LSU (W, 2-1)	-	-	0.2 0.2	1 2 4	0 3 2	0	2	1	0	3.16	22

					٠.							J
2022 -	SOPHOMORE YEAR											
Date	Opp (Res.)	DEC	QS	ΙP	Н		ER	BB	SO	HR	ERA	NP
2/20	vs. Kansas State (W, 12-1)	-	-	1.0	0	0	0	0	1	0	0.00	15
2/25	YALE (W, 9-0)	-	-	1.0	0	0	0	1	1	0	0.00	13
2/26	YALE-G2 (L, 4-5 [10])	L	-	1.0	0	1	1	2	1	0	3.00	24
* 61-	GARRETT WAD	E'S C/	ARE	ER A	PP	EA	RAN	CES				
*-Star												
	FRESHMAN YEAR	DEC	0.5	ın		_					ED 4	NID
Date	Opp (Res.)	DEC				0		0 88		HR	ERA	NP
2/16	GEORGIA SOUTHERN (L, 5-7)	- W	-	0.0	0	0	0	1	1	0	0.00	4
2/20	ALABAMA A&M (W, 10-2)				_	0	-	2	-	-	0.00	61
3/6	*UT MARTIN (W, 2-0)	W	-	5.0	1	1	0	4	8	0	0.00 0.95	72 91
3/12	*at South Alabama (W, 6-3)	-	-	1.2	3	4	-	4	2	0		91 40
3/19	*at UAB (W, 13-5)			0.0	_	2			_	0	2.30	
3/24	at #4 Mississippi State (L, 15-20) -	-	3.2	1	3	2	1 5	4	-	3.45	8
3/26	*vs. Alabama (L, 3-6)	-	-	3.0	5	3	3	3	-	0	3.72 4.43	69
4/2	*GEORGIA TECH (L, 3-9)	-	-	1.0	1	0	0	1	_	0	4.43	60 17
4/5	#9 ARKANSAS (L, 6-9)	-	-		6	5	5	3	2	0		
4/9	*JACKSONVILLE STATE (L, 6-11)	-		3.0	5	4	_	1	2	-	5.47	66
4/18	*#17 OLE MISS (W, 7-4)	-	-	0.1	0	0	0	0	_	0	5.28	63 1
4/26	at #4 Vanderbilt (L, 2-5)	-	-		2	_	_	n	0	-	5.22	
4/27	at #4 Vanderbilt (L, 5-9)	-	-	1.1 1.2	_	1	1	2	1	0	5.28	19
5/4	ALABAMA (L, 6-7)	-	-		0	0	0	_	-	0	5.01	31
5/7	UAB (L, 4-6)	-	-	1.0	0	0	00	0	1	0	4.86	15
2020	- SOPHOMORE YEAR											
Date	Opp (Res.)	DEC	0.5	ΙP	ш	п	ER	DD	50	HR	ERA	NP
2/19	ОДК (Res.) OAKLAND (W, 17-1)	-	<u>-</u>	1.0	0	0	0	2	1	0	0.00	19
2/13	UCF (L, 2-12)	-	-	1.0	1	0	0	1	-	0	0.00	14
2/25	ALABAMA A&M (W. 10-0)	-	-	1.0	0	0	n	0	1	n	0.00	15
2/23	WRIGHT STATE (W, 20-6)	-	-	1.0	0	0	0	1		0	0.00	20
2/23	WRIGHT STATE (W, 20-6)	-	-	1.0	U	U	U	'		U	0.00	20
2022 -	REDSHIRT JUNIOR YEAR											
Date	Opp (Res.)	DEC	QS	ΙP	Н	R	ER	ВВ	SO	HR	ERA	NP
2/19	vs. #12 Texas Tech (W, 2-1)	-	-	0.1	0	1	1	2	1	0	27.00	15
2/26	YALE-G2 (L, 4-5 [10])	_	-	0.1	0	1	1	1	1	0	27.00	9
,,	(-) · - L·-1/				_	•		•		-		-





SUPERLATIVES AND MISCELLANEOUS NOTES

STARTS BY POSITION													
STARTING PITCHER													
Tommy Sheehan	2	1-1											
Trace Bright		1-1											
Joseph Gonzalez	2	2-0											
Jordan Armstrong	1	1-0											
,0.00	•	. 0											
CATCHER													
Ryan Dyal	4	2-2											
Jake Wyandt	3	3-0											
FIRST BASE													
Sonny DiChiara	7	5-2											
SECOND BASE													
Cole Foster	7	5-2											
THIRD BASE													
Blake Rambusch	4	3-1											
Garrett Farguhar	3	2-1											
,													
SHORTSTOP													
Brody Moore	7	5-2											
LEFT FIELD													
Brayton Brown	3	2-1											
Bryson Ware	3	2-1											
Josh Hall	1	1-0											
CENTER FIELD	7	5-2											
Kason Howell	/	5-2											
RIGHT FIELD													
Blake Rambusch	3	2-1											
Josh Hall	2	1-1											
Bryson Ware	2	2-0											
DESIGNATED HITT	FR												
Ryan Dyal	3	3-0											
Nate LaRue	3	2-1											
Cam Hill	1	0-1											
Cumini	'	0 1											

MISCELLANEOUS

Biggest comeback win Biggest blown lead loss

Largest margin of victory

Largest martin of defeat Longest game, Time

Longest game, Innings

Largest crowd, Home

Largest crowd, Road Largest crowd, Neutral

Longest game, Time (9 inn)

	2022 AUBURN & OPPONENT I	HIGHS
TEAM BATTING	AUBURN	OPPONENT
Runs in a game	13, vs. Troy (2/23)	5, Yale (G2 - 2/26)
Runs in an inning	5, vs. K-State [5th] (2/20)	2, two times
Most Hits in a game	15, vs. Yale (2/25)	9, Yale (G1 - 2/26)
Fewest Hits in a game	3, two times	3, two times
Hits in an inning	4. two times	3, Yale [2nd] (G1 - 2/26)
2B in a game	5, vs. Yale (2/25)	2, two times
3B in a game		1, Yale (G1 - 2/26)
HR in a game	2. two times	1, two times
SB in a game	2, two times	6, Yale (G1 - 2/26)
LOB in a game	17, vs. K-State (2/20)	11, Yale (G2 - 2/26)
K in a game	17, vs. K-State (2/20)	19, Yale (42 2/25)
BB in a game	10, vs. Yale (G2 - 2/26)	9, Yale (G2 - 2/26)
DD III a gaille	10, VS. Yale (G2 - 2/26)	9, Yale (UZ - 2/20)
TEAM PITCHING	AUBURN	OPPONENT
K in a game	19, vs. Yale (2/25)	17, K-State (2/20)
BB in a game	9, vs. Yale (G2 - 2/26)	10, Yale (G2 - 2/26)
Pitchers used	8, vs. Yale (G2 - 2/26)	7, Troy (2/23)
Total Quality Starts	1	1
TEAM FIELDING	AUBURN	OPPONENT
Errors in a game	1, three times	1, three times
DP turned in a game	2, vs. Oklahoma (2/18)	2, Oklahoma (2/18)
IND. BATTING	AUBURN	OPPONENT
Hits in a game	3. five times	3, Williams [Yale] (G2 - 2/26)
Runs in a game	4, Rambusch vs. KSU (2/20)	13, Blohowiak [Yale] (G2 - 2/26)
2B in a game	2, DiChiara vs. OU (2/18)	2, Williams [Yale] (G2 - 2/26)
3B in a game	2, Diciliala vs. 00 (2/10)	1, Swank [Yale] (G1 - 2/26)
HR in a game	1, six times	1, 5wank [fale] (01 - 2/20) 1. two times
_	6, Ware vs. Troy (2/23)	2. two time
RBI in a game	2, DiChiara, three times	2, Williams [Yale] (G2 - 2/26)
XBH in a game SB in a game	2, Rambusch vs. Troy (2/23)	3, Swank [Yale] (G1 - 2/26)
BB in a game	2, two times	2. four times
HBP in a game	2, two times 2, two times	2, Tour times 2, Crooks [OU] (2/18)
	•	4, three times
K in a game	3, LaRue, two times	
Hitting Streak	7, DiChiara (current)	3, Chatfield [Yale]
Consec. G w/HR	3, DiChiara vs. Troy/Yale (2/23-25)	
IND. PITCHING	AUBURN	
K by a starter	11, Armstrong vs. Yale (2/25)	4, two times
K by a reliever	5, Armstrong vs. OU (2/18)	6, two times
BB by a starter	3, three times	4, Birdsell [TTU] (2/19)
BB by a reliever	2, six times	6, Capell [Yale] (G2 - 2/26)
IP by a starter	6,0, Bright vs. Yale (G2 - 2/26)	6.0, Shaw [Yale] (G2 - 2/26)
IP by a reliever	4.0, Armstrong vs. OU (2/18)	4.0, three times

AUBURN 3, vs. Yale (2/25)

Shortest game, Time (9 inn) 2:43, vs. Texas Tech (2/19)

1, vs. Yale (G2 - 2/26) 12, vs. Troy (2/23)

3, vs. Oklahoma (2/18)

3:22, vs. K-State (2/20)

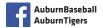
10, vs. Yale (G2 - 2/26)

10.515, vs. Texas Tech (2/19)

3,759, vs. Troy (2/23)

3:42, vs. Yale (G2 - 2/26)

STARTS BY	ORDE	R
LEADOFF		
Blake Rambusch	7	5-2
2ND SPOT		
Brody Moore	5	4-1
Kason Howell	5 2	1-1
3RD SPOT		
Sonny DiChiara	6	5-1
Ryan Dyal	1	0-1
CLEANUP		
Ryan Dyal	6	5-1
Sonny DiChiara	1	0-1
5TH SPOT		
Nate LaRue	3	2-1
Brody Moore	2	1-1
Kason Howell	1	1-0
Bryson Ware	1	1-0
6TH SPOT		
Bryson Ware	4	3-1
Kason Howell	2	1-1
Cole Foster	1	1-0
7TH SPOT		
Cole Foster	4	4-0
Brayton Brown	1	0-1
Cam Hill	1	0-1
Kason Howell	1	1-0
8TH SPOT		
Brayton Brown	2	2-0
Garrett Farquhar	2 2 2 1	2-0
Cole Foster	2	0-2
Kason Howell	1	1-0
9TH SPOT		
Josh Hall Jake Wyandt	3 3	2-1 3-0
Garrett Farguhar	3 1	3-u 0-1
	•	







PITCHING NOTES

2022 BULLPEN BY NUI	MBERS
Total App	30
Saves/Opp	1/3
IR/IRS	11/5
BA Against	.134
ERA	2.34

SAVE	S/OPP
Blake Burkhalter	1/1
Parker Carlson	0/1
Hayden Mullins	0/1

INHERITED RUNNERS/SO	ORED
John Armstrong	6/3
Ben Bosse	1/0
Cade Granzow	2/2
Carson Swilling	2/0

1ST BATTER FACED/RET	IRED
Chase Allsup	2/2
John Armstrong	4/4
Jordan Armstrong	1/1
Mason Barnett	3/2
Ben Bosse	2/1
Blake Burkhalter	2/2
Parker Carlson	2/2
Brooks Fuller	1/1
Cade Granzow	2/1
Nate LaRue	1/1
Hayden Mullins	3/1
Carson Skipper	2/2
Carson Swilling	3/2
Garrett Wade	2/1

F	RELIE	F ERA
Chase Allsup		0.00
John Armstrong		0.00
Jordan Armstrong		0.00
Mason Barnett		0.00
Blake Burkhalter		0.00
Brooks Fuller		0.00
Cade Granzow		0.00
Nate LaRue		0.00
Carson Skipper		0.00
Carson Swilling		3.00
Parker Carlson		4.50
Hayden Mullins		8.31
Ben Bosse		9.00
Garrett Wade		27.00

2022 Auburn Baseball Team Game-by-Game for Auburn (as of Feb 27, 2022) Pitching (All games)

_Date	Opponent	ip	h	r	er	bb	SO	2b	3b	hr	wp	bk	hbp	dp	ibb	score	w-l	SV	era
Feb 18	vs Oklahoma	8.0	4	3	3	5	7	1	0	1	1	0	3	2	0	0-3	0-1	0	3.38
Feb 19	vs Texas Tech	9.0	3	1	1	7	8	0	0	0	1	0	1	1	0	2-1	1-1	1	2.12
Feb 20	vs Kansas State	9.0	3	1	0	3	10	0	0	0	0	0	0	1	0	12-1	2-1	1	1.38
Feb 23	TROY	9.0	5	1	1	4	7	0	0	0	1	0	0	0	0	13-1	3-1	1	1.29
Feb 25	YALE	9.0	4	0	0	3	19	0	0	0	2	0	1	1	0	9-0	4-1	1	1.02
Feb 26	YALE	9.0	9	3	3	3	8	2	1	0	1	0	0	0	0	4-3	5-1	1	1.36
Feb 26	YALE	10.0	8	5	5	9	12	2	0	1	4	0	0	0	0	4-5	5-2	1	1.86
Totals		63.0	36	14	13	34	71	5	1	2	10	0	5	5	0	44-14	5-2	1	1.86

AUBURN STARTING PITCHER BREAKDOWN

Starter	GS	Quality Starts	Run	RS/ Start	Auburn Record
	us	Starts	Support		
Bright	2	1	11	5.5	1-1
Gonzalez	2	0	2	1.0	2-0
Sheehan	2	0	4	2.0	1-1
Armstrong	1	0	6	6.0	1-0

Auburn Ov	erall Rar	kings	Auburn SE	C-Only Ra	nkings
Category	Rank	No.	Category	Rank	No.
ERA	1.86	3rd	ERA		
Орр ВА	.171	2nd	Орр ВА		
Hits Allowed	36	3rd	Hits Allowed		
Walks	34	14th	Walks		
Strikeouts	71	T-7th	Strikeouts		

	AUBURN PITCHING BREAKDOW																				
	W-L	ERA	IP	Н	R	ER	ВВ	K	HR	AVG		W-L	ERA	IP	Н	R	ER	ВВ	K	HR	AVG
STARTERS	3-0	1.27	28.1	21	5	4	12	31	0	.212	HOME	3-1	2.19	37.0	26	9	9	19	46	1	.197
RELIEVERS	2-2	2.34	34.2	15	9	9	22	40	2	.134	ROAD										
TOTALS	5-2	1.86	63.0	36	14	13	34	71	2	.171	NEUT.	2-1	1.38	26.0	10	5	4	15	25	1	.127





TEAM NOTES



HITTING NOTES

202	2 1	1UL	JI-	ніт	GAMES
	2	3	4	5+	Total
Sonny DiChiara	3	1	-	-	4
Ryan Dyal	2	-	-	-	2
Kason Howell	-	2	-	-	2
Brody Moore	2	-	-	-	2
Blake Rambusch	-	2	-	-	2
Cole Foster	1	-	-	-	1
Josh Hall	1	-	-	-	1
Bryson Ware	1	-	-	-	1

CAREER AUBUR	N M	1UL	.TI-	ніт	GAMES
	2	3	4	5+	Total
Kason Howell	27	7	-	-	34
Brody Moore	18	5	2	-	25
Cam Hill	7	3	-	-	10
Bryson Ware	8	2	-	-	10
Garrett Farquhar	6	1	-	-	7
Josh Hall	5	1	-	-	6
Sonny DiChiara	3	1	-	-	4
Ryan Dyal	3	-	-	-	3
Nate LaRue	2	-	-	-	2
Brayton Brown	1	-	-	-	1
Cole Foster	2	-	-	-	2
Blake Rambusch	-	2	-	-	2

202	2 N	1UL	<u>JI-</u>	RBI	<u>GAMES</u>
	2	3	4	5+	Total
Kason Howell	3	-	-	-	3
Sonny DiChiara	1	-	1	-	2
Cole Foster	1	1	-	-	2
Brayton Brown	-	1	-	-	1
Ryan Dyal	-	1	-	-	1
Nate LaRue	1	-	-	-	1
Blake Rambusch	1	-	-	-	1
Bryson Ware	-	-	-	1	1

CAREER AUBUR	N M	1UL	<u>JI-</u>	RBL	GAMES
	2	3	4	5+	Total
Kason Howell	6	6	-	1	13
Brody Moore	10	-	-	1	11
Bryson Ware	4	-	2	1	7
Cam Hill	2	3	1	-	6
Brayton Brown	2	2	-	-	4
Ryan Dyal	2	1	-	-	3
Garrett Farquhar	1	1	1	-	3
Sonny DiChiara	1	-	1	-	2
Cole Foster	1	1	-	-	2
Josh Hall	1	1	-	-	2
Nate LaRue	2	-	-	-	2
Bobby Peirce	1	-	-	-	1
Blake Rambusch	1	-	-	-	1

CAR	EER AUBL	IRN STARTS
	Career	Consec.
Kason Howell	131	55
Brody Moore	74	11
Bryson Ware	42	-
Cam Hill	31	-
Ryan Dyal	29	7
Garrett Farquhai	r 18	-
Nate LaRue	16	1
Brayton Brown	14	1
Josh Hall	13	1
Cole Foster	11	7
Sonny DiChiara	7	7
Blake Rambusch	n 7	7
Jake Wyandt	3	-

Auburn Ove	Au	ıburn Si	EC-Only Ra	nkings		
Category	Rank	No.	Cate	gory	Rank	No.
Avg.	.249	13th	Avg.	_ •		
Hits	56	T-12th	Hits			
2B	11	T-11th	2B			
HR	6	11th	HR			
BB	33	10th	ВВ			

	2022 AUBURN HOME RUNS								
No.	Player (#)	Opponent (Date)	Or	Ou	ts Inn.	Pitcher			
1	Ware (1)	Troy (2/23)	3	2	1	Fletcher (R)			
2	DiChiara (1)	Troy (2/23)	2	1	2	Pettys (L)			
3	DiChiara (2)	Yale (2/25)	1	1	1	Kipp (R)			
4	DiChiara (3)	Yale (G1 - 2/26)	0	2	5	Walsh (R)			
5	Howell (1)	Yale (G1 - 2/26)	0	0	9	Easterly (L)			
6	Rambusch (1)	Yale (G2 - 2/26)	0	0	8	Capell (R)			

AUBURN HITTING STREAKS							
Cı	urrent	'22	Career				
Mike Bello	-	1	1				
Brayton Brown	-	1	3				
Sonny DiChiara	7	7	7				
Ryan Dyal	-	3	4				
Garrett Farquhar	-	-	3				
Cole Foster	1	2	3				
Josh Hall	3	3	4				
Cam Hill	-	-	4				
Kason Howell	-	3	6				
Nate LaRue	-	2	2				
Brody Moore	-	5	8				
Bobby Peirce	-	-	1				
Blake Rambusch	1	3	3				
Bryson Ware	-	2	6				

AUBURN REACHED BASE STREAKS							
	Current	'22	Career				
Mike Bello	-	1	1				
Brayton Brown	-	2	4				
Ryan Dyal	6	6	12				
Sonny DiChiara	7	7	7				
Garrett Farquha	ır -	1	4				
Cole Foster	1	4	5				
Josh Hall	3	3	5				
Cam Hill	-	-	8				
Kason Howell	5	5	17				
Mason Land	-	1	1				
Nate LaRue	7	3	7				
Brody Moore	-	6	11				
Bobby Peirce	-	-	1				
Blake Rambusc	h 5	5	5				
Bryson Ware	4	4	6				
Jake Wyandt	1	1	1				

BUNT HITS

<u>Player</u>	No.
Josh Hall	1
TOTAL	0
	SAC BUNTS
Player	No.
Brayton Brown	1
Brody Moore	1
TOTAL	0
	SAC FLIES
Player Nate LaRue	No.
<u>Player</u>	No.
Player Nate LaRue	No. 2
Player Nate LaRue Sonny DiChiara	No. 2
Player Nate LaRue Sonny DiChiara Kason Howell	No. 2
Player Nate LaRue Sonny DiChiara Kason Howell Blake Rambusch	No. 2
Player Nate LaRue Sonny DiChiara Kason Howell Blake Rambusch	No. 2
Player Nate LaRueSonny DiChiaraKason HowellBlake RambuschTOTAL	No. 21115

	PINCH HITS
Plaver	No
ΤΠΤΔΙ	0

AUBURN CAREER HOME RUN BREAKDOWN								
	1R	2R	3R	GS	Career	Home	Road	Last
Brown	2		1		3	2	1	3/21/21
DiChiara	1	1	1		3	3	0	2/26/22
Dyal	2	1			3	2	1	5/7/21
Hill	2	2		1	5	5		4/25/21
Howell	4	3	1		8	2	6	2/26/22
LaRue	2				2	2		5/18/21
Moore	1	1			2	1	1	4/1/21
Rambusch	1				1	1		2/26/22
Ware	2	4		1	7	5	2	2/23/22



9 Farquhar Wyandt

Hall

Wyandt

Hall

Wyandt

Hall



SP Sheehan

Gonzalez

Sheehan

Armstrong

Gonzalez

Bright

Bright

									@AUI
			AUBUR	N 2022 GA	ME-BY-GA	ME STARTI	NG LINEU	PS	
DATE		_ 1	. 2	_3 .	4	5	. 6	7	- 8
2/18	vs. Oklahoma	Rambusch	Howell	Dyal	DiChiara	Moore	Ware	Hill	Foster
2/19	vs. Texas Tech	Rambusch	Moore	DiChiara	Dyal	Howell	Ware	Foster	Farquhar
2/20 2/23	vs. Kansas State	Rambusch	Moore	DiChiara	Dyal	LaRue	Howell	Foster	Brown Brown
2/25 2/25	Troy Yale	Rambusch Rambusch	Howell Moore	DiChiara DiChiara	Dyal Dyal	Moore LaRue	Ware Ware	Foster Foster	Howell
2/25	Yale	Rambusch	Moore	DiChiara	Dyal	Ware	Foster	Howell	Farquhar
2/27	Yale	Rambusch	Moore	DiChiara	Dyal	LaRue	Howell	Brown	Foster
3/1	Alabama State				-,				
3/2	UAB								
3/4	Rhode Island								
3/5	Rhode Island - Gm 1								
3/5	Rhode Island - Gm 2								
3/6	Rhode Island								
3/8	vs. Tennessee Tech								
3/11	Middle Tennessee Middle Tennessee								
3/12 3/13	Middle Tennessee								
3/15	Kennesaw State								
3/17	Ole Miss*								
3/18	Ole Miss*								
3/19	Ole Miss*								
3/22	vs. South Alabama								
3/25	at Texas A&M*								
3/26	at Texas A&M*								
3/27	at Texas A&M*								
3/29 3/31	Jacksonville State at LSU*								
3/31 4/1	at LSU*								
4/2	at LSU*								
4/5	at UAB								
4/8	Vanderbilt*								
4/9	Vanderbilt*								
4/10	Vanderbilt*								
4/12	Samford								
4/14	at Mississippi State*								
4/15	at Mississippi State*								
4/16 4/19	at Mississippi State* Alabama State								
4/13	South Carolina*								
4/23	South Carolina*								
4/24	South Carolina*								
4/26	at Jacksonville State								
4/29	at Tennessee*								
4/30	at Tennessee*								
5/1	at Tennessee*								
5/6	Arkansas*								
5/7	Arkansas*								
5/8 5/10	Arkansas* at Trov								
5/13	Alabama*								
5/14	Alabama*								
5/15	Alabama*								
5/17	at Samford								
5/19	at Kentucky*								
5/20	at Kentucky*								
5/21	at Kentucky*								

^{* -} SEC Game



•	2022 AUBURN BASEBALL GAME NUTES													
	AUBURN 2021 GAME-BY-GAME STARTERS													
DATE	OPP	SP	С	1B	2B	3B	SS	LF	CF	RF	DH			
2/18	vs. Oklahoma	Sheehan	Dyal	DiChiara	Foster	Farquhar	Moore	Ware	Howell	Rambusch	Hill			
2/19	vs. Texas Tech	Gonzalez	Wyandt	DiChiara	Foster	Farquhar	Moore	Ware	Howell	Rambusch	Dyal			
2/20	vs. Kansas State	Bright	Dyal	DiChiara	Foster	Rambusch	Moore	Brown	Howell	Hall	LaRue			
2/23	Troy	Sheehan	Wyandt	DiChiara	Foster	Rambusch	Moore	Brown	Howell	Ware	Dyal			
2/25	Yale	Armstrong	Dyal	DiChiara	Foster	Rambusch	Moore	Hall	Howell	Ware	LaRue			
2/26	Yale	Gonzalez	Wyandt	DiChiara	Foster	Farquhar	Moore	Ware	Howell	Rambusch	Dyal			
2/27	Yale	Bright	Dyal	DiChiara	Foster	Rambusch	Moore	Brown	Howell	Hall	LaRue			
3/1	Alabama State													
3/2	UAB													
3/4	Rhode Island													
3/5	Rhode Island - Gm 1													
3/5	Rhode Island - Gm 2													
3/6	Rhode Island													
3/8	vs. Tennessee Tech													
3/11	Middle Tennessee													
3/12	Middle Tennessee													
3/13	Middle Tennessee													
3/15 3/17	Kennesaw State Ole Miss*													
3/18	Ole Miss*													
3/19	Ole Miss*													
3/13	vs. South Alabama													
3/25	at Texas A&M*													
3/26	at Texas A&M*													
3/27	at Texas A&M*													
3/29	lacksonville State													
3/31	at LSU*													
4/1	at LSU*													
4/2	at LSU*													
4/5	at UAB													
4/8	Vanderbilt*													
4/9	Vanderbilt*													
4/10	Vanderbilt*													
4/12	Samford													
4/14	at Mississippi State*													
4/15	at Mississippi State*													
4/16	at Mississippi State*													
4/19	Alabama State													
4/22	South Carolina*													
4/23	South Carolina*													
4/24	South Carolina*													
4/26	at Jacksonville State													
4/29	at Tennessee*													
4/30 5/1	at Tennessee* at Tennessee*													
5/6	Arkansas*													
5/7	Arkansas*													
5/8	Arkansas*													
5/10	at Troy													
5/13	Alabama*													
5/14	Alabama*													
5/15	Alabama*													
5/17	at Samford													
5/19	at Kentucky*													
5/20	at Kentucky*													
5/21	at Kentucky*													

* - SEC Game





OVERALL STATS



2022 Auburn Baseball Overall Statistics for Auburn (as of Feb 27, 2022) (All games Sorted by Batting avg)



Record: 5-2 Home: 3-1 Away: 0-0 Neutral: 2-1 SEC: 0-0

Player	avg	gp-gs	ab	r	h	2b	3b	hr	rbi	tb	slg%	bb	hp	so g	jdp	ob%	sf	sh	sb-att	ро	а	e fld%
17 DiChiara, Sonny	.545	7-7	22	11	12	6	0	3	7	27	1.227	5	3	2	0	.645	1	0	0-0	49	0	0 1.000
1 Rambusch, Blake	.321	7-7	28	7	9	0	0	1	3	12	.429	1	2	4	0	.375	1	0	3-4	8	11	0 1.000
5 Howell, Kason	.280	7-7	25	5	7	0	0	1	7	10	.400	4	1	6	0	.387	1	0	1-1	17	0	0 1.000
4 Moore, Brody	.269	7-7	26	6	7	1	0	0	0	8	.308	2	1	7	0	.345	0	1	0-0	7	12	0 1.000
6 Dyal, Ryan	.238	7-7	21	8	5	1	0	0	4	6	.286	6	4	6	0	.484	0	0	0-0	43	1	2 .957
7 Foster, Cole	.217	7-7	23	0	5	1	0	0	9	6	.261	3	1	7	0	.333	0	0	0-1	12	19	0 1.000
8 Ware, Bryson	.176	7-5	17	3	3	1	0	1	7	7	.412	3	1	3	0	.333	0	0	2-2	9	1	0 1.000
28 LaRue, Nate	.167	4-3	12	2	2	0	0	0	3	2	.167	2	0	8	0	.250	2	0	0-0	2	0	0 1.000
31 Bello, Mike	.500	2-0	2	0	1	0	0	0	0	1	.500	0	0	0	0	.500	0	0	0-0	2	0	0 1.000
2 Hall, Josh	.364	4-3	11	2	4	1	0	0	0	5	.455	2	0	5	0	.462	0	0	1-1	1	0	0 1.000
3 Brown, Brayton	.111	3-3	9	0	1	0	0	0	3	1	.111	1	2	5	0	.333	0	1	0-0	5	0	0 1.000
11 Farquhar, Garrett	.000	7-3	11	0	0	0	0	0	0	0	.000	1	1	1	1	.154	0	0	0-0	1	7	0 1.000
50 Wyandt, Jake	.000	4-3	9	0	0	0	0	0	0	0	.000	2	0	6	0	.182	0	0	0-0	27	1	0 1.000
16 Hill, Cam	.000	3-1	5	0	0	0	0	0	0	0	.000	0	0	3	0	.000	0	0	0-0	2	0	0 1.000
51 Burk, Luke	.000	2-0	2	0	0	0	0	0	0	0	.000	0	0	2	0	.000	0	0	0-0	4	0	0 1.000
27 Peirce, Bobby	.000	1-0	1	0	0	0	0	0	0	0	.000	0	0	1	0	.000	0	0	0-0	0	0	0 .000
37 Land, Mason	.000	3-0	1	0	0	0	0	0	0	0	.000	1	0	0	0	.500	0	0	0-0	0	2	0 1.000
Totals	.249	7	225	44	56	11	0	6	43	85	.378	33	16	66	1	.376	5	2	7-9	189	63	3 .988
Opponents	.171	7	211	14	36	5	1	2	12	49	.232	34	5	71	1	.298	2	2	9-9	180	65	3 .988

LOB - Team (57), Opp (52). DPs turned - Team (5), Opp (4). CI - Team (1), Dyal, R. 1. IBB - Team (3), DiChiara, S. 2, Dyal, R. 1.

(All games Sorted by Earned run avg)

Player	era	w-I	app g	cg	sho	sv	ip	h	r	er	bb	so	2b	3b	hr	b/avg	wp	hp	bk s	sfa s	<u>ha</u>
21 Bright, Trace	0.00	1-0	2 2		0/0	0	11.0	5	1	0	5	11	0	0	0	.139	0	0	0	0	0
52 Armstrong, Jordan	0.00	1-0	2 :		0/1	0	9.1	5	0	0	2	16	1	0	0	.156	1	3	0	0	0
45 Gonzalez, Joseph	3.38	1-0	2 2	: C	0/0	0	8.0	10	3	3	3	7	1	1	0	.345	1	1	0	1	1
29 Skipper, Carson	0.00	0-0	2 () C	0/0	0	4.0	1	0	0	3	5	1	0	0	.077	0	0	0	0	0
40 Burkhalter, Blake	0.00	1-0	2 () C	0/0	1	4.0	0	0	0	0	3	0	0	0	.000	0	0	0	0	0
18 Barnett, Mason	0.00	0-0	3 (0	0/0	0	3.0	1	0	0	2	0	0	0	0	.100	0	0	0	0	0
41 Armstrong, John	0.00	0-0	4 () C	0/1	0	3.0	1	0	0	1	4	1	0	0	.125	1	0	0	1	0
46 Allsup, Chase	0.00	0-0	2 (0	0/1	0	2.0	0	0	0	2	5	0	0	0	.000	1	0	0	0	0
9 Granzow, Cade	0.00	0-0	2 () C	0/0	0	1.2	2	0	0	1	2	0	0	0	.333	2	0	0	0	0
28 LaRue, Nate	0.00	0-0	1 (0	0/0	0	1.0	2	0	0	0	1	0	0	0	.400	0	0	0	0	0
14 Fuller, Brooks	0.00	0-0	1 () C	0/0	0	1.0	1	0	0	1	2	0	0	0	.250	0	0	0	0	0
47 Sheehan, Tommy	2.25	0-0	2 2	. C	0/0	0	4.0	2	1	1	4	2	0	0	0	.143	2	0	0	0	0
32 Swilling, Carson	3.00	0-1	3 (0	0/1	0	3.0	0	1	1	3	3	0	0	0	.000	0	0	0	0	0
23 Carlson, Parker	4.50	0-0	2 (0	0/0	0	2.0	2	1	1	0	2	0	0	1	.250	0	0	0	0	0
20 Mullins, Hayden	8.31	1-1	3 (0	0/0	0	4.1	4	4	4	3	3	1	0	1	.267	0	1	0	0	1
34 Bosse, Ben	9.00	0-0	2 (0	0/1	0	1.0	0	1	1	1	3	0	0	0	.000	2	0	0	0	0
22 Wade, Garrett	27.00	0-0	2 (0	0/0	0	0.2	0	2	2	3	2	0	0	0	.000	0	0	0	0	0
Totals	1.86	5-2	7	' (1/1	1	63.0	36	14	13	34	71	5	1	2	.171	10	5	0	2	2
Opponents	5.70	2-5	7	' (1/1	1	60.0	56	44	38	33	66	11	0	6	.249	9	16	0	5	2

PB - Team (1), Dyal, R. 1, Opp (1). Pickoffs - Team (1), Mullins, H. 1. SBA/ATT - Wyandt, J. (6-6), Dyal, R. (3-3), Barnett, M. (3-3), Gonzalez, J. (2-2), Armstrong, J (1-1), Skipper, C. (1-1), Sheehan, T. (1-1), Bright, T. (1-1).







GAME SUMMARY



2022 Auburn Baseball Games Summary for Auburn (as of Feb 27, 2022) (All games)



Score by innings Auburn Opponents					2 5 1	3 5 1	4 9 0	5 6 0	6 4 1	7 4 3	8 2 2	9 1 1	EX 1 2	То	tal 44 14	
	5-2 0-0 5-2 3-1 0-0 2-1 4-2 1-0 0-1			After 6 leading trailing tied After 7 leading trailing tied After 8 leading trailing trailing tied												
	2-1 0-0 3-0 0-1	0-0 1 home run 3-0 2+ home runs								2-1 1-1 2-0						
	:	1-1 1-1			Opp	Opponent 0 home runs 5-0 1 home run 0-2 2+ HRs 0-0										
	1-1 1-0 2-0			Made 0 errors 3- 1 error 2- 2+ errors 0-												
	4-0 1-2 0-0 0-0			Opp. made 0 errors 3-1 1 error 2-1 2+ errors 0-0												
	0	red in 1 pp. scoi Sc Opp. sc	red in 1 cores fii	st st		3-0 3-0 3-0 2-2			Out-hit opponent 3-0 Out-hit by opponent 1-2 Hits are tied 1-0							
Record Runs W-L	when 0 0-1	team s	scores 2 1-0	:	3 -0	4 1-1	-	5 0-0	6 0-0		7 0-0		8 -0	9 1-0	10+ 2-0	
Record Runs W-L	when 0 1-0	oppon 1 3-0	ent sc 2 0-0		e s: 3 -1	4 0-0)	5 0-1	6 0-0		7 0-0		3 -0	9 0-0	10+ 0-0	
Record Inn. W-L	when 1 2-0	leadin 2 3-0	g afte : 3 4-0	4	4 -0	5 4-0)	6 4-0	7 4-1		8 4-1					
Record Inn. W-L	when 1 1-0	trailin 2 1-0	g afte i 3 1-0	4	4 -0	5 0-0)	6 0-0	7 0-:		8 0-1					
Record when tied after: Inn. 1 2 3 4 W-L 2-2 1-2 0-2 0-2							!	6 1-2	7 1-(8 1-0					
Current	losing	streak:	1													

Longest winning streak: 5 Longest losing streak: 1

Home attendance : 14569 (4 dates avg = 3642) Away attendance : 0 (3 dates avg = 0) Total attendance: 14569 (7 dates avg = 2081)





TV/RADIO ROSTER



1 BLAKE RAMBUSCH



2 JOSH HALL



3 BRAYTON BROWN



4 BRODY MOORE




5 KASON HOWELL




6 RYAN DYAL



7 COLE FOSTER



8 BRYSON WARE



9 CADE GRANZOW



11 GARRETT FARQUHAR



13 BEN SCHORR



14 BROOKS FULLER



16 CAM HILL



17 SONNY DICHIARA



18 MASON BARNETT




19 BROOKS CARLSON




20 HAYDEN MULLINS



21 TRACE BRIGHT



22 GARRETT WADE



23 PARKER CARLSON



27 BOBBY PEIRCE



28 NATE LARUE



29 CARSON SKIPPER



31 MIKE BELLO



32 CARSON SWILLING



34 BEN BOSSE



37 MASON LAND



40 BLAKE BURKHALTER



41 JOHN ARMSTRONG



43 CHASE ISBELL



44 GRANT NEWTON



45 JOSEPH GONZALEZ



46 CHASE ALLSUP



47 TOMMY SHEEHAN



50 JAKE WYANDT



51 LUKE BURK



52 JORDAN ARMSTRONG



54 KONNER COPELAND



57 TYLER DRABICK



72 BRODY MOSS



35 KARL NONEMAKER







