

2024 AUBURN BASEBALL

AUBURN ATHLETICS COMMUNICATIONS: 392 SOUTH DONAHUE DRIVE || AUBURN, AL 36849 || AUBURNTIGERS.COM || @AUBURN_BASEBALL

20	24 SCH	EDULE			
Day	Date	Opponent	Time/Result		
FRI	FEB. 16	EASTERN KENTUCKY	W, 17-6 (7)		
SAT	FEB. 17	EASTERN KENTUCKY	W, 6-1		
SUN	FEB. 18	EASTERN KENTUCKY	W, 9-1		
TUE	FEB. 20	UAB	W, 7-2		
Fri Sat	Feb 23 Feb. 24	vs. #18 Iowa vs. Wichita State	W, 7-5 W, 19-8 (7)		
Sun	Feb. 25	vs. #10 Virginia	L, 4-6		
TUE	FEB. 27	SAMFORD	W, 12-3		
SAT	MAR. 2	UCONN	W, 8-1		
SAT	MAR. 2	UCONN	L, 4-8		
SUN	MAR. 3	UCONN	W, 8-2		
TUE WED	MAR. 5 MAR. 6	AIR FORCE AIR FORCE	CANCELED 1 P.M.		
FRI	MAR. 8	AUSTIN PEAY	6 P.M.		
SAT	MAR. 9	AUSTIN PEAY	1 P.M.		
SUN	MAR. 10	AUSTIN PEAY	1 P.M.		
Tue	Mar. 12	vs. Troy	6 p.m.		
Fri	Mar. 15	at Vanderbilt*	6 p.m.		
Sat	Mar. 16	at Vanderbilt*	2 p.m.		
Sun	Mar. 17 Mar. 19	at Vanderbilt*	1 p.m.		
Tue THU	MAR. 21	vs. South Alabama ARKANSAS*	6 p.m. 6 P.M.		
FRI	MAR. 21	ARKANSAS*	2 P.M.		
SAT	MAR. 23	ARKANSAS*	1 P.M.		
TUE	MAR. 26	JACKSONVILLE STATE	6 P.M.		
Thu	Mar. 28	at Texas A&M*	6 p.m.		
Fri	Mar. 29	at Texas A&M*	6 p.m.		
Sat	Mar. 30	at Texas A&M*	7 p.m.		
Tue FRI	Apr. 2	at UAB TENNESSEE*	6 p.m.		
SAT	APR. 5 APR. 6	TENNESSEE*	6 P.M. 3:30 P.M.		
SUN	APR. 7	TENNESSEE*	1 P.M.		
TUE	APR. 9	ALABAMA STATE	6 P.M.		
THU	APR. 11	KENTUCKY*	6:30 P.M.		
FRI	APR. 12	KENTUCKY*	6 P.M.		
SAT	APR. 13	KENTUCKY*	2 P.M.		
TUE Fri	APR. 16	GEORGIA TECH	6 P.M. TBA		
Sat	Apr. 19 Apr. 20	at Mississippi State* at Mississippi State*	5 p.m.		
Sun	Apr. 21	at Mississippi State*	TBA		
TUE	APR. 23	FLORIDA A&M	3 P.M.		
Fri	Apr. 26	at LSU*	6:30 p.m.		
Sat	Apr. 27	at LSU*	6 p.m.		
Sun	Apr. 28	at LSU*	1 p.m.		
FRI	MAY 3	OLE MISS*	6 P.M.		
SAT	MAY 4	OLE MISS*	7 P.M.		
SUN Tue	MAY 5	OLE MISS* at Georgia Tech	3 P.M.		
rue Fri	May 7 May 10	at Georgia Tech at Missouri*	5 p.m. 6 p.m.		
Sat	May 10	at Missouri*	3 p.m.		
Sun	May 12	at Missouri*	1 p.m.		
Tue	May 14	vs. Samford	6 p.m.		
THU	MAY 16	ALABAMA*	6 P.M.		
FRI	MAY 17	ALABAMA*	6 P.M.		
SAT	MAY 18	ALABAMA*	2 P.M.		
SEC T May 2	OURNAMEI 1-26	NT SEC Tournament	TBA		
NCAA	TOURNAM	IENT			
	1-June 3	NCAA Regionals	TBA		
June 7		NCAA Super Regionals	TBA		
June 1	4-24	College World Series	TBA		
Home games in BOLD CAPS					

Home games in **BOLD CAPS**

All home games at Plainsman Park | All times central * SEC game



#13 AUBURN TIGERS (9-2, 0-0 SEC) Head Coach: Butch Thompson (Birmingham-Southern, 1992) Career Record: 304-210-1 (10th season) | Record at Auburn: 265-189-1 (9th season) AIR FORCE FALCONS (4-7, 0-0 MWC) Head Coach: Mike Kazlausky (Air Force, 1991) Career Record: 295-387 (14th season) | Record at AF: 295-387 (14th season)

>> QUICK HITTERS

- Auburn is 7-1 at home this season and is outscoring the opponent 71-24 in eight home games.
- The Tigers have homered in 11 straight games to start the season, marking the longest seasonopening home run streak since at least 1979 - the previous streak was seven games.
- The stretch of 11 straight games with a homer is the longest at any point in a season since 2010 and the 22 homers through 11 games are the most since 2009 (26).
- Auburn has stolen 29 bases this season, good for 11th in the country and second in the SEC.
- The team didn't steal its 29th base last year until Apr. 22 (39 games).
- Cooper Weiss leads the SEC and is second in the country with 12 stolen bases.
- He has set the program's single-game record with four stolen bases twice this season.
- Auburn's 86 walks through 11 games are good for fourth in the SEC and eighth in the NCAA.
- Ike Irish became the fourth fastest player in program history to reach 100 career hits last weekend (68 games played) only Scott Pratt (61 games), Todd Faulkner (63 games) and Tim Hudson (66 games) have reached the milestone faster.
- Conner McBride is second on the team with a 2.08 ERA and will make his third midweek start.
- Wednesday's game marks the first ever meeting between Auburn and Air Force.

PITCHING MATCHUP		
AUBURN	AIR FORCE	
WED JR RHP Conner McBride	(1-0, 2.08) vs. FR RHP Patrick Davidson	(0-0, 0.0
81		

GAME INFO Date: Wednesday, Mar. 6, 2024 Game Time: 1 p.m. CT Site: Auburn, Ala. / Plainsman Park (4,403) TV: SEC Network+

Talent: Graham Doty (pxp), Steve Smith (color)
Radio: Wings 94.3 FM | AuburnTigers.com
Talent: Andy Burcham, Brad Law
Live Stats: StatBroadcast.com
Twitter Updates: @AuburnBaseball
Postgame Recap: AuburnTigers.com

Series History: Never met Auburn: Never met Colorado Springs: Never met Neutral: Never met Last Meeting: Never met

Streak: N/A

AUBURN	9-2, 0-0 SEC
Team Leaders	
Batting Average:	SO C Ike Irish (.355)
Runs:	Two tied (16)
2B:	Two tied (3)
HR:	SO C Ike Irish (5)
RBI:	SO C Ike Irish (16)
Stolen Bases:	GR IF Cooper Weiss (12-13)
AIR FORCE	4-7, 0-0 MWC

AIRTORCE	4 /, U U MIVVC
Team Leaders	
Batting Average:	SR IF Jay Thomason (.364)
Runs:	SR IF Jay Thomason (12)
2B:	SR OF Jake Greiving (4)
HR:	SR OF Jake Greiving (3)
RBI:	SR OF Chris Stallings (12)
Stolen Bases:	Two tied (5-5)

POT	POTENTIAL STARTING LINEUP											
Pos.	#	Player	AVG	AB	R	Н	2B	3B	HR	RBI	SB-SBA	ВВ
С	18	Ike Irish	.370	46	16	17	2	1	5	16	1-1	8
1B	26	Cooper McMurray	.294	34	13	10	1	0	4	14	0-0	10
2B	5	Javon Hernandez	.111	27	6	3	0	1	0	4	3-3	9
3B	7	Deric Fabian	.290	31	5	9	1	0	2	14	3-3	8
SS	2	Cooper Weiss	.265	34	12	9	3	0	1	9	12-13	12
LF	21	Mason Maners	.324	37	11	12	2	1	2	5	4-4	7
CF	3	Chris Stanfield	.286	35	8	10	3	1	1	6	3-3	8
RF	27	Bobby Peirce	.295	44	16	13	1	2	4	14	1-2	6
DH	19	Christian Hall	.286	21	4	6	1	0	3	7	0-0	8



AUBURN'S RECORD WHEN...

AUBURN'S RECURD WHEN		
		Under
Overall	2024 9-2	Thompson 265-189-1
SEC	0-0	96-113
Non-Conference	9-2	147-57-1
Postseason	0-0	22-21
Home	7-1	176-84-1
Away	0-0	60-79
Neutral	2-1	25-23
Current streak	W1	W1
Last 5 games	3-2	3-2
Last 10 games	8-2	8-2
Situational:	c 0	171 ()
AU scores first	6-0 3-2	<u>171-62</u> 94-127-1
Opp. scores first AU scores 4+ runs	9-2	243-88-1
AU scores 3 runs or less	0-0	22-101
AU leads after 7 innings	9-0	216-18
8 innings	7-0	238-14
AU trails after 7 innings	0-2	21-142
8 innings	0-2	8-151
Game tied after 7 innings	0-0	23-25-1
8 innings	0-0	8-17-1
Extra Innings	0-0	13-20
1-run games	0-0	54-49
2-run games	1-1	6-20
3-run games	0-0	27-26
Games decided by 5+ runs	8-0	122-60
vs. LH Starter	4-1	78-57
vs. RH Starter	5-1	188-131-1
More hits than opponent	7-0	196-34
Fewer hits than opponent	2-2	44-142
Hits are tied	0-0	22-14-1
AU has 10+ hits	5-0	161-68-1
Opp. has 10+ hits	1-2	63-117-1
Hit a home run	9-2	184-86-1
Opp. hits a home run	5-1	<u>120-125-1</u>
AU quality start	2-0	74-22
Opp. quality start	1-0	29-66
AU commits no errors	4-1	124-50
Opp. commits no error	2-0	77-96
By Day:		
Sunday	2-1	40-36-1
Monday	0-0	3-2
Tuesday	2-0	54-21
Wednesday	0-0	20-8
Thursday	0-0	9-18
Friday	2-0	68-42
Saturday	3-1	67-59
Day Games (first pitch before 6 p.m.)	5-2	141-102-1
Night Games (first pitch after 6 p.m.)	4-0	124-87
Doubleheaders	1-1	32-20
D. Month.		
By Month:	7.1	E7 1C 1
February March	7-1 2-1	<u>57-16-1</u> 89-48
April	<u>2-1</u> 0-0	<u>89-48</u> 58-60
May	<u> </u>	43-50
lune	0-0	16-12
	0 0	10 12
By Jersey:		
White	0-0	60-33
Blue	3-0	59-40
Orange	2-1	56-39
Gray	1-0	33-43
Pinstripes	2-0	40-27-1
Cream Throwback	1-1	15-7

ľ	1	I	ī
П	ī	i	i
П	П	F	Ę
ΔΤΙ	ΛТ	ΛΤ	Λ
ΙΤΔΙ	$\Lambda \Lambda T$	$\Lambda\Lambda$ T	IΛ
MATI	$M\Delta T$	$M\Delta T$	$M\Lambda$
ΜΔΤΙ	МДТ	МΔТ	MΔ
ΡΜΔΤΙ	DMAT	$DM\Delta T$	DMA.
NDMATI	NPMAT	NPMAT	UDMA.
FORMATI	FORMAT	FORMAT	ΕΠΡΜΔ.
NEUDMATI	VEUDMAT	VEUDW AT	MEUDMA.
INFORMATI	INFORMAT	INFORMAT	INEUDWA.
ν ΙΝΕΩΡΜΔΤΙ	V INFORMAT	V INFORMAT	Λ INEUDWQ.
ΙΤΥ ΙΝΕΩΡΜΔΤΙ	ITV INFORMAT	ΙΤΥ ΙΝΕΩΡΜΔΤ	ITV INFORMA
SITV INFORMATI	SITV INFORMAT	SITV INFORMAT	SITV INFORMAT
DSITV INFORMATI	DSITV INFORMAT	DSITV INFORMAT	DSITV INFORMAT
FPSITV INFORMATI	FRSITY INFORMAT	EDSITY INFORMAT	FDSITV INFΩDMΔ
IVEDSITY INFORMATI	IVEDSITY INFORMAT	IVEDSITY INFORMAT	IVEDSITY INFORMAT
VIVEDSITY INFORMATI	VIVEDSITY INFORMAT	VIVEDSITY INFORMAT	MINEDSITY INEUDWY.
INIVERSITY INFORMATI	INIVERSITY INFORMAT	INIVERSITY INFORMAT	INIVERSITY INFORMAT
INIVEDSITY INFODMATI	INIVEDSITY INFODMAT	INIVEDSITY INFORMAT	INIVEDSITY INFODMAT

Location	Auburn, Ala.
Enrollment	31,526
Founded	October 1, 1856
Nickname	Tigers
Colors	Burnt Orange and Navy Blue
President	Dr. Christopher B. Roberts
Athletics Director	John Cohen
Conference	Southeastern (SEC West)
Stadium / Capacity	Samford Stadium-Hitchcock Field
	at Plainsman Park / 4,403
Ticket Office Phone	855-282-2010

BASEBALL COACHING / SUPPORT STAFF

Head Coach	Butch Thompson (Bir	mingham-Southern, 1992)
Record at Auburn	/ Seasons	265-189-1 (.584) / 9th
Career Coaching R	ecord / Seasons	304-210-1 (.591) / 10th
Assistant Coach	Karl Non	emaker (Vanderbilt, 2002)
Assistant Coach		Gabe Gross (Auburn, 2012)
Pitching Coach	Everett T	Гeaford (Georgia Southern)
Dir. of Player Develo	pment Scott Foxhall (C	ollege of Charleston, 1994)
Director of Operation	ıs Greg I	Drye (Southern Miss, 1998)
Athletic Trainer	Anthony Sandersen (9	South Dakota State, 2004)
Strength & Condition	ning Chris Joyner (Minnes	sota State - Mankato, 2001)

PROGRAM HISTORY

Modern Era Program Record (sin	ce 1949)	2,073-1,422-5 (.592)
College World Series Appearance	es / Last	6 / 2022
College World Series Record		4-12 (.250)
NCAA Regional Appearances/ La	ist	24 / 2023
NCAA Regional Record		54-47 (.535)
NCAA Super Regional Appearance	ces / Last	4 / 2022
NCAA Super Regional Record		5-6 (.455)
Last Postseason Opponent	Arkansas /	2022 College World Series
Result		Lost, 11-1

POSTSEASON HISTORY

College World Series Appearances: 6 (1967, 1976, 1994, 1997, 2019, 2022)

Super Regional Appearances: 4 (1999, 2018, 2019, 2022)

NCAA Regional Appearances: 24 (1963, 1967, 1976, 1978, 1987, 1989, 1993-95, 1997-2003, 2005, 2010, 2015, 2017, 2018, 2019, 2022, 2023)

NCAA Regional Titles: 8 (1967, 1976, 1994, 1997, 1999, 2018, 2019, 2022)

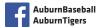
MEDIA RELATIONS

Baseball Contact: George Nunnelley, Asst. Director - Athletics Comm.

Cell: 502-609-9982

Email: gnunnelley@auburn.edu

Twitter: @gnunnelley
Associate AD: Kirk Sampson







			2024	, AUBL	JRN BA	SEBA	ALL RO	STER
No.	Name	Pos.	CI.	B/T	Ht.	Wt.	Exp.	Hometown (Previous School)
1	Caden Green	IF	Sr.	R/R	6-0	170		Tulsa, Okla. (Seminole State)
2	Cooper Weiss	IF	Gr.	R/R	5-11	201	TR	Fort Myers, Fla. (Miami [OH])
3	Chris Stanfield	OF	So.	R/R	6-2	195	1L	Tallahassee, Fla. (Chiles)
4	Carter Wright	С	Sr.	R/R	5-10	200	1L	Blairsville, Ga. (Iowa Western)
5	Javon Hernandez	IF	Sr.	R/R	5-7	171	TR	Danbury, Conn. (Jacksonville State)
6	Cale Stricklin	С	Fr.	R/R	5-10	197	HS	Watkinsville, Ga. (North Oconee)
7	Deric Fabian	IF	Jr.	R/R	6-3	190	TR	Ocala, Fla. (Florida)
8	Eric Guevara	IF	Fr.	R/R	5-11	204	HS	Parque Lefevre, Pan. (Georgia Premier)
10	Kaleb Freeman	IF/C	Jr.	B/R	6-0	202	JC	Flowery Branch, Ga. (St. John's River State)
11	Gavin Miller	IF	So.	R/R	5-11	202	1L	Oakdale, Pa. (West Allegheny)
12	Drew Nelson	LHP/OF	So.	L/L	5-11	206	1L	Troy, Ala. (Pike Liberal Arts)
13	Ben Schorr	RHP	R-Jr.	R/R	6-1	209	2L	Columbus, Ga. (Columbus)
14	Cade Belyeu	OF	Fr.	L/R	6-4	209	HS	Auburn, Ala. (Auburn)
16	Cole Edwards	OF	Fr.	R/R	6-5	213	HS	Hoover, Ala. (Spain Park)
18	lke Irish	C	So.	L/R	6-2	203	1L	Hudsonville, Mich. (St. Mary's Prep)
19	Christian Hall	IF	Gr.	L/L	6-2	254	TR	Calera, Ala. (UAB)
20	Dylan Watts	RHP	So.	R/R	6-2	187	JC	Enumclaw, Wash. (Tacoma CC)
21	Mason Maners	OF	Sr.	L/R	6-0	191	TR	Vestavia Hills, Ala. (Jacksonville State)
22	Hayden Murphy	RHP/IF	So.	R/R	6-3	191	1L	Chula, Ga. (Tiftarea Academy)
23	Parker Carlson	RHP	Jr.	R/R	6-1	188	2L	Mobile, Ala. (Faith Academy)
24	Carson Myers	LHP	Jr.	L/L	6-2	204	TR	Bowling Green, Ky. (UAB)
25	Tanner Bauman	LHP	Sr.	L/L	6-4	225	1L	Jacksonville, Fla. (St. John's River State)
26	Cooper McMurray	IF	R-Jr.	L/L	6-3	261	1L	Tulsa, Okla. (Kansas)
27	Bobby Peirce	OF	Gr.	R/R	6-0	187	3L	Scottsdale, Ariz. (South Mountain)
29	Christian Herberholz	RHP	R-Sr.	R/R	5-11	195	1L	Scottsboro, Ala. (Southern Union)
32	Griffin Graves	LHP	Fr.	L/L	5-10	184	HS	Jackson, Tenn. (Trinity Christian)
33	Will Cannon	RHP	Jr.	R/R	6-1	201	1L	Phenix City, Ala. (Northwest Florida State)
38	Conner McBride	RHP	Jr.	R/R	6-1	205	JC	San Diego, Calif. (St. John's River State)
40	Cam Tilly	RHP	Fr.	R/R	6-1	201	HS	Newburgh, Ind. (Castle)
41	John Armstrong	RHP	Jr.	R/R	5-11	223	2L	Marietta, Ga. (Harrison)
43	Alex Petrovic	RHP	Fr.	R/R	6-5	232	HS	Cypress, Texas (Concordia Lutheran)
45	Joseph Gonzalez	RHP	R-Jr.		6-4	233	2L	Humacao, P.R. (Leadership Christian Academy)
46	Chase Allsup	RHP	Jr.	R/R	6-2	235	2L	Dothan, Ala. (Dothan)
47	Cameron Keshock	RHP	So.	R/R	6-5	224	1L	Spanish Fort, Ala. (Spanish Fort)
49	Drew Sofield	LHP	Fr.	L/L	6-2	206	HS	Young Harris, Ga. (Towns County)
51	Ty Mauldin	IF		L/R	5-11	187	RS	Trussville, Ala. (Snead State)
52	Sam Robertson	IF	Fr.	R/R	6-2	176	HS	Oxford, Ala. (Oxford)
53	Konner Keplinger	LHP	Fr.	R/L	6-0	183	HS	Morris, Ala. (Mortimer Jordan)
54	Konner Copeland	LHP	5th	L/L	6-2	181	2L	Mobile, Ala. (Pensacola State)
77	Zach Crotchfelt	LHP	Fr.	L/L	6-2	210	HS	Jackson, N.J. (Jackson Memorial)

COACHES & STAFF

UALE	1E3 & 3 I ALL	
30	Butch Thompson	Head Coach
36	Karl Nonemaker	Assistant Coach
39	Gabe Gross	Assistant Coach
17	Everett Teaford	Pitching Coach
	Scott Foxhall	Director of Player Development
	Greg Drye	Director of Operations
	Sara Elizabeth Jackson	Special Assistant to the Head Coach
	Chris Joyner	Strength & Conditioning
	Anthony Sandersen	Athletic Trainer
	Wyn Grantham	Athletic Trainer Intern

PRONUNCIATION GUIDE

Tanner BAUMAN I	BOW-man (of a boat)
Cade BELYEU	Bah-LOO
Eric GUEVARA	Gwe-VAR-ah
JAVON Hernandez	JAY-von
Konner KEPLINGER	Kep-ling-ER
Cameron KESHOCK	KEY-shock
Mason MANERS	MAY-ners
Ben SCHORR	Shore
Cooper WEISS	WHY-ce (like 'ice')





30

BUTCH THOMPSON

HEAD COACH

THE AUBURN SKIPPER

- NIne College World Series appearances / 19 postseason appearances
- 2013 National Runner-up (Mississippi State)
- · 2001 National Champion (Birmingham-Southern)
- 2014 Baseball America/ABCA National Assistant Coach of the Year
- 2006 FCA Coach of the Year
- · Coached 21 pitchers who went on to pitch in the Major Leagues
- Recruited and coached 39 pitchers who were drafted out of college that weren't drafted out of high school

Butch Thompson enters his ninth season at the helm of the program in 2023, posting a record of 256-187-1 in his first eight seasons. He has led the program to the College World Series in two of the last four postseasons.

Butch Thompson was named Auburn's head baseball coach on October 22, 2015 and enters his ninth season with the Tigers in 2024.

Thompson has returned the Tigers to prominence in seven seasons on The Plains as he has guided the team to a 256-187-1 overall record and has advanced to the NCAA Tournament five of the last six postseasons, including three Super Regional appearances in the last five years and two trips to the College World Series in the last four postseasons.

Thompson, who spent three seasons as an assistant coach and recruiting coordinator at Auburn from 2006-08, returned to The Plains after seven seasons at Mississippi State as both associate head coach and pitching coach.

A native of Amory, Miss., Thompson has coached 33 Division I All-Americans and 46 all-conference performers. He has seen 21 of his former pitchers called up to Major League Baseball, including 15 since 2014. Thompson has also turned 39 pitchers who went undrafted out of high school into MLB draft picks.

Along with his pitching pedigree, Thompson is also considered one of the top recruiters in the country. Since 2003, he has secured 16 recruiting classes that were ranked in the top 10 by either Baseball America or Perfect Game, including the program record No. 4 class in 2017 and No. 5 class in 2022. His classes signed from 2006-08 at Auburn each ranked in the top 18 nationally.

In 31 years of coaching at the collegiate level, including 22 in the Southeastern Conference, Thompson has coached nine College World Series participants, including leading the Tigers to the program's first trip to the College World Series in 22 years in 2019 and taking the team back for the second time in three postseasons in 2022. Thompson became one of five active SEC coaches who have taken their program to a pair of College World Series in a three-year span. Thompson has also coached one national champion and a national runner-up, won nine conference championships and made 19 postseason appearances.

Thompson was named the 2006 Fellowship of Christian Athletes SEC Coach of the Year while at Auburn and the 2014 Baseball America and American Baseball Coaches Association (ABCA) National Assistant Coach of the Year while at Mississippi State.

During his tenure with the Tigers, Thompson led the team to three straight NCAA Tournament appearances from 2017-19 for the first time since 2001-03, including back-to-back super regionals in 2018 and 2019 for the first time in program history, and has now hosted back-to-back regionals for the first time in program history.

Auburn's second straight regional host bid in 2023 came thanks to a secondhalf run for the record books, and the Tigers became one of five programs in the country and two in the SEC to host each of the last two seasons.

Auburn posted a league-best 12-3 record in the final five weeks of conference play and finished the SEC season with 17 wins, the most since winning the SEC West in 2010. The Tigers finished top five in the league in back-to-back seasons for the first time since 2002-03. The 12-3 stretch was the program's best since also going 12-3 in the final 15 games of the 2010 season and the nine-game SEC winning streak at the end of the regular season and first game of the SEC Tournament was the team's longest since 1995.

Auburn has finished six of Thompson's eight seasons in the top 25, including three in the top 10. The No. 5 national ranking to finish 2022 was tied for the second highest mark in program history.

In seven seasons at MSU, Thompson made four NCAA regional trips, two Super Regionals, won the SEC Tournament and advanced to the College World Series



finishing as NCAA runner-up in 2013. In three of his last four seasons in Starkville, the Bulldogs' staff ERA finished no higher than 3.06. Thompson's 2013 pitching staff was one of two nationally to finish in the top 15 in ERA, strikeouts per nine innings and hits allowed per nine innings.

In addition to his experience at Auburn and Mississippi State, Thompson also spent four seasons at Georgia from 2002-05, including a trip to the College World Series in 2004. While there, he guided the development of future Major Leaguers Josh Fields, Mitchell Boggs and Brooks Brown.

Thompson launched his coaching career as pitching coach and top assistant at Huntingdon College (Ala.) in 1993, before returning to his alma mater in Birmingham, where he helped lead the Panthers to back-to-back Southern States Conference Championships and in 1995 coached BSC to its first NAIA World Series berth.

Thompson left BSC briefly to serve as head coach at Jefferson State Community College in Birmingham in 1997. While at ISCC, he was honored as the Regional Tournament Coach of the Year, the ABCA Alabama Junior College Coach of the Year and the Southeast Region Coach of the Year after guiding ISCC to a 39-21 mark, the AJCAA Region 22 State Championship and a thirdplace finish in the NJCAA Division II World Series.

He returned to Birmingham-Southern as top assistant the following season, beginning a four-year run during the most successful span in BSC baseball history. The Panthers won 196 games and four TranSouth Conference Championships and made three-consecutive appearances in the NAIA World Series. BSC's 2001 team posted a school-best 55-11 mark and captured the NAIA National Championship.

In 2002, Thompson joined the SEC baseball coaching fraternity as a pitching coach and recruiting coordinator at Georgia and has been a part of the league for the past 22 seasons.

Thompson currently serves as the large-school representative for the Alabama Baseball Coaches Association and is an All-American committee member representing the South region for the American Baseball Coaches Association.

Thompson prepped at Amory (Miss.) High School and later starred as a pitcher at Itawamba (Miss.) Community College from 1989-90. He is a member of both the ICC Athletic Hall of Fame (Class of 2014) and MACCC Hall of Fame (Class of 2021).

Thompson earned a Bachelor's Degree in History at BSC in 1992 and completed a Master's Degree in Sports Administration at UAB in 1996. He is married to the former Robin Ashe of Birmingham, Ala., and they are the parents of three daughters -- Anna, Olivia and Madelyn Gail -- and the grandparents of Mary Gail Moreman.





THE FUTURE OF PLAINMAN PARK

Auburn Athletics finalized plans for the previously approved \$30 million Plainsman Park renovation project last summer.

The renovations are highlighted by the additions of three new premium experiences – the Hall of Fame Club, First Base Club, and Home Plate Club – as well as a unique general admission space atop the War Eagle Wall in left field.



HALL OF FAME CLUB

A tribute to Auburn, Southeastern Conference and Major League Baseball great Frank Thomas, the Hall of Fame Club will add approximately 100 premium seats at field level and is open for the 2024 season. Divided between two tiered rows, these high-end leather seats will offer a dynamic field-level view behind home plate. Club members will have access to a 3,000-square foot climate-controlled club space featuring food, drinks, televisions, restrooms, and indoor seating.



FIRST BASE CLUB

A new three-story structure that will complement Plainsman Park's classic ballpark architecture, the expanded Plainsman Patio and First Base Club will provide a variety of new fan experience offerings, including indoor and outdoor viewing areas, new concession offerings, expanded restrooms, and more. The space will be completed for the 2025 season.


At inner-concourse level, the new covered Plainsman Patio space will provide expanded standing room space, while offering access to an all-new walk-in concession market.

The third level will feature an all-new upscale ballpark experience with the First Base Club. This area is expected to include approximately 200 new seats ranging in type from cushioned chairback seats to outdoor loge seating options, and will offer elevated food and beverage options, a climate-controlled indoor space, as well as private restrooms.



HOME PLATE CLUB

By relocating the existing press box to a new location on the third level of the First Base Club structure, a new high-end club experience will be developed atop the home plate grandstands. With one of the best views in the ballpark, this area is expected to include approximately 50 high-end seats and a climate-controlled environment with access to food, drinks, restrooms, and more premium amenities. This space will be completed prior to the 2025 season.



WAR EAGLE WALL

The experience Auburn fans love within the Tiger Terrace along the third base line will soon be expanded to provide access to a unique experience atop the War Eagle Wall in left field. A general admission space that will be completed for the 2025 season, this project will add a two-tiered terrace atop the wall to provide a one-of-a-kind experience in college baseball.

ENHANCED STUDENT EXPERIENCE

As Auburn University students continue to pack Plainsman Park, the first phase of renovations prior to the 2024 season will provide an enhancement to the current standing room area beyond the right-center field fence. This portion of the project will provide a multi-tiered, elevated platform to bring students closer to the action while providing expanded standing room capacity.

EXPANDED AND RENOVATED TEAM SPACES

The third phase of the project will include upgrades to the student athlete experience through renovated and expanded team spaces. These upgrades include a renovation and expansion of the Tim Hudson Locker Room, a new bullpen and pitching lab, new weight room and nutrition area, new team meeting room, and new coaches' offices. This phase of the project is scheduled to be completed throughout 2025-26.



NATIONAL POLLS

BASEBALL AMERICA

Mar. 4

- 1. Wake Forest
- 2. LSU*
- 3. Arkansas* 4. Oregon State
- 5. TCU
- 6. Florida
- 7. Tennessee*
- 8. Virginia*
- 9. Vanderbilt*
- 10. Clemson
- 11. Texas A&M*
- 12. Duke
- 13. South Carolina
- 14. Texas Tech
- 15. East Carolina
- 16. North Carolina
- 17. N.C. State
- 18. AUBURN
- 19. UC Irvine
- 20. Dallas Baptist
- 21 Alahama*
- 22. Coastal Carolina

NCBWA

Mar. 4

- 23. Texas
- 24. Florida State

1. Wake Forest

4. Arkansas*

5. Oregon State

6. Texas A&M*

7. Tennessee*

8. Florida

10. Duke

9. Clemson

11. Virginia*

12. Vanderbilt*

14. North Carolina

18. Dallas Baptist

19. Coastal Carolina

13. Alabama*

15. N.C. State 16. East Carolina

17. Texas Tech

20. AUBURN

22. UC Irvine

25. Kentucky*

24. Texas

21. Florida State

23. South Carolina

2. LSU*

3. TCU

25. Campbell

D₁ BASEBALL

Mar. 4

- 1. Wake Forest
- 2. Arkansas
- 3. LSU*
- 4. Florida
- 5. TCU 6. Oregon State
- 7. Texas A&M*
- 8. Tennessee*
- 9 Vanderhilt*
- 10. Clemson
- 11. East Carolina
- 12. Duke
- 13. Virginia*
- 14. NC State
- 15. Alabama*
- 16. North Carolina
- 17. Texas Tech 18. Coastal Carolina
- 19. AUBURN
- 20. Dallas Baptist
- 21 South Carolina
- 22. Campbell
- 23. UC Irvine
- 24. Texas
- 25. UC Santa Barbara

USA TODAY

NEWS & NOTES

SCOUTING THE FALCONS

leads the way with 12 RBI.

WEEKEND REWIND

THOMPSON'S TENURE

• Led by 14th-year head coach Mike Kazlausky, Air Force

enters the week with a 4-7 overall record and is coming

off four straight losses last week. The Falcons swept

• Offensively, Air Force is led by Auburn High School

product Jay Thomason's .364 clip, while Jake Greiving

leads the team with three homers and Chris Stallings

ERA and 15 pitchers have seen action in a game this

season, including five who have made a start.

runs in the series, led by three from Ike Irish.

pitchers made a single appearance.

• On the mound, the Falcons have turned in a 6.20 staff

· Auburn took two of three games against UConn last

weekend, winning the opener 8-1 and the finale 8-2 and

• The Tigers turned in a .286 average and hit seven home

• The pitching staff logged a 3.67 ERA, and 10 different

· Auburn has hosted back-to-back regionals for the first time in program history and has made a NCAA regional in

five of the last six postseasons under Butch Thompson.

tournament appearances in 14 seasons from 2002-15.

back-to-back years for the first time since 2002-03.

with a sub-.500 SEC record ended in Omaha (2019).

honors as voted on by the league's head coaches.

• Prior to Thompson's arrival in 2016, Auburn made five

• The Tigers have also finished top five in the league in

• The team has finished .500 or better in SEC play in four of

the last six years under Thompson, and one of the seasons

• Prior to Thompson's arrival, the program had turned in

just one such season (2010) in 12 years between 2004-15.

· Ike Irish and Bobby Peirce earned Preseason All-SEC

· Irish was a first-team honoree at designated hitter/

utility player and Peirce was a second-team outfielder.

ultimately outscoring the Huskies 20-11 in the series.

Navy in a three-game series the weekend prior.

Mar. 4

- 1. Wake Forest
- 2. LSU*
- 3. Arkansas*
- 4. TCU
- 5. Oregon State
- 6. Texas A&M*
- 7. Florida
- 8. Tennessee*
- 9 Clemson
- 10. Vanderbilt*
- 11. Duke
- 12. Virginia*
- 13. Alabama*
- 14. North Carolina
- 15. N.C. State
- 16. East Carolina 17. Texas Tech
- 18. Coastal Carolina
- 19. Dallas Baptist
- 20. AUBURN
- 21. South Carolina
- 22. Texas
- 23. UC Irvine
- 24. Campbell
- 25. Florida State

CB FOUNDATION

Mar. 4

PERFECT GAME

- 1. Wake Forest
- 2. Arkansas*
- 3. LSU*
- 4. Texas A&M*
- 5. TCU
- 6. Oregon State
- 7. Tennessee*
- 8. Florida
- 9. Vanderbilt*
- 10. Virginia*
- 11. Duke 12. Clemson
- 13. **AUBURN**
- 14 Texas
- 15. East Carolina
- 16. North Carolina
- 17. Dallas Baptist
- 18. South Carolina
- 19. Florida State
- 20. N.C. State
- 21. Alahama*
- 22. UC Irvine
- 23. Coastal Carolina
- 24. Texas Tech
- 25. Kentucky*

- 1. Wake Forest
- 2. LSU*
- 3. Arkansas*
- 4. TCU
- 5. Oregon State
- 6. Texas A&M³
- 8. Florida

- 14. N.C. State
- 15. North Carolina
- 16. Texas
- 17. Dallas Baptist
- 18. Alabama*
- 20. East Carolina 21. Coastal Carolina

- 24. Campbell 25. Georgia

Mar. 4

- 7. Vanderbilt
- 9. Tennessee
- 10. Virginia
- 11 Clemson
- 12. Duke
- 13. Texas Tech

- **19. AUBURN**
- 22. South Carolina
- 23. Florida State

MR. ALL-AMERICA

PRESEASON ALL-SEC

- After becoming Auburn's 20th Freshman All-American in program history a season ago, including the program's first since 2018, Irish garnered Second Team Preseason
- All-America honors from the NCBWA. • Irish set Auburn's freshman doubles record (24) and led
- freshmen nationally in the category. • He started his sophomore season by going 4-for-5 with a homer and four RBI in the opener vs. EKU and leads the team in hitting (.370), homers (five) and RBI (16).
- · Irish turned in the first multi-homer game of his career and matched a season high with four RBI in the finale.

.330+ HIT CLUB

• The Tigers' quartet of Irish (.361), Bryson Ware (.350), Peirce (.343) and Cole Foster (.336) became the program's first quartet of qualified hitters to hit .330 or higher in a season since 2010 and the SEC's first quartet to accomplish the feat since Kentucky did so in 2017.

AUBURN IN THE POLLS BA D1 CB NC PG USA

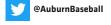
Pre. 23 NR NR 25 15 NR 2/19 20 NR 24 22 14 2/26 19 23 20 20 14 22 3/4 18 19 19 20 13 20











6



100-HIT CLUB

- Irish collected his 100th career hit in his 68th career game played with a solo homer in the first inning of game two last Saturday.
- He became the fourth fastest player in program history to reach the milestone.
 - Scott Pratt (1998): 61 games
 - Todd Faulkner (1998-99): 63 games
 - Tim Hudson (1996-97): 66 games
 - Ike Irish (2023-pres): 68 games
 - Gabe Gross (1999-2000): 70 games
 - Tyler Johnstone (2005-06): 70 games

DIGGIN' THE LONG BALL

- Auburn has homered in 11 straight games to start the season, the longest season-opening streak since at least 1979 with the previous streak standing at seven games.
- The team's 22 homers through 11 games are the most in the first 11 games of a season since 2009 (26).
- Two of the program's top six home run totals have come in the last three seasons 86 (2021) and 84 (2023) and Auburn is one of three programs to have a player hit 20 or more home runs in each of the last two seasons DiChiara (22 in 2022), Ware (24 in 2023).

RUNNING AT A RECORD-SETTING RATE

- Graduate transfer Cooper Weiss has set Auburn's single-game record with four stolen bases twice this season - Feb. 18 vs. EKU and Feb. 27 vs. Samford.
- Weiss leads the SEC and ranks second in the NCAA with 12 stolen bases this season.
- Auburn has stolen 29 bases through 11 games, marking the most stolen bases through 11 games since 2012 (37).
- The Tigers didn't reach 29 stolen bases last season until Apr. 22 (39 games).

THUNDER & LIGHTNING

- Auburn is one of five programs, including two from the Power 5, with 20+ homers and 25+ stolen bases this season.
 - Auburn: 22 HR, 29 SBKansas State: 20 HR, 35 SBMemphis: 23 HR, 26 SBSaint Louis: 21 HR, 36 SB

- USC Upstate: 28 HR, 28 SB

COOP KEEPS CRUSHING

- Redshirt junior Cooper McMurray has started to heat up, going 8-for-17 with three homers and 12 RBI in the last six games games.
- He is tied for second on the team in homers (four) and RBI (14).
- His 14 homers in 2023 were the third most by an Auburn newcomer in the BBCOR era -DiChiara (22 in 2022), Julien (17 in 2018).
- Eleven of McMurray's homers last year came in conference play, tied for the eighth most in the league, and he became Auburn's first player since 2010 with three multi-homer SEC performances.

FABIAN WENT OFF IN FLORIDA

- Returning to his home state, junior infielder Deric Fabian went 4-for-7 with a double, homer and four RBI in three games in the Jax College Baseball Classic.
- Through 11 games in an Auburn uniform, Fabian is hitting .290 and is tied for second on the team lead with 14 RBI.

ARMS APLENTY

• Auburn returns nearly 80 percent of its inning pitched from a season ago, including seven of its top eight innings guys.

CARSON CARVED 'EM UP

- The son of a former Auburn pitching coach, Carson Myers made his debut in the series finale vs. EKU and turned in 6.0 scoreless innings with a career-high eight strikeouts.
- The 6.0 innings were the most by an Auburn pitcher on Opening Weekend since Casey Mize also pitched 6.0 innings in 2018.
- Myers went on to be named the SEC Co-Pitcher of the Week, becoming the first Auburn pitcher to earn the distinction since Joseph Gonzalez in 2022.

CANNON THE CLOSER

- Junior right-hander Will Cannon returns to the closer role after ranking tied for fifth in the SEC in the category a season ago.
- Cannon finished the game in 15 of his 20 relief appearances last year, the fourth most games finished in the league, and has done so in all three of his appearances this year.
- He was tabbed to the NCBWA Stopper of the Year Award Preseason Watch List after being named to the midseason list last year.

TILLY TAKES THE HILL

- Freshman right hander Cam Tilly has earned the win in back-to-back appearances against No. 18 Iowa and in the series finale vs. UConn.
- Tilly turned in a season-high 4.0 innings against the Huskies and retired 10 of the final 11 batters he faced.
- Prior to arriving at Auburn, Tilly won gold with the USA Baseball U18 National Team at teh 2022 WBSC baseball World Cup.

TOP-RANKED TRANSFERS

- Auburn was tabbed by D1Baseball.com to have the No. 14 tranfer class in the country.
- The team's five transfers in the top 130 are tied for the sixth most in the nation.
 - Deric Fabian (Florida): No. 29
 - Mason Maners (Jax State): No. 77
 - Javon Hernandez (Jax State): No. 86
 - Cooper Weiss (Miami [OH]): No. 116
 - Carson Myers (UAB): No. 129
- Fabian, Maners, Hernandez and Weiss have made a combined 39 starts while Myers leads the team with a 1.88 ERA.

STRENGTH OF SCHEDULE

- According to D1Baseball.com's preseason schedule analysis, Auburn is set to play a league-high 33 quad one games in 2024 home games vs. RPI 1-25, neutral site games vs. 1-40, road games vs. 1-60.
- Five of Auburn's opponents were ranked in the preseason top 10 and seven were ranked in the preseason top 20.
- The JaX College Classic marked the first two of Auburn's 23 games against teams currently ranked in the top 25 of a major poll.
 - vs. No. 18 Iowa: W, 7-5
 - vs. No. 10 Virginia: L, 4-6

SECOND HALF SURGE

- Auburn went a league best 12-3 in the second half of SEC play last year, marking the program's best 15-game stretch in conference play since also going 12-3 in 2010.
- The Tigers won five straight SEC series for the first time since 2010 and were one of two teams (Vanderbilt) to win five straight SEC series at any point during the year.

CONGRATS GRADS

• Three Auburn players in Christian Hall, Bobby Peirce and Cooper Weiss have earned their bachelor's degree and will wear the SEC graduate patch throughout the season.

ASSISTANTS OF THE YEAR

- Auburn has three coaches on its current staff who have been named the ABCA National Assistant Coach of the Year in their careers.
 - Butch Thompson (2014)
 - Scott Foxhall (2021)
 - Karl Nonemaker (2022)

MLB EXPERIENCE ON STAFF

- The Tigers coaching staff includes three members with big league experience totaling a combined 19 years of experience.
 - Chris Joyner: 8 years
 - Gabe Gross: 7 years
 - Everett Teaford: 4 years

PACK OUT PLAINSMAN PARK

- Auburn has set back-to-back attendance records with attendance totals of 129,948 (2023) and 127,947 (2022) the last two years.
- Prior to the 2022 season, the previous attendance record from 2004 was 111,627.
- The program has again sold out of season tickets for the fourth straight season and has sold a record number of season tickets.
- All 15 SEC games a year ago were sold out, and three have already sold out this year -Mar. 23 vs. Arkansas, Apr. 6 vs. Tennessee and May 18 vs. Alabama.
- The Opening Day crowd of 4,403 was a program record for Opening Day and the 1,091 students in attendance was an all-time high.





THE LAST TIME...

BATTING SUPERLATIVES

5 hits in a game 6 hits in a game

Reached base 6 times Reached base 7 times

4 runs in a game

5 runs in a game 6 runs in a game

10-game hitting streak 15-game hitting streak 20-game hitting streak 25-game hitting streak 30-game hitting streak

3 doubles in a game 4 doubles in a game

2 triples in a game 3 triples in a game

2 home runs in one game 3 home runs in one game

7 RBI in a game 8 RBI in a game

9 RBI in a game 10 RBI in a game

Grand slam home run Inside-the-park home run HR to begin game Two HR in one inning

HR in consecutive at-bats HR in three consecutive at-bats HR in consecutive games HR in three consecutive games
HR in three consecutive SEC games

HR in four consecutive games HR in four consecutive SEC games HR in five consecutive games Walk-off HR Pinch-hit HR

Pinch-hit grand slam HR in first at-bat of season HR in both games of DH

Hit for the cycle

Hit from both sides of plate in same inning Two hits in same inning

Stole home Stole two bases in a game Stole three bases in a game Stole four bases in a game

Hit by a pitch 2 times in a game Hit by a pitch 3+ times in a game

Scored 20 or more runs Scored 25 or more runs Scored 30 or more runs

Scored 5 runs in an Inning Scored 6 runs in an Inning Scored 7 runs in an Inning Scored 8 runs in an Inning Scored 9 runs in an Inning Scored 10+ runs in an Inning Recorded 10+ hits in an Inning

Scored in every inning Recorded 15-19 hits Recorded 20 or more hits

Hit 3 or more home runs in an inning Hit 3 or more home runs in a game Hit 5 or more home runs in a game Hit 7 or more home runs in a game Hit back-to-back home runs Hit back-to-back-to-back home runs

Had 5 doubles Had 6 doubles Had 7 doubles Had 8 doubles Had 9+ doubles

Stole 5 bases in a game Stole 6 bases in a game Stole 7 bases in a game Stole 8 bases in a game

Walked 10+ times Did not strike out in a game Bobby Peirce at Georgia Tech [5-for-5] (4/11/23) Tyler Johnstone vs. Elon [6-for-7, 2B, 3B] (2/25/05)

Kason Howell vs. Florida State [4-5, 2 BB] (6/4/22) Brody Moore vs. Florida State [5-5, 2BB] (6/4/22)

Cooper Weiss vs. Samford (2/27/24) Sonny DiChiara vs. Florida State (6/4/22) Bryson Ware vs. Alabama A&M (2/24/21)

Bobby Peirce, 11 games (3/28-4/15/23) Bryson Ware, 18 games (3/14-4/14/23) A. Grier, 22 games, (5/31/15-3/22/16) Justin Fradejas, 27 games (3/23-5/7/10) Casey Dunn, 31 games (2/22 [G1]-4/15/97)

> Kason Howell at Ole Miss (5/12/23) Ken Dempsey vs. Georgia (1971)

Kason Howell vs. #1 LSU (5/7/23)

Ike Irish vs. UConn (3/3/24) Cole Foster vs. Southeastern (6/3/22)

Justin Kirby vs. USC (2/26/23) Justin Bryant at Georgia (3/19/10) Cole Foster vs. Southeastern (6/3/22) Bob Berry vs. Huntington (4/15/82)

Cooper McMurray vs. Wichita State (2/24/24)
Kason Howell vs. Southeastern (3/11/23)
Ryan Bliss vs. #11 Ole Miss (5/25/21)
Cole Foster vs. Southeastern [1st] (6/3/22)
Ike Irish vs. UConn (3/3/24) Edouard Julien (2/20-22/19)

Ike Irish vs. UConn (3/2-3/24)

Bryson Ware (5/23-25/23)

Ike Irish (5/12-19/23)

Cooper McMurray (4/18-23/23)

Mike Bianucci (5/2-9/08) Tim Lemons (4/6-10/85) Kason Howell vs. Yale (G1 - 2/26/22) Cam Hill vs. Kentucky (3/26/21)

Edouard Julien vs. BYU (C1 - 3/3/18) Steven Williams vs. Longwood (2/17/18) Bryson Ware vs. Missouri (5/19/23)

Cole Foster [1st inn.] vs. Southeastern (6/3/22) Chris Stanfield [1B, 1B] at Ole Miss [5th] (5/13/23)

Judd Ward [3B, 1B, HR, 2B] vs. Illinois-Chicago (G1 - 2/15/20)

Josh Hall vs. Kansas State (2/20/22) **Mason Maners vs. UConn (3/3/24)** Chris Stanfield vs. Alabama (5/25/23) Cooper Weiss vs. Samford (2/27/24)

Cooper McMurray vs. UAB (2/20/24) Dan Glevenyak at Alabama (4) (4/11/14)

21 vs. Florida State (6/4/22) 25 vs. Longwood (2/17/18) 33 vs. Alabama A&M (2/24/21)

5, vs. Samford (3rd) (2/27/24) 6, at Ole Miss (5th) (5/13/23) 7, vs. Mississippi State (9th) (4/23/23) 8, at UAB (5th) (3/19/19) 9, vs. Rhode Island (1st) (G1 - 3/5/22) 11, vs. Florida A&M (1st) (3/1/23) 11, vs. Furman (5th) (2/12/00) vs. Coppin State (3/18/14)

17, at Ole Miss (5/12/23) 20, at Ole Miss (5/13/23)

3, vs. Florida A&M [1st] (3/1/23) **3, vs. UConn (3/3/24)** 5, at #2 South Carolina (4/30/23) 7, vs. Southeastern (6/3/22) B. Ware & I. Irish vs. Missouri (6th) (5/19/23) Bliss, Miller & Woley vs. Texas A&M (1st) (5/15/21)

> 5, vs. Missouri (5/23/23) 6, vs. Missouri (5/20/21) 7, vs. Chicago State (3/8/20) 8, vs. Lipscomb (3/4/23) 11, vs. Alabama A&M (2/24/21)

5, vs. UAB (2/20/24) 6, vs. Eastern Kentucky (2/18/24) 7, vs. Presbyterian (5/8/12) 8, vs. Alcorn State (2/22/12)

16, vs. Wichita State (2/24/24) vs. Belmont (3/11/12)

PITCHING SUPERLATIVES

INDIVIDUAL

Casey Mize vs. Northeasterm (3/9/18) (combined) Mike Mueller [2.0], Lee Carter [1.0], Brandon Channell [1.0], Reid Price [1.0], Andrew Skinner [1.0], Arnold Nine-inning no-hitter Nine-inning no-hitter (combined) Hughey [1.0], Ken Clayton [1.0], Cory Dueitt [0.2], Sean Jones [0.1] vs. UAB (3/19/02)

Seven-inning no-hitter Jason Johnson vs. LaGrange College (4/30/91)

Eric Brandon vs. Murray State (3/2/02) Nine-inning perfect game Seven-inning perfect game Jason Johnson vs. LaGrange College (4/30/91)

Nine-inning one-hitter (individual) Keegan Thompson vs. Presbyterian (3/1/14) Tanner Burns [7.0], Cody Greenhill [2.0] vs. Chicago State (3/6/20) Kevin Davis [3.2], Jacob Milliman [1.1], vs. Radford Nine-inning one-hitter (combined) Five-inning one-hitter (2/22/15)

Nine-inning two-hitter Tanner Burns [9.0] vs. Cincinnati (3/1/19)

Complete game Drew Nelson vs. North Alabama [7] (3/28/23) Jack Owen vs. UTSA (3/9/19) K. Thompson vs. Arkansas & LSU (4/4 & 4/11/15) Complete game shutout Consecutive complete games

Struck out 10 batters 10 by Tommy Vail vs. Mississippi State (4/21/23) 11 by Jordan Armstrong vs. Yale (2/25/22) 12 by Casey Mize at Kentucky (3/23/18) Struck out 11 batters Struck out 12 batters Struck out 13 batters 13 by Casey Mize vs. Texas A&M (3/16/18) 15 by Tanner Burns vs. Cincinnati (3/1/19) Struck out 15 batters

TFAM

Struck out 15+ batters Struck out 20+ batters

16, Bright [8], Sheehan [3], Burkhalter [5] vs. Stanford (6/20/22) 20, Fuller [4], Watson [4], Anderson [3], Greenhill [4], Skipper [3], Wade [2] vs. #9 Arkansas (4/5/19) es vs. Ga State, at Missouri (4/5-7/16) Struck out 15 batters consecutive games vs. ua State, at missouri (4/3-7/10/2)
4-0 vs. Missouri (5/19/23)
16-0 / 12-0 [7] vs. Rhode Island (3/5/22)
2-0 vs. UT Martin / 6-0 vs. UTSA / 5-0 vs. UTSA (3/6-9/19)
4-0 vs. Missouri (5/19/23)
10 at Missouri (5/21/21) Shut out an opponent Consecutive shutouts Three straight shutouts Shut out an SEC opponent
Shut out an SEC opponent on the road
Consecutive SEC shutouts
Consecutive SEC shutouts on the road

5-0 and 4-0 at Miss. State (3/27-28/15) 5-0 and 4-0 at Miss. State (3/27-28/15) 3-0 vs. #1 LSU (5/5/23) Was shut out vs. #24 Missouri (4/1/18) Was held to one hit Was no hit vs. #13 Arkansas (5/25/17)

lake Wyandt vs. #1 Ole Miss (3/17/22)

Luke Jarvis vs. Presbyterian (3/11/17)

Brett Burnham at Alabama (4/5/00)

vs. Eastern Kentucky (2/17/24)

at #1 Arkansas (4/3/21)

never

FIELDING SUPERLATIVES

2 errors in a game 3 errors in a game 4 errors in a game

3 double plays turned in a game 4 double plays turned in a game 5 double plays turned in a game

Triple play (Auburn) Triple play (Opponent)

vs. Memphis (5/22/78) at Florida [4th] (3/15/08)

Threw a runner out at HP to end game Bryson Ware at Mississippi State (4/17/22)

MISC. SUPERLATIVES

Won 10 or more consecutive games Won 15 or more consecutive games 15 (2/24-3/22/19) 15 (2/24-3/22/19) Won 8 or more consecutive SEC games 9 (5/6-23/23 5 (4/2-11/21) Lost 5 or more consecutive games

Home winning streak 21 (1964-66) 14 (1967/1995) Road winning streak Season-opening winning streak 17 (2/7-3/5/97)

Extra-innings victory 7-6, vs. Georgia [11 inn] (3/23/23) Extra-innings loss 3-6, vs. Penn [11 inn] (6/2/23)

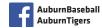
vs. Eastern Kentucky (2/16-18/24) Swept a 3-game series at Ole Miss (5/12-13/23) at Ole Miss (5/12-13/23) vs. Missouri (5/19-20/23) Swept a road series Swept a road SEC series Swept a SEC series Swept a 4-game series Rhode Island (3/4-6/22) Swept a doubleheader vs. Missouri (5/19/23)

Allowed 3 runs or fewer in a three-game series 2, vs. Chicago State (3/6-8/20) 3, vs. Rhode Island (3/4-6/22) 3, vs. Miss. State (3/27-29/15) Allowed 3 runs or fewer in a four-game series Allowed 3 runs or fewer in a SEC series Allowed 4 runs or fewer in a series 3, vs. UTSA (3/8-9/19) Allowed 4 runs or fewer in a SEC series Allowed 3 runs or fewer in a road series 4, vs. Georgia (4/23-25/15) 3, vs. Miss. State (3/27-29/15) Allowed 3 runs or fewer in a SEC road series 3, vs. Miss. State (3/27-29/15)

Overcome a deficit of 7+ runs 7 runs, [0-7] vs. Mississippi State (4/23/23)

Won a 1-0 game vs. Mercer (5/30/15) [NCAA Regional] vs. Ohio State (2/15/14) Lost a 1-0 game

Walk-off win vs. Mississippi State [9 inn.] (4/23/23) at Georgia Tech [10 inn.] (4/11/23) Walk-off loss





HITTER PROFILES

14 • CADE BELYEU

6-4 • 209 • FR • Auburn, AL • Auburn

- Drove in his first run on a sac fly vs. Wichita State (2/24) Reached on a pair of HBPs vs. UConn

Rated by PG as the No. 138 freshman entering the year CAREER STATISTICS

 YEAR
 AVG
 GP-GS
 AB
 R
 H
 2B
 3B
 HR
 RBI

 2024
 .000
 7-0
 1
 1
 0
 0
 0
 0
 1
 0-1

SEASON HIGHS **CAREER HIGHS** AB: 1, vs. EKU (2/17) 1. vs. EKU (2/17/24) 1, vs. EKU (2/16/24) R: 1, vs. EKU (2/16) 1, vs. WSU (2/24/24) RBI: 1, vs. WSU (2/24)

16 • COLE EDWARDS

6-5 • 213 • FR • Hoover, AL • Spain Park

- Hit a single 110 mph off the bat in his first career at-bat vs. Samford (2/27)
- Earned his first start at DH in the opener vs. UConn

CAREER STATISTICS

 YEAR
 AVG
 GP-GS
 AB
 R
 H
 2B
 3B
 HR
 RBI

 2024
 .200
 3-1
 5
 0
 1
 0
 0
 0
 0
 0-0

SEASON HIGHS **CAREER HIGHS** AB: 3, vs. UConn (3/2) 3. vs. UConn (3/2/24) H: 1, vs. Samford (2/27) 1. vs. Samford (2/27/24)

7 • DERIC FABIAN

- ... ---

- 6-3 190 JR Ocala, FL Florida Tied for second on the team with 14 RBI
- Hit his second HR of the season and matched a
- season-hight with three RBI in the finale vs. UConn Went 4-for-7 with a double, homer and four RBI and
- was named to the lax Classic All-Tournament Team
- Rated by D1 Baseball as the No. 29 transfer entering the season

CAREER STATISTICS

YEAR	AVG	GP-GS	AB	ĸ	н	28	3R	HK	KRI	SB-A
2022*	.218	46-43	142	25	31	4	0	4	22	4-4
2023*	.289	22-10	38	9	11	0	0	2	10	5-5
2024	.290	10-9	31	5	9	1	0	2	14	3-3
TOTAL	.242	78-62	211	39	51	5	0	8	46	12-12

SEASON HIGHS CAREER HIGHS AB: 4. five times 5. three times R: 1, five times H: 3, two times 3. four times 2B: 1. vs. WSU (2/24) 2. vs. Florida A&M (3/2/22)

10 • KALEB FREEMAN

6-0 • 202 • JR • Flowery Branc, GA • St. John's River

- 2023 NICAA DII Second Team All-America
- Led NJCAA in BB (71) and ranked second in 2B (29)

CAREER STATISTICS

HR: 1, two times

RBI: 3. three times

YEAR AVG GP-GS AB R H 2B 3B HR RBI 2024 .000 3-0 3 0 0 0 0 0 0 0-0

SEASON HIGHS CAREER HIGHS AB: 1, three times 1. three times

1 • CADEN GREEN

5-11 • 170 • SR • Tulsa, OK • Seminole State

- · Made his fourth start and collected his first hit of the season in game two vs. UConn
- Started in 28 of 30 SEC games last season

					_					
CAREE	R STA	TISTICS	;							
YEAR	AVG	GP-GS	AB	R	н	2B	3B	HR	RBI	SB-A
2023	.211	51-48	147	23	31	4	0	2	21	2-3
2024	.125	6-4	8	2	1	0	0	0	0	0-0
TOTAL	.206	57-52	155	25	32	4	0	2	21	2-3

SEASON HIGHS

CAREER HIGHS AB: 2. four times 6, vs. Georgia Tech (3/14/23) R: 1. two times 2. three times H: 1, vs. UConn (3/2) 2, five times 2R: --1. four times HR: --1. two times 2, two times

19 • CHRISTIAN HALL

6-2 • 254 • SR • Calera, AL • UAB/UT Martin

- Turned in his second multi-hit game with a 2-for-5 effort in the middle game vs. UConn
- Hit a 3-run HR on his 23rd birthday vs. Samford (2/27) Ranks top 10 among SEC players in career hits (193), home runs (33), RBI (135) and games played (176)

CAREER STATISTICS

OF

OF

ΙF

2. five times

1, eight times

ΙF

ΙF

4, vs. Vanderbilt (5/12/23)

YEAR	AVG	GP-GS	AB	R	Н	2B	3B	HR	RBI	SB-A
2020*	.368	15-15	57	13	21	2	0	2	9	0-0
2021*	.271	47-47	170	32	46	9	0	9	37	1-1
2022**	.370	53-50	189	38	70	9	2	11	48	0-0
2023**	.258	53-53	194	21	50	10	0	8	34	0-0
2024	.286	8-7	21	4	6	1	0	3	7	0-0
TOTAL	.306	176-172	631	108	193	31	2	33	135	1-1

CAREER HIGHS SEASON HIGHS AB: 5, vs. UConn (3/2) 5, 11 times R: 2, vs. EKU (2/18) 5, at Grambling (3/27/21) 5, at Grambling (3/27/21) H: 2, two times 2B: 1. vs. UConn (3/2) 2, two times HR: 1. three times 2 three times **RBI:** 3, vs. Samford (2/27) 8. at Arkansas State (2/27/21)

5 • JAVON HERNANDEZ

5-7 • 171 • SR • Danbury, CT • Jax State

- Collected a hit in back-to-back games vs. UConn
- Is third on the team with nine walks and has struck out just twice in 27 ABs Rated by D1 Baseball as the No. 20 third baseman and
- No. 87 transfer entering the season

CAREER STATISTICS

	YEAR	AVG	GP-GS	AB	R	Н	2B	3B	HR	RBI	SB-A
	2023*	.397	56-56	224	59	89	11	3	7	49	11-12
	2024	.111	10-9	27	6	3	0	1	0	4	3-3
	TOTAL	.367	66-65	251	65	92	11	4	7	53	14-15

CAREER HIGHS SEASON HIGHS AB: 5, vs. EKU (2/18) 6, vs. Bradley (3/3/23) R: 2. vs. EKU (2/16) 4, at Bellarmine (3/25/23) 5, vs. Jacksonville (4/15/23) H: 1. three times 2, at Liberty (5/5/23) HR: --1, seven times RBI: 2, vs. UAB (2/20) 4. two times

18 • IKE IRISH

6-2 • 203 • SO • Hudsonville, MI • St. Mary's Prep

- · Turned in his first career multi-HR game and matched a season high with four RBI in the finale vs. UConn Became the fourth fastest player in program history to
- record his 100th career hit (68 games)
- NCBWA Second Team Preseason All-America First Team Preseason All-SEC (DH/UTL)
- Rated by D1 Baseball as the No. 14 catcher and by PG as the No. 3 sophomore/No. 6 prospect for the 2025 draft

CAREER STATISTICS

YEAR	AVG	GP-GS	AB	R	Н	2B	3B	HR	RBI	SB-A
2023	.361	58-58	238	48	88	24	1	6	50	3-3
2024	.370	11-11	46	16	17	2	1	5	16	1-1
TOTAL	.363	69-69	284	64	103	26	2	11	66	4-4

SEASON HIGHS **CAREER HIGHS** 6, vs. Georgia Tech (3/14/23) 4, vs. WSU (2/24) AB: 5, three times R: 4, vs. WSU (2/24) H: 4, vs. EKU (2/16) 4, three times 2B: 1. two times 2. four times HR: 2, vs. UConn (3/3) 2, vs. UConn (3/3/24) RBI: 4, two times 5, vs. North Alabama (3/28/23)

21 • MASON MANERS

6-0 • 191 • SR • Vestavia Hills, AL • Jax State

- Went 5-for-9 in three games vs. UConn, including a season-high three hits and two RBI in the opener
- His 7th inning HR vs. Iowa sparked Auburn's three-run frame and comeback win vs. lowa (2/23)
- Rated by D1 Baseball as the No. 63 outfielder and No. 78 transfer entering the season

CADEED STATISTICS

CARLER STATISTICS											
YEAR	AVG	GP-GS	AB	R	Н	2B	3B	HR	RBI	SB-A	
2021*	.294	15-9	34	8	10	1	0	0	4	1-1	
2022*	.335	49-43	164	37	55	12	2	4	31	5-7	
2023*	.346	57-57	217	63	75	12	3	12	45	4-4	
2024	.324	11-10	37	11	12	2	1	2	5	4-4	
TOTAL	.336	132-119	452	119	152	27	6	18	85	14-16	

SEASON HIGHS

AB: 4, seven times R: 2. four times H: 3, vs. UConn (3/2) 2B: 1, two times HR: 1. two times RBI: 2, vs. UConn (3/2)

CAREER HIGHS 6, two times 3. three times 4. at North Alabama (4/28/22) 3, at Bellarmine (5/20/22) 2. two times

6, at Eastern Kentucky (5/8/22)

0F

26 • COOPER McMURRAY 6-3 • 261 • R-JR • Tulsa, OK • Kansas

- Is 8-for-17 with three HR and 12 RBI in the last six games
- Tied for the team lead with four multi-RBI games
- Hit a 1st inning grand slam and drove in a career high
- six runs vs. Wichita State (2/24) Rated by D1 Baseball as the No. 24 first baseman
- entering the season

CAREER STATISTICS

ΙF

IF

YEAR	AVG	GP-GS	AB	R	Н	2B	3B	HR	RBI	SB-A
2022*	.248	42-33	113	16	28	6	0	9	19	0-0
2023	.272	43-41	136	37	37	6	0	14	49	1-1
2024	.294	11-11	34	13	10	1	0	4	14	0-0
TOTAL	.265	96-85	283	66	75	13	0	27	82	1-1

SEASON HIGHS CAREER HIGHS 6. vs. Oklahoma (4/23/22) AB: 4. five times R: 3, vs. EKU (2/16) 3, three times H: 2. three times 3, three times 2B: 1, vs. UConn (3/3) 1. 13 times HR: 1, four times 2, four times **RBI:** 6, vs. WSU (2/23) 6, vs. WSU (2/23/24)

11 • GAVIN MILLER

ΙF

5-11 • 202 • SO • Oakdale, PA • West Allegheny

- Started two games at DH and has reached base in 7 of
- 15 plate appearances (2 H, 5 BB) Came off the bench and doubled in game two vs. UConn

CAREER STATISTICS

YEAR	AVG	GP-GS	AB	R	н	2B	3B	HR	RBI	SB-A
2023	.273	14-4	22	3	6	2	0	0	2	0-0
2024	.200	7-2	10	4	2	1	0	0	1	0-0
TOTAL	.250	21-6	32	7	8	3	0	0	3	0-0

SEASON HIGHS **CAREER HIGHS** AB: 3. vs. EKU (2/16) 5, vs. Georgia Tech (3/14/23) 2. vs. Georgia Tech (3/14/23) R: 1. four times H: 1, two times 2, vs. Georgia Tech (3/14/23) 2B: 1. vs. UConn (3/2)

1. three times **RBI:** 1, vs. EKU (2/16) 2, vs. Georgia Tech (3/14/23)

27 • BOBBY PEIRCE 0F

6-0 • 187 • GR • Scottsdale, AZ • S. Mountain

- Matched a season high with three hits vs. Samford (2/27) and three RBI vs. UConn (3/2)
- Named the Jax Classic MVP after hitting two HR with
- six RBI in three games Hit a go-ahead, two-run HR vs. lowa and homered for the second straight day vs. Wichita State Second Team Preseason All-SEC (OF)
- Rated by D1 Baseball as the No. 44 outfielder entering the season

CAREER STATISTICS

YEAR	AVG	GP-GS	AB	R	Н	2B	3B	HR	RBI	SB-A
2021	.200	8/2	15	3	3	1	0	0	4	0-0
2022	.284	48-38	162	33	46	7	4	10	31	5-6
2023	.343	46-45	181	43	62	10	2	5	26	4-5
2024	.295	11-11	44	16	13	1	2	4	14	1-2
TOTAL	.308	113-96	402	95	124	19	8	19	75	10-13

SEASON HIGHS

CAREER HIGHS AB: 5, two times R: 3, vs. WSU (2/24) 4. vs. LSU (5/7/23) H: 3, two times 5. at Georgia Tech (4/11/23) 2B: 1, vs. UConn (3/2) 1, 19 times HR: 1. four times 1. 19 times RBI: 3, three times 3, seven times

3 · CHRIS STANFIELD

0F

6-2 • 195 • SO • Tallahassee, FL • Chiles

- Went 2-for-4 with a run and SB in the finale vs. UConn Hit a three-run homer and drove in a career-high four runs in the season opener
- Accounted for the cycle with his first four hits Rated by D1 Baseball as the No. 76 outfielder entering the season

CAREER STATISTICS

AVG	GP-GS	AB	R	н	2B	3B	HR	RBI	SB-A
.280	50-40	164	33	46	8	2	3	22	9-11
.286	11-11	35	8	10	3	1	1	6	3-3
.281	61-51	199	41	56	11	3	4	28	12-14
	.280 .286	.280 50-40 .286 11-11	.280 50-40 164 .286 11-11 35	.280 50-40 164 33 .286 11-11 35 8	.280 50-40 164 33 46 .286 11-11 35 8 10	.280 50-40 164 33 46 8 .286 11-11 35 8 10 3	.280 50-40 164 33 46 8 2 .286 11-11 35 8 10 3 1	.280 50-40 164 33 46 8 2 3 .286 11-11 35 8 10 3 1 1	AVG GP-G5 AB R H 28 3B HR RBI .280 50-40 164 33 46 8 2 3 22 .286 11-11 35 8 10 3 1 1 6 .281 61-51 199 41 56 11 3 4 28

SEASON HIGHS AB: 4, four times

R: 2. three times H: 2. two times **2B:** 1, three times HR: 1, vs. EKU (2/16) RBI: 4. vs. EKU (2/18)

3. two times 3. at Ole Miss (5/13/23) 1, 11 times 1 four times 4, vs. EKU (2/18/24)

CAREER HIGHS

6, two times





6 • CALE STRICKLIN

5-10 • 197 • FR • Watkinsville, GA • North Oconee

- Made his first start and recorded his first hit vs. WSU
- Started the middle game vs. UConn and walked
- Rated by PG as the No. 233 freshman entering the year

CAREER STATISTICS

H 2B 3B HR RBI YEAR AVG GP-GS AB 2024 .333 2-2 3 2 1 0 0 0

SEASON HIGHS CAPEED HIGHS AB: 2. vs. WSU (2/24) 2. vs. WSU (2/24/24) R: 2, vs. WSU (2/24) 2, vs. WSU (2/24/24) H: 1, vs. WSU (2/24) 1, vs. WSU (2/24/24)

2 • COOPER WEISS

5-11 • 201 • GR • Fort Myers, FL • Miami [OH]

- Leads the SEC and is second in NCAA with 12 SB.
- Has set the program record with four stolen bases twice this season - vs. EKU (2/18) and vs. Samford (2/27) Hit his first HR of the season in the opener vs. UConn
- Walked four times and scored four runs vs. Samford
- Rated by D1 Baseball as the No. 28 shortstop and No 117 transfer entering the season
- 2023 MAC Defensive Player of the Year

YEAR	AVG	GP-GS	AB	R	н	2B	3B	HR	RBI	SB-A	
2020*	.372	15-12	43	13	16	5	0	2	14	5-6	
2021*	.208	44-44	144	27	30	6	4	3	24	1-2	
2022*	.222	32-19	72	15	16	2	1	1	12	2-2	
2023**	.303	53-53	201	48	61	15	1	12	46	17-18	
2024	.265	11-11	34	12	9	3	0	1	9	12-13	
TOTAL	.267	155-139	494	115	132	31	6	19	105	37-41	

SEASON HIGHS

RBI: 3. two times

AB: 5, vs. EKU (2/16) R: 4, vs. Samford (2/27) H: 3, vs. EKU (2/18) 2B: 1, three times HR: 1, vs. UConn (3/2)

CAREER HIGHS

6, three times 4. two times 3. 10 times 2, three times 2. at N. Kentucky (4/12/23)

6, at Georgia State (5/2/21)

4 • CARTER WRIGHT

5-10 • 200 • SR • Blairsville, GA • Iowa Western

Made his first two appearances of the season vs. Samford and UConn last week

CAREER STATISTICS

YEAR	AVG	GP-GS	AB	R	Н	2B	3B	HR	RBI	SB-A
2023	.226	20-7	31	3	7	0	0	0	7	0-0
2024	.000	2-0	1	0	0	0	0	0	0	0-0
TOTAL	.219	22-7	32	3	7	0	0	0	7	0-0

SEASON HIGHS

AB: 1, vs. UConn (3/2) R: --RBI: -

CAREER HIGHS 4, three times

1. three times 2, vs. S. Alabama (3/21/23) 2, two times

PITCHER PROFILES

46 • CHASE ALLSUP

6-2 • 235 • JR • Dothan, AL • Dothan

- Leads the team with 16 Ks in 14.0 IP
- Earned the win with 6 Ks in 6.0 IP vs. UConn (3/2)
- His 46 appearances are the most among AU pitchers Rated by D1 Baseball as the No. 60 starting pitcher and by PG as the No. 82 junior entering the season

CAREER STATISTICS

YEAR ERA W-L G/S IP H R ER 2022 3.38 1-0 23/0 29.1 24 15 11 17 .226 5.47 1-2 20/8 49.1 53 33 30 33 49 .273 2024 450 1-0 3/3 14.0 16 9 16 286 TOTAL 4.66 3-2 46/11 92.2 93 57 48 55 101 .261

SEASON HIGHS IP: 6.0, vs. UConn (3/2) **H:** 6, vs. UConn (3/2) R: 5, vs. EKU (2/16)

ER: 3. two times K: 6, vs. UConn (3/2) BB: 3, vs. Iowa (2/23) PC: 85, vs. UConn (3/2)

CAREER HIGHS 7.0, vs. Missouri (5/19/23) 6, vs. UConn (3/2/24) 6, at Georgia Tech (4/11/23) 6, at Georgia Tech (4/11/23) 7, vs. Missouri (5/19/23)

4, two times 101, vs. Missouri (5/19/23)

41 • JOHN ARMSTRONG RHP

5-11 • 223 • JR • Marietta, GA • Harrison

- Tied for the team lead with four appearances
- Earned a save with 3.0 scoreless IP vs. UConn (3/2)
- Has allowed just one hit in 8.0 IP (.043 B/AVG)
- His 45 appearances the last two seasons are second on the team to Allsup (46)

CAREER STATISTICS

YEAR	ERA	W-L	G/S	ΙP	н	R	ER	BB	K	BAA
2022	4.26	1-0	19/0	19.0	20	13	9	11	21	.294
2023	5.40	6-2	22/1	36.2	38	27	22	20	34	.266
2024	0.00	0-0	4/0	8.0	1	0	0	3	7	.043
TOTAL	4.38	7-2	45/1	63.2	59	40	31	34	62	.252

CAREER HIGHS SEASON HIGHS IP: 3.0, vs. UConn (3/2) 3.1, two times H: 1, vs. lowa (2/23) 7. at Florida (4/1/23) 7. at Florida (4/1/23) ER: --K: 2, three times 5. vs. Texas A&M (4/7/23) **BB:** 2, vs. EKU (2/17) 4, vs. Vanderbilt (5/24/23) 65, vs. Texas A&M (4/7/23) PC: 37, vs. UConn (3/2)

25 • TANNER BAUMAN LHP

6-4 • 225 • SR • Jacksonville, FL • St. John's River

- Tied for the team lead with four appearances
- Matched a career high with 5 Ks in a season-high 2.1 scoreless IP vs. UConn
- Three of his four outings this year are scoreless

CAREER STATISTICS

YEAR ERA W-L G/S IP H R ER 2023 5.77 4-1 22/3 53.0 53 35 34 42 .260 28 2.70 1-0 4/0 6.2 4 10 TOTAL 5.43 5-1 26/3 59.2 57 37 36 29 52 .251

SEASON HIGHS **CAREER HIGHS** 4.1, vs. Texas A&M (4/6/23) IP: 2.1, vs. UConn (3/2) H: 4, vs. Virginia (2/25) 7, vs. Southeastern (3/10/23) R: 2, vs. Virginia (2/25) 6, vs. Texas A&M (4/6/23) ER: 2, vs. Virginia (2/25) 6, vs. Texas A&M (4/6/23) K: 5, vs. UConn (3/2) 5, two times BB: 1. vs. UConn (3/2) 3. three times PC: 44, vs. UConn (3/2) 82, vs. Texas A&M (4/6/23)

33 • WILL CANNON RHP

6-1 • 201 • JR • Phenix City, AL • NW Florida State

- Has finished all three games he has appeared
- NCBWA Preseason Stopper of the Year Watch List T-4th in the SEC in games finished (15) and T-5th in saves (5) in 2023

CAREER STATISTICS

PC: 29, vs. UConn (3/3)

YEAR ERA W-L G/S IP H R FR BB RΔΔ 2023 4.41 3-2 23/3 49.0 54 27 24 28 44 .289 0-0 .250 TOTAL 4.50 3-2 26/3 52.0 57 29 26 31 50 .286

SEASON HIGHS IP: 1.0. three times H: 2. vs. Iowa (2/23) R: 2, vs. lowa (2/23) K: 3. vs. EKU (2/17) BB: 2, vs. UConn (3/3)

4.2, at Arkansas (3/19/23) 8, vs. Miss State (4/23/23) 5, vs. Miss State (4/23/23) 5. vs. Miss State (4/23/23) 4. three times 3. three times 77, at Florida (3/31/23)

CAREER HIGHS

23 • P. CARLSON

6-1 • 188 • JR • Mobile, Ala. • Faith Academy

RHP

Turned in a pair of scoreless innings vs. Samford and UConn last week

CAREER STATISTICS

YEAR	ERA	W-L	G/S	ΙP	н	R	ER	BB	K	BAA
2022	8.59	1-1	5/0	7.1	8	7	7	3	10	.267
2023	4.50	1-1	15/0	16.0	17	10	8	16	20	.266
2024	0.00	0-0	2/0	2.0	1	0	0	1	1	.143
TOTAL	5.33	2-2	22/0	25.1	26	17	15	20	31	.257

SEASON HIGHS **CAREER HIGHS** IP: 1.0, two times 3.1, vs. Troy (4/25/23) H: 1. vs. Samford (2/27) 3. three times 3, two times 3, vs. MTSU (3/13/22) K: 1. vs. UConn (3/2) 4. vs. Rhode Island (3/6/22) BB: 1, vs. UConn (3/2) 3, vs. Troy (4/25/23) PC: 20, vs. UConn (3/2) 59, vs. Troy (4/25/23)

54 • K. COPELAND LHP

6-2 • 181 • R-SR • Mobile, AL • Pensacola State

CADEED STATISTICS

YEAR	ERA	W-L	G/S	ΙP	Н	R	ER	BB	К	BAA	
2022	4.20	3-0	9/2	15.0	20	11	7	8	19	.328	
2023	7.52	4-2	17/6	40.2	60	36	34	12	39	.349	
TOTAL	6.63	7-2	26/8	55.2	80	47	41	20	58	.343	

SEASON HIGHS **CAREER HIGHS** 5.1, vs. Missouri (5/19/23) H: --8. vs. Alabama (5/25/23) 5, vs. Georgia Tech (3/14/23) ER: --5, vs. Georgia Tech (3/14/23)

K: --8, vs. Kennesaw State (4/20/22) BB: --3, at UAB (4/4/23) 91, vs. Missouri (5/19/23)

77 • Z. CROTCHFELT LHP

6-3 • 215 • SO • Jackson, N.J. • Jackson Memorial

Rated by Perfect Game as the No. 49 sophomore entering the season

CAREER STATISTICS

YEAR	ERA	W-L	G/S	ΙP	Н	R	ER	BB	K	BAA
2023	5.62	1-2	17/6	41.2	41	32	26	25	45	.253
2024	6.75	0-0	2/0	2.2	5	2	2	2	5	.385
TOTAL	5 68	1-7	19/6	44 1	46	34	28	27	50	263

SEASON HIGHS CAREER HIGHS 5.0, vs. Southeastern (3/11/23) IP: 1.1, two times 6, vs. Georgia (3/25/23) **H:** 3, vs. WSU (2/24) 6, at Arkansas (3/18/23) R: 2, vs. WSU (2/24) ER: 2, vs. WSU (2/24) 4, three times K: 3, vs. WSU (2/24) 5, two times BB: 2. vs. WSU (2/24) 4. vs. Miss State (4/23/23) PC: 49, vs. WSU (2/24) 82, vs. Southeastern (3/11/23)

45 • J. GONZALEZ

RHP

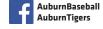
6-4 • 233 • R-JR • Humacao, PR • Leadership Christian

- Earned a win in each of his first two starts of the
- season and in three straight dating back to 2023 EarnIs third on the team in innings (9.2 IP)
- Rated by D1 Baseball as the No. 80 starting pitcher and by PG as the No. 7 senior entering the season

CAREER STATISTICS

YEAR	ERA	W-L	G/S	IP	н	R	ER	BB	K	BAA
2021	6.17	2-3	21/5	42.1	51	30	29	10	30	.293
2022	3.22	7-4	15/14	78.1	83	30	28	15	54	.276
2023	0.00	1-0	1/1	5.0	2	0	0	0	1	.125
2024	8.38	2-1	3/3	9.2	8	10	9	6	4	.222
TOTAL	4.39	12-8	40/23	135.1	144	70	66	31	89	.273

SEASON HIGHS **CAREER HIGHS IP:** 5.0, vs. EKU (2/17) **H:** 4, vs. UConn (3/2) 9.0, vs. Vanderbilt (4/10/22) 9. two times 9, vs. Mississippi State (4/11/21) R: 6, vs. UConn (3/2) 9, vs. Mississippi State (4/11/21) ER: 6. vs. UConn (3/2) K: 2. two times 8. two times **BB:** 3, vs. EKU (2/17) 5, at Arkansas (4/3/21) PC: 70, vs. WSU (2/24) 110, at Mississippi State (4/16/22)







32 • GRIFFIN GRAVES LHP

5-10 • 184 • FR • Jackson, TN • Trinity Christian

· Earned the win and pitched 2.0 scoreless innings in his collegiate debut vs. UAB (2/20)

CAREER STATISTICS YEAR ERA W-L G/S IP H R ER BB K BAA

2024	3.86	1-0	2/0	2.1	2	2	1	2	2	.222
SEASO	N HIGH	1S							CA	REER HIGHS
IP: 2.0	, vs. UA	B (2/2	0)					2.0, v	s. UA	B (2/20/24)
H: 1, tv	vo time	5								1, two times
R: 2, v	s. Samf	ord (2	/27)				2,	vs. Sa	amfo	rd (2/27/24)
ER: 1, \	/s. Sam	ford (2	(27)				1,	vs. Sa	amfo	rd (2/27/24)
K: 2, v	s. UAB	(2/20)						2, v	s. UA	B (2/20/24)
BB: 2,	BB: 2, vs. Samford (2/27) 2, vs. Samford (2/27/24)									
PC: 26	vs IIA	R (2/2	U)					26 v	c IIA	B (2/20/24)

29 • C. HERBERHOLZ RHP

5-11 • 195 • R-SR • Scottsboro, AL • Southern Union

- Is second on the team with 15 Ks in 9.0 IP
- Struck out the final six batters he faced and earned the 3.0-inning save in the series finale opening weekend
- Pitched a season-high 4.0 innings with 5 Ks vs. UConn
- Led Auburn with a 2.30 ERA in 10 appearances and five starts in SEC play last year

CAREER STATISTICS

YEAR ERA	W-L	G/S	IΡ	н	R	ER	BB	K	BAA
2020* 10.43	0-4	5/4	14.2	17	19	17	10	13	.288
2021* 13.50	0-0	1/0	0.2	0	1	1	1	1	.000
2023 4.18	1-3	17/8	47.1	51	26	22	22	41	.283
2024 5.00	0-1	3/0	9.0	11	5	5	1	15	.297
TOTAL 5.65	1-8	26/13	71.2	80	51	45	34	70	

SEASON HIGHS	CAREER HIGHS
IP: 4.0, vs. UConn (3/2)	5.0, two times
H: 6, vs. UConn (3/2)	6, three times
R: 2, two times	6, at N.C. State (2/23/20)
ER: 2, two times	6, at N.C. State (2/23/20)
K: 6, vs. EKU (2/18)	6, two times
BB: 1, vs. EKU (2/18)	4, two times
PC: 59, vs. UConn (3/2)	92, at S. Carolina (4/29/23)

47 • C. KESHOCK RHP

6-5 • 224 • SO • Spanish Fort, Ala. • Spanish Fort

Turned in a clean 9th inning and ended the game vs. Samford (2/27) with a strikeout

CAREER STATISTICS

CAREER STA	11211	3								
YEAR ERA	W-L	G/S	ΙP	н	R	ER	BB	K	BAA	
2023 36.00	0-0	5/0	3.0	10	12	12	2	3	.526	
2024 0.00	0-0	1/0	1.0	0	0	0	0	1	.000	
TOTAL 27.00	0-0	6/0	4.0	10	12	12	2	4	.455	
SEASON HIGH	HS							CA	REER HIG	
IP: 1.0, vs. Sa	mford	(2/27)				1.1,	at S. C	aroli	na (4/30,	
H:							4, vs.	Georg	gia (3/25,	
R:							7, vs.	Georg	gia (3/25,	
ER:							7, vs.	Geor	gia (3/25	
K: 1, vs. Samford (2/27) 1, four times										
BB:									1, two tir	
PC: 12, vs. Sar	mford	(2/27)				19,	at S. C	aroli	na (4/30)	

38 • CONNER McBRIDE RHP

6-1 • 205 • JR • San Diego, CA • St. John's River

- Has made back-to-back midweek starts
- Earned his first win in an Auburn uniform vs. Samford -5.0 IP, 2 H, 1 R, 0 BB, 5 K (63 pitches/44 strikes)

CAREER STATISTICS

YEAR	ERA	W-L	G/S	IP	Н	R	ER	BB	K	BAA	
2024	2.08	1-0	2/2	8.2	4	2	2	2	9	.143	
SEASO	N HIG	HS							CAI	REER H	IIGHS
IP: 5.0	, vs. Sa	mford	(2/27)				5.0	l, vs. S	amfo	rd (2/2	7/24)
H: 2, tv	wo tim	es								2, two 1	times
R: 1, tv	vo time	es								1, two 1	times
ER: 1, t	wo tin	nes								1, two 1	times
K: 5, vs	s. Sam	ford (2	/27)				5	, vs. S	amfo	rd (2/2	7/24)
BB: 2, vs. UAB (2/20) 2, vs. UAB (2/20/24)											
PC: 63,	vs. Sa	mford	(2/27)				63	, vs. S	amfo	rd (2/2	7/24)

22 • HAYDEN MURPHY RHP

6-3 • 191 • SO • Chula, GA • Tiftarea Academy

- Finished the run-rule victory vs. Wichita State (2/24) with a strikeout
- Finished the middle game vs. UConn with a scoreless IP

CAREER STATISTICS

YEAR	ERA	W-L	G/S	ΙP	Н	R	ER	BB	K	BAA		
2023	11.00	1-0	12/1	18.0	32	22	22	8	11	.386		
2024	0.00	0-0	3/0	2.1	4	0	0	1	3	.444		
TOTAL	9.74	1-0	15/1	20.1	36	22	22	9	14	.391		

TOTAL 9.74	1-0	15/1	20.1	36	22	22	9	14	.391	
SEASON HIGH	łS					CAREER HIGHS				
IP: 1.0, two tir	nes					3.1	, vs. S	amfo	rd (4/18/23)	
H: 2, vs. UCon	n (3/2)				7, ۱	/s. Te	xas A	&M (4/7/23)	
R:					5, two times					
ER:									5, two times	
K: 1, three tim									2, five times	
BB: 1, vs. WSL		,			2, two times					
PC : 18, vs. UCo	onn (3	/2)				64, v	/s. Te	xas A	&M (4/7/23)	

24 • CARSON MYERS

LHP

6-2 • 204 • JR • Bowling Green, KY • UAB

- · Named SEC Co-Pitcher of the Week after throwing 6.0 scoreless innings with a career-high eight strikeouts opening weekend vs. EKU
- Leads the team in IP (14.1) and is third in Ks (10)
- Rated by D1 Baseball as the No. 129 transfer entering the season

CAREER STATISTICS

YEAR	ERA	W-L	G/S	ΙP	н	R	ER	ВВ	K	BAA
2022*	6.99	2-3	25/0	28.1	28	25	22	17	28	.259
2023*	3.52	3-5	14/13	71.2	60	30	28	34	70	.231
2024	1.88	1-0	3/3	14.1	8	3	3	8	10	.167
TOTAL	4.17	6-8	42/16	114.1	96	58	53	59	108	

SEASON HIGHS	CAREER HIGHS
IP: 6.0, vs. EKU (2/18)	8.0, at MTSU (5/14/23)
H: 3, two times	10, at FIU (3/26/23)
R: 2, vs. Virginia (2/25)	7, vs. UTSA (4/30/23)
ER: 2, vs. Virginia (2/25)	7, vs. UTSA (4/30/23)
K: 8, vs. EKU (2/18)	8, vs. EKU (2/18/24)
BB: 4, vs. UConn (3/3)	5, at Charlotte (4/23/23)
PC: 82, vs. Virginia (2/25)	101, at Charlotte (4/23/23)

12 • DREW NELSON LHP

5-11 • 206 • SO • Troy, AL • Pike Liberal Arts

CAREER STATISTICS

YEAR	ERA	W-L	G/S	ΙP	Н	R	ER	BB	К	BAA
2023	6 34	3-3	18/5	32.2	26	24	23	20	32	220

2023	0.54	5-5	10/3	32.2	20	24	25	20	32	.220	
SEASO	N HIGH	S							CAI	REER HIGH	łS
IP:						7.0, \	vs. No	orth A	laban	na (3/28/2	3)
H:								4,	vs. U	SC (2/26/2	3)
R:										4, two time	es
ER:										4, two time	es
K:						7, ۱	vs. No	orth A	laban	na (3/28/2	3)
BB:									3	3, four time	es
PC:						93, ۱	vs. No	rth A	laban	na (3/28/2	3)

40 · CAM TILLY

RHP

6-1 • 201 • FR • Newburgh, IN • Castle

- Has earned the win in back-to-back outings
- Struck out three batters in 2.0 scoreless IP and earned his first collegiate win in the comeback vs. Iowa (2/23) Turned in a season-high 4.0 IP in the finale vs. UConn

- Rated by PG as the No. 74 incoming freshman Won gold with the USA Baseball U18 National Team at 2022 WBSC Baseball World Cup

CAREER STATISTICS

YEAR	ERA	W-L	G/S	IΡ	н	R	ER	BB	K	BAA
2024	2.25	2-0	4/0	8.0	6	2	2	1	6	.207

SEASON HIGHS	CAREER HIGHS
IP: 4.0, vs. UConn (3/3)	4.0, vs. UConn (3/3/24)
H: 3, vs. UConn (3/3)	3, vs. UConn (3/3/24)
R: 1, two times	1, two times
ER: 1, two times	1, two times
K: 3, vs. lowa (2/23)	3, vs. Iowa (2/23/24)
BB: 1, vs. UConn (3/3)	1, vs. UConn (3/3/24)
PC: 49 vs IIConn (3/3)	49 vs IIConn (3/3/24)

20 • DYLAN WATTS

6-2 • 187 • SO • Enumclaw, WA • Tacoma

- Pitched the 9th inning in his Auburn debut vs. UAB
- Didn't allow a baserunner in 1.2 IP vs. Samford Turned in a 0.23 ERA in 14 app at Tacoma CC in 2023
- Named 2023 NWAC First Team All-Region

CAREER STATISTICS YEAR ERA W-L G/S

IP H R ER BB K BAA 2024 3.38 0-0 2/0 2.2 2 1 1 1

·	
SEASON HIGHS	CAREER HIGHS
IP: 1.2, vs. Samford (2/27)	1.2, vs. Samford (2/27/24)
H: 2, vs. UAB (2/20)	2, vs. UAB (2/20/24)
R: 1, vs. UAB (2/20)	1, vs. UAB (2/20/24)
ER: 1, vs. UAB (2/20)	1, vs. UAB (2/20/24)
K: 1, vs. Samford (2/27)	1, vs. Samford (2/27/24)
BB: 1, vs. UAB (2/20)	1, vs. UAB (2/20/24)
PC: 19, vs. Samford (2/27)	19, vs. Samford (2/27/24)

AUBURN IN THE NATIONAL AND SEC RANKINGS

(as of Mar. 5)

Т	EAM	ı

	TOTAL	NCAA	SEC
Walks	86	8	4
Stolen bases	29	11	2
Triples	6	12	1
Home runs	22	16	5
Sacrifice bunts	8	17	2
WHIP	1.22	25	8

27 BOBBY PEIRCE Triples	TOTAL 2	NCAA 9	SEC 1

2 COOPER WEISS Stolen bases Sacrifice bunts	TOTAL 12 4	NCAA 2 4	SEC 1



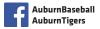


PITCHING CAREERS

2022 -	<u>CHASE ALLSU</u> - FRESHMAN YEAR	P'S AU	BUF	RN A	PPE	AF	RAN	CES				
Date	Opp (Res.)	DEC									ERA	NP
2/20		-	-	1.0	0	0	0	0	3	0	0.00	14
2/25	YALE (W, 9-0) UAB (W, 16-1)	-	-	1.0 1.0	0	0	0	2	2	0	0.00	25 20
3/2 3/9	vs. Tennessee Tech (W, 4-3)	-	-	2.0	2		0	1	3	0	0.00	39
3/13	MIDDLE TENNESSEE-G1 (W, 10-		_	1.1	3	1	0	1	3	0	0.00	35
3/18	#1 OLE MISS (W, 19-5)	´ -	-	1.1	2	4	2	2	2	1	2.35	49
3/26	at Texas A&M (L, 4-5 [11])	-	-	0.1	0	0	0	0	0	0	2.25	1
3/27	at Texas A&M (W, 13-9)	W	-	1.0	0	1	0	1	0	0	2.00	19
4/5	at UAB (W, 6-4)	S	-	2.1	2	1	1	0	2	1	2.38	34
4/12 4/19	SAMFORD (W, 4-1) ALABAMA STATE (W, 6-5 [10])	-	-	2.0	1	0	0	0	5 0	0	2.03 1.93	33 15
4/19 4/22	SOUTH CAROLINA (W, 6-3)	-	-	0.2	0	0	0	0	0	0	1.84	5
4/26	at Jax State (W, 8-4)	_	_	2.2	2	1	1	0	3	1	2.08	31
4/30		-	_	1.1	2	1	1	1	1	0	2.41	41
5/6	#3 ARKANSAS (L, 8-11)	-	-	1.2	1	0	0	1	0	0	2.21	21
5/8	#3 ARKANSAS (L, 4-7)	-	-	0.2	1	1	1	2	0	0	2.57	22
5/14	ALABAMA (W, 6-4)	S	-	2.0	1	0	0	0	2	0	2.35	21
5/17	at Samford (W, 8-4)	-	-	1.0	1	0	0	1	2	0	2.25	21
5/20 5/21	at Kentucky (W, 6-3)	-	-	1.0	1	1	1 1	0	1 2	1 n	2.52	14 28
5/21 5/25	at Kentucky (L, 3-6) vs. Kentucky (L, 1-3)	-	-	2.0	0	0	0	0	3	0	2.67 2.57	28 20
6/12	at #3 Oregon State (L, 3-4)	-	-	0.2	1	1	1	1	0	0	2.83	11
5/21	vs. Arkansas (L, 1-11)	-	-	0.2	2	2	2	1	1	0	3.38	21
2023 -	- SOPHOMORE YEAR											
Date		DEC								HR	ERA	NP
2/17	*INDIANA (W, 8-4)	-	-	2.0	3	2	2	2	4	1	9.00	48
2/24	*USC (W, 5-3)	-	-	3.2	5	1	1	2	2	0	4.76	72
3/3 2/7	LIPSCOMB (W, 7-3)	S S	-	3.0	1	1	1	2 1	5 3	1 n	4.15	55 46
3/7 3/11	UAB (W, 4-1) SOUTHEASTERN (L, 3-8)	-	-		3	2	1	0	3	0	3.75 4.85	46 23
3/11 3/14	GEORGIA TECH (W, 12-11 [12])	-	-		4	3	3	0	0	0	6.59	20
3/19	at #3 Arkansas (L, 0-5)	-	-	0.1	4	2	2	0	1	0	7.71	19
3/24	GEORGIA (W, 6-3)	-	-	2.2	1	1	0	1	3	0	6.48	50
4/2	at #2 Florida (L, 8-17)	-	-	0.0	1	1	1	3	0	0	7.02	25
4/4	at UAB (L, 5-6)	-	-	1.0	1	0	0	0	1	0	6.62	13
4/7	TEXAS A&M (W, 10-9)	-	-	0.1	0	0	0	2	0	0	6.50	11
4/11	*at Georgia Tech (L, 8-12 [10])	-	-	3.0	5	6	6	4	3	2	8.14	74
4/16	at Alabama (L, 1-6)			0.1	1		0	1	0	0	8.02	12
4/22 4/30	MISS STATE (L, 10-11) at #2 South Carolina (L, 7-8)	_	-	2.0	3	3 1	3	2	4	1 0	8.49 7.62	49 64
4/30 5/5	*#1 LSU (L, 0-3)	L	_		3	2	2	2	ء 1	1	7.82	72
5/12	*at Ole Miss (W, 16-4 [8])	-	_	2.1	4	3	2	1	1	0	7.24	52
5/19	*MISSOURI (W, 4-0)	W		7.0	3	0	0	2	7	0	5.95	101
5/24	*vs. Vanderbilt (L, 4-6)	L	-	5.0	3	3	3	4	2	0	5.89	81
	- JUNIOR YEAR	D=-				_						
Date		DEC	ŲS								ERA	NP 01
2/16	*EKU (W, 17-6 [7])	-	-	4.2			3			2	5.79	81 on
2/23 3/2	*vs. #18 Iowa (W, 7-5) *UCONN (W, 8-1)	W	X	3.1 6.0	5 6	3 1	3 1	3 2	5 6	0 1	6.75 4.50	80 85
	JOHN ARMSTRO	NG'S 4	UB	URN	ΑP	PE/	ARA	NCF	s			
	- FRESHMAN YEAR									UГ	ED ^	ND
<u>Date</u> 2/18	Opp (Res.) vs. Oklahoma (L, 0-3)	DEC	<u>QS</u>	1.0	<u>Н</u>	0 0	ER 0	0 BB	<u>50</u> 1	<u>HR</u> 0	0.00	<u>NP</u> 8
2/16 2/19	vs. #12 Texas Tech (W, 2-1)	-	-	0.2	0	0	0	1	0	0	0.00	13
2/15	YALE (W, 9-0)	_	-	0.2	0	0	0	0	2	0	0.00	9
2/26	YALE-G2 (L, 4-5 [10])	-	_	0.2	1	0	0	0	1	0	0.00	12
			_	0.2	1	0	0	0	2	0	0.00	16
•	ALABAMA STATE (W, 13-7)	-				0	0	0	1	0	0.00	5
3/1	ALABAMA STATE (W, 13-7) vs. Tennessee Tech (W, 4-3)	-	-	0.1	1	_		-	1	0	0.00	18
3/1 3/9 3/11	vs. Tennessee Tech (W, 4-3) MIDDLE TENNESSEE (L, 8-10)	-	-	0.1	0	3	0	2		U		
3/1 3/9 3/11 3/17	vs. Tennessee Tech (W, 4-3) MIDDLE TENNESSEE (L, 8-10) #1 OLE MISS (L, 6-13)	- - -	-	0.1 0.0	0 2	3	2	2	0	0	4.15	19
3/1 3/9 3/11 3/17 3/22	vs. Tennessee Tech (W, 4-3) MIDDLE TENNESSEE (L, 8-10) #1 OLE MISS (L, 6-13) vs. South Alabama (W, 13-12)	-	-	0.1 0.0 0.1	0 2 0	3 3 0	2 0	2 0	0 0	0	4.15 3.86	19 4
3/1 3/9 3/11 3/17 3/22 3/29	vs. Tennessee Tech (W, 4-3) MIDDLE TENNESSEE (L, 8-10) #1 OLE MISS (L, 6-13) vs. South Alabama (W, 13-12) JAX STATE (L, 2-5)	- - -	-	0.1 0.0 0.1 1.1	0 2 0 1	3 3 0 0	2 0 0	2 0 1	0 0 0	0 0 0	4.15 3.86 3.00	19 4 26
3/1 3/9 3/11 3/17 3/22 3/29 5/8	vs. Tennessee Tech (W, 4-3) MIDDLE TENNESSEE (L, 8-10) #1 OLE MISS (L, 6-13) vs. South Alabama (W, 13-12) JAX STATE (L, 2-5) #3 ARKANSAS (L, 4-7)	- - -	-	0.1 0.0 0.1 1.1 2.2	0 2 0 1 0	3 0 0 0	2 0 0 0	2 0 1 1	0 0 0 4	0 0 0 0	4.15 3.86 3.00 2.08	19 4 26 40
3/1 3/9 3/11 3/17 3/22 3/29 5/8 5/13	vs. Tennessee Tech (W, 4-3) MIDDLE TENNESSEE (L, 8-10) #1 OLE MISS (L, 6-13) vs. South Alabama (W, 13-12) JAX STATE (L, 2-5) #3 ARKANSAS (L, 4-7) ALABAMA (W, 3-2)	- - - W	-	0.1 0.0 0.1 1.1 2.2 2.2	0 2 0 1 0	3 0 0 0	2 0 0 0	2 0 1 1 0	0 0 0 4 3	0 0 0 0	4.15 3.86 3.00 2.08 1.59	19 4 26 40 29
3/1 3/9 3/11 3/17 3/22 3/29 5/8 5/13	vs. Tennessee Tech (W, 4-3) MIDDLE TENNESSEE (L, 8-10) #1 OLE MISS (L, 6-13) vs. South Alabama (W, 13-12) JAX STATE (L, 2-5) #3 ARKANSAS (L, 4-7) ALABAMA (W, 3-2) at Samford (W, 8-4)	- - - W -	-	0.1 0.0 0.1 1.1 2.2 2.2 2.1	0 2 0 1 0 1	3 0 0 0 0	2 0 0 0 0	2 0 1 1 0	0 0 0 4 3	0 0 0 0 0	4.15 3.86 3.00 2.08 1.59 1.32	19 4 26 40 29 29
3/1 3/9 3/11 3/17 3/22 3/29 5/8 5/13 5/17	vs. Tennessee Tech (W, 4-3) MIDDLE TENNESSEE (L, 8-10) #1 OLE MISS (L, 6-13) vs. South Alabama (W, 13-12) JAX STATE (L, 2-5) #3 ARKANSAS (L, 4-7) ALABAMA (W, 3-2) at Samford (W, 8-4) at Kentucky (L, 1-5)	- - - W	-	0.1 0.0 0.1 1.1 2.2 2.2 2.1 0.2	0 2 0 1 0 1 1	3 0 0 0 0 0	2 0 0 0 0 0	2 0 1 1 0 0	0 0 0 4 3 3	0 0 0 0 0	4.15 3.86 3.00 2.08 1.59 1.32 1.26	19 4 26 40 29 29 10
3/1 3/9 3/11 3/17 3/22 3/29 5/8 5/13 5/17 5/20 5/21	vs. Tennessee Tech (W, 4-3) MIDDLE TENNESSEE (L, 8-10) #1 OLE MISS (L, 6-13) vs. South Alabama (W, 13-12) JAX STATE (L, 2-5) #3 ARKANSAS (L, 4-7) ALABAMA (W, 3-2) at Samford (W, 8-4) at Kentucky (L, 1-5) at Kentucky (L, 3-6)	- - - W -	-	0.1 0.0 0.1 1.1 2.2 2.2 2.1 0.2	0 2 0 1 0 1 1 1 3	3 0 0 0 0	2 0 0 0 0	2 0 1 1 0	0 0 0 4 3 3 2	0 0 0 0 0 0	4.15 3.86 3.00 2.08 1.59 1.32 1.26 2.51	19 4 26 40 29 29 10 11
3/1 3/9 3/11 3/17 3/22 3/29 5/8 5/13 5/17 5/20 5/21 6/4	vs. Tennessee Tech (W, 4-3) MIDDLE TENNESSEE (L, 8-10) #1 OLE MISS (L, 6-13) vs. South Alabama (W, 13-12) JAX STATE (L, 2-5) #3 ARKANSAS (L, 4-7) ALABAMA (W, 3-2) at Samford (W, 8-4) at Kentucky (L, 1-5) at Kentucky (L, 3-6) FLORIDA STATE (W, 21-7)	- - - W -	-	0.1 0.0 0.1 1.1 2.2 2.2 2.1 0.2	0 2 0 1 0 1 1	3 3 0 0 0 0 0 0 2	2 0 0 0 0 0 0	2 0 1 1 0 0 0	0 0 0 4 3 3	0 0 0 0 0	4.15 3.86 3.00 2.08 1.59 1.32 1.26	19 4 26 40 29 29 10
3/1 3/9 3/11 3/17 3/22 3/29 5/8 5/13 5/17 5/20 5/21	vs. Tennessee Tech (W, 4-3) MIDDLE TENNESSEE (L, 8-10) #1 OLE MISS (L, 6-13) vs. South Alabama (W, 13-12) JAX STATE (L, 2-5) #3 ARKANSAS (L, 4-7) ALABAMA (W, 3-2) at Samford (W, 8-4) at Kentucky (L, 1-5) at Kentucky (L, 3-6)	- - - W - -	-	0.1 0.0 0.1 1.1 2.2 2.2 2.1 0.2 0.0 2.0	0 2 0 1 0 1 1 1 3 3	3 0 0 0 0 0 0 2 1	2 0 0 0 0 0 0 2 1	2 0 1 1 0 0 0 1 1	0 0 0 4 3 3 2 0	0 0 0 0 0 0	4.15 3.86 3.00 2.08 1.59 1.32 1.26 2.51 2.76	19 4 26 40 29 29 10 11 24
3/1 3/9 3/11 3/17 3/22 3/29 5/8 5/13 5/17 5/20 5/21 6/4	vs. Tennessee Tech (W, 4-3) MIDDLE TENNESSEE (L, 8-10) #1 OLE MISS (L, 6-13) vs. South Alabama (W, 13-12) JAX STATE (L, 2-5) #3 ARKANSAS (L, 4-7) ALABAMA (W, 3-2) at Samford (W, 8-4) at Kentucky (L, 1-5) at Kentucky (L, 3-6) FLORIDA STATE (W, 21-7) at #3 Oregon State (W, 7-5)	- - - W - -	-	0.1 0.0 0.1 1.1 2.2 2.2 2.1 0.2 0.0 2.0 1.0	0 2 0 1 0 1 1 1 3 3	3 0 0 0 0 0 0 2 1	2 0 0 0 0 0 0 2 1	2 0 1 1 0 0 0 1 1	0 0 4 3 3 2 0		4.15 3.86 3.00 2.08 1.59 1.32 1.26 2.51 2.76 2.60	19 4 26 40 29 29 10 11 24
38/1 38/1 38/1 38/17 38/22 38/29 55/8 55/1 55/20 56/4 66/1 66/12 66/21	vs. Tennessee Tech (W, 4-3) MIDDLE TENNESSEE (L, 8-10) #1 OLE MISS (L, 6-13) vs. South Alabama (W, 13-12) JAX STATE (L, 2-5) #3 ARKANSAS (L, 4-7) ALABAMA (W, 3-2) at Samford (W, 8-4) at Kentucky (L, 1-5) at Kentucky (L, 1-5) at Kentucky (L, 3-6) FLORIDA STATE (W, 21-7) at #3 Oregon State (W, 7-5) at #3 Oregon State (L, 3-4) vs. Arkansas (L, 1-11)	- - W - - - - -	-	0.1 0.0 0.1 1.1 2.2 2.2 2.1 0.2 0.0 2.0 1.0 0.2	0 2 0 1 0 1 1 3 3 0 2 4	3 0 0 0 0 0 2 1 0 4	2 0 0 0 0 0 0 2 1 0 0 4	2 0 1 1 0 0 0 1 1 1 0 1	0 0 0 4 3 3 2 0 0 0	0 0 0 0 0 0 0 0	4.15 3.86 3.00 2.08 1.59 1.32 1.26 2.51 2.76 2.60 2.50 4.26	19 4 26 40 29 10 11 24 15 9
3/1 3/9 3/9 3/1 3/7 3/22 3/3/29 5/8 5/13 5/17 5/20 6/4 6/11 6/12 6/21	vs. Tennessee Tech (W, 4-3) MIDDLE TENNESSEE (L, 8-10) #1 OLE MISS (L, 6-13) vs. South Alabama (W, 13-12) JAX STATE (L, 2-5) #3 ARKANSAS (L, 4-7) ALABAMA (W, 3-2) at Samford (W, 8-4) at Kentucky (L, 1-5) at Kentucky (L, 1-5) at Kentucky (L, 3-6) FLORIDA STATE (W, 21-7) at #3 Oregon State (W, 7-5) at #3 Oregon State (L, 3-4) vs. Arkansas (L, 1-11) SOPHOMORE YEAR Opp (Res.)	- - - W - -	- - - - - - - - - -	0.1 0.0 0.1 1.1 2.2 2.2 2.1 0.2 0.0 2.0 1.0 0.2 1.0	0 2 0 1 0 1 1 3 3 0 2 4	3 3 0 0 0 0 0 2 1 0 4 R	2 0 0 0 0 0 2 1 0 4 ER	2 0 1 1 0 0 0 1 1 1 1 0 1 1 8 8 8 8 8	0 0 4 3 3 2 0 0 0 1	0 0 0 0 0 0 0 0 1	4.15 3.86 3.00 2.08 1.59 1.32 1.26 2.51 2.76 2.60 2.50 4.26	19 4 26 40 29 10 11 24 15 9 24
3/1 3/9 3/11 3/17 3/22 3/29 5/8 5/13 5/17 5/20 5/21 6/4 6/11 6/12	vs. Tennessee Tech (W, 4-3) MIDDLE TENNESSEE (L, 8-10) #1 OLE MISS (L, 6-13) vs. South Alabama (W, 13-12) JAX STATE (L, 2-5) #3 ARKANSAS (L, 4-7) ALABAMA (W, 3-2) at Samford (W, 8-4) at Kentucky (L, 1-5) at Kentucky (L, 1-5) at Kentucky (L, 3-6) FLORIDA STATE (W, 21-7) at #3 Oregon State (W, 7-5) at #3 Oregon State (L, 3-4) vs. Arkansas (L, 1-11)	- - W - - - - -	-	0.1 0.0 0.1 1.1 2.2 2.2 2.1 0.2 0.0 2.0 1.0 0.2	0 2 0 1 0 1 1 3 3 0 2 4	3 3 0 0 0 0 0 2 1 0 4 R	2 0 0 0 0 0 0 2 1 0 0 4	2 0 1 1 0 0 0 1 1 1 0 1	0 0 0 4 3 3 2 0 0 0	0 0 0 0 0 0 0 0	4.15 3.86 3.00 2.08 1.59 1.32 1.26 2.51 2.76 2.60 2.50 4.26	19 4 26 40 29 10 11 24 15 9 24

	2/25	USC (W, 12-6)	W	_	1.2	1	3	3	3	1	0	4.05	34
	3/3	LIPSCOMB (W, 7-3)	W	-	2.1	2	1	1	0	4	1	4.00	44
	3/5	LIPSCOMB (W.4-3)	W	-	3.0	0	0	0	0	2	0	3.00	43
	3/10	SOUTHEASTERN (W, 7-1)	S	-	3.1	0	0	0	1	1	0	2.35	46
	3/14 3/17	GEORGIA TECH (W, 12-11 [12]) at #3 Arkansas (L, 2-7)	-	-	1.0	3	1	1 2	0 1	2	0	2.76 3.44	18 51
	3/21	vs. South Alabama (W, 6-5)	-	-	2.0	2	3	3	1	1	2	4.43	33
	3/24	GEORGIA (W, 6-3)	W	-	2.2	5	0	0	1	0	0	3.91	39
	4/1	*at #2 Florida (L, 5-12)	L	-	2.1	7	7	4	0	1	1	4.97	50
	4/4 4/7	at UAB (L, 5-6) TEXAS A&M (W, 10-9)	- W	-	0.0	1	0	0 2	0	0 5	0	4.97 5.20	2 65
	4/11	at Georgia Tech (L, 8-12 [10])	-	_	1.0	1	1	1	1	3	0	5.34	24
	4/15	at Alabama (L, 2-4)	-	-	2.0	1	0	0	1	0	0	4.99	40
	4/18	SAMFORD (W, 13-3 [8])	S	-	0.2	1	0	0	0	2	0	4.88	11
	4/21	MISS STATE (W, 2-1)	-	-	1.2	1	1	1	1	3	0	4.91	26
	4/22 5/6	MISS STATE (L, 10-11) #1 LSU (W, 8-6)	L	-	0.1 1.0	1	0	0	0 1	0	1 0	5.40 5.24	7 29
	5/20	MISSOURI (W, 9-7)	-	-	0.1	1	0	0	1	0	0	5.19	10
	5/24	vs. Vanderbilt (L, 4-6)	-	-	2.0	1	3	2	4	2	0	5.40	35
	2024 -	- JUNIOR YEAR											
		Opp (Res.)	DEC	QS	ΙP	Н	R	ER	ВВ	50	HR	ERA	NP
	2/17	EKU (W, 6-1)	-	-	1.2	_	0	0	2	2	0	0.00	28
	2/23 2/25	vs. Iowa (W, 7-5) vs. Virginia (L, 4-6)	-	-	2.2		0	0	0	2 1	0	0.00	33 6
	3/2	UCONN (W, 8-1)	- S	-	3.0		0	0	1	2	0	0.00	37
										_			
	2023 -	TANNER BAUM JUNIOR YEAR	AN'S A	UBU	JKN	API	PEA	AKA	NLE	2			
	Date	Opp (Res.)	DEC	QS	ΙP	Н	R	ER	ВВ	SO	HR	ERA	NP
	2/17	INDIANA (W, 8-4)	W	-	2.2		2	1	1	3	0	3.38	52
	2/24	USC (W, 5-3)	-	-	3.2		2	2 1	3 1	3 5	0 1	4.26	52 73
	3/3 3/10	*LIPSCOMB (W, 7-3) *SOUTHEASTERN (W, 7-1)	_	-	4.0		1	1	1	3	0	3.60 3.21	75
	3/14	GEORGIA TECH (W, 12-11 [12])	-	-	2.0		0	0	0	2	0	2.81	33
	3/18	at #3 Arkansas (L, 3-9)	-	-	2.0		3	3	2	1	0	4.00	47
	3/24	*GEORGIA (W, 6-3)	-	-	2.2		2	2	2	2	1	4.35	56
	3/31 4/6	at #2 Florida (W, 10-1) TEXAS A&M (L, 5-9)	W L	-	4.0 4.1	1 4	0	0 6	3	4	0 2	3.65 4.97	68 82
	4/11	at Georgia Tech (L, 8-12 [10])	-	-	0.0	0	0	0	1	0	0	4.97	5
	4/14	at Alabama (W, 8-4)	-	-	1.2	2	4	4	3	2	0	5.87	56
	4/16	at Alabama (L, 1-6)			1.2	2	2	2	0	1	0	6.12	29
	4/21 4/22	MISS STATE (W, 2-1) MISS STATE (L, 10-11)	W	-	1.1 0.1	0	0	0 2	2	1 0	0	5.88 6.35	23 12
	4/28	at #2 South Carolina (W, 8-3)	_	-	3.0	4	1	1	1	2	0	6.08	49
	4/30	at #2 South Carolina (L, 7-8)	-	-	0.1	1	1	1	0	0	1	6.27	14
	5/5	vs. #1 LSU (L, 0-3)	-	-	2.1	2	1	1	2	1	0	6.13	41
	5/12 5/19	at Ole Miss (W,16-4 [8]) MISSOURI (W, 4-0)	W	-	3.1	3	0	0	0	2	0	5.65 5.40	65 26
	5/20		_	-	3.2	3	2	2	0	3	1	5.36	54
	5/25	vs. Alabama (L, 4-7)	-	-	1.2	4	3	3	1	1	0	5.72	33
	2024 -	- SENIOR YEAR											
		Opp (Res.)			IP							ERA	NP
	2/16 2/20		W	-	1.1 1.0		0	0	0	1 3	0	0.00 0.00	18 14
	2/25		-	-	2.0		2	2	0	1	0	4.15	26
	3/2	UCONN (L, 4-8)	-	-	2.1		0	0	1	5	0	2.70	44
		WILL CANNO	N'S AU	BUR	N AF	PPE	AR	ANG	ES				
		SOPHOMORE YEAR											
	Date	Opp (Res.)			IP							ERA	NP
ı	n /												רוי
	2/17	INDIANA (W, 8-4)	-	-	1.0			0	0	2	0	0.00	23
	2/17 2/24 2/25	INDIANA (W, 8-4) USC (W, 5-3) USC (W, 12-6)	- S S	-	1.0 1.1 1.2	2	0	0	1 1	1	0	0.00 0.00 0.00	26 24

ı	2025 -	SUPHUMURE YEAR											
	Date	Opp (Res.)	DEC	QS	ΙP	Н	R	ER	BB	SO	HR	ERA	NP
	2/17	INDIANA (W, 8-4)	-	-	1.0	1	0	0	0	2	0	0.00	23
	2/24	USC (W, 5-3)	S	-	1.1	2	0	0	1	1	0	0.00	26
	2/25	USC (W, 12-6)	S	-	1.2	2	0	0	1	1	0	0.00	24
	3/4	LIPSCOMB (W, 12-11)	W	-	2.0	2	1	1	2	2	0	1.50	36
	3/8	at Jacksonville State (W, 6-3)	S	-	2.2	3	2	2	1	4	0	3.12	45
	3/11	SOUTHEASTERN (L, 3-8)	-	-	1.0	4	3	1	1	1	1	3.72	30
	3/14	GEORGIA TECH (W, 12-11 [12])	-	-	2.1	1	0	0	0	3	0	3.00	41
	3/19	at #3 Arkansas (L, 0-5)	-	-	4.2	2	0	0	2	4	0	2.16	58
	3/23	GEORGIA (W, 7-6 [11])	W	-	3.0	1	1	1	2	3	0	2.29	50
	3/31	*at #2 Florida (W, 10-1)	-	-	4.0	5	1	1	3	2	0	2.28	77
	4/6	*TEXAS A&M (L, 5-9)	-	-	3.0	5	2	2	1	3	0	2.70	72
	4/11	at Georgia Tech (L, 8-12 [10])	L	-	1.2	2	4	4	3	2	1	3.81	30
	4/14	at Alabama (W, 8-4)	-	-	0.2	1	0	0	1	1	0	3.72	23
	4/21	MISS STATE (W, 2-1)	S	-	1.0	0	0	0	1	0	0	3.60	15
	4/23	MISS STATE (W, 12-11)	-	-	3.0	8	5	5	2	2	1	4.64	68
	4/28	at #2 South Carolina (W, 8-3)	-	-	1.0	1	0	0	0	0	0	4.50	29
	4/30	*at #2 South Carolina (L, 7-8)	-	-	2.2	3	2	2	3	4	0	4.66	67
	5/6	#1 LSU (W, 8-6)	S	-	3.0	2	2	2	2	3	1	4.76	63
	5/12	at Ole Miss (W,8-2)	-	-	1.0	2	1	1	0	1	0	4.87	19
	5/19	MISSOURI (W, 7-2)	-	-	1.0	0	0	0	0	1	0	4.75	14
I	5/20	MISSOURI (W, 9-7)	W	-	1.2	0	0	0	0	1	0	4.57	15
I	5/25	vs. Alabama (L, 4-7)	-	-	3.0	2	0	0	0	0	0	4.27	25





					@ <i>I</i>	۱U	BU	RN	BA:	SEB	ALL
5/13	at Ole Miss (W,13-5)	-	-	2.1	3	3	3	1	1	0	6.38
5/19	MISSOURI (W, 7-2)	-	-	2.0			0	1	4	0	6.05
5/23	vs. Missouri (W, 10-4)	S	-	2.1	1	0	0	0	4	0	5.71
2024	- SOPHMORE YEAR										
Date		DEC	QS	ΙP	Н	R	ER	ВВ	50	HR	ERA
2/17	EKU (W, 6-1)	-	-	1.1	2	0	0	0	2		0.0
2/24	vs. Wichita State (W, 19-8 [7])	-	-	1.1	3	2	2	2	3	0	6.75
	JOSEPH GONZAL	.EZ'S	AUB	URN	ΑP	PE	ARA	NCE	S		
	FRESHMAN YEAR Opp (Res.)	DEC	nc	ΙP	ш	п	ED	DD	c٥	uп	ERA
<u>Date</u> 2/20	PRESBYTERIAN (W, 6-1)	DEC.	- -	1.0	2	0	0	0	1	0	0.00
2/24	ALABAMA A&M (W, 33-0)	_	_	1.0	0	0	0	0	2	0	0.00
2/26	vs. #25 Oklahoma (L, 3-4 [10])	_	_	1.1	4	1	1	0	0	0	2.70
3/9	*at UAB (W, 6-5)	_	_	5.0	1	1	1	0	7	0	2.16
3/14	LITTLE ROCK (L, 6-12)	_	_	0.2	2	1	1	0	0	0	3.00
3/16	at Lipscomb (W, 9-7)	_	_	1.1	1	0	0	0	1	0	2.61
3/19	at #4 Ole Miss (L, 0-1)	L	_	1.0	1	1	1	0	0	1	3.18
3/27	*KENTUCKY (L, 4-6)	Ĺ	_	4.0	8	5	5	2	4	0	5.28
4/3	*at #1 Arkansas (L, 5-6 [10])	_	-	5.0	2	2	2	5	1	0	4.87
4/11	*#4 MISSISSIPPI STATE (L, 10-		-	0.2	7	9	9	1	9	0	8.57
4/17	*at Alabama (L, 9-10)	-	-	1.1	4	3	3	0	0	0	9.27
4/21	JAX STATE (W, 8-7 [10])	-	-	3.1	3	0	0	0	3	0	8.06
4/25	#10 FLORIDA (W, 10-8 [7])	W	-	2.2	3	2	2	1	0	0	7.94
4/30	at #20 Georgia (W, 10-6 [14])	-	-	1.0	2	0	0	0	0	0	7.67
5/1	at #20 Georgia (W, 9-7)	-	-	2.2	3	2	2	0	3	1	7.59
5/7	LSU (L, 6-9)	-	-	3.1	3	1	1	0	4	0	7.13
5/12	at Samford (L, 1-6)	-	-	1.0	0	0	0	1	1	0	6.94
5/14	TEXAS A&M (W, 5-4)	-	-	1.0	0	0	0	0	0	0	6.75
5/16	TEXAS A&M (W, 8-5)	W	-	3.2	3	2	1	0	3	0	6.37
5/22 5/25	at Missouri (L, 6-7) vs. #11 Ole Miss (L, 4-7)	-	-	1.0 0.1		0	0	0	0	0	6.21 6.17
<u>2022 -</u> Date	- <u>SOPHOMORE YEAR</u> Opp (Res.)	DEC	OS	ΙP	Н	R	ER	ВВ	SO	HR	ERA
2/19	*vs. #12 Texas Tech (W, 2-1)	W	-	5.0	3	0	0	3	5	0	0.00
2/26	*YALE (W, 4-3)	-	-	3.0	7	3	3	0	2	0	3.38
3/5	*RHODE ISLAND-G1 (W, 16-0)	W	Χ	6.2	5	0	0	1	8	0	1.84
3/13	*MIDDLE TENNESSEE-G1 (W, 10	-7) -	-	1.0	0	0	0	1	0	0	1.72
3/29	JAX STATE (L, 2-5)	-	-	1.2	0	0	0	0	0	0	1.56
4/2	*at #12 LSU (W, 6-4)	W		6.0	9	3	3	2	1	0	2.31
4/10	*#12 VANDERBILT (W, 8-2)	W		9.0	8	2	1	0	8	0	1.95
4/16	*at Mississippi State (W, 3-2) *SOUTH CAROLINA (W, 2-0)	W	X	8.0 7.0	7 7	2	2	0	6 4	2	2.01 1.71
4/24	*at #1 Tennessee (L, 3-5)										
5/1 5/7	*#3 ARKANSAS (L, 4-7)	L L	-	7.1 2.2	7 9	5	5 5	1 0	2	2	2.30 2.98
5/21	*at Kentucky (L, 3-6)	-	-	5.0	3	0	0	2	3	0	2.56
6/4	*FLORIDA STATE (W. 21-7)	W	Χ	6.0	4	3	3	3	4	n	
6/12	*at #3 Oregon State (L, 3-4)	L	-	5.1	7	3	2	0	5	2	
6/18	*vs. Ole Miss (L, 1-5)	L	-	5.0	7	4	4	1	7	1	
2023 -	- JUNIOR YEAR										
	Opp (Res.)	DEC	_QS	_IP	Н	R	ER	ВВ	50	HR	ERA
		W						0			0.00
2024	- SENIOR YEAR										
<u>Date</u>	Opp (Res.)	DEC	QS	ΙP	Н	R	ER	BB	50	HR	ERA
2/17	*EKU (W, 6-1)	W	-	5.0	2	1	0	3	2	0	0.00
	*vs. Wichita State (W, 19-8 [7])									1	
3/2	*UCONN (L, 4-8)	L	-	0.2	4	6	6	1	0	1	8.38
2024	GRIFFIN GRAV	ES' Al	JBU	RN A	PP	EΑ	RAN	ICES			
	- FRESHMAN YEAR	DEC	חר	ΙD	μ	Р	ED	DР	50	пυ	ED ^
	Opp (Res.) UAB (W, 7-2)	W									
	SAMFORD (W, 12-3)	- VV	_	0.1			1				
-1-1	SAIVII OND (VV, 12-3)	•	-	J.1	1	2	'	2	U	U	٥٥.د
วกวว	CHRISTIAN HERBER - REDSHIRT JUNIOR YEAR	RHOLZ	'S A	UBU	RN	AF	PEA	RAI	NCE:	<u>5</u>	
~UZJ "											
Date	Opp (Res.)	DEC	QS	IP	_H	_R	ER	_BB	_50	HR	ERA

	CHRISTIAN HERBER	RHOLZ	'S A	<u>UBUI</u>	<u>RN</u>	<u>AP</u>	PEA	RAN	ICE:	5		
2023 -	REDSHIRT JUNIOR YEAR											
Date	Opp (Res.)	DEC	QS	ΙP	Н	R	ER	BB	50	HR	ERA	NP
2/19	INDIANA (L, 2-11)	-	-	1.1	3	3	3	1	2	0	20.25	39
2/25	*USC (W, 12-6)	-	-	4.0	5	3	2	1	4	1	8.44	68
3/4	*LIPSCOMB (W, 12-11)	-	-	3.0	6	4	4	1	2	2	9.72	60
3/8	at Jacksonville State (W, 6-3)	-	-	0.1	1	1	0	0	1	0	9.35	13
3/11	*SOUTHEASTERN (L, 7-8)	L	-	3.0	6	3	3	1	3	0	9.26	65
3/18	at #3 Arkansas (L, 3-9)	-	-	2.0	0	0	0	0	3	0	7.90	25
3/23	GEORGIA (W, 7-6 [11])	-	-	3.0	2	1	1	0	0	0	7.02	25
3/25	GEORGIA L, 7-24 [8])	-	-	2.0	2	2	1	1	2	0	6.75	25
4/1	at #2 Florida (L, 5-12)	-	-	2.0	5	0	0	1	3	0	6.10	33
4/4	at UAB (L, 5-6)	L	-	2.1	4	2	2	2	1	0	6.26	32
4/7	TEXAS A&M (W, 10-9)	-	-	2.1	2	2	2	3	1	1	6.39	47
4/11	at Georgia Tech (L, 8-12 [10])	-	-	2.0	0	0	0	1	1	0	5.93	32
4/16	*at Alabama (L, 1-6)	L	-	4.0	3	2	2	3	4	0	5.74	55
4/22	*MISS STATE (L, 10-11)	-	-	5.0	3	0	0	1	4	0	4.95	78
4/29	at #2 South Carolina (W, 9-5)	-	-	4.0	3	1	1	4	6	0	4.69	92

2/17 2/23	JUNIOR YEAR					_						
2/23	Opp (Res.)	DEC	QS	IP 10							ERA	NP
	EKU (W, 6-1)	-	-	1.0		0	0	1	3	0	0.00	28
	vs. #18 Iowa (W, 7-5)	-	-	1.0		2	2	0	2	1	9.00	21
3/3	UCONN (W, 8-2)	-	-	1.0	1	0	0	2	1	0	6.00	29
	PARKER CARLS	ON'S A	AUBI	JRN	ΑP	PE/	RA	NCE:	<u>5</u>			
	FRESHMAN YEAR Opp (Res.)	DEC	05	ΙP	Н	R	ER	BB	50	HR	ERA	NP
2/23	TROY (W, 13-1)	-	-	1.0	0	0	0	0	1	0	0.00	- 8
2/26	YALE-G2 (L, 4-5 [10])	_	_	1.0		1	1	0	1	1	4.50	17
3/6	RHODE ISLAND (W, 14-1)	W	_	3.0		1	1	1	4	1	3.60	40
3/13	MIDDLE TENNESSEE-G1 (W, 10-		_	0.2		3	3	0	2	1	7.94	24
3/29	JAX STATE (L, 2-5)	', L	_	1.2	1	2	2	2	2	0	8.59	34
	SOPHOMORE YEAR Opp (Res.)	DEC	QS	ΙP	Н	R	ER	ВВ	50	HR	ERA	NP
2/19	INDIANA (L, 2-11)	-	-	0.2	3	1	1	0	1	0	13.50	18
2/26	USC (T, 12-12)	-	-	0.1	0	0	0	0	1	0	9.00	6
3/1	FLORIDA A&M (W, 18-8)	-	-	1.0	2	3	1	2	3	0	9.00	27
3/5	LIPSCOMB (W.4-3)	-	-	0.1	0	0	0	1	1	0	7.71	10
3/10	SOUTHEASTERN (W, 7-1)	W	_	1.0	0	0	0	0	2	0	5.40	15
3/11	SOUTHEASTERN (L, 7-8)	_	_	0.2	1	0	0	1	0	0	4.50	18
3/17	at #3 Arkansas (L, 2-7)	_	_	0.1	0	0	0	1	0	0	4.15	7
3/25	GEORGIA (L, 7-24 [8])	_	_	1.2	3	1	1	1	3	0	4.50	40
4/1	at #2 Florida (L, 5-12)	_	_	1.0	2	1	1	1	1	0	5.14	26
4/4	at UAB (L, 5-6)		-	1.1	1	0	0	0	2	0	4.32	27
			-		-	_	_	-	_	-		
4/7	TEXAS A&M (W, 10-9)	S	-	0.2	1	0	0	1	0	0	4.00	17
4/15	at Alabama (L, 2-4)	-	-	1.2	0	0	0	2	0	0	3.38	22
4/18	SAMFORD (W, 13-3 [8])	-	-	1.1	1	0	0	1	2	0	3.00	24
4/23	TROY (L, 7-8)	L	-	3.1	1	2	2	3	3	0	3.52	59
4/30	at #2 South Carolina (L, 7-8)	-	-	0.2	2	2	2	2	1	0	4.50	35
2024 -	JUNIOR YEAR											
Date	Opp (Res.)	DEC		IP			ER		50		ERA	NP
2/27	SAMFORD (W, 12-3)	-	-	1.0	1	0	0	0	0	0	0.00	17
3/2	UCONN (L, 4-8)	-	-	1.0	0	0	0	1	1	0	0.00	20
	KONNER COPELA	ND'S	AUB	URN	AF	PE	AR/	NCE	S			
	JUNIOR YEAR	DEC	0.5			_		-			ED 4	NID
Date	Opp (Res.)	DEC	ŲS				ER_		<u>50</u>		ERA	NP
3/1	*ALABAMA STATE (W, 13-7)	-	-	2.1		1	0	2	1	0	0.00	52
4/1	at #12 LSU (L, 2-9)	-	-	0.1		0	0	0	0	0	0.00	1
4/15	at Mississippi State (L, 5-9)	-	-	0.1		0	0	0	1	0	0.00	3
4/20	*KENNESAW STATE (W, 14-1)	W	-	4.0		0	0	1	8	0	0.00	68
4/26	at Jax State (W, 8-4)	W	-	1.1	3	2	2	1	1	0	2.16	25
4/30	at #1 Tennessee (W, 8-6)	W	-	2.0	3	1	1	0	2	1	2.61	41
5/6	#3 ARKANSAS (L, 8-11)	-	-	1.1	2	4	4	2	1	2	5.40	32
5/10	at Troy (W, 11-4)	-	-	0.2	1	0	0	0	1	0	5.11	12
6/3	SOUTHEASTERN (W, 19-7)	-	-	2.2	4	3	0	2	4	0	4.20	56
2023 -	SENIOR YEAR											
Date	Opp (Res.)	DEC	QS	ΙP	Н	R	ER	ВВ	50	HR	ERA	NP
	*vs. North Alabama (W, 13-1)	W				1	1	0	6	0		
2/21			-	3.2	ゴ						2.45	
2/21 2/26	USC (T. 12-12)	-		3.2					1		2.45 1.59	66
2/26	USC (T, 12-12)	-	-	2.0	3	0	0	0	1 n	0	1.59	66 39
2/26 3/4	LIPSCOMB (W, 12-11)	-	-	2.0 0.2	3 4	0 4	0 4	0 0	0	0 1	1.59 7.11	66 39 20
2/26 3/4 3/8	LIPSCOMB (W, 12-11) *at Jacksonville State (W, 6-3)	-	-	2.0 0.2 5.0	3 4 2	0 4 0	0 4 0	0 0 1	0 6	0 1 0	1.59 7.11 3.97	66 39 20 65
2/26 3/4 3/8 3/14	LIPSCOMB (W, 12-11) *at Jacksonville State (W, 6-3) GEORGIA TECH (W, 12-11 [12])	-	-	2.0 0.2 5.0 1.1	3 4 2 6	0 4 0 5	0 4 0 5	0 0 1 1	0 6 1	0 1 0 0	1.59 7.11 3.97 7.11	66 39 20 65 43
2/26 3/4 3/8 3/14 3/19	LIPSCOMB (W, 12-11) *at Jacksonville State (W, 6-3) GEORGIA TECH (W, 12-11 [12]) *at #3 Arkansas (L, 0-5)	- - - L	-	2.0 0.2 5.0 1.1 2.2	3 4 2 6 3	0 4 0 5 3	0 4 0 5 3	0 0 1 1	0 6 1 2	0 1 0 0 1	1.59 7.11 3.97 7.11 7.63	66 39 20 65 43 48
2/26 3/4 3/8 3/14 3/19 3/25	LIPSCOMB (W, 12-11) *at Jacksonville State (W, 6-3) GEORGIA TECH (W, 12-11 [12]) *at #3 Arkansas (L, 0-5) GEORGIA (L, 7-24 [8])	- - L -	-	2.0 0.2 5.0 1.1 2.2 1.0	3 4 2 6 3 3	0 4 0 5 3	0 4 0 5 3	0 0 1 1 1	0 6 1 2 1	0 1 0 0 1	7.11 3.97 7.11 7.63 8.82	66 39 20 65 43 48 24
2/26 3/4 3/8 3/14 3/19 3/25 4/2	LIPSCOMB (W, 12-11) *at Jacksonville State (W, 6-3) GEORGIA TECH (W, 12-11 [12]) *at #3 Arkansas (L, 0-5) GEORGIA (L, 7-24 [8]) at #2 Florida (L, 8-17)	- - - L	-	2.0 0.2 5.0 1.1 2.2 1.0 0.2	3 4 2 6 3 3 4	0 4 0 5 3 3	0 4 0 5 3 3	0 0 1 1 1 1 0	0 6 1 2	0 1 0 0 1	1.59 7.11 3.97 7.11 7.63 8.82 9.53	66 39 20 65 43 48 24 20
2/26 3/4 3/8 3/14 3/19 3/25 4/2	LIPSCOMB (W, 12-11) *at Jacksonville State (W, 6-3) GEORGIA TECH (W, 12-11 [12]) *at #3 Arkansas (L, 0-5) GEORGIA (L, 7-24 [8]) at #2 Florida (L, 8-17) *at UAB (L, 5-6)	- - L -	-	2.0 0.2 5.0 1.1 2.2 1.0	3 4 2 6 3 3 4	0 4 0 5 3	0 4 0 5 3	0 0 1 1 1	0 6 1 2 1	0 1 0 0 1	7.11 3.97 7.11 7.63 8.82	66 39 20 65 43 48 24 20
2/26 3/4 3/8 3/14 3/19 3/25	LIPSCOMB (W, 12-11) *at Jacksonville State (W, 6-3) GEORGIA TECH (W, 12-11 [12]) *at #3 Arkansas (L, 0-5) GEORGIA (L, 7-24 [8]) at #2 Florida (L, 8-17)	- - L -	-	2.0 0.2 5.0 1.1 2.2 1.0 0.2	3 4 2 6 3 4 2	0 4 0 5 3 3	0 4 0 5 3 3	0 0 1 1 1 1 0	0 6 1 2 1	0 1 0 0 1 0	1.59 7.11 3.97 7.11 7.63 8.82 9.53	66 39 20 65 43 48 24 20 39
2/26 3/4 3/8 3/14 3/19 3/25 4/2 4/4 4/11	LIPSCOMB (W, 12-11) *at Jacksonville State (W, 6-3) GEORGIA TECH (W, 12-11 [12]) *at #3 Arkansas (L, 0-5) GEORGIA (L, 7-24 [8]) at #2 Florida (L, 8-17) *at UAB (L, 5-6) at Georgia Tech (L, 8-12 [10])	- - L -		2.0 0.2 5.0 1.1 2.2 1.0 0.2 0.2	3 4 2 6 3 4 2	0 4 0 5 3 2 4	0 4 0 5 3 3 2 4	0 0 1 1 1 1 0 3	0 6 1 2 1 1	0 1 0 0 1 0 0	1.59 7.11 3.97 7.11 7.63 8.82 9.53 11.21 10.53	66 39 20 65 43 48 24 20 39
2/26 3/4 3/8 3/14 3/19 3/25 4/2 4/4 4/11 4/23	LIPSCOMB (W, 12-11) *at Jacksonville State (W, 6-3) GEORGIA TECH (W, 12-11 [12]) *at #3 Arkansas (L, 0-5) GEORGIA (L, 7-24 [8]) at #2 Florida (L, 8-17) *at UAB (L, 5-6) at Georgia Tech (L, 8-12 [10]) MISS STATE (W, 12-11)	- - L - - - W	-	2.0 0.2 5.0 1.1 2.2 1.0 0.2 0.2 2.0 4.1	3 4 2 6 3 4 2 4 3	0 4 0 5 3 2 4 1 2	0 4 0 5 3 2 4 1 0	0 0 1 1 1 1 0 3 2	0 6 1 2 1 1 1 1 2	0 1 0 0 1 0 0 0 0	1.59 7.11 3.97 7.11 7.63 8.82 9.53 11.21 10.53 8.62	66 39 20 65 43 48 24 20 39 29
2/26 3/4 3/8 3/14 3/19 3/25 4/2 4/4 4/11 4/23 4/29	LIPSCOMB (W, 12-11) *at Jacksonville State (W, 6-3) GEORGIA TECH (W, 12-11 [12]) *at #3 Arkansas (L, 0-5) GEORGIA (L, 7-24 [8]) at #2 Florida (L, 8-17) *at UAB (L, 5-6) at Georgia Tech (L, 8-12 [10]) MISS STATE (W, 12-11) at #2 South Carolina (W, 9-5)	- - L - - - W W	-	2.0 0.2 5.0 1.1 2.2 1.0 0.2 0.2 2.0 4.1 4.0	3 4 2 6 3 4 2 4 3 1	0 4 0 5 3 2 4 1 2 2	0 4 0 5 3 2 4 1 0 2	0 0 1 1 1 1 0 3 2 0	0 6 1 2 1 1 1 1 2 4	0 1 0 0 1 0 0 0 0	1.59 7.11 3.97 7.11 7.63 8.82 9.53 11.21 10.53 8.62 8.04	66 39 20 65 43 48 24 20 39 29 56
2/26 3/4 3/8 3/14 3/19 3/25 4/2 4/4 4/11 4/23 4/29 5/6	LIPSCOMB (W, 12-11) *at Jacksonville State (W, 6-3) GEORGIA TECH (W, 12-11 [12]) *at #3 Arkansas (L, 0-5) GEORGIA (L, 7-24 [8]) at #2 Florida (L, 8-17) *at UAB (L, 5-6) at Georgia Tech (L, 8-12 [10]) MISS STATE (W, 12-11) at #2 South Carolina (W, 9-5) #1 LSU (W, 8-6)	- - L - - - W W		2.0 0.2 5.0 1.1 2.2 1.0 0.2 0.2 2.0 4.1 4.0 0.2	3 4 2 6 3 4 2 4 3 1 3	0 4 0 5 3 2 4 1 2 2 2	0 4 0 5 3 2 4 1 0 2 2	0 0 1 1 1 0 3 2 0 0	0 6 1 2 1 1 1 1 2 4 2	0 1 0 0 1 0 0 0 0 0	1.59 7.11 3.97 7.11 7.63 8.82 9.53 11.21 10.53 8.62 8.04 8.48	666 39 20 655 433 48 244 20 39 566 566 24
2/26 3/4 3/8 3/14 3/19 3/25 4/2 4/4 4/11 4/23 4/29 5/6 5/12	LIPSCOMB (W, 12-11) *at Jacksonville State (W, 6-3) GEORGIA TECH (W, 12-11 [12]) *at #3 Arkansas (L, 0-5) GEORGIA (L, 7-24 [8]) at #2 Florida (L, 8-17) *at UAB (L, 5-6) at Georgia Tech (L, 8-12 [10]) MISS STATE (W, 12-11) at #2 South Carolina (W, 9-5) #1 LSU (W, 8-6) at Ole Miss (W, 16-4 [8])	- - L - - - W W		2.0 0.2 5.0 1.1 2.2 1.0 0.2 0.2 2.0 4.1 4.0 0.2 2.1	3 4 2 6 3 4 2 4 3 1 3 4	0 4 0 5 3 2 4 1 2 2 1	0 4 0 5 3 3 2 4 1 0 2 2 1	0 0 1 1 1 0 3 2 0 0	0 6 1 2 1 1 1 2 4 2 4	0 1 0 0 1 0 0 0 0 0	1.59 7.11 3.97 7.11 7.63 8.82 9.53 11.21 10.53 8.62 8.04 8.48 8.13	666 39 20 65 43 48 24 20 39 29 56 56 24 45
2/26 3/4 3/8 3/14 3/19 3/25 4/2 4/4 4/11 4/23 4/29 5/6 5/12 5/19	LIPSCOMB (W, 12-11) *at Jacksonville State (W, 6-3) GEORGIA TECH (W, 12-11 [12]) *at #3 Arkansas (L, 0-5) GEORGIA (L, 7-24 [8]) at #2 Florida (L, 8-17) *at UAB (L, 5-6) at Georgia Tech (L, 8-12 [10]) MISS STATE (W, 12-11) at #2 South Carolina (W, 9-5) #1 LSU (W, 8-6) at Ole Miss (W, 16-4 [8]) *MISSOURI (W, 7-2)	- - L - - - W W		2.0 0.2 5.0 1.1 2.2 1.0 0.2 2.0 4.1 4.0 0.2 2.1 5.1	3 4 2 6 3 4 2 4 3 1 3 4 3	0 4 0 5 3 2 4 1 2 2 2 1 1	0 4 0 5 3 2 4 1 0 2 2 1 1	0 0 1 1 1 1 0 3 2 0 0 1 1 1	0 6 1 2 1 1 1 1 2 4 2 4 5	0 1 0 0 1 0 0 0 0 0 1 0	1.59 7.11 3.97 7.11 7.63 8.82 9.53 11.21 10.53 8.62 8.04 8.48 8.13 7.18	666 399 200 655 433 488 244 200 399 566 566 244 455 91
2/26 3/4 3/8 3/14 3/19 3/25 4/2 4/4 4/11 4/23 4/29	LIPSCOMB (W, 12-11) *at Jacksonville State (W, 6-3) GEORGIA TECH (W, 12-11 [12]) *at #3 Arkansas (L, 0-5) GEORGIA (L, 7-24 [8]) at #2 Florida (L, 8-17) *at UAB (L, 5-6) at Georgia Tech (L, 8-12 [10]) MISS STATE (W, 12-11) at #2 South Carolina (W, 9-5) #1 LSU (W, 8-6) at Ole Miss (W, 16-4 [8])	- - L - - - W W		2.0 0.2 5.0 1.1 2.2 1.0 0.2 0.2 2.0 4.1 4.0 0.2 2.1	3 4 2 6 3 4 2 4 3 1 3 4	0 4 0 5 3 2 4 1 2 2 1	0 4 0 5 3 3 2 4 1 0 2 2 1	0 0 1 1 1 0 3 2 0 0	0 6 1 2 1 1 1 2 4 2 4	0 1 0 0 1 0 0 0 0 0	1.59 7.11 3.97 7.11 7.63 8.82 9.53 11.21 10.53 8.62 8.04 8.48 8.13	666 399 200 655 433 488 244 200 399 566 566 244 455 91
2/26 3/4 3/8 3/14 3/19 3/25 4/2 4/4 4/11 4/23 4/29 5/6 5/12 5/19 5/25	LIPSCOMB (W, 12-11) *at Jacksonville State (W, 6-3) GEORGIA TECH (W, 12-11 [12]) *at #3 Arkansas (L, 0-5) GEORGIA (L, 7-24 [8]) at #2 Florida (L, 8-17) *at UAB (L, 5-6) at Georgia Tech (L, 8-12 [10]) MISS STATE (W, 12-11) at #2 South Carolina (W, 9-5) #1 LSU (W, 8-6) at Ole Miss (W, 16-4 [8]) *MISSOURI (W, 7-2) *vs. Alabama (L, 4-7)	- - L - - - W W - - W L		2.0 0.2 5.0 1.1 2.2 1.0 0.2 2.0 4.1 4.0 0.2 2.1 5.1 3.1	3 4 2 6 3 3 4 2 4 3 1 3 4 3 8 8	0 4 0 5 3 2 4 1 2 2 1 1 4	0 4 0 5 3 2 4 1 0 2 2 1 1 4	0 0 1 1 1 1 0 3 2 0 0 1 1 1 1	0 6 1 2 1 1 1 1 2 4 2 4 5 2	0 1 0 0 1 0 0 0 0 0 1 0	1.59 7.11 3.97 7.11 7.63 8.82 9.53 11.21 10.53 8.62 8.04 8.48 8.13 7.18	666 399 200 655 433 244 200 399 566 566 244 455 91
2/26 3/4 3/8 3/14 3/19 3/25 4/2 4/4 4/11 4/23 4/29 5/6 5/12 5/19 5/25	LIPSCOMB (W, 12-11) *at Jacksonville State (W, 6-3) GEORGIA TECH (W, 12-11 [12]) *at #3 Arkansas (L, 0-5) GEORGIA (L, 7-24 [8]) at #2 Florida (L, 8-17) *at UAB (L, 5-6) at Georgia Tech (L, 8-12 [10]) MISS STATE (W, 12-11) at #2 South Carolina (W, 9-5) #1 LSU (W, 8-6) at Ole Miss (W, 16-4 [8]) *MISSOURI (W, 7-2) *vs. Alabama (L, 4-7) ZACH CROTCHFI	- L - - W W - - W L	- - - - - - - - - - - - -	2.0 0.2 5.0 1.1 2.2 1.0 0.2 2.0 4.1 4.0 0.2 2.1 5.1 3.1	3 4 2 6 3 4 2 4 3 1 3 4 3 8 AP	0 4 0 5 3 2 4 1 2 2 1 1 4	0 4 0 5 3 2 4 1 0 2 2 1 1 4	0 0 1 1 1 1 0 3 2 0 0 1 1 1 1 0	0 6 1 2 1 1 1 2 4 2 4 5 2	0 1 0 0 1 0 0 0 0 1 0 0 0 1 0	1.59 7.11 3.97 7.11 7.63 8.82 9.53 11.21 10.53 8.62 8.04 8.48 8.13 7.18 7.49	666 399 200 655 433 244 200 566 544 45 91 65
2/26 3/4 3/8 3/14 3/19 3/25 4/2 4/4 4/11 4/23 4/29 5/6 5/12 5/19 5/25	LIPSCOMB (W, 12-11) *at Jacksonville State (W, 6-3) GEORGIA TECH (W, 12-11 [12]) *at #3 Arkansas (L, 0-5) GEORGIA (L, 7-24 [8]) at #2 Florida (L, 8-17) *at UAB (L, 5-6) at Georgia Tech (L, 8-12 [10]) MISS STATE (W, 12-11) at #2 South Carolina (W, 9-5) #1 LSU (W, 8-6) at Ole Miss (W, 16-4 [8]) *MISSOURI (W, 7-2) *vs. Alabama (L, 4-7) ZACH CROTCHFI FRESHMAN YEAR Opp (Res.)	- L - - W W - - W L	- - - - - - - - - - - - - - - - - - -	2.0 0.2 5.0 1.1 2.2 1.0 0.2 2.0 4.1 4.0 0.2 2.1 5.1 3.1	3 4 2 6 3 3 4 2 4 3 1 3 4 3 8 AP	0 4 0 5 3 2 4 1 2 2 2 1 1 4	0 4 0 5 3 2 4 1 0 2 2 1 1 4	0 0 1 1 1 0 3 2 0 0 1 1 1 0 0 0 0	0 6 1 2 1 1 1 2 4 2 4 5 2	0 1 0 0 1 0 0 0 0 1 0 0 1 0 1 0 1 0 1 1 0 0 1 1 0 1	1.59 7.11 3.97 7.11 7.63 8.82 9.53 11.21 10.53 8.62 8.04 8.48 8.13 7.18 7.49	666 39 20 65 43 48 24 20 39 56 56 24 45 91 65
2/26 3/4 3/8 3/14 3/19 3/25 4/2 4/4 4/11 4/23 4/29 5/6 5/12 5/19 5/25 2023 - Date 2/19	LIPSCOMB (W, 12-11) *at Jacksonville State (W, 6-3) GEORGIA TECH (W, 12-11 [12]) *at #3 Arkansas (L, 0-5) GEORGIA (L, 7-24 [8]) at #2 Florida (L, 8-17) *at UAB (L, 5-6) at Georgia Tech (L, 8-12 [10]) MISS STATE (W, 12-11) at #2 South Carolina (W, 9-5) #1 LSU (W, 8-6) at Ole Miss (W, 16-4 [8]) *MISSOURI (W, 7-2) *vs. Alabama (L, 4-7) ZACH CROTCHFI FRESHMAN YEAR Opp (Res.) INDIANA (L, 2-11)	- L W W W L DEC		2.0 0.2 5.0 1.1 2.2 1.0 0.2 2.0 4.1 4.0 0.2 2.1 5.1 3.1	3 4 2 6 3 3 4 2 4 3 1 3 4 3 8 AP	0 4 0 5 3 2 4 1 2 2 1 1 4 PE	0 4 0 5 3 3 2 4 1 0 2 2 1 1 4 ARA	0 0 1 1 1 1 0 3 2 0 0 1 1 1 1 0 0 0 1 1 1 0 0 0 0 0 0 0	0 6 1 2 1 1 1 1 2 4 2 4 5 2 2 S	0 1 0 0 0 0 0 0 0 0 1 0 0 0 1 1 0 0 1 1 0 0 1 1 0 0 1 1 0 0 1	1.59 7.11 3.97 7.11 7.63 8.82 9.53 11.21 10.53 8.62 8.64 8.48 8.13 7.18 7.49	666 39 20 65 43 48 24 20 39 56 56 24 45 91 65
2/26 3/4 3/8 3/14 3/19 3/25 4/2 4/4 4/11 4/23 4/29 5/6 5/12 5/19 5/25	LIPSCOMB (W, 12-11) *at Jacksonville State (W, 6-3) GEORGIA TECH (W, 12-11 [12]) *at #3 Arkansas (L, 0-5) GEORGIA (L, 7-24 [8]) at #2 Florida (L, 8-17) *at UAB (L, 5-6) at Georgia Tech (L, 8-12 [10]) MISS STATE (W, 12-11) at #2 South Carolina (W, 9-5) #1 LSU (W, 8-6) at Ole Miss (W, 16-4 [8]) *MISSOURI (W, 7-2) *vs. Alabama (L, 4-7) ZACH CROTCHFI FRESHMAN YEAR Opp (Res.) INDIANA (L, 2-11) USC (T, 12-12)	L W W W L L ELT'S I		2.0 0.2 5.0 1.1 2.2 1.0 0.2 2.0 4.1 4.0 0.2 2.1 5.1 3.1 URN	3 4 2 6 3 3 4 2 4 3 1 3 4 3 8 AP H 3 4	0 4 0 5 3 2 4 1 2 2 2 1 1 4 PE	0 4 0 5 3 2 4 1 0 2 2 1 1 4 ARA ER 2	0 0 1 1 1 1 0 3 2 0 0 1 1 1 0 0 NCE	0 6 1 2 1 1 1 1 2 4 2 4 5 2 2 S 5 2 4 3 4 3 4 5 2 4 5 2 4 5 2 4 5 4 5 4 5 2 4 5 5 4 5 4	0 1 0 0 1 0 0 0 0 0 1 0 0 0 1 1 0 0 0 1 1 0 0 0 1 1 1 0 0 1	1.59 7.11 3.97 7.11 7.63 8.82 9.53 11.21 10.53 8.62 8.04 8.48 8.13 7.18 7.49 ERA 4.91 7.36	666 39 20 65 43 48 24 20 39 56 56 24 45 91 65 NP 56 62
2/26 3/4 3/8 3/14 3/19 3/25 4/2 4/4 4/11 4/23 4/29 5/19 5/19 5/25 2023 - Date 2/26 3/5	LIPSCOMB (W, 12-11) *at Jacksonville State (W, 6-3) GEORGIA TECH (W, 12-11 [12]) *at #3 Arkansas (L, 0-5) GEORGIA (L, 7-24 [8]) at #2 Florida (L, 8-17) *at UAB (L, 5-6) at Georgia Tech (L, 8-12 [10]) MISS STATE (W, 12-11) at #2 South Carolina (W, 9-5) #1 LSU (W, 8-6) at Ole Miss (W, 16-4 [8]) *MISSOURI (W, 7-2) *vs. Alabama (L, 4-7) ZACH CROTCHFI FRESHMAN YEAR Opp (Res.) INDIANA (L, 2-11) USC (T, 12-12) *LIPSCOMB (W.4-3)			2.0 0.2 5.0 1.1 2.2 1.0 0.2 2.0 4.1 4.0 0.2 2.1 5.1 3.1 URN IP 3.2 4.0	3 4 2 6 3 3 4 2 4 3 1 3 4 3 8 AP H 3 4 3	0 4 0 5 3 2 4 1 2 2 1 1 4 PE / 2	0 4 0 5 3 2 4 1 0 2 2 1 4 4 ARA ER 2	0 0 1 1 1 0 3 2 0 0 1 1 1 0 0 NCE	0 6 1 2 1 1 1 1 2 4 2 4 5 2 S 5 2 S 5 4 3 4 4 5 4 4 5 4 5 4 5 6 7 7 8 7 8 7 8 7 8 7 8 7 8 7 8 7 8 7 8	0 1 0 0 0 0 0 0 0 0 1 0 0 0 1 0 0 1 0 0 0 1 0 0 0 1 1 0 0 0 1 1 1 0 0 1	1.59 7.11 3.97 7.11 7.63 8.82 9.53 11.21 10.53 8.62 8.04 8.48 8.13 7.18 7.49 ERA 4.91 7.36 6.35	666 39 20 65 43 48 24 29 56 56 24 45 91 65 NP 56 62 76
2/26 3/4 3/8 3/14 3/19 3/25 4/2 4/4 4/11 4/23 4/29 5/19 5/19 5/25 2023 - Date 2/26 3/5	LIPSCOMB (W, 12-11) *at Jacksonville State (W, 6-3) GEORGIA TECH (W, 12-11 [2]) *at #3 Arkansas (L, 0-5) GEORGIA (L, 7-24 [8]) at #2 Florida (L, 8-17) *at UAB (L, 5-6) at Georgia Tech (L, 8-12 [10]) MISS STATE (W, 12-11) at #2 South Carolina (W, 9-5) #1 LSU (W, 8-6) at Ole Miss (W, 16-4 [8]) *MISSOURI (W, 7-2) *vs. Alabama (L, 4-7) ZACH CROTCHFI FRESHMAN YEAR Opp (Res.) INDIANA (L, 2-11) USC (T, 12-12) *LIPSCOMB (W.4-3) *SOUTHEASTERN (L, 3-8)			2.0 0.2 5.0 1.1 2.2 1.0 0.2 2.0 4.1 4.0 0.2 2.1 5.1 3.1 URN IP 3.2 4.0 5.0	3 4 2 6 3 3 4 2 4 3 1 3 4 3 8 AP H 3 4 3 3	0 4 0 5 3 2 4 1 2 2 2 1 1 4 PE	0 4 0 5 3 2 4 1 0 2 2 1 1 4 ER 2 4 2	0 0 1 1 1 1 0 3 2 0 0 1 1 1 0 0 NCE BB	0 6 1 2 1 1 1 1 2 4 5 2 4 5 2 5 2 5 4 5 2 4 5 2 4 5 2 5 2	0 1 0 0 0 0 0 0 0 0 1 0 0 0 1 1 0 0 0 0	1.59 7.11 3.97 7.11 7.63 8.82 9.53 11.21 10.53 8.62 8.04 8.48 8.13 7.18 7.49 ERA 4.91 7.36 6.35 4.41	666 39 20 65 43 48 24 29 566 24 45 91 65 NP 566 62 76
2/26 3/4 3/8 3/14 3/19 3/25 4/2 4/4 4/11 4/23 4/29 5/6 5/12 5/19 5/25	LIPSCOMB (W, 12-11) *at Jacksonville State (W, 6-3) GEORGIA TECH (W, 12-11 [12]) *at #3 Arkansas (L, 0-5) GEORGIA (L, 7-24 [8]) at #2 Florida (L, 8-17) *at UAB (L, 5-6) at Georgia Tech (L, 8-12 [10]) MISS STATE (W, 12-11) at #2 South Carolina (W, 9-5) #1 LSU (W, 8-6) at Ole Miss (W, 16-4 [8]) *MISSOURI (W, 7-2) *vs. Alabama (L, 4-7) ZACH CROTCHFI FRESHMAN YEAR Opp (Res.) INDIANA (L, 2-11) USC (T, 12-12) *LIPSCOMB (W.4-3)			2.0 0.2 5.0 1.1 2.2 1.0 0.2 2.0 4.1 4.0 0.2 2.1 5.1 3.1 URN IP 3.2 4.0	3 4 2 6 3 3 4 2 4 3 1 3 4 3 8 AP H 3 4 3 3	0 4 0 5 3 2 4 1 2 2 1 1 4 PE / 2	0 4 0 5 3 2 4 1 0 2 2 1 4 4 ARA ER 2	0 0 1 1 1 0 3 2 0 0 1 1 1 0 0 NCE	0 6 1 2 1 1 1 1 2 4 2 4 5 2 S 5 2 S 5 4 3 4 4 5 4 4 5 4 5 4 5 6 7 7 8 7 8 7 8 7 8 7 8 7 8 7 8 7 8 7 8	0 1 0 0 0 0 0 0 0 0 1 0 0 0 1 0 0 1 0 0 0 1 0 0 0 1 1 0 0 0 1 1 1 0 0 1	1.59 7.11 3.97 7.11 7.63 8.82 9.53 11.21 10.53 8.62 8.04 8.48 8.13 7.18 7.49 ERA 4.91 7.36 6.35	666 39 20 65 43 48 24 29 566 24 45 91 65 NP 566 62 76
2/26 3/4 3/8 3/14 3/19 3/25 4/2 4/4 4/11 5/6 5/12 5/19 5/25 2023 - Date 2/26 3/11 3/18	LIPSCOMB (W, 12-11) *at Jacksonville State (W, 6-3) GEORGIA TECH (W, 12-11 [2]) *at #3 Arkansas (L, 0-5) GEORGIA (L, 7-24 [8]) at #2 Florida (L, 8-17) *at UAB (L, 5-6) at Georgia Tech (L, 8-12 [10]) MISS STATE (W, 12-11) at #2 South Carolina (W, 9-5) #1 LSU (W, 8-6) at Ole Miss (W, 16-4 [8]) *MISSOURI (W, 7-2) *vs. Alabama (L, 4-7) ZACH CROTCHFI FRESHMAN YEAR Opp (Res.) INDIANA (L, 2-11) USC (T, 12-12) *LIPSCOMB (W.4-3) *SOUTHEASTERN (L, 3-8)			2.0 0.2 5.0 1.1 2.2 1.0 0.2 2.0 4.1 4.0 0.2 2.1 5.1 3.1 URN IP 3.2 4.0 5.0	3 4 2 6 3 3 4 2 4 3 1 3 4 3 8 AP H 3 4 3 3 5	0 4 0 5 3 2 4 1 2 2 1 1 4 PE / 2	0 4 0 5 3 2 4 1 0 2 2 1 1 4 ER 2 4 2	0 0 1 1 1 1 0 3 2 0 0 1 1 1 0 0 NCE BB	0 6 1 2 1 1 1 1 2 4 5 2 4 5 2 5 2 5 4 5 2 4 5 2 4 5 2 5 2	0 1 0 0 0 0 0 0 0 0 1 0 0 0 1 1 0 0 0 0	1.59 7.11 3.97 7.11 7.63 8.82 9.53 11.21 10.53 8.62 8.04 8.48 8.13 7.18 7.49 ERA 4.91 7.36 6.35 4.41	666 399 200 655 433 488 244 297 566 244 455 91 655 NP 566 622 766 828 80
2/26 3/4 3/8 3/14 3/19 3/25 4/2 4/4 4/11 4/23 5/6 5/12 5/19 5/25 2/19 2/26 3/5 3/11 3/18 3/25	LIPSCOMB (W, 12-11) *at Jacksonville State (W, 6-3) GEORGIA TECH (W, 12-11 [12]) *at #3 Arkansas (L, 0-5) GEORGIA (L, 7-24 [8]) at #2 Florida (L, 8-17) *at UAB (L, 5-6) at Georgia Tech (L, 8-12 [10]) MISS STATE (W, 12-11) at #2 South Carolina (W, 9-5) #1 LSU (W, 8-6) at Ole Miss (W, 16-4 [8]) *MISSOURI (W, 7-2) *vs. Alabama (L, 4-7) ZACH CROTCHFI FRESHMAN YEAR Opp (Res.) INDIANA (L, 2-11) USC (T, 12-12) *LIPSCOMB (W.4-3) *SOUTHEASTERN (L, 3-8) *at #3 Arkansas (L, 3-9) *GEORGIA (L, 7-24 [8])			2.0 0.2 5.0 1.1 2.2 1.0 0.2 2.0 4.1 4.0 0.2 2.1 5.1 3.1 URN 1P 3.2 4.0 5.0 4.0 4.0 4.0 2.1	3 4 2 6 3 3 4 2 4 3 1 3 4 3 8 AP H 3 4 3 3 5 6	0 4 0 5 3 3 2 4 1 2 2 2 1 1 4 PEA	0 4 0 5 3 2 4 1 0 2 2 1 1 4 ER 2 0 3 4	0 0 1 1 1 0 3 2 0 0 1 1 1 0 NCE BB 1 2 3 3 1 1	0 6 1 2 1 1 1 1 2 4 2 4 5 2 S 50 4 3 4 5 5 2	0 1 0 0 0 0 0 0 0 1 0 0 0 1 1 0 0 0 1 0 0 1 0 0 1 0 0 1 1 0 0 1 1 1 0 0 1	1.59 7.11 3.97 7.11 7.63 8.82 9.53 11.21 10.53 8.62 8.04 8.48 8.13 7.18 7.49 ERA 4.91 7.36 6.35 4.41 4.87 5.96	666 399 200 655 433 249 566 566 244 556 657 828 80 47
2/26 3/4 3/8 3/14 3/19 3/25 4/2 4/4 4/11 4/23 5/6 5/12 5/19 5/25 Date 2/19 2/26 3/5 3/5 3/11 3/18 3/25 4/1	LIPSCOMB (W, 12-11) *at Jacksonville State (W, 6-3) GEORGIA TECH (W, 12-11 [12]) *at #3 Arkansas (L, 0-5) GEORGIA (L, 7-24 [8]) at #2 Florida (L, 8-17) *at UAB (L, 5-6) at Georgia Tech (L, 8-12 [10]) MISS STATE (W, 12-11) at #2 South Carolina (W, 9-5) #1 LSU (W, 8-6) at Ole Miss (W, 16-4 [8]) *MISSOURI (W, 7-2) *vs. Alabama (L, 4-7) ZACH CROTCHFI FRESHMAN YEAR Opp (Res.) INDIANA (L, 2-11) USC (T, 12-12) *LIPSCOMB (W.4-3) *SOUTHEASTERN (L, 3-8) *at #3 Arkansas (L, 3-9) *GEORGIA (L, 7-24 [8]) at #2 Florida (L, 5-12)	W W L L ELT'S A L L L		2.0 0.2 5.0 1.1 2.2 1.0 0.2 2.0 4.1 4.0 0.2 2.1 5.1 3.1 URN 1P 3.2 4.0 4.0 4.0 4.0 4.0 4.0 4.0 4.0 4.0 4.0	3 4 2 6 3 3 4 2 4 3 1 3 4 3 8 AP H 3 4 3 3 5 6 5	0 4 0 5 3 3 2 4 1 2 2 2 1 1 4 PEA	0 4 0 5 3 2 4 1 0 2 2 1 1 4 ER 2 0 3 4 4 2 4 4 2 4 4 4 4 4 4 4 4 4 4 4 4 4	0 0 1 1 1 1 0 3 2 0 0 1 1 1 0 NCE BB 1 2 3 3 1 1 2	0 6 1 2 1 1 1 1 2 4 2 4 5 2 S 50 4 3 4 5 5 2 2	0 1 0 0 0 0 0 0 1 0 0 0 1 1 0 0 0 1 1 0 0 0 1 1 0 0 0 1 1 0 0 1	1.59 7.11 3.97 7.11 7.63 8.82 9.53 11.21 10.53 8.62 8.04 8.48 8.13 7.18 7.49 ERA 4.91 7.36 6.35 4.41 4.87 5.96 6.75	666 399 200 655 433 249 299 566 244 455 911 655 NP 566 828 800 477 600
2/26 3/4 3/8 3/14 3/19 3/25 4/2 4/4 4/13 4/29 5/6 5/19 5/25 2023 - Date 2/26 3/5 3/11 3/18 3/18 4/14 4/6	LIPSCOMB (W, 12-11) *at Jacksonville State (W, 6-3) GEORGIA TECH (W, 12-11 [12]) *at #3 Arkansas (L, 0-5) GEORGIA (L, 7-24 [8]) at #2 Florida (L, 8-17) *at UAB (L, 5-6) at Georgia Tech (L, 8-12 [10]) MISS STATE (W, 12-11) at #2 South Carolina (W, 9-5) #1 LSU (W, 8-6) at Ole Miss (W, 16-4 [8]) *MISSOURI (W, 7-2) *vs. Alabama (L, 4-7) ZACH CROTCHFI FRESHMAN YEAR Opp (Res.) INDIANA (L, 2-11) USC (T, 12-12) *LIPSCOMB (W, 4-3) *SOUTHEASTERN (L, 3-8) *at #3 Arkansas (L, 3-9) *GEORGIA (L, 7-24 [8]) at #2 Florida (L, 5-12) TEXAS A&M (L, 5-9)			2.0 0.2 5.0 1.1 2.2 1.0 0.2 2.0 4.1 4.0 0.2 2.1 5.1 3.2 4.0 4.0 4.0 4.0 4.0 4.0 2.1 1.0 1.0 1.0 1.0 1.0 1.0 1.0 1.0 1.0 1	3 4 2 6 3 3 4 2 4 3 1 3 4 3 8 AP H 3 4 3 3 5 6 5 1	0 4 0 5 3 3 2 4 1 2 2 2 1 1 4 PEA	0 4 0 5 3 2 4 1 0 2 2 1 1 4 ER 2 4 2 0 3 4 4 1	0 0 1 1 1 0 3 2 0 0 1 1 1 0 NCE BB 1 2 3 3 1 1 2 1 2	0 6 1 2 1 1 1 1 2 4 2 4 5 2 S 50 4 3 4 5 5 2 2 1	0 1 0 0 0 0 0 0 0 1 0 0 0 1 1 0 0 1 1 0 0 1 1 0 0 1	1.59 7.11 3.97 7.11 7.63 8.82 9.53 11.21 10.53 8.62 8.04 8.48 8.13 7.18 7.49 ERA 4.91 7.36 6.35 4.41 4.87 5.96 6.75 6.84	666 399 200 655 433 249 566 566 244 455 911 655 NP 566 227 666 828 800 477 600 150
2/26 3/4 3/8 3/14 3/19 3/25 4/2 4/4 4/11 4/29 5/6 5/12 5/19 5/25 2023 - Date 2/19 2/19 3/13 3/18 3/25 4/1 4/4/4 4/1	LIPSCOMB (W, 12-11) *at Jacksonville State (W, 6-3) GEORGIA TECH (W, 12-11 [12]) *at #3 Arkansas (L, 0-5) GEORGIA (L, 7-24 [8]) at #2 Florida (L, 8-17) *at UAB (L, 5-6) at Georgia Tech (L, 8-12 [10]) MISS STATE (W, 12-11) at #2 South Carolina (W, 9-5) #1 LSU (W, 8-6) at Ole Miss (W, 16-4 [8]) *MISSOURI (W, 7-2) *vs. Alabama (L, 4-7) ZACH CROTCHFI FRESHMAN YEAR Opp (Res.) INDIANA (L, 2-11) USC (T, 12-12) *LIPSCOMB (W.4-3) *SOUTHEASTERN (L, 3-8) *at #3 Arkansas (L, 3-9) *GEORGIA (L, 7-24 [8]) at #2 Florida (L, 5-12) TEXAS A&M (L, 5-9) TEXAS A&M (L, 6-12)			2.0 0.2 5.0 1.1 2.2 1.0 0.2 2.0 4.1 4.0 0.2 2.1 5.1 3.1 URN 1P 3.2 4.0 5.0 4.0 2.1 1.0 2.1 2.1 3.2 4.0 2.1 3.2 4.0 2.1 3.2 4.0 4.0 4.0 2.0 2.0 2.0 2.0 2.0 2.0 2.0 2.0 2.0 2	3 4 2 6 3 3 4 2 4 3 1 3 4 3 8 AP H 3 4 3 3 5 6 5 1 2	0 4 0 5 3 3 2 4 1 2 2 2 1 1 4 PE/ R 2 4 2 0 6 5 4 1 1	0 4 0 5 3 2 4 1 0 2 2 1 1 4 2 4 2 4 2 0 3 4 4 1 0 0 3 4 4 1 0 0 3 4 4 1 0 0 3 4 4 1 0 0 3 4 4 1 0 0 3 4 4 1 0 0 3 4 4 1 0 0 3 4 4 1 0 0 3 4 4 1 0 0 0 3 4 4 1 0 0 0 0 0 0 0 0 0 0 0 0 0 0 0 0 0	0 0 1 1 1 1 0 3 2 0 0 1 1 1 0 0 NCE BB 1 2 3 3 1 1 1 2 2 3 1 1 1 1 2 2 1 1 1 1	0 6 1 2 1 1 1 2 4 2 4 5 2 S 50 4 3 4 5 5 2 2 1 1	0 1 0 0 0 0 0 0 0 1 0 0 1 1 0 0 1 1 0 0 1 1 0 0 1 1 0 0 1 1 0 1 1 0 1 1 0 1 1 0 1 1 0 1 1 0 1 0 1 1 0 1 0 1 1 0 0 1 0 1 0 0 0 0 0 1 0	1.59 7.11 3.97 7.11 7.63 8.82 9.53 11.21 10.53 8.62 8.04 8.48 8.13 7.18 7.49 ERA 4.91 7.36 6.35 4.41 4.87 5.96 6.75 6.84 6.35	66 39 20 65 43 48 24 29 56 56 24 45 91 65 NP 56 82 80 47 60 15 34
2/26 3/4 3/8 3/14 3/19 3/25 4/2 4/4 4/13 4/29 5/6 5/12 5/19 5/25 2/196 3/5 3/11 3/18 3/25 4/1 4/6 4/7 4/15	LIPSCOMB (W, 12-11) *at Jacksonville State (W, 6-3) GEORGIA TECH (W, 12-11 [12]) *at #3 Arkansas (L, 0-5) GEORGIA (L, 7-24 [8]) at #2 Florida (L, 8-17) *at UAB (L, 5-6) at Georgia Tech (L, 8-12 [10]) MISS STATE (W, 12-11) at #2 South Carolina (W, 9-5) #1 LSU (W, 8-6) at Ole Miss (W, 16-4 [8]) *MISSOURI (W, 7-2) *vs. Alabama (L, 4-7) ZACH CROTCHFI FRESHMAN YEAR Opp (Res.) INDIANA (L, 2-11) USC (T, 12-12) *LIPSCOMB (W.4-3) *SOUTHEASTERN (L, 3-8) *at #3 Arkansas (L, 3-9) *GEORGIA (L, 7-24 [8]) at #2 Florida (L, 5-12) TEXAS A&M (L, 5-9) TEXAS A&M (L, 5-12) at Alabama (L, 2-4)	L L L L		2.0 0.2 5.0 1.1 2.2 0.2 2.0 4.1 4.0 0.2 2.1 5.1 3.1 URN 1P 3.2 4.0 5.0 4.0 2.1 2.2 2.1 2.1 3.2	3 4 2 6 3 3 4 2 4 3 1 3 4 3 8 AP H 3 4 3 3 5 6 5 1 2 2	0 4 0 5 3 3 2 4 1 2 2 2 1 1 4 4 PE/	0 4 0 5 3 2 4 1 0 2 2 1 1 4 ER 2 4 2 0 3 4 4 1 0 0 0 0 0 0 0 0 0 0 0 0 0 0 0 0 0	0 0 1 1 1 1 0 3 2 0 0 1 1 1 0 0 NCE BB 1 2 3 3 1 1 1 2 1 1 1 1 2 1 1 1 1 1 1 1	0 6 1 2 1 1 1 2 4 2 4 5 2 S 50 4 3 4 5 5 2 2 1 1 4	0 1 0 0 0 0 0 0 0 1 0 0 0 1 0 0 1 0 0 1 0 0 1 0 0 1 0 0 1 0 0 1 0 0 1 0 0 1 0	1.59 7.11 3.97 7.11 7.63 8.82 9.53 11.21 10.53 8.62 8.04 8.48 8.13 7.18 7.49 ERA 4.91 7.36 6.35 4.41 4.87 5.96 6.75 6.84 6.35 5.74	66 39 20 65 43 48 24 20 56 56 24 45 91 65 82 80 82 80 15 34 34
2/26 3/4 3/8 3/14 3/19 3/25 4/2 4/4 4/11 4/29 5/6 5/12 5/19 5/25 2023 - Date 2/19 2/26 3/11 3/18 3/25 4/1 4/6 4/11 4/6 4/11 4/15 4/18	LIPSCOMB (W, 12-11) *at Jacksonville State (W, 6-3) GEORGIA TECH (W, 12-11 [12]) *at #3 Arkansas (L, 0-5) GEORGIA (L, 7-24 [8]) at #2 Florida (L, 8-17) *at UAB (L, 5-6) at Georgia Tech (L, 8-12 [10]) MISS STATE (W, 12-11) at #2 South Carolina (W, 9-5) #1 LSU (W, 8-6) at Ole Miss (W, 16-4 [8]) *MISSOURI (W, 7-2) *vs. Alabama (L, 4-7) ZACH CROTCHFI FRESHMAN YEAR Opp (Res.) INDIANA (L, 2-11) USC (T, 12-12) *SOUTHEASTERN (L, 3-8) *at #3 Arkansas (L, 3-9) *GEORGIA (L, 7-24 [8]) at #2 Florida (L, 5-12) TEXAS AGM (L, 5-9) TEXAS AGM (L, 5-12) at Alabama (L, 2-4) *SAMFORD (W, 13-3 [8])			2.0 0.2 5.0 1.1 2.2 0.2 2.0 4.1 4.0 0.2 2.1 3.1 1P 3.2 4.0 5.0 4.0 2.1 2.2 1.0 3.2 4.0 5.0 4.0 4.0 4.0 5.0 4.0 4.0 4.0 4.0 4.0 4.0 4.0 4.0 4.0 4	3 4 2 6 3 3 4 2 4 3 1 3 4 3 8 AP H 3 4 3 3 5 6 5 1 2 2 0	0 4 0 5 3 3 2 4 1 2 2 2 1 1 4 PE	0 4 0 5 3 2 4 1 0 2 2 1 1 4 ER 2 4 2 0 3 4 4 1 0 0 0 0 0 0 0 0 0 0 0 0 0 0 0 0 0	0 0 1 1 1 1 0 3 2 0 0 1 1 1 1 0 0 MCE BB 1 2 3 3 1 1 1 2 1 2 1 1 2 1 2 1 1 2 1 2	0 6 1 2 1 1 1 2 4 2 4 5 2 2 5 5 5 2 2 1 1 4 3	0 1 0 0 0 0 0 0 0 1 0 0 1 0 0 1 1 0 0 1 1 0 0 0 1 1 0 0 0 1 0 0 1 0	1.59 7.11 3.97 7.11 3.97 7.11 10.53 8.82 9.53 11.21 10.53 8.64 8.48 8.13 7.18 7.49 ERA 4.91 7.36 6.35 4.41 4.87 5.96 6.75 6.84 6.35 5.74 5.57	66 39 20 65 43 48 24 20 56 24 45 91 65 82 80 47 60 15 34 34 29
2/26 3/4 3/8 3/14 3/19 3/25 4/2 4/4 4/13 4/29 5/6 5/12 5/19 5/25 2/196 3/5 3/11 3/18 3/25 4/1 4/6 4/7 4/15	LIPSCOMB (W, 12-11) *at Jacksonville State (W, 6-3) GEORGIA TECH (W, 12-11 [12]) *at #3 Arkansas (L, 0-5) GEORGIA (L, 7-24 [8]) at #2 Florida (L, 8-17) *at UAB (L, 5-6) at Georgia Tech (L, 8-12 [10]) MISS STATE (W, 12-11) at #2 South Carolina (W, 9-5) #1 LSU (W, 8-6) at Ole Miss (W, 16-4 [8]) *MISSOURI (W, 7-2) *vs. Alabama (L, 4-7) ZACH CROTCHFI FRESHMAN YEAR Opp (Res.) INDIANA (L, 2-11) USC (T, 12-12) *LIPSCOMB (W.4-3) *SOUTHEASTERN (L, 3-8) *at #3 Arkansas (L, 3-9) *GEORGIA (L, 7-24 [8]) at #2 Florida (L, 5-12) TEXAS A&M (L, 5-9) TEXAS A&M (L, 5-12) at Alabama (L, 2-4)	L L L L		2.0 0.2 5.0 1.1 2.2 0.2 2.0 4.1 4.0 0.2 2.1 5.1 3.1 URN 1P 3.2 4.0 5.0 4.0 2.1 2.2 2.1 2.1 3.2	3 4 2 6 3 3 4 2 4 3 1 3 4 3 8 AP H 3 4 3 3 5 6 5 1 2 2 0	0 4 0 5 3 3 2 4 1 2 2 2 1 1 4 4 PE/	0 4 0 5 3 2 4 1 0 2 2 1 1 4 ER 2 4 2 0 3 4 4 1 0 0 0 0 0 0 0 0 0 0 0 0 0 0 0 0 0	0 0 1 1 1 1 0 3 2 0 0 1 1 1 0 0 NCE BB 1 2 3 3 1 1 1 2 1 1 1 1 2 1 1 1 1 1 1 1	0 6 1 2 1 1 1 2 4 2 4 5 2 S 50 4 3 4 5 5 2 2 1 1 4	0 1 0 0 0 0 0 0 0 1 0 0 0 1 0 0 1 0 0 1 0 0 1 0 0 1 0 0 1 0 0 1 0 0 1 0 0 1 0	1.59 7.11 3.97 7.11 7.63 8.82 9.53 11.21 10.53 8.62 8.04 8.48 8.13 7.18 7.49 ERA 4.91 7.36 6.35 4.41 4.87 5.96 6.75 6.84 6.35 5.74	

2024 AUBURN BASEBALL GAME NOTES

*#1 LSU (W, 12-2 [8])

5/13 *at Ole Miss (W, 13-5) - - 2.0 1 0 0 0 0 0 4.18 20

2024 - REDSHIRT SENIOR YEAR

Date Opp (Res.) DEC OS IP H R ER BB SO HR ERA NP

2/18 EKU (W, 9-1) - 3.0 1 1 1 1 1 6 0 3.00 48

2/25 vs. #10 Virginia (L, 4-6) - 2.0 4.0 6 2 2 0 0 5 1 5.00 59

W - 5.0 5 2 1 2 4 1 4.37 90

CAMERON KESHOCK'S AUBURN APPEARANCES

				•	<u> </u>							
2023 -	- FRESHMAN YEAR											
Date	Opp (Res.)	DEC	QS	ΙP	Н	R	ER	BB	SO	HR	ERA	NP
3/1	FLORIDA A&M (W, 18-8)	-	-	0.0	2	4	4	1	0	0	99.00	10
3/11	SOUTHEASTERN (L, 7-8)	-	-	1.0	1	0	0	0	1	0	36.00	8
3/25	GEORGIA (L, 7-24 [8])	-	-	0.0	4	7	7	1	0	0	99.00	18
4/30	at #2 South Carolina (L, 7-8)	-	-	1.1	2	0	0	0	1	0	42.43	19
5/20	MISSOURI (W, 9-7)	-	-	0.2	1	1	1	0	1	0	36.00	13
2024	- SOPHMORE YEAR											
Date	Opp (Res.)	DEC	QS	ΙP	Н	R	ER	BB	SO	HR	ERA	NP
2/27	CAMEODD (M/ 12 2)			10	0	0	0	0	- 1	0	0.00	17

2/27 SAMFORD (W, 12-3) - - 1.0 0 0 0 0 1 0 0 0.00 12 KONNER KEPLINGER'S AUBURN APPEARANCES 2024 - FRESHMAN VEAD

2024 -	· FRESHMAN YEAR											
Date	Opp (Res.)	DEC	QS	ΙP	Н	R	ER	BB	50	HR	ERA	NP
2/24	vs. Wichita State (W, 19-8 [7])	-	-	0.2	4	3	3	0	0	0	40.50	19

CONNER McBRIDE'S AUBURN APPEARANCES

<u> 2024 - </u>	FRESHMAN YEAR											
Date	Opp (Res.)	DEC	QS	ΙP	Н	R	ER	BB	50	HR	ERA	NP
2/20	*UAB (W, 7-2)	-	-	3.2	2	1	1	2	4	0	2.45	59
2/27	*SAMFORD (W, 12-3)	W	-	5.0	2	1	1	0	5	0	2.08	63

HAYDEN MURPHY'S AUBURN APPEARANCES

	IIAIDENTION	57			<u> </u>		*****		_				
2023 -	FRESHMAN YEAR												
Date	Opp (Res.)	DEC	QS	ΙP	Н	R	ER	BB	50	HR	ERA	NP	
2/19	INDIANA (L, 2-11)	-	-	0.2	1	0	0	0	0	0	0.00	9	
2/26	USC (T, 12-12)	-	-	1.1	1	0	0	1	0	0	0.00	21	
3/5	LIPSCOMB (W.4-3)	-	-	1.2	3	1	1	0	0	0	2.45	28	
3/11	SOUTHEASTERN (L, 3-8)	-	-	0.2	1	0	0	0	0	0	2.08	12	
3/21	vs. South Alabama (W, 6-5)	-	-	2.0	3	2	2	1	0	1	4.26	32	
4/2	at #2 Florida (L, 8-17)	-	-	1.0	3	5	5	2	2	2	9.82	22	
4/7	TEXAS A&M (L, 6-12)	-	-	3.0	7	4	4	1	1	0	10.45	64	
4/16	at Alabama (L, 1-6)	-	-	0.2	1	1	1	1	2	0	10.64	18	
4/18	SAMFORD (W, 13-3 [8])	W	-	3.1	6	3	3	0	2	0	10.05	41	
4/23	*TROY (L, 7-8)	-	-	2.0	5	5	5	2	2	2	11.57	57	
5/5	#1 LSU (L, 0-3)	-	-	1.0	0	0	0	0	2	0	10.90	11	
5/13	at Ole Miss (W,13-5)	-	-	0.2	1	1	1	0	0	1	11.00	11	
<u> 2024 - </u>	SOPHOMORE YEAR												
Date	Onn (Doc.)	DEC	nς	ID	н	D	ED	RR	ςn	HВ	EDΛ	ND	

Date Opp (Res.) DEC QS IP H R ER BB SO HR ERA NP 2/20 UAB (W, 7-2) 0.1 1 0 0 1 0 0.00 6 2/24 vs. Wichita State (W, 19-8 [7]) 1.0 2 0 0 1 1 0 0.00 17 3/2 UCONN (L, 4-8) 1.0 2 0 0 0 1 0 0.00 18

2024 -	JUNIOR YEAR											
Date	Opp (Res.)	DEC	QS	ΙP	Н	R	ER	BB	50	HR	ERA	NP
2/18	*EKU (W, 9-1)	W	Χ	6.0	2	0	0	1	8	0	0.00	75
2/24	*vs. #10 Virginia (L, 4-6)	L	-	4.1	3	2	2	3	2	0	1.74	82
3/3	*UCONN (W, 8-2)	-	-	4.0	3	1	1	4	0	1	1.88	60

CARSON MYERS' AUBURN APPEARANCES

DREW NELSON'S AUBURN APPEARANCES

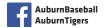
<u> 2023 - </u>	<u>FRESHMAN YEAR</u>												
Date	Opp (Res.)	DEC	QS	ΙP	Н	R	ER	BB	50	HR	ERA	NP	
2/19	*INDIANA (L, 2-11)	L	-	0.2	2	4	4	3	0	1	54.00	32	
2/26	USC (T, 12-12)	-	-	1.2	4	4	4	0	1	0	30.86	26	
3/11	SOUTHEASTERN (L, 7-8)	-	-	2.2	2	2	1	1	3	0	16.20	43	
3/17	at #3 Arkansas (L, 2-7)	-	-	1.2	0	0	0	1	5	0	12.15	30	
3/21	*vs. South Alabama (W, 6-5)	W	-	4.0	1	0	0	1	2	0	7.59	65	
3/28	*NORTH ALABAMA (W, 14-1 [7])	W	Χ	7.0	3	1	1	1	7	0	5.09	93	
4/2	at #2 Florida (L, 8-17)	L	-	1.0	1	3	3	3	1	0	6.27	29	
4/6	TEXAS A&M (L, 5-9)	-	-	0.2	1	0	0	0	1	0	6.05	9	
4/7	TEXAS A&M (L, 6-12)	-	-	2.1	0	0	0	3	2	0	5.40	39	
4/15	*at Alabama (L, 2-4)	L	-	1.0	2	3	3	3	1	0	6.35	38	
4/18	SAMFORD (W, 13-3 [8])	-	-	1.2	1	0	0	0	1	0	5.92	23	
4/22	MISS STATE (L, 10-11)	-	-	1.0	1	2	2	2	1	1	6.39	19	
4/23	TROY (L, 7-8)	-	-	0.2	1	1	1	1	0	0	6.58	14	
4/30	*at #2 South Carolina (L, 7-8)	-	-	0.0	1	1	1	0	0	0	6.92	3	
5/7	#1 LSU (W, 12-2 [8])	S	-	3.0	1	0	0	0	3	0	6.21	40	
5/13	at Ole Miss (W,13-5)	W	-	2.0	2	0	0	0	1	0	5.81	27	
5/20	*MISSOURI (W, 9-7)	-	-	0.2	1	3	3	1	2	1	6.54	27	
5/24	vs. Vanderbilt (L, 4-6)	-	-	1.0	2	0	0	0	1	0	6.34	19	

CAM TILLY'S AUBURN APPEARANCES

2024 -	FRESHMAN YEAR											
Date	Opp (Res.)	DEC	QS	ΙP	Н	R	ER	BB	50	HR	ERA	NP
2/16	EKU (W, 17-6 [7])	-	-	1.0	2	1	1	0	0	0	9.00	10
2/20	UAB (W, 7-2)	-	-	1.0	0	0	0	0	1	0	4.50	7
2/23	vs. #18 Iowa (W, 7-5)	W	-	2.0	1	0	0	0	3	0	2.25	29
3/3	UCONN (W, 8-2)	W	-	4.0	3	1	1	1	2	0	2.25	49

DYLAN WATTS'	AUBURN	APPEARANCES
--------------	--------	--------------------

2024 -	SOPHOMORE YEAR											
Date	Opp (Res.)	DEC	QS	ΙP	Н	R	ER	BB	50	HR	ERA	NP
2/20	UAB (W, 7-2)	-	-	1.0	2	1	1	1	0	0	9.00	16
2/27	SAMFORD (W, 12-3)	-	-	1.2	0	0	0	0	1	0	3.38	19







SUPERLATIVES AND MISCELLANEOUS NOTES

STARTS BY POSITION								
STARTING PITCHE	R							
Chase Allsup	3	3-0						
Joseph Gonzalez	3	2-1						
Carson Myers		2-1						
Conner McBride	3 2	2-0						
CATCUED								
CATCHER		0.1						
lke Irish	9 2	8-1						
Cale Stricklin	2	1-1						
FIRST BASE								
Cooper McMurray	11	9-2						
SECOND BASE								
Javon Hernandez	9 2	9-0						
Caden Green	2	0-2						
THIRD BASE								
Deric Fabian	9	7-2						
Caden Green	9 2	2-0						
caacii arccii	-	2 0						
SHORTSTOP								
Cooper Weiss	11	9-2						
LEFT FIELD								
Mason Maners	10	9-1						
Bobby Peirce	1	0-1						
,								
CENTER FIELD Chris Stanfield	- 11	9-2						
Chris Stanfield	11	9-2						
RIGHT FIELD								
Bobby Peirce	10	9-1						
lke Irish	1	0-1						
DESIGNATED HITT	ER							
Christian Hall	7	5-2						
Gavin Miller	2	2-0						
Cole Edwards	1	1-0						
lke Irish	1	1-0						
	•	. •						

2024 AUBURN & OPPONENT HIGHS								
TEAM BATTING	AUBURN	OPPONENT						
Runs in a game	19, vs. WSU [7] (2/24)	8, WSU [7] (2/24)						
Runs in an inning	5, two times	6, UConn [1st] (3/2-Gm 2)						
Most Hits in a game	12, vs. UConn (3/3)	12, UConn (3/2-Gm 2)						
Fewest Hits in a game	3, vs. UAB (2/20)	3, EKU (2/18)						
Hits in an inning	4, four times	5, WSU [5th] (2/24)						
2B in a game	3, three times	3, Virginia (2/25)						
3B in a game	2, two times	1, two times						
HR in a game	3, three times	2, two times						
SB in a game	6, vs. EKU (2/18)	6, UConn (3/2-Gm 2)						
LOB in a game	14, two times	10, three times						
K in a game	12, two times	14, EKU (2/18)						
BB in a game	16, vs. WSU (2/24)	7, UConn (3/3)						
_								
TEAM PITCHING	AUBURN	OPPONENT						
K in a game	14, vs. EKU (2/18)	12, two times						
BB in a game	7, vs. UConn (3/3)	16, WSU (2/24)						
Pitchers used	6, vs. UAB (2/20)	9, two times						
Total Quality Starts	2	1						
TEAM FIELDING	AUBURN	OPPONENT						
Errors in a game	2, vs. EKU (2/16)	3, EKU (2/16)						
DP turned in a game	3, vs. EKU (2/17)	1, four times						
IND. BATTING	AUBURN	OPPONENT						
Hits in a game	4, Irish vs. EKU (2/16)	3, four times						
Runs in a game	4, two times	2, five times						
2B in a game	1, 15 times	2, Sullivan [EKU] (2/17)						
3B in a game	1, six times	1, two times						
HR in a game	2, Irish vs. UConn (3/3)	1, eight times						
RBI in a game	6, McMurray vs. WSU (2/24)	3, two times						
XBH in a game	2, three times	2, Sullivan [EKU] (2/17)						
SB in a game	4, Weiss two times	3, Tammaro [UConn] (3/2-Gm 2						
BB in a game	4, Weiss vs. Samford (2/27)	3. two times						
HBP in a game	2, McMurray vs. UAB (2/20)	2, two times						
K in a game	4, Weiss vs. UConn (3/3)	3, five times						
Hitting Streak	9, Irish (2/18-pres)	3. four times						
Consec. G w/HR	2, two times	2, Malcolm [UConn] (3/2-3)						
•								
IND. PITCHING	AUBURN	44 B 4 1 F 2 4 1 1 1 1						
K by a starter	8, Myers vs. EKU (2/18)	11, Brecht [lowa] (2/23)						
K by a reliever	6, Herberholz vs. EKU (2/18)	6, Van Emon [Uconn] (3/2-Gm 2						
BB by a starter	4, Myers vs. UConn (3/3)	4, Brecht [lowa] (2/23)						
BB by a reliever 2, four times		4, Lawson [EKU] (2/16)						
IP by a starter	6.0, two times	6.0, Brecht [lowa] (2/23)						
IP by a reliever	4.0, Herberholz vs. UConn (3/2)	5.1, Van Emon [Uconn] (3/2-Gm 2						
MISCELLANEOUS	AUBURN							
Biggest comeback win	2, vs. Iowa (2/23)							
Biggest blown lead loss	1, vs. Virginia (2/25)							
I amanat manager after taken	44 4 4							

STARTS BY	ORDE	R
<u>LEADOFF</u>		
Cooper Weiss	7	5-2
Javon Hernandez	3	3-0
Mason Maners	1	1-0
ND SDOT		
2ND SPOT lke Irish	7	5-2
Mason Maners	3	3-0
Cooper Weiss	5 1	1-0
Cooper Weiss	'	10
3RD SPOT	7	
Bobby Peirce Ike Irish	4	5-2 4-0
ike irisii	4	4-0
CLEANUP		
Cooper McMurray	7	5-2
Bobby Peirce	4	4-0
5TH SPOT		
Deric Fabian	4	3-1
Cooper McMurray	4	4-0
Chris Stanfield	3	2-1
6TH SPOT		
Christian Hall	5	3-2
Chris Stanfield	5	5-0
Javon Hernandez	1	1-0
-TH CDOT		
7TH SPOT Chris Stanfield	3	2-1
Cooper Weiss	3	3-0
Mason Maners	2	2-0
Deric Fabian	1	0-1
Javon Hernandez	1	1-0
Gavin Miller	1	1-0
8TH SPOT		
Mason Maners	4	3-1
Christian Hall	2	2-0
Cole Edwards	1	1-0
Caden Green	1	0-1
Javon Hernandez	1	1-0
Gavin Miller	1	1-0
Cale Stricklin	1	1-0
9TH SPOT		
Deric Fabian	4	4-0
Caden Green	3	2-1
Javon Hernandez	3	3-0
Cale Stricklin	1	0-1

Largest crowd, Road Largest crowd, Neutral

Largest margin of victory

Largest margin of defeat

Longest game, Time (9 inn)

Longest game, Time

Longest game, Innings

Largest crowd, Home

4,403, vs. EKU (2/16)

4, vs. UConn (3/2 - Gm 2)

3:30, vs. WSU [7] (2/24)

3:25, vs. UConn (3/2 - Gm 2)

4,451, vs. WSU (2/24)

11, two times

9, nine times

Shortest game, Time (9 inn) 2:11, vs. UConn (3/2 - Gm 1)







PITCHING NOTES

2024 BULLPEN BY NUM	IBERS
Total App	31
Saves/Opp	2/2
IR/IRS	13/2
BA Against	.240
ERA	3.35

SAVE	S/OPP
John Armstrong	1/1
Christian Herberholz	1/1

INHERITED RUNNERS/SC	ORED
John Armstrong	3/0
Tanner Bauman	3/0
Zach Crotchfet	1/0
Hayden Murphy	3/1
Dylan Watts	3/1

1ST BATTER FACED/RE	TIRE
John Armstrong	4/3
Tanner Bauman	4/3
Will Cannon	3/2
Parker Carlson	2/2
Zach Crotchfelt	2/1
Griffin Graves	2/1
Christian Herberholz	3/1
Konner Keplinger	1/1
Cameron Keshock	1/1
Hayden Murphy	3/1
Cam Tilly	4/4
Dylan Watts	2/1

REL	IEF ERA
John Armstrong	0.00
Parker Carlson	0.00
Cameron Keshock	0.00
Hayden Murphy	0.00
Cam Tilly	2.25
Tanner Bauman	2.70
Dylan Watts	3.38
Griffin Graves	3.86
Christian Herberholz	5.00
Will Cannon	6.00
Zach Crotchfelt	6.75
Konner Keplinger	40.50

2024 Auburn Baseball Team Game-by-Game for Auburn (as of Mar 03, 2024) Pitching (All games)

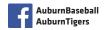
Date	Opponent	ip	h	Γ	er	bb	50	2b	3b	hr	wp	bk	hbp	dp	ibb	score	W -	SV	ега
Feb 16	EKU	7.0	7	6	4	0	6	1	0	2	1	0	0	1	0	17-6	1-0	0	5.14
Feb 17	EKU	9.0	4	1	0	6	9	2	0	0	1	0	2	3	0	6-1	2-0	0	2.25
Feb 18	EKU	9.0	3	1	1	2	14	0	1	0	0	0	0	0	0	9-1	3-0	1	1.80
Feb 20	UAB	9.0	6	2	2	3	11	0	0	0	0	0	1	0	0	7-2	4-0	1	1.85
Feb 23	vs Iowa	9.0	9	5	5	3	12	1	1	1	1	0	1	0	0	7-5	5-0	1	2.51
Feb 24	vs Wichita State	7.0	10	8	8	5	6	2	0	1	3	0	5	1	0	19-8	6-0	1	3.60
Feb 25	vs Virginia	9.0	11	6	6	3	8	3	0	0	1	0	2	0	0	4-6	6-1	1	3.97
Feb 27	SAMFORD	9.0	4	3	2	2	7	1	0	0	1	0	0	0	0	12-3	7-1	1	3.71
Mar 02	UCONN	9.0	6	1	1	3	8	2	0	1	1	0	1	2	0	8-1	8-1	2	3.39
Mar 02	UCONN	9.0	12	8	8	3	12	1	0	2	2	0	1	0	0	4-8	8-2	2	3.87
Mar 03	UCONN	9.0	7	2	2	7	3	1	0	1	0	0	0	2	0	8-2	9-2	2	3.69
Totals		95.0	79	43	39	37	96	14	2	8	11	0	13	9	0	101-43	9-2	2	3.69

AUBURN STARTING PITCHER BREAKDOWN

Starter	GS	Quality Starts	Run Support	RS/ Start	Auburn Record
Allsup	3	1	14	4.7	3-0
Gonzalez	3		19	6.3	2-1
Myers	3	1	13	4.3	2-1
McBride	2		13	6.5	2-0

Auburn Ov	erall Ran	kings	Auburn SEC-Only Rankings					
Category	Rank	No.	Category	Rank	No.			
ERA	7th	3.69	ERA					
Opp BA	10th	.228	Орр ВА					
Hits Allowed	8th	79	Hits Allowed					
Walks	5th	37	Walks					
Strikeouts	12th	96	Strikeouts					

	AUBURN PITCHING BREAKDOWN																				
	W-I	. ERA	IP	Н	R	ER	ВВ	K	HR	AVG		W-L	ERA	IP	Н	R	ER	ВВ	K	HR	AVG
STARTER	RS 5-1	4.05	46.2	36	24	21	21	39	6	.214	HOME	7-1	2.57	70.0	49	24	20	26	70	6	.197
RELIEVE	RS 4-1	3.35	48.1	43	19	18	16	57	2	.240	ROAD										
TOTALS																					







HITTING NOTES

2024 MULTI-HIT GAMES TEAM NOTES 2 3 4 5+ Total 2 1 1 -Deric Fabian 1 2 - -3 Mason Maners 2 1 - -3 Cooper McMurray 3 - - -3 Bobby Peirce 1 2 - -3 Cooper Weiss 2 1 - - Christian Hall 2 - - - Chris Stanfield 2 - - - -3 2

CAREER AUBUR	N N	1UL	TI-	ніт	GAMES
	2	3	4	5+	Total
Ike Irish	20	9	3	-	32
Bobby Peirce	18	10	1	1	30
Chris Stanfield	13	1	-	-	14
Cooper McMurray	8	2	-	-	10
Caden Green	7	-	-	-	7
Deric Fabian	1	2	-	-	3
Mason Maners	2	1	-	-	3
Cooper Weiss	2	1	-	-	3
Christian Hall	2	-	-	-	2
Gavin Miller	1	-	-	-	1
Carter Wright	1	-	-	-	1

202	4 N	1UL	<u>II-</u>	RBL	GAMES
	2	3	4	5+	Total
Deric Fabian	1	3	-	-	4
Cooper McMurray	1	2	-	1	4
Bobby Peirce	1	3	-	-	4
Christian Hall	2	1	-	-	3
lke Irish	1	-	2	-	3
Cooper Weiss	-	2	-	-	2
Javon Hernandez	1	-	-	-	1
Mason Maners	1	-	-	-	1
Chris Stanfield	-	-	1	-	1

CAREER AUBURN MULTI-RBI GAMES										
	2	3	4	5+	Total					
Cooper McMurray	8	6	1	3	18					
lke Irish	10	3	3	1	17					
Bobby Peirce	9	7	-	-	16					
Chris Stanfield	6	-	1	-	7					
Deric Fabian	1	3	-	-	4					
Caden Green	3	1	-	-	4					
Christian Hall	2	1	-	-	3					
Cooper Weiss	-	2	-	-	2					
Carter Wright	2	-	-	-	2					
Javon Hernandez	1	-	-	-	1					
Mason Maners	1	-	-	-	1					
Gavin Miller	1	-	-	-	1					

CAREE	R AUBI	JRN STARTS
C;	areer	Consec.
Bobby Peirce	96	48
lke Irish	69	69
Caden Green	52	-
Cooper McMurray	/ 52	45
Chris Stanfield	51	28
Cooper Weiss	11	11
Mason Maners	10	1
Deric Fabian	9	6
Javon Hernandez	9	1
Christian Hall	7	2
Carter Wright	7	-
Gavin Miller	6	-
Cale Stricklin	2	-
Cole Edwards	1	-

Auburn Ov	erall SEC R	lankings	Auburn SEC-Only Rankings			
Category	Rank	No.	Category	Rank	No.	
Avg.	11th	.276	Avg.			
Hits	13th	94	Hitc			

Auburn Ov	Auburn Overall SEC Rankings			Auburn SEC-Only Rankings					
Category	Category Rank No.		Category Rank No.		Category	Rank	No.		
Avg.	11th	.276	Avg.						
Hits	13th	94	Hits						
2B	T-13th	15	2B						
HR	T-5th	22	HR						
BB	4th	86	BB						

	2024 AUBURN HOME RUNS									
No.	Player (#)	Opponent (Date)	On	Outs	Inn.	Pitcher				
1	Chris Stanfield (1)	EKU (2/16)	2	2	1	Milburn (L)				
2	Ike Irish (1)	EKU (2/16)	0	2	4	Lawson (R)				
3	Cooper McMurray (1)	EKU (2/17)	1	2	3	Hall (L)				
4	Bobby Peirce (1)	EKU (2/17)	0	1	8	Walton (R)				
5	Christian Hall (1)	EKU (2/18)	1	1	2	Yates (R)				
6	Ike Irish (2)	UAB (2/20)	0	0	3	Shelton (R)				
7	Mason Maners (1)	lowa (2/23)	0	0	7	Whitlock (R)				
8	Bobby Peirce (2)	lowa (2/23)	1	2	7	Whitlock (R)				
9	Christian Hall (2)	lowa (2/23)	0	0	8	Voelker (R)				
10	Cooper McMurray (2)	Wichita State (2/24)	3	0	1	LaPour (R)				
11	Bobby Peirce (3)	Wichita State (2/24)	1	1	2	LaPour (R)				
12	Deric Fabian (1)	Virginia (2/25)	0	1	8	Tonas (L)				
13	Cooper McMurray (3)	Samford (2/27)	1	1	1	Malone (R)				
14	Christian Hall (3)	Samford (2/27)	2	1	3	Flood (R)				
15	Mason Maners (2)	Samford (2/27)	0	1	7	Manley (R)				
16	Cooper Weiss (1)	UConn (3/2 - Gm 1)	0	0	3	Coe (L)				
17	Bobby Peirce (4)	UConn (3/2 - Gm 1)	1	1	5	Ellisen (R)				
18	Ike Irish (3)	UConn (3/2 - Gm 2)	0	1	1	Cooke (R)				
19	Cooper McMurray (4)	UConn (3/2 - Gm 2)	1	1	1	Cooke (R)				
20	Deric Fabian (2)	UConn (3/3)	2	2	1	Quigley (R)				
21	Ike Irish (4)	UConn (3/3)	1	2	6	Carrea (R)				
22	Iko Irich (5)	IIConn (3/3)	1	2	Ω	Sullivan (D)				

AUBURN CAREER HOME RUN BREAKDOWN									
	1R	2R	3R	GS	Career	Home	Road	Last	
Fabian	1		1		2	1	1	3/3/24	
Green	1	1			2	1	1	4/2/23	
Hall	1	1	1		3	2	1	2/27/24	
Irish	7	3	1		11	8	3	3/3/24	
McMurray	6	7	3	2	18	13	5	3/2/24	
Maners	2				2	1	1	2/27/24	
Peirce	12	6	1		19	7	12	3/2/24	
Stanfield	1	2	1		4	2	2	2/16/24	
Weiss	1				1	1		3/2/24	

AUBU	IRN HITT	ING S	TREAKS
	Current	'24	Career
Cole Edwards	-	1	1
Deric Fabian	1	2	2
Caden Green	1	1	4
Christian Hall	-	2	2
J. Hernandez	2	2	2
lke Irish	9	9	10
Mason Maner	s 1	5	5
C. McMurray	2	4	7
Gavin Miller	1	1	2
Bobby Peirce	-	3	11
Chris Stanfiel	d 1	6	8
Cale Stricklin	-	1	1
Cooper Weiss	-	2	2
Carter Wright	1	-	2

AUBURN REA	CHED B	ASE S	<u>TREAKS</u>
	urrent	'24	Career
Cade Belyeu	2	2	2
Cole Edwards	-	1	1
Deric Fabian	3	3	3
Caden Green	2	2	11
Christian Hall	8	8	8
J. Hernandez	2	3	3
Ike Irish	9	9	25
Mason Maners	1	7	7
C. McMurray	23	11	23
Gavin Miller	1	3	4
Bobby Peirce	4	6	20
Chris Stanfield	2	6	15
Cale Stricklin	2	2	2
Cooper Weiss	-	10	10
Carter Wright	4	-	5

Cooper Weiss1
TOTAL5
SAC BUNTS
Player No.
Cooper Weiss4
Deric Fabian1
Javon Hernandez1
lke irish1
Chris Stanfield1
TOTAL 8

<u>Player</u>

Mason Maners..

BUNT HITS

No.

...4

	SAC FLIES
Plaver	
Chris Stanfield	2
Cooper Weiss	2
Cade Belyeu	1
Deric Fabian	1
Javon Hernandez	1
Cooper McMurray	1
TOTAL	8

	OUTFIELD ASSISTS
Plaver	No.
Bobby Peirce	3
Chris Stanfield	1
TOTAL	4

	PINCH HITS
Player	No.
Cole Edwards	1
TOTAL	1



	AUBURN 2023 GAME-BY-GAME STARTING LINEUPS													
DATE		1	<u>2</u>	3	A Daiwas	5	<u>6</u>	7	8 Miller	9	SP			
2/16 2/17	Eastern Kentucky Eastern Kentucky	Hernandez Hernandez	Maners Maners	Irish Irish	Peirce Peirce	McMurray McMurray	Stanfield Stanfield	Weiss Weiss	Miller Hall	Fabian Green	Allsup Gonzalez			
2/1/	Eastern Kentucky	Hernandez	Maners	Irish	Peirce	McMurray	Stanfield	Weiss	Hall	Fabian	Myers			
2/10	UAB	Maners	Weiss	Irish	Peirce	McMurray	Stanfield	Miller	Hernandez	Fabian	McBride			
2/23	vs. Iowa	Weiss	Irish	Peirce	McMurray	Stanfield	Hall	Hernandez	Maners	Green	Allsup			
2/24	vs. Wichita State	Weiss	Irish	Peirce	McMurray	Stanfield	Hernandez	Maners	Stricklin	Fabian	Gonzalez			
2/25	vs. Virginia	Weiss	Irish	Peirce	McMurray	Stanfield	Hall	Fabian	Maners	Green	Myers			
2/27	Samford	Weiss	Irish	Peirce	McMurray	Fabian	Hall	Stanfield	Maners	Hernandez	McBride			
3/2	UConn	Weiss	Irish	Peirce	McMurray	Fabian	Stanfield	Maners	Edwards	Hernandez	Allsup			
3/2	UConn	Weiss	Irish	Peirce	McMurray	Fabian	Hall	Stanfield	Green	Stricklin	Gonzalez			
3/3	UConn	Weiss	Irish	Peirce	McMurray	Fabian	Hall	Stanfield	Maners	Hernandez	Myers			
3/5	Air Force													
3/6	Air Force													
3/8	Austin Peay													
3/9	Austin Peay													
3/10	Austin Peay													
3/12	vs. Troy													
3/15	at Vanderbilt*													
3/16	at Vanderbilt* at Vanderbilt*													
3/17 3/19	vs. South Alabama													
3/19	Arkansas*													
3/21	Arkansas*													
3/23	Arkansas*													
3/26	Jacksonville State													
3/28	at Texas A&M*													
3/29	at Texas A&M*													
3/30	at Texas A&M*													
4/2	at UAB													
4/5	Tennessee*													
4/6	Tennessee*													
4/7	Tennessee*													
4/9	Alabama State													
4/11	Kentucky*													
4/12	Kentucky*													
4/13	Kentucky*													
4/16	Georgia Tech													
4/19	at Mississippi State*													
4/20	at Mississippi State*													
4/21 4/23	at Mississippi State* Florida A&M*													
4/26	at LSU*													
4/27	at LSU*													
4/28	at LSU*													
5/3	Ole Miss*													
5/4	Ole Miss*													
5/5	Ole Miss*													
5/7	at Georgia Tech													
5/10	at Missouri*													
5/11	at Missouri*													
5/12	at Missouri*													
5/14	vs. Samford													
5/16	Alabama*													
5/17	Alabama*													
5/18	Alabama*													
* 6=														

* - SEC Game

- SEC Tournament

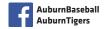




									GAOD	OKINDAJLI	JALL 😈
			AU	BURN 202	3 GAME-BY	-GAME ST	ARTERS				
DATE	OPP	SP	С	1B	2B	3B	SS	LF	CF	RF	DH
2/16	Eastern Kentucky	Allsup	Irish	McMurray	Hernandez	Fabian	Weiss	Maners	Stanfield	Peirce	Miller
2/17	Eastern Kentucky	Gonzalez	Irish	McMurray	Hernadez	Green	Weiss	Maners	Stanfeld	Peirce	Hall
2/18	Eastern Kentucky	Myers	Irish	McMurray	Hernadez	Fabian	Weiss	Maners	Stanfield	Peirce	Hall
2/20	UAB	McBride	Irish	McMurray	Hernadez	Fabian	Weiss	Maners	Stanfield	Perice	Miller
2/23	vs. lowa	Allsup	Irish	McMurray	Hernadez	Green	Weiss	Maners	Stanfield	Perice	Hall
2/24	vs. Wichita State	Gonzalez	Stricklin	McMurray	Hernadez	Fabian	Weiss	Maners	Stanfield	Perice	Irish
2/25	vs. Virginia	Myers	Irish	McMurray	Green	Fabian	Weiss	Maners	Stanfield	Perice	Hall
2/27	Samford	McBride	Irish	McMurray	Hernadez	Fabian	Weiss	Maners	Stanfield	Peirce	Hall
3/2	UConn	Allsup	Irish	McMurray	Hernandez	Fabian	Weiss	Maners	Stanfield	Peirce	Edwards
3/2	UConn	Gonzalez	Stricklin	McMurray	Green	Fabian	Weiss	Peirce	Stanfield	Irish	Hall
3/3	UConn	Myers	Irish	McMurray	Hernandez	Fabian	Weiss	Maners	Stanfield	Peirce	Hall
3/5	Air Force										
3/6	Air Force										
3/8	Austin Peay										
3/9	Austin Peay										
3/10	Austin Peay										
3/12	vs. Troy										
3/15	at Vanderbilt*										
3/16	at Vanderbilt*										
3/17	at Vanderbilt*										
3/19	vs. South Alabama										
3/21	Arkansas*										
3/22	Arkansas*										
3/23	Arkansas*										
3/26	Jacksonville State										
3/28	at Texas A&M*										
3/29	at Texas A&M*										
3/30	at Texas A&M*										
4/2	at UAB										
4/5	Tennessee*										
4/6	Tennessee*										
4/7	Tennessee*										
4/9	Alabama State										
4/11	Kentucky*										
4/12	Kentucky*										
4/13	Kentucky*										
4/16	Georgia Tech										
4/19	at Mississippi State*										
4/20	at Mississippi State*										
4/21	at Mississippi State*										
4/23	Florida A&M*										
4/26	at LSU*										
4/27	at LSU*										
4/28	at LSU*										
5/3	Ole Miss*										
5/4	Ole Miss*										
5/5	Ole Miss*										
5/7	at Georgia Tech										
5/10	at Missouri*										
5/11	at Missouri*										
5/12	at Missouri*										
5/14	vs. Samford										
5/16	Alabama*										
5/17	Alabama*										
5/18	Alabama*										
* - SFI	C Game										

* - SEC Game

- SEC Tournament







2024 OVERALL STATS



2024 Auburn Baseball Overall Statistics for Auburn (as of Mar 03, 2024) (All games Sorted by Batting avg)



Record: 9-2 Home: 7-1 Away: 0-0 Neutral: 2-1 SEC: 0-0


Player	avg	gp-gs	ab	r	h	2b	3b	hr	rbi	tb	slg%	bb	hp	so g	Jdp	ob%	sf	sh	sb-att	ро	а	е	fld%
18 Irish, Ike	.370	11-11	46	16	17	2	1	5	16	36	.783	8	0	9	0	.463	0	1	1-1	76	5	1	.988
21 Maners, Mason	.324	11-10	37	11	12	2	1	2	5	22	.595	7	1	11	1	.444	0	0	4-4	16	0	0	1.000
27 Peirce, Bobby	.295	11-11	44	16	13	1	2	4	14	30	.682	6	3	14	1	.415	0	0	1-2	32	3	0	1.000
26 McMurray, Cooper	.294	11-11	34	13	10	1	0	4	14	23	.676	10	4	10	0	.490	1	0	0-0	86	3	1	.989
7 Fabian, Deric	.290	10-9	31	5	9	1	0	2	14	16	.516	8	0	3	1	.425	1	1	3-3	5	25	2	.938
3 Stanfield, Chris	.286	11-11	35	8	10	3	1	1	6	18	.514	8	1	6	0	.413	2	1	3-3	18	1	1	.950
19 Hall, Christian	.286	8-7	21	4	6	1	0	3	7	16	.762	8	0	4	0	.483	0	0	0-0	0	0	0	.000
2 Weiss, Cooper	.265	11-11	34	12	9	3	0	1	9	15	.441	12	3	9	0	.471	2	4	12-13	8	26	0	1.000
5 Hernandez, Javon	.111	10-9	27	6	3	0	1	0	4	5	.185	9	0	2	1	.324	1	1	3-3	15	21	2	.947
6 Stricklin, Cale	.333	2-2	3	2	1	0	0	0	0	1	.333	4	0	0	0	.714	0	0	0-0	15	1	0	1.000
11 Miller, Gavin	.200	7-2	10	4	2	1	0	0	1	3	.300	5	0	1	0	.467	0	0	0-0	5	0	0	1.000
16 Edwards, Cole	.200	3-1	5	0	1	0	0	0	0	1	.200	0	0	1	0	.200	0	0	0-0	0	0	0	.000
1 Green, Caden	.125	6-4	8	2	1	0	0	0	0	1	.125	1	1	3	0	.300	0	0	0-0	3	4	0	1.000
10 Freeman, Kaleb	.000	3-0	3	0	0	0	0	0	0	0	.000	0	0	1	0	.000	0	0	0-0	0	0	0	.000
14 Belyeu, Cade	.000	7-0	1	1	0	0	0	0	1	0	.000	0	2	1	0	.500	1	0	0-1	0	0	0	.000
4 Wright, Carter	.000	2-0	1	0	0	0	0	0	0	0	.000	0	0	0	0	.000	0	0	0-0	4	1	0	1.000
52 Robertson, Sam	.000	2-0	0	1	0	0	0	0	0	0	.000	0	0	0	0	.000	0	0	2-2	0	0	0	.000
Totals	.276	11	340	101	94	15	6	22	91	187	.550	86	15	75	4	.434	8	8	29-32	285	103	7	.982
Opponents	.228	11	347	43	79	14	2	8	41	121	.349	37	13	96	7	.321	5	6	18-18	262	79	13	.963

LOB - Team (94), Opp (80). DPs turned - Team (9), Opp (4). IBB - Team (1), Hall, C. 1. Picked off - Stanfield, C 1.

(All games Sorted by Earned run avg)

Player	era	w-I	app gs	cq	sho	sv	ip	h	r	er	bb	so	2b	3b	hr I	b/avg	wp	hp	bk s	fa s	ha
24 Myers, Carson	1.88	1-0	3 3	0	0/0	0	14.1	8	3	3	8	10	1	0	1	.167	0	2	0	1	0
38 McBride, Conner	2.08	1-0	2 2	0	0/0	0	8.2	4	2	2	2	9	1	0	0	.143	1	1	0	1	1
46 Allsup, Chase	4.50	1-0	3 3	0	0/0	0	14.0	16	9	7	5	16	4	1	3	.286	2	1	0	1	1
29 Herberholz, Christia	5.00	0-1	3 0	0	0/0	1	9.0	11	5	5	1	15	2	1	1	.297	3	0	0	0	2
45 Gonzalez, Joseph	8.38	2-1	3 3	0	0/0	0	9.2	8	10	9	6	4	3	0	2	.222	0	4	0	0	0
41 Armstrong, John	0.00	0-0	4 0	0	0/0	1	8.0	1	0	0	3	7	0	0	0	.043	0	1	0	0	0
22 Murphy, Hayden	0.00	0-0	3 0	0	0/0	0	2.1	4	0	0	1	3	0	0	0	.444	0	1	0	0	1
23 Carlson, Parker	0.00	0-0	2 0	0	0/0	0	2.0	1	0	0	1	1	0	0	0	.143	0	0	0	0	0
47 Keshock, Cameron	0.00	0-0	1 0	0	0/0	0	1.0	0	0	0	0	1	0	0	0	.000	0	0	0	0	0
40 Tilly, Cam	2.25	2-0	4 0	0	0/0	0	8.0	6	2	2	1	6	0	0	0	.207	1	0	0	0	0
25 Bauman, Tanner	2.70	1-0	4 0	0	0/0	0	6.2	4	2	2	1	10	1	0	0	.174	0	0	0	0	1
20 Watts, Dylan	3.38	0-0	2 0	0	0/0	0	2.2	2	1	1	1	1	0	0	0	.222	0	0	0	1	0
32 Graves, Griffin	3.86	1-0	2 0	0	0/0	0	2.1	2	2	1	2	2	0	0	0	.222	0	0	0	1	0
33 Cannon, Will	6.00	0-0	3 0	0	0/0	0	3.0	3	2	2	3	6	0	0	1	.250	1	1	0	0	0
77 Crotchfelt, Zach	6.75	0-0	2 0	0	0/0	0	2.2	5	2	2	2	5	0	0	0	.385	2	1	0	0	0
53 Keplinger, Konner	40.50	0-0	1 0	0	0/0	0	0.2	4	3	3	0	0	2	0	0	.800	1	1	0	0	0
Totals	3.69	9-2	11 11	0	0/0	2	95.0	79	43	39	37	96	14	2	8	.228	11	13	0	5	6
Opponents	9.48	2-9	11 11	0	0/0	2	87.1	94	101	92	86	75	15	6	22	.276	8	15	5	8	8

PB - Team (2), Irish, I. 2. Pickoffs - Team (0), Opp (1). SBA/ATT - Irish, I. (10-10), Stricklin, C (6-6), Myers, C. (5-5), Gonzalez, J. (4-4), Crotchfelt, Z (2-2), McBride, C. (2-2), Wright, C. (2-2), Allsup, C. (2-2), Carlson, P. (1-1), Murphy, H. (1-1), Bauman, T. (1-1).







2024 GAME SUMMARY



2024 Auburn Baseball Games Summary for Auburn (as of Mar 03, 2024) (All games)



Score by innings	1	2	3	4	5	6	7	8	9	Total
Auburn	20	9	19	8	6	15	13	11	0	101
Opponents	8	10	2	2	8	4	4	2	3	43

	Non-C Hor Aw No D Nig vs Lo	Over onferent onferent ay gam eutral s ay gam aht gam eft start	rall ace ace ees ite es es ter	9-2 0-0 9-2 7-1 0-0 2-1 5-2 4-0 4-1			After 	6 leadi traili ti 7 leadi ti 8 leadi traili ti	ng ed ng ng ed ng ng	8-0 1-2 0-0 7-0 0-2 0-0 7-0 0-2 0-0
	1-Ř 2-R 5+R	iht stari un gam un gam un gam ra innin	ies ies ies	5-1 0-0 1-1 8-0 0-0			1 2+ h	ome ru home r ome ru	un ns	0-0 2-1 7-1
		Shutou 0-2 ru 3-5 ru 6-9 ru	ns ns ns	0-0 0-0 0-2 6-0			1 Mad	ome ru home r 2+ H e 0 erro	un Rs ors	4-1 4-0 1-1 4-1
	Opponent		ns	3-0 5-0				1 err 2+ errc	ors	4-1 1-0
		. 3-5 ru . 6-9 ru 10+ ru	ns	2-0 2-2 0-0				e 0 erro 1 err 2+ erro	or	2-0 4-2 3-0
:	_		lst rst	6-1 2-1 6-0 3-2			-hit by	oppone oppone s are ti	nt	7-0 2-2 0-0
Record wh Runs 0 W-L 0-	1	scores 2 0-0	3 0-0	4 0-2	5 0-0	6 1-0	7 2-0	8 2-0	9 1-0	10+ 3-0
Record when Runs 0 W-L 0-	1	2 2 2-0	ores: 3 1-0	4 0-0	5 1-0	6 1-1	7 0-0	8 1-1	9 0-0	10+ 0-0
Record wh Inn. 1 W-L 5-	2	n g afte 3 8-0	r: 4 8-1	5 8-0	6 8-0	7 7-0	8 7-0			
Record wh Inn. 1 W-L 1-	. 2	ng afte 3 1-1	r : 4 1-1	5 1-1	6 1-2	7 0-2	8 0-2			
Record wh Inn. 1 W-L 3-	2	fter: 3 0-1	4 0-0	5 0-1	6 0-0	7 0-0	8 0-0			
Current wir										

Longest winning streak: 6 Longest losing streak: 1

Home attendance : 32241 (8 dates avg = 4030) Away attendance : 11209 (3 dates avg = 3736) Total attendance: 43450 (11 dates avg = 3950)







LAST FIVE STATS



2024 Auburn Baseball Overall Statistics for Auburn (as of Mar 05, 2024) (Last Five Sorted by Batting avg)



Record: 3-2 Home: 3-1 Away: 0-0 Neutral: 0-1 SEC: 0-0


Player	avg	gp-gs	ab	r	h	2b	3b	hr	rbi	tb	slg%	bb	hp	so	gdp	ob%	sf	sh	sb-att	ро	а	e fld%
18 Irish, Ike	.450	5-5	20	6	9	1	0	3	7	19	.950	4	0	2	0	.542	0	1	1-1	24	3	0 1.000
21 Maners, Mason	.412	5-4	17	4	7	0	0	1	4	10	.588	0	0	4	1	.412	0	0	3-3	9	0	0 1.000
26 McMurray, Cooper	.400	5-5	15	6	6	1	0	2	6	13	.867	4	2	4	0	.545	1	0	0-0	46	2	0 1.000
7 Fabian, Deric	.278	5-5	18	3	5	0	0	2	5	11	.611	3	0	2	1	.364	1	0	0-0	3	16	1 .950
19 Hall, Christian	.231	5-4	13	1	3	1	0	1	3	7	.538	4	0	3	0	.412	0	0	0-0	0	0	0 .000
27 Peirce, Bobby	.227	5-5	22	5	5	1	1	1	5	11	.500	2	0	8	1	.292	0	0	1-1	20	2	0 1.000
2 Weiss, Cooper	.214	5-5	14	7	3	0	0	1	3	6	.429	5	2	7	0	.455	1	3	6-6	2	10	0 1.000
5 Hernandez, Javon	.200	4-3	10	1	2	0	1	0	0	4	.400	0	0	1	1	.200	0	0	0-0	4	6	2 .833
3 Stanfield, Chris	.188	5-5	16	1	3	0	0	0	0	3	.188	2	1	2	0	.316	0	1	1-1	10	0	0 1.000
1 Green, Caden	.250	4-2	4	1	1	0	0	0	0	1	.250	1	0	1	0	.400	0	0	0-0	1	2	0 1.000
11 Miller, Gavin	.200	4-0	5	1	1	1	0	0	0	2	.400	0	0	0	0	.200	0	0	0-0	2	0	0 1.000
16 Edwards, Cole	.200	3-1	5	0	1	0	0	0	0	1	.200	0	0	1	0	.200	0	0	0-0	0	0	0 .000
10 Freeman, Kaleb	.000	2-0	2	0	0	0	0	0	0	0	.000	0	0	1	0	.000	0	0	0-0	0	0	0 .000
6 Stricklin, Cale	.000	1-1	1	0	0	0	0	0	0	0	.000	1	0	0	0	.500	0	0	0-0	8	1	0 1.000
4 Wright, Carter	.000	2-0	1	0	0	0	0	0	0	0	.000	0	0	0	0	.000	0	0	0-0	4	1	0 1.000
14 Belyeu, Cade	.000	3-0	0	0	0	0	0	0	0	0	.000	0	2	0	0	1.000	0	0	0-1	0	0	0 .000
52 Robertson, Sam	.000	1-0	0	0	0	0	0	0	0	0	.000	0	0	0	0	.000	0	0	0-0	0	0	0 .000
Totals	.282	5	163	36	46	5	2	11	33	88	.540	26	7	36	4	.397	3	5	12-13	135	50	3 .984
Opponents	.242	5	165	20	40	8	0	4	20	60	.364	18	4	38	3	.325	4	4	10-10	126	36	6 .964

LOB - Team (42), Opp (40). DPs turned - Team (4), Opp (4).

(Last Five Sorted by Earned run avg)

Player	era	w-l	app gs	cg	sho	sv	ip	h	r	er	bb	so	2b	3b	hr	b/avg	wp	hp	bk s	sfa s	sha
46 Allsup, Chase	1.50	1-0	1 1	0	0/0	0	6.0	6	1	1	2	6	2	0	1	.261	1	0	0	0	0
38 McBride, Conner	1.80	1-0	1 1	0	0/0	0	5.0	2	1	1	0	5	1	0	0	.125	1	0	0	1	0
40 Tilly, Cam	2.25	1-0	1 0	0	0/0	0	4.0	3	1	1	1	2	0	0	0	.200	0	0	0	0	0
24 Myers, Carson	3.24	0-0	2 2	0	0/0	0	8.1	6	3	3	7	2	1	0	1	.214	0	2	0	1	0
25 Bauman, Tanner	4.15	0-0	2 0	0	0/0	0	4.1	4	2	2	1	6	1	0	0	.250	0	0	0	0	1
29 Herberholz, Christia	6.00	0-1	2 0	0	0/0	0	6.0	10	4	4	0	9	2	0	1	.370	3	0	0	0	2
41 Armstrong, John	0.00	0-0	2 0	0	0/0	1	3.2	0	0	0	1	3	0	0	0	.000	0	1	0	0	0
23 Carlson, Parker	0.00	0-0	2 0	0	0/0	0	2.0	1	0	0	1	1	0	0	0	.143	0	0	0	0	0
20 Watts, Dylan	0.00	0-0	1 0	0	0/0	0	1.2	0	0	0	0	1	0	0	0	.000	0	0	0	1	0
47 Keshock, Cameron	0.00	0-0	1 0	0	0/0	0	1.0	0	0	0	0	1	0	0	0	.000	0	0	0	0	0
33 Cannon, Will	0.00	0-0	1 0	0	0/0	0	1.0	1	0	0	2	1	0	0	0	.250	0	0	0	0	0
22 Murphy, Hayden	0.00	0-0	1 0	0	0/0	0	1.0	2	0	0	0	1	0	0	0	.500	0	0	0	0	1
32 Graves, Griffin	27.00	0-0	1 0	0	0/0	0	0.1	1	2	1	2	0	0	0	0	.500	0	0	0	1	0
45 Gonzalez, Joseph	81.00	0-1	1 1	0	0/0	0	0.2	4	6	6	1	0	1	0	1	.667	0	1	0	0	0
Totals	3.80	3-2	5 5	0	0/0	1	45.0	40	20	19	18	38	8	0	4	.242	5	4	0	4	4
Opponents	6.64	2-3	5 5	0	0/0	2	42.0	46	36	31	26	36	5	2	11	.282	2	7	0	3	5

PB - Team (2), Irish, I. 2. SBA/ATT - Stricklin, C (4-4), Irish, I. (4-4), Myers, C. (4-4), Gonzalez, J. (3-3), Wright, C. (2-2), Bauman, T. (1-1), Carlson, P. (1-1), Murphy, H. (1-1).







TV/RADIO ROSTER



1 CADEN GREEN



2 COOPER WEISS



3 CHRIS STANFIELD



4 CARTER WRIGHT



5 JAVON HERNANDEZ



6 CALE STRICKLIN



7 DERIC FABIAN




8 ERIC GUEVARA



10 KALEB FREEMAN



11 GAVIN MILLER



12 DREW NELSON



13 BEN SCHORR



14 CADE BELYEU



16 COLE EDWARDS



18 IKE IRISH



19 CHRISTIAN HALL



20 DYLAN WATTS



21 MASON MANERS



22 HAYDEN MURPHY



23 PARKER CARLSON



24 CARSON MYERS



25 TANNER BAUMAN




26 COOPER MCMURRAY



27 BOBBY PEIRCE



29 CHRISTIAN HERBERHOLZ



32 GRIFFIN GRAVES



33 WILL CANNON



38 CONNER MCBRIDE



40 CAM TILLY



41 JOHN ARMSTRONG



43 ALEX PETROVIC



45 JOSEPH GONZALEZ



46 CHASE ALLSUP



47 CAMERON KESHOCK



49 DREW SOFIELD



51 TY MAULDIN



52 SAM ROBERTSON



53 KONNER KEPLINGER



54 KONNER COPELAND



77 ZACH CROTCHFELT



30 BUTCH THOMPSON





39 GABE GROSS



17 EVERETT TEAFORD

