

2024 AUBURN BASEBALL

AUBURN ATHLETICS COMMUNICATIONS: 392 SOUTH DONAHUE DRIVE || AUBURN, AL 36849 || AUBURNTIGERS.COM || @AUBURN_BASEBALL

20	24 SCH	EDULE	
Day	Date	Opponent	Time/Result
FRI	FEB. 16	EASTERN KENTUCKY	W, 17-6 (7)
SAT	FEB. 17	EASTERN KENTUCKY	W, 6-1
SUN	FEB. 18	EASTERN KENTUCKY	W, 9-1
TUE Fri	FEB. 20 Feb 23	VS. #18 lowa	W, 7-2 W, 7-5
Sat	Feb. 24	vs. Wichita State	W, 19-8 (7)
Sun	Feb. 25	vs. #10 Virginia	L, 4-6
TUE	FEB. 27	SAMFORD	W, 12-3
SAT	MAR. 2	UCONN	W, 8-1
SAT	MAR. 2	UCONN	L, 4-8
SUN TUE	MAR. 3 MAR. 5	UCONN AIR FORCE	W, 8-2 CANCELED
WED	MAR. 5	AIR FORCE	W, 8-4
FRI	MAR. 8	AUSTIN PEAY	W, 7-6
SAT	MAR. 9	AUSTIN PEAY	L, 6-15
SUN	MAR. 10	AUSTIN PEAY	W, 24-5 (7)
Tue	Mar. 12	vs. Troy	W, 8-2
Fri	Mar. 15 Mar. 16	at #8 Vanderbilt* at #8 Vanderbilt*	L, 1-11 (8) L, 5-13
Sat Sun	Mar. 15 Mar. 17	at #8 Vanderbilt*	L, 5-13 L, 6-9
Tue	Mar. 19	vs. South Alabama	W, 2-1
THU	MAR. 21	#1 ARKANSAS*	L, 0-1
FRI	MAR. 22	#1 ARKANSAS*	L, 5-6
SAT	MAR. 23	#1 ARKANSAS*	W, 8-6
TUE Thu	MAR. 26	JACKSONVILLE STATE	W, 13-3 (7)
i nu Fri	Mar. 28 Mar. 29	at #4 Texas A&M* at #4 Texas A&M*	L, 7-9 L, 8-12
Sat	Mar. 30	at #4 Texas AGM*	L, 9-10 (12)
Wed	Apr. 3	at UAB	6 p.m.
FRI	APR. 5	#4 TENNESSEE*	6 P.M.
SAT	APR. 6	#4 TENNESSEE*	3:30 P.M.
SUN	APR. 7	#4 TENNESSEE*	1 P.M.
TUE THU	APR. 9 APR. 11	ALABAMA STATE KENTUCKY*	6 P.M. 6:30 P.M.
FRI	APR. 12	KENTUCKY*	6 P.M.
SAT	APR. 13	KENTUCKY*	2 P.M.
TUE	APR. 16	GEORGIA TECH	6 P.M.
Fri	Apr. 19	at Mississippi State*	6 p.m.
Sat	Apr. 20	at Mississippi State*	5 p.m.
Sun TUE	Apr. 21 APR. 23	at Mississippi State* FLORIDA A&M	1 p.m. 3 P.M.
Fri	Apr. 26	at LSU*	6:30 p.m.
Sat	Apr. 27	at LSU*	6 p.m.
Sun	Apr. 28	at LSU*	1 p.m.
FRI	MAY ₃	OLE MISS*	6 P.M.
SAT	MAY 4	OLE MISS*	7 P.M.
SUN	MAY 5	OLE MISS*	3 P.M.
Tue	May 7	at Georgia Tech at Missouri*	5 p.m.
Fri Sat	May 10	at Missouri*	6 p.m.
Sun	May 11 May 12	at Missouri*	3 p.m. 1 p.m.
Tue	May 14	vs. Samford	6 p.m.
THU	MAY 16	ALABAMA*	6 P.M.
FRI	MAY 17	ALABAMA*	6 P.M.
SAT	MAY 18	ALABAMA*	2 P.M.
SEC T May 2	OURNAMEI 1-26	NT SEC Tournament	TBA
NCAA	TOURNAM	IENT	
	1-June 3	NCAA Regionals	TBA
June 7		NCAA Super Regionals	TBA
June 1	4-24	College World Series	TBA
	Но	ome games in BOLD CAPS	

Home games in **BOLD CAPS**

All home games at Plainsman Park | All times central

* SEC game



AUBURN TIGERS (16-11, 1-8 SEC) Head Coach: Butch Thompson (Birmingham-Southern, 1992) Career Record: 311-219-1 (10th season) | Record at Auburn: 272-198-1 (9th season) UAB BLAZERS (12-15, 1-5 AAC) Head Coach: Casey Dunn (Auburn, 1999) Career Record: 593-499 (19th season) | Record at UAB: 60-77 (3rd season)

» QUICK HITTERS

- Auburn is 6-0 in midweek games and is outscoring the opponent 50-15.
- The Tigers have turned in a 2.42 ERA in midweek games and haven't allowed more than four runs.
- Auburn enters the week one of four teams in the country, including two Power Five programs, with at least 50 home runs and 50 stolen bases Campbell, North Carolina, USC Upstate.
- Ike Irish (43) and Cooper McMurray (40) rank 2nd and T-4th in the SEC, respectively, in RBI.
- They are the only pair of teammates in the league and one of three pair of team teammates nationally with 40+ RBI apiece.
- The duo is hitting a combined .538 (21-for-39) with 15 runs, 21 hits, three doubles, seven homers and 26 RBI in the last five games.
- Christian Herberholz is 1-0 with a 3.72 ERA and 13 strikeouts in 9.2 innings as a starter this season.
- After this week, 12 of the team's last 15 games will have come against top-10 opponents.
- Auburn leads the all-time series against UAB 55-12, including 21-9 in games against the Blazers away from home.
- Including a 7-2 win on Feb. 20, the Tigers have won 10 of the 13 matchups against UAB under head coach Butch Thompson.

AUBURN UAB WED | R-SR RHP Christian Herberholz (1-1, 5.12) vs. FR RHP Brooks House (1-2, 6.48)

AUBURN

GAME INFO Date: Wednesday, April 3, 2024 Game Time: 6 p.m. CT Site: Birmingham, Ala. / Regions Field (8,500) TV: ESPN+ Talent: Curt Bloom Radio: Wings 94.3 FM | AuburnTigers.com Talent: Andy Burcham, Brad Law Live Stats: StatBroadcast.com Twitter Updates: @AuburnBaseball Postgame Recap: AuburnTigers.com Series History: Auburn leads, 55-12 Auburn: Auburn leads, 34-3 Birmingham: Auburn leads, 20-8 Neutral: Tied, 1-1 Last Meeting: Auburn 7, UAB 2 (2/20/2024)

PITCHING MATCHUP

Streak: W1

	·
Team Leaders	
Batting Average:	JR IF Cooper McMurray (.370)
Runs:	SO C Ike Irish (34)
2B:	Two tied (8)
HR:	JR IF Cooper McMurray (11)
RBI:	SO C Ike Irish (43)
Stolen Bases:	GR IF Cooper Weiss (21-24)
UAB	12-15, 1-5 AAC
Team Leaders	

16-11, 1-8 SEC

Team Leaders	
Batting Average	e: GR C Jake Smallwood (.282)
Runs:	JR IF Gavin Lewis Jr. (20)
2B:	Two tied (6)
HR:	GR OF Brayton Brown (5)
RBI:	JR IF/C Tyler Waugh (21)
Stolen Bases:	JR OF Logan Braunschweig (10-14)

POT	POTENTIAL STARTING LINEUP											
Pos.	#	Player	AVG	AB	R	Н	2B	3B	HR	RBI	SB-SBA	BB
С	18	Ike Irish	.367	109	34	40	8	1	10	43	4-4	15
1B	26	Cooper McMurray	.370	92	25	34	8	0	11	40	0-0	22
2B	5	Javon Hernandez	.197	71	12	14	2	1	0	5	7-8	10
3B	1	Caden Green	.227	22	5	5	0	0	2	3	0-0	1
SS	2	Cooper Weiss	.307	88	27	27	7	0	3	21	21-24	27
LF	21	Mason Maners	.348	89	27	31	5	2	6	14	5-5	13
CF	3	Chris Stanfield	.290	93	17	27	5	1	2	11	6-7	15
RF	27	Bobby Peirce	.215	93	22	20	2	2	4	16	2-3	12
DH	14	Cade Belyeu	.214	14	6	3	1	0	1	3	0-1	2



AUBURN'S RECORD WHEN...

		Under
	2024	Thompson
Overall	16-11	272-198-1
SEC	1-8	97-121
Non-Conference	15-3	153-58-1
Postseason	0-0	22-21
Home	12-4	<u> 181-87-1</u>
Away	0-6	60-85
Neutral	4-1	27-23
Current streak	L3	L3
Last 5 games	2-3	2-3
Last 10 games	3-7	3-7
Situational:		
AU scores first	7-5	172-67
Opp. scores first	9-6	100-131-1
AU scores 4+ runs	15-9	249-95-1
AU scores 3 runs or less	1-2	23-103
AU leads after 7 innings	15-0	222-18
8 innings	11-0	242-14
AU trails after 7 innings	0-7	21-147
8 innings	0-7	<u>8-156</u>
Game tied after 7 innings	1-1	24-26-1
8 innings	1-1	9-18-1
Extra Innings	0-1	13-21
1-run games	2-3	56-52
2-run games	2-2	7-21
3-run games	0-1	27-27
Games decided by 5+ runs	11-3 6-6	125-63
vs. LH Starter vs. RH Starter	10-5	80-62
More hits than opponent	10-5	<u>193-135-1</u> 199-36
Fewer hits than opponent	4-9	46-149
Hits are tied	2-0	24-14-1
AU has 10+ hits	10-4	166-72-1
Opp. has 10+ hits	3-9	65-124-1
Hit a home run	15-8	190-92-1
Opp. hits a home run	12-9	127-133-1
AU quality start	2-1	74-23
Opp. quality start	1-3	29-69
AU commits no errors	8-3	128-52
Opp. commits no error	4-3	79-99
By Day:		
Sunday	3-2	41-37-1
Monday	0-0	3-2
Tuesday	5-0	57-21
Wednesday	1-0	21-8
Thursday	0-2	9-20
Friday	3-3	69-45
Saturday	4-4	68-62
Day Games (first pitch before 6 p.m.)	9-5	<u> 145-105-1</u>
Night Games (first pitch after 6 p.m.)	7-6	127-93
Doubleheaders	1-1	32-20
Py Month.		
By Month: February	7-1	57-16-1
March	9-10	96-57
April	0-0	58-60
May	0-0	43-50
June	0-0	16-12
By Jersey:		
White	0-0	60-33
Blue	4-3	60-43
Orange	4-3	58-41
Gray	1-2	33-45
Pinstripes Cream Throwback	6-0 1-3	<u>44-27-1</u> 15-9
CICAIII IIIIOWDACK	1-2	13-3

UNIVERSITY INFORMATION

Location	Auburn, Ala.
Enrollment	31,526
Founded	October 1, 1856
Nickname	Tigers
Colors	Burnt Orange and Navy Blue
President	Dr. Christopher B. Roberts
Athletics Director	John Cohen
Conference	Southeastern (SEC West)
Stadium / Capacity	Samford Stadium-Hitchcock Field
	at Plainsman Park / 4,403
Ticket Office Phone	855-282-2010

BASEBALL COACHING / SUPPORT STAFF

Head Coach	Butch Thompson (Bir	mingham-Southern, 1992)
Record at Auburn /	Seasons	272-198-1 (.579) / 9th
Career Coaching Re	cord / Seasons	311-219-1 (.587) / 10th
Assistant Coach	Karl Non	emaker (Vanderbilt, 2002)
Assistant Coach		Gabe Gross (Auburn, 2012)
Pitching Coach	Everett 1	Teaford (Georgia Southern)
Dir. of Player Develop	oment Scott Foxhall (C	ollege of Charleston, 1994)
Director of Operations	s Greg I	Drye (Southern Miss, 1998)
Athletic Trainer	Anthony Sandersen (South Dakota State, 2004)
Strength & Condition	ing Chris Joyner (Minne	sota State - Mankato, 2001)

PROGRAM HISTORY

Modern Era Program Record (sin	ce 1949)	2,079-1,431-5 (.592)
College World Series Appearance	es / Last	6 / 2022
College World Series Record		4-12 (.250)
NCAA Regional Appearances/ La	st	24 / 2023
NCAA Regional Record		54-47 (.535)
NCAA Super Regional Appearance	es / Last	4 / 2022
NCAA Super Regional Record		5-6 (.455)
Last Postseason Opponent	Arkansas / 2	022 College World Series
Result		Lost, 11-1

POSTSEASON HISTORY

College World Series Appearances: 6 (1967, 1976, 1994, 1997, 2019, 2022)

Super Regional Appearances: 4 (1999, 2018, 2019, 2022)

NCAA Regional Appearances: 24 (1963, 1967, 1976, 1978, 1987, 1989, 1993-95, 1997-2003, 2005, 2010, 2015, 2017, 2018, 2019, 2022, 2023)

NCAA Regional Titles: 8 (1967, 1976, 1994, 1997, 1999, 2018, 2019, 2022)

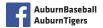
MEDIA RELATIONS

Baseball Contact: George Nunnelley, Asst. Director - Athletics Comm.

Cell: 502-609-9982

Email: gnunnelley@auburn.edu

Twitter: @gnunnelley
Associate AD: Kirk Sampson







			2024	, AUBL	JRN BA	SEBA	ALL RO	STER
No.	Name	Pos.	CI.	B/T	Ht.	Wt.	Exp.	Hometown (Previous School)
1	Caden Green	IF	Sr.	R/R	6-0	170		Tulsa, Okla. (Seminole State)
2	Cooper Weiss	IF	Gr.	R/R	5-11	201	TR	Fort Myers, Fla. (Miami [OH])
3	Chris Stanfield	OF	So.	R/R	6-2	195	1L	Tallahassee, Fla. (Chiles)
4	Carter Wright	С	Sr.	R/R	5-10	200	1L	Blairsville, Ga. (Iowa Western)
5	Javon Hernandez	IF	Sr.	R/R	5-7	171	TR	Danbury, Conn. (Jacksonville State)
6	Cale Stricklin	С	Fr.	R/R	5-10	197	HS	Watkinsville, Ga. (North Oconee)
7	Deric Fabian	IF	Jr.	R/R	6-3	190	TR	Ocala, Fla. (Florida)
8	Eric Guevara	IF	Fr.	R/R	5-11	204	HS	Parque Lefevre, Pan. (Georgia Premier)
10	Kaleb Freeman	IF/C	Jr.	B/R	6-0	202	JC	Flowery Branch, Ga. (St. John's River State)
11	Gavin Miller	IF	So.	R/R	5-11	202	1L	Oakdale, Pa. (West Allegheny)
12	Drew Nelson	LHP/OF	So.	L/L	5-11	206	1L	Troy, Ala. (Pike Liberal Arts)
13	Ben Schorr	RHP	R-Jr.	R/R	6-1	209	2L	Columbus, Ga. (Columbus)
14	Cade Belyeu	OF	Fr.	L/R	6-4	209	HS	Auburn, Ala. (Auburn)
16	Cole Edwards	OF	Fr.	R/R	6-5	213	HS	Hoover, Ala. (Spain Park)
18	lke Irish	C	So.	L/R	6-2	203	1L	Hudsonville, Mich. (St. Mary's Prep)
19	Christian Hall	IF	Gr.	L/L	6-2	254	TR	Calera, Ala. (UAB)
20	Dylan Watts	RHP	So.	R/R	6-2	187	JC	Enumclaw, Wash. (Tacoma CC)
21	Mason Maners	OF	Sr.	L/R	6-0	191	TR	Vestavia Hills, Ala. (Jacksonville State)
22	Hayden Murphy	RHP/IF	So.	R/R	6-3	191	1L	Chula, Ga. (Tiftarea Academy)
23	Parker Carlson	RHP	Jr.	R/R	6-1	188	2L	Mobile, Ala. (Faith Academy)
24	Carson Myers	LHP	Jr.	L/L	6-2	204	TR	Bowling Green, Ky. (UAB)
25	Tanner Bauman	LHP	Sr.	L/L	6-4	225	1L	Jacksonville, Fla. (St. John's River State)
26	Cooper McMurray	IF	R-Jr.	L/L	6-3	261	1L	Tulsa, Okla. (Kansas)
27	Bobby Peirce	OF	Gr.	R/R	6-0	187	3L	Scottsdale, Ariz. (South Mountain)
29	Christian Herberholz	RHP	R-Sr.	R/R	5-11	195	1L	Scottsboro, Ala. (Southern Union)
32	Griffin Graves	LHP	Fr.	L/L	5-10	184	HS	Jackson, Tenn. (Trinity Christian)
33	Will Cannon	RHP	Jr.	R/R	6-1	201	1L	Phenix City, Ala. (Northwest Florida State)
38	Conner McBride	RHP	Jr.	R/R	6-1	205	JC	San Diego, Calif. (St. John's River State)
40	Cam Tilly	RHP	Fr.	R/R	6-1	201	HS	Newburgh, Ind. (Castle)
41	John Armstrong	RHP	Jr.	R/R	5-11	223	2L	Marietta, Ga. (Harrison)
43	Alex Petrovic	RHP	Fr.	R/R	6-5	232	HS	Cypress, Texas (Concordia Lutheran)
45	Joseph Gonzalez	RHP	R-Jr.		6-4	233	2L	Humacao, P.R. (Leadership Christian Academy)
46	Chase Allsup	RHP	Jr.	R/R	6-2	235	2L	Dothan, Ala. (Dothan)
47	Cameron Keshock	RHP	So.	R/R	6-5	224	1L	Spanish Fort, Ala. (Spanish Fort)
49	Drew Sofield	LHP	Fr.	L/L	6-2	206	HS	Young Harris, Ga. (Towns County)
51	Ty Mauldin	IF		L/R	5-11	187	RS	Trussville, Ala. (Snead State)
52	Sam Robertson	IF	Fr.	R/R	6-2	176	HS	Oxford, Ala. (Oxford)
53	Konner Keplinger	LHP	Fr.	R/L	6-0	183	HS	Morris, Ala. (Mortimer Jordan)
54	Konner Copeland	LHP	5th	L/L	6-2	181	2L	Mobile, Ala. (Pensacola State)
77	Zach Crotchfelt	LHP	Fr.	L/L	6-2	210	HS	Jackson, N.J. (Jackson Memorial)

COACHES & STAFF

UALE	1E3 & 3 I ALL	
30	Butch Thompson	Head Coach
36	Karl Nonemaker	Assistant Coach
39	Gabe Gross	Assistant Coach
17	Everett Teaford	Pitching Coach
	Scott Foxhall	Director of Player Development
	Greg Drye	Director of Operations
	Sara Elizabeth Jackson	Special Assistant to the Head Coach
	Chris Joyner	Strength & Conditioning
	Anthony Sandersen	Athletic Trainer
	Wyn Grantham	Athletic Trainer Intern

PRONUNCIATION GUIDE

Tanner BAUMAN I	BOW-man (of a boat)
Cade BELYEU	Bah-LOO
Eric GUEVARA	Gwe-VAR-ah
JAVON Hernandez	JAY-von
Konner KEPLINGER	Kep-ling-ER
Cameron KESHOCK	KEY-shock
Mason MANERS	MAY-ners
Ben SCHORR	Shore
Cooper WEISS	WHY-ce (like 'ice')





30

BUTCH THOMPSON

HEAD COACH

THE AUBURN SKIPPER

- NIne College World Series appearances / 19 postseason appearances
- 2013 National Runner-up (Mississippi State)
- · 2001 National Champion (Birmingham-Southern)
- 2014 Baseball America/ABCA National Assistant Coach of the Year
- 2006 FCA Coach of the Year
- · Coached 21 pitchers who went on to pitch in the Major Leagues
- Recruited and coached 39 pitchers who were drafted out of college that weren't drafted out of high school

Butch Thompson enters his ninth season at the helm of the program in 2023, posting a record of 256-187-1 in his first eight seasons. He has led the program to the College World Series in two of the last four postseasons.

Butch Thompson was named Auburn's head baseball coach on October 22, 2015 and enters his ninth season with the Tigers in 2024.

Thompson has returned the Tigers to prominence in seven seasons on The Plains as he has guided the team to a 256-187-1 overall record and has advanced to the NCAA Tournament five of the last six postseasons, including three Super Regional appearances in the last five years and two trips to the College World Series in the last four postseasons.

Thompson, who spent three seasons as an assistant coach and recruiting coordinator at Auburn from 2006-08, returned to The Plains after seven seasons at Mississippi State as both associate head coach and pitching coach.

A native of Amory, Miss., Thompson has coached 33 Division I All-Americans and 46 all-conference performers. He has seen 21 of his former pitchers called up to Major League Baseball, including 15 since 2014. Thompson has also turned 39 pitchers who went undrafted out of high school into MLB draft picks.

Along with his pitching pedigree, Thompson is also considered one of the top recruiters in the country. Since 2003, he has secured 16 recruiting classes that were ranked in the top 10 by either Baseball America or Perfect Game, including the program record No. 4 class in 2017 and No. 5 class in 2022. His classes signed from 2006-08 at Auburn each ranked in the top 18 nationally.

In 31 years of coaching at the collegiate level, including 22 in the Southeastern Conference, Thompson has coached nine College World Series participants, including leading the Tigers to the program's first trip to the College World Series in 22 years in 2019 and taking the team back for the second time in three postseasons in 2022. Thompson became one of five active SEC coaches who have taken their program to a pair of College World Series in a three-year span. Thompson has also coached one national champion and a national runner-up, won nine conference championships and made 19 postseason appearances.

Thompson was named the 2006 Fellowship of Christian Athletes SEC Coach of the Year while at Auburn and the 2014 Baseball America and American Baseball Coaches Association (ABCA) National Assistant Coach of the Year while at Mississippi State.

During his tenure with the Tigers, Thompson led the team to three straight NCAA Tournament appearances from 2017-19 for the first time since 2001-03, including back-to-back super regionals in 2018 and 2019 for the first time in program history, and has now hosted back-to-back regionals for the first time in program history.

Auburn's second straight regional host bid in 2023 came thanks to a secondhalf run for the record books, and the Tigers became one of five programs in the country and two in the SEC to host each of the last two seasons.

Auburn posted a league-best 12-3 record in the final five weeks of conference play and finished the SEC season with 17 wins, the most since winning the SEC West in 2010. The Tigers finished top five in the league in back-to-back seasons for the first time since 2002-03. The 12-3 stretch was the program's best since also going 12-3 in the final 15 games of the 2010 season and the nine-game SEC winning streak at the end of the regular season and first game of the SEC Tournament was the team's longest since 1995.

Auburn has finished six of Thompson's eight seasons in the top 25, including three in the top 10. The No. 5 national ranking to finish 2022 was tied for the second highest mark in program history.

In seven seasons at MSU, Thompson made four NCAA regional trips, two Super Regionals, won the SEC Tournament and advanced to the College World Series



finishing as NCAA runner-up in 2013. In three of his last four seasons in Starkville, the Bulldogs' staff ERA finished no higher than 3.06. Thompson's 2013 pitching staff was one of two nationally to finish in the top 15 in ERA, strikeouts per nine innings and hits allowed per nine innings.

In addition to his experience at Auburn and Mississippi State, Thompson also spent four seasons at Georgia from 2002-05, including a trip to the College World Series in 2004. While there, he guided the development of future Major Leaguers Josh Fields, Mitchell Boggs and Brooks Brown.

Thompson launched his coaching career as pitching coach and top assistant at Huntingdon College (Ala.) in 1993, before returning to his alma mater in Birmingham, where he helped lead the Panthers to back-to-back Southern States Conference Championships and in 1995 coached BSC to its first NAIA World Series berth.

Thompson left BSC briefly to serve as head coach at Jefferson State Community College in Birmingham in 1997. While at ISCC, he was honored as the Regional Tournament Coach of the Year, the ABCA Alabama Junior College Coach of the Year and the Southeast Region Coach of the Year after guiding ISCC to a 39-21 mark, the AJCAA Region 22 State Championship and a thirdplace finish in the NJCAA Division II World Series.

He returned to Birmingham-Southern as top assistant the following season, beginning a four-year run during the most successful span in BSC baseball history. The Panthers won 196 games and four TranSouth Conference Championships and made three-consecutive appearances in the NAIA World Series. BSC's 2001 team posted a school-best 55-11 mark and captured the NAIA National Championship.

In 2002, Thompson joined the SEC baseball coaching fraternity as a pitching coach and recruiting coordinator at Georgia and has been a part of the league for the past 22 seasons.

Thompson currently serves as the large-school representative for the Alabama Baseball Coaches Association and is an All-American committee member representing the South region for the American Baseball Coaches Association.

Thompson prepped at Amory (Miss.) High School and later starred as a pitcher at Itawamba (Miss.) Community College from 1989-90. He is a member of both the ICC Athletic Hall of Fame (Class of 2014) and MACCC Hall of Fame (Class of 2021).

Thompson earned a Bachelor's Degree in History at BSC in 1992 and completed a Master's Degree in Sports Administration at UAB in 1996. He is married to the former Robin Ashe of Birmingham, Ala., and they are the parents of three daughters -- Anna, Olivia and Madelyn Gail -- and the grandparents of Mary Gail Moreman.





THE FUTURE OF PLAINMAN PARK

Auburn Athletics finalized plans for the previously approved \$30 million Plainsman Park renovation project last summer.

The renovations are highlighted by the additions of three new premium experiences – the Hall of Fame Club, First Base Club, and Home Plate Club – as well as a unique general admission space atop the War Eagle Wall in left field.



HALL OF FAME CLUB

A tribute to Auburn, Southeastern Conference and Major League Baseball great Frank Thomas, the Hall of Fame Club will add approximately 100 premium seats at field level and is open for the 2024 season. Divided between two tiered rows, these high-end leather seats will offer a dynamic field-level view behind home plate. Club members will have access to a 3,000-square foot climate-controlled club space featuring food, drinks, televisions, restrooms, and indoor seating.



FIRST BASE CLUB

A new three-story structure that will complement Plainsman Park's classic ballpark architecture, the expanded Plainsman Patio and First Base Club will provide a variety of new fan experience offerings, including indoor and outdoor viewing areas, new concession offerings, expanded restrooms, and more. The space will be completed for the 2025 season.


At inner-concourse level, the new covered Plainsman Patio space will provide expanded standing room space, while offering access to an all-new walk-in concession market.

The third level will feature an all-new upscale ballpark experience with the First Base Club. This area is expected to include approximately 200 new seats ranging in type from cushioned chairback seats to outdoor loge seating options, and will offer elevated food and beverage options, a climate-controlled indoor space, as well as private restrooms.



HOME PLATE CLUB

By relocating the existing press box to a new location on the third level of the First Base Club structure, a new high-end club experience will be developed atop the home plate grandstands. With one of the best views in the ballpark, this area is expected to include approximately 50 high-end seats and a climate-controlled environment with access to food, drinks, restrooms, and more premium amenities. This space will be completed prior to the 2025 season.



WAR EAGLE WALL

The experience Auburn fans love within the Tiger Terrace along the third base line will soon be expanded to provide access to a unique experience atop the War Eagle Wall in left field. A general admission space that will be completed for the 2025 season, this project will add a two-tiered terrace atop the wall to provide a one-of-a-kind experience in college baseball.

ENHANCED STUDENT EXPERIENCE

As Auburn University students continue to pack Plainsman Park, the first phase of renovations prior to the 2024 season will provide an enhancement to the current standing room area beyond the right-center field fence. This portion of the project will provide a multi-tiered, elevated platform to bring students closer to the action while providing expanded standing room capacity.

EXPANDED AND RENOVATED TEAM SPACES

The third phase of the project will include upgrades to the student athlete experience through renovated and expanded team spaces. These upgrades include a renovation and expansion of the Tim Hudson Locker Room, a new bullpen and pitching lab, new weight room and nutrition area, new team meeting room, and new coaches' offices. This phase of the project is scheduled to be completed throughout 2025-26.



NATIONAL POLLS

BASEBALL AMERICA

Apr. 1

- 1. Arkansas*
- 2. Clemson
- 3. Texas A&M*
- 4. Florida
- 5. Tennessee*
- 6. Vanderbilt*
- 7. Duke
- 8. Florida State
- 9. Oregon State
- 10. Dallas Baptist
- 11. Alabama³
- 12. Virginia*
- 13. North Carolina
- 14. UC Irvine
- 15. South Carolina
- 16. East Carolina
- 17. Virginia Tech
- 18. Kentucky*
- 19. Mississippi State*
- 20. Oregon
- 21. N.C. State
- 22. Nebraska

1. Arkansas*

2. Clemson

3. Texas A&M*

4. Tennessee*

6. Vanderbilt*

9. Duke

10. Florida

11. Virginia

5. Oregon State

7. North Carolina

8. Dallas Baptist

12. Florida State

13. East Carolina

16. Virginia Tech

14. Alabama*

15. Kentucky

17. UC Irvine

19. N.C. State

23. Nebraska

24. T(I)

20. South Carolina

22. Coastal Carolina

25. Indiana State

21. Wake Forest

18. I SU*

23. UC Santa Barbara

NCBWA

Apr. 1

- 24. Costal Carolina
- 25. LSU*

D₁ BASEBALL

- 1. Arkansas*
- 2. Clemson
- 3. Texas A&M* 4. Tennessee*
- 5. Oregon State
- 6. Florida
- 7. Vanderbilt*
- 8. Dallas Baptist
- 9 Duke
- 10. North Carolina
- 11. Virginia Tech
- 12. East Carolina
- 13. Alabama*
- 14. Florida State
- 15. Virginia* 16. UC Irvine
- 17. Kentucky*
- 18. LSU*
- 19. N.C. State
- 20. Costal Carolina
- 21 Wake Forest
- 22. South Carolina
- 23. Mississippi State*
- 24. Nebraska
- 25. UCF

USA TODAY

Apr. 1

- 1. Arkansas*
- 2. Clemson
- 3. Texas A&M*
- 4. Tennessee*
- 5. Oregon State
- 6. Vanderbilt*
- 7. North Carolina
- 8. Dallas Baptist
- 9 Florida
- 10. Duke 11. Virginia*
- 12. Florida State
- 13. East Carolina
- 14. Alabama*
- 15. Virginia Tech
- 16. Kentucky* 17. UC Irvine
- 18. LSU*
- 19. South Carolina
- 20. N.C. State
- 21. Costal Carolina
- 22. Wake Forest
- 23. Nebraska
- 24. Georgia
- 25. TCU

- **PERFECT GAME** Apr. 1
- 1. Arkansas*
- 2. Clemson
- 3. Texas A&M*
- 4. Oregon State
- 5. Tennessee*
- 6. Florida
- 7. Dallas Baptist
- 8. Vanderbilt*
- 9. Duke
- 10. North Carolina
- 11. Florida State
- 12. Kentucky*
- 13. Virginia* 14. Virginia Tech
- 15. Alabama*
- 16. LSU*
- 17. Indiana State
- 18. Fast Carolina
- 19. UC Irvine
- 20. UCF
- 21. N.C. State
- 22. Costal Carolina
- 23. South Carolina
- 24. Wake Forest 25. Nebraska

CB FOUNDATION

Apr. 1

- 1. Arkansas*
- 2. Texas A&M*
- 3. Tennessee*
- 4. Clemson 5. Oregon State
- 6. Vanderbilt*
- 7. Virginia*
- 8. North Carolina
- 9. Dallas Baptist
- 10. Duke
- 11. LSU*
- 12. Florida State
- 13. N.C. State
- 14. Wake Forest
- 15. Florida
- 16. East Carolina
- 17. Kentucky* 18. South Carolina
- 19. UC Irvine
- 20. Coastal Carolina
- 21. TCU 22. Alabama*
- 23. Georgia
- 24. Virginia Tech 25. Creighton

- USC Upstate: 58 HR, 55 SB **BATMAN & ROBIN**

BOMBS & BAGS

NEWS & NOTES

SCOUTING THE BLAZERS

Carolina last weekend.

WEEKEND RECAP

combined seven runs.

CLOSE BUT NO CIGAR

• UAB enters the week with a 12-15 overall record and

• The Blazers are hitting .240 as a team with 39 doubles

• On the mound, UAB has turned in a 5.78 ERA with 207

· Auburn dropped three games at No. 4 Texas A&M by a

• The Tigers hit .309 as a team and scored 24 runs on 38

• Eight different players recorded multiple hits in the series.

· Auburn's run differential in the last seven SEC games is

· All seven games have been decided by four runs or less,

· Auburn is one of four teams in the country, including two

Power Five programs, that has homered at least 50 times

including three one-run games and two two-run games.

and 18 home runs in 27 games. Graduate catcher Jake

Smallwood leads everyday players with a .282 clip.

strikeouts and 109 walks in 232.0 innings pitched.

hits, including five doubles and seven home runs.

-10, but the Tigers are 1-6 during the span.

and stolen at least 50 bases this season.

- Auburn: 51 HR, 51 SB

- Campbell: 58 HR, 50 SB

- North Carolina: 51 HR, 52 SB

is 1-5 in AAC play after getting swept at No. 14 East

- · Ike Irish and Cooper McMurray are hitting a combined .538 (21-for-39) with 15 runs, 21 hits, three doubles, seven homers and 26 RBI in the last five games.
- The duo is the only pair of teammates in the league of one of three in the country with 40+ RBI this season.

IKE, IKE BABY

- · Irish is riding a career-best 14-game hit streak dating back to Mar. 9 and is hitting .411 (23-for-56) with 17 runs,
- six doubles, five homers and 25 RBI during the streak. • He has a hit in 24 of 27 games and has driven in at least
- one run in 23 of 27 games this season. • The sophomore catcher has multiple hits in five straight
- games and has driven in 14 runs in the span. • He has multiple hits in 39 of his first 85 career games, good for a 46 percent rate.

- 100-HIT CLUB • Irish collected his 100th career hit in his 68th career game played with a solo homer in the first inning of game two vs. UConn (March 2).
- · He became the fourth fastest player in program history to reach the milestone.
 - Scott Pratt (1998): 61 games
 - Todd Faulkner (1998-99): 63 games
 - Tim Hudson (1996-97): 66 games - Ike Irish (2023-pres): 68 games
 - Gabe Gross (1999-2000): 70 games - Tyler Johnstone (2005-06): 70 games

AUBURN IN THE POLLS

BA D1 CB NC PG USA Pre. 23 NR NR 25 15 NR 2/19 20 NR 24 22 14 2/26 19 23 20 20 14 22 3/4 18 19 19 20 13 20


3/11 17 18 19 20 12 19

3/18 NR 23 23 NR 17 24

3/25 NR NR NR NR 21 NR

4/1 NR NR NR NR NR







COOP KEEPS CRUSHING

- In 22 games since hitting a grand slam and driving in a career-high six runs vs. Wichita State on Feb. 24, Cooper McMurray is hitting .427 (32-for-75) with 8 2B, 10 HR and 38 RBI.
- McMurray has homered seven times in the last 13 games since Mar. 10.
- In 70 career games in an Auburn uniform, he has hit 25 homers and is the first player since Edouard Julien in 2018-19 to hit double digit home runs in back-to-back seasons.
- His 14 homers in 2023 were the third most by an Auburn newcomer in the BBCOR era -DiChiara (22 in 2022), Julien (17 in 2018).
- McMurray's .702 career slugging percentage currently ranks third in program history behind Frank Thomas (.722) and Bo Jackson (.715).

FLARE FOR THE DRAMATIC

- Auburn has now won four games this season in which it has trailed entering the sixth inning
 - Feb. 23 vs. Iowa
 - Mar. 8 vs. Austin Peay
 - Mar. 19 vs. South Alabama
 - Mar. 23 vs. Arkansas
- The go-ahead runs in three of those four games have come on home runs.
 - Bobby Peirce vs. Iowa (7th)
 - Mason Maners vs. Austin Peay (9th)
 - Cooper McMurray vs. Arkansas (6th)

DIGGING THE LONG BALL

- After homering 11 times in four games last week, Auburn has homered in 23 of 27 games this season, including multiple homers 18 times.
- The team homered in 16 straight games to start the season, the longest season-openinghomer streak in program history.
- The team's 51 homers through 24 games are the most in the first 27 games of a season since 2009 (58), and the team ranks 16th in the country in the category.
- Two of the program's top six home run totals have come in the last three seasons 86 (2021) and 84 (2023) and Auburn is one of three SEC programs to have a player hit 20 or more home runs in each of the last two seasons DiChiara (22 in 2022), Ware (24 in 2023).

RUNNING AT A RECORD-SETTING RATE

- Cooper Weiss leads the SEC and is third in the country with 21 stolen bases.
- He is the first Auburn player with 20 or more stolen bases in a season since Jay Gonzalez (30) and Creede Simpson (25) in 2012.
- Weiss has set Auburn's single-game record with four stolen bases twice this season Feb. 18 vs. EKU and Feb. 27 vs. Samford and has stolen multiple bases in seven games.
- Auburn has stolen 51 bases through 27 games, marking the most stolen bases through 27 games since 2012 (59) and surpassing the total from the last three seasons.

MASON'S MAKING THE MOST OF IT

- Senior outfielder Mason Maners is third on the team to McMurray and Irish with a .348 average in his first 27 games at Auburn.
- Maners is riding a six-game hitting streak and homered in three straight games from Mar. 23-28, driving in seven during the span.
- Since going 3-for-4 in the series opener vs. UConn, Maners is hitting .393 (24-for-61) in the last 19 games.

ARMS APLENTY

 Auburn returned nearly 80 percent of its inning pitched from a season ago, including seven of its top eight innings guys.

CARLSON IS COMING ON STRONG

- Parker Carlson earned back-to-back wins in as many appearances against South Alabama and Arkansas on Mar. 19 and 23, matching his win total from his first 25 career appearances.
- The junior retired all six batters he faced and matched a career high with four strikeouts vs. South Alabama before stranding the potential tying and go-ahead runs in scoring position in the series finale vs. Arkansas.

MR. McBRIDE IS MAKING MOVES

- After making four straight midweek starts to begin the season, Conner McBride has entered the weekend rotation the last two weeks vs. Arkansas and Texas A&M.
- McBride leads the team with a 3-1 record and 4.21 ERA through six starts.

GONZO IS GOOD TO GO

- After pitching in just one game last season, Joseph Gonzalez returned to the starting rotation the first three weeks of the season and earned a win in his first two starts.
- Gonzalez was out of the rotation vs. Austin Peay to work on mechanical issues in his delivery but returned for the first three weekends of SEC play.

CANNON THE CLOSER

- Junior right-hander Will Cannon returned to the closer role after ranking tied for fifth in the SEC in the category a season ago.
- Cannon has finished the game in 23 of his 29 relief appearances in an Auburn uniform.
- He was tabbed to the NCBWA Stopper of the Year Award Preseason Watch List, he earned his first save with 2.0 scoreless innings in the series finale vs. Arkansas.

BAUMAN A KEY TO THE BULLPEN

- After ranking second on the team in innings last season (53.0) and tied for third in appearances (22), Bauman leads the team with 12 appearance this season.
- His 34 appearances since the beginning of last season are the most by an Auburn pitcher.
- Nine of his 12 appearances this year have been scoreless outings.

TILLY TAKES THE HILL

- Freshman right hander Cam Tilly earned a win in three straight appearances against No. 18 Iowa, UConn and Austin Peay.
- Tilly turned in a season-high 4.0 innings against the Huskies and retired 10 of the final 11 batters he faced in the outing.
- Prior to arriving at Auburn, Tilly won gold with the USA Baseball U18 National Team at teh 2022 WBSC baseball World Cup.

WATTS IS A WINNER

- Sophomore Dylan Watts turned in a seasonhigh 2.2 scoreless innings in the series opener at Texas A&M, retiring eighth of the nine batters he faced in the outing.
- Watts has turned in 15 strikeouts to one walk in his first eight appearances and 13.0 IP.
- He hasn't allowed a run in his last three appearances and 4.2 innings.

TOP-RANKED TRANSFERS

- Auburn was tabbed by D1Baseball.com to have the No. 14 tranfer class in the country.
- The team's five transfers in the top 130 are tied for the sixth most in the nation.
 - Deric Fabian (Florida): No. 29
 - Mason Maners (Jax State): No. 77
 - Javon Hernandez (Jax State): No. 86
 - Cooper Weiss (Miami [OH]): No. 116
 - Carson Myers (UAB): No. 129
- Fabian, Maners, Hernandez and Weiss have made a combined 94 starts while Myers is second on the team with a 4.74 ERA and has been in the starting rotation five weekends.

STRENGTH OF SCHEDULE

- According to D1Baseball.com's preseason schedule analysis, Auburn was scheduled to play a league-high 33 quad one games in 2024 - home games vs. RPI 1-25, neutral site games
- vs. 1-40, road games vs. 1-60.
- All of Auburn's first four SEC foes are currently ranked in the top six and three more are ranked in the top 20.

THOMPSON'S TENURE

- Auburn has hosted back-to-back regionals for the first time in program history and has made a NCAA regional in five of the last six postseasons under Butch Thompson.
- Prior to Thompson's arrival in 2016, Auburn made five tournament appearances in 14 seasons from 2002-15.
- The Tigers have also finished top five in the league in back-to-back years for the first time since 2002-03.
- The team has finished .500 or better in SEC play in four of the last six years under Thompson, and one of the seasons with a sub-.500 SEC record ended in Omaha (2019).
- Prior to Thompson's arrival, the program had turned in just one such season (2010) in 12 years between 2004-15.





SECOND HALF SURGE

- Auburn went a league best 12-3 in the second half of SEC play last year, marking the program's best 15-game stretch in conference play since also going 12-3 in 2010.
- The Tigers won five straight SEC series for the first time since 2010 and were one of two teams (Vanderbilt) to win five straight SEC series at any point during the year.

.330+ HIT CLUB

• The Tigers' quartet of Irish (.361), Bryson Ware (.350), Peirce (.343) and Cole Foster (.336) became the program's first quartet of qualified hitters to hit .330 or higher in a season since 2010 and the SEC's first quartet to accomplish the feat since Kentucky did so in 2017.

CONGRATS GRADS

 Three Auburn players in Christian Hall, Bobby Peirce and Cooper Weiss have earned their bachelor's degree and will wear the SEC graduate patch throughout the season.

ASSISTANTS OF THE YEAR

- Auburn has three coaches on its current staff who have been named the ABCA National Assistant Coach of the Year in their careers.
 - Butch Thompson (2014)
 - Scott Foxhall (2021)
 - Karl Nonemaker (2022)

MLB EXPERIENCE ON STAFF

- The Tigers coaching staff includes three members with big league experience totaling a combined 19 years of experience.
 - Chris Joyner: 8 years
 - Gabe Gross: 7 years
 - Everett Teaford: 4 years

PACK OUT PLAINSMAN PARK

- Auburn's single-game attendance of 5,087 last Saturday vs. Arkansas was a new program record, and the series attendance of 13,503 was the second largest in program history.
- The Opening Day crowd of 4,403 was a program record for Opening Day and the 1,091 students in attendance was an all-time high.
- Auburn has set back-to-back attendance records with attendance totals of 129,948 (2023) and 127,947 (2022) the last two years.
- Prior to the 2022 season, the previous attendance record from 2004 was 111,627.
- The program has again sold out of season tickets for the fourth straight season and has sold a record number of season tickets.

MLB DRAFT HISTORY

- With Cole Foster and Bryson Ware being drafted in the third and eighth rounds, respectively, of last year's MLB Draft, it marked the fifth straight year Auburn had multiple top-10 round draft picks, the longest streak in program history.
- Foster and Ware became the highest-drafted inflied duo since 1979. Chase Isbell was also selected in the 15th round.
- Foster became the eighth Auburn player in the last eight years drafted in the top three rounds. Prior to Butch Thompson taking over in 2016, Auburn's last top-three-round pick came in 2007.
- It marked the 49th consecutive year the Tigers had at least one player selected, tied for the longest active streak in the SEC.

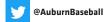
PATH TO THE PROS

- In eight years under Butch Thompson, Auburn has had 39 draft picks, including 18 in the top 10 rounds and 13 in the top five rounds.
- Both top-10 and top-five rounds totals are good for the most in an eight-year span in program history.

AUBURN IN THE NATIONAL AND SEC RANKINGS

(as of Apr. 1)

TEAM	TOTAL	NCAA	SEC
Sacrifice flies Home runs Slugging percentage	18 51 .530	18 16 25	3 6 5
46 CHASE ALLSUP Games started	TOTAL 7	NCAA 23	SEC 2
18 IKE IRISH Runs batted in	TOTAL	NCAA	SEC
	45	5	2
26 COOPER McMURRAY Runs batted in Slugging percentage	TOTAL 40 .815	NCAA 11 21	SEC 4 7





never

THE LAST TIME...

BATTING SUPERLATIVES

5 hits in a game 6 hits in a game

Reached base 6 times Reached base 7 times

4 runs in a game 5 runs in a game 6 runs in a game

10-game hitting streak 15-game hitting streak

20-game hitting streak 25-game hitting streak 30-game hitting streak 3 doubles in a game

4 doubles in a game 2 triples in a game 3 triples in a game

2 home runs in one game 3 home runs in one game

7 RBI in a game 8 RBI in a game 9 RBI in a game 10 RBI in a game

Grand slam home run Inside-the-park home run HR to begin game Two HR in one inning HR in consecutive at-bats HR in three consecutive at-bats HR in consecutive games HR in three consecutive games HR in three consecutive SEC games HR in four consecutive games
HR in four consecutive SEC games

HR in five consecutive games Walk-off HR Pinch-hit HR Pinch-hit grand slam HR in first at-bat of season HR in both games of DH

Hit from both sides of plate

Hit for the cycle

in same inning Two hits in same inning

Stole home Stole two bases in a game Stole three bases in a game Stole four bases in a game

Hit by a pitch 2 times in a game Hit by a pitch 3+ times in a game

Scored 20 or more runs Scored 25 or more runs Scored 30 or more runs

Scored 5 runs in an Inning Scored 6 runs in an Inning Scored 7 runs in an Inning Scored 8 runs in an Inning Scored 9 runs in an Inning Scored 10+ runs in an Inning Recorded 10+ hits in an Inning Scored in every inning

Recorded 15-19 hits Recorded 20 or more hits

Hit 3 or more home runs in an inning Hit 3 or more home runs in a game Hit 5 or more home runs in a game Hit 7 or more home runs in a game Hit back-to-back home runs Hit back-to-back-to-back home runs

Had 5 doubles Had 6 doubles Had 7 doubles Had 8 doubles Had 9+ doubles

Stole 5 bases in a game Stole 6 bases in a game Stole 7 bases in a game Stole 8 bases in a game

Walked 10+ times Did not strike out in a game Bobby Peirce at Georgia Tech [5-for-5] (4/11/23) Tyler Johnstone vs. Elon [6-for-7, 2B, 3B] (2/25/05)

Kason Howell vs. Florida State [4-5, 2 BB] (6/4/22) Brody Moore vs. Florida State [5-5, 2BB] (6/4/22)

Deric Fabian vs. Austin Peay (3/10/24) Sonny DiChiara vs. Florida State (6/4/22) Bryson Ware vs. Alabama A&M (2/24/21)

Ike Irish, 14 games (3/9-present) Bryson Ware, 18 games (3/14-4/14/23) A. Grier, 22 games, (5/31/15-3/22/16) Justin Fradejas, 27 games (3/23-5/7/10) Casey Dunn, 31 games (2/22 [G1]-4/15/97)

Cooper McMurray vs. Austin Peav (3/10/24) Ken Dempsey vs. Georgia (1971)

Kason Howell vs. #1 LSU (5/7/23)

Ike Irish vs. UConn (3/3/24)

Cole Foster vs. Southeastern (6/3/22) Justin Kirby vs. USC (2/26/23)

Justin Bryant at Georgia (3/19/10) Cole Foster vs. Southeastern (6/3/22) Bob Berry vs. Huntington (4/15/82)

Ike Irish at #4 Texas A&M (3/29/24)

Kason Howell vs. Southeastern (3/11/23)

Ryan Bliss vs. #11 Ole Miss (5/25/21)

Cole Foster vs. Southeastern [1st] (6/3/22)

Ike Irish vs. #1 Arkansas/Jax State (3/23-26/24)

Edouard Julien (2/20-22/19)

Ike Irish at #4 Texas A&M (3/28-29/24)

Ike Irish (3/26-29/24)

Ike Irish (3/23-29/24)

Ike Irish (3/23-29/24)

Mike Bianucci (5/2-9/08)

Tim Lemons (4/6-10/85)

Mason Maners vs. Austin Peay (3/8/24)

Christian Hall/Gavin Miller at #4 Texas A&M (3/30/24)

Edouard Julien vs. BYU (G1-3/3/18)

Edouard Julien vs. BYU (C1 - 3/3/18) Steven Williams vs. Longwood (2/17/18) Bryson Ware vs. Missouri (5/19/23)

Judd Ward [3B, 1B, HR, 2B] vs. Illinois-Chicago (G1 - 2/15/20)

Cole Foster [1st inn.] vs. Southeastern (6/3/22 Cooper McMurray [2B, HR] vs. Austin Peay [3rd] (3/10/24)

> Josh Hall vs. Kansas State (2/20/22 Cooper Weiss vs. Jax State (3/26/24) Cooper Weiss vs. #1 Arkansas (3/22/24) Cooper Weiss vs. Samford (2/27/24)

Chris Stanfield vs. Austin Peav (3/10/24) Dan Glevenyak at Alabama (4) (4/11/14)

> 24 vs. Austin Peav (3/10/24) 25 vs. Longwood (2/17/18) 33 vs. Alabama A&M (2/24/21)

5, vs. Jax State (5th) (3/26/24) 6, vs. #1 Arkansas (6th) (3/23/24) 7, vs. Jax State (4th) (3/26/24) 8, vs. Austin Peay (3rd) (3/10/24) 9, vs. Rhode Island (1st) (G1 - 3/5/22) 11, vs. Florida A&M (1st) (3/1/23) 11, vs. Furman (5th) (2/12/00 vs. Austin Peay (3/10/24)

17, at #4 Texas A&M (3/30/24) 20, at Ole Miss (5/13/23)

3, vs. Florida A&M [1st] (3/1/23) 3, at #4 Texas A&M (3/30/24) 5, at #2 South Carolina (4/30/23) 7, vs. Southeastern (6/3/22 B. Ware & I. Irish vs. Missouri (6th) (5/19/23 Bliss, Miller & Woley vs. Texas A&M (1st) (5/15/21)

> 5. vs. Missouri (5/23/23) 6, vs. Missouri (5/20/21 7, vs. Austin Peay (3/10/24 8, vs. Lipscomb (3/4/23 11, vs. Alabama A&M (2/24/21)

5, vs. #1 Arkansas (3/22/24) **6, vs. Eastern Kentucky (2/18/24)**7, vs. Presbyterian (5/8/12)
8, vs. Alcorn State (2/22/12)

16, vs. Wichita State (2/24/24) vs. Belmont (3/11/12)

PITCHING SUPERLATIVES

INDIVIDUAL

Casey Mize vs. Northeasterm (3/9/18) (combined) Mike Mueller [2.0], Lee Carter [1.0], Brandon Channell [1.0], Reid Price [1.0], Andrew Skinner [1.0], Arnold Nine-inning no-hitter Nine-inning no-hitter (combined) Hughey [1.0], Ken Clayton [1.0], Cory Dueitt [0.2], Sean Jones [0.1] vs. UAB (3/19/02)

Seven-inning no-hitter Jason Johnson vs. LaGrange College (4/30/91)

Eric Brandon vs. Murray State (3/2/02) Nine-inning perfect game Seven-inning perfect game Jason Johnson vs. LaGrange College (4/30/91)

Nine-inning one-hitter (individual) Keegan Thompson vs. Presbyterian (3/1/14) Tanner Burns [7.0], Cody Greenhill [2.0] vs. Chicago State (3/6/20) Kevin Davis [3.2], Jacob Milliman [1.1], vs. Radford Nine-inning one-hitter (combined) Five-inning one-hitter (2/22/15)

Nine-inning two-hitter Tanner Burns [9.0] vs. Cincinnati (3/1/19)

Complete game Drew Nelson vs. North Alabama [7] (3/28/23) Jack Owen vs. UTSA (3/9/19) K. Thompson vs. Arkansas & LSU (4/4 & 4/11/15) Complete game shutout Consecutive complete games

Struck out 10 batters 10 by Tommy Vail vs. Mississippi State (4/21/23) 11 by Jordan Armstrong vs. Yale (2/25/22) 12 by Casey Mize at Kentucky (3/23/18) Struck out 11 batters Struck out 12 batters Struck out 13 batters 13 by Casey Mize vs. Texas A&M (3/16/18) 15 by Tanner Burns vs. Cincinnati (3/1/19) Struck out 15 batters

TFAM

16, Bright [8], Sheehan [3], Burkhalter [5] vs. Stanford (6/20/22) 20, Fuller [4], Watson [4], Anderson [3], Greenhill [4], Skipper [3], Wade [2] vs. #9 Arkansas (4/5/19) es vs. Ga State, at Missouri (4/5-7/16) Struck out 15+ batters Struck out 20+ batters

Struck out 15 batters consecutive games vs. da State, at Missouri (4/5-7/16) 4-0 vs. Missouri (5/19/23) 16-0 / 12-0 [7] vs. Rhode Island (3/5/22) 2-0 vs. UT Martin / 6-0 vs. UTSA / 5-0 vs. UTSA (3/6-9/19) 4-0 vs. Missouri (5/19/23) ne road 3-0 at Missouri (5/19/23) Shut out an opponent Consecutive shutouts Three straight shutouts Shut out an SEC opponent
Shut out an SEC opponent on the road
Consecutive SEC shutouts
Consecutive SEC shutouts on the road 5-0 and 4-0 at Miss. State (3/27-28/15) 5-0 and 4-0 at Miss. State (3/27-28/15)

1-0 vs. #1 Arkansas (3/21/24) vs. #24 Missouri (4/1/18) Was shut out Was held to one hit Was no hit vs. #13 Arkansas (5/25/17)

FIELDING SUPERLATIVES

Deric Fabian/Cooper McMurray vs. Austin Peay (3/9/24) Luke Jarvis vs. Presbyterian (3/11/17) 2 errors in a game 3 errors in a game 4 errors in a game Brett Burnham at Alabama (4/5/00)

3 double plays turned in a game vs. Eastern Kentucky (2/17/24) 4 double plays turned in a game at #1 Arkansas (4/3/21) 5 double plays turned in a game

Triple play (Auburn) Triple play (Opponent) vs. Memphis (5/22/78) at Florida [4th] (3/15/08)

Threw a runner out at HP to end game Bryson Ware at Mississippi State (4/17/22)

MISC. SUPERLATIVES

Won 10 or more consecutive games Won 15 or more consecutive games 15 (2/24-3/22/19) 15 (2/24-3/22/19) Won 8 or more consecutive SEC games 9 (5/6-23/23) 5 (4/2-11/21) Lost 5 or more consecutive games

Home winning streak 21 (1964-66) 14 (1967/1995) Road winning streak Season-opening winning streak 17 (2/7-3/5/97)

7-6, vs. Georgia [11 inn] (3/23/23) Extra-innings victory Extra-innings loss 9-10, at #4 Texas A&M [12 inn] (3/30/24)

vs. Eastern Kentucky (2/16-18/24) Swept a 3-game series at Ole Miss (5/12-13/23) at Ole Miss (5/12-13/23) vs. Missouri (5/19-20/23) Swept a road series Swept a road SEC series Swept a SEC series Swept a 4-game series Rhode Island (3/4-6/22) Swept a doubleheader vs. Missouri (5/19/23)

Allowed 3 runs or fewer in a three-game series 2, vs. Chicago State (3/6-8/20) 3, vs. Rhode Island (3/4-6/22) 3, vs. Miss. State (3/27-29/15) Allowed 3 runs or fewer in a four-game series Allowed 3 runs or fewer in a SEC series Allowed 4 runs or fewer in a series 3, vs. UTSA (3/8-9/19) 4, vs. Georgia (4/23-25/15) 3, vs. Miss. State (3/27-29/15) 3, vs. Miss. State (3/27-29/15) Allowed 4 runs or fewer in a SEC series Allowed 3 runs or fewer in a road series Allowed 3 runs or fewer in a SEC road series

Overcome a deficit of 7+ runs 7 runs, [0-7] vs. Mississippi State (4/23/23)

Won a 1-0 game vs. Mercer (5/30/15) [NCAA Regional] vs. Ohio State (2/15/14) Lost a 1-0 game

vs. Austin Peay [9 inn.] (3/8/24) at #4 Texas A&M [12 inn.] (3/30/24) Walk-off win Walk-off loss







HITTER PROFILES

14 • CADE BELYEU

6-4 • 209 • FR • Auburn, AL • Auburn

- Is 3-for-4 with a 2B, HR, BB, 2 HBP as a pinch hitter Hit a pinch-hit double and scored in the 6th vs. Arkansas
- Hit his first career HR vs. APSU (3/10) a pinch-hit, tworun shot to right center

CAREER STATISTICS

YEAR	AVG	GP-GS	AB	R	Н	2B	3B	HR	RBI	SB-A
2024	.214	14-3	14	6	3	1	0	1	3	0-1

SEASON HIGHS	CAREER HIGHS
AB: 5, at Texas A&M (3/29)	5, at Texas A&M (3/29/24)
R: 2, vs. Jax State (3/26)	2, vs. Jax State (3/26/24)
H: 1, three times	1, three times
2B: 1, vs. Arkansas (3/23)	1, vs. Arkansas (3/23/24)
HR: 1, vs. APSU (3/10)	1, vs. APSU (3/10/24)
RBI: 2, vs. APSU (3/10)	2, vs. APSU (3/10/24)

16 • COLE EDWARDS

6-5 • 213 • FR • Hoover, AL • Spain Park

Hit a single 110 mph off the bat in his first career at-bat vs. Samford (2/27)

CAREER STATISTICS

YEAR	AVG	GP-GS	AB	R	Н	2B	3B	HR	RBI	SB-A
2024	.111	7-2	9	1	1	0	0	0	0	0-0

SEASON HIGHS	CAREER HIGHS
AB: 3, vs. UConn (3/2)	3, vs. UConn (3/2/24)
R: 1, vs. APSU (3/9)	1, vs. APSU (3/9/24)
H. 1 vs. Camford (2/27)	1 vs Camford (2/27/24)

7 • DERIC FABIAN

ΙF

ΙF

CAREER HIGHS

OF

OF

6-3 • 190 • JR • Ocala, FL • Florida

- Homered four times in five games from Mar. 3-10, going 8-for-17 with 10 RBI during the span
- Homered twice vs. Air Force and went 4-for-6 with three HR and six RBI in two games vs. UConn/Air Force

CAREER STATISTICS

YEAR	AVG	GP-GS	AB	R	н	2B	3B	HR	RBI	SB-A
2022*	.218	46-43	142	25	31	4	0	4	22	4-4
2023*	.289	22-10	38	9	11	0	0	2	10	5-5
2024	.219	25-21	73	12	16	2	0	5	21	3-3
TOTAL	.229	93-74	253	46	58	6	0	11	53	12-12

SEASON HIGHS

CAREER HIGHS AB: 5, at Vandy (3/17) 5, four times R: 4, vs. APSU (3/10) 4. vs. APSU (3/10/24) H: 3, two times 3. four times 2. vs. Florida A&M (3/2/22) 2B: 1, two times HR: 2. vs. Air Force (3/6) 2, vs. Air Force (3/6/24) RBI: 4. vs. APSU (3/10) 4. two times

10 • KALEB FREEMAN IF

6-0 • 202 • JR • Flowery Branch, GA • St. John's River

- 2023 NJCAA DII Second Team All-America
- Led NJCAA in BB (71) and ranked second in 2B (29)

CAREER STATISTICS

YEAR	AVG	GP-GS	AB	R	н	2B	3B	HR	RBI	SB-A	
2024	.000	5-0	5	0	0	0	0	0	1	0-0	
SEASON HIGHS CAR										REER HI	GHS

SEASON HIGHS

AB: 1. five times 1. five times 1, vs. APSU (3/9/24) RBI: 1, vs. APSU (3/9)

1 • CADEN GREEN

5-11 • 170 • SR • Tulsa, OK • Seminole State

- · Hit a solo HR with two outs in the 5th inning of the series finale at Texas A&M, his second of the season
- Collected a hit in all three games and went 3-for-7 in

CAREER STATISTICS

YEAR	AVG	GP-GS	AB	R	Н	2B	3B	HR	RBI	SB-A
2023	.211	51-48	147	23	31	4	0	2	21	2-3
2024	.227	17-8	22	5	5	0	0	2	3	0-0
ΤΩΤΔΙ	213	68-56	169	28	36	4	Π	4	24	7-3

SEASON HIGHS

AB: 4. at Texas A&M (3/28) 6, vs. Georgia Tech (3/14/23) R: 1. five times 2. three times H: 1, five times 2, five times 1, four times 2R: -HR: 1, two times 1. four times RBI: 2, vs. Troy (3/12) 3, at Ole Miss (5/12/23)

19 • CHRISTIAN HALL

- 6-2 254 SR Calera, AL UAB/UT Martin • Hit a pinch-hit homer in the 8th in the finale at A&M
- Hit a game-tying HR in the 8th inning of the walkoff win vs. APSU (3/8)

Ranks top 10 among SEC players in career hits (197). home runs (35) and games played (188)

CAREER STATISTICS

YEAR	AVG	GP-GS	AB	R	Н	2B	3B	HR	RBI	SB-A
2020*	.368	15-15	57	13	21	2	0	2	9	0-0
2021*	.271	47-47	170	32	46	9	0	9	37	1-1
2022**	.370	53-50	189	38	70	9	2	11	48	0-0
2023**	.258	53-53	194	21	50	10	0	8	34	0-0
2024	.217	20-14	46	9	10	2	0	5	11	0-0
TOTAL	.300	188-179	656	113	197	32	2	35	139	1-1

CAREER HIGHS SEASON HIGHS AB: 5, vs. UConn (3/2) 5, 11 times R: 2, vs. EKU (2/18) 5, at Grambling (3/27/21)

5. at Grambling (3/27/21) H: 2. two times 2B: 1, two times 2, two times HR: 1 five times 2 three times RBI: 3. vs. Samford (2/27) 8, at Arkansas State (2/27/21)

5 • JAVON HERNANDEZ ΙF

5-7 • 171 • SR • Danbury, CT • Jax State

- Hitting .250 (8-for-32) in SEC play
- Collected his third multi-hit game of the season vs. Jax State (3/26), going 2-for-2 in the game

CAREER STATISTICS

YEAR	AVG	GP-GS	AB	R	Н	2B	3B	HR	RBI	SB-A
2023*	.397	56-56	224	59	89	11	3	7	49	11-12
2024	.197	25-21	71	12	14	2	1	0	5	7-8
TOTAL	.349	81-77	295	71	103	13	4	7	54	18-20

SEASON HIGHS **AB:** 6, at Texas A&M (3/30)

6, two times 4. at Bellarmine (3/25/23) R: 2. vs. EKU (2/16) H: 3, at Vandy (3/17) 5, vs. Jacksonville (4/15/23) 2B: 1, two times 2, at Liberty (5/5/23) 1. seven times RBI: 2, vs. UAB (2/20) 4, two times

18 • **IKE IRISH**

6-2 • 203 • SO • Hudsonville, MI • St. Mary's Prep

- Riding a 14-game hitting streak dating back to 3/9
- Ranks 2nd in the SEC and 5th in the NCAA in RBI (43) Has multiple hits in five straight games, hitting .522
- (12-for-23) with 10 R, 2 2B, 4 HR, 14 RBI during span Has a hit in 24 of 27 games and has driven in a run in 23 of 27 games this season
- Became the fourth fastest player in program history to record his 100th career hit (68 games)
- Rated by D1 Baseball as the No. 10 catcher

CAREER STATISTICS

YEAR	AVG	GP-GS	AB	R	Н	2B	3B	HR	RBI	SB-A
2023	.361	58-58	238	48	88	24	1	6	50	3-3
2024	.367	27-27	109	34	40	8	1	10	43	4-4
TOTAL	.363	85-85	347	82	126	32	2	16	93	7-7

SEASON HIGHS CAREER HIGHS

AB: 6, at Texas A&M (3/30)	6, two times
R: 4, vs. WSU (2/24)	4, vs. WSU (2/24)
H: 4, vs. EKU (2/16)	4, three times
2B: 2, vs. Troy (3/12)	2, five times
HR: 2, vs. UConn (3/3)	2, vs. UConn (3/3/24)
RBI: 5, at Texas A&M (3/29)	5. two times

21 • MASON MANERS 0F

6-0 • 191 • SR • Vestavia Hills, AL • Jax State

- Is riding a six-game hitting streak entering the week
- Homered in three straight games from 3/23-28 Hit a walkoff HR in the 9th inning vs. APSU (3/8)
- Hit a game-tying HR in the 7th inning vs. Iowa (2/23)

Rated by D1 Baseball as the No. 75 outfielder

CAREER STATISTICS

YEAR	AVG	GP-GS	AB	R	Н	2B	3B	HR	RBI	SB-A
2021*	.294	15-9	34	8	10	1	0	0	4	1-1
2022*	.335	49-43	164	37	55	12	2	4	31	5-7
2023*	.346	57-57	217	63	75	12	3	12	45	4-4
2024	.348	27-26	89	27	31	5	2	6	14	5-5
TOTAL	.339	148-135	504	135	171	30	7	22	94	15-17

SEASON HIGHS AB: 5, at Vandy (3/16) R: 3, vs. APSU (3/10)

H: 3, vs. UConn (3/2) 2B: 1. five times HR: 1. six times RBI: 3. two times

CAREER HIGHS 6. two times

3. four times 4, at North Alabama (4/28/22) 3, at Bellarmine (5/20/22) 2, two times

6, at Eastern Kentucky (5/8/22)

26 • COOPER McMURRAY

6-3 • 261 • R-JR • Tulsa, OK • Kansas

- Is hitting .563 (9-for-16) with a .667 OBP and 3 HR, 12 RBI in the last five games
- Has hit seven HR in the last 13 games
- Ranks T-4th in the league in RBI (40) First five games: .118 AVG (2-for-17), 1 HR, 2 RBI
- Last 22 games: 427 AVG (32-for-75), 8 2B, 10 HR, 38 RBI
- Rated by D1 Baseball as the No. 7 first baseman

CAREER STATISTICS

ΙF

YEAR	AVG	GP-GS	AB	R	н	2B	3B	HR	RBI	SB-A
2022*	.248	42-33	113	16	28	6	0	9	19	0-0
2023	.272	43-41	136	37	37	6	0	14	49	1-1
2024	.370	27-27	92	25	34	8	0	11	40	0-0
TOTAL	.291	112-101	341	78	99	20	0	34	108	1-1

SEASON HIGHS	CAREER HIGHS
AB: 5, vs. Troy (3/12)	6, vs. Oklahoma (4/23/22)
R: 3, two times	3, four times
H: 4, vs. APSU (3/10)	4, vs. APSU (3/10/24)
2B: 3, vs. APSU (3/10)	3, vs. APSU (3/10/24)
HR: 1, 11 times	2, four times
RBI: 6, vs. WSU (2/23)	6, vs. WSU (2/23/24)

11 • GAVIN MILLER

5-11 • 202 • SO • Oakdale, PA • West Allegheny

- Hit a game-tying, pinch-hit homer in the 9th inning of
- the series finale at Texas A&M (3/30) Hit his first career HR vs. APSU (3/10) a 5th inning grand slam - and drove in a team-high five in the game Has a hit in his last three pinch-hit PAs - 2B, 1B, HR

CAREER STATISTICS

CAREER HIGHS

YEAR	AVG	GP-GS	AB	R	н	2B	3B	HR	RBI	SB-A
2023	.273	14-4	22	3	6	2	0	0	2	0-0
2024	.324	16-8	34	10	11	4	0	2	8	0-0
TOTAL	.304	30-12	56	13	17	6	Ω	2	10	0-0

0-0 SEASON HIGHS **CAREER HIGHS** AB: 5. vs. APSU (3/10) 5, two times R: 2, vs. APSU (3/10) 2, two times

H: 2, two times 2, three times **2B:** 1 four times 1. six times HR: 1, two times 1, two times RBI: 5, vs. APSU (3/10) 5, vs. APSU (3/10/24)

27 • BOBBY PEIRCE

0F

6-0 • 187 • GR • Scottsdale, AZ • S. Mountain

- Went 2-for-5 with a walk in the finale at Texas A&M,
- his first multi-hit game since Feb. 27 Named the Jax Classic MVP after hitting two HR, six RBI Hit a go-ahead, two-run HR vs. Iowa (2/23) and hit a

HR for the second straight day vs. Wichita State (2/24) CAREER STATISTICS

YEAR	AVG	GP-GS	AB	R	Н	2B	3B	HR	RBI	SB-A
2021	.200	8/2	15	3	3	1	0	0	4	0-0
2022	.284	48-38	162	33	46	7	4	10	31	5-6
2023	.343	46-45	181	43	62	10	2	5	26	4-5
2024	.215	24-24	93	22	20	2	2	4	16	2-3
TOTAL	.290	126-109	451	101	131	20	8	19	77	11-14

SEASON HIGHS

CAREER HIGHS AB: 5, six times 5, 22 times R: 3, vs. WSU (2/24) 4. vs. LSU (5/7/23) H: 3, two times 5. at Georgia Tech (4/11/23) 2B: 1, two times HR: 1. four times 1. 19 times

3 · CHRIS STANFIELD

OF

3, seven times

6-2 • 195 • SO • Tallahassee, FL • Chiles

- Has multiple hits in five straight games, hitting .455 (10-for-22) during the span
- His eight hits last weekend were T-2nd in the SEC
- Reached base in a season high 10 straight games Is third on the team with a .324 average in SEC play
- Hit his 2nd homer of the season vs. Jax State (3/26) Matched a career high with three hits vs. Troy (3/12)

CAREER STATISTICS

HR: 1, two times

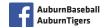
RBI: 4, vs. EKU (2/18)

RBI: 3, three times

YEAR	AVG	GP-GS	AB	R	Н	2B	3B	HR	RBI	SB-A
2023	.280	50-40	164	33	46	8	2	3	22	9-11
2024	.290	27-27	93	17	27	5	1	2	11	6-7
TOTAL	.284	77-67	257	50	73	13	3	5	33	15-18

101AL .204	,,	0,	23/	50	,,
SEASON HIGH	łS				
AB: 6, at Texa	s A8	M	(3/30	1)	
R: 3, vs. APSL	J (3/	10)			
H: 3, vs. Troy	(3/12	2)			
B: 1, five tim	es				

CAREER HIGHS 6. three times 3. three times 3, two times 1, 13 times 1. five times 4, vs. EKU (2/18/24)







6 • CALE STRICKLIN

5-10 • 197 • FR • Watkinsville, GA • North Oconee

- Made his SEC debut in the finale at A&M and went 1-for-2 with a HBP and 2 R in the game
- Has reached base in seven of 10 PA 2 H, 4 BB, HBP

CAREER STATISTICS

YEAR AVG GP-GS AB R H 2B 3B HR RBI 2024 .400 4-3 5 4 2 0 0 0 0

SEASON HIGHS CAREER HIGHS AB: 2. two times 2. two times R: 2, two times 2, two times H: 1, two times 1, two times

2 • COOPER WEISS

IF

C

5-11 • 201 • GR • Fort Myers, FL • Miami [OH]

- Has reached base 17 times in the last six games, good for a .548 on-base percentage
- Leads the SEC and is 3rd in the NCAA in stolen bases His 21 SB are the most by an Auburn player since 2012
- Is second among actice SEC players in stolen bases (46)
- Has set the program record with four stolen bases twice this season vs. EKU (2/18) and vs. Samford (2/27)
- Rated by D1 Baseball as the No. 9 shortstop

CAREER	STATISTICS

YEAR	AVG	GP-GS	AB	R	Н	2B	3B	HR	RBI	SB-A
2020*	.372	15-12	43	13	16	5	0	2	14	5-6
2021*	.208	44-44	144	27	30	6	4	3	24	1-2
2022*	.222	32-19	72	15	16	2	1	1	12	2-2
2023**	.303	53-53	201	48	61	15	1	12	46	17-18
2024	.307	26-26	88	27	27	7	0	3	21	21-24
TOTAL	.273	170-154	549	130	150	35	6	21	117	46-52

SEASON HIGHS

SEASON HIGHS	CAREER HIGHS
AB: 7, at Texas A&M (3/30)	7, at Texas A&M (3/30/24)
R: 4, vs. Samford (2/27)	4, two times
H: 3, three times	3, 12 times
2B: 2, vs. APSU (3/10)	2, four times
HR: 1, three times	2, at N. Kentucky (4/12/23)
RBI: 4, vs. APSU (3/10)	6, at Georgia State (5/2/21)

4 • CARTER WRIGHT

- 5-10 200 SR Blairsville, GA Iowa Western Hit a pinch-hit, go-ahead, two-run double in the 4th
- inning last Tuesday vs. Jax State (3/26)
 Turned in multiple hits in back-to-back SEC games at Vanderbilt (3/17) and vs. Arkasas (3/22)

CAPEED STATISTICS

YEAR	AVG	GP-GS	AB	R	н	2B	3B	HR	RBI	SB-A
2023	.226	20-7	31	3	7	0	0	0	7	0-0
2024	.214	11-6	28	5	6	2	0	0	3	1-1
TOTAL	.220	31-13	59	8	13	2	0	0	10	1-1

SEASON HIGHS	CAREER HIGHS
AB: 5, vs. Arkansas (3/22)	5, vs. Arkansas (3/22/24)
R: 2, at Vandy (3/17)	2, at Vandy (3/17/24)
H: 2, two times	2, three times
2B: 1, two times	1, two times
RBI: 2, vs. Jax State (3/26)	2, three times

PITCHER PROFILES

46 • CHASE ALLSUP RHP

6-2 • 235 • JR • Dothan, AL • Dothan

- · Has been in the starting rotation all seven weekends
- Leads the team with 37 Ks in 33.1 IP
- Matched a season high with 6.0 IP and turned in his second quality start vs. Arkansas (3/22)
- His 50 appearances are 2nd most among AU pitchers

PC: 97. vs. APSU (3/8)

YEAR	ERA	W-L	G/S	ΙP	н	R	ER	BB	K	BAA
2022	3.38	1-0	23/0	29.1	24	15	11	17	36	.226
2023	5.47	1-2	20/8	49.1	53	33	30	33	49	.273
2024	7.02	1-2	7/7	33.1	41	29	26	10	37	.297
TOTAL	5.38	3-4	50/15	112.0	118	77	67	60	122	.269

SEASON HIGHS **CAREER HIGHS** IP: 6.0, two times 7.0, vs. Missouri (5/19/23) H: 9, at Vandy (3/15) 6. vs. UConn (3/2/24) R: 7, at Vandy (3/15) 7, at Vandy (3/15/24) ER: 7. at Vandy (3/15) 7, at Vandy (3/15/24) K: 7, vs. APSU (3/8) 7, three times BB: 3, vs. lowa (2/23) 4, two times

41 • JOHN ARMSTRONG RHP

101, vs. Missouri (5/19/23)

CAREER HIGHS

7, at Florida (4/1/23)

3.1. two times

5-11 • 223 • JR • Marietta, GA • Harrison

- Struck out a season-high four batters in 2.1 IP vs. Ark
- Made a pair of appearances at Texas A&M
- Ranks 2nd on the team w/ 10 appearances this season

His 51 career appearances are the most among AU

CAREER STATISTICS

YEAR	ERA	W-L	G/S	ΙP	н	R	ER	BB	K	BAA
2022	4.26	1-0	19/0	19.0	20	13	9	11	21	.294
2023	5.40	6-2	22/1	36.2	38	27	22	20	34	.266
2024	2.08	0-1	10/0	17.1	12	5	4	8	22	.197
TOTAL	4.32	7-3	51/1	73.0	70	45	35	39	77	.257

SEASON HIGHS IP: 3.0. vs. UConn (3/2) H: 4, vs. APSU (3/8)

R: 2, two times 7, at Florida (4/1/23) FR: 2 vs APSII (3/8) 4 two times 5, vs. Texas A&M (4/7/23) K: 4, vs. Arkansas (3/22) BB: 2, two times 4, vs. Vanderbilt (5/24/23) PC: 47 vs Arkansas (3/22) 65 vs Texas A&M (4/7/23)

25 • TANNER BAUMAN LHP

6-4 • 225 • SR • Jacksonville, FL • St. John's River

- Leads the team and is T-6th in the league with 12 apps
- Has pitched twice in each of the last two series Matched a career high with 5 Ks in a season-high 2.1 scoreless IP vs. UConn (3/2)
- Holding opponents to a team-best .196 avg. against

CAREER STATISTICS

YEAR	ERA	W-L	G/S	IP	н	R	ER	BB	K	BAA
2023	5.77	4-1	22/3	53.0	53	35	34	28	42	.260
2024	4.61	2-1	12/0	13.2	10	7	7	7	19	.196
TOTAL	5.54	6-2	34/3	66.2	63	42	41	35	61	.247

SEASON HIGHS **CAREER HIGHS** IP: 2.1, vs. UConn (3/2) 4.1, vs. Texas A&M (4/6/23) H: 4. vs. Virginia (2/25) 7. vs. Southeastern (3/10/23) R: 3, at Vandy (3/17) 6, vs. Texas A&M (4/6/23) ER: 3, at Vandy (3/17) 6, vs. Texas A&M (4/6/23) K: 5. vs. UConn (3/2) 5. two times BB: 2, at Vandy (3/17) 3, three times 82, vs. Texas A&M (4/6/23) PC: 53, at Vandy (3/17)

33 • WILL CANNON RHP

6-1 • 201 • JR • Phenix City, AL • NW Florida State

- Matched a season high with 2.0 IP at Texas A&M Turned in 3.0 scoreless IP in two appearances vs. Ark
- Earned his first save of the season in the series finale NCBWA Preseason Stopper of the Year Watch List

CAREER STATISTICS

YEAR	ERA	W-L	G/S	ΙP	н	R	ER	BB	K	BAA
2023	4.41	3-2	23/3	49.0	54	27	24	28	44	.289
2024	5.54	0-0	9/0	13.0	15	8	8	7	17	.288
TOTAL	4.65	3-2	32/3	62.0	69	35	32	35	61	.289

SEASON HIGHS **CAREER HIGHS** IP: 2.0. four times 4.2. at Arkansas (3/19/23) H: 4, two times 8, vs. Miss State (4/23/23) R: 3, at Texas A&M (3/30) 5, vs. Miss State (4/23/23)

ER: 3, at Texas A&M (3/30) 5. vs. Miss State (4/23/23) K: 3, two times 4, three times **BB:** 3, at Texas A&M (3/30) 3. four times

77. at Florida (3/31/23) PC: 58. at Texas A&M (3/30)

23 • P. CARLSON

6-1 • 188 • JR • Mobile, Ala. • Faith Academy

- Earned a win in back-to-back appearances vs. South Alabama (3/19) and Arkansas (3/23)
- Retired all six batters and matched a career high with 4 Ks vs. South Alabama (3/19)
- All but two of his appearances have been scoreless
- Holding opponents to a team-best .196 avg. against

CAREER STATISTICS

YEAR ERA	W-L	G/S	IP	н	R	ER	BB	K	BAA
2022 8.59	1-1	5/0	7.1	8	7	7	3	10	.267
2023 4.50	1-1	15/0	16.0	17	10	8	16	20	.266
2024 1.46	2-1	9/0	12.1	9	2	2	4	13	.196
TOTAL 4 29	4-3	29/0	35.2	34	19	17	23	43	.243

TOTAL 4.23 4-3 23/0	JJ.2	J-	15	17	23	73	.243	
SEASON HIGHS						CAF	REER HI	GHS
IP: 2.0, three times					3.1, \	/s. Tro	oy (4/25	/23)
H: 3, two times							3, five ti	mes
R: 1, two times							3, two ti	mes
ER: 1, two times					3, vs	. MT	SU (3/13	/22)
K: 4, vs. S. Alabama (3/19)						4	4, two ti	mes
BB: 1, four times					3, ۱	/s. Tro	oy (4/25	/23)
PC: 42, at Vandy (3/15)					59, v	/s. Tro	oy (4/25	/23)

54 • K. COPELAND

LHP

6-2 • 181 • R-SR • Mobile, AL • Pensacola State

- Made his season debut Sunday vs. APSU (3/10)
- Earned a win in decisive games against No. 1LSU and No. 2 South Carolina last season

CAREER STATISTICS

YEAR	ERA	W-L	G/S	IΡ	н	R	ER	BB	K	BAA
2022	4.20	3-0	9/2	15.0	20	11	7	8	19	.328
2023	7.52	4-2	17/6	40.2	60	36	34	12	39	.349
2024	18.00	0-0	1/0	1.0	2	2	2	2	3	.400
TOTAL	6.83	7-2	27/8	56.2	82	49	43	22	61	.345

SEASON HIGHS CAPEED HIGHS IP: 1.0, vs. APSU (3/10) 5.1, vs. Missouri (5/19/23) H: 2, vs. APSU (3/10) 8, vs. Alabama (5/25/23) 5, vs. Georgia Tech (3/14/23) 5, vs. Georgia Tech (3/14/23) R: 2, vs. APSU (3/10) ER: 2, vs. APSU (3/10)

K: 3, vs. APSU (3/10) 8, vs. Kennesaw State (4/20/22) BB: 2, vs. APSU (3/10) 3. at UAB (4/4/23) PC: 29, vs. APSU (3/10) 91, vs. Missouri (5/19/23)

77 • Z. CROTCHFELT

LHP

6-3 • 215 • SO • Jackson, N.J. • Jackson Memorial

Made his first appearance since Mar. 15 vs. Jax State and turned in a scoreless 7th with 2 Ks

CAREER STATISTICS

	YEAR	ERA	W-L	G/S	ΙP	Н	R	ER	BB	K	BAA	
	2023	5.62	1-2	17/6	41.2	41	32	26	25	45	.253	
	2024	5.79	0-0	5/0	4.2	7	4	3	6	7	.333	
	TOTAL	5.63	1-2	22/6	46.1	48	36	29	31	52	.262	
SEASON HIGHS CAREER HIGHS									IGHS			

SEASON HIGHS

JEAJUN HIUHJ	CAREER HIGHS
IP: 1.1, two times	5.0, vs. Southeastern (3/11/23)
H: 3, vs. WSU (2/24)	6, vs. Georgia (3/25/23)
R: 2, two times	6, at Arkansas (3/18/23)
ER: 2, vs. WSU (2/24)	4, three times
K: 3, vs. WSU (2/24)	5, two times
BB: 2, vs. WSU (2/24)	4, vs. Miss State (4/23/23)
PC: 49, vs. WSU (2/24)	82, vs. Southeastern (3/11/23)

45 • J. GONZALEZ

RHP

6-4 • 233 • R-JR • Humacao, PR • Leadership Christian

- Returned to the rotation the first three weekends of SEC play after missing a start vs. Austin Peay
- Earned a win in each of his first two starts of the season and in three straight dating back to 2023

CAREER STATISTICS G/S

YEAR	ERA	W-L	G/S	ΙP	Н	R	ER	BB	K	BAA
2021	6.17	2-3	21/5	42.1	51	30	29	10	30	.293
2022	3.22	7-4	15/14	78.1	83	30	28	15	54	.276
2023	0.00	1-0	1/1	5.0	2	0	0	0	1	.125
2024	7.91	2-1	6/6	19.1	26	22	17	13	8	.313
TOTAL	4.59	12-8	43/26	145.0	162	82	74	38	93	.282


SEASON HIGHS IP: 5.0. vs. EKU (2/17)

H: 8, at Vandy (3/17) R: 6, vs. UConn (3/2) ER: 6. vs. UConn (3/2) K: 3, vs. Arkansas (3/23) BB: 3. two times PC: 73, at Vandy (3/17)

CAREER HIGHS 9.0. vs. Vanderbilt (4/10/22) 9, two times

9, vs. Mississippi State (4/11/21) 9, vs. Mississippi State (4/11/21) 8, two times 5. at Arkansas (4/3/21) 110, at Mississippi State (4/16/22)





IP H R ER BB K BAA



32 • GRIFFIN GRAVES LHP

5-10 • 184 • FR • Jackson, TN • Trinity Christian

- · Earned the win and pitched 2.0 scoreless innings in his
- collegiate debut vs. UAB (2/20) Struck out a pair of batters in 0.2 IP vs. Air Force (3/6)

CAREER STATISTICS YEAR ERA W-L G/S

PC: 26, vs. UAB (2/20)

2024	3.00	1-0	3/0	3.0	4	2	1	3	4	.308	
SEASO	N HIGH	IS			CAREER HIGHS						
IP: 2.0	, vs. UA	B (2/2	0)					2.0, v	s. UA	AB (2/20/24)	
H: 2, v	s Air Fo	rice (3,	/6)				2	2, vs. <i>F</i>	Air Fo	rce (3/6/24)	
R: 2, v	s. Samf	ord (2)	(27)				2, vs. Samford (2/27/24)				
ER: 1, \	s. Sam	ford (2	/27)				1,	vs. S	amfo	rd (2/27/24)	
K: 2, tv	vo time	!S								2, two times	
BB: 2, 1	vs. Sam	ford (2	2/27)				2,	vs. S	amfo	rd (2/27/24)	

29 • C. HERBERHOLZ

RHP

26, vs. UAB (2/20/24)

5-11 • 195 • R-SR • Scottsboro, AL • Southern Union

- Is second on the team with 28 Ks in 19.1 IP
- Has made back-to-back midweek starts
- Struck out a career-high 7 in 4.0 IP vs. Jax State (3/26)
- Struck out the final six batters he faced and earned the 3.0-inning save in the series finale opening weekend
- Led Auburn with a 2.30 ERA in 10 appearances and five starts in SEC play last year

CAREER STATISTICS

YEAR ERA	W-L G/S	IP	Н	R	ER	BB	K	BAA
2020* 10.43	0-4 5/4	14.2	17	19	17	10	13	.288
2021* 13.50	0-0 1/0	0.2	0	1	1	1	1	.000
2023 4.18	1-3 17/8	47.1	51	26	22	22	41	.283
2024 5.12	1-1 7/3	19.1	22	12	11	5	28	.282
TOTAL 5.54	2-8 30/16	82.0	91	58	51	38	83	

SEASON HIGHS	CAREER HIGHS
IP: 4.0, vs. UConn (3/2)	5.0, two times
H: 6, vs. UConn (3/2)	6, three times
R: 3, vs. Jax State (3/26)	6, at N.C. State (2/23/20)
ER: 3, vs. Jax State (3/26)	6, at N.C. State (2/23/20)
K: 7, vs. Jax State (3/26)	7, vs. Jax State (3/26/24)
BB: 2, vs. APSU (3/10)	4, two times
PC: 60, two times	92, at S. Carolina (4/29/23)

47 • C. KESHOCK RHP

6-5 • 224 • SO • Spanish Fort, Ala. • Spanish Fort

Turned in a clean 9th inning and ended the game vs. Samford (2/27) with a strikeout

IP H R ER BB

CAREER STATISTICS YEAR ERA W-L G/S

2024 20.25	U-U	2/0	1.1	2	3	3	2	- 1	.333		
TOTAL 31.15	0-0	7/0	4.1	12	15	15	4	4	.480		
SEASON HIGHS	EASON HIGHS							CAI	REER H	IIGHS	
IP: 1.0, vs. Sam	ford ((2/27)			1.1, at S. Carolina (4/30/23)						
H: 2, vs. APSU ((3/9)					4, vs. Georgia (3/25/23)					
R: 3, vs. APSU ((3/9)					7	7, vs. (Georg	gia (3/2	5/23)	

23) 23) 7, vs. Georgia (3/25/23 ER: 3, vs. APSU (3/9) K: 1. vs. Samford (2/27) 1. four times 2, vs. APSU (3/9/24) BB: 2, vs. APSU (3/9) PC: 25, vs. APSU (3/9) 25, vs. APSU (3/9/24)

38 • CONNER McBRIDE

2023 36.00 0-0 5/0 3.0 10 12 12

RHP

6-1 • 205 • JR • San Diego, CA • St. John's River

- Made his first career SEC start vs. Arkansas (3/21)
- Made four midweek starts with three straight midweek wins - all of 5.0 IP - to start the season
- Earned his first win in an Auburn uniform vs. Samford 5.0 IP, 2 H, 1 R, 0 BB, 5 K (63 pitches/44 strikes)
- Allowed 2 R in 5.0 IP with 0 BB and 4 K vs. Air Force
- Allowed just one hit a solo HR in 5.0 IP vs. Troy

CAREER STATISTICS

YEAR	ERA	W-L	G/S	ΙP	Н	R	ER	BB	К	BAA
2024	4.21	3-1	6/6	25.2	22	12	12	8	22	.237

SEASON HIGHS CAREER HIGHS IP: 5.0, three times 5.0, three times H: 7, vs. Air Forice (3/6) 7, vs. Air Force (3/6/24) R: 6. at Texas A&M (3/28) 6. at Texas A&M (3/28/24) ER: 6, at Texas A&M (3/28) 6, at Texas A&M (3/28/24) K: 5, vs. Samford (2/27) 5, vs. Samford (2/27/24)

BB: 2. four times 2. four times PC: 70, four times 70, four times

22 • HAYDEN MURPHY

6-3 • 191 • SO • Chula, GA • Tiftarea Academy

- Finished the run-rule victory vs. Wichita State (2/24) with a strikeout
- Finished the middle game vs. UConn with a scoreless IP

CAREER STATISTICS

YEAR	ERA	W-L	G/S	ΙP	Н	R	ER	BB	K	BAA
2023	11.00	1-0	12/1	18.0	32	22	22	8	11	.386
2024	7.36	0-0	5/0	3.2	6	3	3	4	4	.400
TOTAL	.10.38	1-0	17/1	21.2	38	25	25	12	15	.388

SEASON HIGHS **CAREER HIGHS** IP: 1.0, three times 3.1, vs. Samford (4/18/23) H: 2, two times 7, vs. Texas A&M (4/7/23) R: 2, at Vandy (3/15) 5, two times ER: 2, at Vandy (3/15) 5. two times K: 1, four times 2, five times **BB:** 2, vs. APSU (3/9) 2, three times 64, vs. Texas A&M (4/7/23) PC: 27. at Vandy (3/15)

24 • CARSON MYERS

6-2 • 204 • JR • Bowling Green, KY • UAB

- Part of the starting rotation the first five weekends
- Turned in 1.2 IP in relief vs. Arkansas (3/23) and 2.1 at Texas A&M (3/30)
- Named SEC Co-Pitcher of the Week after throwing 6.0 scoreless innings with a career-high eight strikeouts opening weekend vs. EKU
- Third on the team in IP (24.2)

CAREER STATISTICS

YEAR	ERA	W-L	G/S	ΙP	Н	R	ER	BB	K	BAA	
2022*	6.99	2-3	25/0	28.1	28	25	22	17	28	.259	
2023*	3.52	3-5	14/13	71.2	60	30	28	34	70	.231	
2024	4.74	1-2	7/5	24.2	26	13	13	13	18	.265	
TOTAL	4 55	6-10	46/18	124 2	114	68	63	64	116		

SEASON HIGHS	CAREER HIGHS
IP: 6.0, vs. EKU (2/18)	8.0, at MTSU (5/14/23)
H: 7, vs. APSU (3/9)	10, at FIU (3/26/23)
R: 4, two times	7, vs. UTSA (4/30/23)
ER: 4, two times	7, vs. UTSA (4/30/23)
K: 8, vs. EKU (2/18)	8, vs. EKU (2/18/24)
BB: 4, vs. UConn (3/3)	5, at Charlotte (4/23/23)
PC: 82, vs. Virginia (2/25)	101, at Charlotte (4/23/23)

12 • DREW NELSON

5-11 • 206 • SO • Troy, AL • Pike Liberal Arts

- Made his season debut Sunday vs. APSU (3/10)
- · 11 of his 18 appearances last year came vs SEC foes

CAREER STATISTICS

YEAR	ERA	W-L	G/S	ΙP	Н	R	ER	BB	K	BAA
2023	6.34	3-3	18/5	32.2	26	24	23	20	32	.220
2024	0.00	0-0	1/0	0.2	1	0	0	1	1	.333
TOTAL	6.21	3-3	19/5	33.1	27	24	23	21	33	.223

CAREER HIGHS
7.0, vs. North Alabama (3/28/23)
4, vs. USC (2/26/23)
4, two times
4, two times

K: 1, vs. APSU (3/10) 7, vs. North Alabama (3/28/23) **BB:** 1, vs. APSU (3/10) 3, four times PC: 22. vs. APSU (3/10) 93. vs. North Alabama (3/28/23)

43 • ALEX PETROVIC

RHP

46, at Texas A&M (3/29/24)

6-5 • 232 • FR • Cypress, TX • Concordia Lutheran

- Made his SEC debut at Texas A&M (3/29)
- Struck out three batters in a scoreless IP vs. lax State
- Turned in a season-high 3.0 IP with 4 Ks vs. USA (3/19) Allowed a HR to the first batter he faced but responded

to retire the next eight batters on 24 pitches (19 strikes) CAREER STATISTICS

PC: 46, at Texas A&M (3/29)

YEAR ERA W-L G/S IP H R ER 2024 4.26 0-0 4/0 6.1 10 4 3 R ER BB K BAA

SEASON HIGHS	CAREER HIGHS
IP: 3.0, vs. S. Alabama (3/19)	3.0, vs. S. Alabama (3/19/24)
H: 5, at Texas A&M (3/29)	5, at Texas A&M (3/29/24)
R: 2, at Texas A&M (3/29)	2, at Texas A&M (3/29/24)
ER: 2, at Texas A&M (3/29)	2, at Texas A&M (3/29/24)
K: 4, vs. S. Alabama (3/19)	4, vs. S. Alabama (3/19/24)
BB: 1, vs. Austin Peay (3/9)	1. vs. Austin Peav (3/9/24)

40 · CAM TILLY

RHP

6-1 • 201 • FR • Newburgh, IN • Castle

- Earned a win in three straight outings from 2/23-3/10
- Struck out three batters in 2.0 scoreless IP and earned his first collegiate win in the comeback vs. lowa (2/23)
- Turned in a season-high 4.0 IP in the finale vs. UConn Pitched 2.2 scoreless IP in the opener vs. Arkansas (3/21)
- Won gold with the USA Baseball U18 National Team at 2022 WBSC Baseball World Cup

CAREER STATISTICS

RHP

LHP

YEAR ERA W-L G/S IP H R ER BB K BAA 2024 7.31 3-0 9/0 16.0 15 14 13 8 13 .238

SEASON HIGHS CAREER HIGHS IP: 4.0, vs. UConn (3/3) 4.0, vs. UConn (3/3/24) H: 6. at Vandy (3/16) 6. at Vandy (3/16/24) R: 7, at Vandy (3/16) ER: 7, at Vandy (3/16) 7, at Vandy (3/16/24) 7, at Vandy (3/16/24) K: 3, vs. lowa (2/23) 3. vs. Iowa (2/23/24) BB: 3, at Vandy (3/16) 3, at Vandy (3/16/24) PC: 49, two times 49, two times

20 • DYLAN WATTS

RHP

6-2 • 187 • SO • Enumclaw, WA • Tacoma

- Has a 15-1 strikeout-to-walk ratio
- Turned in a season-high 2.2 scoreless IP at Texas A&M
- Turned in a scoreless 9th inning and earned his first career save vs. South Alabama (3/19)
- Turned in a 0.23 ERA in 14 app at Tacoma CC in 2023 Named 2023 NWAC First Team All-Region

CAREER STATISTICS

 YEAR
 ERA
 W-L
 G/S
 IP
 H
 R
 ER
 BB
 K
 BAA

 2024
 2.77
 0-0
 8/0
 13.0
 15
 7
 4
 1
 15
 .288

SEASON HIGHS **CAREER HIGHS** IP: 2.2. at Texas A&M (3/28) 2.2, at Texas A&M (3/28/24) **H:** 6, vs. APSU (3/9) **R:** 3, vs. APSU (3/9) 6, vs. APSU (3/9/24) 3, vs. APSU (3/9/24) ER: 2, at Vandy (3/16) 2, at Vandy (3/16/24) **K:** 4, vs. APSU (3/9) **BB:** 1, vs. UAB (2/20) 4, vs. APSU (3/9/24) 1, vs. UAB (2/20/24) PC: 45, vs. APSU (3/9) 45, vs. APSU (3/9/24)



PITCHING CAREERS

Date	FRESHMAN YEAR	P'S AU	IBUF	KN A	PPE	:AH	KAN	LES				
		DEC						BB			ERA	NP
2/20 2/25	vs. Kansas State (W, 12-1) YALE (W, 9-0)	_	-	1.0 1.0	0	0	0	0 2	3 2	0	0.00	14 25
3/2	UAB (W, 16-1)	_	_	1.0	0	0	0	1	2	0	0.00	20
3/9	vs. Tennessee Tech (W, 4-3)	-	-	2.0	2	0	0	1	3	0	0.00	39
3/13	MIDDLE TENNESSEE-G1 (W, 10-	7) -	-	1.1	3	1	0	1	3	0	0.00	35
3/18	#1 OLE MISS (W, 19-5)	-	-	1.1	2	4	2	2	2	1	2.35	49
3/26	at Texas A&M (L, 4-5 [11])	-	-	0.1	0	0	0	0	0	0	2.25	1
3/27 4/5	at Texas A&M (W, 13-9) at UAB (W, 6-4)	W S	_	1.0 2.1	0	1	0 1	1 0	0	0 1	2.00 2.38	19 34
4/12	SAMFORD (W, 4-1)	-	-	2.0	1	0	0	0	5	0	2.03	33
4/19	ALABAMA STATE (W, 6-5 [10])	_	-	0.2	0	0	0	2	0	0	1.93	15
4/22	SOUTH CAROLINA (W, 6-3)	-	-	0.2	0	0	0	0	0	0	1.84	5
4/26	at Jax State (W, 8-4)	-	-	2.2	2	1	1	0	3	1	2.08	31
4/30	at #1 Tennessee (W, 8-6)	-	-	1.1	2	1	1	1	1	0	2.41	41
5/6	#3 ARKANSAS (L, 8-11)	-	-	1.2	1	0	0	1	0	0	2.21	21
5/8 5/14	#3 ARKANSAS (L, 4-7) ALABAMA (W, 6-4)	- S	-	0.2 2.0	1 1	1	1 0	2	0 2	0	2.57 2.35	22 21
5/17	at Samford (W, 8-4)	-	_	1.0	1	0	0	1	2	0	2.25	21
5/20	at Kentucky (W, 6-3)	_	-	1.0	1	1	1	0	1	1	2.52	14
5/21	at Kentucky (L, 3-6)	-	-	2.0	2	1	1	0	2	0	2.67	28
5/25	vs. Kentucky (L, 1-3)	-	-	1.0	0	0	0	0	3	0	2.57	20
6/12	at #3 Oregon State (L, 3-4)	-	-	0.2	1	1	1	1	0	0	2.83	11
6/21	vs. Arkansas (L, 1-11)	-	-	0.2	2	2	2	1	1	0	3.38	21
	SOPHOMORE YEAR					_						
Date_	Opp (Res.)	DEC		<u>IP</u>			ER_				ERA	<u>NP</u>
2/17 2/24	*INDIANA (W, 8-4) *USC (W, 5-3)	_	-	2.0 3.2	3 5	2	2	2	4 2	1 0	9.00 4.76	48 72
2/2 4 3/3	LIPSCOMB (W, 7-3)	- S	-	3.0	1	1	1	2	5	1	4.76	55
3/7	UAB (W, 4-1)	S	_	3.1	3	1	1	1	3	0	3.75	46
3/11	SOUTHEASTERN (L, 3-8)	-	-	1.0	4	2	2	0	2	0	4.85	23
3/14	GEORGIA TECH (W, 12-11 [12])	-	-	0.2	4	3	3	0	0	0	6.59	20
3/19	at #3 Arkansas (L, 0-5)	-	-	0.1	4	2	2	0	1	0	7.71	19
3/24	GEORGIA (W, 6-3)	-	-	2.2	1	1	0	1	3	0	6.48	50
4/2 4/4	at #2 Florida (L, 8-17)	-	-	0.0	1	1	1 0	3	0 1	0	7.02 6.62	25 13
4/4 4/7	at UAB (L, 5-6) TEXAS A&M (W, 10-9)	-	-	0.1	0	0	0	2	0	0	6.50	11
4/11	*at Georgia Tech (L, 8-12 [10])	_	_	3.0	5	6	6	4	3	2	8.14	74
4/16	at Alabama (L, 1-6)			0.1	1	0	0	1	0	0	8.02	12
4/22	MISS STATE (L, 10-11)	-	-	2.0	3	3	3	2	4	1	8.49	49
4/30	at #2 South Carolina (L, 7-8)	-	-	2.2	1	1	0	3	3	0	7.62	64
5/5	*#1 LSU (L, 0-3)	L	-	4.0	3	2	2	2	1	1	7.20	72
5/12 5/19	*at Ole Miss (W, 16-4 [8]) *MISSOURI (W, 4-0)	- W	- X	2.1 7.0	4	3	2	1 2	1 7	0	7.24 5.95	52 101
را رر	*vs. Vanderbilt (L, 4-6)	L	-	5.0	3	3	3	4	2	0		81
5/24	vs. vaac.b (2, . o)	_							_	U	5.89	01
5/24 2024 .		_							_	U	5.89	01
2024 -	JUNIOR YEAR				Н	R	FR	RR				
2024 - Date	· JUNIOR YEAR Opp (Res.)	DEC -			<u>Н</u>	<u>R</u>	<u>ER</u>	BB 0		HR 2	5.89 ERA 5.79	NP 81
2024 -	JUNIOR YEAR		QS - -	ΙP					50	HR	ERA	<u>NP</u>
2024 - Date 2/16 2/23	JUNIOR YEAR Opp (Res.) *EKU (W, 17-6 [7]) *vs. #18 Iowa (W, 7-5) *UCONN (W, 8-1)	DEC -	QS -	IP 4.2	5	5	3	0	<u>50</u> 5 5 6	HR 2	ERA 5.79	NP 81 80 85
2024 - Date 2/16 2/23 3/2 3/8	UNIOR YEAR Opp (Res.) *EKU (W, 17-6 [7]) *vs. #18 lowa (W, 7-5) *UCONN (W, 8-1) *AUSTIN PEAY (W, 7-6)	DEC - - W -	QS - - X -	IP 4.2 3.1 6.0 4.2	5 5 6 4	5 3 1 4	3 3 1 4	0 3 2 1	50 5 5 6 7	HR 2 0 1 0	ERA 5.79 6.75 4.50 5.30	NP 81 80 85 97
2024 - Date 2/16 2/23 3/2 3/8 3/15	UNIOR YEAR Opp (Res.) *EKU (W, 17-6 [7]) *vs. #18 lowa (W, 7-5) *UCONN (W, 8-1) *AUSTIN PEAY (W, 7-6) *at #8 Vanderbilt (L, 1-11)	DEC - - W - L	QS - - X -	IP 4.2 3.1 6.0 4.2 4.0	5 6 4 9	5 3 1 4 7	3 3 1 4 7	0 3 2 1 2	50 5 5 6 7 4	HR 2 0 1 0 1	ERA 5.79 6.75 4.50 5.30 7.15	NP 81 80 85 97 90
2024 - Date 2/16 2/23 3/2 3/8 3/15 3/22	UNIOR YEAR Opp (Res.) *EKU (W, 17-6 [7]) *vs. #18 lowa (W, 7-5) *UCONN (W, 8-1) *AUSTIN PEAY (W, 7-6) *at #8 Vanderbit (L, 1-11) ##1 ARKANSAS (L, 5-6)	DEC - - W - L	QS - - X - - X	IP 4.2 3.1 6.0 4.2 4.0 6.0	5 6 4 9 5	5 3 1 4 7 4	3 3 1 4 7 3	0 3 2 1 2	50 5 5 6 7 4 5	HR 2 0 1 0 1 1 1	ERA 5.79 6.75 4.50 5.30 7.15 6.59	NP 81 80 85 97 90 87
2024 - Date 2/16 2/23 3/2 3/8 3/15 3/22	UNIOR YEAR Opp (Res.) *EKU (W, 17-6 [7]) *vs. #18 lowa (W, 7-5) *UCONN (W, 8-1) *AUSTIN PEAY (W, 7-6) *at #8 Vanderbilt (L, 1-11) *#1 ARKANSAS (L, 5-6) *at #4 Texas A&M (L, 8-12)	DEC W - L - L	QS - X - - X	IP 4.2 3.1 6.0 4.2 4.0 6.0 4.2	5 6 4 9 5 7	5 3 1 4 7 4 5	3 3 1 4 7 3 5	0 3 2 1 2 1	50 5 6 7 4 5	HR 2 0 1 0 1	ERA 5.79 6.75 4.50 5.30 7.15	NP 81 80 85 97 90 87
2024 - Date 2/16 2/23 3/2 3/8 3/15 3/22 3/29	UNIOR YEAR Opp (Res.) *EKU (W, 17-6 [7]) *vs. #18 Iowa (W, 7-5) *UCONN (W, 8-1) *AUSTIN PEAY (W, 7-6) *at #8 Vanderbilt (L, 1-11) *#1 ARKANSAS (L, 5-6) *at #4 Texas A&M (L, 8-12)	DEC W - L - L	QS - X - - X	IP 4.2 3.1 6.0 4.2 4.0 6.0 4.2	5 6 4 9 5 7	5 3 1 4 7 4 5	3 3 1 4 7 3 5	0 3 2 1 2 1	50 5 6 7 4 5	HR 2 0 1 0 1 1 1	ERA 5.79 6.75 4.50 5.30 7.15 6.59	NP 81 80 85 97 90 87
2024 - Date 2/16 2/23 3/2 3/8 3/15 3/22 3/29 2022 - Date	UNIOR YEAR Opp (Res.) *EKU (W, 17-6 [7]) *vs. #18 lowa (W, 7-5) *UCONN (W, 8-1) *AUSTIN PEAY (W, 7-6) *at #8 Vanderbilt (L, 1-11) *#1 ARKANSAS (L, 5-6) *at #4 Texas A&M (L, 8-12) IOHN ARMSTRO FRESHMAN YEAR Opp (Res.)	DEC W - L - L	OS - X - X - X - AUB	IP 4.2 3.1 6.0 4.2 4.0 6.0 4.2 URN	5 6 4 9 5 7 AP	5 1 4 7 4 5 PE	3 1 4 7 3 5 ARA	0 3 2 1 2 1 1 NCE	50 5 5 6 7 4 5 5	HR 2 0 1 0 1 1 2 HR	5.79 6.75 4.50 5.30 7.15 6.59 7.02	NP 81 80 85 97 90 87 76
2024 - Date 2/16 2/23 3/2 3/8 3/15 3/22 3/29 2022 - Date 2/18	UNIOR YEAR Opp (Res.) *EKU (W, 17-6 [7]) *vs. #18 lowa (W, 7-5) *UCONN (W, 8-1) *AUSTIN PEAY (W, 7-6) *at #8 Vanderbilt (L, 1-11) *#1 ARKANSAS (L, 5-6) *at #4 Texas A&M (L, 8-12) IOHN ARMSTRO FRESHMAN YEAR Opp (Res.) vs. Oklahoma (L, 0-3)	DEC - W - L - L NG'S /	QS - X - X - AUBI	IP 4.2 3.1 6.0 4.2 4.0 6.0 4.2 URN IP 1.0	5 6 4 9 5 7 AP	5 3 1 4 7 4 5 PE /	3 1 4 7 3 5 ARA ER	0 3 2 1 2 1 1 NCE BB	50 5 6 7 4 5 5 s	HR 2 0 1 0 1 1 2 2 HR 0	ERA 5.79 6.75 4.50 5.30 7.15 6.59 7.02	NP 81 80 85 97 90 87 76
2024 - Date 2/16 2/23 3/2 3/8 3/15 3/22 3/29 2022 - Date 2/18 2/19	UNIOR YEAR Opp (Res.) *EKU (W, 17-6 [7]) *vs. #18 Iowa (W, 7-5) *UCONN (W, 8-1) *AUSTIN PEAY (W, 7-6) *at #8 Vanderbilt (L, 1-11) *#1 ARKANSAS (L, 5-6) *at #4 Texas A&M (L, 8-12) IOHN ARMSTRO FRESHMAN YEAR Opp (Res.) vs. Oklahoma (L, 0-3) vs. #12 Texas Tech (W, 2-1)	DEC - W - L - L NG'S A		P 4.2 3.1 6.0 4.2 4.0 6.0 4.2 URN IP 1.0 0.2	5 6 4 9 5 7 AP H 0 0	5 3 1 4 7 4 5 PE / 0 0	3 3 1 4 7 3 5 ARA 0 0	0 3 2 1 2 1 1 NCE BB 0 1	50 5 6 7 4 5 5 S	HR 2 0 1 1 1 2 2 HR 0 0 0	ERA 5.79 6.75 4.50 5.30 7.15 6.59 7.02 ERA 0.00	NP 81 80 85 97 90 87 76 NP 8 13
2024 - Date 2/16 2/23 3/2 3/8 3/15 3/22 3/29 2022 - Date 2/18 2/19 2/25	UNIOR YEAR Opp (Res.) *EKU (W, 17-6 [7]) *vs. #18 Iowa (W, 7-5) *UCONN (W, 8-1) *AUSTIN PEAY (W, 7-6) *at #8 Vanderbilt (L, 1-11) *#1 ARKANSAS (L, 5-6) *at #4 Texas A&M (L, 8-12) IOHN ARMSTRO FRESHMAN YEAR Opp (Res.) vs. Oklahoma (L, 0-3) vs. #12 Texas Tech (W, 2-1) YALE (W, 9-0)	DEC	QS X	IP 4.2 3.1 6.0 4.2 4.0 6.0 4.2 URN IP 1.0 0.2 0.2	5 6 4 9 5 7 AP H 0 0	5 3 1 4 7 4 5 PE / 0 0	3 3 1 4 7 3 5 ARA 0 0	0 3 2 1 2 1 1 1 NCE BB 0 1	50 5 6 7 4 5 5 S S 0 2	HR 2 0 0 1 1 1 2 2 HR 0 0 0 0	ERA 5.79 6.75 4.50 5.30 7.15 6.59 7.02 ERA 0.00 0.00	NP 81 80 85 97 90 87 76 NP 8 13
2024 - Date 2/16 2/23 3/2 3/8 3/15 3/22 3/29 2022 - Date 2/18 2/19 2/25 2/26	JUNIOR YEAR	DEC - L DEC	QS - X - X - X - X - X - X - X - X - X -	IP 4.2 3.1 6.0 4.2 4.0 6.0 4.2 URN IP 1.0 0.2 0.2 0.2	5 6 4 9 5 7 AP H 0 0 0	5 3 1 4 7 4 5 PE / 0 0 0	3 1 4 7 3 5 ARA 0 0 0	0 3 2 1 2 1 1 1 NCE BB 0 1 0	50 5 5 6 7 4 5 5 5 S S 0 1 0 2 1	HR 2 0 1 1 1 1 2 2 HR 0 0 0 0 0	ERA 5.79 6.75 4.50 5.30 7.15 6.59 7.02 ERA 0.00 0.00 0.00 0.00	NP 81 80 85 97 90 87 76 NP 8 13 9
2024 - Date 2/16 2/23 3/2 3/8 3/15 3/22 2/26 2/18 2/19 2/25 2/26 3/1	UNIOR YEAR Opp (Res.) *EKU (W, 17-6 [7]) *vs. #18 lowa (W, 7-5) *UCONN (W, 8-1) *AUSTIN PEAY (W, 7-6) *at #8 Vanderbilt (L, 1-11) *#1 ARKANSAS (L, 5-6) *at #4 Texas A&M (L, 8-12) IOHN ARMSTRO FRESHMAN YEAR Opp (Res.) vs. Oklahoma (L, 0-3) vs. #12 Texas Tech (W, 2-1) YALE-GZ (L, 4-5 [10]) ALABAMA STATE (W, 13-7)	DEC	QS X	IP 4.2 3.1 6.0 4.2 4.0 6.0 4.2 URN IP 1.0 0.2 0.2	5 6 4 9 5 7 AP H 0 0	5 3 1 4 7 4 5 PE / 0 0	3 3 1 4 7 3 5 ARA 0 0	0 3 2 1 2 1 1 1 NCE BB 0 1	50 5 6 7 4 5 5 S S 0 2	HR 2 0 0 1 1 1 2 2 HR 0 0 0 0	ERA 5.79 6.75 4.50 5.30 7.15 6.59 7.02 ERA 0.00 0.00	NP 81 80 85 97 90 87 76 NP 8 13 9 12 16
2024 - Date	JUNIOR YEAR	DEC	OS - X - X - X - X - X - X - X - X - X -	IP 4.2 3.1 6.0 4.2 4.0 6.0 4.2 URN IP 1.0 0.2 0.2 0.2 0.2	5 6 4 9 5 7 AP 0 0 1 1	5 3 1 4 7 4 5 PE 0 0 0 0	3 3 1 4 7 3 5 ARA 0 0 0 0	0 3 2 1 2 1 1 1 NCE BB 0 1 0 0	50 5 6 7 4 5 5 S S O 1 0 2 1 2	HR 2 0 1 1 1 2 2 HR 0 0 0 0 0	ERA 5.79 6.75 4.50 5.30 7.15 6.59 7.02 ERA 0.00 0.00 0.00 0.00 0.00	NP 81 80 85 97 90 87 76 NP 8 13 9
2024 - Date 2/16 2/23 3/2 3/2 3/25 2/26 3/1 3/9 3/11 3/17	JUNIOR YEAR	DEC - L	OS X	P 4.2 3.1 6.0 4.2 4.0 6.0 4.2 URN IP 1.0 0.2 0.2 0.1 0.1 0.0	5 6 4 9 5 7 AP H 0 0 1 1	5 3 1 4 7 4 5 PE R 0 0 0 0 0 0 3 3 3	3 3 1 4 7 3 5 ARA 0 0 0 0 0 0 0	0 3 2 1 2 1 1 1 NCE BB 0 1 0 0 0 0 2 2	50 5 6 7 4 5 5 S S 0 2 1 2 1 1 0	HR 2 0 1 1 1 2 2 HR 0 0 0 0 0 0 0	ERA 5.79 6.75 4.50 5.30 7.15 6.59 7.02 ERA 0.00 0.00 0.00 0.00	NP 81 80 85 97 90 87 76 NP 8 13 9 12 16 5 18 19
2024 - Date 2/16 2/23 3/8 3/15 3/22 3/8 2/26 2/18 2/19 2/25 2/26 3/1 3/17 3/17 3/22	JUNIOR YEAR Opp (Res.) *EKU (W, 17-6 [7]) *vs. #18 lowa (W, 7-5) *UCONN (W, 8-1) *AUSTIN PEAY (W, 7-6) *at #8 Vanderbilt (L, 1-11) *#1 ARKANSAS (L, 5-6) *at #4 Texas A&M (L, 8-12) JOHN ARMSTRO FRESHMAN YEAR Opp (Res.) vs. Oklahoma (L, 0-3) vs. #12 Texas Tech (W, 2-1) YALE (W, 9-0) YALE-G2 (L, 4-5 [10]) ALABAMA STATE (W, 13-7) vs. Tennessee Tech (W, 4-3) MIDDLE TENNESSEE (L, 8-10) #1 OLE MISS (L, 6-13) vs. South Alabama (W, 13-12)	DEC	QS	P 4.2 3.1 6.0 4.2 4.0 6.0 4.2 URN	5 6 4 9 5 7 AP H 0 0 0 1 1 1 0 2 0	5 1 4 7 4 5 PE R 0 0 0 0 0 3 3	3 3 1 4 7 3 5 ARA 0 0 0 0 0 0 0 0	0 3 2 1 2 1 1 1 NCE BB 0 0 0 0 0 2 2	50 5 6 7 4 5 5 S S 0 2 1 2 1 1 0 0	HR 2 0 1 1 0 1 1 1 2 2 HR 0 0 0 0 0 0 0 0 0 0 0 0 0 0 0 0 0 0	ERA 5.79 6.75 4.50 5.30 7.15 6.59 7.02 ERA 0.00 0.00 0.00 0.00 0.00 0.00 0.00 0.	NP 81 80 85 97 90 87 76 NP 8 13 9 12 16 5 18 19 4
2024 - Date 2/16 2/23 3/8 3/15 3/22 3/8 2/18 2/19 2/25 2/26 3/1 3/17 3/17 3/22 3/29	UNIOR YEAR Opp (Res.) *EKU (W, 17-6 [7]) *vs. #18 lowa (W, 7-5) *UCONN (W, 8-1) *AUSTIN PEAY (W, 7-6) *at #8 Vanderbilt (L, 1-11) *#1 ARKANSAS (L, 5-6) *at #4 Texas A&M (L, 8-12) IOHN ARMSTRO FRESHMAN YEAR Opp (Res.) vs. Oklahoma (L, 0-3) vs. #12 Texas Tech (W, 2-1) YALE (W, 9-0) YALE-G2 (L, 4-5 [10]) ALABAMA STATE (W, 13-7) vs. Tennessee Tech (W, 4-3) MIDDLE TENNESSEE (L, 8-10) #1 OLE MISS (L, 6-13) vs. South Alabama (W, 13-12) JAX STATE (L, 2-5)	DEC	QS	IP 4.2 3.1 6.0 4.2 4.0 6.0 4.2 URN IP 1.0 0.2 0.2 0.2 0.1 0.1 0.0 0.1 1.1	5 6 4 9 5 7 AP H 0 0 0 1 1 1 0 2 0 1	5 3 1 4 7 4 5 PE R 0 0 0 0 0 3 3 0 0	3 3 1 4 7 3 5 5 ARA ER 0 0 0 0 0 0 2 0 0 0 0 0 0 0 0 0 0 0 0	0 3 2 1 2 1 1 1 NCE BB 0 0 0 0 0 2 2 0 1	50 5 6 7 4 5 5 5 S S 0 2 1 2 1 1 0 0 0 0	HR 2 0 1 1 0 1 1 1 2 2 HR 0 0 0 0 0 0 0 0 0 0 0 0 0 0 0 0 0 0	ERA 5.79 6.75 4.50 5.30 7.15 6.59 7.02 ERA 0.00 0.00 0.00 0.00 0.00 0.00 0.00 0.	NP 81 80 85 97 90 87 76 NP 8 13 9 12 16 5 18 19 4 26
2024 - Date 2/16 3/2 3/2 3/8 3/15 3/22 2/18 2/19 2/18 2/19 3/11 3/9 3/11 3/9 3/11 3/22 3/29	UNIOR YEAR Opp (Res.) *EKU (W, 17-6 [7]) *vs. #18 lowa (W, 7-5) *UCONN (W, 8-1) *AUSTIN PEAY (W, 7-6) *at #8 Vanderbilt (L, 1-11) *#1 ARKANSAS (L, 5-6) *at #4 Texas A6M (L, 8-12) IOHN ARMSTRO FRESHMAN YEAR Opp (Res.) vs. Oklahoma (L, 0-3) vs. #12 Texas Tech (W, 2-1) YALE (W, 9-0) YALE-G2 (L, 4-5 [10]) ALABAMA STATE (W, 13-7) vs. Tennessee Tech (W, 4-3) MIDDLE TENNESSEE (L, 8-10) #1 OLE MISS (L, 6-13) vs. South Alabama (W, 13-12) JAX STATE (L, 2-5) #3 ARKANSAS (L, 4-7)	DEC	QS	P 4.2 3.1 6.0 4.2 4.0 6.0 4.2 URN	5 6 4 9 5 7 AP 0 0 1 1 1 0 2 0 1 0	5 3 1 4 7 4 5 PE/R 0 0 0 0 0 3 3 0 0 0	3 3 1 4 7 7 3 5 5 ARA ER 0 0 0 0 0 0 0 0 0 0 0 0 0 0 0 0 0 0 0	0 3 2 1 2 1 1 1 NCE BB 0 0 0 0 0 0 2 2 0 1 1	50 5 6 7 4 5 5 5 S S 0 2 1 1 2 1 1 0 0 0 4	HR 2 0 1 1 1 1 2 2 HR 0 0 0 0 0 0 0 0 0 0 0 0 0 0 0 0 0 0	ERA 5.79 6.75 4.50 5.30 7.15 6.59 7.02 ERA 0.00 0.00 0.00 0.00 0.00 0.00 0.00 0.	NP 81 80 85 97 90 87 76 NP 8 13 9 12 16 5 18 19 4 26 40
2024 - Date 2/16 3/15 3/29 2022 - Date 2/18 3/13 3/9 3/11 3/17 3/17 3/17 5/18 5/18 5/18 5/18 5/18	JUNIOR YEAR Opp (Res.)	DEC U W - L L L L L L L L L L L L L L L L L L	QS X	P 4.2 3.1 6.0 4.2 4.0 6.0 4.2 URN	5 6 4 9 5 7 AP 0 0 0 1 1 1 0 2 0 1	5 3 1 4 7 4 5 PE /R 0 0 0 0 3 3 0 0 0 0	3 3 1 4 7 7 3 5 5 ARA ER 0 0 0 0 0 2 0 0 0 0 0 0 0 0 0 0 0 0 0	0 3 2 1 2 1 1 1 NCE BB 0 0 0 0 0 0 2 2 0 1 1 0	\$\frac{50}{5} & \frac{5}{6} & \frac{7}{4} & \frac{5}{5} & \frac{5}{5} & \frac{5}{1} & \frac{1}{0} &	HR 2 0 1 1 0 1 1 1 2 2	ERA 5.79 6.75 4.50 5.30 7.15 6.59 7.02 ERA 0.00 0.00 0.00 0.00 0.00 0.00 4.15 3.86 3.00 2.08 1.59	NP 81 80 85 97 90 87 76 NP 8 13 9 12 16 5 18 19 4 26 40 29
2024 - Date Date 2/216 2/23 3/2 3/8 3/15 3/22 3/8 2/19 2/25 2/18 2/19 3/11 3/17 3/22 3/9 3/11 3/7 3/27 5/13	UNIOR YEAR Opp (Res.) *EKU (W, 17-6 [7]) *vs. #18 lowa (W, 7-5) *UCONN (W, 8-1) *AUSTIN PEAY (W, 7-6) *at #8 Vanderbilt (L, 1-11) *#1 ARKANSAS (L, 5-6) *at #4 Texas A&M (L, 8-12) **IDHN ARMSTRO FRESHMAN YEAR Opp (Res.) vs. 0klahoma (L, 0-3) vs. #12 Texas Tech (W, 2-1) YALE (W, 9-0) YALE-G2 (L, 4-5 [10]) ALABAMA STATE (W, 13-7) vs. Tennessee Tech (W, 4-3) MIDDLE TENNESSEE (L, 8-10) #1 OLE MISS (L, 6-13) vs. South Alabama (W, 13-12) JAX STATE (L, 2-5) #3 ARKANSAS (L, 4-7) ALABAMA (W, 3-2) at Samford (W, 8-4)	DEC	QS	P 4.2 3.1 6.0 4.2 4.0 6.0 4.2 URN	5 6 4 9 5 7 AP 0 0 1 1 1 0 2 0 1 0	5 3 1 4 7 4 5 PE/R 0 0 0 0 0 3 3 0 0 0	3 3 1 4 7 7 3 5 5 ARA ER 0 0 0 0 0 0 0 0 0 0 0 0 0 0 0 0 0 0 0	0 3 2 1 2 1 1 1 NCE BB 0 0 0 0 0 0 2 2 0 1 1	50 5 6 7 4 5 5 5 S S 0 2 1 1 2 1 1 0 0 0 4	HR 2 0 1 1 1 1 2 2 HR 0 0 0 0 0 0 0 0 0 0 0 0 0 0 0 0 0 0	ERA 5.79 6.75 4.50 5.30 7.15 6.59 7.02 ERA 0.00 0.00 0.00 0.00 0.00 0.00 0.00 4.15 3.86 3.00 2.08 1.59 1.32	NP 81 80 85 97 90 87 76 NP 8 13 9 12 16 5 18 19 4 26 40
2024 - Date	JUNIOR YEAR Opp (Res.)	DEC L DEC W W W W	OS	IP 4.2 3.1 6.0 4.2 4.0 6.0 4.2 URN IP 1.0 0.2 0.2 0.2 0.1 0.1 0.1 1.1 2.2 2.2 2.1	5 6 4 9 5 7 AP H 0 0 1 1 1 0 2 0 1 1	5 3 1 4 7 4 5 PE /R 0 0 0 0 0 3 3 0 0 0 0 0	3 3 1 4 7 7 3 5 5 ARA ER 0 0 0 0 0 2 0 0 0 0 0 0 0 0 0 0 0 0 0	0 3 2 1 1 1 1 NCE BB 0 0 0 0 0 2 2 0 1 1 0 0	SO 5 5 6 7 4 5 5 5 SO 1 0 2 1 1 1 0 0 0 4 3 3	HR 2 0 1 1 1 1 2 2 HR 0 0 0 0 0 0 0 0 0 0 0 0 0 0 0 0 0 0	ERA 5.79 6.75 4.50 5.30 7.15 6.59 7.02 ERA 0.00 0.00 0.00 0.00 0.00 0.00 4.15 3.86 3.00 2.08 1.59	NP 81 80 85 97 90 87 76 NP 8 13 9 12 16 5 18 19 4 4 26 40 29 29
2024 - Date 2/16 2/23 3/2 3/8 8/8 29 2022 - Date 2/18 3/17 3/17 3/29 2/25 3/1 3/17 3/29 5/8 5/17 5/20 5/21	UNIOR YEAR Opp (Res.) *EKU (W, 17-6 [7]) *vs. #18 lowa (W, 7-5) *UCONN (W, 8-1) *AUSTIN PEAY (W, 7-6) *at #8 Vanderbilt (L, 1-11) *#1 ARKANSAS (L, 5-6) *at #4 Texas AGM (L, 8-12) IOHN ARMSTRO FRESHMAN YEAR Opp (Res.) vs. Oklahoma (L, 0-3) vs. #12 Texas Tech (W, 2-1) YALE (W, 9-0) YALE-G2 (L, 4-5 [10]) ALABAMA STATE (W, 13-7) vs. Tennessee Tech (W, 4-3) MIDDLE TENNESSEE (L, 8-10) #1 OLE MISS (L, 6-13) vs. South Alabama (W, 13-12) JAX STATE (L, 2-5) #3 ARKANSAS (L, 4-7) ALABAMA (W, 3-2) at Samford (W, 8-4) at Kentucky (L, 1-5)	DEC W L L	OS X	IP 4.2 3.1 6.0 4.2 4.0 6.0 4.2 URN IP 1.0 0.2 0.2 0.1 0.1 1.1 2.2 2.2 2.1 0.2	5 5 6 4 9 5 7 AP H 0 0 0 1 1 1 0 2 0 1 1 1 1 1	5 3 1 4 7 4 5 PE /R 0 0 0 0 0 3 3 0 0 0 0 0 0	3 3 1 4 7 3 5 5 ARA ER 0 0 0 0 0 0 0 0 0 0 0 0 0 0 0 0 0 0 0	0 3 2 1 1 1 1 1 1 0 0 0 0 2 2 0 1 1 1 0 0 0 0	50 5 5 6 7 4 5 5 5 S 0 2 1 1 0 0 0 4 3 3 2 1 1 1 0 0 0 0 0 0 0 0 0 0 0 0 0 0 0 0	HR 2 0 1 1 0 1 1 1 2 2 2 2 2 2 2 2 2 2 2 2	ERA 5.79 6.75 4.50 5.30 7.15 6.59 7.02 ERA 0.00 0.00 0.00 0.00 0.00 0.00 4.15 3.86 3.00 2.08 1.59 1.32	NP 81 80 85 97 90 87 76 NP 8 13 9 12 16 5 18 19 4 26 40 29 29 10
2024 - Date 2/16 3/15 3/15 3/15 3/15 3/15 3/15 3/15 3/15	JUNIOR YEAR	DEC L W L DEC		IP 4.2 3.1 6.0 4.2 4.0 6.0 4.2 URN 1P 1.0 0.2 0.2 0.1 1.1 2.2 2.2 2.2 2.0 0.0 0.1 1.1 2.2 2.1 0.0 0.0 1.0 1.0 1.0 1.0 1.0 1.0 1.0 1	5 5 6 4 9 5 7 AP H 0 0 0 1 1 1 1 3 3 0	5 3 1 4 7 4 5 PE /R 0 0 0 0 0 3 3 0 0 0 0 0 2 1 0	3 3 1 4 7 3 5 ARA 0 0 0 0 0 0 0 0 0 0 0 0 0 0 0 0 0 0 0	0 3 2 1 1 1 1 NCE BB 0 1 0 0 0 0 2 2 2 0 1 1 1 0 0 0 1 1 0 0 0 1 1 1 0 0 0 0	50 5 5 6 7 4 5 5 5 5 5 5 5 5 5 5 1 0 2 1 1 1 0 0 0 4 3 3 3 2 0 0 0 0	HR 2 0 1 1 0 1 1 1 2 2 2 2 2 2 2 2 2 2 2 2	ERA 5.79 6.75 4.50 5.30 7.15 6.59 7.02 ERA 0.00 0.00 0.00 0.00 0.00 0.00 4.15 3.86 3.00 2.08 1.59 1.32 1.26 2.51 2.76 2.60	NP 81 80 85 97 90 87 76 NP 8 13 9 12 16 5 18 19 4 26 40 29 29 10 11 24 15
2024 - Date 2/18 2/18 2/18 3/29 2022 - Date 2/18 2/18 3/1 3/9 3/1 3/9 3/1 3/9 3/1 3/9 5/8 5/17 5/20 5/21 6/14 6/12	JUNIOR YEAR Opp (Res.) *EKU (W, 17-6 [7]) *vs. #18 lowa (W, 7-5) *UCONN (W, 8-1) *AUSTIN PEAY (W, 7-6) *at #8 Vanderbilt (L, 1-11) *#1 ARKANSAS (L, 5-6) *at #4 Texas A&M (L, 8-12) **IP (Res.) Vs. Oklahoma (L, 0-3) vs. #12 Texas Tech (W, 2-1) YALE (W, 9-0) YALE-G2 (L, 4-5 [10]) ALABAMA STATE (W, 13-7) vs. Tennessee Tech (W, 4-3) MIDDLE TENNESSEE (L, 8-10) #1 OLE MISS (L, 6-13) vs. South Alabama (W, 13-12) JAX STATE (L, 2-5) #3 ARKANSAS (L, 4-7) ALABAMA (W, 3-2) at Samford (W, 8-4) at Kentucky (L, 1-5) at Kentucky (L, 1-5) at #3 Oregon State (W, 7-5) at #3 Oregon State (W, 7-5) at #3 Oregon State (L, 3-4)	DEC	QS	IP 4.2 4.0 6.0 4.2 URN 1P 1.0 0.2 0.2 0.1 0.1 2.2 2.1 0.2 0.0 0.1 1.1 2.2 2.1 0.0 0.0 1.0 0.0 0	5 6 4 9 5 7 AP H 0 0 0 1 1 1 1 3 3 0 2	5 3 1 4 7 4 5 PE /R 0 0 0 0 0 3 3 0 0 0 0 0 2 1 0 0	3 3 1 4 7 7 3 5 5 ER 0 0 0 0 0 0 0 0 0 0 0 0 0 0 0 0 0 0 0	0 3 2 1 2 1 1 1 NCE BB 0 0 0 0 2 2 2 0 1 1 1 0 0 0 0 1 1 0 0 1 1 1 0 0 0 0	50 5 6 7 4 5 5 5 5 5 1 0 2 1 2 1 1 0 0 0 4 3 3 2 0 0 0 0 0 0 0 0 0 0 0 0 0 0 0 0 0	HR 2 0 1 1 1 2 2 HR 0 0 0 0 0 0 0 0 0 0 0 0 0 0 0 0 0 0	ERA 5.79 6.75 4.50 5.30 7.15 6.59 7.02 ERA 0.00 0.00 0.00 0.00 0.00 0.00 0.00 0.	NP 81 80 85 97 90 87 76 NP 8 13 9 12 16 5 18 19 4 26 40 29 29 10 11 24 15 9
2024 - Date 2/16 2/23 3/2 3/2 3/2 2/25 3/2 3/2 3/2 2/25 2/25	JUNIOR YEAR	DEC W	QS	IP 4.2 3.1 6.0 4.2 4.0 6.0 4.2 URN 1P 1.0 0.2 0.2 0.1 1.1 2.2 2.2 2.2 2.0 0.0 0.1 1.1 2.2 2.1 0.0 0.0 1.0 1.0 1.0 1.0 1.0 1.0 1.0 1	5 5 6 4 9 5 7 AP H 0 0 0 1 1 1 1 3 3 0	5 3 1 4 7 4 5 PE /R 0 0 0 0 0 3 3 0 0 0 0 0 2 1 0	3 3 1 4 7 3 5 ARA 0 0 0 0 0 0 0 0 0 0 0 0 0 0 0 0 0 0 0	0 3 2 1 2 1 1 1 NCE BB 0 0 0 0 2 2 0 1 1 0 0 0 0 1 1 0 0 1 1 1 1	50 5 5 6 7 4 5 5 5 5 5 5 5 5 5 5 1 0 2 1 1 1 0 0 0 4 3 3 3 2 0 0 0 0	HR 2 0 1 1 1 1 2 2	ERA 5.79 6.75 4.50 5.30 7.15 6.59 7.02 ERA 0.00 0.00 0.00 0.00 0.00 0.00 4.15 3.86 3.00 2.08 1.59 1.32 1.26 2.51 2.76 2.60	NP 81 80 85 97 90 87 76 NP 8 13 9 12 16 5 18 19 4 26 40 29 29 10 11 24 15
2024 - Date Date Date 2/23 3/2 3/8 3/8 3/15 3/29 2022 - Date 2/19 2/25 3/1 3/7 3/7 3/7 5/20 6/4 6/11 66/21	JUNIOR YEAR Opp (Res.) *EKU (W, 17-6 [7]) *vs. #18 lowa (W, 7-5) *UCONN (W, 8-1) *AUSTIN PEAY (W, 7-6) *at #8 Vanderbilt (L, 1-11) *#1 ARKANSAS (L, 5-6) *at #4 Texas A&M (L, 8-12) **IP (Res.) Vs. Oklahoma (L, 0-3) vs. #12 Texas Tech (W, 2-1) YALE (W, 9-0) YALE-G2 (L, 4-5 [10]) ALABAMA STATE (W, 13-7) vs. Tennessee Tech (W, 4-3) MIDDLE TENNESSEE (L, 8-10) #1 OLE MISS (L, 6-13) vs. South Alabama (W, 13-12) JAX STATE (L, 2-5) #3 ARKANSAS (L, 4-7) ALABAMA (W, 3-2) at Samford (W, 8-4) at Kentucky (L, 1-5) at Kentucky (L, 1-5) at #3 Oregon State (W, 7-5) at #3 Oregon State (W, 7-5) at #3 Oregon State (L, 3-4)	DEC W	QS	IP 4.2 4.0 6.0 4.2 URN 1P 1.0 0.2 0.2 0.1 0.1 2.2 2.1 0.2 0.0 0.1 1.1 2.2 2.1 0.0 0.0 1.0 0.0 0	5 6 4 9 5 7 AP H 0 0 0 1 1 1 1 3 3 0 2	5 3 1 4 7 4 5 PE /R 0 0 0 0 0 3 3 0 0 0 0 0 2 1 0 0	3 3 1 4 7 7 3 5 5 ER 0 0 0 0 0 0 0 0 0 0 0 0 0 0 0 0 0 0 0	0 3 2 1 2 1 1 1 NCE BB 0 0 0 0 2 2 2 0 1 1 1 0 0 0 0 1 1 0 0 1 1 1 0 0 0 0	50 5 6 7 4 5 5 5 5 5 1 0 2 1 2 1 1 0 0 0 4 3 3 2 0 0 0 0 0 0 0 0 0 0 0 0 0 0 0 0 0	HR 2 0 1 1 1 2 2 HR 0 0 0 0 0 0 0 0 0 0 0 0 0 0 0 0 0 0	ERA 5.79 6.75 4.50 5.30 7.15 6.59 7.02 ERA 0.00 0.00 0.00 0.00 0.00 0.00 0.00 0.	NP 81 80 85 97 90 87 76 NP 8 13 9 12 16 5 18 19 4 4 26 40 29 29 10 11 24 15 9
2024 - Date 2/16 2/23 3/8 3/23 3/8 3/25 3/29 2022 - Date 2/18 2/18 2/19 3/1 3/9 3/1 3/1 3/1 3/2 3/2 3/2 3/2 6/2 6/2 6/2 6/2 0 0 0 0 0 0 0 0 0	JUNIOR YEAR Opp (Res.) *EKU (W, 17-6 [7]) *vs. #18 lowa (W, 7-5) *UCONN (W, 8-1) *AUSTIN PEAY (W, 7-6) *at #8 Vanderbilt (L, 1-11) *#1 ARKANSAS (L, 5-6) *at #4 Texas A&M (L, 8-12) **JOHN ARMSTRO FRESHMAN YEAR Opp (Res.) vs. Oklahoma (L, 0-3) vs. #12 Texas Tech (W, 2-1) YALE (W, 9-0) YALE-G2 (L, 4-5 [10]) ALABAMA STATE (W, 13-7) vs. Tennessee Tech (W, 4-3) MIDDLE TENNESSEE (L, 8-10) #1 OLE MISS (L, 6-13) vs. South Alabama (W, 13-12) JAX STATE (L, 2-5) #3 ARKANSAS (L, 4-7) ALABAMA (W, 3-2) at Samford (W, 8-4) at Kentucky (L, 1-5) at Kentucky (L, 1-6) FLORIDA STATE (W, 21-7) at #3 Oregon State (W, 7-5) at #3 Oregon State (L, 3-4) vs. Arkansas (L, 1-11) **SOPHOMORE YEAR Opp (Res.)	DEC	OS	IP 4.2 3.1 6.0 4.2 4.0 6.0 4.2 0.2 0.2 0.2 0.2 0.1 0.1 0.0 1.1 2.2 2.1 0.2 0.0 1.0 1.0 1.0 1.0 1.0 1.0 1.0 1.0 1.0	5 6 4 9 5 7 AP H 0 0 0 1 1 1 1 1 3 3 0 2 4 H	5 3 1 4 7 4 5 R 0 0 0 0 0 0 3 3 0 0 0 0 0 0 2 1 0 0 4 R	3 3 1 4 7 3 5 ER 0 0 0 0 0 0 0 0 0 0 0 0 0 0 0 0 0 0	0 3 2 1 1 1 1 1 0 0 0 0 2 2 2 0 1 1 1 0 0 0 1 1 1 1	50 5 5 6 7 4 5 5 5 8 9 1 0 2 1 1 0 0 0 4 3 3 2 0 0 0 0 0 0 0 0 0 0 0 0 0 0 0 0 0	HR 2 0 0 1 1 1 2 2 HR 0 0 0 0 0 0 0 0 0 0 0 0 0 0 1 1 HR	ERA 5.79 6.75 4.50 5.30 7.15 6.59 7.02 ERA 0.00 0.00 0.00 0.00 0.00 0.00 0.00 4.15 3.86 3.00 2.08 1.26 2.51 2.76 2.50 4.26	NP 81 80 85 97 90 87 76 NP 8 13 9 12 16 5 18 19 4 26 40 29 10 11 24 15 9 9
2024 - Date 2/18 3/15 3/29 2022 - Date 2/18 3/15 3/15 3/15 3/15 3/15 3/15 3/15 3/15	UNIOR YEAR	DEC	OS	IP 4.2 3.1 6.0 4.2 4.0 6.0 6.0 6.0 0.2 0.2 0.2 0.1 0.1 0.0 0.1 1.1 2.2 2.2 2.1 0.0 0.0 1.0 0.0 1.0 0.0 1.0 0.0 1.0 0.0 1.0 0.0 1.0 0.0 0	5 6 4 9 5 7 AP H 0 0 0 1 1 1 1 1 3 3 0 2 4	5 3 1 4 7 4 5 PE R 0 0 0 0 0 0 3 3 0 0 0 0 0 2 1 0 0 4	3 3 1 4 7 3 5 ARA ER 0 0 0 0 0 0 0 0 0 0 0 0 0 0 0 0 0 0	0 3 2 1 1 1 1 1 0 0 0 0 0 2 2 2 0 1 1 0 0 0 0	50 5 5 6 7 4 5 5 5 8 0 0 0 0 0 0 0 0 0 0 0 0 0 0 0 0	HR 2 0 0 1 1 1 2 2 HR 0 0 0 0 0 0 0 0 0 0 0 0 0 0 0 0 1 1	ERA 5.79 6.75 4.50 5.30 7.15 6.59 7.02 ERA 0.00 0.00 0.00 0.00 0.00 0.00 2.08 1.59 1.32 1.26 2.51 2.76 2.60 2.50 4.26	NP 81 80 85 97 76 NP 8 13 9 12 16 5 18 19 4 4 29 29 10 11 24 15 9 24

					@ <i> </i>	٩U	BUI	RNI	BAS	SEB/	ALL	Ą
2/25	USC (W, 12-6)	W	-	1.2	1	3	3	3	1	0	4.05	34
3/3	LIPSCOMB (W, 7-3)	W	-	2.1	2	1		0	4	1	4.00	44
3/5	LIPSCOMB (W.4-3)	W	-	3.0	0	0	0	0	2	0	3.00	43
3/10	SOUTHEASTERN (W, 7-1)	S	-	3.1	0	0	0	1	1	0	2.35	46
3/14	GEORGIA TECH (W, 12-11 [12])	-	-	1.0	3	1		0	2	0	2.76	18
3/17	at #3 Arkansas (L, 2-7)	-	-	2.0	5	3	2	1	2	0	3.44	51
3/21	vs. South Alabama (W, 6-5)	-	-	2.0	2	3	3	1	1	2	4.43	33
3/24	GEORGIA (W, 6-3)	W	-	2.2	5	0	0	1	0	0	3.91	39
4/1	*at #2 Florida (L, 5-12)	L	-	2.1	7	7	4	0	1	1	4.97	50
4/4	at UAB (L, 5-6)	-	-	0.0	1		0	0	0	0	4.97	2
4/7	TEXAS A&M (W, 10-9)	W	-	2.1	3	2	2	3	5	0	5.20	65
4/11	at Georgia Tech (L, 8-12 [10])	-	-	1.0	1	1		1	3	0	5.34	24
4/15	at Alabama (L, 2-4)	-	-	2.0	1		0	1	0	0	4.99	40
4/18	SAMFORD (W, 13-3 [8])	S	-	0.2	1		0	0	2	0	4.88	11
4/21	MISS STATE (W, 2-1)	-	-	1.2	1	1		1	3	0	4.91	26
4/22	MISS STATE (L, 10-11)	L	-	0.1	1	2	2	0	0	1	5.40	7
5/6	#1 LSU (W, 8-6)	-	-	1.0	1		0	1	0	0	5.24	29
5/20	MISSOURI (W, 9-7)	-	-	0.1	1		0	1	0	0	5.19	10
5/24	vs. Vanderbilt (L, 4-6)	-	-	2.0	1	3	2	4	2	0	5.40	35
2024	HINIOD VEAD											
	- JUNIOR YEAR	DEC	٥٢	ΙP	ы	п	ED	חח	co	UП	EDA	ND
<u>Date</u> 2/17	Opp (Res.) EKU (W, 6-1)	DEC		1.2		0	0	2	2	<u>пк</u> 0	0.00	<u>NP</u> 28
		-	-	2.2				0	2	0	0.00	33
2/23	vs. Iowa (W, 7-5) vs. Virginia (L, 4-6)	-	-	0.2		0	0	0	1	0	0.00	55 6
2/25 3/2	UCONN (W, 8-1)	5	-	3.0		0	0	1	2	0	0.00	ь 37
3/8	AUSTIN PEAY (W, 7-6)	-	-	2.2		2	2	0	3	1	1.69	39
3/12	vs. Troy (W, 8-2)	-	-	1.0				0	2	0	1.54	35 15
3/16	at #8 Vanderbilt (L, 5-13)	-	-	0.2			0	2	2	0	1.46	19
3/22	#1 ARKANSAS (L, 5-6)	Ĺ		2.1		2	1	1	4	1	1.84	47
3/22	at #4 Texas A&M (L, 8-12)	-	-	1.0		1		1	2	0	2.30	27
3/30	at #4 Texas AGM (L, 6-12)	_	_	1.2		0	0	1	2	0	2.08	27
3/30	de 11 1 1 (2, 3 10 [12])					Ü	Ü	•	-	Ü	2.00	
	TANNER BAUMA	N'S A	UBL	JRN /	ΑPI	PE/	ARA	NCE	S			
2023 -	JUNIOR YEAR											
Date	Opp (Res.)	DEC	QS	ΙP	Н	R	ER	BB	50	HR	ERA	NP
2/17	INDIANA (W, 8-4)	W	-	2.2	1	2	1	1	3	0	3.38	52
2/24	USC (W, 5-3)	-	-	3.2	1	2	2	3	3	0	4.26	52
3/3	*LIPSCOMB (W, 7-3)	-	-	3.2	4	1	1	1	5	1	3.60	73
3/10	*SOUTHEASTERN (W, 7-1)	-	-	4.0	7	1	1	1	3	0	3.21	75
3/14	GEORGIA TECH (W, 12-11 [12])	-	-	2.0	3	0	0	0	2	0	2.81	33
3/18	at #3 Arkansas (L, 3-9)	-	-	2.0	4	3	3	2	1	0	4.00	47
3/24	*GEORGIA (W, 6-3)	-	-	2.2		2	2	2	2	1	4.35	56
3/31	at #2 Florida (W, 10-1)	W	-	4.0	1	0	0	2	4	0	3.65	68
4/6	TEXAS A&M (L, 5-9)	L	-	4.1	4	6	6	3	4	2	4.97	82
4/11	at Georgia Tech (L, 8-12 [10])	-	-	0.0		0	0	1	0	0	4.97	5
4/14	at Alabama (W, 8-4)	-	-	1.2	2	4	4	3	2	0	5.87	56
4/16	at Alabama (L, 1-6)			1.2	2	2	2	0	1	0	6.12	29
4/21	MISS STATE (W, 2-1)	W	-	1.1	0	0	0	2	1	0	5.88	23
4/22	MISS STATE (L, 10-11)	-	-	0.1	0	2		2	0	0	6.35	12
4/28	at #2 South Carolina (W, 8-3)	-	-	3.0	4	1	1	1	2	0	6.08	49
4/30	at #2 South Carolina (L, 7-8)	-	-	0.1	1	1	1	0	0	1	6.27	14
5/5	vs. #1 LSU (L, 0-3)	-	-	2.1	2	1		2	1	0	6.13	41
5/12	at Ole Miss (W,16-4 [8])	W	-	3.1	3	0	0	0	2	0	5.65	65
5/19	MISSOURI (W, 4-0)	-	-	2.0	0	0	0	0	0	0	5.40	26
5/20	MISSOURI (W, 9-7)	-	-	3.2	3	2	2	0	3	1	5.36	54
5/25	vs. Alabama (L, 4-7)	-	-	1.2	4	3	3	1	1	0	5.72	33
2024	CENIOD VEAD											
	- SENIOR YEAR	D=-				_					ED 4	NIC
	Opp (Res.)	DEC	ŲS					BB			ERA	<u>NP</u>
2/16 2/20	EKU (W, 17-6 [7])	W	-	1.1			0	0 n	1	0 n	0.00 n nn	18 14

ı													
	2024 -	SENIOR YEAR											
	Date	Opp (Res.)	DEC	QS	ΙP	Н	R	ER	BB	50	HR	ERA	NP
	2/16	EKU (W, 17-6 [7])	W	-	1.1	0	0	0	0	1	0	0.00	18
	2/20	UAB (W, 7-2)	-	-	1.0	0	0	0	0	3	0	0.00	14
	2/25	vs. #10 Virginia	-	-	2.0	4	2	2	0	1	0	4.15	26
	3/2	UCONN (L, 4-8)	-	-	2.1	0	0	0	1	5	0	2.70	44
	3/6	AIR FORCE (W, 8-4)	-	-	0.1	0	0	0	0	0	0	2.57	1
	3/8	AUSTIN PEAY (W, 7-6)	W	-	1.1	0	0	0	1	1	0	2.16	19
	3/12	vs. Troy (W, 8-2)	-	-	1.0	2	0	0	1	2	0	1.93	23
	3/17	at #8 Vanderbilt (L, 6-9)	L	-	2.0	3	3	3	2	3	0	3.97	53
	3/21	#1 ARKANSAS (L, 0-1)	-	-	1.1	1	0	0	0	1	0	3.55	24
	3/22	#1 ARKANSAS (L, 5-6)	-	-	0.2	0	0	0	0	2	0	3.38	20
	3/28	at #4 Texas A&M (L, 9-7)	-	-	0.1	0	2	2	2	0	0	4.61	21
	3/30	at #4 Texas A&M (L, 10-9 [12])	-	-	0.0	0	0	0	0	0	0	4.61	6
ı													

	WILL CANNON'S AUBURN APPEARANCES												
2023 -	SOPHOMORE YEAR												
Date	Opp (Res.)	DEC	QS	ΙP	Н	R	ER	BB	50	HR	ERA	NP	
2/17	INDIANA (W, 8-4)	-	-	1.0	1	0	0	0	2	0	0.00	23	
2/24	USC (W, 5-3)	S	-	1.1	2	0	0	1	1	0	0.00	26	
2/25	USC (W, 12-6)	S	-	1.2	2	0	0	1	1	0	0.00	24	
3/4	LIPSCOMB (W, 12-11)	W	-	2.0	2	1	1	2	2	0	1.50	36	
3/8	at Jacksonville State (W, 6-3)	S	-	2.2	3	2	2	1	4	0	3.12	45	
3/11	SOUTHEASTERN (L, 3-8)	-	-	1.0	4	3	1	1	1	1	3.72	30	
3/14	GEORGIA TECH (W, 12-11 [12])	-	-	2.1	1	0	0	0	3	0	3.00	41	
3/19	at #3 Arkansas (L, 0-5)	-	-	4.2	2	0	0	2	4	0	2.16	58	
3/23	GEORGIA (W, 7-6 [11])	W	-	3.0	1	1	1	2	3	0	2.29	50	
3/31	*at #2 Florida (W, 10-1)	-	-	4.0	5	1	1	3	2	0	2.28	77	
4/6	*TEXAS A&M (L, 5-9)	-	-	3.0	5	2	2	1	3	0	2.70	72	
4/11	at Georgia Tech (L, 8-12 [10])	L	-	1.2	2	4	4	3	2	1	3.81	30	
4/14	at Alabama (W, 8-4)	-	-	0.2	1	0	0	1	1	0	3.72	23	
4/21	MISS STATE (W, 2-1)	S	-	1.0	0	0	0	1	0	0	3.60	15	

A	2024 AUBURN BASEBA	LL G	ΑM	IE N	01	ES	5					
4/23	MISS STATE (W, 12-11)	-	-	3.0	8	5	5	2	2	1	4.64	68
4/28	at #2 South Carolina (W, 8-3)	-	-	1.0	1	0	0	0	0	0	4.50	29
4/30 5/6	*at #2 South Carolina (L, 7-8) #1 LSU (W, 8-6)	- S	-	2.2 3.0		2	2	3	4	0 1	4.66 4.76	67 63
5/12	at Ole Miss (W,8-2)	-	_	1.0		1	1	0	1	0	4.87	19
5/19	MISSOURI (W, 7-2)	-	-	1.0		0	0	0	1	0	4.75	14
5/20 5/25	MISSOURI (W, 9-7) vs. Alabama (L, 4-7)	W	-	1.2 3.0	0	0	0	0	1 0	0	4.57 4.27	15 25
3/23	vs. Alabailla (L, 4-7)			3.0	_	U	U	U	U	U	4.27	23
	JUNIOR YEAR	DEC	0.5	ın		_				D	ED 4	NID
<u>Date</u> 2/17	Opp (Res.) EKU (W, 6-1)	DEC -	<u>ŲS</u> -	1.0		0	<u>ER</u>	<u>BB</u>	3	<u>нк</u> 0	0.00	<u>NP</u> 28
2/23	vs. #18 Iowa (W, 7-5)	-	-	1.0		2	2	0	2	1	9.00	21
3/3 3/6	UCONN (W, 8-2) AIR FORCE (W, 8-4)	-	-	1.0 1.0		0	0 1	2	1 2	0	6.00 6.75	29 21
3/12	vs. Troy (W, 8-2)	-	-	2.0		1	1	0	3	1	6.00	32
3/17	at #8 Vanderbilt (L, 6-9)	-	-	2.0		1	1	0	2	0	5.63	42
3/21 3/23	ARKANSAS (L, 0-1) ARKANSAS (W, 8-6)	- S	-	1.0 2.0		0	0	0	1	0	5.00 4.09	16 26
3/30	at #4 Texas A&M (L, 9-10 [12])	-	-	2.0		3	3	3	1	1	5.54	58
	PARKER CARLSO	איכ א	IIRI	IDN	۸Ю	DE/	۱D۸	NCE				
	FRESHMAN YEAR											
<u>Date</u> 2/23	Opp (Res.) TROY (W, 13-1)	DEC -	QS -	1.0		R 0	ER 0	<u>BB</u> 0	<u>50</u>	HR 0	0.00	<u>NP</u> 8
2/25	YALE-G2 (L, 4-5 [10])	-	_	1.0		1	1	0	1	1	4.50	17
3/6	RHODE ISLAND (W, 14-1)	W	-	3.0		1	1	1	4	1	3.60	40
3/13 3/29	MIDDLE TENNESSEE-G1 (W, 10-7) JAX STATE (L, 2-5)	/) - L	-	0.2 1.2	3	3	3	0	2	1 0	7.94 8.59	24 34
		_			·	_	-	_	-		0.55	٥.
<u>2023 -</u> Date	SOPHOMORE YEAR Opp (Res.)	DEC	ns	ΙP	н	R	FR	BB	รก	HR	ERA	NP
2/19	INDIANA (L, 2-11)	-	-	0.2	3	1	1	0	1	0	13.50	18
2/26	USC (T, 12-12)	-	-	0.1	0		0	0	1	0	9.00	6
3/1 3/5	FLORIDA A&M (W, 18-8) LIPSCOMB (W.4-3)	-	-	1.0 0.1	2	3	1 0	2 1	3 1	0	9.00 7.71	27 10
3/10	SOUTHEASTERN (W, 7-1)	W	-	1.0	0		0	0	2	0	5.40	15
3/11	SOUTHEASTERN (L, 7-8)	-	-	0.2	1	0	0	1	0	0	4.50	18 7
3/17 3/25	at #3 Arkansas (L, 2-7) GEORGIA (L, 7-24 [8])	-	-	1.2	3	1	1	1	3	0	4.15 4.50	40
4/1	at #2 Florida (L, 5-12)	-	-	1.0	2	1	1	1	1	0	5.14	26
4/4 4/7	at UAB (L, 5-6) TEXAS A&M (W, 10-9)	- S	-	1.1 0.2	1	0	0	0	2	0	4.32 4.00	27 17
4/15	at Alabama (L, 2-4)	-	-	1.2	0		0	2	0	0	3.38	22
4/18	SAMFORD (W, 13-3 [8])	-	-	1.1		0	0	1	2	0	3.00	24
4/23 4/30	TROY (L, 7-8) at #2 South Carolina (L, 7-8)	L -	-	3.1 0.2	1	2	2	3	3 1	0	3.52 4.50	59 35
2024	IIINIOD VEAD											
Date	JUNIOR YEAR Opp (Res.)	DEC	QS	ΙP	Н	R	ER	ВВ	SO	HR	ERA	NP
2/27	SAMFORD (W, 12-3)	-	-	1.0	1		0	0	0	0	0.00	17
3/2 3/6	UCONN (L, 4-8) AIR FORICE (W, 8-4)	-	-	1.0 1.0		0	0	1 0	1	0	0.00	20 15
3/9	AUSTIN PEAY (L, 6-15)	-	-	1.1	0	0		1		0		22
3/15 3/19	at #8 Vanderbilt (L, 1-11) vs. South Alabama (W, 2-1)	- W	-	2.0	1	0	0	1 0	3 4	0	0.00	42 2
3/13	#1 ARKANSAS (W, 8-6)	W	_	1.2	3	1	1	0	1	0	0.90	24
3/28	at #4 Texas A&M (L, 7-9)	L	-	2.0	3	1	1	1	2	0	1.50	36
3/30	at #4 Texas A&M (L,9-10 [12])	-	-	0.1	1	0	0	0	0	0	1.46	4
2022	KONNER COPELA JUNIOR YEAR	ND'S	AUB	URN	AF	PE	AR/	ANCE	<u>S</u>			
Date	Opp (Res.)	DEC	QS	ΙP	Н	R	ER	ВВ	50	HR	ERA	NP
3/1	*ALABAMA STATE (W, 13-7)	-	-	2.1		1	0	2	1	0	0.00	52
4/1 4/15	at #12 LSU (L, 2-9) at Mississippi State (L, 5-9)	-	-	0.1 0.1		0	0	0	0 1	0	0.00	1 3
4/20	*KENNESAW STATE (W, 14-1)	W	-	4.0	2	0	0	1	8	0	0.00	68
4/26 4/30	at Jax State (W, 8-4) at #1 Tennessee (W, 8-6)	W	-	1.1 2.0		2	2 1	1 0	1 2	0 1	2.16 2.61	25 41
5/6	#3 ARKANSAS (L, 8-11)	-	_	1.1	2	4	4	2	1	2	5.40	32
5/10	at Troy (W, 11-4)	-	-	0.2		0	0	0	1	0	5.11	12
6/3	SOUTHEASTERN (W, 19-7)	-	-	2.2	4	3	0	2	4	0	4.20	56
	SENIOR YEAR	DEC	0.5	ın		_				D	ED 4	ND
<u>Date</u> 2/21	Opp (Res.) *vs. North Alabama (W, 13-1)	DEC W	<u>-</u>	3.2		<u>к</u> 1	<u>ER</u> 1	0	<u>50</u>	<u>нк</u> 0	ERA 2.45	<u>NP</u> 66
2/26	USC (T, 12-12)	-	-	2.0		0	0	0	1	0	1.59	39
3/4 3/8	LIPSCOMB (W, 12-11) *at Jacksonville State (W, 6-3)	-	-	0.2 5.0		4	4 0	0 1	0 6	1 0	7.11 3.97	20 65
3/14	GEORGIA TECH (W, 12-11 [12])	-	-	1.1		5	5	1	1	0	7.11	43
3/19	*at #3 Arkansas (L, 0-5)	L	-	2.2	3	3	3	1	2	1	7.63	48
3/25 4/2	GEORGIA (L, 7-24 [8]) at #2 Florida (L, 8-17)	-	-	1.0 0.2		3	3 2	1 0	1	0	8.82 9.53	24 20
4/4	*at UAB (L, 5-6)	-	-	0.2		4	4	3	1	0	11.21	39
4/11	at Georgia Tech (L, 8-12 [10])	-	-	2.0		1	1	2	1	0	10.53	29
4/23 4/29	MISS STATE (W, 12-11) at #2 South Carolina (W, 9-5)	W	-	4.1 4.0	3	2	0 2	0	2 4	0 1	8.62 8.04	56 56
5/6	#1 LSU (W, 8-6)	-	-	0.2	3	2	2	1	2	0	8.48	24
5/12 5/19	at Ole Miss (W, 16-4 [8]) *MISSOURI (W, 7-2)	- W	-	2.1 5.1	4	1	1	1	4 5	0	8.13 7.18	45 91
3/13				٥.,	,				,	J	,	

F /2F	* Alahama /I 4.7\			2.1	0		4	0	2	1	7.40	CF
5/25	*vs. Alabama (L, 4-7)	L	-	3.1	ŏ	4	4	0	2	1	7.49	65
2024 -	- REDSHIRT SENIOR YEAR											
Date	Opp (Res.)	DEC	QS					ВВ			ERA	NP
3/10	AUSTIN PEAY (W, 24-5 [7])	-	-	1.0	2	2	2	2	3	0	18.00	29
	ZACH CROTCHFE	: T'S /	MIR	IIRN	ΔP	DF/	ΔΡΔ	NCE	5			
2023 -	- FRESHMAN YEAR								_			
Date	Opp (Res.)	DEC					ER		50		ERA	NP
2/19 2/26	INDIANA (L, 2-11) USC (T, 12-12)	-	-	3.2		2	2	1	4	0	4.91 7.36	56 62
3/5	*LIPSCOMB (W.4-3)	_	-	4.0		2	2	3	4	1	6.35	76
3/11	*SOUTHEASTERN (L, 3-8)	-	-	5.0	3	0	0	3	5	0	4.41	82
3/18	*at #3 Arkansas (L, 3-9)	L	-	4.0		6	3	1	5	1	4.87	80
3/25	*GEORGIA (L, 7-24 [8])	L	-	2.1		5	4	1	2	2	5.96	47
4/1 4/6	at #2 Florida (L, 5-12) TEXAS A&M (L, 5-9)	-	-	2.2 1.0		4	4	2	2	0 1	6.75 6.84	60 15
4/7	TEXAS AGM (L, 6-12)	_	-	2.0		1	0	2	1	0	6.35	34
4/15	at Alabama (L, 2-4)	-	-	3.0	2	0	0	1	4	0	5.74	34
4/18	*SAMFORD (W, 13-3 [8])	-	-	1.0		0	0	2	3	0	5.57	29
4/23 5/6	*MISS STATE (W, 12-11)	-	-	1.2 0.1		4	3	4	1	0	6.09 6.03	52 5
5/6 5/13	#1 LSU (W, 8-6) at Ole Miss (W,13-5)	_	-	2.1		3	3	1	1	0	6.38	35
5/19	MISSOURI (W, 7-2)	-	-	2.0		0	0	1	4	0	6.05	35
5/23	vs. Missouri (W, 10-4)	S	-	2.1	1	0	0	0	4	0	5.71	37
2024	- SOPHMORE YEAR											
Date	Opp (Res.)	DEC	กร	ΙP	Н	R	ER	RR	SO	HR	ERA	NP
2/17	EKU (W, 6-1)	-	-	1.1	2	0	0	0	2	0	0.0	22
2/24	vs. Wichita State (W, 19-8 [7])	-	-	1.1		2	2	2	3	0	6.75	49
3/8	AUSTIN PEAY (W, 7-6)	-	-	0.1		0	0	1	0	0	6.00	14
3/15 3/26	at #8 Vanderbilt (L, 1-11) JAX STATE (W, 13-3 [7])	-	-	0.2 1.0		2	1 0	1	0	0	7.36 5.79	16 19
3/20	JAX 31A1E (W, 13 3 [/]/			1.0	Ü	Ü	Ü	2	2	U	3.73	15
	JOSEPH GONZAL	EZ'S	\UB	URN	ΑP	PE/	٩RA	NCE	<u>S</u>			
	FRESHMAN YEAR Opp (Res.)	DEC	٥٢	ΙP	ы	п	ER	DD	SO	UП	ERA	NP
<u>Date</u> 2/20	PRESBYTERIAN (W, 6-1)	-	<u>-</u>	1.0	<u>H</u> 2	0	0	0	1	0	0.00	12
2/24	ALABAMA A&M (W, 33-0)	-	-	1.0	0	0	0	0	2	0	0.00	11
2/26	vs. #25 Oklahoma (L, 3-4 [10])	-	-	1.1	4	1	1	0	0	0	2.70	25
3/9	*at UAB (W, 6-5)	-	-	5.0 0.2	1	1	1	0	7 0	0	2.16	60
3/14 3/16	LITTLE ROCK (L, 6-12) at Lipscomb (W, 9-7)	-	_	1.1	1	0	0	0	1	0	3.00 2.61	12 17
3/19	at #4 Ole Miss (L, 0-1)	L	-	1.0	1	1	1	0	0	1	3.18	16
3/27	*KENTUCKY (L, 4-6)	L	-	4.0	8	5	5	2	4	0	5.28	71
4/3	*at #1 Arkansas (L, 5-6 [10])	-	-	5.0	2	2	2	5	1	0	4.87	86
4/11 4/17	*#4 MISSISSIPPI STATE (L, 10-1 *at Alabama (L, 9-10)	19) L	-	0.2 1.1	7 4	9	9	1 0	9	0	8.57 9.27	44 29
4/21	JAX STATE (W, 8-7 [10])	_	_	3.1	3	0	0	0	3	0	8.06	55
4/25	#10 FLORIDA (W, 10-8 [7])	W	-	2.2	3	2	2	1	0	0	7.94	43
4/30	at #20 Georgia (W, 10-6 [14])	-	-	1.0	2	0	0	0	0	0	7.67	16
5/1 5/7	at #20 Georgia (W, 9-7) LSU (L, 6-9)	-	-	2.2 3.1	3	2	2	0	3 4	1	7.59 7.13	29 51
5/12	at Samford (L, 1-6)	_	_	1.0	0	0	0	1	1	0	6.94	12
5/14	TEXAS A&M (W, 5-4)	-	-	1.0	0	0	0	0	0	0	6.75	9
5/16	TEXAS A&M (W, 8-5)	W	-	3.2	3	2	1	0	3	0	6.37	40
5/22 5/25	at Missouri (L, 6-7) vs. #11 Ole Miss (L, 4-7)	-	-	1.0 0.1	2	0	0	0	0	0	6.21 6.17	14 3
3/23	V3. #11 OIC MI33 (L, 4 7)			0.1	Ü	Ü	Ü	Ü	U	U	0.17	,
	- SOPHOMORE YEAR											
<u>Date</u> 2/19	Opp (Res.) *vs. #12 Texas Tech (W, 2-1)	DEC W	<u>QS</u> -	<u>IP</u> 5.0	<u>Н</u> 3	<u>R</u> 0	ER 0	<u>BB</u>	<u>50</u> 5	HR_ 0	0.00	<u>NP</u> 81
2/13	*YALE (W, 4-3)	-	_	3.0	7	3	3	0	2	0	3.38	47
3/5	*RHODE ISLAND-G1 (W, 16-0)	W	Χ	6.2	5	0	0	1	8	0	1.84	89
3/13	*MIDDLE TENNESSEE-G1 (W, 10-		-	1.0	0	0	0	1	0	0	1.72	12
3/29 4/2	JAX STATE (L, 2-5) *at #12 LSU (W. 6-4)	W	- X	1.2 6.0	0	0	0	0 2	0 1	0	1.56 2.31	13 92
4/2	*#12 VANDERBILT (W, 8-2)	W	X		8	2	э 1	0	8	0	1.95	104
4/16	*at Mississippi State (W, 3-2)	W	Χ		7	2	2	0	6	2	2.01	110
4/24	*SOUTH CAROLINA (W, 2-0)	W		7.0	7	0	0	0	4	0	1.71	89
5/1	*at #1 Tennessee (L, 3-5)	L	-	7.1 2.2	7	5	5	1	2	2	2.30	91
5/7 5/21	*#3 ARKANSAS (L, 4-7) *at Kentucky (L, 3-6)	L -	-	5.0	9	5	5 0	0 2	0	1 0	2.98 2.74	53 79
6/4	*FLORIDA STATE (W, 21-7)	W		6.0	4	3	3	3	4	0	2.90	96
6/12	*at #3 Oregon State (L, 3-4)	L	-	5.1	7	3	2	0	5	2	2.95	77
6/18	*vs. Ole Miss (L, 1-5)	L	-	5.0	7	4	4	1	7	1	3.22	73
2023 -	- JUNIOR YEAR											
Date	Opp (Res.)	DEC	QS	IP	Н	R	ER	ВВ	50	HR	ERA	NP
2/18	*INDIANA (W, 6-1)	W	-	5.0		0	0	0	1	0	0.00	41
2024	- SENIOR YEAR											
Date	- SENIUR YEAR Opp (Res.)	DEC	05	ΙP	Н	R	ER	ВВ	SO	HR	ERA	NP
2/17	*EKU (W, 6-1)	W	-	5.0		1	0	3	2	0	0.00	69
2/24	*vs. Wichita State (W, 19-8 [7])	W	-	4.0		3	3	2	2	1	3.00	70
3/2	*UCONN (L, 4-8) *at #8 Vanderbilt (L. 6-9)	L	-	0.2		6	6 1	1	0	1 0	8.38	30 72
3/17 3/23	*at #8 Vanderbilt (L, 6-9) *#1 ARKANSAS (W, 8-6)	-	-	3.1 3.2		4	4	3	3	1	2.70 7.56	73 68
3/0	*at #4 Texas A&M (L, 9-10 [12])	-	-	2.2		5	3	2	1	1	7.91	72



GRIFFIN GRAVES' AUBURN APPEARANCES

2024 -	FRESHMAN YEAR											
Date	Opp (Res.)	DEC	QS	ΙP	Н	R	ER	BB	SO	HR	ERA	NP
2/20	UAB (W, 7-2)	W	-	2.0	1	0	0	0	2	0	0.00	26
2/27	SAMFORD (W, 12-3)	-	-	0.1	1	2	1	2	0	0	3.86	22
3/6	AIR FORCE (W, 8-4)	-	-	0.2	2	0	0	1	2	0	3.00	22

CHRISTIAN HERBERHOLZ'S AUBURN APPEARANCES 2023 - REDSHIRT IUNIOR YFAR

2023 -	REDSHIRT JUNIUR YEAR												
Date	Opp (Res.)	DEC	QS	ΙP	Н	R	ER	BB	50	HR	ERA	NP	
2/19	INDIANA (L, 2-11)	-	-	1.1	3	3	3	1	2	0	20.25	39	
2/25	*USC (W, 12-6)	-	-	4.0	5	3	2	1	4	1	8.44	68	
3/4	*LIPSCOMB (W, 12-11)	-	-	3.0	6	4	4	1	2	2	9.72	60	
3/8	at Jacksonville State (W, 6-3)	-	-	0.1	1	1	0	0	1	0	9.35	13	
3/11	*SOUTHEASTERN (L, 7-8)	L	-	3.0	6	3	3	1	3	0	9.26	65	
3/18	at #3 Arkansas (L, 3-9)	-	-	2.0	0	0	0	0	3	0	7.90	25	
3/23	GEORGIA (W, 7-6 [11])	-	-	3.0	2	1	1	0	0	0	7.02	25	
3/25	GEORGIA L, 7-24 [8])	-	-	2.0	2	2	1	1	2	0	6.75	25	
4/1	at #2 Florida (L, 5-12)	-	-	2.0	5	0	0	1	3	0	6.10	33	
4/4	at UAB (L, 5-6)	L	-	2.1	4	2	2	2	1	0	6.26	32	
4/7	TEXAS A&M (W, 10-9)	-	-	2.1	2	2	2	3	1	1	6.39	47	
4/11	at Georgia Tech (L, 8-12 [10])	-	-	2.0	0	0	0	1	1	0	5.93	32	
4/16	*at Alabama (L, 1-6)	L	-	4.0	3	2	2	3	4	0	5.74	55	
4/22	*MISS STATE (L, 10-11)	-	-	5.0	3	0	0	1	4	0	4.95	78	
4/29	at #2 South Carolina (W, 9-5)	-	-	4.0	3	1	1	4	6	0	4.69	92	
5/7	*#1 LSU (W, 12-2 [8])	W	-	5.0	5	2	1	2	4	1	4.37	90	
5/13	*at Ole Miss (W, 13-5)	-	-	2.0	1	0	0	0	0	0	4.18	20	
2024 -	REDSHIRT SENIOR YEAR												

Date	Opp (Res.)	DEC	QS	ΙP	Н	R	ER	BB	SO	HR	ERA	NP
2/18	EKU (W, 9-1)	-	-	3.0	1	1	1	1	6	0	3.00	48
2/25	vs. #10 Virginia (L, 4-6)	-	-	2.0	4	2	2	0	4	0	5.40	46
3/2	UCONN (L, 4-8)	-	-	4.0	6	2	2	0	5	1	5.00	59
3/10	*AUSTIN PEAY (W, 24-5 [7])	-	-	2.2	2	2	1	2	2	1	4.63	60
3/17	at #8 Vanderbilt (L, 6-9)	-	-	0.2	2	2	2	0	0	0	5.84	17
3/19	*vs. South Alabama (W, 2-1)	-	-	3.0	2	0	0	1	4	0	4.70	50
3/26	*JAX STATE (W, 13-3 [7]	W	-	4.0	5	3	3	1	7	1	5.12	60

CAMERON KESHOCK'S AUBURN APPEARANCES

	<u> </u>			•			.,					
2023 -	FRESHMAN YEAR											
Date	Opp (Res.)	DEC	QS	ΙP	Н	R	ER	BB	50	HR	ERA	NP
3/1	FLORIDA A&M (W, 18-8)	-	-	0.0	2	4	4	1	0	0	99.00	10
3/11	SOUTHEASTERN (L, 7-8)	-	-	1.0	1	0	0	0	1	0	36.00	8
3/25	GEORGIA (L, 7-24 [8])	-	-	0.0	4	7	7	1	0	0	99.00	18
4/30	at #2 South Carolina (L, 7-8)	-	-	1.1	2	0	0	0	1	0	42.43	19
5/20	MISSOURI (W, 9-7)	-	-	0.2	1	1	1	0	1	0	36.00	13

2024 - SOPHMORE YEAR

2027	JOI THINDING TEAT											
Date	Opp (Res.)	DEC	QS	ΙP	Н	R	ER	BB	50	HR	ERA	NP
2/27	SAMFORD (W, 12-3)	-	-	1.0	0	0	0	0	1	0	0.00	12
3/9	AUSTIN PEAY (L, 6-15)	-	-	0.1	2	3	3	2	0	0	20.25	25

KONNER KEPLINGER'S AUBURN APPEARANCES

2024 -	FRESHMAN	YEAR

Date	Opp (Res.)	DEC	QS	ΙP	Н	R	ER	BB	50	HR	ERA	NP
2/24	vs. Wichita State (W, 19-8 [7])	-	-	0.2	4	3	3	0	0	0	40.50	19
3/9	AUSTIN PEAY (L, 6-15)	-	-	0.2	0	3	0	3	0	0	20.25	33

CONNER McBRIDE'S AUBURN APPEARANCES 2024 - FRESHMAN YEAR

2024 -	FRESHMAN YEAR											
Date	Opp (Res.)	DEC	QS	ΙP	Н	R	ER	BB	50	HR	ERA	NP
2/20	*UAB (W, 7-2)	-	-	3.2	2	1	1	2	4	0	2.45	59
2/27	*SAMFORD (W, 12-3)	W	-	5.0	2	1	1	0	5	0	2.08	63
3/6	*AIR FORCE (W, 8-4)	W	-	5.0	7	2	2	0	4	1	2.63	70
3/12	*vs. Troy (W, 8-2)	W	-	5.0	1	1	1	2	2	1	2.41	70
3/21	*#1 ARKANSAS (L, 0-1)	L	-	4.0	4	1	1	2	4	1	2.25	70
3/28	*at #4 Texas A&M (L, 7-9)	-	-	3.0	6	6	6	2	3	2	4.21	70

HAYDEN MURPHY'S AUBURN APPEARANCES

2023 -	FRESHMAN YEAR											
Date	Opp (Res.)	DEC	QS	ΙP	Н	R	ER	BB	50	HR	ERA	NP
2/19	INDIANA (L, 2-11)	-	-	0.2	1	0	0	0	0	0	0.00	9
2/26	USC (T, 12-12)	-	-	1.1	1	0	0	1	0	0	0.00	21
3/5	LIPSCOMB (W.4-3)	-	-	1.2	3	1	1	0	0	0	2.45	28
3/11	SOUTHEASTERN (L, 3-8)	-	-	0.2	1	0	0	0	0	0	2.08	12
3/21	vs. South Alabama (W, 6-5)	-	-	2.0	3	2	2	1	0	1	4.26	32
4/2	at #2 Florida (L, 8-17)	-	-	1.0	3	5	5	2	2	2	9.82	22
4/7	TEXAS A&M (L, 6-12)	-	-	3.0	7	4	4	1	1	0	10.45	64
4/16	at Alabama (L, 1-6)	-	-	0.2	1	1	1	1	2	0	10.64	18
4/18	SAMFORD (W, 13-3 [8])	W	-	3.1	6	3	3	0	2	0	10.05	41
4/23	*TROY (L, 7-8)	-	-	2.0	5	5	5	2	2	2	11.57	57
5/5	#1 LSU (L, 0-3)	-	-	1.0	0	0	0	0	2	0	10.90	11
5/13	at Ole Miss (W,13-5)	-	-	0.2	1	1	1	0	0	1	11.00	11
<u> 2024 -</u>	SOPHOMORE YEAR											
Date	Onn (Res.)	DFC	กร	ΙP	Н	R	FR	RR	รถ	HR	FRA	NP

- - 0.1 1 0 0 0 1 0 0.00 6 - - 1.0 1 0 0 1 1 0 0.00 17 - 1.0 2 0 0 0 1 0 0.00 18

(@AUBL	JRNBA	SEBA	LL	Ł

2/2	AUSTIN PEAT (L, 0-13)	-	_	0.1	U	- 1	- 1		U	U	5.5/	14
3/15	at #8 Vanderbilt (L, 1-11)	-	-	1.0	2	2	2	1	1	0	7.36	27

ALICTINI DE AV (L. C. 1E)

2024 HINDON VEAD

2/0

CARSON MYERS	' AUBURN APPEARANCES
--------------	----------------------

2024	- JUNIUR YEAR											
Date	Opp (Res.)	DEC	QS	ΙP	Н	R	ER	BB	50	HR	ERA	NP
2/18	*EKU (W, 9-1)	W	Χ	6.0	2	0	0	1	8	0	0.00	75
2/24	*vs. #10 Virginia (L, 4-6)	L	-	4.1	3	2	2	3	2	0	1.74	82
3/3	*UCONN (W, 8-2)	-	-	4.0	3	1	1	4	0	1	1.88	60
3/9	*AUSTIN PEAY (L, 6-15)	L	-	3.0	7	4	4	0	3	2	3.63	56
3/16	*at #8 Vanderbilt (L, 5-13)	L	-	3.1	6	4	4	2	2	1	4.79	69
3/23	#1 ARKANSAS (W, 8-6)	-	-	1.2	2	1	1	2	1	0	4.84	40
3/30	at #4 Texas A&M (L, 9-10 [12])	-	-	2.1	3	1	1	1	2	0	4.74	49

DREW NELSON'S AUBURN APPEARANCES

ı	2022	EDECUMANNYEAD											
		FRESHMAN YEAR					_						
	Date	Opp (Res.)	DEC	QS	ΙP	Н		ER	BB		HR	ERA	NP
	2/19	*INDIANA (L, 2-11)	L	-	0.2	2	4	4	3	0	1	54.00	32
	2/26	USC (T, 12-12)	-	-	1.2	4	4	4	0	1	0	30.86	26
	3/11	SOUTHEASTERN (L, 7-8)	-	-	2.2	2	2	1	1	3	0	16.20	43
	3/17	at #3 Arkansas (L, 2-7)	-	-	1.2	0	0	0	1	5	0	12.15	30
	3/21	*vs. South Alabama (W, 6-5)	W	-	4.0	1	0	0	1	2	0	7.59	65
	3/28	*NORTH ALABAMA (W, 14-1 [7])	W	Χ	7.0	3	1	1	1	7	0	5.09	93
	4/2	at #2 Florida (L, 8-17)	L	-	1.0	1	3	3	3	1	0	6.27	29
	4/6	TEXAS A&M (L, 5-9)	-	-	0.2	1	0	0	0	1	0	6.05	9
	4/7	TEXAS A&M (L, 6-12)	-	-	2.1	0	0	0	3	2	0	5.40	39
	4/15	*at Alabama (L, 2-4)	L	-	1.0	2	3	3	3	1	0	6.35	38
	4/18	SAMFORD (W, 13-3 [8])	-	-	1.2	1	0	0	0	1	0	5.92	23
	4/22	MISS STATE (L, 10-11)	-	-	1.0	1	2	2	2	1	1	6.39	19
	4/23	TROY (L, 7-8)	-	-	0.2	1	1	1	1	0	0	6.58	14
	4/30	*at #2 South Carolina (L, 7-8)	-	-	0.0	1	1	1	0	0	0	6.92	3
	5/7	#1 LSU (W, 12-2 [8])	S	-	3.0	1	0	0	0	3	0	6.21	40
	5/13	at Ole Miss (W,13-5)	W	-	2.0	2	0	0	0	1	0	5.81	27
	5/20	*MISSOURI (W, 9-7)	-	-	0.2	1	3	3	1	2	1	6.54	27
	5/24	vs. Vanderbilt (L, 4-6)	-	-	1.0	2	0	0	0	1	0	6.34	19
	2024 -	SOPHOMORE YEAR											
	Date	Opp (Res.)	DEC	QS	ΙP	Н	R	ER	BB	50	HR	ERA	NP
	3/10	AUSTIN PEAY (W, 24-5 [7])	-	-	0.2	1	0	0	1	1	0	0.00	22
1		. ,											

ALEX PETROVIC'S AUBURN APPEARANCES

ı	<u> 2024 - </u>	FRESHMAN YEAR											
	Date	Opp (Res.)	DEC	QS	ΙP	Н	R	ER	BB	50	HR	ERA	NP
	3/9	AUSTIN PEAY (L, 6-15)	-	-	1.0	1	1	0	1	2	0	0.00	26
	3/19	vs. South Alabama (W, 2-1)	-	-	3.0	1	1	1	0	4	1	2.25	37
	3/26	JAX STATE (W, 13-3 [7]	-	-	1.0	2	0	0	1	3	0	1.80	30
	3/29	at #4 Texas A&M (L, 8-12)	-	-	1.1	5	2	2	0	2	2	4.26	46

BEN SCHORR'S AUBURN APPEARANCES

2024 -	REDSHIRT JUNIOR YEAR											
Date	Opp (Res.)	DEC	QS	ΙP	Н	R	ER	BB	50	HR	ERA	NP
3/10	AUSTIN PEAY (W, 24-5 [7])	-	-	0.1	0	0	0	0	1	0	0.00	3
3/29	at #4 Texas A&M (L, 8-12)	-	-	0.2	0	0	0	0	0	0	0.00	5
3/30	at #4 Texas A&M (L, 9-10 [12])	L	-	1.1	2	1	1	0	1	0	3.86	20

CAM TILLY'S AUBURN APPEARANCES

<u> 2024 - </u>	- FRESHMAN YEAR											
Date	Opp (Res.)	DEC	QS	ΙP	Н	R	ER	BB	SO	HR	ERA	NP
2/16	EKU (W, 17-6 [7])	-	-	1.0	2	1	1	0	0	0	9.00	10
2/20	UAB (W, 7-2)	-	-	1.0	0	0	0	0	1	0	4.50	7
2/23	vs. #18 Iowa (W, 7-5)	W	-	2.0	1	0	0	0	3	0	2.25	29
3/3	UCONN (W, 8-2)	W	-	4.0	3	1	1	1	2	0	2.25	49
3/10	AUSTIN PEAY (W, 24-5 [7])	W	-	2.1	1	1	1	0	1	0	2.61	37
3/16	at #8 Vanderbilt (L, 5-13)	-	-	1.2	6	7	7	3	2	0	7.50	49
3/21	#1 ARKANSAS (I, 0-1)	-	-	2.2	0	0	0	1	2	0	6.14	45
3/29	at #4 Texas A&M (L, 8-12)	-	-	0.1	2	4	3	1	0	1	7.80	21
3/30	at #4 Texas A&M (L, 9-10 [12])	-	-	1.0	0	0	0	2	2	0	7.31	25

DYLAN WATTS' AUBURN APPEARANCES

2024 -	SOPHOMORE YEAR											
Date	Opp (Res.)	DEC	QS	ΙP	Н	R	ER	BB	50	HR	ERA	NP
2/20	UAB (W, 7-2)	-	-	1.0	2	1	1	1	0	0	9.00	16
2/27	SAMFORD (W, 12-3)	-	-	1.2	0	0	0	0	1	0	3.38	19
3/6	AIR FORCE (W, 8-4)	-	-	1.0	1	1	1	0	2	0	4.91	22
3/9	AUSTIN PEAY (L, 6-15)	-	-	2.1	6	3	0	0	4	0	3.00	45
3/16	at #8 Vanderbilt (L, 5-13)	-	-	2.1	4	2	2	0	2	0	4.32	38
3/19	vs. South Alabama (W, 2-1)	S	-	1.0	1	0	0	0	1	0	3.86	12
3/26	JAX STATE (W, 13-3 [7]	-	-	1.0	0	0	0	0	2	0	3.48	15
3/28	at #4 Texas A&M (L. 7-9)	-	-	2.2	1	0	0	0	3	0	2.77	31

vs. Wichita State (W, 19-8 [7])

2/20 UAB (W, 7-2)

2/24 3/2



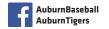
SUPERLATIVES AND MISCELLANEOUS NOTES

STARTS BY	POSITI	ON						
STARTING PITCHER								
Chase Allsup	7	4-3						
Joseph Gonzalez	6	3-3						
Conner McBride	6	4-2						
Carson Myers	. 5	2-3						
Christian Herberho	ılz 3	3-0						
CATCHER								
lke Irish	21	13-8						
Cale Stricklin	3	1-2						
Carter Wright	3	2-1						
FIRST BASE								
Cooper McMurray	27	16-11						
SECOND BASE								
Javon Hernandez	21	13-8						
Deric Fabian	3	3-0						
Caden Green	3	0-3						
THIRD BASE								
Deric Fabian	18	10-8						
Gavin Miller	5	4-1						
Caden Green	4	2-2						
SHORTSTOP								
Cooper Weiss	26	15-11						
Caden Green	1	1-0						
LEFT FIELD								
Mason Maners	24	15-9						
Cade Belyeu	2	1-1						
Bobby Peirce	1	0-1						
CENTER FIELD								
Chris Stanfield	27	16-11						
RIGHT FIELD								
Bobby Peirce	23	14-9						
Ike Irish	3	2-1						
Cade Belyeu	1	0-1						
DESIGNATED HITT	ΓER							
Christian Hall	14	9-5						
Ike Irish	3	1-2						
Gavin Miller	3	2-1						
Carter Wright	3	1-2						
Cole Edwards	2	2-0						
	_							

2024 AUBURN & OPPONENT HIGHS								
TEAM BATTING	AUBURN	OPPONENT						
Runs in a game	24, vs. APSU [7] (3/10)	15, APSU (3/9)						
Runs in an inning	8, vs. APSU [3rd] (3/10)	6, UConn [1st] (3/2-Gm 2)						
Most Hits in a game	17, at Texas A&M (3/30)	17, Vandy (3/16-17))						
Fewest Hits in a game	3, vs. UAB (2/20)	3, EKU (2/18)						
Hits in an inning	6, vs. APSU [3rd] (3/10)	5, WSU [5th] (2/24)						
2B in a game	7, vs. APSU (3/10)	5, Texas A&M (3/29)						
3B in a game	2, two times	1, five times						
HR in a game	4, two times	5, Texas A&M (3/29)						
SB in a game	6, vs. EKU (2/18)	6, UConn (3/2-Gm 2)						
LOB in a game	14, two times	15, two times						
K in a game	17, vs. Arkansas (3/21)	14, two times						
BB in a game	16, vs. WSU (2/24)	9, two times						
TEAM PITCHING	AUBURN	OPPONENT						
K in a game	14, two times	17, Arkansas (3/21)						
BB in a game	9, two times	16, WSU (2/24)						
Pitchers used	8, at Texas A&M (3/30)	9. two times						
Total Quality Starts	3	4						
TEAM FIELDING	AUBURN	OPPONENT						
	7, vs. APSU (3/9)	3, two times						
Errors in a game DP turned in a game	3, vs. EKU (2/17)	2, two times						
De turrieu iii a garrie	3, VS. ENU (2/1/)	z, two times						
IND. BATTING	AUBURN	OPPONENT						
Hits in a game	4, two times	4, four times						
Runs in a game	4, three times	4, two times						
2B in a game	3, McMurray vs. APSU (3/10)	2, two times						
3B in a game	1, seven times	1, five times						
HR in a game	2, two times	2, Montgomery [TAMU] (3/29)						
RBI in a game	6, McMurray vs. WSU (2/24)	5, Voitik [APSU] (3/9)						
XBH in a game	4, McMurray vs. APSU (3/10)	3, Montgomery [TAMU] (3/29)						
SB in a game	4, Weiss two times	3, Tammaro [UConn] (3/2-Gm 2)						
BB in a game	4, Weiss vs. Samford (2/27)	3, five times						
HBP in a game	2, two times	2, two times						
K in a game	4, three times	3, 10 times						
Hitting Streak	14, Irish (current)	3, 18 times						
Consec. G w/HR	4, Irish (3/23-29)	3, Montgomery [TAMU] (3/28-30)						
IND. PITCHING	AUBURN							
K by a starter	8, Myers vs. EKU (2/18)	12, Smight [ARK] (3/21)						
K by a starter	6, Herberholz vs. EKU (2/18)	6, Van Emon [Uconn] (3/2-Gm 2)						
BB by a starter	4, Myers vs. UConn (3/3)	5, Tygart [ARK] (3/22)						
BB by a reliever	3, three times	4, Lawson [EKU] (2/16)						
IP by a starter	6.0, three times	7.0, three times						
IP by a reliever	4.0, Herberholz vs. UConn (3/2)	5.1, Van Emon [Uconn] (3/2-Gm 2)						
MISCELLANEOUS	AUBURN							

ir by a lellevel 4.0,	Herberholz vs. Octilii (3/2)	5.1, van Emon [Oconin] (5/2-din 2
MISCELLANEOUS	AUBURN	
Biggest comeback win	4, vs. Arkansas (3/23)	
Biggest blown lead loss	4, at Vanderbilt (3/17)	
Largest margin of victory	19, vs. APSU (3/10)	
Largest margin of defeat	10, at Vanderbilt (3/15)	
Longest game, Time	4:46, at Texas A&M (3/30)	
Longest game, Time (9 inn)	3:45, vs. Arkansas (3/22)	
Shortest game, Time (9 inn)	2:11, vs. UConn (3/2 - Gm 1)	
Longest game, Innings	12, at Texas A&M (3/30)	
Largest crowd, Home	5,087, vs. Arkansas (3/23)	
Largest crowd, Road	6,664, at Texas A&M (3/29)	
Largest crowd, Neutral	6,138, vs. Troy (3/12)	

STARTS BY ORDER								
LEADOFF								
Cooper Weiss	19	11-8						
Mason Maners	5	2-3						
Javon Hernandez	3	3-0						
2ND SPOT	46	45.5						
Ike Irish Cooper Weiss	18 4	10-8 1-3						
Mason Maners	4 3	1-3 3-0						
Deric Fabian	2	2-0						
3RD SPOT Bobby Peirce	16	10-6						
lke Irish	9	6-3						
Deric Fabian	1	0-1						
Cooper McMurray	1	0-1						
CLEANUP								
Cooper McMurray	19	10-9						
Bobby Peirce Gavin Miller	5 2	4-1 2-0						
Chris Stanfield	1	2-0 0-1						
		0 1						
5TH SPOT Deric Fabian	9	6-3						
Cooper McMurray	7	6-1						
Chris Stanfield	7	2-5						
Javon Hernandez	1	0-1						
Gavin Miller	1	1-0						
Bobby Peirce Carter Wright	1 1	0-1 1-0						
Carter wright	1	1-0						
6TH SPOT Christian Hall	8	5-3						
Mason Maners	6	3-3						
Chris Stanfield	5	5-0						
Carter Wright	4	2-2						
Javon Hernandez	2	1-1						
Deric Fabian Gavin Miller	1 1	0-1 0-1						
7TH SPOT Chris Stanfield	9	7-2						
Mason Maners		2-3						
Cooper Weiss	5 3	3-0						
Deric Fabian	2	0-2						
Christian Hall	2	1-1						
Cade Belyeu	1 1	0-1 1-0						
Cole Edwards Javon Hernandez	1	1-0						
Gavin Miller	1	1-0						
Bobby Peirce	1	0-1						
Carter Wright	1	0-1						
8TH SPOT								
Mason Maners	7	6-1						
Christian Hall Chris Stanfield	4 4	3-1 1-3						
Caden Green	3	0-3						
Cade Belyeu	2	1-1						
Gavin Miller	2	1-1						
Cole Edwards	1	1-0						
Deric Fabian	1 1	1-0						
Javon Hernandez Bobby Peirce	1	1-0 0-1						
Cale Stricklin	1	1-0						
9TH SPOT								
Javon Hernandez	13	7-6						
Deric Fabian	5	4-1						
Caden Green	5	3-2						
Cale Stricklin	2	0-2						
Gavin Miller Chris Stanfield	1 1	1-0 1-0						
Cillis Stallliela	'	1-0						



Mason Maners

1-1





PITCHING NOTES

2024 BULLPEN BY NU	IMBERS
Total App	89
Saves/Opp	4/4
IR/IRS	69/23
BA Against	.268
ERA	4.74

SAVI	ES/OPP
John Armstrong	1/1
Will Cannon	1/1
Christian Herberholz	1/1
Dylan Watts	1/1

INHERITED RUNNERS/S	CORED
John Armstrong	8/3
Tanner Bauman	15/2
Will Cannon	2/1
Parker Carlson	7/3
Zach Crotchfet	4/3
Griffin Graves	1/1
Christian Herberholz	2/2
Konner Keplinger	2/0
Hayden Murphy	3/1
Carson Myers	2/0
Drew Nelson	1/1
Alex Petrovic	3/3
Ben Schorr	5/0
Cam Tilly	2/0
Dylan Watts	12/3

1ST BATTER FACED/R	ETIRED
John Armstrong	10/6
Tanner Bauman	12/10
Will Cannon	9/5
Parker Carlson	9/8
Konner Copeland	1/1
Zach Crotchfelt	5/1
Griffin Graves	3/2
Christian Herberholz	4/1
Konner Keplinger	2/2
Cameron Keshock	2/2
Hayden Murphy	5/2
Carson Myers	2/2
Drew Nelson	1/0
Alex Petrovic	4/1
Ben Schorr	3/3
Cam Tilly	9/8
Dylan Watts	8/6

REL	IEF ERA
Drew Nelson	0.00
Parker Carlson	1.46
John Armstrong	2.08
Dylan Watts	2.77
Griffin Graves	3.00
Ben Schorr	3.86
Alex Petrovic	4.26
Carson Myers	4.50
Tanner Bauman	4.61
Will Cannon	5.54
Zach Crotchfelt	5.79
Christian Herberholz	6.52
Cam Tilly	7.31
Hayden Murphy	7.36
Konner Copeland	18.00
Konner Keplinger	20.25
Cameron Keshock	20.25

2024 Auburn Baseball Team Game-by-Game for Auburn (as of Apr 01, 2024) Pitching (All games)

Date	Opponent	ip	h	г	ег	bb	SO	2b	3b	hr	W D	bk	hbp	dp	ibb	score	w-l	SV	ега
Feb 16	EKU	7.0	7	6	4	0	6	1	0	2	1	0	0	1	0	17-6	1-0	0	5.14
Feb 17	EKU	9.0	4	1	0	6	9	2	0	0	1	0	2	3	0	6-1	2-0	0	2.25
Feb 18	EKU	9.0	3	1	1	2	14	0	1	0	0	0	0	0	0	9-1	3-0	1	1.80
Feb 20	UAB	9.0	6	2	2	3	11	0	0	0	0	0	1	0	0	7-2	4-0	1	1.85
Feb 23	vs Iowa	9.0	9	5	5	3	12	1	1	1	1	0	1	0	0	7-5	5-0	1	2.51
Feb 24	vs Wichita State	7.0	10	8	8	5	6	2	0	1	3	0	5	1	0	19-8	6-0	1	3.60
Feb 25	vs Virginia	9.0	11	6	6	3	8	3	0	0	1	0	2	0	0	4-6	6-1	1	3.97
Feb 27	SAMFORD	9.0	4	3	2	2	7	1	0	0	1	0	0	0	0	12-3	7-1	1	3.71
Mar 02	UCONN	9.0	6	1	1	3	8	2	0	1	1	0	1	2	0	8-1	8-1	2	3.39
Mar 02	UCONN	9.0	12	8	8	3	12	1	0	2	2	0	1	0	0	4-8	8-2	2	3.87
Mar 03	UCONN	9.0	7	2	2	7	3	1	0	1	0	0	0	2	0	8-2	9-2	2	3.69
Mar 06	AIR FORCE	9.0	12	4	4	1	11	3	0	1	0	1	2	0	0	8-4	10-2	2	3.72
Mar 08	AUSTIN PEAY	9.0	9	6	6	3	11	0	0	1	1	0	1	0	0	7-6	11-2	2	3.90
Mar 09	AUSTIN PEAY	9.0	16	15	8	9	10	4	0	2	0	0	3	0	0	6-15	11-3	2	4.20
Mar 10	AUSTIN PEAY	7.0	6	5	4	5	8	1	0	1	3	0	2	0	0	24-5	12-3	2	4.26
Mar 12	vs Troy	9.0	4	2	2	3	9	0	0	2	0	0	1	1	0	8-2	13-3	2	4.11
*Mar 15	at Vanderbilt	7.2	13	11	10	5	8	2	1	1	3	0	0	0	0	1-11	13-4	2	4.51
*Mar 16	at Vanderbilt	8.0	17	13	13	7	8	4	1	1	3	0	3	0	0	5-13	13-5	2	5.04
*Mar 17	at Vanderbilt	8.0	17	9	7	5	5	2	0	0	0	0	2	1	0	6-9	13-6	2	5.18
Mar 19	vs South Alabama	9.0	5	1	1	1	13	2	0	1	0	0	0	0	0	2-1	14-6	3	4.96
*Mar 21	ARKANSAS	9.0	6	1	1	3	8	0	0	1	2	0	2	2	0	0-1	14-7	3	4.76
*Mar 22	ARKANSAS	9.0	8	6	4	2	11	0	0	2	0	0	2	1	0	5-6	14-8	3	4.72
*Mar 23	ARKANSAS	9.0	10	6	6	5	7	2	1	1	0	0	2	0	0	8-6	15-8	4	4.78
Mar 26	JACKSONVILLE ST	7.0	7	3	3	4	14	2	0	1	0	0	0	0	0	13-3	16-8	4	4.75
*Mar 28	at Texas A&M	8.0	10	9	9	5	8	3	0	2	0	0	2	0	0	7-9	16-9	4	4.95
*Mar 29	at Texas A&M	8.0	16	12	.10	3	9	5	0	5	0	0	0	0	0	8-12	16-10	4	5.18
*Mar 30	at Texas A&M	11.1	16	10	8	9	9	3	0	2	0	0	1	2	1	9-10	16-11	4	5.24
Totals		232.0	251	156	135	107	245	47	5	32	23	1	36	16	1	218-156	16-11	4	5.24

AUBURN STARTING PITCHER BREAKDOWN

Starter	GS	Quality Starts	Run Support	RS/ Start	Auburn Record
Allsup	7	2	26	3.7	4-3
Gonzalez	6		26	4.3	3-3
McBride	6		24	4.0	4-2
Myers	5	1	18	3.6	2-3
Herberholz	3		13	4.3	3-0

Auburn Ove	erall Ra	nkings	Auburn SEC-Only Rankings						
Category	Rank	No.	Category	Rank	No.				
ERA	10th	5.24	ERA	12th	7.85				
Орр ВА	14th	.272	Орр ВА	13th	.331				
Hits Allowed	14th	251	Hits Allowed	14th	113				
Walks	9th	107	Walks	10th	44				
Strikeouts	12th	245	Strikeouts	T-11th	73				

AUBURN PITCHING BREAKDOWN									
W-L ERA IP H R ER BB K HR AVG W-L ERA IP H									
STARTERS 8-6 5.80 108.2 119 79 70 45 95 22 .275 HOME 12-4 3.65 138.0 12	23 70 5	56 58 150	16 .234						
RELIEVERS 8-5 4.74 123.1 132 77 65 62 150 10 .268 ROAD 0-6 10.06 51.0 89	39 64 5	57 34 47	11 .372						
TOTALS 16-11 5.24 232.0 251 156 135 107 245 32 .272 NEUT. 4-1 4.60 43.0 35	39 22 2	22 15 48	5 .244						







HITTING NOTES

202	4 N	4UL	<u> II-</u>	HIT	<u>GAMES</u>
	2	3	4	5+	Total
lke Irish	7	3	1	-	11
Cooper McMurray	7	2	1	-	10
Chris Stanfield	8	1	-	-	9
Cooper Weiss	6	3	-	-	9
Mason Maners	7	1	-	-	8
Deric Fabian	3	2	-	-	5
Bobby Peirce	2	2	-	-	4
Javon Hernandez	2	1	-	-	3
Christian Hall	2	-	-	-	2
Gavin Miller	2	-	-	-	2
Carter Wright	2	-	-	-	2

CAREER AUBUR	NΛ	1UL	II-	HIT	GAMES
	2	3	4	5+	Total
lke Irish	25	11	3	-	39
Bobby Peirce	19	10	1	1	31
Chris Stanfield	19	2	-	-	21
Cooper McMurray	12	4	1	-	17
Cooper Weiss	6	3	-	-	9
Mason Maners	7	1	-	-	8
Caden Green	7	-	-	-	7
Deric Fabian	3	2	-	-	5
Javon Hernandez	2	1	-	-	3
Gavin Miller	3	-	-	-	3
Carter Wright	3	-	-	-	3
Christian Hall	2	-	-	-	2

202	4 N	1UL	TI-	RBI	GAMES
	2	3	4	5+	Total
Cooper McMurray	5	4	3	1	13
lke Irish	4	3	2	1	10
Deric Fabian	1	4	1	-	6
Cooper Weiss	2	2	1	-	5
Bobby Peirce	1	3	-	-	4
Christian Hall	2	1	-	-	3
Mason Maners	1	2	-	-	3
Cade Belyeu	1	-	-	-	1
Caden Green	1	-	-	-	1
Javon Hernandez	1	-	-	-	1
Gavin Miller	-	-	-	1	1
Chris Stanfield	-	-	1	-	1
Carter Wright	1	-	-	-	1

CAREER AUBUR	NΝ	1UL	JI-	RBI	GAMES
	2	3	4	5+	Total
Cooper McMurray	12	8	4	3	27
lke Irish	13	6	3	2	24
Bobby Peirce	9	7	-	-	16
Chris Stanfield	6	-	1	-	7
Deric Fabian	1	4	1	-	6
Caden Green	4	1	-	-	5
Cooper Weiss	2	2	1	-	5
Christian Hall	2	1	-	-	3
Mason Maners	1	2	-	-	3
Carter Wright	3	-	-	-	3
Gavin Miller	1	-	-	1	2
Cade Belyeu	1	-	-	-	1
Javon Hernandez	1	-	-	-	1

CAREE	R AUB	URN STARTS
	areer	Consec.
Bobby Peirce	109	11
lke Irish	85	85
Cooper McMurray	68 y	61
Chris Stanfield	67	44
Caden Green	56	1
Mason Maners	26	17
Cooper Weiss	26	11
Deric Fabian	21	-
Javon Hernandez	21	10
Christian Hall	14	-
Carter Wright	13	-
Gavin Miller	12	-
Cade Belyeu	3	-
Cale Stricklin	3	1
Cole Edwards	2	-
AuburnBa	cohall	

TEAM NOTES							
	Auburn Ove	erall SEC R	lankings	ī	Auburn S	EC-Only Ra	nkings
	Category	Rank	No.		Category	Rank	No.
	Avg.	9th	.284	1	Avg.	8th	.270
	Hits	12th	248	1	Hits	T-5th	86
	2B	11th	48	1	2B	T-5th	16
	HR	6th	51	1	HR	T-11th	12
	BB	T-5th	160	ı	BB	12th	31

_		2024 AUBURN HOME		_	_	
No.	Player (#)	Opponent (Date)		Outs		
1	Chris Stanfield (1)	EKU (2/16)	2	2	1	Milburn (L)
2	Ike Irish (1)	EKU (2/16)	0	2	4	Lawson (R)
3	Cooper McMurray (1)	EKU (2/17)	1	2	3	Hall (L)
4	Bobby Peirce (1)	EKU (2/17)	0	1	8	Walton (R)
5	Christian Hall (1)	EKU (2/18)	1	1	2	Yates (R)
6	lke Irish (2)	UAB (2/20)	0	0	3	Shelton (R)
7	Mason Maners (1)	Iowa (2/23)	0	0	7	Whitlock (R)
8	Bobby Peirce (2)	Iowa (2/23)	1	2	7	Whitlock (R)
9	Christian Hall (2)	Iowa (2/23)	0	0	8	Voelker (R)
10		Wichita State (2/24)	3	0	1	LaPour (R)
11	Bobby Peirce (3)	Wichita State (2/24)	1	1	2	LaPour (R)
12	Deric Fabian (1)	Virginia (2/25)	0	1	8	Tonas (L)
13	Cooper McMurray (3)	Samford (2/27)	1	1	1	Malone (R)
14	Christian Hall (3)	Samford (2/27)	2	1	3	Flood (R)
15	Mason Maners (2)	Samford (2/27)	0	1	7	Manley (R)
16	Cooper Weiss (1)	UConn (3/2 - Gm 1)	0	0	3	Coe (L)
17	Bobby Peirce (4)	UConn (3/2 - Gm 1)	1	1	5	Ellisen (R)
18	Ike Irish (3)	UConn (3/2 - Gm 2)	0	1	1	Cooke (R)
19	Cooper McMurray (4)	UConn (3/2 - Gm 2)	1	1	1	Cooke (R)
20	Deric Fabian (2)	UConn (3/3)	2	2	1	Quigley (R)
21	Ike Irish (4)	UConn (3/3)	1	2	6	Carrea (R)
22	Ike Irish (5)	UConn (3/3)	1	2	8	Sullivan (R)
23	Cooper Weiss (2)	Air Force (3/6)	1	1	2	Davidson (R)
24	Deric Fabian (3)	Air Force (3/6)	1	0	3	Dillinger (L)
25	Deric Fabian (4)	Air Force (3/6)	0	1	6	Hebenstreit (L)
26	Christian Hall (4)	Austin Peay (3/8)	0	2	8	Hampu (R)
27	Mason Maners (3)	Austin Peay (3/8)	0	0	9	Hampu (R)
28	Cooper Weiss (3)	Austin Peay (3/9)	1	0	1	Devine (R)
29	Ike Irish (6)	Austin Peay (3/9)	1	0	8	Merriweather (L)
30	Deric Fabian (5)	Austin Peay (3/10)	1	1	2	Robinson (L)
31	Cooper McMurray (5)	Austin Peay (3/10)	1	2	3	Holt (L)
32	Gavin Miller (1)	Austin Peay (3/10)	3	2	5	Scott (L)
33	Cade Belyeu (1)	Austin Peay (3/10)	1	0	6	Oak (R)
34	Caden Green (1)	Troy (3/12)	0	1	7	Schmidt (R)
35	Cooper McMurray (6)	Troy (3/12)	1	1	8	Piperakis (L)
36	Cooper McMurray (7)	Vanderbilt (3/16)	0	0	4	Cunningham (R)
37	Cooper McMurray (8)	Vanderbilt (3/17)	0	0	5	Futrell (L)
38	Mason Maners (4)	Arkansas (3/23)	0	0	6	Dossett (R)
39	Cooper McMurray (9)	Arkansas (3/23)	2	2	6	Fisher (L)
40	Ike Irish (7)	Arkansas (3/23)	0	1	8	Fisher (L)
41	Ike Irish (8)	Jax State (3/26)	0	1	1	Morse (R)
42	Chris Stanfield (2)	Jax State (3/26)	0	0	4	Hoppenjans (R)
43	Mason Maners (5)	Jax State (3/26)	2	2	4	Adkinson (L)
44	Cooper McMurray (10)		3	1	5	Derbyshire (R)
45	Mason Maners (6)	Texas A&M (3/28)	2	2	4	Prager (L)
46	Ike Irish (9)	Texas A&M (3/28)	0	2	7	Aschenbeck (L)
47	Cooper McMurray (11)	, , ,	0	0	2	Jones (R)
48	Ike Irish (10)	Texas A&M (3/29)	3	1	9	Smith (R)
49	Caden Green (2)	Texas A&M (3/30)	0	2	5	Rudis (R)
-	, ,	, , ,		-	8	
50	Christian Hall (5)	Texas A&M (3/30)	0	0	8	Cortes (R)

AUBURN CAREER HOME RUN BREAKDOWN								
	1R	2R	3R	GS	Career	Home	Road	Last
Belyeu		1			1	1		3/10/24
Fabian	2	2	1		5	4	1	3/10/24
Green	3	1			4	1	3	3/30/24
Hall	3	1	1		5	3	2	3/30/24
Irish	10	4	1	1	16	11	5	3/29/24
McMurray	9	9	4	3	25	16	9	3/29/24
Maners	4		2		6	4	2	3/28/24
Miller	1			1	2	1	1	3/30/24
Peirce	12	6	1		19	7	12	3/2/24
Stanfield	2	2	1		5	3	2	3/26/24
Weiss	1	2			3	3		3/9/24

AUBURN HITTING STREAKS						
	urrent	'24	Career			
Cade Belyeu	1	2	2			
Cole Edwards	-	1	1			
Deric Fabian	1	5	5			
Caden Green	3	3	4			
Christian Hall	1	2	2			
J. Hernandez	-	3	3			
lke Irish	14	14	14			
Mason Maners	6	8	8			
Ty Mauldin	-	1	1			
C. McMurray	5	7	7			
Gavin Miller	3	5	5			
Bobby Peirce	1	3	11			
Chris Stanfield	6	6	8			
Cale Stricklin	1	1	1			
Cooper Weiss	2	5	5			
Carter Wright	-	2	2			

AUBURN REAC	HED E	BASE ST	REAKS
C	urrent	'24	Career
Cade Belyeu	1	4	4
Cole Edwards	-	1	1
Deric Fabian	1	8	8
Caden Green	3	3	11
Christian Hall	2	10	10
J. Hernandez	-	6	6
lke Irish	15	15	25
Mason Maners	6	8	8
C. McMurray	6	16	28
Gavin Miller	3	5	5
Bobby Peirce	1	8	20
Sam Robertson	1	1	1
Chris Stanfield	10	10	15
Cale Stricklin	3	3	3
Cooper Weiss	6	10	10
Carter Wright	-	4	4

	BUNT HITS
Plaver	No.
Mason Maners	
Javon Hernandez	2
Cooper Weiss	2
Ike Irish	1
Chris Stanfield	1
TOTAL	14
	-

	SAC BUNTS
Player	No.
Cooper Weiss	5
Mason Maners	
Javon Hernandez	2
Deric Fabian	1
Caden Green	
lke irish	1
Chris Stanfield	1
TOTAL	14

SAC FLIES
No.
3
3
2
2
2
1
1
1
1
1
1
18

OUTFIELD /	<u> 4551515</u>
Player	No.
Bobby Peirce	4
Chris Stanfield	1
TOTAL	5

	PINCH HITS
Plaver	
Cade Belyeu	3
Gavin Miller	3
Cole Edwards	1
Christian Hall	1
Ty Mauldin	1
Carter Wright	1
TOTAL	10







									@AUE	URNBASEB	ALL 🍂
			AUBUR	N 2023 GA	ME-BY-GA	ME STARTI	ING LINEU	PS			
DATE	OPP	1	2	3	4	5	6	7	8	9	SP
2/16	Eastern Kentucky	Hernandez	Maners	Irish	Peirce	McMurray	Stanfield	Weiss	Miller	Fabian	Allsup
2/17	Eastern Kentucky	Hernandez	Maners	Irish	Peirce	McMurray	Stanfield	Weiss	Hall	Green	Gonzalez
2/18	Eastern Kentucky	Hernandez	Maners	Irish	Peirce	McMurray	Stanfield	Weiss	Hall	Fabian	Myers
2/20	UAB	Maners	Weiss	Irish	Peirce	McMurray	Stanfield	Miller	Hernandez	Fabian	McBride
2/23	vs. Iowa	Weiss	Irish	Peirce	McMurray	Stanfield	Hall	Hernandez	Maners	Green	Allsup
2/24	vs. Wichita State	Weiss	Irish	Peirce	McMurray	Stanfield	Hernandez	Maners	Stricklin	Fabian	Gonzalez
2/25	vs. Virginia	Weiss	Irish	Peirce	McMurray	Stanfield	Hall	Fabian	Maners	Green	Myers
2/27	Samford	Weiss	Irish	Peirce	McMurray	Fabian	Hall	Stanfield	Maners	Hernandez	McBride
3/2	UConn	Weiss	Irish	Peirce	McMurray	Fabian	Stanfield	Maners	Edwards	Hernandez	Allsup
3/2	UConn	Weiss	Irish	Peirce	McMurray	Fabian	Hall	Stanfield	Green	Stricklin	Gonzalez
3/3	UConn	Weiss	Irish	Peirce	McMurray	Fabian	Hall	Stanfield	Maners	Hernandez	Myers
3/6	Air Force	Weiss	Irish	Peirce	McMurray	Fabian	Hall	Stanfield	Maners	Miller	McBride
3/8	Austin Peay	Weiss	Irish	Peirce	McMurray	Fabian	Hall	Stanfield	Maners	Hernandez	Allsup
3/9	Austin Peay	Maners	Weiss	Irish	McMurray	Fabian	Hall	Stanfield	Belyeu	Hernandez	Myers
3/10	Austin Peay	Weiss	Fabian	Irish	Miller	McMurray	Wright	Edwards	Maners	Stanfield	Herberholz
3/12	vs. Troy	Maners	Fabian	Irish	Miller	McMurray	Wright	Hall	Stanfield	Green	McBride
3/15	at Vanderbilt*	Weiss	Irish	Fabian	McMurray	Peirce	Miller	Maners	Stanfield	Green	Allsup
3/16	at Vanderbilt*	Maners	Weiss	Irish	Peirce	McMurray	Fabian	Hall	Stanfield	Hernandez	Myers
3/17	at Vanderbilt*	Weiss	Irish	Peirce	McMurray	Fabian	Wright	Maners	Stanfield	Hernandez	Gonzalez
3/19	vs. South Alabama	Weiss	Irish	Peirce	McMurray	Fabian	Maners	Stanfield	Hall	Hernandez	Herberholz
3/21	Arkansas*	Weiss	Irish	Peirce	McMurray	Fabian	Maners	Stanfield	Hall	Hernandez	McBride
3/22	Arkansas*	Weiss	Irish	Peirce	McMurray	Stanfield	Wright	Maners	Miller	Hernandez	Allsup
3/23	Arkansas*	Weiss	Irish	Peirce	McMurray	Wright	Maners	Stanfield	Fabian	Hernandez	Gonzalez
3/26	Jacksonville State	Weiss	Irish	Peirce	McMurray	Miller	Maners	Stanfield	Belyeu	Hernandez	Herberholz
3/28	at Texas A&M*	Weiss	Irish	Peirce	McMurray	Stanfield	Maners	Wright	Green	Hernandez	McBride
3/29	at Texas A&M*	Maners	Weiss	Irish	McMurray	Stanfield	Hernandez	Belyeu	Peirce	Fabian	Allsup
3/30	at Texas A&M*	Weiss	Irish	McMurray	Stanfield	Hernandez	Maners	Peirce	Green	Stricklin	Gonzalez
4/2	at UAB										
4/5	Tennessee*										
4/6	Tennessee*										
4/7	Tennessee*										
4/9	Alabama State										
4/11	Kentucky*										
4/12	Kentucky*										
4/13	Kentucky*										

^{4/16} Georgia Tech



^{4/19} at Mississippi State*

^{4/20} at Mississippi State*

^{4/21} at Mississippi State*

^{4/23} Florida A&M*

^{4/26} at LSU*

^{4/27} at LSU*

^{4/28} at LSU*

^{5/3} Ole Miss*

^{5/4} Ole Miss*

^{5/5} Ole Miss*

^{5/7} at Georgia Tech

^{5/10} at Missouri*

^{5/11} at Missouri*

^{5/12} at Missouri*

^{5/14} vs. Samford

^{5/16} Alabama*

^{5/17} Alabama*

^{5/18} Alabama*

^{* -} SEC Game

^{# -} SEC Tournament

	•										
			AU	BURN 202	23 GAME-BY	-GAME ST	ARTERS				
DATE	OPP	SP	С	1B	2B	3B	SS	LF	CF	RF	DH
2/16	Eastern Kentucky	Allsup	Irish	McMurray	Hernandez	Fabian	Weiss	Maners	Stanfield	Peirce	Miller
2/17	Eastern Kentucky	Gonzalez	Irish	McMurray	Hernadez	Green	Weiss	Maners	Stanfeld	Peirce	Hall
2/18	Eastern Kentucky	Myers	Irish	McMurray	Hernadez	Fabian	Weiss	Maners	Stanfield	Peirce	Hall
2/20	UAB	McBride	Irish	McMurray	Hernadez	Fabian	Weiss	Maners	Stanfield	Perice	Miller
2/23	vs. Iowa	Allsup	Irish	McMurray	Hernadez	Green	Weiss	Maners	Stanfield	Perice	Hall
2/24	vs. Wichita State	Gonzalez	Stricklin	McMurray	Hernadez	Fabian	Weiss	Maners	Stanfield	Perice	Irish
2/25	vs. Virginia	Myers	Irish	McMurray	Green	Fabian	Weiss	Maners	Stanfield	Perice	Hall
2/27	Samford	McBride	Irish	McMurray	Hernadez	Fabian	Weiss	Maners	Stanfield	Peirce	Hall
3/2	UConn	Allsup	Irish	McMurray	Hernandez	Fabian	Weiss	Maners	Stanfield	Peirce	Edwards
3/2	UConn	Gonzalez	Stricklin	McMurray	Green	Fabian	Weiss	Peirce	Stanfield	Irish	Hall
3/3	UConn	Myers	Irish	McMurray	Hernandez	Fabian	Weiss	Maners	Stanfield	Peirce	Hall
3/6	Air Force	McBride	Irish	McMurray	Fabian	Miller	Weiss	Maners	Stanfield	Peirce	Hall
3/8	Austin Peay	Allsup	Irish	McMurray	Hernandez	Fabian	Weiss	Maners	Stanfield	Peirce	Hall
3/9	Austin Peay	Myers	Irish	McMurray	Hernandez	Fabian	Weiss	Maners	Stanfield	Belyeu	Hall
3/10	Austin Peay	Herberholz	Wright	McMurray	Fabian	Miller	Weiss	Maners	Stanfield	Irish	Edwards
3/12	vs. Troy	McBride	Wright	McMurray	Fabian	Miller	Green	Maners	Stanfield	Irish	Hall
3/15	at Vanderbilt*	Allsup	Irish	McMurray	Green	Fabian	Weiss	Maners	Stanfield	Peirce	Miller
3/16	at Vanderbilt*	Myers	Irish	McMurray	Hernandez	Fabian	Weiss	Maners	Stanfield	Peirce	Hall
3/17	at Vanderbilt*	Gonzalez	Wright	McMurray	Hernandez	Fabian	Weiss	Maners	Stanfield	Peirce	Irish
3/19	vs. South Alabama	Herberholz	Irish	McMurray	Hernandez	Fabian	Weiss	Maners	Stanfield	Peirce	Hall
3/21	Arkansas*	McBride	Irish	McMurray	Hernandez	Fabian	Weiss	Maners	Stanfield	Perice	Hall
3/22	Arkansas*	Allsup	Irish	McMurray	Hernandez	Miller	Weiss	Maners	Stanfield	Peirce	Wright
3/23	Arkansas*	Gonzalez	Irish	McMurray	Hernandez	Fabian	Weiss	Maners	Stanfield	Peirce	Wright
3/26	Jacksonville State	Herberholz	Irish	McMurray	Hernandez	Miller	Weiss	Belyeu	Stanfield	Peirce	Maners
3/28	at Texas A&M*	McBride	Irish	McMurray	Hernandez	Green	Weiss	Maners	Stanfield	Peirce	Wright
3/29	at Texas A&M*	Allsup	Irish	McMurray	Hernandez	Fabian	Weiss	Belyeu	Stanfield	Peirce	Maners
3/30	at Texas A&M*	Gonzalez	Stricklin	McMurray	Hernandez	Green	Weiss	Maners	Stanfield	Peirce	Irish
4/2	at UAB										
4/5	Tennessee*										
4/6	Tennessee*										
4/7	Tennessee*										



^{4/7} Tennessee³

^{4/9} Alabama State

^{4/11} Kentucky*

^{4/12} Kentucky*

^{4/13} Kentucky* 4/16 Georgia Tech

^{4/19} at Mississippi State*

^{4/20} at Mississippi State*

^{4/21} at Mississippi State*

^{4/23} Florida A&M*

^{4/26} at LSU*

^{4/27} at LSU*

^{4/28} at LSU*

^{5/3} Ole Miss* 5/4 Ole Miss*

^{5/5} Ole Miss*

^{5/7} at Georgia Tech

^{5/10} at Missouri*

^{5/11} at Missouri*

^{5/12} at Missouri*

^{5/14} vs. Samford

^{5/16} Alabama*

^{5/17} Alabama*

^{5/18} Alabama*

^{* -} SEC Game

^{# -} SEC Tournament



OVERALL STATS



2024 Auburn Baseball Overall Statistics for Auburn (as of Mar 31, 2024) (All games Sorted by Batting avg)



Record: 16-11 Home: 12-4 Away: 0-6 Neutral: 4-1 SEC: 1-8

Player	avg	gp-gs	ab	r	h	2b	3b	hr	rbi	tb	slg%	bb	hp	so	gdp	ob%	sf	sh	sb-att	ро	а	е	fld%
26 McMurray, Cooper	.370	27-27	92	25	34	8	0 1	. 1	40	75	.815	22	6	28	0	.508	2	0	0-0	187	10	4	.980
18 Irish, Ike	.367	27-27	109	34	40	8	1 1	.0	43	80	.734	15	3	14	0	.446	3	1	4-4	196	13	2	.991
21 Maners, Mason	.348	27-26	89	27	31	5	2	6	14	58	.652	13	4	23	2	.449	1	3	5-5	41	0	1	.976
2 Weiss, Cooper	.307	26-26	88	27	27	7	0	3	21	43	.489	27	3	24	1	.471	3	5	21-24	20	52	1	.986
3 Stanfield, Chris	.290	27-27	93	17	27	5	1	2	11	40	.430	15	3	15	1	.398	2	1	6-7	56	1	1	.983
7 Fabian, Deric	.219	25-21	73	12	16	2	0	5	21	33	.452	15	1	20	2	.356	1	1	3-3	15	44	5	.922
19 Hall, Christian	.217	20-14	46	9	10	2	0	5	11	27	.587	14	1	14	1	.397	2	0	0-0	0	0	0	.000
27 Peirce, Bobby	.215	24-24	93	22	20	2	2	4	16	38	.409	12	5	28	2	.336	0	0	2-3	66	4	1	.986
5 Hernandez, Javon	.197	25-21	71	12	14	2	1	0	5	18	.254	10	1	9	3	.301	1	2	7-8	29	51	3	.964
51 Mauldin, Ty	.500	3-0	2	0	1	0	0	0	0	1	.500	0	0	0	0	.500	0	0	0-0	1	0	0	1.000
6 Stricklin, Cale	.400	4-3	5	4	2	0	0	0	0	2	.400	4	1	0	0	.700	0	0	0-0	22	2	0	1.000
11 Miller, Gavin	.324	16-8	34	10	11	4	0	2	8	21	.618	6	0	8	0	.425	0	0	0-0	7	8	1	.938
1 Green, Caden	.227	17-8	22	5	5	0	0	2	3	11	.500	1	1	5	0	.280	1	1	0-0	7	14	2	.913
4 Wright, Carter	.214	11-6	28	5	6	2	0	0	3	8	.286	3	1	5	0	.313	0	0	1-1	32	2	0	1.000
14 Belyeu, Cade	.214	14-3	14	6	3	1	0	1	3	7	.500	2	3	7	0	.400	1	0	0-1	6	0	0	1.000
16 Edwards, Cole	.111	7-2	9	1	1	0	0	0	0	1	.111	1	0	3	0	.200	0	0	0-0	0	0	1	.000
10 Freeman, Kaleb	.000	5-0	5	0	0	0	0	0	1	0	.000	0	0	2	0	.000	1	0	0-0	0	2	0	1.000
8 Guevara, Eric	.000	1-0	1	0	0	0	0	0	0	0	.000	0	0	1	0	.000	0	0	0-0	0	0	0	.000
52 Robertson, Sam	.000	5-0	0	2	0	0	0	0	0	0	.000	0	1	0	0	1.000	0	0	2-2	0	0	0	.000
Totals	.284	27	874	218	248	48	7 5	51	200	463	.530	160	34	206	12	.407	18	14	51-58	696	224	26	.973
Opponents	.272	27	924	156	251	47	5 3	32	151	404	.437	107	36	245	11	.366	9	7	32-38	667	208	29	.968


LOB - Team (216), Opp (231). DPs turned - Team (16), Opp (13). CI - Team (0), Opp (1). IBB - Team (2), McMurray, C. 1, Hall, C. 1, Opp (1). Picked off - Stanfield, C 1.

(All games Sorted by Earned run avg)

Player	era	w-l	app gs	cg	sho	sv	ip	h	r	er	bb	so	2b	3b	hr	b/avg	wp	hp	bk :	sfa s	sha
38 McBride, Conner	4.21	3-1	6 6	0	0/0	0	25.2	22	12	12	8	22	4	0	5	.237	2	3	1	2	1
24 Myers, Carson	4.74	1-2	7 5	0	0/0	0	24.2	26	13	13	13	18	2	1	4	.265	0	3	0	1	0
46 Allsup, Chase	7.02	1-2	7 7	0	0/0	0	33.1	41	29	26	10	37	9	1	7	.297	4	2	0	2	1
12 Nelson, Drew	0.00	0-0	1 0	0	0/0	0	0.2	1	0	0	1	1	0	0	0	.333	2	0	0	0	0
23 Carlson, Parker	1.46	2-1	9 0	0	0/0	0	12.1	9	2	2	4	13	2	0	0	.196	1	1	0	0	0
41 Armstrong, John	2.08	0-1	10 0	0	0/0	1	17.1	12	5	4	8	22	1	0	2	.197	1	2	0	1	0
20 Watts, Dylan	2.77	0-0	8 0	0	0/0	1	13.0	15	7	4	1	15	5	0	0	.288	0	2	0	2	0
32 Graves, Griffin	3.00	1-0	3 0	0	0/0	0	3.0	4	2	1	3	4	1	0	0	.308	0	0	0	1	0
13 Schorr, Ben	3.86	0-1	3 0	0	0/0	0	2.1	2	1	1	0	2	1	0	0	.250	0	0	0	0	0
43 Petrovic, Alex	4.26	0-0	4 0	0	0/0	0	6.1	10	4	3	2	11	2	0	3	.333	0	0	0	0	0
25 Bauman, Tanner	4.61	2-1	12 0	0	0/0	0	13.2	10	7	7	7	19	1	0	0	.196	0	5	0	0	1
29 Herberholz,Christia	5.12	1-1	7 3	0	0/0	1	19.1	22	12	11	5	28	6	1	3	.282	3	2	0	0	3
33 Cannon, Will	5.54	0-0	9 0	0	0/0	1	13.0	15	8	8	7	17	1	0	3	.288	1	2	0	0	0
77 Crotchfelt, Zach	5.79	0-0	5 0	0	0/0	0	4.2	7	4	3	6	7	0	1	0	.333	2	1	0	0	0
40 Tilly, Cam	7.31	3-0	9 0	0	0/0	0	16.0	15	14	13	8	13	2	1	1	.238	5	4	0	0	0
22 Murphy, Hayden	7.36	0-0	5 0	0	0/0	0	3.2	6	3	3	4	4	0	0	0	.400	1	1	0	0	1
45 Gonzalez, Joseph	7.91	2-1	6 6	0	0/0	0	19.1	26	22	17	13	8	5	0	4	.313	0	6	0	0	0
54 Copeland, Konner	18.00	0-0	1 0	0	0/0	0	1.0	2	2	2	2	3	1	0	0	.400	0	0	0	0	0
53 Keplinger, Konner	20.25	0-0	2 0	0	0/0	0	1.1	4	6	3	3	0	2	0	0	.500	1	1	0	0	0
47 Keshock, Cameron	20.25	0-0	2 0	0	0/0	0	1.1	2	3	3	2	1	2	0	0	.333	0	1	0	0	0
Totals	5.24	16-11	27 27	0	0/0	4	232.0	251	156	135	107	245	47	5	32	.272	23	36	1	9	7
Opponents	7.97	11-16	27 27	0	1/1	5	222.1	248	218	197	160	206	48	7	51	.284	20	34	10	18	14

PB - Team (4), Irish, I. 3, Wright, C. 1. Pickoffs - Team (0), Opp (1). SBA/ATT - Irish, I. (20-26), Stricklin, C (7-7), Myers, C. (6-6), Gonzalez, J. (5-5), Wright, C. (5-5), Allsup, C. (5-5), McBride, C. (3-4), Cannon, W. (3-4), Carlson, P. (1-3), Tilly, C. (2-2), Murphy, H. (2-2), Herberholz, C (1-2), Crotchfelt, Z (2-2), Watts, D. (1-2), Bauman, T. (1-1).







MIDWEEK STATS



2024 Auburn Baseball Overall Statistics for Auburn (as of Mar 30, 2024) (Midweek Games Sorted by Batting avg)



Record: 6-0 Home: 4-0 Away: 0-0 Neutral: 2-0 SEC: 0-0

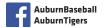
Player	avg	gp-gs	ab	r	h	2b	3b	hr	rbi	tb	slg%	bb	hp	so (gdp	ob%	sf	sh	sb-att	ро	а	<u>e</u>	fld%
27 Peirce, Bobby	.353	5-5	17	6	6	0	1	0	1	8	.471	4	2	6	1	.522	0	0	0-1	19	0	0	1.000
21 Maners, Mason	.350	6-6	20	7	7	1	1	2	4	16	.800	5	1	5	0	.500	0	0	1-1	9	0	0	1.000
18 Irish, Ike	.348	6-6	23	6	8	3	0	2	9	17	.739	1	1	4	0	.357	3	1	1-1	54	3	0	1.000
11 Miller, Gavin	.333	5-4	12	2	4	2	0	0	1	6	.500	4	0	3	0	.500	0	0	0-0	3	4	0	1.000
3 Stanfield, Chris	.318	6-6	22	4	7	2	0	1	2	12	.545	3	0	3	0	.400	0	0	3-4	12	0	0	1.000
26 McMurray, Cooper	.316	6-6	19	7	6	1	0	3	10	16	.842	4	3	3	0	.481	1	0	0-0	35	0	0	1.000
19 Hall, Christian	.250	4-4	12	2	3	1	0	1	4	7	.583	3	0	5	0	.375	1	0	0-0	0	0	0	.000
2 Weiss, Cooper	.231	5-5	13	7	3	0	0	1	3	6	.462	9	1	4	0	.565	0	1	10-10	1	3	0	1.000
5 Hernandez, Javon	.222	5-4	9	1	2	0	0	0	2	2	.222	3	0	3	1	.417	0	2	3-3	5	9	1	.933
7 Fabian, Deric	.111	6-5	18	3	2	0	0	2	6	8	.444	4	1	5	0	.292	1	0	1-1	3	12	0	1.000
16 Edwards, Cole	.500	2-0	2	0	1	0	0	0	0	1	.500	0	0	0	0	.500	0	0	0-0	0	0	0	.000
1 Green, Caden	.333	4-1	3	1	1	0	0	1	2	4	1.333	0	0	0	0	.250	1	0	0-0	2	4	0	1.000
4 Wright, Carter	.250	3-1	4	2	1	1	0	0	2	2	.500	2	0	0	0	.500	0	0	0-0	10	0	0	1.000
14 Belyeu, Cade	.000	3-1	2	2	0	0	0	0	0	0	.000	2	1	1	0	.600	0	0	0-0	0	0	0	.000
8 Guevara, Eric	.000	1-0	1	0	0	0	0	0	0	0	.000	0	0	1	0	.000	0	0	0-0	0	0	0	.000
10 Freeman, Kaleb	.000	1-0	1	0	0	0	0	0	0	0	.000	0	0	0	0	.000	0	0	0-0	0	0	0	.000
52 Robertson, Sam	.000	2-0	0	0	0	0	0	0	0	0	.000	0	0	0	0	.000	0	0	0-0	0	0	0	.000
6 Stricklin, Cale	.000	1-0	0	0	0	0	0	0	0	0	.000	0	0	0	0	.000	0	0	0-0	2	0	0	1.000
51 Mauldin, Ty	.000	1-0	0	0	0	0	0	0	0	0	.000	0	0	0	0	.000	0	0	0-0	1	0	0	1.000
Totals	.287	6	178	50	51	11	2	13	46	105	.590	44	10	43	2	.439	7	4	19-21	156	39	2	.990
Opponents	.201	6	189	15	38	8	0	5	15	61	.323	14	4	65	1	.267	3	1	5-6	138	50	9	.954

LOB - Team (55), Opp (40). DPs turned - Team (1), Opp (2). IBB - Team (1), McMurray, C. 1.

(Midweek Games Sorted by Earned run avg)

Player	era	w-I	app gs	cg	sho	sv	ip	h	r	er	bb	so	2b	3b	hr l	b/avg	wp	hp	bk s	fa s	sha
38 McBride, Conner	2.41	3-0	4 4	0	0/0	0	18.2	12	5	5	4	15	2	0	2	.185	1	2	1	1	1
20 Watts, Dylan	3.18	0-0	5 0	0	0/0	1	5.2	4	2	2	1	6	1	0	0	.200	0	0	0	1	0
29 Herberholz,Christia	3.86	1-0	2 2	0	0/0	0	7.0	7	3	3	2	11	2	0	1	.259	0	0	0	0	0
23 Carlson, Parker	0.00	1-0	3 0	0	0/0	0	4.0	1	0	0	0	5	0	0	0	.077	0	1	0	0	0
25 Bauman, Tanner	0.00	0-0	3 0	0	0/0	0	2.1	2	0	0	1	5	0	0	0	.222	0	0	0	0	0
41 Armstrong, John	0.00	0-0	1 0	0	0/0	0	1.0	0	0	0	0	2	0	0	0	.000	0	0	0	0	0
40 Tilly, Cam	0.00	0-0	1 0	0	0/0	0	1.0	0	0	0	0	1	0	0	0	.000	0	0	0	0	0
77 Crotchfelt, Zach	0.00	0-0	1 0	0	0/0	0	1.0	0	0	0	2	2	0	0	0	.000	0	0	0	0	0
47 Keshock, Cameron	0.00	0-0	1 0	0	0/0	0	1.0	0	0	0	0	1	0	0	0	.000	0	0	0	0	0
22 Murphy, Hayden	0.00	0-0	1 0	0	0/0	0	0.1	1	0	0	0	1	0	0	0	.500	0	0	0	0	0
43 Petrovic, Alex	2.25	0-0	2 0	0	0/0	0	4.0	4	1	1	1	7	1	0	1	.250	0	0	0	0	0
32 Graves, Griffin	3.00	1-0	3 0	0	0/0	0	3.0	4	2	1	3	4	1	0	0	.308	0	0	0	1	0
33 Cannon, Will	6.00	0-0	2 0	0	0/0	0	3.0	3	2	2	0	5	1	0	1	.250	0	1	0	0	0
Totals	2.42	6-0	6 6	0	0/0	1	52.0	38	15	14	14	65	8	0	5	.201	1	4	1	3	1
Opponents	8.61	0-6	6 6	0	0/0	0	46.0	51	50	44	44	43	11	2	13	.287	7	10	1	7	4

SBA/ATT - Irish, I. (5-6), McBride, C. (3-3), Herberholz, C (1-2), Cannon, W. (1-1).





GAME SUMMARY



2024 Auburn Baseball Games Summary for Auburn (as of Apr 01, 2024) (All games)



Score by innings	1	2	3	4	5	6	7	8	9	EX	Total
Auburn	33	26	31	24	24	31	20	21	8	0	218
Opponents	25	18	11	21	20	24	11	16	9	1	156

14-1 2-10 0-0 11-0 0-10 1-1 11-0 0-9 1-1 1-3 2-3 13-5 4-2 10-3 2-6 8-3 7-4 1-4 4-3 8-5 4-3	After 6 leading trailing tied After 7 leading trailing tied After 8 leading trailing tied Hit 0 home runs 1 home run 2+ home runs Opponent 0 home runs 1 home run 2+ HRs Made 0 errors 1 error 2+ errors Opp. made 0 errors 1 error 2+ errors	16-11 1-8 15-3 12-4 0-6 4-1 9-5 7-6 6-6 10-5 2-3 2-2 11-3 0-1 0-1 1-2 0-4 10-5 5-0 7-1 5-0 4-5 0-5	Record when Overall Conference Non-Conference Home games Away games Neutral site Day games Night games vs Left starter vs Right starter 1-Run games 2-Run games 5+Run games Extra innings Shutouts Scoring 0-2 runs 3-5 runs 6-9 runs 10+ runs 6-9 runs 6-9 runs 10+ runs
10-2 4-9 2-0	Out-hit opponent Out-hit by opponent Hits are tied	10-6 6-6 7-5 9-6	Scored in 1st inning Opp. scored in 1st Scores first Opp. scores first

Record when team scores:

Runs W-L	-		_	_	-	_	_	_
Docor	d who	 aant co						

Record when opponent scores:

Runs	0	1	2	3	4	5	6	7	8	9	10+
W-L	0-0	4-1	3-0	2-0	1-0	2-0	3-2	0-0	1-1	0-2	0-5

Record when leading after:

Record when trailing after:

Inn.	1	2	3	4	5	6	7	8
W-L	3-6	2-7	2-8	3-9	3-8	2-10	0-10	0-9

Record when tied after:

Current losing streak: 3 Longest winning streak: 6 Longest losing streak: 3

Home attendance : 64204 (16 dates avg = 4012) Away attendance : 50127 (11 dates avg = 4557) Total attendance: 114331 (27 dates avg = 4234)







CAREER vs. UAB



Individual Career History vs UAB



								Alls	sup	, Ch	nas	е													
Year	avg	gp-gs	ab	r	h	2b	3b	hr	rbi	tb	slç	1%	bb h	nbp	SO (gdp	ob%	sf	sh	sb-at	t	ро	а	е	fld%
2023	.000	0-0	0	0	0	0	0	0	0	0	.0	00	0	0	0	0	.000	0	0	0-0		0	0	1	.000
TOTAL	.000	0-0	0	0	0	0	0	0	0	0	.0	00	0	0	0	0	.000	0	0	0-0		0	0	1	.000
Year	era	w-l	app	gs	cg	sho	SV	ij	р	h	r	er	bb	S0	2b	3b	hr	b) f	bavg	wp	hbp	bk	sfa	sha
2022	2.70	0-0	2	0	0	0/0	1	3.	1	2	1	1	1	4	0	0	1	1		.167	0	0	0	0	0
2023	2.08	0-0	2	0	0	0/0	1	4.	1	4	1	1	1	4	0	0	0	1		.250	2	0	0	0	1
TOTAL	2.35	0-0	4	0	0	0/0	2	7.5	2	6	2	2	2	8	0	0	1	3	1	.214	2	0	0	0	1
							F	\rms	stro	ng,	Jo	hn													
Year	avg	gp-gs	ab	r	h	2b	3b	hr	rbi	tb	slç	j %	bb h	nbp	S0 (gdp	ob%	sf	sh	sb-at	t	ро	а	е	fld%
Year	era	w-l	арр	gs	сg	sho	SV	ij	р	h	r	er	bb	S0	2b	3b	hr	b)f	bavg	wp	hbp	bk	sfa	sha
2023	0.00	0-0	1	0	0	0/0	0	0.0	0	1	0	0	0	0	0	0	0		1 1	.000	0	0	0	0	0
TOTAL	0.00	0-0	1	0	0	0/0	0	0.0	0	1	0	0	0	0	0	0	0		1 1	.000	0	0	0	0	0
							[Baur	mar	1, Ta	anr	ner													
Year	avg	gp-gs	ab	r	h	2b	3b	hr	rbi	tb	slç	1%	bb h	nbp	S0 (gdp	ob%	sf	sh	sb-at	t	ро	а	е	fld%
Year	era	w-l	арр	gs	cg	sho	SV	ij	р	h	r	er	bb	S0	2b	3b	hr	b) f	bavg	wp	hbp	bk	sfa	sha
2024	0.00	0-0	1	0	0	0/0	0	1.0	0	0	0	0	0	3	0	0	0		3	.000	0	0	0	0	0
TOTAL	0.00	0-0	1	0	0	0/0	0	1.0	0	0	0	0	0	3	0	0	0		3	.000	0	0	0	0	0
								Carl	sor	1, P	ark	er													
Year	avg	gp-gs	ab	r	h	2b	3b	hr	rbi	tb	slg	1%	bb h	nbp	S0 (gdp	ob%	sf	sh	sb-at	t	ро	а	е	fld%
Year	era	w-l	арр	gs	cg	sho	SV	ij	р	h	r	er	bb	S0	2b	3b	hr	b)f	bavg	wp	hbp	bk	sfa	sha
2023	0.00	0-0	1	0	0	0/0	0	1.	1	1	0	0	0	2	0	0	0		5	.200	0	0	0	0	0
TOTAL	0.00	0-0	1	0	0	0/0	0	1.	1	1	0	0	0	2	0	0	0		5	.200	0	0	0	0	0





CAREER vs. UAB



Individual Career History vs UAB



			Copeland, Konner																				
<u>Y</u> ear	avg	gp-gs	ab	r	h	2b	3b	hr r	bi t	b s	lg%	bb	nbp	SO (gdp	ob%	sf s	h sb-a	att	ро	а	е	fld%
Year	era	w-l	арр	gs	cg	sho	SV	ip	h	r	er	bb	S0	2b	3b	hr	bf	bavg	wp	hbp	bk	sfa	sha
2023 TOTAL	54.00 54.00	0-0 0-0	1	1	0	0/0 0/0	0	0.2 0.2	2 2	4 4	4 4	3	1	0	0	0	8		0		0	0	0
							(-	onza	lez,	Jos	eph												
Year	avg	gp-gs	ab	r	h	2b	3b	hr r	bi t	b s	lg%	bb	nbp	SO (gdp	ob%	sf s	h sb-a	att	ро	а	е	fld%
Year	era	w - l	арр	gs	cg	sho	SV	ip	h	r	er	bb	S0	2b	3b	hr	bf		wp		bk	sfa	sha
2021 TOTAL	1.80 1.80	0-0 0-0	1	1 1	0	0/0 0/0	0	5.0 5.0	1 1	1	1 1	0	7 7	1	0	0	16 16		0		0	0	0
	Green, Caden																						
Year	avg	gp-gs	ab	r	h	2b	3b	hr r	bi t	b s	lg%	bb	nbp	SO (gdp	ob%	sf s	h sb-a	att	ро	а	е	fld%
2023 TOTAL	1.000 1.000	1-1 1-1	1 1	2	1 1	1 1	0	0		2 2.0 2 2.0		2	1 1	0		000.		0 0-0	-	1 1	2		.000
							Не	rberh	olz,(Chr	istia	an											
Year	avg	gp-gs	ab	r	h	2b	3b	hr r	bi t	b s	lg%	bb	nbp	SO (gdp	ob%	sf s	h sb-a	att	ро	а	е	fld%
2023 TOTAL	.000	0-0 0-0	0	0	0	0	0	0	-		000	0	0	0	0	.000		0 0-0		1 1	0		.000
Year	era	w-l	арр	gs	cg	sho	SV	ip	h	r	er	bb	S0	2b	3b	hr	bf	bavg	wp	hbp	bk	sfa	sha
2023 TOTAL	7.71 7.71	0-1 0-1	1 1	0	0	0/0 0/0	0	2.1 2.1	4 4	2	2		1	1	0	0	13 13		1		0	0	1 1
								lr	ish, I	lke													
Year	avg	gp-gs	ab	r	h	2b	3b	hr r	bi t	b s	lg%	bb	nbp	SO (gdp	ob%	sf s	h sb-a	att	ро	а	е	fld%
2023 2024 TOTAL	.000 .200 .077	2-2 1-1 3-3	8 5 13	1 1 2	0 1 1	0 0 0	0 0 0	0 1 1	1	4 .8	000 300 308	0 0 0	0 0 0	3 2 5	0 0 0	.000 .200 .071	0	0 0-0 0 0-0 0 0-0	0	10 12 22	0 0 0	0 1	.000 .000 .000





CAREER vs. UAB



Individual Career History vs UAB



					McMurray, Cooper																		
Year	avq	ap-as	ab	r	h	2b	3b	hr	rbi	th	slg%	hh	hbp	S0	adp	ob%	sf	sh	sb-att	n	0	а	e fld%
2023	.000	1-1	3	0	0	0	0	0	0	0	.000	1	0	0	0	.250	0	0	0-0		7	0	0 1.000
2024	.000	1-1	3	1	0	0	0	0	0	0	.000	0	2	1	0	.400	0	0	0-0		6	0	0 1.000
TOTAL	.000	2-2	6	1	0	0	0	0	0	0	.000	1	2	1	0	.333	0	0	0-0	1	3	0	0 1.000
								Mi	iller	, Ga	vin												
Year	avg	gp-gs	ab	r	h	2b	3b	hr	rbi	tb	slg%	bb	hbp	S0	gdp	ob%	sf	sh	sb-att	: р	0	а	e fld%
2024	.000	1-1	1	1	0	0	0	0	0	0	.000	3	0	1	0	.750	0	0	0-0		0	0	0 .000
TOTAL	.000	1-1	1	1	0	0	0	0	0	0	.000	3	0	1	0	.750	0	0	0-0		0	0	0 .000
								Mur	phy	, На	yden												
Year	avg	gp-gs	ab	r	h	2b	3b	hr	rbi	tb	slg%	bb	hbp	S0	gdp	ob%	sf	sh	sb-att	: р	0	а	e fld%
Year	era	w-l	app	qs	cq	sho	SV		ip	h	r e	r bl) SO	21	b 3b	hr		bf	bavq	wp h	dd	bk	sfa sha
2024	0.00	0-0	1	0	0	0/0	0	0.		1	0 (0 (.500	0	0	0	0 0
TOTAL	0.00	0-0	1	0	0	0/0	0	0	.1	1	0 () () 1	(0 0	0		2	.500	0	0	0	0 0
								Pe	irce	, Во	bby												
Year	avq	qp-qs	ab	r	h	2b	3b	hr	rbi	tb	slg%	bb	hbp	S0	qdp	ob%	sf	sh	sb-att	: p	0	а	e fld%
2022	.500	2-1	4	1	2		0	0	1	3		0	1	0	0	.600	0	0	0-0		3	0	0 1.000
2023	.167	2-2	6	0	1	0	0	0	2	1	.167	0	0	0	0	.125	2	0	0-0		0	0	0 .000
2024	.333	1-1	3	2	1	0	0	0	0	1	.333	1	1	2	0	.600	0	0	0-1		3	0	0 1.000
TOTAL	.308	5-4	13	3	4	1	0	0	3	5	.385	1	2	2	0	.389	2	0	0-1		6	0	0 1.000
								Sta	nfie	ld, (Chris												
Year	avg	qp-qs	ab	r	h	2b	3b	hr	rbi	tb	slg%	bb	hbp	S0	qdp	ob%	sf	sh	sb-att	: р	0	а	e fld%
2023	.000	1-1	3	0	0	0	0	0	0	0	.000	0	0	0	0	.000	0	0	0-0	·	0	0	0 .000
2024	.250	1-1	4	2	1	1	0	0	0	2	.500	0	0	0	0	.250	0	0	1-1		1	0	0 1.000
TOTAL	.143	2-2	7	2	1	1	0	0	0	2	.286	0	0	0	0	.143	0	0	1-1		1	0	0 1.000
								Wr	ight	:, Ca	arter												
Year	avq	qp-qs	ab	r	h	2b	3b	hr	rbi	tb	slg%	hh	hbp	S0	qdp	ob%	sf	sh	sb-att	: р	0	а	e fld%
															999								
2023	.000	1-0	0	0	0	0	0	0	0	0	.000	0	0	0	0	.000	0	0	0-0		0	0	0 .000



bb so po a lob

2 12

h rbi

3 5 10 9



FEB. 20 vs. UAB



2024 Auburn Baseball **UAB at #14 Auburn** Feb 20, 2024 at Auburn, Ala. (Plainsman Park)



UAB 2 (2-2)

Auburn 7 (4-0)

Player	ab	r	h	rbi	bb	so	ро	а	lob	Player	ab	r	h	rbi
DARYLL BUGGS cf	4	0	0	0	0	1	1	0	2	Maners, Mason If	3	0	0	0
LOGAN BRAUNSCHWEIG If	3	0	0	0	0	2	0	0	0	Weiss, Cooper ss	3	0	0	0
TYLER HARRINGTON 3b	4	0	0	0	0	2	0	1	0	Irish, Ike c	5	1	1	1
BRAYTON BROWN dh	3	1	0	0	1	1	0	0	2	Peirce, Bobby rf	3	2	1	0
JAKE SMALLWOOD c	3	1	1	0	1	1	9	0	0	McMurray, Cooper 1b	3	1	0	0
REED LATIMER rf	3	0	1	1	1	0	3	0	0	Stanfield, Chris cf	4	2	1	0
ALAN CHOO 1b	2	0	0	0	0	1	4	1	0	Miller, Gavin dh	1	1	0	0
NICK MARTINEZ ph/1b	2	0	1	0	0	0	1	1	1	Hernandez, Javon 2b	0	0	0	2
MAYES WHITE ss	3	0	1	0	0	2	2	1	1	Fabian, Deric 3b	4	0	0	2
TYLER WAUGH ph	1	0	0	0	0	0	0	0	0	McBride, Conner p	0	0	0	0
ALEX CHEESEMAN 2b	4	0	2	1	0	1	2	4	2	Murphy, Hayden p	0	0	0	0
CHRISTIAN CLACK p	0	0	0	0	0	0	2	0	0	Graves, Griffin p	0	0	0	0
BRAXTON SHELTON p	0	0	0	0	0	0	0	1	0	Tilly, Cam p	0	0	0	0
JOHN LUKE MARLIN p	0	0	0	0	0	0	0	0	0	Bauman, Tanner p	0	0	0	0
COLLIN PATTERSON p	0	0	0	0	0	0	0	0	0	Watts, Dylan p	0	0	0	0
MATTHEW BULLARD p	0	0	0	0	0	0	0	0	0	Totals	26	7	3	5
BROOKS HOUSE p	0	0	0	0	0	0	0	0	0					
Totals	32	2	6	2	3	11	24	9	8					

Score by Innings	1	2	3	4	5	6	7	8	9	R	Н	E
UAB	0	1	0	0	0	0	0	0	1	2	6	1
Auburn	0	2	1	0	0	1	3	0	Χ	7	3	0

E - HARRINGTON(2). LOB - UAB 8; Auburn 10. 2B - Stanfield, C(2). HR - Irish, I.(2). HBP - D BUGGS; Weiss, C.; Peirce, B.; McMurray, C. 2. SH - BRAUNSCHWEIG(1); Hernandez, J(1). SB - B BROWN(1); J SMALLWOOD(1); Weiss, C. 2(6); Stanfield, C(2); Hernandez, J(2); Fabian, D.(2). CS - Peirce, B.(1).

UAB	ip	h	r	er	bb	so	ab	bf	np	Auburn	ip	h	r	er	bb	so	ab	bf	np
CHRISTIAN CLACK	1.1	1	2	2	2	0	5	8	30	McBride, Conner 3	.2	2	1	1	2	4	12	16	59
BRAXTON SHELTON	1.2	1	1	1	2	0	5	7	40	Murphy, Hayden 0	.1	1	0	0	0	1	2	2	6
JOHN LUKE MARLIN	2.0	0	0	0	2	4	6	8	37	Graves, Griffin 2	.0	1	0	0	0	2	7	7	26
COLLIN PATTERSON	1.0	1	1	1	2	1	3	6	23	Tilly, Cam 1	.0	0	0	0	0	1	3	3	7
MATTHEW BULLARD	0.2	0	3	1	2	0	2	6	26	Bauman, Tanner 1	.0	0	0	0	0	3	3	3	14
BROOKS HOUSE	1.1	0	0	0	0	4	5	6	21	Watts, Dylan 1	.0	2	1	1	1	0	5	6	16

Win - Graves, G. (1-0). Loss - C CLACK (0-1). Save - None.

WP - C CLACK(2); B HOUSE(2). HBP - by C CLACK (McMurray, C.); by McBride, C. (D BUGGS); by M BULLARD (Peirce, B.); by M BULLARD (McMurray, C.); by B HOUSE (Weiss, C.). Pitches/strikes: C CLACK 30/14; B SHELTON 40/22; JL MARLIN 37/22; C PATTERSON 23/10; M BULLARD 26/10; B HOUSE 21/15; McBride, C. 59/37; Murphy, H. 6/4; Graves, G. 26/19; Tilly, C. 7/6; Bauman, T. 14/10; Watts, D. 16/9.

Umpires - HP: Brian Hale 1B: Eric Goshay 2B: Craig Mirr 3B: Jon Benken

Start: 6:02 pm Time: 2:58 Attendance: 4107

Weather: 57, clear







TV/RADIO ROSTER



1 CADEN GREEN



2 COOPER WEISS



3 CHRIS STANFIELD



4 CARTER WRIGHT



5 JAVON HERNANDEZ



6 CALE STRICKLIN



7 DERIC FABIAN



8 ERIC GUEVARA



10 KALEB FREEMAN



11 GAVIN MILLER



12 DREW NELSON



13 BEN SCHORR



14 CADE BELYEU



16 COLE EDWARDS



18 IKE IRISH



19 CHRISTIAN HALL



20 DYLAN WATTS



21 MASON MANERS



22 HAYDEN MURPHY



23 PARKER CARLSON



24 CARSON MYERS



25 TANNER BAUMAN



26 COOPER MCMURRAY



27 BOBBY PEIRCE



29 CHRISTIAN HERBERHOLZ



32 GRIFFIN GRAVES



33 WILL CANNON




38 CONNER MCBRIDE



40 CAM TILLY



41 JOHN ARMSTRONG



43 ALEX PETROVIC



45 JOSEPH GONZALEZ



46 CHASE ALLSUP



47 CAMERON KESHOCK



49 DREW SOFIELD



51 TY MAULDIN



52 SAM ROBERTSON



53 KONNER KEPLINGER



54 KONNER COPELAND



77 ZACH CROTCHFELT



30 BUTCH THOMPSON





39 GABE GROSS



17 EVERETT TEAFORD